# New Vision of Living













Our luxury residential and leisure developments set new standards in luxury and good taste, allowing prosperity and success to be enjoyed in comfort and style.

Shenzhen New World Yi Shar Garden Phase I

Guangzhou New World Oriental Garden exemplifies the Group's experience in bringing together world class design aesthetics to create an attractive living space for the city's rapidly expanding middle class



#### **HIGHLIGHTS**

In Guangzhou, where the New World Group began its first investment in China, the Group's villa, urban apartment and residential community projects all targeting and catering to a wide range of market segments.



Railway station

── Metro Line

\_\_\_\_ Bridge

- Guangzhou New World Casa California
- Guangzhou Dong Yi Garden
- Guangzhou New World
  Oriental Garden
- Guangzhou Central Park-view
- Guangzhou
  Covent Garden
- Guangzhou Fangcao Garden
- 28 Guangzhou Park Paradise

#### **Guangzhou** — completion schedule

			sq.m.
FY2003	Guangzhou Covent Garden Phase IB	Residential	10,000
	Guangzhou Covent Garden Phase II	Residential	12,484
	Guangzhou Fangcao Garden Phase I	Residential	45,504
	Guangzhou Fangcao Garden Phase I	Commercial	2,698
	Guangzhou Dong Yi Garden Phase III	Residential	52,683
	Guangzhou Park Paradise Phase IIA & IIB portion	Residential	87,851
	Guangzhou Park Paradise Phase IIA & IIB portion	Commercial	4,860
	Guangzhou New World Oriental Garden Phase I	Commercial	18,889
	Guangzhou Xintang New World Garden Phase II	Residential	13,918
	Total		248,887
FY2004	Guangzhou Covent Garden Phase II	Residential	94,835
	Guangzhou Covent Garden Phase II	Commercial	7,254
	Guangzhou Xintang New World Garden Phase II	Residential	49,721
	Guangzhou Central Park-view Phase I, II portion	Residential	174,047
	Guangzhou Central Park-view Phase I	Commercial	13,118
	Guangzhou Central Park-view Phase I	Office	3,714
	Total		342,689
FY2005	Guangzhou Park Paradise Phase IIB	Residential	55,429
	Guangzhou Park Paradise Phase III	Residential	120,000
	Guangzhou Park Paradise Phase III	Commercial	2,100
	Guangzhou Xintang New World Garden Phase III	Residential	54,390
	Guangzhou Xintang New World Garden Phase III	Commercial	6,084
	Total		238,003

Both Fangcao Garden Phase I (Left) and Dong Yi Garden Phase III (Right) are top choice for the middle class and office workers in Tianhe Central Business District







Covent Garden's lush landscaping and abundant recreational facilities are unrivaled in Guangzhou's Fangcun district, a luxury for many first time homebuyers in the surrounding regions

The Group's large-scale residential communities in the city include Guangzhou Park Paradise with a total GFA of 1,957,478 sq.m. in the Baiyun District near the airport, Guangzhou Covent Garden with a total GFA of 1,206,999 sq.m. in Fangcun District, Guangzhou Xintang New World Garden with a total GFA of 392,715 sq.m. in Xintang Township. These projects' superior master planning and open outdoor space and comprehensive facilities have proved to be a draw for young homebuyers.

Guangzhou New World Casa California in Ersha Island and Guangzhou Central Park-view in Tianhe district Pearl-River New City, are the Group's flagship luxury properties in Guangzhou. The former is almost sold out while the latter, with a total GFA of 233,944 sq.m. in Phase I, was recently launched.

The sales activities of the Group's projects in Guangzhou were able to ride on the highly respected brand name the Group has established over the years by offering a wide range of top quality properties and services to the market

From New World Central Parkview (Left) to New World Casa California (Right), the Group continuously pursue its mission to bring luxurious living style to the affluent class









#### PROPERTY PORTFOLIO

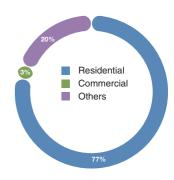
There are eight major property development projects with a GFA of 4,093,276 sq.m.. A total of 248,887 sq.m. of saleable GFA were completed during the year, including 222,440 sq.m. of residential space and 26,447 sq.m. of commercial space. We expect to build 318,603 sq.m. of residential space and 20,372 sq.m. of commercial space in the next financial year and a further 229,819 sq.m. in residential space in subsequent financial year.

#### **INVESTMENT PROPERTY**

The newly completed Guangzhou New World Oriental Garden Phase I consists of 18,889 sq.m. of commercial space. Guangzhou New World Oriental Garden Phase I recorded full tenancy.

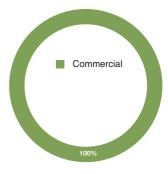
## Guangzhou — development properties for sale

Total GFA 4,093,276 sq.m.



## Guangzhou — completed investment property

Total GFA 18,889 sq.m.



Left:

Facilities like this

secondary school is an integral part of the New

World Park Paradise

Right: New World Park Paradise boasts open space,

greenery and water

feature





# RL RIVER

The exotic tropical architecture of Shenzhen New World Yi Shan Garden Phase I scenery to create a world class luxury residential



#### **HIGHLIGHTS**

As southern China's industrial powerhouse, Pearl River Delta has recorded phenomenal economic growth for the past decades. The growing affluence of its people has led to the demand for better quality of living. Encouraging sales were recorded across the Group's medium to high-end properties in the region. Major projects include Huiyang Palm Island Golf Resort, Shenzhen New World Yi Shan Garden, Shunde New World Convention & Exhibition Centre, Zhaoging New World Garden and Zhuhai New World Riviera Garden.



#### Pearl River Delta — completion schedule

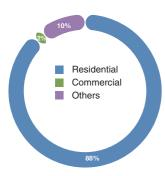
			sq.m.
FY2003	Huiyang Palm Island Golf Resort Phase II	Residential	4,484
	Huiyang Palm Island Golf Resort Phase III	Residential	18,734
	Zhuhai New World Riviera Garden Phase I	Residential	8,992
	Zhaoqing New World Garden Phase I	Residential	40,542
	Total		72,752
FY2004	Shunde New World Convention & Exhibition Centre Phase II	Residential	20,173
	Huiyang Palm Island Golf Resort Phase IV	Residential	33,504
	Total		53,677
FY2005	Shenzhen New World Yi Shan Garden Phase II	Residential	45,302
	Shenzhen New World Yi Shan Garden Phase II	Commercial	10,392
	Total		55,694

--- Railway

Highway

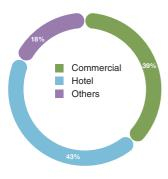
- Guangzhou Xintang New World Garden
- 30 Shenzhen Xilihu Development
- Shunde New World Convention & Exhibition Centre
- 32 Huiyang Palm Island Golf Resort
- 33 Zhaoqing New World Garden
- 34 Shenzhen New World Yi Shan Garden
- Zhuhai New World Riviera Garden
- Huizhou Changhuyuan Development
- 45 New World Courtyard Hotel, Shunde

#### Pearl River Delta development properties for sale Total GFA 1,086,382 sq.m.

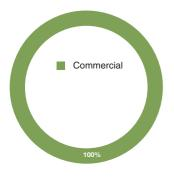


## Pearl River Delta — completed investment properties

Total GFA 85,727 sq.m.



Pearl River Delta investment property under development Total GFA 10,645 sq.m.





The exclusive villas of Huiyang Palm Island Golf Resort given new definition to exquisite living and recreational lifestyle

#### PROPERTY PORTFOLIO

There are seven major property development projects with total GFA of 1,086,382 sq.m.. A saleable residential GFA of 75,396 sq.m. was completed during the year. We expect to build 53,677 sq.m. of residential space in the next financial year.

#### **INVESTMENT PROPERTIES**

There are three completed investment property projects and one investment property project under development, with GFA of 85,727sq.m. and 10,645 sq.m. respectively.

# HAIKOU



The resort-styled landscaping and architecture of Haikou New World Garden blend seamlessly with Haikou's unique tropical atmosphere

#### **HIGHLIGHTS**

Haikou New World Garden, the Group's low-density high-end residential resort in Haikou, Hainan Province, features tropical landscaped gardens and comprehensive recreation facilities. With a total GFA of 258,331sq.m., the project's phase I was well-received by local residents as well as holidaymakers and retirees from other provinces.

#### PROPERTY PORTFOLIO

Haikou New World Garden, a project under development, has a remaining undevelop GFA of 204,385 sq.m.. We expect to build 23,557 sq.m. of residential space in FY2005.

Haikou — completion schedule

FY2005 | Haikou New World Garden Phase II Residential 23,557

Total 23,557

Haikou — development property for sale Total GFA 241,215 sq.m.

