## Financial Highlights

## CONSOLIDATED PROFIT AND LOSS ACCOUNT

CONSOLIDATED PROFIT AND LOSS ACCOUNT		
		As restated
	2004	2003
	HK\$'000	HK\$'000
-	2 ( 1 1 ( 1 0	
Turnover	2,644,619	2,512,363
Operating profit	96,127	88,239
Finance costs	32,352	39,428
Operating profit before taxation	64,177	48,957
Profit attributable to shareholders	52,781	39,823
CONSOLIDATED BALANCE SHEET		
	As at 31 March	
		As restated
	2004	2003
	HK\$'000	HK\$'000
Non-current assets		
Fixed assets	44,69	151,013
Investment in associated companies	66,018	67,708
Deferred tax assets	2,508	1,629
Deletted lax assets	2,300	1,027
	2 3,2 7	220,350
Current assets		
Inventories	299,023	250,482
Accounts receivable, deposits and prepayments	991,250	850,444
Other investments	24,982	8,582
Bank balances and cash	282,215	241,847
	1,597,470	1,351,355
Current liabilities		
Accounts payable and accrued charges	390,488	240,864
Trust receipt loans	595,808	546,050
Taxation payable	4,564	6,222
Bank loans	148,809	179,837
	1,139,669	972,973
Net current assets	457,801	378,382
INCL CUITCHL ASSELS	Т 00,7 СТ	
Total assets less current liabilities	671,018	598,732

Shareholders' funds Non-current liabilities

SHARE STATISTICS

Basic earnings per share Dividends per share Net asset value per share HK12.3 cents HK4.0 cents HK134 cents HK125 cents

537,980

598,732

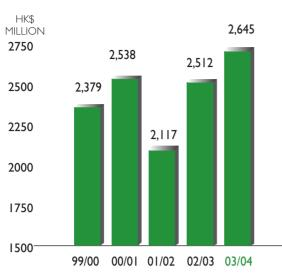
60,752

577,185

93,833

671,018





## TURNOVER

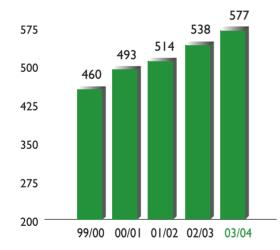


HK\$

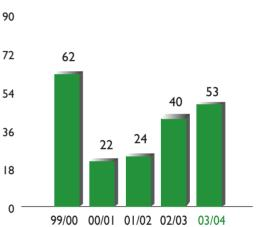
MILLIÓN

%









## **RETURN ON EQUITY**

