## Financial Highlights

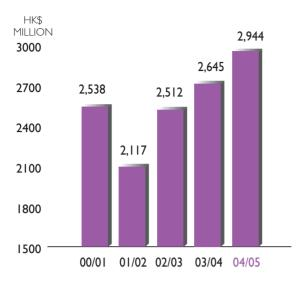
CONSOLIDATED PROFIT AND LOSS ACCOUNT		
	2005 HK\$'000	2004 HK\$'000
Turnover Operating profit Finance costs Profit before taxation Profit attributable to shareholders  CONSOLIDATED BALANCE SHEET	2,944,408 103,977 31,714 74,295 56,584	2,644,619 96,127 32,352 64,177 52,781
CONSOCIONI ED DIVERNISCE SI IEET	As a	at 31 March
	2005 HK\$'000	2004 HK\$'000
Non-current assets Fixed assets Investments in associated companies Deferred tax assets	153,009 65,621 4,044	144,691 66,018 2,508
	222,674	213,217
Current assets Inventories Accounts receivable, deposits and prepayments Other investments Bank balances and cash	353,441 1,071,344 30,197 297,313	299,023 991,250 24,982 282,215
Current liabilities	1,752,295	1,597,470
Accounts payable and accrued charges Trust receipt loans Taxation payable Bank loans	480,840 565,415 3,612 266,370	390,488 595,808 4,564 148,809
Net a present accepts	1,316,237	1,139,669
Net current assets	436,058	457,801
Total assets less current liabilities	658,732	671,018
Shareholders' funds Minority interests	610,447 3,437	577,185 —
Non-current liabilities	44,848	93,833
	658,732	671,018
SHARE STATISTICS  Basic earnings per share  Dividends per share  Net asset value per share	HK13.2 cents HK5.0 cents HK142 cents	HK12.3 cents HK4.0 cents HK134 cents



## **TURNOVER**

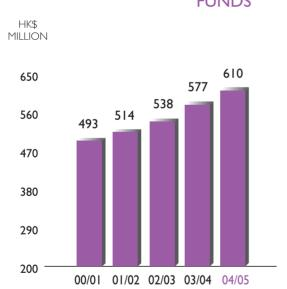
HK\$

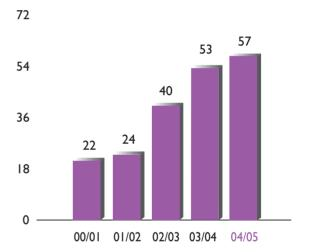
MILLIÓN



## PROFIT ATTRIBUTABLE TO SHAREHOLDERS

SHAREHOLDERS' **FUNDS** 





## **RETURN ON EQUITY**

