**Performance Highlights** 

CLP Holdings 7 2005 Interim Report

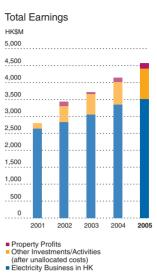
	6 months ended 30 June 2005 2004		Increase/ (Decrease) %
Per share			
Earnings per share, HK\$ Including Hok Un redevelopment profit Excluding Hok Un redevelopment profit	1.90 1.83	1.72 1.67	10.6 9.7
Dividends per share, HK\$ First interim Second interim	0.48 0.48	0.45 0.45	
Total interim dividends	0.96	0.90	6.7
For the period Revenue, HK\$M Hong Kong (HK) electricity business Total	13,638 16,626	12,563 14,615	8.6 13.8
Earnings, HK\$M Electricity business in HK Other investments/activities	3,510	3,337	5.2
Sales to Chinese mainland from HK	63	30	]
Generating facilities in Chinese mainland serving HK <sup>1</sup> Other power projects in	431	380	
Chinese mainland Energy businesses in Asia-Pacific region Group non-energy activities	95 425 (4)	43 404 (66)	
	1,010	791	27.7
Unallocated net finance costs Unallocated Group expenses	(43) (74)	(39) (75)	
Total operating earnings Hok Un redevelopment profit	4,403 174	4,014 124	9.7
Total earnings	4,577	4,138	10.6
Electricity sales (CLP Power HK), millions of kWh			
Residential Commercial Infrastructure & Public Services Manufacturing	3,114 5,259 3,529 1,291	2,875 5,093 3,497 1,333	8.3 3.3 0.9 (3.2)
Total local sales Export sales	13,193 2,145	12,798 1,085	3.1 97.7
Total electricity sales	15,338	13,883	10.5
Interest cover <sup>2</sup> , times	10	9	
As at the balance sheet date	<b>30 June</b> 3 <b>2005</b>	1 December 2004	Increase %
Total assets, HK\$M Total borrowings, HK\$M Shareholders' funds, HK\$M Total debt to total capital <sup>3</sup> , %	98,738 32,502 46,257 41.3	80,799 18,774 44,199 29.8	22.2 73.1 4.7

. . . .

1 This represents earnings contribution from our investments in Guangdong Nuclear Power Joint Venture Company, Limited and Hong Kong Pumped Storage Development Company, Limited, whose generating facilities serve Hong Kong

2 Interest cover = Profit before taxation and interest/(interest charges + capitalised interest)

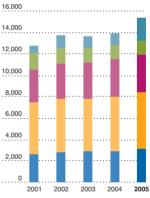
3 Total debt to total capital = debt/(shareholders' funds + debt + minority interest)





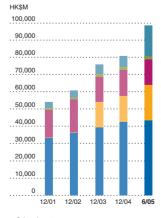
## Electricity Sales, CLP Power HK





Export Sales
Manufacturing
Infrastructure & Public Services
Commercial
Residential

**Total Assets** 



Other Assets
Investments in Associated Companies
Investments in Jointly Controlled Entities
Other Fixed Assets
SoC (CLP Power HK) Fixed Assets