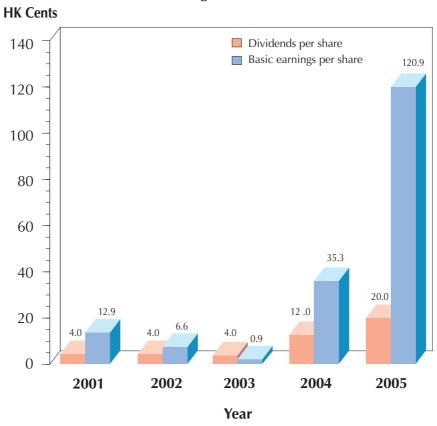
GROUP FINANCIAL SUMMARY

	2001 <i>HK</i> \$	2002 HK\$	2003 HK\$	2004 HK\$	2005 HK\$
Turnover	1,489,814,712	2,713,424,196	4,183,474,770	4,230,240,789	4,150,741,802
Net profit for the year	481,820,062	254,132,831	35,038,150	1,408,826,625	5,225,029,814
Basic earnings per share (cents)	12.9	6.6	0.9	35.3	120.9
Dividends per share (cents)	4.0	4.0	4.0	12.0	20.0

Basic Earnings & Dividends Per Share

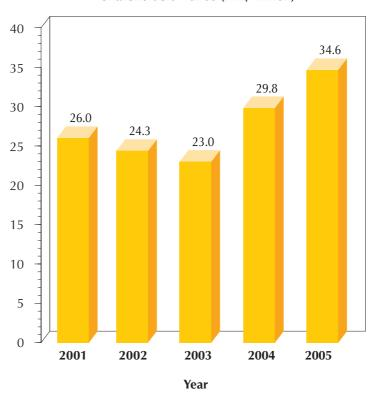


GROUP FINANCIAL SUMMARY (Continued)

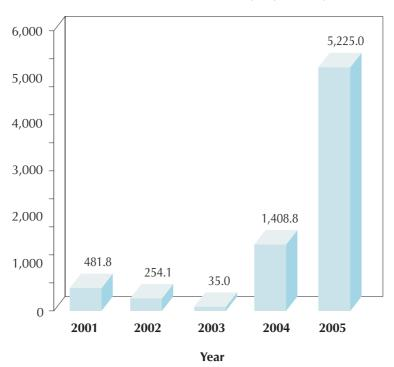
BALANCE SHEET	2001 HK\$ (as restated)	2002 HK\$ (as restated)	2003 HK\$ (as restated)	2004 HK\$ (as restated)	2005 HK\$
Non-current assets Current assets Current liabilities	28,928,142,089 8,636,974,512 (3,376,972,917) 34,188,143,684	28,613,617,424 12,367,681,343 (5,942,584,022) 35,038,714,745	26,767,518,637 13,499,211,561 (5,607,314,069) 34,659,416,129	30,026,236,924 15,579,380,585 (7,213,187,587) 38,392,429,922	32,967,601,118 18,309,833,057 (2,599,269,207) 48,678,164,968
Share capital Reserves	3,860,583,211 22,126,854,420	3,874,211,830 20,451,937,797	3,886,334,280 19,100,659,293	4,306,022,975 25,456,795,870	4,348,057,662 30,280,482,190
Shareholders' funds Minority interests Non-current liabilities	25,987,437,631 16,923,586 8,183,782,467 34,188,143,684	24,326,149,627 1,269,643 10,711,295,475 35,038,714,745	22,986,993,573 (1,632,240) 11,674,054,796 34,659,416,129	29,762,818,845 (585,933) 8,630,197,010 38,392,429,922	34,628,539,852 40,657,133 14,008,967,983 48,678,164,968
Shareholders' funds at book value per share	6.73	6.28	5.91	6.91	7.96

The information for the four years ended 30th June, 2004 have been adjusted to reflect the change in accounting policy arising from the early adoption of Hong Kong Accounting Standard 40 "Investment Property" and Hong Kong Accounting Standard Interpretation 21 "Income Taxes – Recovery of Revalued Non- Depreciable Assets" as described in Note 2 to the Financial Statements.

Shareholders' Funds (HK\$ Billion)

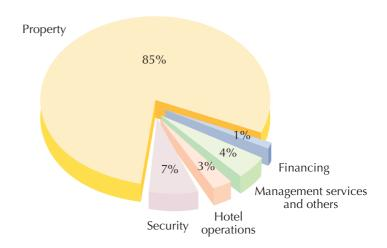


Net Profit for the Year (HK\$ Million)



GROUP FINANCIAL SUMMARY (Continued)

Breakdown of segment result for the year ended 30th June, 2005



Breakdown of Turnover for the year ended 30th June, 2005

