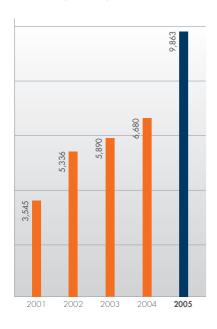
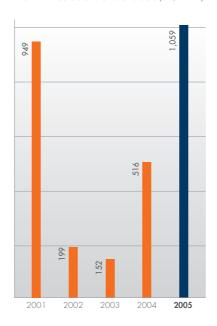
# Five-Year Financial Summary

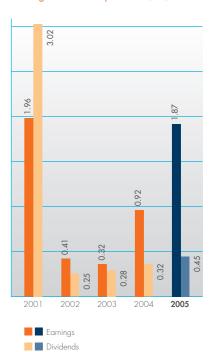




Profit Attributable to Shareholders (HK\$ million)



Earnings & Dividends per Share (HK\$)



### **Consolidated Balance Sheet** (HK\$ million)

	2005	2004	2003	2002	2001
Non-Current Assets	5,050	3,686	3,505	3,191	2,885
Current Assets	4,813	2,994	2,385	2,145	660
Total Assets	9,863	6,680	5,890	5,336	3,545
Current Liabilities	(1,542)	(1,244)	(743)	(878)	(187)
Non-Current Liabilities	(2,334)	(1,539)	(2,172)	(1,502)	(492)
Net Assets	5,987	3,897	2,975	2,956	2,866
Share Capital	57	57	48	48	48
Reserves	5,041	3,839	2,926	2,906	2,817
Shareholders' Equity	5,098	3,896	2,974	2,954	2,865
Minority Interests	889	1	1	2	1
Total Equity	5,987	3,897	2,975	2,956	2,866

## Five-Year Financial Summary

#### **Consolidated Income Statement** (HK\$ million)

2005	2004	2003	2002	2001
1,320	773	674	591	398
1,182	592	210	253	100
(18)	(6)	(11)	(8)	(10)
638	303	201	156	1,058
1,059	516	152	199	949
 57 198		 29 125	 24 97	1,355 19 87 1,461
	1,059 — 57	1,059 516  39 198 142	1,059     516     152       -     -     -       57     39     29       198     142     125	1,059       516       152       199         -       -       -       -         57       39       29       24         198       142       125       97

### **Financial Highlights**

	2005	2004	2003	2002	2001
Net Asset Value per Share (HK\$)	8.99	6.87	6.15	6.11	5.92
Earnings per Share (HK\$) (excluding revaluation of properties)	1.13	0.54	0.42	0.32	2.19
Earnings per Share (HK\$)	1.87	0.92	0.32	0.41	1.96
Dividends per Share (HK\$)	0.45	0.32	0.28	0.25	3.02
Dividend Payout Ratio (%) (excluding revaluation of properties)	40.00	59.88	76.37	77.67	138.12
Return on Shareholders' Equity (%)	23.55	15.01	5.14	6.84	27.42
Gearing Ratio (bank borrowings/ shareholders' equity) (%)	51.83	44.98	74.27	51.56	10.54

#### Notes:

- 1. The financial information in this summary is extracted from the published accounts for the last five years, restated where appropriate to be in accordance with the current accounting policies of the Group.
- 2. In 2001, special interim dividend in specie was declared and distributed in the proportion of 4 shares of The Kowloon Motor Bus Holdings Limited for every 37 shares of the Company held (equivalent to a dividend of HK\$2.8 per share).