

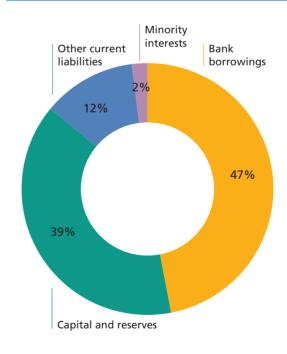
FINANCIAL HIGHLIGHTS

	2006 HK\$ million	2005 HK\$ million	% Change Over 2005
Turnover	1,400.2	1,882.9	(26%)
Profit before taxation	364.2	545.4	(33%)
Profit attributable to equity holders of the Company	314.8	481.9	(35%)
Earnings per share	HK\$	HK\$	
Basic	1.16	1.79	(35%)
Diluted	0.69	1.62	(57%)
Dividend per share	0.37	0.60	(38%)

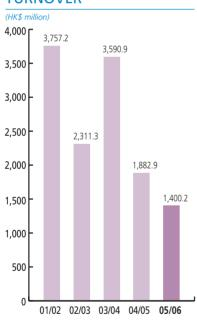
ASSETS EMPLOYED as at 31 March 2006

Other current assets 7% 12% 47% Interests in jointly controlled entities assets associates

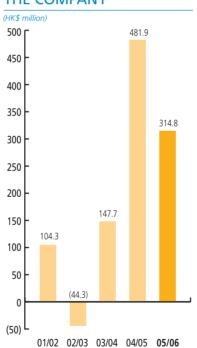
CAPITAL AND LIABILITIES as at 31 March 2006



TURNOVER



PROFIT (LOSS) ATTRIBUTABLE TO EQUITY HOLDERS OF THE COMPANY



EQUITY ATTRIBUTABLE TO EQUITY HOLDERS OF THE COMPANY

