

➡ 大新銀行集團有限公司 ▲ DAH SING BANKING GROUP LIMITED

大新銀行有限公司及豐明銀行有限公司之控股公司 The holding company of Dah Sing Bank, Limited and MEVAS Bank Limited (股份代號 Stock Code: 2356)

Growing with the Asian Region 與亞洲齊步成長

Annual Report 2011 年報

鎮江 重慶 Zhenjiang Chongqing

南昌 · Shanghai Nanchang

廣州 Guangzhou Shenzhen 澳門 香港 Macau Hong Kong

目錄 CONTENTS

財務概要 組織摘要 董事及高層管理人員簡 主席報告書 業務回顧 企業管治報告 董事會報告書 綜合收益賬 綜合全面收益表 綜合財務狀況表 財務狀況表 綜合權益變動報表 綜合現金流量結算表 財務報表附註 未經審核補充財務資料 獨立核數師報告 主要附屬銀行 - 分行分

	Financial Summary	2
	Corporate Information	4
i介	Directors' and Senior Management's Profile	6
	Chairman's Statement	12
	Review of Operations	16
	Corporate Governance Report	27
	Report of the Directors	40
	Consolidated Income Statement	55
	Consolidated Statement of Comprehensive Income	56
	Consolidated Statement of Financial Position	57
	Statement of Financial Position	58
	Consolidated Statement of Changes in Equity	59
	Consolidated Statement of Cash Flows	61
	Notes to the Financial Statements	62
	Unaudited Supplementary Financial Information	220
	Independent Auditor's Report	246
佈表	Major Banking Subsidiaries – Lists of Branches	248

財務概要

FINANCIAL SUMMARY

		二零零七年	二零零八年	二零零九年	二零一零年	二零一一年
以百萬港元列示 	HK\$ Million	2007	2008	2009	2010	2011
股東資金	Shareholders' funds	9,229	8,173	10,774	13,528	14,941
後償債務	Subordinated notes	5,148	5,672	4,602	4,684	3,698
客戶存款	Deposits from customers	79,084	82,361	89,572	97,281	113,369
已發行的存款證	Certificates of deposit issued	8,843	4,655	2,060	4,746	3,164
存款總額	Total deposits	87,927	87,016	91,632	102,027	116,533
負債總值 (包括後償債務)	Total liabilities (including subordinated notes)	106,692	104,192	102,838	118,293	132,231
客戶貸款 (包括貿易票據)	Advances to customers (including trade bills)	61,295	60,999	57,165	72,749	82,634
資產總值	Total assets	115,940	112,386	113,629	131,839	147,188
股東應佔溢利	Profit attributable to shareholders	800	189	601	1,074	1,078
全年股息分派	Total dividend distribution	373	168	-	322	342
以港元位列示	HK\$					
每股基本盈利(附註一)	Basic earnings per share (Note 1)	0.83	0.19	0.58	0.92	0.88
每股股息	Dividends per share	0.40	0.18	-	0.27	0.28
以百分比列示	Percentage %					
貸款對存款比率 (附註二)	Loan to deposit ratio (Note 2)	69.1	69.8	62.2	70.5	69.4

附註:

一、 二零零七年至二零零九年之每股基本盈利已就本 公司於二零一零年十二月完成之供股的影響予以 重列。

- 二、 貸款對存款比率為客戶貸款總額(不包括貿易票 據)對存款總額(包括已發行的存款證)之比率。
- Note: 1.

Basic earnings per share for 2007 to 2009 have been restated to take into account the effects of the rights issue of the Company completed in December 2010.

2. Loan to deposit ratio is calculated as the ratio of total advances to customers (excluding trade bills) to total deposits (including certificates of deposit issued).

財務概要 FINANCIAL SUMMARY

客戶貸款 / 存款總額

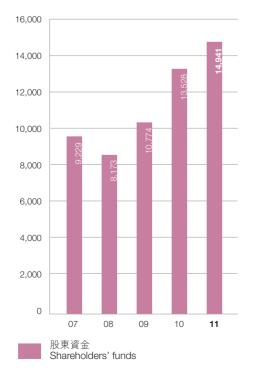
Advances to customers / Total deposits

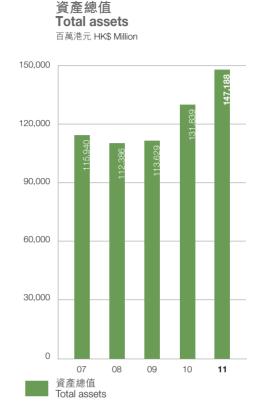
百萬港元 HK\$ Million % 120,000 533 110,000 100 100,000 90 90,000 80 80,000 32 634 70 70,000 60 60,000 50 50.000 40 40,000 30 30.000 20 20,000 10 10,000 0 0 07 08 09 10 11 存款總額 客戶貸款(包括貿易票據) Advances to customers Total deposits (including trade bills) 貸款(不包括貿易票據)對存款 (包括已發行的存款證)比率

Loan (excluding trade bills) to deposit (including certificates of deposit issued) ratio

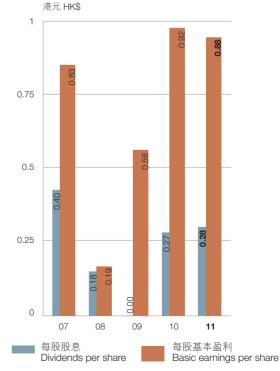
股東資金 Shareholders' funds

百萬港元 HK\$ Million





每股基本盈利 / 每股股息 Basic earnings per share / Dividends per share



組織摘要 CORPORATE INFORMATION

大新銀行集團有限公司

董事會

王守業 主席 黃漢興 副主席 史習陶 獨立非執行董事 梁君彦 獨立非執行董事 陳勝利 獨立非執行董事 吳源田 獨立非執行董事(於二零一二年四月一日起生效) 小林一健 非執行董事 王祖興 董事總經理兼行政總裁 趙龍文 執行董事 王伯凌 執行董事

審核委員會

史習陶 *主席* 陳勝利 吳源田 *(於二零一二年四月一日起生效)*

提名及薪酬委員會

史習陶 Robert Tsai-To Sze 主席 Chairman 梁君彥 Andrew Kwan-Yuen Leung 陳勝利 Seng-Lee Chan 王守業 David Shou-Yeh Wong 黃漢興 Hon-Hing Wong (Derek Wong)

DAH SING BANKING GROUP LIMITED

BOARD OF DIRECTORS

David Shou-Yeh Wong Chairman Hon-Hing Wong (Derek Wong) Vice Chairman Robert Tsai-To Sze Independent non-executive Director Andrew Kwan-Yuen Leung Independent non-executive Director Seng-Lee Chan Independent non-executive Director Yuen-Tin Ng Independent non-executive Director (with effect from 1 April 2012) Kazutake Kobayashi Non-executive Director Harold Tsu-Hing Wong Managing Director and Chief Executive Lung-Man Chiu (John Chiu) Executive Director Gary Pak-Ling Wang Executive Director

AUDIT COMMITTEE

Robert Tsai-To Sze *Chairman* Seng-Lee Chan Yuen-Tin Ng *(with effect from 1 April 2012)*

NOMINATION AND REMUNERATION COMMITTEE

組織摘要 CORPORATE INFORMATION

註冊地址

香港告士打道一零八號 大新金融中心三十六樓 電話:2507 8866 傳真:2598 5052 環球財務電訊:DSBAHKHH 網址:http://www.dahsing.com

秘書

蘇海倫 B.A. (Hons.), ACIS

核數師

羅兵咸永道會計師事務所 *香港執業會計師*

律師

許拔史密夫律師行

股份登記及過戶處

香港中央證券登記有限公司 香港皇后大道東一八三號 合和中心十七樓1712至1716室

主要附屬銀行

大新銀行有限公司 大新銀行(中國)有限公司 澳門商業銀行有限公司

(請參閱本年報第248至252頁所載各附屬銀行之 分行分佈表。)

REGISTERED OFFICE

36th Floor, Dah Sing Financial Centre 108 Gloucester Road, Hong Kong Tel: 2507 8866 Fax: 2598 5052 S.W.I.F.T.: DSBAHKHH Web Site: http://www.dahsing.com

SECRETARY

Hoi-Lun Soo B.A. (Hons.), ACIS

AUDITORS

PricewaterhouseCoopers Certified Public Accountants in Hong Kong

SOLICITORS

Herbert Smith

SHARE REGISTRARS AND TRANSFER OFFICE

Computershare Hong Kong Investor Services Limited Rooms 1712-1716, 17th Floor, Hopewell Centre 183 Queen's Road East, Hong Kong

MAJOR BANKING SUBSIDIARIES

Dah Sing Bank, Limited Dah Sing Bank (China) Limited Banco Comercial de Macau, S.A.

(Please see pages 248 to 252 of this annual report for respective list of branches.)

董事會

王守業先生 *主席*

七十一歲。二零零四年獲委任為本公司主席。大 新金融集團有限公司(「大新金融」)、大新銀行有 限公司(「大新銀行」)、豐明銀行有限公司、澳門 商業銀行股份有限公司、大新人壽保險有限公司 (「大新人壽」)、大新保險(1976)有限公司、澳門 保險股份有限公司、澳門人壽保險股份有限公 司、新亞船務有限公司及多間公司主席。香港廣 東外商公會及廣東外商公會名譽會長。具超逾四 十五年銀行及金融業務經驗。香港銀行公會、香 港華商銀行公會及香港船東協會成員。香港銀行 學會副會長。現任本公司董事總經理兼行政總 裁、大新銀行及大新人壽副主席、以及本公司其 他主要營運銀行及保險附屬機構執行董事王祖興 先生之父親。

黃漢興先生 *副主席*

五十九歲。於二零零四年獲委任為本公司董事總 經理並於二零一一年四月晉升為本公司之副主 席。於一九九三年獲委任為大新金融集團有限公 司董事,並於二零零二年一月擢升為本公司董事 總經理。一九七七年加入本公司主要營運附屬機 構大新銀行有限公司(「大新銀行」)服務,輾轉掌 管多個部門,繼一九八九年成為大新銀行董事及 於二零零零年晉升為董事總經理後,於二零一一 年四月晉升為副主席。現職大新銀行(中國)有限 公司董事長、及集團內多間主要附屬公司董事。 並出任長城人壽保險股份有限公司董事、亦就本 集團擁有重慶銀行百份之二十股份權益之故成為 重慶銀行董事會非執行副主席及董事。英國銀行 學會會士、香港銀行學會及英國國際零售銀行理 事會創始會員。具近三十五年銀行業務經驗。

BOARD OF DIRECTORS

Mr. David Shou-Yeh Wong Chairman

Aged 71. Appointed as the Chairman of the Company in 2004. Chairman of Dah Sing Financial Holdings Limited ("DSFH"), Dah Sing Bank, Limited ("DSB"). MEVAS Bank Limited. Banco Comercial de Macau. S.A., Dah Sing Life Assurance Company Limited ("DSLA"), Dah Sing Insurance Company (1976) Limited, Macau Insurance Company Limited, Macau Life Insurance Company Limited, New Asian Shipping Company, Limited and various other companies. Honorary President of Hong Kong Guangdong Chamber of Foreign Investors and Guangdong Chamber of Foreign Investors. Over 45 years of experience in banking and finance. Member of the Hong Kong Association of Banks, the Chinese Banks Association Limited and the Hong Kong Shipowners Association. Vice President of The Hong Kong Institute of Bankers. Father of Mr. Harold Tsu-Hing Wong, currently the Managing Director and Chief Executive of the Company, Vice Chairman of DSB and DSLA, and an Executive Director of the Company's other key operating banking and insurance subsidiaries.

Mr. Hon-Hing Wong (Derek Wong) Vice Chairman

Aged 59. Appointed as the Managing Director of the Company in 2004 and promoted as Vice Chairman in April 2011. Appointed as Director of Dah Sing Financial Holdings Limited in 1993 and promoted as its Managing Director in January 2002. Joined Dah Sing Bank, Limited ("DSB"), a key operating subsidiary of the Company's Banking Group, in 1977 and has served and managed various departments before appointed as a Director in 1989 and was promoted as its Managing Director in 2000 and Vice Chairman in April 2011. Chairman of Dah Sing Bank (China) Limited and a director of various major subsidiaries of the Group. Director of Great Wall Life Insurance Company Limited, and a non-executive Vice Chairman and Director of Bank of Chongqing in which the Group has a 20% equity interest. Associate of The Institute of Bankers (U.K.), Founder Member of The Hong Kong Institute of Bankers and The International Retail Banking Council of the U.K. 35 years of experience in banking.

史習陶先生 *獨立非執行董事*

七十一歲。於二零零四年獲委任為本公司獨立非 執行董事。亦為大新金融集團有限公司(「大新金 融」)、大新銀行有限公司、大新銀行(中國)有限 公司、豐明銀行有限公司及大新人壽保險有限公 司之獨立非執行董事。現任本公司及大新金融審 核委員會、提名及薪酬委員會主席、及多家香港 上市公司*非執行董事。英格蘭及威爾斯特許會計 師公會及香港會計師公會資深會員。為一間國際 會計師行前合夥人,彼於該行執業超逾二十年。

註(*):除本公司及大新金融外,史先生亦為現時/曾經 於過往三年期間於其他多家香港上市公司擔任董 事職務,包括亞洲衛星控股有限公司、香港中旅 國際投資有限公司、合興集團有限公司、閩信集 團 有 限 公 司 、南 洋 集 團 有 限 公 司 、QPL International Holdings Limited及新華匯富金融控 股有限公司。

梁君彥先生 *獨立非執行董事*

六十一歲。分別於二零零四年及二零零六年獲委 任為本公司及本公司主要營運附屬機構大新銀行 有限公司獨立非執行董事。現任(工業界一)立法 會議員。香港工業總會及香港紡織業聯會名譽會 長。香港貿易發展局理事會理事。彼現亦為華南 城控股有限公司及中南創發控股有限公司獨立非 執行董事。曾為Meadville Holdings (BVI) Limited (已解散)獨立非執行董事。

陳勝利先生 *獨立非執行董事*

六十五歲。海德堡中國有限公司之前行政總裁。
二零零八年六月榮休後,於同年八月獲委任為本
公司獨立非執行董事。具超逾四十年專業印刷傳
訊經驗,對亞洲市場有相當了解,對中國市場更
尤為熟悉。

Mr. Robert Tsai-To Sze Independent non-executive Director

Aged 71. Appointed as an Independent non-executive Director of the Company in 2004. Also an Independent non-executive Director of Dah Sing Financial Holdings Limited ("DSFH"), Dah Sing Bank, Limited, Dah Sing Bank (China) Limited, MEVAS Bank Limited and Dah Sing Life Assurance Company Limited. Currently the Chairman of the Audit Committees, the Nomination and Remuneration Committees of both the Company and DSFH, and a non-executive Director to a number of Hong Kong listed companies^{*}. Fellow of the Institute of Chartered Accountants in England and Wales and the Hong Kong Institute of Certified Public Accountants. Also a former partner of an international firm of accountants with which he practised for over 20 years.

Note(*): Apart from the Company and DSFH, Mr. Robert Sze also holds/held directorships in other Hong Kong listed companies during the last three years, namely, Asia Satellite Telecommunications Holdings Limited, China Travel International Investment Hong Kong Limited, Hop Hing Group Holdings Limited, Min Xin Holdings Limited, Nanyang Holdings Limited, QPL International Holdings Limited and Sunwah Kingsway Capital Holdings Limited.

Mr. Andrew Kwan-Yuen Leung Independent non-executive Director

Aged 61. Appointed as an Independent non-executive Director of the Company in 2004 and of Dah Sing Bank, Limited, a key operating subsidiary of the Company, in 2006. Currently Legislative Councillor (Industrial First). Honorary President of Federation of Hong Kong Industries and Textile Council of Hong Kong. Council member of the Hong Kong Trade Development Council. Currently also an Independent non-executive Director of China South City Holdings Limited and CN Innovations Holdings Limited. Had been an Independent non-executive Director of Meadville Holdings (BVI) Limited (dissolved).

Mr. Seng-Lee Chan Independent non-executive Director

Aged 65. Appointed as an Independent non-executive Director of the Company in August 2008 upon his retirement in June 2008 as the Chief Executive Officer of Heidelberg China Limited. Over 40 years of experience primarily in the Print Media Industry and with a sound knowledge of the Asian markets, particularly in China.

吳源田先生 *獨立非執行董事*

六十歲。於二零一二年四月獲委任為本公司獨立 非執行董事及審核委員會成員。目前亦為一家在 港上市公眾公司建聯集團有限公司之獨立非執行 董事。英國特許銀行學會會員、香港銀行學會資 深會員及名譽顧問。具近四十年豐富銀行及金融 行業經驗,彼於二零一一年在恒生銀行有限公司 及其附屬公司宣告榮休前十二年內專責企業及機 構銀行業務管理。

小林一健先生 *非執行董事*

四十九歲。於二零零九年獲委任為本公司非執行 董事。現為三菱東京UFJ銀行香港分行副總經 理。彼具逾二十五年銀行及金融業務經驗,對零 售銀行及企業銀行業務具豐富專業知識。

王祖興先生 *董事總經理兼行政總裁*

四十二歲。二零零四年獲委任為本公司執行董事 並於二零一一年四月晉升為董事總經理兼行政總 裁。二零零零年加入本公司主要營運附屬機構大 新銀行有限公司,繼二零零五年獲委任為執行董 事後,並於二零一零年三月獲擢升為董事會副主 席。彼現亦為大新人壽保險有限公司副主席、及 大新銀行(中國)有限公司與澳門商業銀行股份有 限公司之董事。英格蘭及威爾斯、以及香港之合 資格律師。彼為本公司及大新金融集團有限公司 主席王守業先生之兒子。 Mr. Yuen-Tin Ng Independent non-executive Director

Aged 60. Appointed as an Independent Non-Executive Director and a member of the Audit Committee of the Company in April 2012. Currently also an independent non-executive director of Chinney Alliance Group Limited, a public company listed in Hong Kong. Associate of The Chartered Institute of Bankers (UK), Fellow and an honorary advisor of The Hong Kong Institute of Bankers. Nearly 40 years of extensive experience in banking and financial industry with a focus on the corporate and institutional banking business management for the last 12 years prior to his retirement from Hang Seng Bank Limited and its subsidiaries in 2011.

Mr. Kazutake Kobayashi Non-executive Director

Aged 49. Appointed as a Non-executive Director of the Company in 2009. Currently Deputy General Manager of The Bank of Tokyo-Mitsubishi UFJ, Ltd. Hong Kong Branch. Rich expertise in retail banking and corporate banking, with over 25 years of experience in banking and finance.

Mr. Harold Tsu-Hing Wong Managing Director and Chief Executive

Aged 42. Appointed as an Executive Director of the Company in 2004 and promoted as the Managing Director and Chief Executive in April 2011. Joined Dah Sing Bank, Limited, a key operating subsidiary of the Company, in 2000, appointed as an Executive Director in 2005 and as the Vice Chairman in March 2010. Currently also a Vice Chairman of Dah Sing Life Assurance Company Limited, and a Director of Dah Sing Bank (China) Limited and Banco Comercial de Macau, S.A.. Qualified solicitor in England and Wales and in Hong Kong. Son of Mr. David Shou-Yeh Wong, the Chairman of the Company and Dah Sing Financial Holdings Limited.

趙龍文先生 執行董事

六十二歲。於一九八六年加入本公司主要營運附 屬公司大新銀行有限公司(「大新銀行」),並於一 九九五年擢升為執行董事,二零零四年獲委任為 本公司執行董事。現任本集團於澳門註冊成立之 澳門商業銀行股份有限公司行政總裁及董事。具 三十五年銀行業務經驗。

王伯凌先生 *執行董事*

五十一歲。於二零零四年獲委任為本公司執行董 事。於一九九五年加入本公司主要營運附屬機構 大新銀行有限公司擔任集團財務總監一職,一九 九七年晉升為大新銀行董事,多年專責集團整體 的財務管理及監控、營運操作與資訊系統職能。 於二零一一年五月晉升為大新銀行董事總經理兼 行政總裁。彼亦為大新金融集團有限公司、澳門 商業銀行股份有限公司、大新銀行(中國)有限公 司及大新人壽保險有限公司之董事。專業會計 師、英國特許公認會計師公會資深會員及香港會 計師公會會員。具逾二十五年財務管理及銀行營 運經驗。

高層管理人員

麥曉德先生 *大新金融集團有限公司執行董事及 大新銀行副行政總裁*

四十四歲。於一九九八年加入大新金融集團有限 公司,現為該公司執行董事。彼亦為大新人壽保 險有限公司、澳門保險股份有限公司、澳門人壽 保險股份有限公司、大新銀行有限公司(「大新銀 行」)、及大新銀行(中國)有限公司之董事。於二 零一一年八月由大新銀行執行董事晉升為副行政 總裁。現任大新銀行財資處及企業融資部主管, 負責銀行財資及企業融資策劃。具二十餘年英國 及香港兩地之金融服務經驗。 Mr. Lung-Man Chiu (John Chiu) Executive Director

Aged 62. Joined Dah Sing Bank, Limited ("DSB"), a key operating subsidiary of the Company, in 1986 and appointed as an Executive Director of DSB and the Company in 1995 and 2004 respectively. Currently the Chief Executive and Director of Banco Comercial de Macau, S.A. incorporated in Macau. 35 years of experience in banking.

Mr. Gary Pak-Ling Wang Executive Director

Aged 51. Appointed as an Executive Director of the Company in 2004. Joined Dah Sing Bank, Limited, a key operating subsidiary of the Company, as the Group Financial Controller in 1995 and was promoted as a Director in 1997, responsible for the overall financial management and control, operations and IT functions of the Group for a number of years since then. Promoted as the Managing Director and Chief Executive of Dah Sing Bank in May 2011. Also a Director of Dah Sing Financial Holdings Limited, Banco Comercial de Macau, S.A., Dah Sing Bank (China) Limited and Dah Sing Life Assurance Company Limited. Qualified accountant, Fellow of The Association of Chartered Certified Accountants of the U.K. and member of the Hong Kong Institute of Certified Public Accountants. Over 25 years of experience in financial management and banking.

Senior Management

Mr. Nicholas John Mayhew Executive Director of Dah Sing Financial Holdings Limited and Deputy Chief Executive of Dah Sing Bank

Aged 44. Joined Dah Sing Financial Holdings Limited in 1998 and currently an Executive Director. Also a Director of Dah Sing Life Assurance Company Limited, Macau Insurance Company Limited, Macau Life Insurance Company Limited, Dah Sing Bank, Limited ("DSB") and Dah Sing Bank (China) Limited. Promoted from Executive Director to Deputy Chief Executive of DSB in August 2011. Head of Treasury and Corporate Finance of DSB responsible for its treasury and corporate finance activities. Over 20 years of experience in financial services both in the U.K. and Hong Kong.

張祐成先生 *大新銀行執行董事兼替任行政總裁*

五十歲。於二零一零年加入本公司主要營運附屬 機構大新銀行有限公司(「大新銀行」)為執行董 事,並於二零一一年九月獲委派出任替任行政 總裁。現任大新銀行風險管理部門主管,專責制定 策略方向、整體風險管理框架及管理監督集團 風險部處之操作。加入大新銀行前,彼曾任職於 香港多家金融機構,包括美國大通銀行、恒生銀行 及中國銀行(香港),於審計及風險管理方面擔任 不同高層管理要職。具超逾二十年銀行及審計 經驗。

蘇寶鳳女士 *大新銀行執行董事*

四十九歲。於一九九三年加入本公司主要營運附 屬機構大新銀行有限公司(「大新銀行」),於二零 一一年十月獲委任為其執行董事。彼現為豐明銀 行有限公司之執行董事兼行政總裁、大新證券有 限公司之董事。現職大新銀行集團營運處主管。 英國特許會計師公會及香港會計師公會資深會 員。

陳蓮英女士

大新銀行(中國)有限公司董事兼行政總裁

五十三歲。於二零一一年加入並獲委任為本公司 主要營運附屬機構大新銀行(中國)有限公司之董 事兼行政總裁,專責中國內地之銀行業務發展、 分行經營及管理。具超逾二十五年從事中國銀行 業務經驗。 Mr. Yau-Shing Cheung (Alex Cheung) Executive Director and Alternate Chief Executive of Dah Sing Bank

Aged 50. Joined Dah Sing Bank, Limited ("DSB"), a key operating subsidiary of the Company, and appointed as its Executive Director in 2010 and appointed to be an Alternate Chief Executive in September 2011. Currently Head of Group Risk Management, responsible for strategic direction, overall risk management framework and management oversight on the Group Risk Division. Prior to joining DSB, he held a range of senior audit and risk management positions with a number of financial institutions in Hong Kong, including The Chase Manhattan Bank, Hang Seng Bank and Bank of China (Hong Kong). Over 20 years of experience in banking and auditing.

Ms. Po-Fung So (Francesca So) Executive Director of Dah Sing Bank

Aged 49. Joined Dah Sing Bank, Limited ("DSB"), a key operating subsidiary of the Company in 1993. Appointed as an Executive Director in October 2011. Currently also the Chief Executive and an Executive Director of MEVAS Bank Limited, Director of Dah Sing Securities Limited. Group Head of Operations of DSB. Fellow of The Association of Chartered Certified Accountants of the U.K. and the Hong Kong Institute of Certified Public Accountants.

Ms. Lin-Ying Chan (Kandy Chan) Director and Chief Executive of Dah Sing Bank (China) Limited

Aged 53. Joined and appointed as a Director and the Chief Executive of Dah Sing Bank (China) Limited, a key operating subsidiary of the Company, in 2011, responsible for the banking development, and branch supervision and management in the Mainland China. Over 25 years of banking experience in China.

劉成達先生 *大新銀行商業銀行處主管*

四十九歲。於一九九二年加入本公司主要營運附 屬機構大新銀行,曾於商業銀行業務範疇內擔當 不同管理職務,至二零零八年晉升為部門總經 理,其後更於二零一二年獲委派出任為大新銀行 商業銀行處主管,專責發展及管理商業銀行業 務。具逾二十年商業銀行業務經驗。

王美珍女士 *大新銀行零售銀行處主管*

四十五歲。於二零一二年二月加入本公司主要營 運附屬機構大新銀行出任零售銀行處主管,專責 發展零售銀行、銀行保險、零售證券及財富管理 業務。具逾二十三年零售及個人銀行業務經驗, 曾任職其他在港經營銀行,包括渣打銀行及中信 銀行國際。 Mr. Eddie Shing-Tat Lau Head of Commercial Banking Division of Dah Sing Bank

Aged 49. Joined Dah Sing Bank, a key operating subsidiary of the Company, in 1992 and has assumed various management positions in the Commercial Banking business before promoted as a General Manager in 2008 and the Head of Commercial Banking Division in 2012, responsible for overseeing and supervising commercial banking business. Over 20 years of experience in commercial banking.

Ms. Phoebe Mei-Chun Wong Head of Retail Banking Division of Dah Sing Bank

Aged 45. Joined Dah Sing Bank, a key operating subsidiary of the Company, as the Head of Retail Banking business in February 2012, responsible for the development and management of overall retail banking, bancassurance, retail brokerage and wealth management. Over 23 years of experience in retail and personal banking business with other banks operating in Hong Kong, including Standard Chartered Bank and Citic Bank International.

註:董事及高層管理人員於二零一一年十二月三十一日 按證券及期貨條例第XV部須予申報之所持有本公 司及其相聯公司股份或相關股份權益(如適用)已於 本公司二零一一年年報內董事會報告書中「董事及 行政總裁權益」上具實披露。 Note: Interests of Directors and Senior Management in shares and underlying shares of the Company or its associated corporations, if any, within the meaning of Part XV of the Securities and Futures Ordinance as at 31 December 2011 are disclosed in the "Interests of Directors and Chief Executive" of the Report of the Directors as included in this 2011 Annual Report of the Company.

繼往十年、掀示前瞻,本集團堅定「與亞洲齊步 成長」的信念。儘管近數年來,環球金融及全 球經濟狀況亦極具挑戰,本集團相信亞洲市場 較之其他地區復甦更為迅速,稍待時日,定能 惠及本集團核心業務。 We firmly believe in "Growing with the Asian Region" over the past decade or so. Whilst over the past few years, conditions in global financial markets and in the global economy have been very challenging, we are of the view that the Asian markets have recovered more quickly than other global markets, and that over time this will be beneficial to our core businesses.

二零一一年上半年以與 中國內地相關業務需求 為主導下貸款增長強勁, 下半年市況隨著歐洲市場 危機持續升溫而漸趨 嚴峻, 全球市況波動 加劇,增長放緩、資金成 本上調壓力增加。綜觀整 年,通脹高企,對成本構 成相當壓力,最終令經營 成本增加,尤以是年度上 半年為甚。儘管年內整體 市況之種種不利,本集團 股東應佔溢利仍然微升, 由二零一零年的十億七千 四百萬港元, 卜升至是年度 的十億七千八百萬港元。



相較二零一零年底,恆生指數收報下調至約18,400點,反映二零一一年下半年市況愈趨困難。

Relative to 2010 year end, Hang Seng Index dropped to close at around 18,400 points, reflecting the more difficult conditions in the second half of 2011.

After a strong start in the first half of 2011, with rapid loan growth, mainly driven by demand from Mainland China related business, conditions became more difficult into the second half of the year, with a slow-down in growth, increased pressure on funding costs, and a much more volatile global market environment, as events in Europe continued to unfold. Inflation remained heightened during the course of the year, which led to meaningful pressure on costs, adding to the cost increases incurred, particularly in the first half of the year as we grew our business. Despite the overall difficult conditions experienced during the year, we were able to report a mild increase in profit attributable to shareholders, up from HK\$1,074 million in 2010 to HK\$1,078 million in the year.

Loan growth and deposit growth were both strong, rising by 14% and 16% respectively during the year. Loan growth was driven

貸款及存款增長均顯 強勁,於年內分別增加百分 之十四及百分之十六。

貸款增長主要由與中國內地相關業務所帶動, 尤以跨境貿易融資最為突出,本集團是以繼續 配合在港與內地相關業務(包括離岸人民幣 業務)之整體勢頭下而爭取擴展。儘管資產 收益回報於年內大致不變,存款競爭激烈, 尤其於下半年,存款成本顯著上漲,令本集團 淨息差收窄。雖然本集團錄得相對強勁的業務 增長,但整體淨利息收入仍然受壓。 largely by Mainland China related business, particularly cross-border trade finance, as we continued to position our growth in line with the overall development of RMB related business in Hong Kong. Although asset yields were broadly unchanged, strong competition for deposits, particularly in the second half of the year pushed up deposit costs significantly, thus reducing our net interest margin, and placing our overall net interest income under pressure, notwithstanding the relatively strong business growth.

大新銀行之全資附屬公司大新銀行(中國)有限 公司(「大新銀行(中國)」)現於中國內地五個 城市營運,其覆蓋網絡包括建於深圳之總部、 與設立於上海、廣州、南昌及鎮江之分行。 本集團之中國內地聯營公司重慶銀行股份 有限公司(「重慶銀行」)於年內表現持續卓越, 應佔盈利貢獻上升百分之四十二至三億五千 三百萬港元。 Dah Sing Bank's wholly owned subsidiary, Dah Sing Bank (China) Limited ("**DSB (China)**"), now operates in five cities in China, with a network comprising the Shenzhen headquarters, and branches in Shanghai, Guangzhou, Nanchang, and Zhenjiang. Our investment in Bank of Chongqing ("**BOCQ**") performed well again during the year, with an increase in contribution of attributable profit by 42% to HK\$353 million.



大新銀行(中國)廣州分行 於二零一一年啓業。 Dah Sing Bank (China) Guangzhou Branch opened for business in 2011.

資本及規管

本集團自金融危機後數年來已逐步顯著增強 本集團銀行業務核心資本基礎,落實增加本集團 核心資本充足率,由二零零七年年底百分之 九點一提升至二零一一年年底百分之十點五。 本集團深信此較強化之股份資本基礎將有助對 將於二零一三年於香港推行之巴塞爾準則Ⅲ 資本制度作準備,以配合本集團業務定位和 進一步擴展。

董事會

自二零一一年四月一日起,黃漢興先生獲擢升 為董事會副主席且退任董事總經理兼行政總裁 職務,但保留其於本公司執行董事職務。於同 日,王祖興先生獲委任為本公司新任董事總經 理兼行政總裁。

Capital and Regulation

We have taken steps to strengthen the core capital base of our banking business significantly over the years since the financial crisis, and have increased our core capital ratio from 9.1% at the end of 2007 to 10.5% at the end of 2011. We believe that this stronger equity capital base will assist us in preparing for the introduction of the Basel III capital regime, which is to be introduced in Hong Kong in 2013, and to position us for further growth in our businesses.

Board of Directors

With effect from 1 April 2011, Mr. Hon-Hing Wong (Derek Wong) was promoted as the Vice Chairman of the Board and vacated from his office as the Managing Director and Chief Executive while remaining as an Executive Director of the Company. On the same day, Mr. Harold Tsu-Hing Wong was appointed as the new Managing Director and Chief Executive of the Company.

莊先進先生及韓以德先生服務大新集團公司多 年後,於二零一一年五月二十七日宣告榮休, 分別退任本公司獨立非執行董事職務。於同 日,劉雪樵先生因於二零一一年年初辭任本集 團各營運附屬公司職務亦退任非執行董事職 務。

本公司董事會感謝莊先進先生、韓以德先及 劉雪樵先生於在任期間對本公司作出之寶貴 貢獻。

前瞻

二零一一年市況由上半年瀰漫較樂觀市場氣 氛,至下半年市況逆勢轉弱,再度關注歐洲經 濟不穩之局面和潛伏隱憂,可能連鎖反應牽累 全球其他區域。

踏入二零一二年年初,本集團注意到各大金融 市場相對較佳的投資氣氛,惟全球經濟前景持 續疲弱。年內,多個關鍵國家領導層選舉及與 之緊隨變革在即,大可預計有關國家的主要發 展政策得有待新領導班子組成後始漸明確。近 觀與本地市場息息相關的中國內地經濟增長前 景卻放緩跡象。

綜合以上所述,本集團對前景觀望保持審慎, 並預計業務增長可能放緩。二零一二年及往後 年度,本集團透過全資附屬公司大新銀行(中 國)及通過於重慶銀行之投資發展中國內地業 務仍為重要。香港方面,本集團預期現時穩定 但相對緩慢增長之市況將持續一段時間。

二零一二年將會是本集團重要的一年,其主要 附屬公司大新銀行已經營六十五載。回顧過 往,經歷許多,當中包括集團上市、購入香港 工商銀行(後夥同中國建設銀行於一九九四年 至二零零二年期間以建新銀行名義在港經營合 營銀行)、永安銀行、澳門商業銀行、本集團 於重慶銀行百分之二十之權益,及設立大新銀 行(中國)。本集團營運集中於華南一帶、香港 及澳門,本集團深信往後三十五年仍有無數機 會陸續湧現。 After long service with the Dah Sing Group of companies, Messrs. John William Simpson and David Richard Hinde retired from their office as an Independent Non-Executive Director of the Company with effect from 27 May 2011. On the same day, Mr. Frederic Suet-Chiu Lau also resigned as a Non-Executive Director after retiring from various operating subsidiaries of the Group at the beginning of 2011.

The Board of the Company expresses its appreciation to Messrs. John Simpson, David Hinde and Frederic Lau for their invaluable contributions to the Company during their tenure of service.

Future Prospects

2011 was a year with a more optimistic tone and solid growth in our core markets in the first half of the year turning to a more subdued environment in the second half, with a refocus on economic imbalances in Europe and their potential knock-on effect for the rest of the world.

Coming into the beginning of 2012, we have seen relatively positive sentiment in major financial markets, whilst economic prospects globally remain subdued. There are leadership elections and forthcoming changes in a number of major countries during the year, and it is likely that major policy developments in those countries will not be seen until the new leaderships are in place. Closer to home, we have seen some softening in outlook for economic growth in Mainland China.

Taking all of this into account, we maintain a cautious outlook, and anticipate that business growth may slow down. The development of our business in Mainland China, both through our own wholly owned subsidiary DSB (China), as well as through BOCQ, remains important for 2012 and beyond. In Hong Kong, we expect the current stable but relatively slow growing market conditions to maintain for a period of time.

2012 will be an important year for our Group, as it will be the 65th year of operation of our key subsidiary, Dah Sing Bank. Many things have happened over the past years, including the listing of the group, the acquisitions of Hongkong Industrial and Commercial Bank, and subsequently operating as a joint venture bank with China Construction Bank under the name Jian Sing Bank in Hong Kong (1994-2002), Wing On Bank, Banco Comercial de Macau, our 20% stake in BOCQ, and the establishment of Dah Sing Bank (China) amongst others. With our operations centred in Southern China, Hong Kong and Macau, we believe there are numerous opportunities still to come in the next 35 years.

策略上,本集團深明香港與中國內地緊密合作 可締造重要及獨特的商機,建造港珠澳大橋、 與現正落實中的中國「十二五」規劃將進一步 加深相互融合,對香港至為重要。香港及澳門 之離岸人民幣業務多類別急速發展,為增長之 主要來源。本集團將致力發展離岸人民幣借貸 及收費服務業務,並向客戶提供橫跨香港及 中國內地之綜合服務。

最後,本人藉此感謝諸位董事所作出之貢獻, 並謹代表董事會對各級員工在過往一年之辛勤 與努力、以及客戶與股東之支持表示謝意。 Strategically, we continue to see the closer integration between Hong Kong and the Mainland as an important and unique business opportunity, especially for Hong Kong, with the building of the Hong Kong-Macau-Zhuhai Bridge and the closer integration anticipated under the 12th Five Year Plan of China currently underway. The offshore RMB business in Hong Kong and Macau continues to develop rapidly in a number of different areas, and are important sources of growth. We will strive to grow our offshore RMB lending and fee income businesses, and provide integrated services across Hong Kong and Mainland to our customers.

Finally, I would like to thank my fellow directors for their valuable contribution and extend on behalf of the Board, our appreciation to all our colleagues for their hard work and dedication over the past year, and also our appreciation of the support from our customers and shareholders.

主席 王守業

香港 二零一二年三月二十一日

David Shou-Yeh Wong Chairman

Hong Kong, 21 March 2012



大新管理全人聚於大新在港總部祝願新歲豐年。 Dah Sing Management at the Hong Kong headquarters building celebrating the Chinese New Year of Dragon.

財務撮要

Financial Highlights

本年度集團財務表現撮要概列於下表:

The highlights of the Group's financial performance for the year are summarised in the table below:

		二零一一年	二零一零年	變動
		2011	2010	Variance
淨息差	Net interest margin	1.41%	1.68%	
百萬港元	HK\$ Million			
扣除減值虧損前	Operating profit before			
之營運溢利	impairment losses	978.3	1,147.3	-14.7%
扣除減值虧損後	Operating profit after			
之營運溢利	impairment losses	797.2	1,049.5	-24.0%
除税前溢利	Profit before taxation	1,227.1	1,267.6	-3.2%
年度溢利	Profit for the year	1,077.6	1,074.0	+0.3%
股東應佔溢利	Profit attributable to shareholders	1,078.3	1,074.1	+0.4%
客戶貸款	Advances to customers	82,634	72,749	+13.6%
客戶存款	Customers' deposits	113,369	97,281	+16.5%
已發行的存款證	Certificates of deposit issued	3,164	4,746	-33.3%
存款合計	Total deposits	116,533	102,027	+14.2%
已發行的債務證券	Issued debt securities	2,718	1,943	+39.9%
後償債務	Subordinated notes	3,698	4,684	-21.1%
資產合計	Total assets	147,188	131,839	+11.6%
負債合計	Total liabilities	132,231	118,293	+11.8%
股東資金	Shareholders' funds	14,941	13,528	+10.4%
淨利息收入/營運收入	Net interest income/operating			
	income	76.6%	80.6%	
成本對收入比率	Cost to income ratio	61.0%	52.7%	
平均總資產回報	Return on average total assets	0.8%	0.9%	
平均股東資金回報	Return on average shareholders' func	ls 7.6%	8.8%	
貸款(不包括貿易票據)	Loan (excluding trade bills)			
對存款(包括已發行	to deposit (including certificates			
的存款證)比率	of deposit issued) ratio	69.4%	70.5%	

財務回顧

面對二零一一年更為嚴峻的營運環境,尤其本 年度下半年市場更為波動,本集團仍錄得輕微 的淨溢利增長,股東應佔溢利達十億零七千八 百萬港元。

Financial Review

Against a more difficult operating environment in 2011, especially with a higher level of market volatility during the second half year, we were able to report a small growth in our net profit, with profit attributable to shareholders reaching HK\$1,078 million.

財務回顧(續)

年內,由於業務增長之效益被淨息差之收窄所 抵銷,淨利息收入輕微跌至十九億一千九百萬 港元。淨息差由百分之一點六八按年下調至百 分之一點四一,主要由於資金成本尤其於本年 度下半年上漲。淨息差下調抵銷了平均貸款額 顯著增長以及輕度回升之資產收益回報率所帶 來的收益。此外,本集團繼續維持以持有相對 較多短期流動資產之較高流動性的資產負債 表。此策略雖審慎,但對息差造成一定的負面 影響。

年內,淨服務費及佣金收入增加約百分之七點 五,主要受本集團之財富管理及銀行保險業務 改善所帶動。買賣收入大幅增加,主要為有關 本集團已發行債務價值變動之公平值虧損顯著 減少所致。一般買賣業務表現與去年相比,相 對平穩。

貸款減值虧損及其他信貸撥備由九千八百萬港 元增至一億八千一百萬港元,主要與本集團商 業銀行業務之少數不良貸款以及若干證券投資 之綜合減值支出有關。

本集團持續投資旗下業務,雖然人手增長於本 年度下半年因市況欠佳而減慢,但上半年人手 有所增長。增加人手及核心市場相對較高之通 脹,導致本集團銀行系營運支出由十二億八千 萬港元增加百分之十九點五至十五億三千萬港 元。部分支出增加亦與本集團大新銀行(中國) 持續擴展中國內地業務有關。

於二零一一年,營業額表現較溢利改善為優。 貸款增長令人鼓舞,於年內增加百分之十三點 六,主要由與中國內地相關業務所帶動,尤以 跨境貿易融資最為突出,原因是本集團繼續以 配合香港的人民幣相關業務之整體發展而爭取 擴展。本集團按年上升百分之十六之存款增長 大體上足以支援貸款增長,令本集團有能力不 須於批發市場融資,亦可以繼續就本集團之業 務發展提供足夠資金,導致已發行之存款證結 餘下降,客戶存款總額及已發行之存款證總額 因而僅上升百分之十四。

Financial Review (Continued)

Net interest income was down slightly for the year at HK\$1,919 million, with the benefit coming from business volume growth more than offset by net interest margin ("NIM") contraction during the year. NIM decreased year on year from 1.68% to 1.41%, mainly due to increased funding cost, particularly in the second half of the year, which more than offset the gains brought by the significantly higher average loan balances, and some modest recovery in asset yields. In addition, we continued to maintain a liquid balance sheet, with relatively high levels of short term liquid assets, which whilst prudent, had some negative impact on margins.

Net fee and commission income was up by around 7.5% for the year, driven mainly by progress in the Group's wealth management and bancassurance businesses. Trading income was up sharply, primarily as a result of a much smaller fair value losses relating to changes in the value of our own issued debt. Underlying trading performance was relatively stable compared with the prior year.

Loan impairment losses and other credit provisions increased from HK\$98 million to HK\$181 million, relating both to a small number of problem loans in our commercial banking business, and to the collective impairment charge on certain securities investments.

We continued to invest in our businesses, with headcount increase in the first half of the year, although this slowed in the second half due to the weaker business conditions in the market. This expansion, coupled with the relatively high inflation in our core markets, led to growth in operating expenses of 19.5% from HK\$1.28 billion to HK\$1.53 billion for our Group. The higher cost base was driven by higher staff expenses, advertising and promotion, and premises depreciation costs. Part of the expense increase also related to the continued expansion of our Mainland China business, Dah Sing Bank (China).

Performance in terms of volume was stronger than improvement in profit in 2011. Loan growth was encouraging, up 13.6% during the year, largely driven by Mainland China related business, particularly cross-border trade finance, as we continued to position our growth in line with the overall development of RMB related business in Hong Kong. This was broadly matched by deposit growth (up 16% year on year), which meant that we were able to continue to fund our business growth without having to raise external funding from wholesale market sources, resulting in a lowering in the balance of certificates of deposit issued, and therefore total customer deposits and certificates of deposit issued only increased 14%.

財務回顧(續)

於二零一一年十二月三十一日,本集團銀行系 之貸款及墊款總額為八百二十六億港元,較二 零一零年上升百分之十三點六。儘管信用卡及 私人借貸亦繼續穩步增長,本集團之商業銀行 業務(包括於香港及中國之貿易融資)取得較快 速增長。

在競爭更為劇烈之市場,及銀行為支持本地市 場迅速借貸增長而日益增加之資金需求下,客 戶存款包括已發行的存款證合共為一千一百六 十五億港元,較去年上升百分之十四。扣除貿 易票據,本集團於二零一一年十二月三十一日 之貸存比率為百分之六十九點四,較之二零一 零年底為百分之七十點五。

本集團之中國內地聯營公司重慶銀行於年內持 續錄得溢利新高,本集團應佔盈利為三億五千 三百萬港元,較去年增長百分之四十二。此項 投資於二零一一年大幅增加之溢利貢獻有助提 升本集團綜合淨溢利略高於二零一零年之水 平。

集團資產總值達一千四百七十二億港元,較二 零一零年增加百分之十二。年內本集團贖回及 註銷全數早前發行及可於二零一一年六月贖回 之總值一億五千萬美元之二級次等後償債務。

業務表現回顧

個人銀行

儘管集團專注於香港及澳門之零售銀行業務、 顯客理財及私人銀行服務之個人銀行業務之營 運收入輕微增長,該業務所錄得之整體淨溢利 較二零一零年下跌,主要由於營運支出及貸款 減值虧損增加所致。

雖然貸款結餘相對二零一零年錄得微升及客戶 存款於二零一一年年底較二零一零年年末結餘 增加百分之十,個人銀行業務之淨利息收入較 之二零一零年僅輕微上升。相對疲弱淨利息收 入表現乃由於貸款收益率改善緩慢,以及因年 內尤其於二零一一年下半年存款競爭激烈而導 致存款成本大幅上漲所致。

Financial Review (Continued)

As at 31 December 2011, our Group's total gross loans and advances amounted to HK\$82.6 billion, an increase of 13.6% over 2010. A faster rate of expansion was achieved by our commercial banking businesses, including trade finance, in both Hong Kong and China, although our credit card and consumer lending continued to grow at a solid pace.

Customers' deposits plus certificates of deposit issued totalled HK\$116.5 billion, an increase of 14% over the previous year amidst a more competitive market and increasing funding demands by banks to support the rapid loan growth in the local market. Excluding trade bills, the loan to deposit ratio of the Group was 69.4% as at 31 December 2011, compared with 70.5% at the end of 2010.

Our associate company in Mainland China, Bank of Chongqing, continued to generate record profits during the year, and our share of its earnings was HK\$353 million, an increase of 42% over the prior year. The much higher amount of profit contribution from this investment in 2011 helped to raise our consolidated net profit to slightly higher than 2010.

Total assets of the Group reached HK\$147.2 billion, an increase of 12% over 2010. During the year, we called and retired the entire previously issued US\$150 million Lower Tier 2 subordinated debt, which was callable in June 2011.

Highlight of Business Performance

Personal Banking

Our Personal Banking business, serving the retail banking, VIP banking and private banking market segments mainly in Hong Kong and Macau, reported a reduction in overall net profit when compared with 2010, caused predominantly by higher operating expenses and higher loan impairment losses, despite a modest growth in the operating income.

Although loan balance was slightly up on 2010 and customer deposits at the end of 2011 were up by 10% when compared with the 2010 year-end balance, net interest income of our Personal Banking business was up only modestly on 2010. The relatively subdued performance on net interest income was caused by the slow improvement in loan yields, and the much higher cost of deposits in response to the keen competition for deposits in the year, especially during the second half of 2011.

業務表現回顧(續)

個人銀行(續)

個人銀行業務於二零一一年錄得較為強勁之非 利息收入,令人非常鼓舞,增長主要來自財富 管理業務及銀行保險銷售及分銷。

由於本集團持續致力吸納高資產淨值及富裕之 客戶,顯客理財客戶之數目大幅增加。擴展財 富管理產品及提升投資及銀行保險服務,包括 增聘顯客理財銷售及服務人員,均令本集團之 財富管理業務得以進一步改善其向客戶提供之 服務及提升服務費收入之貢獻。

個人銀行業務之營運支出於二零一一年錄得大 幅增加,乃由於增聘零售業務銷售及服務員 工、提升分行網絡、擴展及提升零售分行內之 零售證券買賣中心、廣告及推銷成本上升,以 及雷曼相關之成本撥備回撥較二零一零年減少 所致。

雖然零售借貸組合之資產質素保持理想,而實 際貸款損失率維持在相對較低之水平,但本集 團綜合減值因於年內之無抵押信用卡及個人貸 款餘額持續上升而需增加,導致二零一一年之 貸款減值提撥增加。

年內,無抵押借貸,包括信用卡及私人貸款相 對按揭貸款較為增長強勁,反映本集團對該類 業務發展作不懈之努力。於二零一一年,本集 團推出新大新銀聯雙幣信用卡及Visa PayWave 卡。更值得鼓舞的是本集團之信用卡發展及推 廣活動於年內受到業內發卡機構之認同而使大 新銀行於二零一一年獲得多個獎項,當中包括 VISA頒發之「二零一零/二零一一年新 PayWave項目」獎,以及萬事達卡頒發之「香港 卡消費最高市場增長季軍」獎。

本集團於年內作出策略性突破,於二零一一年 年底前推出安基財務,此新品牌旨在打進本集 團零售銀行業務未能充份參與之香港消費財務 市場。預期此新品牌日後將為個人銀行業務之 業績帶來正面貢獻。

Highlight of Business Performance (Continued)

Personal Banking (Continued)

It was very encouraging to have recorded a stronger non-interest income generated by our Personal Banking business in 2011, with the increase coming mostly from our wealth management activities and bancassurance sales and distribution.

With our continuous efforts in attracting high net worth and mass affluent customers, we achieved a meaningful growth in the number of VIP customers. The expansion of wealth management products and enhancement of our investment and bancassurance services including the recruitment of more VIP sales and services officers enabled our wealth management business to further improve its services to customers and contribution to our fee income.

The relatively sizeable increase in the operating expenses of our Personal Banking business in 2011 resulted from the expansion of retail business sales and services staff, upgrade of our branch network, expansion and upgrading of our retail securities trading centres within the retail branches, increases in advertising and promotion costs, and a lower write-back of Lehman related cost provisions when compared with 2010.

Whilst the asset quality of our retail lending portfolio remained benign with actual loan loss rate at relatively low level, the continued increase in the balance of our unsecured credit card and personal loans in the year led to a higher level of collective impairment required, and therefore a higher charge of loan impairment in 2011.

Our effort in growing the unsecured lending, including credit cards and personal loans, was reflected in a comparatively stronger growth rate in these loans relative to the growth in mortgage loans in the year. We launched new Dah Sing China UnionPay dual currency card and the new Visa PayWave card in 2011, and were encouraged that our card development and promotion efforts in the year were recognised by industry bodies, with awards received by Dah Sing Bank in 2011 including recognition by VISA on "New PayWave Program 2010/2011", and by MasterCard as the "2nd Runner Up for the Highest Growth Rate in 2011 on Card Spending (HK)".

We made a strategic breakthrough in the year by launching OK Finance before the end of 2011, operating under this new brand to target at the Hong Kong consumer finance segment not sufficiently penetrated by our own retail banking operation. This is expected to generate positive contribution to our Personal Banking business results in the future.

業務表現回顧(續)

個人銀行(續)

隨著本集團商業銀行業務借貸客戶持續強勁之 貸款需求,零售銀行業務對年內提升客戶存款 水平,以維持本集團銀行系之整體貸存比率於 合理水平扮演非常重要角色。

本集團繼續提升及翻新香港之分行網絡,旨在 提升零售及顯客理財銀行服務。於二零一一年 年底,集團之分行網絡包括於香港以大新銀行 及豐明銀行經營之四十八間零售分行,其中二 十六間提供零售證券買賣中心,以供零售客戶 進行證券買賣。

商業銀行

商業銀行(包括貿易融資、商業借貸、銀團貸款、機械融資及車輛融資)錄得相對於二零一 零年大幅增長之貸款結餘,惟淨溢利減少。盈 利能力水平下跌,主要由於資金成本於二零一 一年大幅上漲,導致淨利息收入及淨息差減少 所致。

商業銀行業務之整體貸款結餘(包括貿易融資 及用於香港以外之商業貸款,惟不包括載於集 團於澳門及中國之附屬公司之商業銀行貸款) 較二零一零年上升百分之二十二,主要由向中 小企業提供貿易融資、商業貸款及機械融資所 帶動。本集團年內大部分貿易融資及商業貸款 之增加主要為涉及內地公司之跨境人民幣貿易 結算及融資交易所推動。

為把握香港作為離岸人民幣結算中心之商機, 以及日益增加之跨境交易量,本集團已成立跨 境業務發展團隊,專注為主要在珠江三角洲地 區經營之公司提供更優質之銀行服務。本集團 亦為這些於中國及香港營運之公司提供更靈活 之融資組合。

Highlight of Business Performance (Continued)

Personal Banking (Continued)

With the continuing strong loan demand coming from the borrowing customers of our Commercial Banking business, our Retail Banking business played a crucial role in generating an increasing level of customer deposits in the year to help sustain the Banking Group's overall loan to deposit ratio at a reasonable level.

We continue to upgrade and renovate our branch network in Hong Kong with the objective to improve our retail and VIP banking services. As of the end of 2011, our branch network includes 48 retail branches in Hong Kong under the name of Dah Sing Bank and MEVAS Bank, of which 26 are offering retail securities centres for retail customers' securities trading.

Commercial Banking

Commercial Banking, which includes trade finance, commercial lending, syndicated lending, equipment finance and vehicle finance, reported a significantly higher loan balance but lower net profit when compared to 2010. The lower level of profitability was caused mainly by a substantial increase in funding cost in 2011, resulting in lower net interest income and net interest margin.

Overall loan balance under Commercial Banking businesses, including trade finance and commercial loans for use outside Hong Kong, but excluding commercial banking loans booked by our subsidiaries in Macau and China, was up 22% relative to 2010, boosted primarily by trade finance, commercial loans and equipment finance mostly to small and medium sized enterprises ("SME"). A large proportion of the increases in our trade finance and commercial loans were related to cross-border RMB trade settlement and financing transactions involving Mainland companies.

In order to better capture the opportunities arising from the platform of Hong Kong as the offshore RMB settlement centre and increasing volume of cross-border transactions, our Cross-Border Business Development team has been set up with a focus to provide better banking services to companies operating mainly in the Pearl River Delta region. A more flexible financing package is offered to such companies operating both in China and in Hong Kong.

業務表現回顧(續)

商業銀行 (續)

隨著跨境人民幣相關交易的增加,加上本集團 為商業客戶提供各類財資產品,較之二零一零 年,本集團錄得較高之客戶交易量及服務費收 入。

此外,為方便本集團中小企客戶可選擇在內地 以人民幣付款,本集團亦在其商務卡組合中增 設新產品,即中國銀聯雙幣公司卡。

本集團抓緊香港政府為支持香港中小企之發展 而提供之融資計劃,繼續透過中小企融資擔保 計劃及香港按揭證券公司於二零一一年一月新 推出之中小企融資擔保計劃支持其客戶。

本集團繼續與各行各業及各大商會保持緊密聯 繫,以擴大集團之業務範圍,尤其是為香港中 小企服務。於二零一二年一月初,本集團贊助 香港工業總會舉辦之「重慶.香港周」活動。該 活動旨在提供香港中小企透過在內地客戶間建 立品牌認知,在中國開發其銷售和營銷拓展之 機會。

為提供資金應付強勁之貸款增長,本集團之商 業銀行部不懈努力增加客戶存款,存款結餘於 二零一一年錄得顯著增長。

本集團商業銀行貸款組合之資產質素大致維持 理想。儘管車輛融資業務錄得較高之個別減值 虧損,本集團之一般商業銀行及機械融資業務 之貸款減值回撥增加,令二零一一年整體之貸 款減值提撥有所減少。

儘管貸款業務有所增長及服務費收入之改善令 人鼓舞,集團商業銀行業務於二零一一年之營 運收入總額及淨溢利仍低於二零一零年,主要 原因為儘管貸款收益率有輕微改善,貸款息差 因所付資金成本大幅增加而收窄而導致淨利息 收入有所減少所致。

Highlight of Business Performance (Continued)

Commercial Banking (Continued)

With the increased level of cross-border RMB related transactions and our offering of different treasury products to our commercial customers, we recorded a higher volume of customer transactions and stronger fee income when compared to 2010.

We have also added another product to our commercial card portfolio, namely China UnionPay Dual Currency corporate card in order to provide RMB payment option for our SME customers for use in the Mainland.

Riding on the financing schemes provided by the Hong Kong Government to support the development of SMEs in Hong Kong, we continued to support our customers via SME Loan Guarantee Scheme as well as the newly launched SME Financing Guarantee Scheme introduced by the Hong Kong Mortgage Corporation in January 2011.

We continued to maintain a close relationship with various industry and major trade associations to expand our reach, especially in serving Hong Kong SMEs. Early in January 2012, we provided a sponsorship for the event of Chongqing Hong Kong week organised by the Federation of Hong Kong Industries. The event aimed to provide Hong Kong SMEs the opportunity to develop their sales and marketing penetration in China through building up recognition of their brand names amongst Mainland consumers.

To help fund the strong loan growth, our Commercial Banking division made a stronger effort in growing customer deposits, and achieved notable increase in deposit balance in 2011.

Asset quality of our Commercial Banking loan portfolio remained benign in general. Although higher individual impairment losses were recorded in our vehicle finance business, a higher write-back in loan impairment provision for our general commercial banking and equipment finance businesses led to a lower overall loan impairment charge in 2011.

Despite the increase in its loan book and an encouraging improvement in fee income, the total operating income and net profit of our Commercial Banking businesses in 2011 was lower than 2010, caused largely by lower net interest income, which was a result of tighter loan margins caused by the much higher cost of funds paid, in spite of a modest improvement in the loan yields.

業務表現回顧(續)

財資業務

儘管本集團為證券投資組合作綜合減值,但受 惠於淨利息收入及非利息收入增加,加上證券 出售虧損減少,二零一一年的財資業務表現有 所改善。

雖然全球投資市場於二零一一年上半年大致上 有所改善,但第三季期間之新一輪歐洲主權債 務危機,導致下半年之市況更為波動。在此市 況下,本集團之財資業務部繼續維持審慎之方 式管理其剩餘資金及信貸投資。然而,隨著本 集團剩餘資金平均水平較高,本集團之財資業 務於二零一一年逐步擴大其證券投資組合,令 剩餘資金投資之整體收益及財資業務之淨利息 收入得以改善。

為應付跨境人民幣相關交易量增加及滿足客戶 對財資產品及服務之需求,本集團之財資業務 部與商業銀行部攜手合作,致使二零一一年除 錄得一般外匯及其他買賣收入外,還錄得額外 非利息收入。

本集團於二零一一年決定採取審慎措施,為投 資組合提撥一億港元之綜合減值撥備,以平衡 或會影響本集團之債務證券投資組合之歐元區 危機所產生之風險及不明朗因素。

相對於二零一零年因減低及緩和風險措施而出 售證券錄得重大的虧損,及導致本集團之財資 業務淨虧損,本集團財資部於二零一一年,受 惠於營運收入增加及證券出售虧損減少,錄得 大幅改善之業績。

Highlight of Business Performance (Continued)

Treasury

Our Treasury, on the back of stronger net interest income and noninterest income, and lower securities disposal loss, achieved improved performance in 2011, despite making a collective impairment on our securities investment portfolio.

Whilst the global investment market was generally improving during the first half of 2011, in response to the renewed European sovereign debt crisis during the third quarter, a more volatile second half year was experienced. Against such a market backdrop, our Treasury division continued to maintain a cautious approach in managing its surplus funds and investment in credit. Nevertheless, with a higher average level of surplus funds, our Treasury gradually expanded our securities investment portfolio during 2011, which contributed to improve our overall yields on surplus funds investments, and Treasury's net interest income.

Working with our Commercial Banking division in serving the increasing volume of cross-border RMB related transactions and meeting customers' need for more treasury products and services, our Treasury division was able to generate additional non-interest income in 2011, in addition to the normal foreign exchange and other trading income.

As a prudent measure to balance against the risk and uncertainties of the Eurozone crisis that may affect our debt securities investment portfolio, we had taken the decision to charge a HK\$100 million provision by way of collective impairment on our investment portfolio in 2011.

Against the more significant loss on securities disposal in 2010 as a result of our risk reduction and mitigation actions, and a net loss recorded by our Treasury in 2010, our Treasury division, underpinned by the higher operating income and a lower securities disposal loss, recorded much improved results in 2011.

業務表現回顧(續)

澳門商業銀行(「澳門商業銀行」)

於二零一一年年底,澳門商業銀行之貸款及存 款分別較二零一零年增加百分之九及百分之 五,而貸款對存款比率則於二零一一年年底企 於百分之七十點五。存款競爭於年內加劇,導 致資金成本增加及淨息差收窄,營運收入與二 零一零年水平相若。受惠於貸款的減值提撥減 少,加上澳門商業銀行於二零一零年之部分業 績受若干證券出售虧損之影響,澳門商業銀行 於二零一一年按澳門本地會計基礎計算之整體 淨溢利較二零一零年增加百分之十二。隨著調 整於收購澳門商業銀行時確認之無形資產攤銷 及若干集團調整,加上二零一一年之攤銷開支 減少,澳門商業銀行於二零一一年在集團財務 報告內確認之溢利較二零一零年高百分之五十 二。

澳門商業銀行於二零一一年年底於澳門經營合 共十五間分行,提供服務予澳門的商業及零售 銀行客戶。

大新銀行(中國)

大新銀行(中國)有限公司(「大新中國」)(為大 新銀行於二零零八年在中國本地註冊成立之全 資附屬公司)年內加強信貸管理及擴大存款基 礎,以於二零一一年年底前符合維持低於百分 之七十五之貸存比之監管規定,整體溫和增 長,惟年內客戶存款錄得大幅增長。於二零一 一年,大新中國錄得輕微之淨溢利貢獻。

大新中國現透過包括深圳總部、上海分行、南 昌分行、鎮江分行及廣州分行之網絡,於中國 五個城市營運,為中國之客戶提供商業及零售 銀行業務。本集團繼續努力策劃及籌備在內地 市場其他城市開設更多分支行。

豐明銀行

隨著於二零一零年年底將大部分豐明銀行業務、分行及客戶轉至大新銀行後,豐明銀行僅於香港提供有限度之商業銀行及接受存款服務,並於二零一一年保留一間分行。

Highlight of Business Performance (Continued)

Banco Comercial de Macau ("BCM")

BCM's loans and deposits at the end of 2011 grew 9% and 5% respectively against 2010, with a loan to deposit ratio standing at 70.5% at 2011 year end. Competition for deposits was intense throughout the year, resulting in a higher cost of funds and tighter net interest margin, and a flat operating income when compared with 2010. Benefiting from lower loan impairment charges, and with BCM's 2010 results partially affected by certain securities disposal losses, the overall 2011 net profit of BCM measured on Macau local book basis was up 12% on 2010. Adjusting for the amortisation of intangible assets (recognised at the initial acquisition of BCM) and some Group level adjustments, and with a lower 2011 amortisation charge, the 2011 profit of BCM recognised in our Group level financial reporting was 52% higher than 2010.

Serving both commercial and retail banking customers in Macau, BCM operated a total of 15 branches in Macau as of the end of 2011.

Dah Sing Bank (China)

Dah Sing Bank (China) Limited ("DSB China"), a wholly owned subsidiary of Dah Sing Bank locally incorporated in China in 2008, moderated its growth in the year with the added emphasis on strengthening its credit control and expansion of its deposit base so that it could meet the regulatory requirement on maintaining the loan to deposit ratio at below 75% by the end of 2011, and a significant growth in customer deposits was recorded in the year. DSB China reported a modest net profit contribution in 2011.

DSB China now operates in five cities in China, with a network comprising the Shenzhen headquarters, and branches in Shanghai, Nanchang, Zhenjiang and Guangzhou, offering both commercial and retail banking businesses to customers in China. We continue our effort on the planning and preparation of opening of additional branches in other cities in the Mainland market.

MEVAS Bank

After the migration of most of MEVAS Bank's ("MEVAS") businesses, branches and customers to Dah Sing Bank in late 2010, MEVAS subsequently only offered limited commercial banking and deposit taking services in Hong Kong, and had retained one branch in 2011.

業務表現回顧(續)

重慶銀行

重慶銀行(「重慶銀行」)為重慶市內之主要城市 商業銀行。重慶為中國西部最大之城市,並為 中國四個直轄市之一。重慶銀行經營逾九十家 分行及支行,包括於四川省省會成都、貴陽及 西安之分行及支行。

隨著中國經濟增長及發展步伐急速(重慶地區 發展尤甚),加上貸款及存款持續增長,以及 資產質素理想,重慶銀行於二零一一年再次錄 得強勁增長,業績創新高。

重慶銀行於二零一一年十二月三十一日之資產 總值在貸款及財資資產增長所帶動下,達至一 千二百七十二億人民幣,較二零一零年增加百 分之十八。在強勁淨利息收入及服務費收入增 長之帶動下,重慶銀行錄得顯著攀升之淨溢 利,達至十四億六千萬人民幣,較二零一零年 增加百分之三十五。

集團於重慶銀行之權益維持在百分之二十,而 應佔重慶銀行淨溢利已按權益會計法基準計入 本集團之溢利,並記錄為應佔聯營公司之業 績,有關應佔溢利較二零一零年之二億四千九 百萬港元增至二零一一年之三億五千三百萬港 元,增幅達百分之四十二(包括外幣換算收益 調整之影響)。

風險管理

年內,本集團繼續及提升其於改進風險管理管 治、系統及程序,包括設立新信貸管理委員會 專注及努力加強監察信貸監控及檢討集團銀行 系之借貸業務、簡化部門信貸委員會、改善集 團信貸及風險政策手冊,以及深化應用風險調 整定價,以改善資產負債之分配及資本調配程 序。

Highlight of Business Performance (Continued)

Bank of Chongqing

Bank of Chongqing ("BOCQ") is the leading city commercial bank in Chongqing. Chongqing is the largest city in Western China and one of the 4 leading municipalities in China reporting directly to Beijing. BOCQ operates a branch network of over 90 branches and sub-branches, including branches and sub-branches in Chengdu (the capital city of Sichuan province), Guiyang and Xian.

With the rapid pace of growth and development in China, and particularly in the greater Chongqing region, coupled with the continued growth in loans and deposits, and benign asset quality, BOCQ achieved another year of strong growth, posting record results in 2011.

BOCQ's total assets, as of 31 December 2011, driven mainly by loan and treasury asset increases, reached RMB127.2 billion, up 18% relative to 2010. Driven by strong growth in net interest income and fee income, BOCQ recorded an impressive jump in net profit rising to RMB1.46 billion, an increase of 35% over 2010.

Our interest in BOCQ remained at 20%, and our share of BOCQ net profit is incorporated in the Group's profit on equity accounting basis and reported as the share of results of an associate, which had risen from HK\$249 million in 2010 to HK\$353 million in 2011, an increase of 42% including the effect of foreign exchange translation gain.

Risk Management

During the year, we continued and increased our focus and effort in refining our risk management governance, system and processes, including establishing a new credit management committee to strengthen the oversight of credit monitoring and review of our Banking Group's lending businesses, streamlining division level credit committees, enhancing our credit and risk policy manuals, and deepening the application of risk-adjusted pricing to improve our balance sheet allocation and capital deployment processes.

資本及流動資產

Capital and Liquidity

		二零一一年	二零一零年
銀行集團 	Banking Group	2011	2010
附屬銀行之合併資本基礎	Combined capital base of		
(以百萬港元計)	banking subsidiaries (HK\$ million)		
- 於十二月三十一日	- at 31 December		
- 核心資本	– Core capital	9,363	8,481
一附加資本	 Supplementary capital 	4,252	5,138
扣減後之資本基礎總額*	Total capital base after deductions*	13,615	13,619
資本充足比率	Capital adequacy ratio		
一核心	– Core	10.5%	10.2%
一整體	– Overall	15.2%	16.3%
流動資產比率(年度平均)	Liquidity ratio (average for the year)	44.7%	45.7%

* The total combined capital base shown above reflects the sum of the consolidated capital base of Dah Sing Bank calculated on a regulatory consolidation basis specified by the Hong Kong Monetary Authority ("HKMA") and Mevas Bank computed on Basel II basis with reference to the Banking (Capital) Rules.

The Group's banking business maintained relatively healthy capital adequacy ratios in 2011 and 2010. The HK\$1 billion new equity capital raised by the Company pursuant to the rights issues completed in December 2010, supported by a corresponding HK\$1.2 billion rights issue of the Company's parent company Dah Sing Financial Holdings Limited, was fully injected by the Company to Dah Sing Bank ("DSB") as additional equity in the first half of 2011.

Following the equity injection and after receiving the HKMA approval, DSB exercised its call option in June 2011 to fully redeem US\$150 million Lower Tier 2 subordinated debt.

Our Group continued to maintain throughout the year a very high liquidity ratio backed by a strong pool of liquid assets including cash and placements with banks, and diversified marketable securities held for investment and liquidity purposes.

* 上文所述之合併資本基礎總額反映按香港金融管理局(「香港金管局」)規定之監管綜合基準計算之大新 銀行綜合資本基礎,以及結合豐明銀行資本後參照 《銀行業(資本)規則》按巴塞爾準則II計算之合併資本 基礎。

本公司之銀行業務於二零一一年及二零一零年 維持相對穩健之資本充足比率。本公司根據於 二零一零年十二月完成之供股籌集之十億港元 新增股本(由本公司之母公司大新金融集團有 限公司相關之十二億供股支持),已悉數於二 零一一年上半年注入大新銀行作為額外股本。

隨著注入新股本及獲得香港金管局之批准後, 大新銀行於二零一一年六月行使其提早贖回 權,悉數贖回一億五千萬美元之二級次等後償 債務。

受惠於充裕之流動資產組合,包括現金及銀行 存款,以及持有各類用作投資及流動資產用途 的有價證券,銀行集團於整年內繼續維持非常 穩健之流動資產比率。

人力資源

為配合香港金管局於二零一一年七月頒佈之能 力及道德行為之監管政策手冊,本集團已檢討 其關於入職要求、篩選、表現管理及培訓之現 有政策及常規。本集團將繼續評估、監察、發 展及維持其員工之能力水平及道德行為。為支 持提升員工能力及專業之承諾,本集團投入資 源作額外員工培訓,並於二零一一年增加僱員 之總培訓時數。

本集團於二零一一年實行新薪酬措施,以符合 香港金管局於二零一零年頒佈之穩健薪酬制度 之指引。本集團將繼續確保其薪酬制度及常規 (包括其風險管理架構)支持本集團達致長遠財 政穩健、具市場競爭力及符合監管要求。

集團繼續向集團整體員工灌輸提倡優質服務、 團隊精神、關懷互信文化。集團透過員工援助 計劃為有需要之員工提供個別支援、諮詢服務 及危機管理培訓。集團之員工社交俱樂會維持 促進員工與家人關係,並舉辦不同之社交及康 體活動,以促進身心康泰、彼此之關係、友 誼、健康及社區服務。集團更是率先參與由香 港社會服務聯會發起之商界展關懷活動之集團 公司成員,並自活動推出以來連續十年獲頒 「商界展關懷」標誌的機構,集團亦將成為首間 連續十年榮獲「商界展關懷」認可之香港公司集 團成員。

由於集團業務增長及為加強業務單位及支援部 門之實力而對人力資源需求日益增加,本集團 於二零一一年之人手有所增加。集團員工人數 總計(包括澳門及中國員工)由二零一零年年底 之2,031人增加至二零一一年年底之2,193人。

Human Resources

To align with the Supervisory Policy Manual module on Competence and Ethical Behaviour issued by the HKMA in July 2011, the Group had reviewed its existing policies and practices in relation to setting job requirements, selection, performance management and training. The Group will continue to assess, monitor, develop and maintain the competence levels and ethical behaviour of its staff members. To support the Group's commitment in enhancing staff's competence and professionalism, we invested in additional staff training, and a higher number of total training hours was spent by our employees in 2011.

The Group implemented new remuneration practices in 2011 to comply with the Guideline on a Sound Remuneration System issued by the HKMA in 2010. We will continue to ensure that our remuneration system and practices, including our risk management framework, support the achievement of long-term financial soundness of the Group, remain competitive in the market, and comply with regulatory requirements.

We continued our work to improve the service excellence, teamwork, caring and trust culture throughout the organisation. Personal support and counselling services as well as crisis management training were provided to staff-in-need through our employee assistance program. Our staff social club continued to promote staff and family well-being, and organised different social and sports activities to help promote wellness, affinity, friendship, health and community services. We are also among the very first group of companies that participated in the Caring Company Campaign initiated by the Hong Kong Council of Social Services. We have been awarded as a "Caring Company" for ten consecutive years since the recognition was launched, and will become a member of the first group of Hong Kong companies to have the "10+ years Caring Company" recognition.

The Group's headcount increased in 2011 as a result of our business growth and increasing demand for human resources to strengthen our capabilities in both business units and support functions. The total number of employees of our Group, including our staff in Macau and China, increased from 2,031 at the end of 2010 to 2,193 at the end of 2011.

企業管治常規

本集團鋭意建立高水平之企業管治,並遵循香港 聯合交易所有限公司上市規則(「上市規則」)附錄 十四《企業管治常規守則》(「該等守則」)載列之所 有守則條文。

本報告乃遵照上市規則附錄二十三而編纂,並闡 述本公司執行該等守則所載條文之情況。

董事之證券交易

本公司已採納一套董事進行證券交易之守則,其 條款不遜於上市規則附錄十標準守則現行所規定 之標準。經具體查詢後,本公司董事確認,彼等 於整個年度均已遵守標準守則。

董事會

(1) 董事會

董事會負責領導及監控本公司,以促進其成效及 持續增長。此外,董事會亦負責確保本公司有健 全之風險管理、內部監控及監管合規制度。董事 共同及個別承擔摯誠行事之責任,並以本集團之 利益作出客觀決定。董事會為本公司制定業務發 展目標,並負責監察本公司管理層履行該等目標 之情況。

(2) 董事會之組成及會議

董事會由主席王守業先生、四位執行董事(包括 行政總裁)、一位非執行董事及四位獨立非執行 董事組成。董事之個人履歷簡介載於第6頁至第 11頁。

董事會每年最少召開四次會議(大致按季度舉 行),並在有需要時另外召開董事會會議。

Corporate Governance Practices

The Group is committed to high standards of corporate governance, and follows all of the code provisions set out in the Code on Corporate Governance Practices (the "Code") contained in Appendix 14 of the Listing Rules of The Stock Exchange of Hong Kong Limited (the "Listing Rules").

This report is issued in accordance with Appendix 23 of the Listing Rules, and explains how the Company applies the provisions set out in the Code.

Directors' Securities Transactions

The Company has adopted its code for directors' securities transactions on terms no less exacting than the prevailing required standard set in the Model Code in Appendix 10 of the Listing Rules. Following specific enquiry, the Directors of the Company confirmed that they have complied with the Model Code throughout the year.

The Board of Directors

(1) The Board

The Board is responsible for the leadership and control of the Company so as to promote its success and continued growth. The Board is also responsible for ensuring that the Company has sound systems of risk management, internal control and regulatory compliance. The Directors, collectively and individually, have a duty to act in good faith, and to take decisions objectively in the interests of the Group. The Board sets the business objectives for the Company, and monitors the execution of those objectives by the management of the Company.

(2) Board composition and meetings

The Board is made up of the Chairman, Mr. David Shou-Yeh Wong, four executive directors including the Chief Executive, one non-executive director, and four independent non-executive directors. Brief biographical details of the directors are set out on pages 6 to 11.

Board meetings are held at least four times each year at approximately quarterly intervals, and additional board meetings are held as necessary.

董事會(續)

(2) 董事會之組成及會議(續)	(2) Board composition and meetings (Continued)		
下表列載各董事出席二零一一年內召開之董事會 The following table sets out the attendance record of each director at			
會議之紀錄:	the board meetings held in 2011:		
二零一一年內董事會召開會議次數	Number of Board meetings in 2011	6	
獨立非執行董事	Independent non-executive Directors		
史習陶	Robert Tsai-To Sze	5/6	83%
莊先進	John William Simpson	1/2	50%
(於二零一一年五月二十七日告榮休)	(retired with effect from 27 May 2011)		
韓以德	David Richard Hinde	2/2	100%
(於二零一一年五月二十七日告榮休)	(retired with effect from 27 May 2011)		
梁君彥	Andrew Kwan-Yuen Leung	3/6	50%
陳勝利	Seng-Lee Chan	4/6	67%
*董樂明	*Lon Dounn	5/6	83%
非執行董事	Non-executive Directors		
小林一健	Kazutake Kobayashi	4/6	67%
劉雪樵	Frederic Suet-Chiu Lau	2/2	100%
(於二零一一年五月二十七日告榮休)	(retired with effect from 27 May 2011)		
執行董事	Executive Directors		
王守業	David Shou-Yeh Wong	6/6	100%
黃漢興	Hon-Hing Wong (Derek Wong)	6/6	100%
王伯凌	Gary Pak-Ling Wang	6/6	100%
趙龍文	Lung-Man Chiu (John Chiu)	6/6	100%
王祖興	Harold Tsu-Hing Wong	6/6	100%
平均出席率	Average attendance rate	85%	

The Board of Directors (Continued)

*董樂明已於二零一二年四月一日退任。

定期召開之董事會會議已予以最少十四天預先通 知,以便所有董事有機會安排出席。其餘所有董 事會會議,亦預先有合理通知。董事可在不少於 七天前以書面形式向公司秘書提出彼等擬列入董 事會定期會議議程之商討事項。公司秘書或有關 委員會之秘書備存董事會及董事委員會之會議紀 錄,該等會議紀錄可在任何董事提出合理通知後 在任何合理時間內供查閱。

* Lon Dounn resigned with effect from 1 April 2012.

Notice of at least 14 days is given of regular Board meetings to give all directors an opportunity to attend. For all other Board meetings, reasonable notice is given in advance. Directors may submit to the Company Secretary, in writing, and at least seven days in advance, matters that they would like to include in the agenda for regular Board meetings. Minutes of the Board and committees of the Board are kept by the Company Secretary or the secretary of the relevant committee, and are open for inspection at any reasonable time on reasonable notice by any director.

董事會(續)

(2) 董事會之組成及會議(續)

董事可於適當情況下,在合理提出要求後尋求獨 立專業意見,相關費用由本公司支付。倘董事認 為需要獨立意見,應首先將其要求知會公司秘書 或行政總裁。該等要求不得無理被拒,且公司秘 書或行政總裁須盡力為其物色及委聘合適之專業 顧問,相關費用由本公司支付。

所有獲委任填補臨時空缺之董事,須於其獲委任 後之首次股東大會上由股東膺選。每名董事(包 括有指定任期者)均須最少每三年輪值告退一次。

董事會已將管理本集團日常事務之職責交託予執 行管理層,並將處理若干事宜之職責交予不同委 員會(詳情載於以下各節)。惟以下事宜須經董事 會全體成員共同審議,不得轉授予董事會轄下委 員會或執行管理層。該等保留事宜包括:

- 涉及任何主要股東或董事有利益衝突之交易;
- 重大收購或出售事項(即涉及款額超過本公司當時資產淨值或市值(以較低者為準)之 百分之十);
- 重大投資或出售投資(惟日常就本集團剩餘 資金調配而作出之正常投資或證券買賣則 除外);
- 本集團業務性質之任何重大變動;
- 委任新董事;
- 通過相關政策;及
- 通過年度預算。

本公司已為其董事購買合適之法律訴訟保險。

The Board of Directors (Continued)

(2) Board composition and meetings (Continued)

Directors may, upon reasonable request, seek independent professional advice in appropriate circumstances, at the Company's expense. In circumstances where directors believe that independent advice is needed, they should approach the Company Secretary or the Chief Executive in the first instance with their request. No such request will be unreasonably denied, and the Company Secretary or the Chief Executive will endeavour to identify and engage an appropriate professional adviser at the expense of the Company.

All directors appointed to fill a casual vacancy should be subject to election by shareholders at the first general meeting after their appointment. Every director, including those appointed for a specific term, should be subject to retirement by rotation at least once every three years.

The Board has delegated the day-to-day responsibility of running the Group to the executive management, and has delegated responsibility for certain matters to a number of committees, which are described more fully in the following sections. There are a number of matters which require the deliberation of the full Board, and may not be delegated to the committees of the Board or the executive management. These reserved matters include:

- Transactions that a substantial shareholder or a director has a conflict of interest;
- Material acquisitions or disposals (i.e. an amount that exceeds 10% of the lower of the Company's net asset value or market capitalisation at the relevant time);
- Material investments or disposal of investments (except for normal investment or dealing in securities in the ordinary course of deploying the surplus funds of the Group);
- Any material change in the nature of the Group's business;
- Appointment of new directors;
- Approval of relevant policies; and
- Approval of annual budget.

The Company maintains appropriate insurance cover in respect of legal action against its directors.

主席及行政總裁

本公司認為其企業管理包括兩個主要層面:董事 會之管理及企業業務之日常管理。董事會應清晰 區分責任以確保權力及權限之平衡,而不致使任 何個人擁有不受制約之決策權。因此,主席王守 業先生與行政總裁王祖興先生之角色及權責已予 區分,並已通過董事會之審批。主席主要在董事 會中擔當領導角色,以確保董事會有效運作及履 行其責任,使所有關鍵及相關事宜得以獲董事會 及時處理。行政總裁則負責本公司之日常管理, 為本集團企業利益指導業務方向及領導經營,提 高股東價值及確保內部監控健全。

非執行董事

本公司有一位非執行董事及四位獨立非執行董 事。各獨立非執行董事均已按上市規則第3.13條 之規定向本公司確認其獨立性。

非執行董事乃按指定任期而獲委聘,惟可膺選連 任。非執行董事之任期通常與彼等最少每三年一 次之輪值告退預期時間脗合一致。

非執行董事一如其他董事會成員,透過定期出席 會議及積極參與公司事務,致力以其技能、專業 知識及各自不同背景及資歷,為董事會及其參與 之有關委員會帶來貢獻。彼等出席定期及特別董 事會會議,並鼓勵其出席本公司之股東大會及股 東特別大會。非執行董事透過提供獨立、富建設 性及知情意見,為本公司之策略及政策發展作出 積極貢獻。

Chairman and Chief Executive

The Company acknowledges that there are two key aspects of its management – the management of the Board and the day-to-day management of its business, and that there should be a clear division of these responsibilities at the Board level to ensure a balance of power and authority, so that no one individual should have unfettered powers of decision. The roles and objectives of the Chairman, Mr. David Shou-Yeh Wong, and the Chief Executive, Mr. Harold Tsu-Hing Wong, are therefore separated and have been approved by the Board. The Chairman mainly provides leadership for the Board to ensure that the Board works effectively and discharges its responsibilities, and all key and appropriate issues are discussed by the Board in a timely manner. The Chief Executive is responsible for the day-to-day management of the Company to provide business direction and operational leadership for the benefit of the Group's businesses, enhance shareholder value and ensure sound internal control.

Non-executive Directors

The Company has one non-executive director and four independent non-executive directors. Each of the independent non-executive directors has provided to the Company confirmation of independence as required by Rule 3.13 of the Listing Rules.

Non-executive directors are appointed for a specific term, subject to re-election. The term of appointment of non-executive directors is normally for a term which coincides with their expected dates of retirement by rotation at least once every three years.

Non-executive directors, as equal Board members, give the Board and any committees on which they serve the benefit of their skills, expertise and varied backgrounds and qualifications through regular attendance and active participation. They attend regular and special Board meetings, and are encouraged to attend the general or special meeting of the shareholders of the Company. The non-executive directors make a positive contribution to the development of the Company's strategy and policies through independent, constructive and informed comments.

董事之提名及薪酬

董事之提名

董事會之職權範圍規定董事會委任新增董事之常 規、經酌情且具透明度之程序。職權範圍亦明示 禁止就委任新增董事之事宜上,將權力下放予董 事會轄下之委員會或本公司管理層,並規定董事 會全體成員須深入審議後方可作出該等委任。

董事之薪酬

本公司於二零零五年八月成立薪酬委員會,以書 面規章訂明其具體職權範圍,列明其角色及職 責。本公司於二零零六年八月,將委員會重新組 成為提名及薪酬委員會,並更新其職權範圍。提 名及薪酬委員會負責(其中包括)審議新增董事之 提名、以及批准各董事及高級管理人員之薪酬。 於二零一零年十二月,委員會再次更新其職權範 圍以涵蓋以下加諸之角色與職責:

- 協助董事會履行本公司薪酬系統規劃及操 作之職責;
- 審議及向董事會推薦合適本公司之薪酬政 策及實務;
- 獲董事會授權委託,為集團薪酬政策下界 定為高層管理人員訂定合適之薪酬待遇;
 及
- 確保本公司的薪酬系統及操作恆常檢討。

委員會成員主要由獨立非執行董事出任。委員會 之職權範圍可於本公司之註冊辦事處及網頁上查 閱。

Nomination and Remuneration of Directors

Nomination of Directors

The terms of reference of the Board sets out the requirement for a formal, considered and transparent procedure for the appointment of new directors to the Board. The terms of reference also explicitly prohibit the delegation of decisions regarding the appointment of new directors to sub-committees of the Board or to the management of the Company, and require that such appointments are made after deliberation by the full Board.

Remuneration of Directors

The Remuneration Committee was established by the Company in August 2005 with specific written terms of reference setting out its role and responsibilities. The Committee was reconstituted as the Nomination and Remuneration Committee of the Company in August 2006 with a set of updated terms of reference. It is responsible, among other things, for the review of the nomination of new directors, approval of the remuneration of directors and senior management. In December 2010, the Committee's terms of reference were further updated to cover the following additional roles and responsibilities:

- To assist the Board in discharging its responsibility for the design and operation of the Company's remuneration system;
- To review and make recommendation in respect of the Company's remuneration policy and practices to the Board;
- To be delegated with the responsibility of the Board to determine the specific remuneration packages of Senior Management as defined in the Group Remuneration Policy; and
- To ensure that regular review of the Company's remuneration system and its operation is conducted.

The majority of the members are independent non-executive directors. The terms of reference for the Committee are available for inspection at the Company's registered office and website.

董事之提名及薪酬 (續)

董事之薪酬 (續)

提名及薪酬委員會於二零一一年內曾召開三次會 議。委員會現任委員名單及彼等於二零一一年之 出席紀錄如下:

二零一一年內召開會議次數

史習陶(作為主席) 莊先進(於二零--年五月二十七日告榮休) 韓以德(於二零--年五月二十七日告榮休) 梁君彦 陳勝利(於二零--年五月三十-日獲委任) 王守業 黃漢興

平均出席率

提名及薪酬委員會於二零一一年年度之工作包 括:

- 釐定及批准執行董事及高級管理人員之薪 酬水平
- 審議本公司及本集團董事會董事、高級管 理人員之提名
- 審議委員會之職權範圍
- 審議本集團之薪酬政策與相關制度及實務
- 審議本公司薪酬制度及實務之披露

本集團之薪酬政策

本集團之薪酬政策旨在為僱員維持與市場條件相 若、公平且具競爭力之薪酬配套,並根據業務需 要、專業才能、個人之素質,且參照行業慣例與 監管指引而訂立。

Nomination and Remuneration of Directors (Continued)

Remuneration of Directors (Continued)

The Nomination and Remuneration Committee held three meetings in 2011. The current members of the Committee and their attendance records in 2011 are set out below:

Number of meetings held in 2011 3

Robert Tsai-To Sze (as the Chairman)	3/3	100%
John William Simpson (retired on 27 May 2011)	1/1	100%
David Richard Hinde (retired on 27 May 2011)	1/1	100%
Andrew Kwan-Yuen Leung	3/3	100%
Seng-Lee Chan (appointed on 31 May 2011)	2/2	100%
David Shou-Yeh Wong	3/3	100%
Hon-Hing Wong (Derek Wong)	3/3	100%

Average attendance rate

100%

The work of the Nomination and Remuneration Committee during 2011 included:

- Determining and approving the remuneration levels for executive directors and senior management
- Reviewing the nomination of directors to the Board and senior management of the Company and of the Group
- Reviewing the terms of reference of the Committee
- Reviewing the Group's remuneration policy and related systems and practices
- Reviewing the disclosure on the Company's remuneration systems and practices

The Group Remuneration Policy

The Group's policy on remuneration is to maintain fair and competitive packages for its employees, which are commensurate with market terms, and are based on business needs, expertise and quality of the individuals, and with proper reference to industry practice and regulatory guidelines.

本集團之薪酬政策(續)

就釐定支付予董事會成員之袍金水平而言,將會 考慮市場的袍金水平及各董事之工作量及要求承 諾等因素。釐定執行董事薪酬待遇之考慮因素如 下:

- 業務需要及表現
- 整體經濟及商業情況
- 各別對本集團之貢獻
- 風險相關之表現
- 參考與個人職責相符之市場薪酬水平
- 遵行監管指引
- 留任之考慮因素及各別之潛能

於考慮過程中,董事不可參與有關其本人薪酬之 決定,行政總裁亦不可參與其他執行董事薪酬待 遇之釐定。

核數師之獨立性及酬金

本公司已檢討並滿意本公司外聘核數師羅兵咸永 道會計師事務所(「羅兵咸永道」)就對本集團財務 報表進行審核之獨立性。

本公司僅在既具成本效益,又能維持羅兵咸永道 作為本公司之外聘核數師之獨立及客觀性情況 下,始委聘羅兵咸永道提供審核以外之服務。否 則,將另覓其他顧問公司提供專業服務。

The Group Remuneration Policy (Continued)

For determining the level of fees paid to members of the Board of Directors, market rates and factors such as each director's workload and required commitment will be taken into account. The following factors are considered when determining the remuneration packages of executive directors:

- Business needs and performance
- The economy and business conditions in general
- Each individual's contributions to the Group
- Risk related performance
- Reference to market pay level commensurate with the individual's responsibility
- Consideration of regulatory guidelines
- Retention considerations and each individual's potential

During the process of consideration, no individual director will be involved in decisions relating to his/her own remuneration and the Chief Executive will not be involved in the decision making for the remuneration packages of other executive directors.

Auditors' Independence and Remuneration

The Company has reviewed and is satisfied with the independence of the Company's external auditors, PricewaterhouseCoopers ("PwC"), for performing the audit of the Group's financial statements.

The Company will use the non-audit services of PwC only when the Company can benefit in a cost-effective manner and the independence and objectivity of PwC as the Company's external auditors can be maintained. Otherwise, professional services from other firms are used.

核數師之獨立性及酬金(續)

除有關審核服務外,羅兵咸永道,是以協訂程序 於二零一一年年內為本集團提供審核以外服務如 審閲報税表與計算結果、提供税務顧問服務、審 閲本集團中期業績公佈事宜、審閲於年內大新銀 行有限公司二十億美元歐洲市場中期票據計劃發 售通函之更新。

年內就審核及相關服務支付予羅兵咸永道之費用 詳情載於財務報表附註10。

審核委員會

由本公司董事會通過成立之審核委員會,負責確 保財務報告之客觀性及可信性、檢討內部監控制 度及監管要求合規度、批准審核計劃及審閱內部 與外聘核數師之查察結果及報告、並於向股東呈 報業績時,確保各董事已按法例規定經審慎、盡 責及克盡所能地遵循適當之會計及財務報告準 則。

委員會向董事會就外聘核數師之篩選、監察及酬 金提出建議。委員會根據適用之標準檢討及監察 外聘核數師之獨立性及客觀性、以及審核程序之 成效。

委員會審閱及監察本公司之年度及中期財務報表 是否持正,包括編製賬目時所採用之主要財務報 告判斷。

委員會檢討本公司之內部監控,並向董事會報告 其檢討結果及提供意見。本公司內部監控制度的 描述載於下文,至於風險管理則載於補充財務資 料內之風險管理項、及年度財務報告附註財務風 險管理項下恰當之量化財務披露。

審核委員會之職權範圍可於本公司之註冊辦事處 及網頁上查閱。

Auditors' Independence and Remuneration (Continued)

In addition to audit related services, PwC, based on agreed-upon procedures, provided the Group non-audit services during 2011 by rendering review of tax returns and computation, tax advisory services, review of the Group's interim financial disclosure, and review of the update on the offering circular of Dah Sing Bank, Limited's US\$2 Billion Euro Medium Term Note Programme.

Details of the fees payable to PwC for the year for audit and auditrelated services are set out in note 10 to the financial statements.

Audit Committee

The Audit Committee, established by the Board of the Company, is responsible for ensuring the objectivity and credibility of financial reporting, reviewing the internal control system and compliance with regulatory requirements, and approving audit plans and reviewing findings and reports of the internal and external auditors, and that in presenting results to the shareholders, the directors have exercised the care, diligence and skills prescribed by laws, and that appropriate accounting and financial reporting standards are followed.

The Committee makes recommendation to the Board on the selection, oversight and remuneration of external auditors. The Committee reviews and monitors the external auditors' independence and objectivity and the effectiveness of the audit process in accordance with applicable standards.

The Committee reviews and monitors the integrity of the Company's annual and interim financial statements, including significant financial reporting judgements used in producing the financial statements.

The Committee reviews the Company's internal controls and reports its finding and comments to the Board. Descriptions of the Company's internal control system are set out below, whilst for risk management, these are shown in the Supplementary Financial Information under Risk Management and described with appropriate financial quantification in the Financial Risk Management sections as notes to the annual financial statements.

The terms of reference for the Audit Committee are available for inspection at the Company's registered office and website.

審核委員會(續)

於二零一一年十二月三十一日,委員會之成員為 史習陶先生(主席)、陳勝利先生、董樂明先生。 所有委員會成員均為獨立非執行董事,於銀行、 財務及/或企業管理具有豐富經驗。委員會主席 史先生為合資格會計師,直至一九九六年六月前 為羅兵咸永道會計師事務所之一位前會計師事務 所合夥人。除上述所披露外,委員會概無其他成 員受聘於或以其他方式與本公司之前任或現任外 聘核數師有聯屬關係。

委員會成員與本公司之高級管理層、內部審核主 管及外聘核數師每年最少開會三次。二零一一年 內共召開三次會議。

個別董事出席二零一一年審核委員會會議之出席 紀錄呈列如下:

二零一一年內審核委員會召開會議次數

獨立非執行董事

史習陶(作為主席)
莊先進(於二零--年五月二十七日告榮休)
韓以德(於二零--年五月二十七日告榮休)
陳勝利(於二零--年五月三十-日獲委任)
*董樂明(於二零--年五月三十-日獲委任)

平均出席率

* 董樂明已於二零一二年四月一日退任,同日董事會 已委任吳源田先生為審核委員會新增成員,填補有 關空缺。

為使董事知悉審核委員會之討論內容及決定,審 核委員會之會議紀錄亦載入董事會定期會議文件 內送發各董事。

Audit Committee (Continued)

As at 31 December 2011, the members of the Committee are Messrs. Robert Tsai-To Sze (Chairman), Seng-Lee Chan and Mr. Lon Dounn. All of the members of the Committee are independent non-executive directors with extensive experience in banking, finance and business management. The Committee's chairman, Mr. Sze, is a qualified accountant and was a partner of a predecessor firm of PricewaterhouseCoopers up to June 1996. Save as above disclosed, none of the other committee members are employed by or otherwise affiliated with the former or existing external auditors of the Company.

The Committee members meet at least three times a year with the Company's senior management, the head of internal audit and the external auditors. In 2011, a total of three meetings were convened.

The attendance record of individual directors at the Audit Committee meetings in 2011 is set out below:

Number of Audit Committee meetings in 2011

Independent non-executive Directors

Robert Tsai-To Sze (as the Chairman)	3/3	100%
John William Simpson (retired on 27 May 2011)	1/1	100%
David Richard Hinde (retired on 27 May 2011)	1/1	100%
Seng-Lee Chan (appointed on 31 May 2011)	2/2	100%
*Lon Dounn (appointed on 31 May 2011)	2/2	100%

Average attendance rate

100%

3

* Lon Dounn resigned with effect from 1 April 2012 and Yuen-Tin Ng was appointed to fill the vacancy as a new member of the Audit Committee.

To enable directors to be informed of the discussions and decisions of the Audit Committee, the minutes of the Audit Committee meetings are included in the board papers of regular board meetings sent to directors.

審核委員會(續)

以下為審核委員會於二零一一年履行職責之概 要:

- (a) 審閲並就本集團二零一零年度之業績公 佈、經審核財務報表、以及二零一一年中 期報告,向董事會提供意見及建議;
- (b) 審閲外聘核數師之審核結果及意見,及有 關二零一零年度審核與財務報表主要會計 及財務披露事宜之管理層報告;
- (c) 審閱二零一零年之企業管治報告書,以納 入本公司二零一零年度年報以及審閱就上 市條例企業管治常規守則擬作出之關鍵變 動;
- (d) 批准於二零一零年下半年度及二零一一年 上半年度經審核委員會審閱及處理後予以 董事會之有關質詢、重點及討論概要報 告;
- (e) 審閱關連人士之交易及披露;
- (f) 審議並批准外聘核數師之委任及其酬金;
- (g) 審閱外聘核數師之審核結果及建議;
- (h) 審閱及批准外聘核數師之審核計劃;
- (i) 審閱及批准內部審核計劃;
- (j) 檢討內部審核工作、結果及建議;
- (k) 審閱由集團法律及合規部所更新就有關香港金融管理局(「香港金管局」)之考核及監管關注事項,管理層履行香港金管局建議之事宜;

Audit Committee (Continued)

The following is a summary of the work of the Audit Committee during 2011 in discharging its responsibilities:

- Review of, and providing advice and recommendations to the Board for the approval of the 2010 results announcements and audited financial statements of the Group, and the 2011 Interim Report;
- Review of external auditors' findings and comments, and management's reports on major accounting and financial disclosure matters in respect of 2010 audit and financial statements;
- (c) Review of the Corporate Governance Report of 2010 for inclusion in the Company's 2010 annual report and the key proposed changes to the Code on Corporate Governance of the Listing Rules;
- (d) Approval of the reports to the Board providing a summary of the issues, focuses and discussion reviewed and dealt with by the Audit Committee in the second half of 2010 and the first half of 2011;
- (e) Review of connected party transactions and disclosure;
- (f) Review and approval of the appointment and remuneration of external auditors;
- (g) Review of the findings and recommendations of the external auditors;
- (h) Review and approval of the external auditors' audit plan;
- (i) Review and approval of internal audit plan;
- Review of the internal audit's work, findings and recommendations;
- (k) Review of update from Group Legal and Compliance on the Hong Kong Monetary Authority ("HKMA")'s examinations and regulatory concerns, management's actions in implementing the HKMA's recommendations;

審核委員會(續)

- (I) 審閲財務監管功能發展計劃之落實執行;
- (m) 審閱及批准為遵照香港金管局之指引而就 有關薪酬制度及實務所新增之披露,以納 入於二零一零年度財務報表內作補充披 露;
- (n) 審閱香港會計師公會頒佈之主要新會計及 財務報告準則及指引之要點、以及對本集 團採納後之影響;及
- (o) 審閱編製二零一一年度財務報表時之主要 會計處理方式。

財務報表的問責及審核

董事會有責平衡、清晰及全面地評核本公司之表 現、狀況及前景。

管理層負責向董事會提供充分解釋及足夠資料, 讓董事會可就財務狀況及其他資訊作出評審以供 董事會參考通過。

董事會知悉其為本集團擬備財務報表之責任。於 二零一一年十二月三十一日,董事會並不知悉有 任何重大不明朗相關事件或情況會導致本集團可 持續經營之能力被受質疑。董事會已按持續經營 為基礎擬備本集團賬目。本集團外聘核數師對財 務報表的責任乃載於本集團財務報表內之獨立核 數師報告中。

董事會亦負責以平衡、清晰及明瞭方式評審呈報 之年度報告及中期報告、其他涉及股價敏感資料 通告、其他根據上市規則須予披露之財務資料, 以及根據法規要求給予監管機構之報告及須予披 露之資料。

Audit Committee (Continued)

- Review of the implementation of the development plan of financial control function;
- (m) Review and approval of the new disclosure on the remuneration system and practices for inclusion in the 2010 financial statements as supplementary disclosures to comply with the HKMA guideline;
- (n) Review of the highlight of major new accounting and financial reporting standards and guidance issued by the Hong Kong Institute of Certified Public Accountants, and impact to the Group on their adoption; and
- (o) Review of significant accounting treatments for the preparation of 2011 financial statements.

Accountability and Audit of Financial Statements

It is the responsibility of the Board to present a balanced, clear and comprehensible assessment of the company's performance, position and prospects.

Management is responsible for providing such explanation and information to the Board as will enable the Board to make an informed assessment of the financial and other information put before the board for approval.

The Directors acknowledge their responsibility for preparing the financial statements of the Group. As at 31 December 2011, the Directors are not aware of any material uncertainties relating to events or conditions which may cast significant doubt upon the Group's ability to continue as a going concern. The Directors have prepared the financial statements of the Group on a going-concern basis. The responsibility of the Group's external auditor on the financial statements is set out in the Independent Auditor's Report attached to the Group's financial statements.

The Board is also responsible for providing a balanced, clear and understandable assessment to annual and interim reports, other pricesensitive announcements and other financial disclosures required under the Listing Rules, and reports to regulators as well as the information required to be disclosed pursuant to statutory requirements.

內部監控

董事會授權管理層負責制訂及維持健全之內部監 控制度。內部監控制度擬通過管理及營運監控、 風險管理制度架構之運作,使董事會可監察本集 團之業務表現及財務狀況、監控及調節風險、採 納健全之業務守則、合理確證對欺詐及誤差之監 控、確保遵守適用法例及規則,以及對管理人員 作出監察及指引,以達成本公司之目標。然而及 在合理範疇內,本集團之內部監控程序僅可對重 大誤差、損失或欺詐提供合理而非絕對之保證。

本集團已設立制度以維持有效內部監控,其關鍵 環節如下:

- 設立清晰之管理組織架構,具有清楚界定 之權限、問責性及職責。
- 成立特設委員會,以監察及控制主要風險
 因素,如信貸風險、流動資金及利率風
 險、操作風險及合規風險。
- 定期向高級管理人員及管理委員會(包括執 行委員會)報告本公司之業務表現。密切留 意實際表現結果與預算之比對。董事會每 季審閱本集團之業務及財務表現。
- 制訂書面政策及程序,以促進對客戶、客 戶服務、職責區分、交易之準確性及完整 性、資產之保護、信貸管理及風險監控、 業務風險之控制、合規監控(包括反清洗黑 錢)、員工培訓、資訊科技發展、管治及資 訊保安、持續業務運作規劃、財務管理(包 括會計、監管報告、合乎監管及財務報告 準則之財務報告、管理會計及預算控制、 賬目對賬)、以及管理監督制度(包括各功 能委員會之運作)等各方面之恰當評估。

Internal Controls

The Board has delegated to management the responsibility to develop and maintain a sound internal control system. The internal control system, operating through a framework of management and operational controls, and risk management systems, is intended to allow the Board to monitor the Group's business performance and financial positions, to control and adjust risk exposures, to adopt sound business practices, to obtain reasonable assurance on controls against fraud and errors, to ensure compliance with applicable laws and regulations, and to provide oversight and guidance to management in achieving the Company's objectives. However, it should be recognized that the Group's internal control procedures can only provide reasonable, not absolute, assurance against material errors, losses or fraud.

The key procedures that the Group has established to maintain an effective internal control system are as follows:

- A clear management organizational structure is set up with welldefined lines of authority, accountability and responsibilities.
- Specialized committees are formed to oversee and control significant risk factors, such as credit risk, liquidity and interest rate risks, operational risk and compliance risks.
- Regular reporting of the performance of the Company's businesses to senior management and management committees including the Executive Committee. Actual performance results against budgets are closely monitored. The Board reviews the Group's business and financial performance on a quarterly basis.
- Written policies and procedures are established to facilitate proper assessment of customers, services to customers, segregation of duties, accuracy and completeness of transaction processing, safeguarding of assets, credit control and risk monitoring, control of business exposures, compliance control and monitoring (including anti-money laundering), staff training, IT development, IT governance and information security, business continuity planning, financial control (including accounting, regulatory reporting, financial reporting to comply with regulatory and financial reporting standards, management accounting and budget control, reconciliation of accounts), and system of management oversight including the operations of various functional committees.

內部監控(續)

- 獨立內部審核職能監察對管理政策及程序 以及監管規定之遵行;並進行廣泛之內部 監控檢討及審核活動,如合規審核、營運 及系統檢討,以確保監控制度之完整、效 率及效能。內部審核部主管職能上向審核 委員會交代,管理運作上隸屬行政總裁並 可直接向執行委員會稟報。
- 獨立的集團風險部職能負責監察,並向風
 險管理及合規委員會、執行委員會及董事
 會匯報集團風險狀況及相關分析,以期維
 持集團業務組合中資產質素之穩健,亦充
 分考慮風險與回報兩者間之恰當平衡。
- 本集團業務繼續提升其風險管理機制與能力,以加強風險控制及成效,對鞏固本集團內部監控程序之穩健猶為重要。
- 本集團合規委員會屬管理層面對法規之遵
 守致力維持高度警惕及問責性,並負責監
 督及領導制訂、維持及加強合規制度、政
 策及慣例之建立,以確保遵守所有法律規
 定及監管指引。本集團之法律及合規部在
 本集團對相關法則及規例之遵行上,肩負
 起獨立與持續之監察職能。

內部監控之評估

董事會經斟酌審核委員會與執行管理層所作出之 評審、以及內部及外聘核數師作出之審核報告, 從而評估集團內部監控制度之有效性。

二零一一年度之審閱已包括參照內部監控常規守 則對內部監控系統進行之年度評估。本集團內部 審核部已依據審核委員會之指示於是年內就所有 主要監控重點包括財務、營運及合規監控與風險 管理實務各方面進行評估。本集團將繼續努力提 升內部監控系統及程序。

Internal Controls (Continued)

- The independent internal audit function monitors compliance with management policies and procedures, and regulatory requirements; and will conduct a wide variety of internal control reviews and audit activities such as compliance audits and operations and systems reviews to ensure the integrity, efficiency and effectiveness of the systems of control. The Head of Internal Audit reports functionally to the Audit Committee and administratively to the Chief Executive with direct access to the Executive Committee.
- The independent group risk function monitors and reports the Group's risk positions and analysis to the Risk Management and Compliance Committee, Executive Committee and the Board, and operates to sustain a sound asset quality in the portfolio of the Group's businesses with due consideration of a proper risk and return balance.
- The Group's business continues its ongoing upgrade of risk management framework and capabilities to strengthen its risk control and effectiveness, which are key to the maintenance of sound internal control process of the Group.
- The Group Compliance Committee at the management level serves to uphold a high level of awareness and accountability of compliance requirements and is responsible for overseeing and guiding the development, maintenance and enhancement of compliance system, policies and practices to ensure compliance with all statutory requirements and regulatory guidelines. The Legal and Compliance Division of the Group performs an independent on-going monitoring role on the Group's compliance with relevant rules and regulations.

Assessment of Internal Control System

In assessing the effectiveness of the internal control system, the Board has considered reviews performed by the Audit Committee and executive management, and the findings of both internal and external auditors.

The 2011 reviews included an annual assessment of internal control system with reference to the provisions of the Code regarding internal controls. Under the direction of the Audit Committee, the Group's Internal Audit in the year conducted an assessment covering all material controls, including financial, operational and compliance controls and risk management practices. The Group will continue to work to enhance its internal control system and processes.

董事會謹提呈截至二零一一年十二月三十一日止 年度之報告及經審核之財務報表。

主要業務及營運之分項分析

大新銀行集團有限公司(「本公司」)之主要業務為 投資控股。而附屬公司之主要業務則見財務報表 附註32。本年度按業務及區域分項之本公司及其 附屬公司(「本集團」)業績表現分析載於財務報表 附註5。

業績及盈餘分配

本集團截至二零一一年十二月三十一日止年度之 業績載於第55頁之綜合收益賬內。

董事會宣派中期股息每股0.08港元,共派現金 97,834,780港元,已於二零一一年九月二十一日 派發各股東。

董事會建議派發末期股息每股0.20港元,並賦予 股東選擇權,待所需批准後可收取經繳足之本公 司新增發行股份代替現金股息。

股本

本公司是年度之股本變動詳情載於財務報表附註 45。

儲備

本集團及本公司是年度之儲備變動詳情載於財務 報表附註46。

捐款

本集團是年度之慈善及其他捐款共**1,243,000**港元。

固定資產

本集團是年度之固定資產變動詳情載於財務報表 附註34。 The Directors submit their report together with the audited financial statements for the year ended 31 December 2011.

Principal Activities and Segment Analysis of Operations

The principal activity of Dah Sing Banking Group Limited (the "Company") is banking investment holding. The principal activities of the subsidiaries are shown in Note 32 to the financial statements. An analysis of the performance of the Company and its subsidiaries (the "Group") for the reporting period by business and geographical segments are set out in Note 5 to the financial statements.

Results and Appropriations

The results of the Group for the year ended 31 December 2011 are set out in the consolidated income statement on page 55.

The Directors declared an interim dividend of HK\$0.08 per share and a total of HK\$97,834,780 in cash was paid on 21 September 2011.

The Directors recommend the payment of a final dividend of HK\$0.20 per shares in cash, with an option to receive newly issued and fully paid shares in lieu of cash dividend subject to necessary approvals.

Share Capital

Movements in the share capital of the Company during the year are shown in Note 45 to the financial statements.

Reserves

Movements in the reserves of the Group and of the Company during the year are set out in Note 46 to the financial statements.

Donations

During the year, the Group made charitable and other donations amounting to HK\$1,243,000.

Fixed Assets

Movements in the fixed assets of the Group during the year are shown in Note 34 to the financial statements.

董事會報告書

REPORT OF THE DIRECTORS

董事會	Directors
本年度內及直至本報告日期止董事芳名:	The Directors during the year and up to the date of this report are:
王守業 <i>主席</i>	David Shou-Yeh Wong Chairman
黃漢興 <i>(於二零一一年四月一日擢升為副主席)</i>	Hon-Hing Wong (Derek Wong) (promoted as Vice Chairman with effect from 1 April 2011)
*史習陶	* Robert Tsai-To Sze
*梁君彦	* Andrew Kwan-Yuen Leung
*陳勝利	* Seng-Lee Chan
*董樂明	* Lon Dounn
小林一健	Kazutake Kobayashi
王祖興 (於二零一一年四月一日擢升為董事總經理兼 行政總裁)	Harold Tsu-Hing Wong (promoted as Managing Director and Chief Executive with effect from 1 April 2011)
(於二零一一年四月一日擢升為董事總經理兼	(promoted as Managing Director and Chief Executive with effect from
(於二零一一年四月一日擢升為董事總經理兼 行政總裁)	(promoted as Managing Director and Chief Executive with effect from 1 April 2011)
(於二零一一年四月一日擢升為董事總經理兼 行政總裁) 趙龍文	(promoted as Managing Director and Chief Executive with effect from 1 April 2011) Lung-Man Chiu (John Chiu)
(於二零一一年四月一日擢升為董事總經理兼 行政總裁) 趙龍文 王伯凌 劉雪樵 (於二零一一年一月一日起轉任為非執行董事	 (promoted as Managing Director and Chief Executive with effect from 1 April 2011) Lung-Man Chiu (John Chiu) Gary Pak-Ling Wang Frederic Suet-Chiu Lau (re-designated as Non-Executive Director with effect from
 (於二零一一年四月一日擢升為董事總經理兼 行政總裁) 趙龍文 王伯凌 劉雪樵 (於二零一一年一月一日起轉任為非執行董事 並於二零一一年五月二十七日告榮休) *莊先進 	<pre>(promoted as Managing Director and Chief Executive with effect from 1 April 2011) Lung-Man Chiu (John Chiu) Gary Pak-Ling Wang Frederic Suet-Chiu Lau (re-designated as Non-Executive Director with effect from 1 January 2011 and retired with effect from 27 May 2011) * John William Simpson</pre>

董事會(續)

按照本公司組織章程細則第105及106條規定,董 事會三分之一(或最為接近但不少於三分之一)數 目而在任最長之成員須於應屆之股東週年大會輪 值告退。根據細則第105及106條之退任董事如合 乎資格,可膺選連任。

本公司已收到各獨立非執行董事就其於是年內在 任董事會的持續獨立性作出的年度確認函。本公 司對他們的獨立性表示認同。

董事及行政總裁權益

於二零一一年十二月三十一日,根據證券及期貨 條例(「該證券及期貨條例」)第XV部要求,本公司 各董事及行政總裁所持有本公司或其任何相聯法 團(定義見證券及期貨條例第XV部)而所需向本公 司及香港聯合交易所有限公司(「聯交所」)申報之 股份、相關股份及債券的權益及淡倉(包括按該 證券及期貨條例之規定而擁有或視作擁有),或 按該證券及期貨條例規定而設置之登記冊所載, 或因遵照上市公司董事進行證券交易的標準守則 及本公司所採納之董事證券交易守則令本公司及 聯交所獲知之權益及淡倉如下:

Directors (Continued)

In accordance with Articles 105 and 106 of the Company's Articles of Association, one-third (or the number nearest to and not less than one-third) of the Directors being those who have been longest in office shall retire by rotation at each annual general meeting. The Directors retiring under Articles 105 and 106 are, however, eligible for re-election.

The Company has received an annual confirmation from each of the Independent non-executive Directors as regards their continued independence while serving as members of the Board of Directors during the year, and the Company still considers all the Independent non-executive Directors to be independent.

Interests of Directors and Chief Executive

At 31 December 2011, the interests and short positions of the Directors and the Chief Executive of the Company in the shares, underlying shares and debentures of the Company or any of its associated corporations (within the meaning of Part XV of the Securities and Futures Ordinance ("SFO")) which were required to be notified to the Company and The Stock Exchange of Hong Kong Limited (the "SEHK") pursuant to Part XV of the SFO (including interests and short positions which they have taken on or are deemed to have acquired under such provisions of the SFO), or which were required pursuant to the SFO, to be entered in the register referred to therein, or as otherwise required to be notified to the Company and the SEHK pursuant to the Model Code for Securities Transactions by Directors of Listed Issuers and the code of conduct regarding directors' securities transactions adopted by the Company were as follows:

董事會報告書

REPORT OF THE DIRECTORS

董事及行政總裁權益(續)

Interests of Directors and Chief Executive (Continued)

甲) 在本公司及相聯公司所持之股份權益

Interests in shares of the Company and associated a) corporation

							股權 對相關已發行 股本百分比
							Percentage
							of share
				股份	數量		interest
				Number o	f shares		in the
		個人	權益	法團權益⑴	其他權益	合計權益	relevant
		Pers	sonal	Corporate	Other	Total	share capital
董事	Director	Inte	rests	Interests ⁽¹⁾	Interests	Interests	in issue
持有本公司每股面值1港元	Number of ordinary shares o	f					
普通股股份	HK\$1 each in the Company						
王守業	David Shou-Yeh Wong		-	906,586,087(2)	-	906,586,087	74.13
持有大新金融集團有限公司	Number of ordinary shares o	f					
每股面值 2 港元普通股股	份 HK\$2 each in Dah Sing						
	Financial Holdings Limited						
王守業	David Shou-Yeh Wong		-	8,758,914	109,742,185 ⁽³⁾	118,501,099	40.47
趙龍文	Lung-Man Chiu (John Chiu)	43	3,698	-	-	43,698	0.01
註:		Notes:					
()	指由其擁有三分之一或以上權	. ,		orate interest is in	•	2	mpany in which
益公司所持有之服	之份 。	tł	1e direc	tor has an interes	st of one third or	more.	
(2) 於二零一一年十二	月三十一日之記錄日,因王守	(2) S	uch sh	ares in the Comp	any represent t	he corporate in	terest of David
	融集團有限公司(「大新金融」)			eh Wong under F		-	
	股股份實質權益,佔相關已發 因而按證券及期貨條例第 XV 部			in 118,501,099 o "DSFH"), represe	-	0	0
	百本公司股份之法團權益。			as at 31 Decemb	0		Sapital Currently
	乃由為王守業及其家屬成員利			ares in DSFH are	-	-	
益而成立之全權信 司間接持有。	託受託人匯豐國際信託有限公			a trustee of a di nou-Yeh Wong an	2		r the benefit of
刊时按付有 °		L	aviu SI	iou-ren wong an	u nis ranniy mer		

董事及行政總裁權益(續)

乙) 在本公司及相聯公司所持認股權權益

i) 本公司之認股權計劃

本公司之認股權計劃(「大新銀行集團認股 權計劃」)於二零零四年六月十二日獲本公 司當時唯一股東大新金融集團有限公司 (「大新金融」)批准。本公司在獲得聯交所 批准的情況下,將大新銀行集團認股權計 劃的資料列於首次公開招股書內,有關計 劃條款在二零零四年六月成功招股上市後 仍然有效。

根據上市規則,大新銀行集團認股權計劃 概括如下:

- (1) 大新銀行集團認股權計劃的目的: 大新銀行集團認股權計劃的目的在招 攬、獎勵及挽留高質素行政人員以助 集團的業務及擴展。
- (2) 大新銀行集團認股權計劃的參與人: 大新銀行集團認股權計劃合資格參與 人包括大新銀行集團及附屬公司之董 事及擔任管理職位之僱員。
- (3) 大新銀行集團認股權計劃中可予發行的股份數目及其於二零一一年十二月三十一日佔已發行股本的百分率:

於二零一一年十二月三十一日,大新 銀行集團認股權計劃下仍有 32,695,000股股份可准予發行,佔大 新銀行集團已發行股本2.67%。

(4) 大新銀行集團認股權計劃中每名參與 人可獲授權益上限:

> 任何合資格人士其獲授予認股權可認 購之股份若行使後,加上給予其已發 行及將發行之股份總數在授予有關認 股權包括當日計過往十二個月期間超 過已發行股本的百分之一,則不會獲 授予認股權。任何進一步授予高於上 限之認股權得遵守大新銀行集團認股 權計劃之條款、及受不時修訂之上市 規則所約束。

Interests of Directors and Chief Executive (Continued)

- b) Interests in options under share option schemes of the Company and associated corporation
 - i) Share option scheme of the Company

The Share Option Scheme ("DSBG Option Scheme") of the Company was initially approved by Dah Sing Financial Holdings Limited ("DSFH"), being the sole shareholder of the Company, on 12 June 2004. With the approval of the SEHK, the terms of the DSBG Option Scheme as disclosed in the Company's initial public offering prospectus remained valid after its public listing in June 2004.

In accordance with the requirements of the Listing Rules, the summary of DSBG Option Scheme is disclosed as follows:

(1) Purpose of DSBG Option Scheme:

The purpose of DSBG Option Scheme is to attract, motivate and retain high quality executives to contribute to the Group's business and growth.

(2) Participants of DSBG Option Scheme:

Eligible participants of DSBG Option Scheme included directors and employees holding supervisory positions in DSBG and its subsidiaries.

(3) Total number of shares available for issue under DSBG Option Scheme and percentage of issued share capital as of 31 December 2011:

The number of shares available for issue under DSBG Option Scheme is 32,695,000 shares, representing 2.67% of the total issued share capital of the Company as at 31 December 2011.

 Maximum entitlement of each participant under DSBG Option Scheme:

No options may be granted to any eligible person which, if exercised, would result in such eligible person becoming entitled to subscribe for such number of shares as, when aggregated with the total number of shares already issued or to be issued to him under all options granted to him in the 12-month period up to and including the offer date of relevant options, exceed 1% of the shares in issue at such date. Any grant of further options above the limit shall be subject to the provisions of DSBG Option Scheme and the Listing Rules as amended from time to time.

董事及行政總裁權益(續)

- 乙) 在本公司及相聯公司所持認股權權益 (續)
 - i) 本公司之認股權計劃(續)
 - (5) 根據認股權可認購股份的期限:

行使期由提名及薪酬委員會代表本公 司董事會決定,及於授予有關認股權 時闡明。股份須於有關認股權授予日 起計十年內認購。所有在大新銀行集 團認股權計劃下現有之認股權可於獲 授予日期起計第一至第六周歲期間按 不同數額行使。

- (6) 認股權行使之前必須持有的最短期限: 必須持有的最短期限由提名及薪酬委員會代表本公司董事會決定,及於授予時闡明,大新銀行集團認股權計劃下之認股權不得於由授予日起計一年內行使。
- (7) 申請或接受認股權須付金額以及付款 或通知付款的期限或償還申請期權貸 款的期限:

接受認股權應支付金額按每份認股權 1港元代價認購,及務須於授予日起 計二十八天內或董事會不時決定之時 限內繳訖。

(8) 行使價的釐定基準: 每份認股權之行使價乃由提名及薪酬 委員會代表本公司董事會以不得寬鬆 於聯交所上市規則第17.03(9)條規定 下,按不低於以下三項中之最高者作 釐定:(i)本公司股份在授予日於聯交 所買賣之收市價、(ii)本公司股份在緊 接在授予日前五個交易日於聯交所買 賣之平均收市價、及(iii)本公司股本中

每股股份1港元之面值。

can be exe 及薪酬委 The mini ,及於授 Nominatic 股權計劃 Board of

- Interests of Directors and Chief Executive (Continued)
- b) Interests in options under share option schemes of the Company and associated corporation (Continued)
 - i) Share option scheme of the Company (Continued)
 - (5) Period within which the shares must be taken up under an option:

The exercise period is determined by the Nomination and Remuneration Committee on behalf of the Board of the Company, and is specified when related options are granted. Shares under the options must be taken up within 10 years from the date of grant. All the existing share options under the DSBG Option Scheme shall be exercisable upon vesting in varying amounts between the first and sixth anniversaries from the date of grant.

(6) Minimum period for which an option must be held before it can be exercised:

The minimum holding period is determined by the Nomination and Remuneration Committee on behalf of the Board of the Company, and is specified when related options are granted. None of the existing share options under DSBG Option Scheme shall be exercisable within one year from the date of grant.

(7) Amount payable on application or acceptance of the option and the period within which payments or calls must or may be made or loans for such purpose must be repaid:

The amount payable on acceptance of an option is HK\$1 and must be made within 28 days upon offer of granting of options or such period the Board may determine from time to time.

(8) Basis of determining the exercise price:

The exercise price per option share is concluded by the Nomination and Remuneration Committee on behalf of the Board of the Company on the basis no less exacting than the requirement set out in Rule 17.03(9) of the Rules Governing the Listing of Securities of The Stock Exchange of Hong Kong Limited ("SEHK") (the "Listing Rules") and is determined as no less than the highest of (i) the closing price of the Company's shares traded on the SEHK on the date of grant; (ii) the average closing prices of the Company's shares traded on the SEHK for the five trading days immediately preceding the date of grant; and (iii) the nominal value of the shares of HK\$1 each in the capital of the Company.

董事及行政總裁權益(續)

- 乙) 在本公司及相聯公司所持認股權權益 (續)
 - i) 本公司之認股權計劃(續)
 - (9) 大新銀行集團認股權計劃尚餘有效 期:

大新銀行集團認股權計劃由二零零四 年六月十二日起計十年內有效,至二 零一四年六月十一日屆滿。

根據大新銀行集團認股權計劃,本公司及 其主要營運附屬公司的若干董事獲授予認 股權。在大新銀行集團認股權計劃下仍未 行使之可認購本公司股份權利截止二零一 一年十二月三十一日止年度內之變動及是 年度年終結餘之詳情如下:

Interests of Directors and Chief Executive (Continued)

- b) Interests in options under share option schemes of the Company and associated corporation (Continued)
 - i) Share option scheme of the Company (Continued)
 - (9) Remaining life of DSBG Option Scheme:

DSBG Option Scheme shall be valid and effective for a period of 10 years commencing from 12 June 2004 and expiring at the close of 11 June 2014.

Pursuant to DSBG Option Scheme, certain Directors of the Company and its major operating subsidiaries were granted options under DSBG Option Scheme. Details of the movements during the year ended, and the status as at, 31 December 2011 of the Company's outstanding share options which have been granted under the DSBG Option Scheme are as follows:

		Number	r of the Compan	y's shares in th	e options				
		於二零一一年			於二零一一年				
		一月一日	二零一一年內	二零一一年內	十二月三十一日			行任	吏期
		持有	授出	失效	持有	行使價		Exercise	e period
		Held at	Granted	Lapsed	Held at	Exercise	授予日期	由	至
承授人	Grantee	1/1/2011	during 2011	during 2011	31/12/2011	price	Grant date	From	То
						港元	(日/月/年)	(日/月/年)	(日/月/年)
						HK\$	(d/m/y)	(d/m/y)	(d/m/y)
董事	Directors								
劉雪樵(2)	Frederic Suet-Chiu Lau ⁽²⁾	259,665	-	259,665	-	13.86(1)	25/8/2005	25/8/2006	25/8/2011
王伯凌	Gary Pak-Ling Wang	-	2,600,000	-	2,600,000	9.25	12/12/2011	12/12/2012	12/12/2017
王祖興	Harold Tsu-Hing Wong	-	2,800,000	-	2,800,000	9.25	12/12/2011	12/12/2012	12/12/2017
僱員總額⑶	Aggregate of employees ⁽³⁾	311,595	-	311,595	-	13.86(1)	25/8/2005	25/8/2006	25/8/2011
		259,665	-	259,665	-	13.79(1)	30/12/2005	30/12/2006	30/12/2011
		259,665	-	259,665	-	17.18(1)	19/07/2007	19/07/2008	19/07/2013
		-	2,400,000	-	2,400,000	9.25	12/12/2011	12/12/2012	12/12/2017

認股權包含之本公司股份數目

董事及行政總裁權益(續)

- 乙) 在本公司及相聯公司所持認股權權益 (續)
 - i) 本公司之認股權計劃(續)
 - 註:
 - (1) 就於二零一一年十二月內完成之供股,大 新銀行集團認股權計劃下之認股權行使價 及尚未行使認股權數目須得根據上市規則 第17.03(13)條及聯交所於二零零五年九月 五日發出之補充指引規定而作出調整。量 本公司對全數既有授出認股權所作出之調 整業已遵行監管規則及指引,並根據上市 規則第17.03(13)條規定經外聘專業人士審 核及確認。本公司已於二零一零年十二月 二十三日就相關調整概要作出公佈。
 - (2) 年內可認購大新銀行集團股份共259,665 股之權利乃由於承授人於行使期自然屆滿 前離職之故而告失效。
 - (3) 於本分段顯示截至二零一一年十二月三十 一日止年度內尚未行使認股權之變動詳 情,即本公司授予本公司主要營運附屬公 司若干合資格僱員,其為董事、高級行政 人員或主管之認股權,彼為香港僱傭條例 釋義下「連續合約」工作的僱員。年內可認 購大新銀行集團股份共363,530股之權利 乃由於兩名承授人於行使期自然屆滿前離 職之故而告失效。
 - (4) 在大新銀行集團認股權計劃下,並無承授 人獲授予多於其個人上限之認股權。
 - (5) 在大新銀行集團認股權計劃下,並無任何 本公司或本集團的商品或服務供應商獲授 予認股權。
 - (6) 截至二零一一年十二月三十一日止年度 內,在大新銀行集團認股權計劃下,並無 認股權予以行使或取消。
 - (7) 截至二零一一年十二月三十一日止年度所 授出認股權的價值:

截至二零一一年十二月三十一日止年度所 授出認股權價值之釐定詳情載於財務報表 附註50。

Interests of Directors and Chief Executive (Continued)

- b) Interests in options under share option schemes of the Company and associated corporation (Continued)
 - i) Share option scheme of the Company (Continued)

Notes:

- (1) As a result of the rights issue completed in December 2010, adjustments in the share option exercise price and the number of shares in the options outstanding are required to be made under the terms of DSBG Option Scheme in accordance with Rule 17.03(13) of the Listing Rules and a supplementary guidance issued by the SEHK on 5 September 2005. The calculation of the adjustments in respect of all the existing share options granted by the Company had been performed in accordance with the regulatory rule and guidance, and reviewed and confirmed by external professional persons pursuant to Rule 17.03(13) of the Listing Rules. The key summary of related adjustments had been announced by the Company on 23 December 2010.
- (2) Options to subscribe 259,665 DSBG shares were lapsed during the year due to the resignation of an individual director of the Company prior to the natural expiry of the exercise period with respect to the share options granted to him.
- (3) Set out under this sub-paragraph are particulars of movements during the year ended 31 December 2011 of the Company's outstanding share options which were granted to certain eligible employees, who are directors, senior executives or officers of the Company's major operating subsidiaries and are working under employment contracts that are regarded as "continuous contracts" for the purpose of the Employment Ordinance of Hong Kong. Options to subscribe a total of 363,530 DSBG shares were lapsed during the year due to the resignation of two individual grantees prior to the natural expiry of the exercise period with respect to the share options granted to them.
- (4) None of the grantees under DSBG Option Scheme were granted share options exceeding respective individual limits.
- (5) No share options under DSBG Option Scheme were granted to the Company's or the Group's suppliers of goods or services.
- (6) No share options under DSBG Option Scheme were exercised or cancelled during the year ended 31 December 2011.
- (7) Value of options granted during the year ended 31 December 2011:

Details of the computation of the value of options granted during the year ended 31 December 2011 are shown in Note 50 to the financial statements.

董事及行政總裁權益(續)

- 乙) 在本公司及相聯公司所持認股權權益 (續)
 - ii) 本公司之控股公司大新金融集團有限
 公司之認股權計劃

大新金融股東於二零零五年四月二十八日 通過新認股權計劃(「大新金融認股權計 劃」)。

根據上市規則,大新金融認股權計劃概括 如下:

(1) 大新金融認股權計劃的目的:

大新金融認股權計劃的目的是對承授 人之貢獻及長期努力提供誘因及/或 給予報酬,從而令大新金融集團內各 公司獲得裨益。

- (2) 大新金融認股權計劃的參與人: 任何一位大新金融集團內各公司的董 事、經理或其他擔任行政、管理或主 管級職位之僱員,或由董事會行使唯 一酌情權決定大新金融認股權計劃之 合資格參與人。
- (3) 大新金融認股權計劃中可予發行的股份數目及其於二零一一年十二月三十一日佔已發行股本的百分率:

於二零一一年十二月三十一日,大新 金融認股權計劃下仍有11,471,512股 股份可予發行,佔本公司已發行股本 3.92%。

(4) 大新金融認股權計劃中每名參與人可 獲授權益上限:

> 任何合資格人士其獲授予認股權可認 購之股份若行使後,加上給予其已發 行及將發行之股份總數在授予有關認 股權包括當日計過往十二個月期間超 過已發行股本的百分之一,則不會獲 授予認股權。任何進一步授予高於上 限之認股權得遵守大新金融認股權計 劃之條款、及受不時修訂之上市規則 所約束。

Interests of Directors and Chief Executive (Continued)

- b) Interests in options under share option schemes of the Company and associated corporation (Continued)
 - ii) Share option scheme of Dah Sing Financial Holdings Limited, the holding company of the Company

The shareholders of DSFH approved to adopt the new Share Option Scheme ("DSFH Option Scheme") on 28 April 2005.

In accordance with the requirements of the Listing Rules, the summary of DSFH Option Scheme is disclosed as follows:

(1) Purpose of DSFH Option Scheme:

The purpose of DSFH Option Scheme is to provide an incentive and/or reward to grantees for their contribution to, and continuing efforts to promote the interests of, DSFH group of companies.

(2) Participants of DSFH Option Scheme:

Any director, manager, or other employee holding an executive, managerial or supervisory position in DSFH group of companies as the Board may in its sole discretion determine to be eligible to participate in the DSFH Option Scheme.

(3) Total number of shares available for issue under DSFH Option Scheme and percentage of issued share capital as of 31 December 2011:

The number of shares available for issue under DSFH Option Scheme is 11,471,512 shares, representing 3.92% of the total issued share capital of DSFH as at 31 December 2011.

(4) Maximum entitlement of each participant under DSFH Option Scheme:

No options may be granted to any eligible person which, if exercised, would result in such eligible person becoming entitled to subscribe for such number of shares as, when aggregated with the total number of shares already issued or to be issued to him under all options granted to him in the 12-month period up to and including the offer date of relevant options, exceed 1% of the shares in issue at such date. Any grant of further options above the limit shall be subject to the provisions of the DSFH Option Scheme and the Listing Rules as amended from time to time.

董事及行政總裁權益(續)

- 乙) 在本公司及相聯公司所持認股權權益 (續)
 - ii) 本公司之控股公司大新金融集團有限 公司之認股權計劃(續)
 - (5) 根據認股權可認購股份的期限:

行使期由提名及薪酬委員會代表大新 金融董事會決定,及於授予有關認股 權時闡明。股份須於有關認股權授予 日起計十年內認購。所有在大新金融 認股權計劃下現有之認股權可於獲授 予日期起計第一至第六周歲期間按不 同數額行使。

(6) 認股權行使之前必須持有的最短期 限:

> 必須持有的最短期限由提名及薪酬委 員會代表大新金融董事會決定,及於 授予時闡明。大新金融認股權計劃下 之現行認股權不得於由授予日起計一 年內行使。

(7) 申請或接受認股權須付金額以及付款 或通知付款的期限或償還申請期權貸 款的期限:

> 接受認股權應支付金額按每份認股權 1港元代價認購,及務須於授予日起 計二十八天內或董事會不時決定之時 限內繳訖。

(8) 行使價的釐定基準:

每份認股權之行使價乃由提名及薪酬 委員會代表大新金融董事會以不得寬 鬆於聯交所上市規則第17.03(9)條規 定下,按不低於以下三項中之最高者 作釐定:(1)大新金融股份在授予日於 聯交所買賣之收市價、(ii)大新金融股 份在緊接在授予日前五個交易日於聯 交所買賣之平均收市價、及(iii)大新金 融股本中每股股份2港元之面值。

Interests of Directors and Chief Executive (Continued)

- b) Interests in options under share option schemes of the Company and associated corporation (Continued)
 - *ii)* Share option scheme of Dah Sing Financial Holdings Limited, the holding company of the Company (Continued)
 - (5) Period within which the shares must be taken up under an option:

The exercise period is determined by the Nomination and Remuneration Committee on behalf of the Board of DSFH, and is specified when related options are granted. Shares under the options must be taken up within 10 years from the date of grant. All the existing share options under the DSFH Option Scheme shall be exercisable upon vesting in varying amounts between the first and up to sixth anniversaries from the date of grant.

(6) Minimum period for which an option must be held before it can be exercised:

The minimum holding period is determined by the Nomination and Remuneration Committee on behalf of the Board of DSFH, and is specified when related options are granted. None of the existing share options under the DSFH Option Scheme shall be exercisable within one year from the date of grant.

(7) Amount payable on application or acceptance of the option and the period within which payments or calls must or may be made or loans for such purpose must be repaid:

The amount payable on acceptance of an option is HK\$1 and must be made within 28 days upon offer of granting of options or such period the Board may determine from time to time.

(8) Basis of determining the exercise price:

The exercise price per option share is concluded by the Nomination and Remuneration Committee on behalf of the Board of DSFH on the basis no less exacting than the requirement set out in Rule 17.03(9) of the Listing Rules and is determined as no less than the highest of (i) the closing price of DSFH shares traded on the SEHK on the date of grant; (ii) the average closing prices of the DSFH shares traded on the SEHK for the five trading days immediately preceding the date of grant; and (iii) the nominal value of the shares of HK\$2 each in the capital of DSFH.

董事及行政總裁權益(續)

- 乙) 在本公司及相聯公司所持認股權權益 (續)
 - ii) 本公司之控股公司大新金融集團有限 公司之認股權計劃(續)
 - (9) 大新金融認股權計劃尚餘有效期:

大新金融認股權計劃由二零零五年四 月二十八日起計十年內有效,至二零 一五年四月二十七日屆滿

根據大新金融認股權計劃,大新金融及其 主要營運附屬公司的若干董事獲授予認股 權。在大新金融認股權計劃下仍未行使之 可認購大新金融股份權利截止二零一一年 十二月三十一日止年度內之變動及是年度 年終結餘之詳情如下:

Interests of Directors and Chief Executive (Continued)

- b) Interests in options under share option schemes of the Company and associated corporation (Continued)
 - *ii)* Share option scheme of Dah Sing Financial Holdings Limited, the holding company of the Company (Continued)
 - (9) Remaining life of DSFH Option Scheme:

DSFH Option Scheme shall be valid and effective for a period of 10 years commencing from 28 April 2005 and expiring at the close of 27 April 2015.

Pursuant to DSFH Option Scheme, certain directors of the Company and its major operating subsidiaries were granted options under DSFH Option Scheme. Details of the movements during the year ended, and the status as at, 31 December 2011 of the DSFH's outstanding share options which have been granted under the DSFH Option Scheme are as follows:

		Numbe	r of DSFH share	s in the options					
		於二零一一年			於二零一一年				
		一月一日	二零一一年內	二零一一年內	十二月三十一日			行任	吏期
		持有	授出	失效	持有	行使價		Exercis	e period
		Held at	Granted	Lapsed	Held at	Exercise	授予日期	由	至
承授人	Grantee	1/1/2011	during 2011	during 2011	31/12/2011	price	Grant date	From	То
						港元	(日/月/年)	(日/月/年)	(日/月/年)
						HK\$	(D/M/Y)	(D/M/Y)	(D/M/Y)
「「「「」」である。	Directors								
黃漢興	Hon-Hing Wong (Derek Wong)	1,044,770	-	1,044,770	-	49.49(1)	25/8/2005	25/8/2006	25/8/2011
王伯凌	Gary Pak-Ling Wang	417,905	-	417,905	-	49.49(1)	25/8/2005	25/8/2006	25/8/2011
王祖興	Harold Hsu-Hing Wong	261,190	-	261,190	-	49.49(1)	25/8/2005	25/8/2006	25/8/2011
		104,475	-	-	104,475	59.28(1)	28/9/2007	28/9/2008	28/9/2013
		-	250,000	-	250,000	40.00	12/12/2011	12/12/2012	12/12/2017
僱員總額⑵	Aggregate of employee ⁽²⁾	261,190	-	261,190	-	49.49(1)	25/8/2005	25/8/2006	25/8/2011
		104,475	-	-	104,475	59.28 ⁽¹⁾	28/9/2007	28/9/2008	28/9/2013

認股權包含之大新金融股份數目

董事及行政總裁權益(續)

- 乙) 在本公司及相聯公司所持認股權權益 (續)
 - ii) 本公司之控股公司大新金融集團有限 公司之認股權計劃(續)
 - 註:
 - (1) 因供股進程已於二零一零年十二月內完成,大新金融認股權計劃下之認股權行使 價及尚未行使認股權數目須得根據上市規 則第17.03(13)條及聯交所於二零零五年九 月五日發出之補充指引規定而作出調整。 量本公司對全數既有授出認股權所作出之 調整業已遵行監管規則及指引,並根據上 市規則第17.03(13)條規定經外聘專業人士 審核及確認。本公司已於二零一零年十二 月十六日就相關調整概要作出公佈。
 - (2) 於本分段顯示截至二零一一年十二月三十 一日止年度內,大新金融尚未行使認股權 之變動詳情,即大新金融授予本公司主要 營運附屬公司之一名合資格僱員,彼為大 新金融一名董事,並在香港僱傭條例釋義 下「連續合約」工作的僱員。
 - (3) 在大新金融認股權計劃下,並無承授人獲 授予多於其個人上限之認股權。
 - (4) 在大新金融認股權計劃下,並無任何大新 金融或本集團的商品或服務供應商獲授予 認股權。
 - (5) 截至二零一一年十二月三十一日止年度 內,在大新金融認股權計劃下,並無認股 權予以行使或取消。
 - (6) 截至二零一一年十二月三十一日止年度所 授出認股權的價值: 截至二零一一年十二月三十一日止年度所 授出認股權價值之釐定詳情載於財務報表 附註50。

所有上述權益皆屬好倉。於二零一一年十 二月三十一日,本公司依據「證券及期貨條 例」而設置之董事及行政總裁權益及淡倉登 記冊內並無董事持有淡倉的紀錄。

Interests of Directors and Chief Executive (Continued)

- b) Interests in options under share option schemes of the Company and associated corporation (Continued)
 - ii) Share option scheme of Dah Sing Financial Holdings Limited, the holding company of the Company (Continued)

Notes:

- (1) As a result of the rights issue completed in December 2010, adjustments in the share option exercise price and the number of shares in the options outstanding are required to be made under the terms of DSFH Option Scheme in accordance with the Listing Rule 17.03(13) and a supplementary guidance issued by the SEHK on 5 September 2005. The calculation of the adjustments in respect of all the existing share options granted by DSFH had been performed in accordance with the regulatory rule and guidance, and reviewed and confirmed by external professional persons pursuant to Rule 17.03(13) of the Listing Rules. The key summary of related adjustments had been announced by DSFH on 16 December 2010.
- (2) Set out under this sub-paragraph are particulars of movements during the year ended 31 December 2011 of DSFH's outstanding share options which were granted to an eligible employee of the Company's major operating subsidiaries, who is a director of DSFH, and is working under employment contract that is regarded as "continuous contracts" for the purpose of the Employment Ordinance of Hong Kong.
- (3) None of the grantees under DSFH Option Scheme were granted share options exceeding respective individual limits.
- No share options under DSFH Option Scheme were granted to DSFH's and the Group's suppliers of goods or services.
- (5) No share options under DSFH Option Scheme were exercised or cancelled during the year ended 31 December 2011.
- (6) Value of options granted during the year ended 31 December 2011:

Details of the computation of value of options granted during the year ended 31 December 2011 are shown in Note 50 to the financial statements.

All the interests stated above represent long position. As at 31 December 2011, none of the Directors of the Company held any short positions as defined under the SFO as recorded in the register of directors' and chief executives' interests and short positions.

董事及行政總裁權益(續)

除上述所載外,年內本公司、其附屬公司或控股 公司概無簽訂任何協議,使本公司董事及其配偶 與未滿十八歲之子女可藉收購本公司或任何其他 法人團體之股份或債券而取得利益。

各董事與本公司並無簽訂任何服務合約。

本年度內或年結時,本公司、其附屬公司或其控 股公司概無簽訂任何有關本公司之業務而本公司 董事直接或間接得到重大權益之重要合約。

股東權益

於二零一一年十二月三十一日,依「證券及期貨 條例」第336條而設置之股東股份權益及淡倉登記 冊,顯示本公司應已或已接獲下列持有本公司發 行股份或相關股份百分之五或以上權益之通知, 而已載於上述董事權益中據實披露之此等權益則 不再於下述重覆。

Interests of Directors and Chief Executive (Continued)

Apart from the above, at no time during the year was the Company, its subsidiaries or its holding company a party to any arrangements to enable the Directors of the Company nor their spouses or children under 18 years of age to acquire benefits by means of the acquisition of shares in, or debentures of, the Company or any other body corporate.

The Directors do not have any service contracts with the Company.

No contracts of significance in relation to the Company's business to which the Company, its subsidiaries or its holding company was a party and in which a Director of the Company had a material interest, whether directly or indirectly, subsisted at the end of the year or at any time during the year.

Shareholders' Interests

At 31 December 2011, the register of shareholders' interests in shares and short positions maintained under section 336 of the SFO showed that the Company should have or had been notified of the following interests, which are in addition to those disclosed above in respect of Directors, being 5% or more held in the shares and underlying shares of the Company.

			股權對本公司資本
			總額之百分比
			Percentage of
		所持股份數目	interest in the total
股東	身份	Number of	share capital of
Shareholder	Capacity	shares held	the Company
王嚴君琴	因其配偶擁有須予披露權益而 被視作持有權益		
Christine Yen Wong	Deemed interest by virtue of her spouse having a notifiable interest	906,586,087(1)	74.13
大新金融集團有限公司	實質權益		
Dah Sing Financial Holdings Limited	Beneficial interest	906,586,087	74.13
匯豐國際信託有限公司	法團權益		
HSBC International Trustee Limited	Corporate interest	906,586,087 ⁽²⁾	74.13
Aberdeen Asset Management Plc 及 受賬戶委託之聯繫機構	投資經理		
Aberdeen Asset Management Plc and	Investment manager	74,039,803	6.05
its associates on behalf of			
accounts under mandates			

股東權益 (續)

- 註:
- (1) 此等股份屬王嚴君琴被視作持有之權益,皆因其 配偶(王守業)乃大新金融之主要股東持有本公司 相關股本的控股法團權益。王嚴君琴因此須就其 配偶之視作權益而作出披露。此等權益與王守業 於上述「董事及行政總裁權益」披露中所載持有之 股份相同。
- (2) 此等股份主要由匯豐國際信託有限公司作為就 王守業及其家屬利益而成立之全權信託受託人 身份,間接透過大新金融在本公司之法團權益而 持有。匯豐信託須就由其操受控公司持有本公司 相關股份而作出披露。此等股份已於上述「董事 及行政總裁權益」有關王守業的法團權益一項中 披露。

所有上述權益皆屬好倉。於二零一一年十二月 三十一日,本公司之股東權益及淡倉登記冊內並 無淡倉紀錄。

購買、出售或贖回股份

截至二零一一年十二月三十一日止年度,本公司 並無贖回任何本身之股份。另本公司及各附屬公 司於截至二零一一年十二月三十一日止年度亦無 購買或出售任何本公司之股份。

管理合約

截至二零一一年十二月三十一日止年度,本公司 並無就全盤或其中重大部份業務簽訂或存有任何 管理及行政合約。

可供派發儲備

按照香港公司條例第79B條計算,本公司於二零 一一年十二月三十一日之可供派發儲備為 100,653,000港元(二零一零年:93,879,000 港元)。

關連交易

截至二零一一年十二月三十一日止年度期間,本 集團與其關連人士之交易詳情,已載於財務報表 附註49。

Shareholders' Interests (Continued)

Notes:

- (1) Such shares represented the deemed interest of Christine Yen Wong by virtue of her spouse, David Shou-Yeh Wong being a substantial shareholder of DSFH which held a controlling corporate interest in the relevant share capital of the Company. Christine Yen Wong is taken to have a duty of disclosure in respect of her deemed interest in the Company. This interest comprised the same interest of David Shou-Yeh Wong under the heading of "Interests of Directors and Chief Executive" shown above.
- (2) Such shares mainly comprised the corporate interest of DSFH in the Company indirectly held by HSBC International Trustee Limited ("HSBCIT") in trust for a discretionary trust established for the benefit of David Shou-Yeh Wong and his family members. HSBCIT is taken to have a duty of disclosure in relation to the relevant shares of the Company held through its controlled companies. Related shares have been included in the "Corporate interests" of David Shou-Yeh Wong as disclosed under the heading of "Interests of Directors and Chief Executive" above.

All the interests stated above represent long positions. As at 31 December 2011, no short positions were recorded in the register of shareholders' interests in shares and short positions maintained by the Company.

Purchase, Sale or Redemption of Shares

The Company has not redeemed any of its shares during the year ended 31 December 2011. Neither the Company nor any of its subsidiaries has purchased or sold any of the Company's shares during the year ended 31 December 2011.

Management Contracts

No contracts concerning the management and administration of the whole or any substantial part of the business of the Company were entered into or existed during the year ended 31 December 2011.

Distributable Reserves

Distributable reserves of the Company at 31 December 2011, calculated under section 79B of the Hong Kong Companies Ordinance, amounted to HK\$100,653,000 (2010: HK\$93,879,000).

Connected Transactions

Details of transactions with related parties of the Group for the year ended 31 December 2011 have been set out in Note 49 to the financial statements.

五年財務數據

本集團過去五年之公佈業績、資產及負債已載列 於本年報之「財政概要」內。

主要客戶

截至二零一一年十二月三十一日止年度期間,少 於百分之三十之利息收入及其他營運收入源自本 集團最主要之首五名客戶。

充足公眾持股量

就本公司所得之公開資料及本公司各董事所知, 本公司已維持根據上市規則所規定之公眾持股 量。

《香港聯合交易所有限公司證券上市規則》 之遵行

隨附之財務報表已遵照《香港聯合交易所有限公 司證券上市規則》之披露規定。

核數師

本財務報表已經羅兵咸永道會計師事務所審核, 該核數師任滿告退,但表示願應聘連任。在應屆 之股東週年大會中,將提呈動議再度聘請羅兵咸 永道會計師事務所為本公司核數師的議案。本公 司在過去三年內並無更換本公司核數師。

承董事會命 **王守業** *主席*

香港 二零一二年三月二十一日

Five-Year Financial Information

The published results and the assets and liabilities of the Group for the last five years are included in the section of the annual report under "Financial Summary".

Major Customers

During the year ended 31 December 2011, the Group derived less than 30% of interest income and other operating income from its five largest customers.

Sufficiency of Public Float

The Company has maintained the prescribed public float under the Listing Rules, based on the information that is publicly available to the Company and within the knowledge of the Directors of the Company.

Compliance with the Rules Governing the Listing of Securities on The Stock Exchange of Hong Kong Limited

The accompanying financial statements comply with the applicable disclosure provisions of the Rules Governing the Listing of Securities on The Stock Exchange of Hong Kong Limited.

Auditors

The financial statements have been audited by PricewaterhouseCoopers who retire and, being eligible, offer themselves for re-appointment. A resolution for the re-appointment of PricewaterhouseCoopers as auditors of the Company is to be proposed at the forthcoming annual general meeting. The Company has not changed its auditors in the preceding three years.

On behalf of the Board David Shou-Yeh Wong Chairman

Hong Kong, 21 March 2012

綜合收益賬

CONSOLIDATED INCOME STATEMENT

截至二零一一年十二月三十一日止年度 (以港幣千元位列示)

For the year ended 31 December 2011 (Expressed in thousands of Hong Kong dollars)

		附註 Note	二零一一年 2011	二零一零年 2010
利息收入 利息支出	Interest income Interest expense		3,312,848 (1,393,614)	2,755,816 (800,284)
淨利息收入	Net interest income	6	1,919,234	1,955,532
服務費及佣金收入 服務費及佣金支出	Fee and commission income Fee and commission expense		633,326 (216,630)	556,589 (169,117)
淨服務費及佣金收入	Net fee and commission income	7	416,696	387,472
淨買賣收入 其他營運收入	Net trading income Other operating income	8 9	132,004 37,466	49,782 32,890
營運收入 營運支出	Operating income Operating expenses	10	2,505,400 (1,527,126)	2,425,676 (1,278,418)
扣除減值虧損前之營運溢利 貸款減值虧損及其他信貸撥備	Operating profit before impairment losses Loan impairment losses and other credit		978,274	1,147,258
貝孙州但相识仪共吧佔貝饭佣	provisions	13	(181,082)	(97,787)
扣除減值虧損後之營運溢利	Operating profit after impairment losses		797,192	1,049,471
出售行產及其他固定資產及 行產重估之淨虧損 出售投資物業及其公平值調整之	Net loss on disposal and revaluation of premises and other fixed assets Net gain on disposal of and fair value	14	(1,179)	(100)
凈收益 出售及回購金融工具之	adjustment on investment properties Net loss on disposal and repurchase of	15	93,159	77,270
淨虧損 應佔聯營公司之業績 應佔共同控制實體之業績	financial instruments Share of results of an associate Share of results of jointly controlled entities	16	(28,175) 353,404 12,687	(116,115) 249,001 8,029
除税前溢利 税項支出	Profit before income tax Income tax expense	17	1,227,088 (149,522)	1,267,556 (193,534)
年度溢利	Profit for the year		1,077,566	1,074,022
分配如下: 沒控制權股東 本公司股東	Attributable to: Non-controlling interests Shareholders of the Company	18	(734) 1,078,300	(88) 1,074,110
年度溢利	Profit for the year		1,077,566	1,074,022
股息 已付派中期股息 擬派末期股息	Dividends Interim dividend paid Proposed final dividend	19 19	97,835 244,587 342,422	77,823 244,587 322,410
每股盈利	Earnings per share			
基本 攤薄	Basic Diluted	20 20	HK\$0.88 HK\$0.88	HK\$0.92 HK\$0.92

第62頁至第219頁之附註乃本綜合財務報表之一部分。

The notes on pages 62 to 219 are an integral part of these consolidated financial statements.

綜合全面收益表

CONSOLIDATED STATEMENT OF COMPREHENSIVE INCOME

截至二零一一年十二月三十一日止年度 (以港幣千元位列示)

For the year ended 31 December 2011 (Expressed in thousands of Hong Kong dollars)

		二零一一年 2011	二零一零年 2010
年度溢利	Profit for the year	1,077,566	1,074,022
年度其他全面收益	Other comprehensive income for the year		
證券投資 確認於權益之公平值收益 公平值(收益)/虧損變現及 轉移至收益賬:	Investments in securities Fair value gains recognised in equity Fair value (gain)/loss realised and transferred to income statement upon:	9,135	226,777
中出售可供出售證券 一出售於往時從可供出售 類別中重新分類至持至到 期證券及包括在貸款及應 收款項類別之證券投資	 Disposal of available-for-sale securities Disposal of held-to-maturity securities and investments in securities included in the loans and receivables category which were previously reclassified from 	(7,847)	(3,468)
投資重估儲備變動而確認/(回撥)	the available-for-sale category Deferred income tax assets recognised/(released)	36,054	120,803
之遞延税項資產	on movements in investment revaluation reserve	15,324	(71,642)
		52,666	272,470
行產 確認於權益之公平值收益 行產公平值收益及	Premises Fair value gains recognised in equity Deferred income tax liabilities recognised	528,319	436,341
出售而確認之遞延税項負債	on fair value gains and disposal of premises	(23,149)	(24,517)
		505,170	411,824
換算海外機構財務報表的 匯兑差異	Exchange differences arising on translation of the financial statements of foreign entities	118,946	73,738
扣除税項後之年度其他 全面收益	Other comprehensive income for the year, net of tax	676,782	758,032
扣除税項後之年度 全面收益總額	Total comprehensive income for the year, net of tax	1,754,348	1,832,054
分配如下: 沒控制權股東 本公司股東	Attributable to: Non-controlling interests Shareholders of the Company	(689) 1,755,037	(24) 1,832,078
扣除税項後之年度 全面收益總額	Total comprehensive income for the year, net of tax	1,754,348	1,832,054

第62頁至第219頁之附註乃本綜合財務報表之一 部分。 The notes on pages 62 to 219 are an integral part of these consolidated financial statements.

綜合財務狀況表

CONSOLIDATED STATEMENT OF FINANCIAL POSITION

二零一一年十二月三十一日 (以港幣千元位列示)

As at 31 December 2011 (Expressed in thousands of Hong Kong dollars)

			附註	二零一一年	二零一零年
			Note	2011	2010
資產	ASSETS				
現金及在銀行的結餘	Cash and	d balances with banks	21	11,904,817	8,741,123
在銀行一至十二個月內到期的		nts with banks maturing between			
井作田吉田公共将半		nd twelve months	22	5,164,914	3,249,320
持作買賣用途的證券 指定以公平值計量且其變動		securities	23	5,406,176	5,362,955
指定以公千值計重且兵變動 計入損益的金融資產		l assets designated at fair value h profit or loss	23	8,776	1,377
衍生金融工具		e financial instruments	23	639,631	624,214
各項貸款及其他賬目		s and other accounts	25	91,760,160	82,095,288
可供出售證券	Available	e-for-sale securities	27	17,286,806	17,225,662
持至到期證券	Held-to-	maturity securities	28	8,171,987	8,876,572
聯營公司投資	Investme	ent in an associate	30	1,961,365	1,558,791
共同控制實體投資		ents in jointly controlled entities	31	68,650	60,248
商譽	Goodwill		33	811,690	811,690
無形資產	Intangibl		33	73,883	88,436
行產及其他固定資產 投資物業		s and other fixed assets	34	3,166,932	2,418,339
12頁初未 即期税項資產		ent properties ncome tax assets	35	748,893 4,372	718,913 342
遞延税項資產		income tax assets	42	8,896	5,406
			42		
資產合計	Total as	sets		147,187,948	131,838,676
負債	LIABILIT	TIES			
銀行存款		from banks		2,384,503	1,523,547
衍生金融工具		e financial instruments	24	1,541,553	1,285,385
持作買賣用途的負債	Trading I		37	3,045,202	4,700,893
客戶存款		from customers	38	113,369,268	97,280,942
已發行的存款證		tes of deposit issued	39	3,164,067	4,746,054
已發行的債務證券 後償債務		ebt securities nated notes	40 41	2,718,320	1,943,342 4,684,364
其他賬目及預提		counts and accruals	41	3,697,610 2,189,983	1,962,850
即期税項負債		ncome tax liabilities		27,156	87,606
遞延税項負債		income tax liabilities	42	93,689	77,744
負債合計	Total lia	bilities		132,231,351	118,292,727
權益	EQUITY				
				45 504	47 474
沒控制權股東	Non-con	trolling interests		15,504	17,471
本公司股東應佔權益		ttributable to the Company's			
		holders	45		1 000 005
股本		capital	45	1,222,935	1,222,935
儲備	Reserv		46	13,473,571	12,060,956
擬派末期股息	Propos	sed final dividend	46	244,587	244,587
股東資金	Shareho	lders' funds		14,941,093	13,528,478
權益合計	Total eq	uity		14,956,597	13,545,949
權益及負債合計	Total eq	uity and liabilities		147,187,948	131,838,676
董事局於二零一二年三月二十	一日批准及授權發	Approved and authorised for	issue by	the Board of Di	irectors on 21
佈。		March 2012.			
工 立 恭 工 力 明	89	David Shou Yoh Wong	Hore	ld Teu-Hina We	ong
		David Shou-Yeh Wong	naro	Id Tsu-Hing Wo	Jilg

Director

第62頁至第219頁之附註乃本綜合財務報表之一 部分。

董事總經理

董事

The notes on pages 62 to 219 are an integral part of these consolidated financial statements

Managing Director

財務狀況表

STATEMENT OF FINANCIAL POSITION

二零一一年十二月三十一日 (以港幣千元位列示) As at 31 December 2011 (Expressed in thousands of Hong Kong dollars)

			附註 Note	二零一一年 2011	二零一零年 2010
附屬公司投資	Investments in s	subsidiaries	32	5,504,401	4,551,074
流動資產	Current assets				
現金及在銀行的結餘	Cash and bala	ances with banks	21	11,097	1,016,010
應收賬及其他賬目	Accounts rece	eivable and other accounts		51,251	449
				62,348	1,016,459
流動負債	Current liabilities	5			
預提費用及其他賬目	Accrued expe	nses and other accounts		1,978	9,536
淨流動資產	Net current asse	ots		60,370	1,006,923
				5,564,771	5,557,997
權益	EQUITY				
股本	Share capital		45	1,222,935	1,222,935
儲備	Reserves		46	4,097,249	4,090,475
擬派末期股息	Proposed final d	lividend	46	244,587	244,587
權益合計	Total equity			5,564,771	5,557,997
董事局於二零一二年三月二十一日批准 佈。		pproved and authorised for i larch 2012.	ssue by tl	he Board of Dir	rectors on 21
王守業王王祖興	D	avid Shou-Yeh Wong	Harol	d Tsu-Hing Wo	ng
董事 董事總經理	D	Virector	Mana	ging Director	
第62頁至第219頁之附註乃本綜合財務 部分。		he notes on pages 62 to 219 a nancial statements.	re an integ	ral part of these	consolidated

綜合權益變動報表

CONSOLIDATED STATEMENT OF CHANGES IN EQUITY

截至二零一一年十二月三十一日止年度 (以港幣千元位列示) For the year ended 31 December 2011 (Expressed in thousands of Hong Kong dollars)

		Attributable	本公司股東 to the share	東應佔權益 holders of th	e Company		
		股本 Share capital	股份溢價 Share premium	其他儲備 Other reserves	保留盈利 Retained earnings	沒控制權 股東 Non- controlling interests	權益合計 Total equity
二零一一年一月一日結餘	Balance at 1 January 2011	1,222,935	4,241,183	1,059,559	7,004,801	17,471	13,545,949
年度全面收益總額	Total comprehensive income for the year	-	-	676,737	1,078,300	(689)	1,754,348
因行產折舊而轉移行產重估 儲備至保留盈利	Premises revaluation reserve transferred to retained earnings for depreciation of premises	-	-	(24,945)	24,945	-	-
附屬公司向其沒控制權 股東派發股息	Dividend paid to non-controlling interests of a subsidiary	-	-	-	-	(1,278)	(1,278)
二零一零年末期股息	2010 final dividend	-	-	-	(244,587)	-	(244,587)
二零一一年中期股息	2011 interim dividend				(97,835)		(97,835)
二零--年十二月三十-日結餘	Balance at 31 December 2011	1,222,935	4,241,183	1,711,351	7,765,624	15,504	14,956,597
					Year en 二零一	:月三十一) ded 31 De 一年 二 2011	
包括於保留盈利內 之擬派末期股息	Proposed final dividend included in retained earnings	3			244	,587	244,587

綜合權益變動報表

CONSOLIDATED STATEMENT OF CHANGES IN EQUITY

截至二零一一年十二月三十一日止年度(續) (以港幣千元位列示)

For the year ended 31 December 2011 (Continued) (Expressed in thousands of Hong Kong dollars)

		Attributable	本公司股東 to the share		e Company		
		股本 Share capital	股份溢價 Share premium	其他儲備 Other reserves	保留盈利 Retained earnings	沒控制權 股東 Non- controlling interests	權益合計 Total equity
二零一零年一月一日結餘	Balance at 1 January 2010	1,111,759	3,351,776	337,763	5,972,342	17,495	10,791,135
年度全面收益總額	Total comprehensive income for the year	-	-	757,968	1,074,110	(24)	1,832,054
發行普通股股份(已扣除 發行股份費用)	Issue of ordinary shares (net of share issue expenses)	111,176	889,407	-	-	-	1,000,583
行產重估儲備因出售 行產而變現	Premises revaluation reserve realised on disposal of premises	-	-	(19,676)	19,676	-	-
因行產折舊而轉移行產重估 儲備至保留盈利	Premises revaluation reserve transferred to retained earnings for depreciation of premises	-	-	(16,496)	16,496	_	-
二零一零年中期股息	2010 interim dividend				(77,823)		(77,823)
二零一零年十二月三十一日結餘	Balance at 31 December 2010	1,222,935	4,241,183	1,059,559	7,004,801	17,471	13,545,949

第62頁至第219頁之附註乃本綜合財務報表之一 部分。

The notes on pages 62 to 219 are an integral part of these consolidated financial statements.

綜合現金流量結算表

CONSOLIDATED STATEMENT OF CASH FLOWS

截至二零一一年十二月三十一日止年度 (以港幣千元位列示)

For the year ended 31 December 2011 (Expressed in thousands of Hong Kong dollars)

		附註	二零一一年	二零一零年
		Note	2011	2010
經營活動之現金流量	Cash flows from operating activities			
經營活動流入/(所用)現金淨額	Net cash from/(used in) operating activities	47(a)	6,265,984	(7,578,321)
投資活動之現金流量	Cash flows from investing activities			
購置行產、投資物業及	Purchase of premises, investment			
其他固定資產	properties and other fixed assets		(326,699)	(373,678)
出售行產、投資物業	Proceeds from disposal of premises,			
及其他固定資產所得款項	investment properties and other			
	fixed assets		26,866	245,253
投資活動所用現金淨額	Net cash used in investing activities		(299,833)	(128,425)
融資活動之現金流量	Cash flows from financing activities			
發行存款證	Certificates of deposit issued		2,276,535	3,491,300
贖回存款證	Certificates of deposit redeemed		(3,875,186)	(792,000)
償還後償債務	Repayment of subordinated notes		(1,166,595)	(1,165,382)
發行後償債務	Issue of subordinated notes		-	1,748,565
回購後償債務	Repurchase of subordinated notes		-	(504,737)
支付已發行後償債務及債務	Interest paid on subordinated notes			
證券之利息	and debt securities issued		(254,149)	(197,274)
發行債務證券	Issue of debt securities		777,000	1,938,720
派發普通股股息	Dividends paid on ordinary shares		(342,422)	(77,823)
發行普通股股份	Issue of ordinary shares		-	1,000,583
附屬公司向其沒控制權股東	Dividend paid to non-controlling interests			
派發股息	of a subsidiary		(1,278)	
融資活動(所用)/流入現金淨額	Net cash (used in)/from financing activities		(2,586,095)	5,441,952
現金及等同現金項目增加/(減少)	Net increase/(decrease) in cash			
淨額	and cash equivalents		3,380,056	(2,264,794)
年初現金及等同現金項目	Cash and cash equivalents at beginning			
	of the year		11,478,891	13,628,778
滙率變更之影響	Effect of foreign exchange rate charges		152,097	114,907
年末現金及等同現金項目	Cash and cash equivalents at end			
	of the year	47(b)	15,011,044	11,478,891

第62頁至第219頁之附註乃本綜合財務報表之一 部分。 The notes on pages 62 to 219 are an integral part of these consolidated financial statements.

NOTES TO THE FINANCIAL STATEMENTS

(以港幣千元位列示)

1. 一般資料

大新銀行集團有限公司(「本公司」)與其附屬公司 (統稱「本集團」)在香港,澳門及中國提供銀行、 金融及其他相關服務。

本公司乃一間在香港註冊的投資控股公司,註冊 地址為香港灣仔告士打道一百零八號大新金融中 心三十六樓。

本公司之控股公司大新金融集團有限公司為香港 一間上市公司。

除另有註明外,此綜合財務報表概以港幣千元位 列示,並已於二零一二年三月二十一日獲董事會 批准發表。

2. 主要會計政策概要

以下為編製本財務報表所採納之主要會計政策, 除另有註明外,與過往財政年度所採納者一致。

2.1 編製基準

本集團之綜合財務報表按照香港會計師公會(「香 港會計師公會」)所頒佈之香港財務報告準則(「香 港財務報告準則」,為包括所有個別適用的香港 財務報告準則、香港會計準則(「會計準則」)以及 其詮釋之統稱),香港普遍採納之會計原則及香 港公司條例而編製。

此綜合財務報表乃根據歷史成本常規法編製,並 就物業(包括投資物業)、可供出售之金融資產、 以公平值對沖之貸款及應收款項、持作買賣用途 之金融資產及金融負債、指定以公平值計量且其 變動計入損益的金融資產及金融負債(包括衍生 工具)之重估作出調整,並按公平值列賬。 (Expressed in thousands of Hong Kong dollars)

1. General information

Dah Sing Banking Group Limited (the "Company") and its subsidiaries (together the "Group") provide banking, financial and other related services in Hong Kong, Macau, and the People's Republic of China.

The Company is an investment holding company incorporated in Hong Kong. The address of its registered office is 36th Floor, Dah Sing Financial Centre, 108 Gloucester Road, Wanchai, Hong Kong.

The holding company is Dah Sing Financial Holdings Limited, a listed company in Hong Kong.

These consolidated financial statements are presented in thousands of Hong Kong dollars (HK\$'000), unless otherwise stated. These consolidated financial statements have been approved for issue by the Board of Directors on 21 March 2012.

2. Summary of significant accounting policies

The principal accounting policies applied in the preparation of these consolidated financial statements are set out below. These policies have been consistently applied to all the reporting years presented, unless otherwise stated.

2.1 Basis of preparation

The consolidated financial statements of the Group have been prepared in accordance with Hong Kong Financial Reporting Standards ("HKFRSs" is a collective term which includes all applicable individual Hong Kong Financial Reporting Standards, Hong Kong Accounting Standards ("HKASs") and Interpretations) issued by the Hong Kong Institute of Certified Public Accountants ("HKICPA"), accounting principles generally accepted in Hong Kong and the requirements of the Hong Kong Companies Ordinance.

These consolidated financial statements have been prepared under the historical cost convention, as modified by the revaluation of properties (including investment properties), available-for-sale financial assets, fair value-hedged loans and receivables, financial assets and financial liabilities held for trading, financial assets and financial liabilities (including derivative instruments) designated at fair value through profit or loss, which are carried at fair value.

NOTES TO THE FINANCIAL STATEMENTS

(以港幣千元位列示)

2. 主要會計政策概要(續)

2.1 編製基準(續)

編製符合香港財務報告準則之財務報表須使用若 干重要之會計估計,亦須管理層在應用本集團會 計政策之過程中作出判斷。採用之假設事項之任 何變動可能對在變動期間之財務報表造成重大影 響。管理層相信有關的假設事項屬恰當及本集團 之財務報表公平地呈列其財務狀況及業績。對涉 及高度判斷力或較複雜之範疇,或對綜合財務報 表影響重大之假設及估計,乃於附註4中披露。

(甲)自二零一一年一月一日或其後起生效 並適用於本集團之準則、修訂及詮釋

香港會計準則第24號(修訂)《關連人士之披 露》

香港會計準則第24號(修訂)《關連人士之披 露》就政府相關機構與政府之交易引入豁免 披露規定。取代該等披露之披露規定為:(i) 政府名稱及其關係之性質:(ii)任何個別重 大交易之金額及性質:(iii)任何綜合重大交 易之質量及數量程度。其亦釐清和簡化關 連人士之定義。

香港財務報告準則第7號《金融工具:披露》

香港財務報告準則第7號《金融工具:披露》 自二零一一年一月一日起修訂為於二零一 零年五月頒佈對香港財務報告準則改進之 一部份。其釐清金融工具之披露規定,尤 其著眼於質量披露及信貸風險之披露。

採納新或經修訂香港財務報告準則對本集 團之財務報表並無任何重大影響。 (Expressed in thousands of Hong Kong dollars)

2. Summary of significant accounting policies (Continued)

2.1 Basis of preparation (Continued)

The preparation of financial statements in conformity with HKFRSs requires the use of certain critical accounting estimates. It also requires management to exercise its judgement in the process of applying the Group's accounting policies. Changes in assumptions may have a significant impact on the financial statements in the period the assumptions changed. Management believes that the underlying assumptions are appropriate and that the Group's financial statements therefore present the financial position and results fairly. The areas involving a higher degree of judgement or complexity, or areas where assumptions and estimates are significant to the consolidated financial statements are disclosed in Note 4.

(a) Standards, amendments and interpretations effective on or after 1 January 2011 which are relevant to the Group:

HKAS 24 (revised) "Related Party Disclosures"

HKAS 24 (revised), "Related Party Disclosures", introduces an exemption from all of the disclosure requirements for transactions amongst government related entities and the government. Those disclosures are replaced with a requirement to disclose: (i) the name of the government and the nature of their relationship; (ii) the nature and amount of any individually significant transactions; and (iii) the extent of any collectively-significant transactions qualitatively or quantitatively. It also clarifies and simplifies the definition of a related party.

HKFRS 7 "Financial Instruments: Disclosures"

HKFRS 7, "Financial Instruments: Disclosures", has been amended with effect from 1 January 2011 as part of the improvements to HKFRSs issued in May 2010. It clarifies the disclosure requirements for financial instruments, with a particular focus on the qualitative disclosures and credit risk disclosures.

The adoption of the new or revised HKFRSs did not have any material impact on the Group's financial statements.

NOTES TO THE FINANCIAL STATEMENTS

(以港幣千元位列示)

(Expressed in thousands of Hong Kong dollars)

- 2. 主要會計政策概要(續)
- 2.1 編製基準(續)
 - (乙)以下為已頒佈但於二零一一年一月一 日開始之財政年度仍未生效之新準 則、新詮釋、準則及詮釋之修訂:

香港會計準則第12號(修訂)《遞延税項:回 收相關資產》

於二零一二年一月一日開始之財政年度起 生效之香港會計準則第12號(修訂)《遞延税 項:回收相關資產》引入一項可抗辯之假 設,即按香港會計準則第40號《投資物業》 以公平值列賬之投資物業的遞延税項,其 計量須反映投資物業可完全通過出售而取 回其賬面值之税務效應。由於香港現時並 無資本增值税,這普遍導致在香港之投資 物業之遞延税項負債將止於按現賬面值出 售而產生的任何折舊免税額回撥之税務影 響。本集團正對該影響進行評估及至今仍 未決定提前採納該修訂。

香港會計準則第32號《對銷金融資產及負 債》修訂

香港會計準則第32號《對銷金融資產及負 債》之修訂於二零一一年十二月頒佈,其釐 清對銷金融工具之規定及處理現時應用香 港會計準則第32號《金融工具 — 呈列》對銷 準則時之不協調。該修訂自二零一四年一 月一日或其後開始之年度期間起生效,但 亦可提早採納及必須追溯應用。本集團仍 未評估該等修訂之全部影響。

- 2. Summary of significant accounting policies (Continued)
- 2.1 Basis of preparation (Continued)
 - (b) The following new standards, new interpretations and amendments to standards and interpretations have been issued but are not effective for the financial year beginning 1 January 2011:

HKAS 12 (Amendment) "Deferred Tax: Recovery of Underlying Assets"

HKAS 12 (Amendment), "Deferred Tax: Recovery of Underlying Assets", which is effective for financial year beginning 1 January 2012, introduces a rebuttable presumption that deferred tax on investment property carried at fair value under HKAS 40, "Investment Property", shall be measured reflecting the tax consequences of recovering the carrying amount of the investment property entirely through sale. In Hong Kong, this will generally result in the deferred tax liability on investment properties being limited to the tax effect of any clawback of depreciation allowances that would occur on sale at the current carrying amount, as there is currently no capital gains tax in Hong Kong. The Group is in the process of making an assessment on the impact and so far has not decided to early adopt the amendment.

Amendments to HKAS 32 "Offsetting Financial Assets and Financial Liabilities"

Amendments to HKAS 32 "Offsetting Financial Assets and Financial Liabilities" issued in December 2011 clarified the requirements for offsetting financial instruments and addressed inconsistencies in current practice when applying the offsetting criteria in HKAS 32 "Financial Instruments: Presentation". The amendments are effective for annual periods beginning on or after 1 January 2014 with early adoption permitted and are required to be applied retrospectively. The Group is yet to assess the full impact of these amendments.

NOTES TO THE FINANCIAL STATEMENTS

(以港幣千元位列示)

(Expressed in thousands of Hong Kong dollars)

- 2. 主要會計政策概要(續)
- 2.1 編製基準(續)
 - (乙)以下為已頒佈但於二零一一年一月一 日開始之財政年度仍未生效之新準 則、新詮釋、準則及詮釋之修訂: (續)

香港財務報告準則第7號《披露一對銷金融 資產及負債》之修訂

香港財務報告準則第7號《披露 — 對銷金融 資產及負債》之修訂於二零一一年十二月頒 佈,其規定披露對銷金融資產及負債和有 關安排對該實體財務狀況之影響或潛在影 響。該修訂自二零一三年一月一日或其後 開始之年度期間及該等年度期間內之半年 度期間起生效。該修訂必須追溯應用。

香港財務報告準則第9號《金融工具》

香港財務報告準則第9號《金融工具》論述金 融資產及金融負債之分類、計量及確認。 香港財務報告準則第9號已於二零零九年十 一月及二零一零年十月頒佈。它取代部份 由香港會計準則第39號有關金融工具之分 類及計量。香港財務報告準則第9號要求金 融資產須分類為兩種計量類別:按公平值 計量及按攤餘成本計量。分類須於首次確 認時確定,其取決於機構管理其金融工具 之業務模式及工具之合約現金流量特性。

就金融負債而言,準則保留大部份香港會 計準則第39號的要求。主要之改變為當公 平值選擇為金融負債被揀選後,除非將構 成會計上的錯配,否則就機構本身之信貸 風險引致之公平值改變部份須於其他全面 收益表,有別於收益賬內記賬。本集團正 在就此引致之影響作出評估,尚未決定會 否提早採納該準則,而此準則自二零一五 年一月一日或其後生效。 2. Summary of significant accounting policies (Continued)

- 2.1 Basis of preparation (Continued)
 - (b) The following new standards, new interpretations and amendments to standards and interpretations have been issued but are not effective for the financial year beginning 1 January 2011: (Continued)

Amendments to HKFRS 7 "Disclosures – Offsetting Financial Assets and Financial Liabilities"

Amendments to HKFRS 7 "Disclosures – Offsetting Financial Assets and Financial Liabilities" issued in December 2011 requires disclosures about the effect or potential effects of offsetting financial assets and financial liabilities and related arrangements on an entity's financial position. The amendments are effective for annual periods beginning on or after 1 January 2013 and interim periods within those annual periods. The amendments are required to be applied retrospectively.

HKFRS 9 "Financial instruments"

HKFRS 9, "Financial instruments", addresses the classification, measurement and recognition of financial assets and financial liabilities. HKFRS 9 was issued in November 2009 and October 2010. It replaces the parts of HKAS 39 that relate to the classification and measurement of financial instruments. HKFRS 9 requires financial assets to be classified into two measurement categories: those measured as at fair value and those measured at amortised cost. The determination is made at initial recognition. The classification depends on the entity's business model for managing its financial instruments and the contractual cash flow characteristics of the instrument.

For financial liabilities, the standard retains most of the HKAS 39 requirements. The main change is that, in cases where the fair value option is taken for financial liabilities, the part of a fair value change due to an entity's own credit risk is recorded in other comprehensive income rather than the income statement, unless this creates an accounting mismatch. The Group is in the process of making an assessment on the impact and so far has not decided to early adopt the standard, which shall be effective for the financial year beginning on or after 1 January 2015.

NOTES TO THE FINANCIAL STATEMENTS

(以港幣千元位列示)

(Expressed in thousands of Hong Kong dollars)

- 2. 主要會計政策概要(續)
- 2.1 編製基準(續)
 - (乙)以下為已頒佈但於二零一一年一月一 日開始之財政年度仍未生效之新準 則、新詮釋、準則及詮釋之修訂: (續)

香港財務報告準則第10號《綜合財務報表》

香港財務報告準則第10號《綜合財務報表》 建立於現有之原則下,就控制權之概念為 決定一機構須否於其母公司之綜合財務報 表被包括與否確認,當評估出現困難時, 此準則提供額外的指引幫助控制權之決 定。本集團尚未就香港財務報告準則第10 號之影響作出全面評估,此準則自二零一 三年一月一日或其後生效。

香港財務報告準則第11號《共同安排》

香港財務報告準則第11號《共同安排》就共 同安排下要編製財務報告之機構提供原 則,要求在共同安排下之一方就其於共同 安排下所涉及的權利及義務作出評估,從 而決定共同安排之類別。此準則要求共同 營運人就其於安排下之利益根據有關應用 於特定資產、負債、收入及支出之香港財 務報告準則確認及計量資產及負債,這環 包括有關之收入及支出之確認。此準則要 求共同合營方及根據香港會計準則第28號 《聯營公司及合營公司投資》下以權益會計 法就投資記賬及確認此投資,除非此機構 於該準則下就應用權益會計法是被豁免。 本集團尚未就香港財務報告準則第11號之 影響作出評估,並計劃不遲於二零一三年 一月一日或以後之會計期間採納香港財務 報告準則第11號。

2. Summary of significant accounting policies (Continued)

- 2.1 Basis of preparation (Continued)
 - (b) The following new standards, new interpretations and amendments to standards and interpretations have been issued but are not effective for the financial year beginning 1 January 2011: (Continued)

HKFRS 10 "Consolidated financial statements"

HKFRS 10, Consolidated financial statements", builds on existing principles by identifying the concept of control as the determining factor in whether an entity should be included within the consolidated financial statements of the parent company. The standard provides additional guidance to assist in the determination of control where this is difficult to assess. The Group is yet to assess the full impact of HKFRS 10 which shall be effective for the financial year beginning on or after 1 January 2013.

HKFRS 11 "Joint arrangements"

HKFRS 11 "Joint arrangements" establishes principles for financial reporting by parties to a joint arrangement, and requires a party to a joint arrangement to determine the type of joint arrangement in which it is involved by assessing its rights and obligations arising from the arrangement. The standard requires a joint operator to recognise and measure the assets and liabilities (and recognise the related revenues and expenses) in relation to its interest in the arrangement in accordance with relevant HKFRSs applicable to the particular assets, liabilities, revenues and expenses. It requires a joint venturer to recognise an investment and to account for that investment using the equity method in accordance with HKAS 28 Investments in Associates and Joint Ventures, unless the entity is exempted from applying the equity method as specified in that standard. The Group is yet to assess HKFRS 11's full impact and intends to adopt HKFRS 11 no later than the accounting period beginning on or after 1 January 2013.

NOTES TO THE FINANCIAL STATEMENTS

(以港幣千元位列示)

(Expressed in thousands of Hong Kong dollars)

- 2. 主要會計政策概要(續)
- 2.1 編製基準(續)
 - (乙)以下為已頒佈但於二零一一年一月一 日開始之財政年度仍未生效之新準 則、新詮釋、準則及詮釋之修訂: (續)

香港財務報告準則第12號《於其他機構之權 益披露》

香港財務報告準則第12號《於其他機構之權 益披露》包括所有於其他機構之權益方式, 包括共同安排、聯營公司、特別用途實體 及其他資產負債表外之實體的披露要求。 本集團尚未就國際/香港財務報告準則第 12號之全面影響作出評估,並計劃於不遲 於二零一三年一月一日或以後之會計期間 採納國際/香港財務報告準則第12號。

香港財務報告準則第13號《公平值計量》

香港財務報告準則第13號《公平值計量》之 目的為改善一致性及減少就公平值的精確 定義及公平值計量之單一源頭及應用於橫 跨香港財務報告準則之披露要求的複雜 性。此要求不是伸延公平值會計法之應 用,但就應用於香港財務報告準則內之其 他準則所批準或已經要求之處提供指引。 本集團尚未就香港財務報告準則第13號之 全面影響作出評估,此準則自二零一三年 一月一日或其後之財務年度生效。

沒有其他仍未生效之香港財務報告準則或 香港(國際財務報告詮釋委員會)之詮釋預 期將會為本集團帶來重大影響。

2.2 綜合財務報表

綜合財務報表包括本公司及其所有附屬公司截至 十二月三十一日止之財務報表。

- 2. Summary of significant accounting policies (Continued)
- 2.1 Basis of preparation (Continued)
 - (b) The following new standards, new interpretations and amendments to standards and interpretations have been issued but are not effective for the financial year beginning 1 January 2011: (Continued)
 - HKFRS 12 "Disclosures of interests in other entities"

HKFRS 12 "Disclosures of interests in other entities" includes the disclosure requirements for all forms of interests in other entities, including joint arrangements, associates, special purpose vehicles and other off balance sheet vehicles. The group is yet to assess IFRS/HKFRS 12's full impact and intends to adopt IFRS/ HKFRS 12 no later than the accounting period beginning on or after 1 January 2013.

HKFRS 13 "Fair value measurement"

HKFRS 13, "Fair value measurement", aims to improve consistency and reduce complexity by providing a precise definition of fair value and a single source of fair value measurement and disclosure requirements for use across HKFRSs. The requirements do not extend the use of fair value accounting but provide guidance on how it should be applied where its use if already required or permitted by other standards within HKFRSs. The Group is yet to assess the full impact of HKFRS 13 which shall be effective for the financial year beginning on or after 1 January 2013.

There are no other HKFRSs or HK(IFRIC) interpretations that are not yet effective that would be expected to have a material impact on the Group.

2.2 Consolidation

The consolidated financial statements include the financial statements of the Company and all its subsidiaries made up to 31 December.

NOTES TO THE FINANCIAL STATEMENTS

(以港幣千元位列示)

2. 主要會計政策概要(續)

2.2 綜合財務報表(續)

(甲) 附屬公司

附屬公司指本集團有能力支配其財務及營 運政策,並持有一般超過半數投票權之實 體(包括特別用途實體)。當評定本集團是 否控制另一實體時,本集團會考慮目前可 行使或可兑換的潛在投票權之存在及其影響。

附屬公司自控制權轉移予本集團當日起作 全面綜合計算,並自該控制權終止之日起 不再綜合計算。

本集團以收購會計法為本集團之業務合併 列賬。收購一間附屬公司所付出之代價為 已轉移資產、承擔之負債及本集團發行之 權益之公平值。所付出代價包括任何或然 代價安排之資產或負債之公平值。收購相 關之費用於產生時支銷。在業務合併過程 中取得所收購可被認明資產及承擔之負債 及或然負債,均於收購當日按其公平值作 出初始計量。本集團根據逐項收購基準按 公平值或按沒控制權股東應佔被收購者之沒控制 權股東權益。

所付出之代價、任何沒控制權股東於被收 購者權益以及在收購日期於被收購者權益 之公平值超出本集團應佔所收購可被認明 淨資產之公平值,將列賬為商譽。如上述 總計在優惠價格收購中低於所收購附屬公 司淨資產的公平值,其差額將直接在全面 收益賬內確認。

集團內公司間之交易、結餘及未變現交易 收益已予抵銷。除非交易提供轉移資產減 值之證明,未變現虧損亦予以抵銷。附屬 公司之會計政策已作必要之變更以確保與 本集團採納之政策一致。 (Expressed in thousands of Hong Kong dollars)

- 2. Summary of significant accounting policies (Continued)
- 2.2 Consolidation (Continued)
 - (a) Subsidiaries

Subsidiaries are those entities (including special purpose entities) over which the Group has the power to govern the financial and operating policies generally accompanying a shareholding of more than one half of the voting rights. The existence and effect of potential voting rights that are currently exercisable or convertible are considered when assessing whether the Group controls another entity.

Subsidiaries are fully consolidated from the date on which control is transferred to the Group. They are de-consolidated from the date that control ceases.

The acquisition method of accounting is used to account for business combinations by the Group. The consideration transferred for the acquisition of a subsidiary is the fair values of the assets transferred, the liabilities incurred and the equity interests issued by the Group. The consideration transferred includes the fair value of any asset or liability resulting from a contingent consideration arrangement. Acquisition-related costs are expensed as incurred. Identifiable assets acquired and liabilities and contingent liabilities assumed in a business combination are measured initially at their fair values at the acquisition date. On an acquisition-by-acquisition basis, the Group recognises any non-controlling interest in the acquiree either at fair value or at the non-controlling interest's proportionate share of the acquiree's net assets.

The excess of the consideration transferred, the amount of any non-controlling interest in the acquiree and the acquisition-date fair value of any previous equity interest in the acquiree over the fair value of the Group's share of the identifiable net assets acquired is recorded as goodwill. If this is less than the fair value of the net assets of the subsidiary acquired in the case of a bargain purchase, the difference is recognised directly in the statement of comprehensive income.

Inter-company transactions, balances and unrealised gains on transactions between group companies are eliminated. Unrealised losses are also eliminated unless the transaction provides evidence of an impairment of the asset transferred. Accounting policies of subsidiaries have been changed where necessary to ensure consistency with the policies adopted by the Group.

NOTES TO THE FINANCIAL STATEMENTS

(以港幣千元位列示)

(Expressed in thousands of Hong Kong dollars)

- 2. 主要會計政策概要(續)
- 2.2 綜合財務報表(續)

(甲) 附屬公司(續)

在本公司之財務狀況表內,附屬公司投資 是按成本扣除減值撥備列賬。附屬公司之 業績由本公司按已收及應收之股息入賬。

(乙) 與沒控制權股東之交易

本集團把與沒控制權股東之交易視為與本 公司股本持有人之交易。在向沒控制權股 東權益作出之收購中,任何已付代價與收 購附屬公司有關股權之淨資產賬面值之差 額於權益賬確認。向沒控制權股東權益出 售之收益或虧損亦於權益賬確認。

倘本集團對該實體失去控制權或重大影響 力,任何保留權益將被重新計量至其公平 值,賬面值之變動於損益賬確認。日後對 該保留權益作聯營公司、共同控制實體或 金融資產的會計處理時,上述之公平值視 為初始賬面值。此外,任何就該實體曾確 認為其他全面收益之數額當作本集團直接 出售有關資產或負債處理,這代表曾確認 為其他全面收益之數額將重新分類至損益 賬。

(丙) 聯營公司

聯營公司是指本集團可對其發揮重大影響 但不能控制的公司,一般而言,擁有其介 乎20%至50%投票權的股份。聯營公司投 資以權益會計法處理,最初按成本入賬。 本集團之聯營公司投資包括收購時認明之 商譽(扣除任何累計減值虧損)。 2. Summary of significant accounting policies (Continued)

- 2.2 Consolidation (Continued)
 - (a) Subsidiaries (Continued)

In the Company's statement of financial position the investments in subsidiaries are stated at cost less allowances for impairment. The results of subsidiaries are accounted for by the Company on the basis of dividend received and receivable.

(b) Transactions with non-controlling interests

The Group treats transactions with non-controlling interests as transactions with equity holders of the company. For purchases from non-controlling interests, the difference between any consideration paid and the relevant share acquired of the carrying value of net assets of the subsidiary is recorded in equity. Gains or losses on disposals to non-controlling interests are also recorded in equity.

When the Group ceases to have control or significant influence, any retained interest in the entity is remeasured to its fair value, with the change in carrying amount recognised in profit or loss. The fair value is the initial carrying amount for the purposes of subsequently accounting for the retained interest as an associate, joint venture or financial asset. In addition, any amounts previously recognised in other comprehensive income in respect of that entity are accounted for as if the Group had directly disposed of the related assets or liabilities. This may mean that amounts previously recognised in other comprehensive income are reclassified to profit or loss.

(c) Associates

Associates are all entities over which the Group has significant influence but not control, generally accompanying a shareholding of between 20% and 50% of the voting rights. Investments in associates are accounted for using the equity method of accounting and are initially recognised at cost. The Group's investment in an associate includes goodwill (net of any accumulated impairment loss) identified on acquisition.

NOTES TO THE FINANCIAL STATEMENTS

(以港幣千元位列示)

2. 主要會計政策概要(續)

2.2 綜合財務報表(續)

(丙) 聯營公司(續)

本集團應佔聯營公司收購後的溢利或虧損 在收益賬中確認,本集團應佔其在收購後 儲備的變化在本集團的儲備確認。投資的 賬面值按累計收購後的變化作調整。除非 本集團有為聯營公司提供責任承擔或支 款,否則當本集團應佔聯營公司的虧損達 至或超過本集團在聯營公司的權益(包括其 他無抵押應收款)時,本集團不再確認額外 的虧損。

本集團與其聯營公司間交易之未變現收益 按本集團應佔聯營公司權益的份額予以抵 銷。除非該交易提供轉移資產減值之證 明,未變現虧損亦予以抵銷。聯營公司之 會計政策已作必要之修正以確保與本集團 採納之政策一致。

在聯營公司之攤薄收益及虧損在損益賬內 確認。

在本公司之財務狀況表內,聯營公司投資 是按成本扣除減值撥備列賬。本公司對聯 營公司業績的會計處理是按已收取及應收 之股息入賬。

(丁) 共同控制實體

共同控制實體指集團與其他人士以合約協 議方式共同進行經濟活動,該活動受合營 各方共同控制,任何一方均沒有單一之控 制權。

共同控制實體之業績、資產及負債按權益 會計法入賬。綜合收益賬包括本集團應佔 共同控制實體是年度業績,而綜合財務狀 況表則包括本集團應佔共同控制實體之資 產淨值。 (Expressed in thousands of Hong Kong dollars)

- 2. Summary of significant accounting policies (Continued)
- 2.2 Consolidation (Continued)
 - (c) Associates (Continued)

The Group's share of its associates' post-acquisition profits or losses is recognised in the income statement, and its share of post-acquisition movements in reserves is recognised in reserves. The cumulative post-acquisition movements are adjusted against the carrying amount of the investment. When the Group's share of losses in an associate equals or exceeds its interest in the associate, including any other unsecured receivables, the Group does not recognise further losses, unless it has incurred obligations or made payments on behalf of the associates.

Unrealised gains on transactions between the Group and its associates are eliminated to the extent of the Group's interest in the associates. Unrealised losses are also eliminated unless the transaction provides evidence of an impairment of the asset transferred. Accounting policies of associates have been changed where necessary to ensure consistency with the policies adopted by the Group.

Dilution gains and losses in associate are recognised in the income statement.

In the Company's statement of financial position the investments in associates are stated at cost less provision for impairment losses. The results of associates are accounted by the Company on the basis of dividend received and receivable.

(d) Jointly controlled entities

A joint venture is a contractual arrangement whereby the Group and other parties undertake an economic activity, which is subject to joint control and none of the participating parties has unilateral control over the economic activity.

The results and assets and liabilities of jointly controlled entities are accounted for using equity method of accounting. The consolidated income statement includes the Group's share of the results of jointly controlled entities for the year, and the consolidated statement of financial position includes the Group's share of the net assets of the jointly controlled entities.

NOTES TO THE FINANCIAL STATEMENTS

(以港幣千元位列示)

2. 主要會計政策概要(續)

2.3 利息收入及支出

所有按攤餘成本計量之工具、可供出售證券及若 干指定以公平值計量且其變動計入損益之金融資 產/負債的利息收入及支出乃應用實際利率法確 認於收益賬內。

實際利率法乃是一種用以計算金融資產或金融負 債之攤餘成本及其於相關期內攤分利息收入或利 息支出的方法。實際利率指可將金融工具在預計 有效期間或較短期間(如適用)內之估計未來現金 收支貼現為該金融資產或金融負債之賬面淨值之 適用貼現率。在計算實際利率時,本集團按金融 工具之所有合約條款(如提早清還之行使權)而估 計其現金流量,但不考慮未發生之信貸損失。此 計算包括所有合約內交易雙方所收取或支付能構 成整體實際利息之費用及利率差價、交易成本及 所有其他溢價或折讓。

若一項金融資產或一組金融資產的價值因減值虧 損被調低,其利息收入則按計算有關減值虧損時 所應用以貼現未來現金流量之利率來計量確認。

2.4 服務費及佣金收入及支出

服務費及佣金一般當服務已提供時以應計基準確 認。銀團貸款費用於銀團貸款經已完成及本集團 並無自留任何貸款組合部份或按與其他參與者相 同之實際利率保留一部份時確認為收入。在某段 期間內持續提供的財富管理、財務策劃及託管服 務乃於服務期間按計費方式確認。

2.5 股息收入

股息於本集團收取付款之權利獲確立時於收益賬 確認。 (Expressed in thousands of Hong Kong dollars)

2. Summary of significant accounting policies (Continued)

2.3 Interest income and expense

Interest income and expense are recognised in the income statement for all instruments measured at amortised cost, available-for-sale securities and certain financial assets/liabilities designated at fair value through profit or loss using the effective interest method.

The effective interest method is a method of calculating the amortised cost of a financial asset or a financial liability and of allocating the interest income or interest expense over the relevant period. The effective interest rate is the rate that exactly discounts estimated future cash payments or receipts through the expected life of the financial instrument or, when appropriate, a shorter period to the net carrying amount of the financial asset or financial liability. When calculating the effective interest rate, the Group estimates cash flows considering all contractual terms of the financial instrument (for example, prepayment options) but does not consider future credit losses. The calculation includes all fees and points paid or received between parties to the contract that are an integral part of the effective interest rate, transaction costs and all other premiums or discounts.

Once a financial asset or a group of similar financial assets has been written down as a result of an impairment loss, interest income is recognised using the rate of interest used to discount the future cash flows for the purpose of measuring the impairment loss.

2.4 Fee and commission income and expense

Fees and commissions are generally recognised on an accrual basis when the service has been provided. Loan syndication fees are recognised as revenue when the syndication has been completed and the Group retained no part of the loan package for itself or retained a part at the same effective interest rate as the other participants. Wealth management, financial planning and custody services that are continuously provided over an extended period of time are recognised rateably over the period the service is provided.

2.5 Dividend income

Dividends are recognised in the income statement when the Group's right to receive payment is established.

NOTES TO THE FINANCIAL STATEMENTS

(以港幣千元位列示)

2. 主要會計政策概要(續)

2.6 金融資產

2.6.1 分類

本集團將其金融資產歸為以下類別:以公平值計 量且其變動計入損益的金融資產、貸款及應收款 項、持至到期投資及可供出售金融資產。該分類 取決於購入該投資之目的。除於繼後當符合有關 資產重新分類之特定定義時作出的重新分類外, 各項分類於管理層作出投資時被確認。

(甲) 以公平值計量且其變動計入損益的金 融資產

此類別可細分為兩小類:持作買賣用途之 金融資產及於購入時指定以公平值計量且 其變動計入損益的金融資產。

倘所購入之金融資產主要持作短期買賣用途 或倘由管理層於購入時如此指定,則歸類為 持作買賣用途。衍生工具除非指定作為對沖 用途,否則亦歸類為持作買賣用途。

本集團將於符合下列之條件時,於初始確認 時指定金融資產為指定以公平值計量且其變 動計入損益(以公平值列賬選擇):

- (i) 能消除或大幅地減低以不同基礎計量 或確認資產、或確認其損益而出現不 一致之情況(或稱為「會計錯配」);
- (ii) 根據列明之風險管理或投資策略管理 一組金融資產,並以公平值為基礎評 估其表現,及按相同基準向主要管理 層(如董事會及行政總裁)提供有關資 產的內部資料;或
- (iii) 內嵌衍生工具的金融資產而該內嵌衍 生工具之特性及風險與主合約並非緊 密關連的。

應用以公平值列賬選擇之金融資產於財務 狀況表確認為「指定以公平值計量且其變動 計入損益的金融資產」。 (Expressed in thousands of Hong Kong dollars)

- 2. Summary of significant accounting policies (Continued)
- 2.6 Financial assets

2.6.1 Classification

The Group classifies its financial assets in the following categories: financial assets at fair value through profit or loss, loans and receivables, held-to-maturity investments, and available-for-sale financial assets. The classification depends on the purpose for which the investments were acquired. Management determines the classification of its investments at initial recognition, except for subsequent reclassification meeting specified definition of relevant asset reclassification.

(a) Financial assets at fair value through profit or loss

This category has two sub-categories: financial assets held for trading, and those designated at fair value through profit or loss at inception.

A financial asset is classified as held for trading if it is acquired principally for the purpose of selling in the short term or if so designated by management. Derivatives are also categorised as held for trading unless they are designated as hedges.

The Group designates a financial asset upon initial recognition as designated at fair value through profit or loss (fair value option) if the following criteria are met:

- It eliminates or significantly reduces a measurement or recognition inconsistency (sometimes referred to as "an accounting mis-match") that would otherwise arise from measuring assets or recognising the gains and losses on them on different bases;
- (ii) A group of financial assets is managed and its performance is evaluated on a fair value basis, in accordance with a documented risk management or investment strategy, and this is the basis on which information about the assets is provided internally to the key management personnel such as the Board of Directors and Chief Executive Officer; or
- (iii) Financial assets with embedded derivatives where the characteristics and risks of the embedded derivatives are not closely related to the host contracts.

Financial assets for which the fair value option is applied are recognised in the statement of financial position as "Financial assets designated at fair value through profit or loss".

NOTES TO THE FINANCIAL STATEMENTS

(以港幣千元位列示)

- 2. 主要會計政策概要(續)
- 2.6 金融資產(續)
- 2.6.1 分類(續)
 - (乙) 貸款及應收款項

貸款及應收款項為沒有活躍市場報價並具 固定或可釐定收款金額的非衍生金融資 產,除(甲)該等本集團有意即時或於短期 內出售並分類為持作買賣用途的金融資 產,及該等本集團在初始確認時指定為以 公平值計量且其變動計入損益的金融資 產;(乙)該等本集團在初始確認時指定為 可供出售的金融資產;或(丙)該等本集團 因信貸質素下降以外之原因而不能收回初 始投資主要部份。

(丙) 可供出售

可供出售金融資產乃被指定為此類者或並 無歸入任何其他類別之非衍生金融資產。 可供出售投資乃指有意作無期限持有但可 因應流動資金所需或利率、匯率或股票價 格變動而可出售的投資。

(丁) 持至到期

持至到期投資乃具固定或可釐定付款額及 固定到期日,而本集團管理層有明確意向 及能力持至到期之非衍生金融資產。

2.6.2 重新分類

本集團可選擇從持作買賣用途類別中重新分類一 項非衍生金融資產,倘若該金融資產不再持作短 期買賣用途。金融資產只有在出現一項不尋常及 極可能不重覆的單一事件的罕有情況下,方可被 批准從持有作買賣用途類別中重新分類。此外, 本集團可選擇從持有作買賣用途或可供出售類別 中重新分類符合貸款及應收款項定義之金融資 產,惟本集團於重新分類日須有意且有能力在可 見未來或直至到期日持有該等資產。 (Expressed in thousands of Hong Kong dollars)

- 2. Summary of significant accounting policies (Continued)
- 2.6 Financial assets (Continued)
- 2.6.1 Classification (Continued)
 - (b) Loans and receivables

Loans and receivables are non-derivative financial assets with fixed or determinable payments that are not quoted in an active market, other than: (a) those that the Group intends to sell immediately or in the short term, which are classified as held for trading, and those that the Group upon initial recognition designates as at fair value through profit or loss; (b) those that the Group upon initial recognition designates as available-forsale; or (c) those for which the Group may not recover substantially all of its initial investment, other than because of credit deterioration.

(c) Available-for-sale

Available-for-sale financial assets are non-derivatives that are either designated in this category or not classified in any of the other categories. Available-for-sale investments are those intended to be held for an indefinite period of time, which may be sold in response to needs for liquidity or changes in interest rates, exchange rates or equity prices.

(d) Held-to-maturity

Held-to-maturity investments are non-derivative financial assets with fixed or determinable payments and fixed maturities that the Group's management has the positive intention and ability to hold to maturity.

2.6.2 Reclassification

The Group may choose to reclassify a non-derivative trading financial asset out of the held for trading category if the financial asset is no longer held for the purpose of selling it in the near term. Financial assets are permitted to be reclassified out of the held-for-trading category only in rare circumstances arising from a single event that is unusual and highly unlikely to recur in the near term. In addition, the Group may choose to reclassify financial assets that would meet the definition of loans and receivables out of the held-for-trading or available-for-sale categories if the Group has the intention and ability to hold these financial assets for the foreseeable future or until maturity at the date of reclassification.

NOTES TO THE FINANCIAL STATEMENTS

(以港幣千元位列示)

2. 主要會計政策概要(續)

2.6 金融資產(續)

2.6.2 重新分類(續)

重新分類按在重新分類日之公平值入賬。按其公 平值成為新的成本值或攤餘成本值,重新分類日 前之公平值收益或虧損不能在其後作出回撥。重 新分類至貸款及應收款項和持至到期類別的金融 資產之實際利率於重新分類日釐定。當預期之現 金流進一步增加時,該金融資產之實際利率須作 出調整。

所有於「以公平值計量且其變動計入損益」之金融 資產內的內嵌衍生金融工具,將會於此等資產重 新分類時,予以重新評估及在有需要時分開入 賬。

2.6.3 確認及計量

金融資產之買賣於交易日(本集團承諾買賣該資 產之日期)確認。

所有非以公平值計量且其變動計入損益之金融資 產,初始按公平值加交易成本確認。以公平值計 量且其變動計入損益之金融資產初始按公平值確 認,而交易成本則於收益賬支銷。當該等金融資 產之收取現金流之權利已失效或本集團已轉讓所 有風險及回報及該等轉讓符合撤銷確認之資格 時,則撤銷對該等金融資產之確認。

釐定金融資產公平值之基準載於附註3.5(甲)。

(甲) 以公平值計量且其變動計入損益之金 融資產

持作買賣用途之金融資產及於購入時指定 以公平值計量之金融資產之公平值變動產 生之收益及虧損直接列入收益賬,並記錄 為「淨買賣收入」之一部分。以公平值計量 且其變動計入損益之金融資產產生之利息 收入及支出列入綜合收益賬「淨利息收入」 項下。 (Expressed in thousands of Hong Kong dollars)

2. Summary of significant accounting policies (Continued)

2.6 Financial assets (Continued)

2.6.2 Reclassification (Continued)

Reclassifications are made at fair value as of the reclassification date. Fair value becomes the new cost or amortised cost as applicable, and no reversals of fair value gains or losses before reclassification date are subsequently made. Effective interest rates for financial assets reclassified to loans and receivables and held-to-maturity categories are determined at the reclassification date. Further increases in estimates of cash flows from the financial assets will require adjustment to the effective interest rates prospectively.

On reclassification of a financial asset out of the "at fair value through profit or loss" category, all embedded derivatives are re-assessed and, if necessary, separately accounted for.

2.6.3 Recognition and measurement

Purchases and sales of financial assets are recognised on the trade date – the date on which the Group commits to purchase or sell the asset.

Financial assets are initially recognised at fair value plus transaction costs for all financial assets not carried at fair value through profit or loss. Financial assets carried at fair value through profit or loss are initially recognised at fair value, and transaction costs are expensed in the income statement. Financial assets are derecognised when the rights to receive cash flows from the financial assets have expired or the Group has transferred substantially all the risks and rewards of ownership and the transfer qualifies for derecognition.

The bases for the determination of fair value of financial assets are set out in Note 3.5(a).

(a) Financial assets at fair value through profit or loss

Gains and losses arising from changes in fair value of financial assets held for trading and financial assets designated at fair value at inception are included directly in the income statement and are reported as part of "Net trading income". Interest income and expense derived from and incurred on financial assets at fair value through profit or loss are included under "Net interest income" in the consolidated income statement.

NOTES TO THE FINANCIAL STATEMENTS

(以港幣千元位列示)

(Expressed in thousands of Hong Kong dollars)

- 2. 主要會計政策概要(續)
- 2.6 金融資產(續)
- 2.6.3 確認及計量(續)
 - (乙)貸款及應收款項

貸款及應收款項按扣除任何減值虧損後之 攤餘成本列示。對於該等以公平值對沖安 排下之貸款及應收款項,其被對沖部份按 公平值計量。

(丙) 可供出售

可供出售金融資產按所付出之現金(包括任 何交易成本)之公平值作初始確認。隨後以 公平值計量,於其他全面收益項確認公平 值收益及虧損(減值虧損及匯兑收益及虧損 除外),並於權益賬內累計,直至有關金融 資產被終止確認為止。

如可供出售金融資產被釐定為減值,以往 於權益賬內累計之收益或虧損重新分類至 綜合收益賬。

利息使用實際利率法計算並於綜合收益賬 確認。分類為可供出售之貨幣性資產之匯 兑收益及虧損於綜合收益賬確認。可供出 售股本工具之股息於綜合收益賬「其他營運 收入」項下確認。

(丁) 持至到期

持至到期投資(包括直接及新增交易成本) 按公平值作初始確認,其後使用實際利息 法按攤餘成本計量。持至到期投資在收取 現金流量之權利生效時撤銷。

利息列入綜合收益賬,並呈報為「淨利息收 入」。倘持至到期投資被釐定為減值,該減 值呈報為投資賬面值之扣減,並於獨立收 益賬確認為持至到期投資之減值提撥。 2. Summary of significant accounting policies (Continued)

- 2.6 Financial assets (Continued)
- 2.6.3 Recognition and measurement (Continued)
 - (b) Loans and receivables

Loans and receivables are carried at amortised cost less any impairment loss. For loans and receivables that are subject to fair value hedge arrangements, the hedged elements of the loans and receivables hedged are carried at fair value.

(c) Available-for-sale

Available-for-sale financial assets are initially recognised at fair value which is the cash given including any transaction costs. They are measured subsequently at fair value with gains and losses (except for impairment losses and foreign exchange gains and losses) recognised in other comprehensive income and accumulated in equity until the financial assets are derecognised.

If an available-for-sale financial asset is determined to be impaired, the cumulative gain or loss previously accumulated in equity is reclassified into the consolidated income statement.

Interest is calculated using the effective interest method and recognised in the consolidated income statement. Foreign currency gains and losses on monetary assets classified as available-for-sale are recognised in the consolidated income statement. Dividends on available-for-sale equity instruments are recognised in the consolidated income statement under "Other operating income".

(d) Held-to-maturity

Held-to-maturity investments are initially recognised at fair value including direct and incremental transaction costs and are measured subsequently at amortised cost using the effective interest method. They are derecognised when the rights to receive cash flows have expired.

Interest is included in the consolidated income statement and is reported as "Net interest income". If a held-to-maturity investment is determined to be impaired, the impairment is reported as a deduction from the carrying value of the investment and recognised in the separate income statement as impairment charge on held-to-maturity investments.

NOTES TO THE FINANCIAL STATEMENTS

(以港幣千元位列示)

(Expressed in thousands of Hong Kong dollars)

- 2. 主要會計政策概要(續)
- 2.7 金融資產減值
 - (甲) 以攤餘成本列賬之資產

本集團會於各個報告期末評估是否存在客 觀證據證明某項金融資產或一組金融資產 組別出現減值。惟當有客觀證據證明於首 次確認資產後發生一宗或多宗事件導致減 值出現(「虧損事件」),而該宗(或該等)虧 損事件對該項或該組金融資產之估計未來 現金流量構成可合理估計的影響,有關的 金融資產才算出現減值及產生減值虧損。

本集團確定減值虧損之客觀證據存在與否 所採用之準則包括:

- 拖欠償付合約本金或利息;
- 借款人陷於現金流困境(例如:高債 務對股本比率、低淨收益對銷售百分 率);
- 違反貸款契約或條款;
- 借款人之競爭能力惡化;
- 抵押品價值下降;及
- 評級被調至低於投資級別。

本集團首先評估是否有客觀證據證明個別 重大的金融資產出現減值,或非個別重大 的金融資產個別或整體上出現減值。若集 團認為不存有任何客觀證據證明個別評估 的金融資產(不論是否屬重大)出現減值, 有關資產將撥入具同類信貸風險特徵的一 組金融資產內,由集團綜合評估該組資產 的減值。綜合的減值評估不包括已進行個 別減值評估並已確認或持續確認減值虧損 的資產。

- 2. Summary of significant accounting policies (Continued)
- 2.7 Impairment of financial assets
 - (a) Assets carried at amortised cost

The Group assesses at each end of the reporting period whether there is objective evidence that a financial asset or group of financial assets is impaired. A financial asset or a group of financial assets is impaired and impairment losses are incurred if there is objective evidence of impairment as a result of one or more events that occurred after the initial recognition of the asset (a 'loss event') and that loss event (or events) has an impact on the estimated future cash flows of the financial asset or group of financial assets that can be reliably estimated.

The criteria that the Group uses to determine that there is objective evidence of an impairment loss include:

- Delinquency in contractual payments of principal and interest;
- Cash flow difficulties experienced by the borrower (for example, high debt-to-equity ratio, low net income as a percentage of sales);
- Breach of loan covenants or conditions;
- Deterioration of the borrower's competitive position;
- Deterioration in the value of collateral; and
- Downgrading below investment grade level.

The Group first assesses whether objective evidence of impairment exists individually for financial assets that are individually significant, and individually or collectively for financial assets that are not individually significant. If the Group determines that no objective evidence of impairment exists for an individually assessed financial asset, whether significant or not, it includes that asset in a group of financial assets with similar credit risk characteristics and collectively assesses them for impairment. Assets that are individually assessed for impairment and for which an impairment loss is or continues to be recognised are not included in a collective assessment of impairment.

NOTES TO THE FINANCIAL STATEMENTS

(以港幣千元位列示)

(Expressed in thousands of Hong Kong dollars)

2. 主要會計政策概要(續)

2.7 金融資產減值(續)

(甲) 以攤餘成本列賬之資產(續)

虧損的金額為以資產的賬面值與按金融資 產原來的實際利率貼現估計之未來現金流 量(不包括未產生的日後信貸虧損)所得的 現值兩者間之差額計量。資產的賬面值透 過使用準備賬銷減,虧損金額則於收益賬 內確認。倘貸款或持至到期投資按浮動利 率計息,計量任何減值虧損之貼現率則為 合約下釐定的即期實際利率。作為可行之 權宜之計,本集團可按某工具可觀察得到 之市價為公平值之基礎計量其減值。

計算有抵押之金融資產的預計未來現金流 量的現值反映收回抵押品可能產生的現金 流量減除出售抵押品(不論抵押品是否可能 被沒收)的成本。

進行綜合減值評估時,金融資產按同類信 貸風險特性(即集團考慮資產類別、抵押品 類別、過往逾期情況及其他相關因素)分 類。對估計該等組別資產的未來現金流量 而言,能夠反映債務人按此等被評估資產 的合約條款償還全部債務能力的特質將會 被考慮。

一組共同進行減值評估的金融資產的未來 現金流量乃按該組資產的合約現金流量及 與該組資產具相若信貸風險特質的資產之 過往虧損經驗計算。過往虧損經驗乃按現 時可見的數據作出調整,以反映現有狀 況,及消除於過往期間出現但現時並不存 在的條件之影響。

估計某些資產之未來現金流量的改變,應 反映期間相關可見數據的改變(如失業率、 物業價格、付款情況,或其他可顯示該組 別損失機會及損失程度的改變)及一致的趨 勢。集團定期檢討用作估計未來現金流量 的方法及假設,以減少預計虧損及實際虧 損的差異。 2. Summary of significant accounting policies (Continued)

2.7 Impairment of financial assets (Continued)

(a) Assets carried at amortised cost (Continued)

The amount of the loss is measured as the difference between the asset's carrying amount and the present value of estimated future cash flows (excluding future credit losses that have not been incurred) discounted at the financial asset's original effective interest rate. The carrying amount of the asset is reduced through the use of an allowance account and the amount of the loss is recognised in the income statement. If a loan or held-to-maturity investment has a variable interest rate, the discount rate for measuring any impairment loss is the current effective interest rate determined under the contract. As a practical expedient, the Group may measure impairment on the basis of an instrument's fair value using an observable market price.

The calculation of the present value of the estimated future cash flows of a collateralised financial asset reflects the cash flows that may result from foreclosure less costs for obtaining and selling the collateral, whether or not foreclosure is probable.

For the purposes of a collective evaluation of impairment, financial assets are grouped on the basis of similar credit risk characteristics (i.e. on the basis of the Group's grading process that considers asset type, collateral type, overdue status and other relevant factors). Those characteristics relevant to the estimation of future cash flows for groups of such assets by being indicative of the debtors' ability to pay all amounts due according to the contractual terms of the assets are considered.

Future cash flows in a group of financial assets that are collectively evaluated for impairment are estimated on the basis of the contractual cash flows of the assets in the group and historical loss experience for assets with credit risk characteristics similar to those in the group. Historical loss experience is adjusted on the basis of current observable data to reflect the effects of current conditions that did not affect the period on which the historical loss experience is based and to remove the effects of conditions in the historical period that do not currently exist.

Estimates of changes in future cash flows for groups of assets should reflect and be directionally consistent with changes in related observable data from period to period (for example, changes in unemployment rates, property prices, payment status, or other factors indicative of changes in the probability of losses in the group and their magnitude). The methodology and assumptions used for estimating future cash flows are reviewed regularly by the Group to reduce any differences between loss estimates and actual loss experience.

NOTES TO THE FINANCIAL STATEMENTS

(以港幣千元位列示)

2. 主要會計政策概要(續)

2.7 金融資產減值(續)

(甲) 以攤餘成本列賬之資產(續)

當貸款未能償還時,將與其有關之貸款減 值準備抵銷。該貸款在完成所有必須程序 及能確定虧損金額後撤銷。如日後收回過 往已撤銷之款項,將可減低收益賬內的貸 款減值撥備。

倘於繼後期間,減值虧損金額減少,同時 客觀地與減值獲確認後發生的事項相關(例 如債務人信貸評級改善),則透過調整調撥 賬項將過往確認的減值虧損撥回。撥回的 金額於收益賬中確認。

(乙) 分類為可供出售之資產

本集團會於各報告期末評估是否存在客觀 證據證明某項金融資產或某組別金融資產 出現減值。倘股本投資歸類為可供出售, 本集團會考慮證券公平值之重大或持續下 跌至低於其成本值來釐定證券有否出現減 值。倘存有證據顯示可供出售金融資產出 現減值,其累計虧損(已扣減任何本金還款 及攤銷之收購成本與現時公平值之差額)減 該金融資產以往於收益賬內確認之任何減 值則於權益賬撤銷,並於收益賬內確認。 於收益賬內確認的股本工具減值虧損不會 透過收益賬撥回。倘於繼後期間,被分類 為可供出售的債務工具的公平值增加,而 該增值可客觀地與減值虧損於收益賬確認 後出現的事件有關,減值虧損則於收益賬 中撥回。

(丙) 重訂條款之貸款

按綜合減值評估或個別重大且其條款已作 重訂之貸款,不再被當作逾期而是被視為 新的貸款。在繼後期間,倘若該貸款再次 逾期則會當作逾期貸款處理及披露。 (Expressed in thousands of Hong Kong dollars)

2. Summary of significant accounting policies (Continued)

2.7 Impairment of financial assets (Continued)

(a) Assets carried at amortised cost (Continued)

When a loan is uncollectible, it is written off against the related allowances for loan impairment. Such loans are written off after all the necessary procedures have been completed and the amount of the loss has been determined. Subsequent recoveries of amounts previously written off decrease the amount of the allowances for loan impairment in the income statement.

If, in a subsequent period, the amount of the impairment loss decreases and the decrease can be related objectively to an event occurring after the impairment was recognised (such as an improvement in the debtor's credit rating), the previously recognised impairment loss is reversed by adjusting the allowance account. The amount of the reversal is recognised in the income statement.

(b) Assets classified as available-for-sale

The Group assesses at each end of the reporting period whether there is objective evidence that a financial asset or a group of financial assets is impaired. In the case of equity investments classified as available-for-sale, a significant or prolonged decline in the fair value of the security below its cost is considered in determining whether the assets are impaired. If any such evidence exists for available-for-sale financial assets, the cumulative loss measured as the difference between the acquisition cost (net of any principal repayment and amortisation) and the current fair value, less any impairment loss on that financial asset previously recognised in the income statement, is removed from equity and recognised in the income statement. Impairment losses recognised in the income statement on equity instruments are not reversed through the income statement. If, in a subsequent period, the fair value of a debt instrument classified as availablefor-sale increases and the increase can be objectively related to an event occurring after the impairment loss was recognised in profit or loss, the impairment loss is reversed through the income statement.

(c) Renegotiated loans

Loans that are either subject to collective impairment assessment or individually significant and whose terms have been renegotiated are no longer considered to be past due but are treated as new loans. In subsequent periods, the asset if past due again is considered to be and disclosed as past due loans.

NOTES TO THE FINANCIAL STATEMENTS

(以港幣千元位列示)

2. 主要會計政策概要(續)

2.8 金融負債

金融負債歸類為兩個類別:以公平值計量且其變動計入損益的金融負債及其他金融負債。所有金融負債均於產生時分類,並初步以公平值確認。 釐定金融負債公平值的基準詳列於附註3.5(甲)。

> (甲) 以公平值計量且其變動計入損益的金 融負債

> 此類別細分為兩個小類別:持作買賣用途 之金融負債及於產生時指定以公平值計量 且其變動計入損益的金融負債。

> 倘金融負債主要為短期持有作購回用途, 則歸類為持有作買賣用途。此分類之負債 按公平值列示,而任何因公平值變動而產 生之收益及虧損均於收益賬內確認。

> 符合下列條件之金融負債一般歸類為於產 生時以公平值計量且其變動計入損益:

- (i) 能消除或大幅地減低以不同基礎計量 或確認負債、或確認其損益而出現不 一致之情況(或稱為「會計錯配」);或
- (ii) 根據列明之風險管理或投資策略管理 一組金融負債,並以公平值為基礎評 估其表現,及按相同基準向主要管理 層(如董事會及行政總裁)提供有關負 債的內部資料;或
- (iii) 內嵌衍生工具的金融負債而該內嵌衍 生工具之特性及風險與主合約並非緊 密關連的。

指定以公平值計量且其變動計入損益的金 融負債包括發行的債務證券及若干內嵌衍 生工具的客戶存款。以公平值計量且其變 動計入損益的金融負債按公平值列示,而 任何因公平值變動而產生之收益及虧損均 於綜合收益賬內之「淨買賣收入」項下確 認。 (Expressed in thousands of Hong Kong dollars)

2. Summary of significant accounting policies (Continued)

2.8 Financial liabilities

Financial liabilities are classified into two categories: financial liabilities at fair value through profit or loss and other financial liabilities. All financial liabilities are classified at inception and recognised initially at fair value. The bases for the determination of fair value of financial liabilities are set out in Note 3.5(a).

(a) Financial liabilities at fair value through profit or loss

This category has two sub-categories: financial liabilities held for trading, and those designated at fair value through profit or loss at inception.

A financial liability is classified as held for trading if it is incurred principally for the purpose of repurchasing in the short term. It is carried at fair value and any gains and losses from changes in fair value are recognised in the income statement.

A financial liability is typically classified as fair value through profit or loss at inception if it meets the following criteria:

- It eliminates or significantly reduces a measurement or recognition inconsistency (sometimes referred to as "an accounting mis-match") that would otherwise arise from measuring liabilities or recognising the gains and losses on them on different bases; or
- (ii) A group of financial liabilities is managed and its performance is evaluated on a fair value basis, in accordance with a documented risk management or investment strategy, and this is the basis on which information about the liabilities is provided internally to the key management personnel such as the Board of Directors and Chief Executive Officer; or
- (iii) Financial liabilities with embedded derivatives where the characteristics and risks of the embedded derivatives are not closely related to the host contracts.

Financial liabilities designated at fair value through profit or loss include the Group's own debt securities in issue and deposits received from customers that are embedded with certain derivatives. Financial liabilities designated at fair value through profit or loss are carried at fair value and any gains and losses from changes in fair value are recognised under "Net trading income" in the consolidated income statement.

NOTES TO THE FINANCIAL STATEMENTS

(以港幣千元位列示)

2. 主要會計政策概要(續)

2.8 金融負債(續)

(乙) 其他金融負債

其他金融負債最初按扣除交易費用後之公 平值確認,其後以攤餘成本列賬。扣除交 易費用後所得款項與贖回價值兩者之差 額,按實際利率法於其他有關負債期間內 於綜合收益賬確認。

倘本集團購買其本身債項,該債項將會自 財務狀況表中剝離,而負債的賬面值與已 支付價格的差額在綜合收益賬列作收益或 虧損。

2.9 衍生金融工具及對沖會計處理

衍生工具最初於訂立衍生工具合約之日按公平值 確認,其後按公平值重新計量。釐定衍生金融工 具公平值的基準詳列附註3.5(甲)。當衍生工具的 公平值為正數時,均作為資產入賬;當公平值為 負數時,則作為負債入賬。

倘當其他金融工具之某些內嵌衍生工具(例如可 換股債券內之兑換期權當中並非以交換定額現金 或其他金融資產以抵銷其定額權益工具作清償) 的經濟性質及風險與主合約並無密切關係時,而 主合約並非以公平值計量且其變動計入損益賬, 則作為個別衍生工具處理。除本集團選擇指定該 混成合約為以公平值計量且其變動計入損益外, 此等內嵌之衍生工具按公平值計算,其公平值的 變動於收益賬內確認。

確認公平值收益或虧損的方法取決於該衍生工具 是否被指定為對沖工具,如屬者則須取決其對沖 項目之性質。本集團指定若干衍生工具為已確認 資產或負債公平值的對沖工具。以此方法指定並 符合若干條件的衍生工具應用對沖會計處理。 (Expressed in thousands of Hong Kong dollars)

2. Summary of significant accounting policies (Continued)

2.8 Financial liabilities (Continued)

(b) Other financial liabilities

Other financial liabilities are recognised initially at fair value net of transaction costs incurred and are subsequently carried at amortised cost. Any difference between proceeds net of transaction costs and the redemption value is recognised in the consolidated income statement over the period of the other financial liabilities using the effective interest method.

If the Group purchases its own debt, it is removed from the statement of financial position, and the difference between the carrying amount of a liability and the consideration paid is accounted for as a gain or loss in the consolidated income statement.

2.9 Derivative financial instruments and hedge accounting

Derivatives are initially recognised at fair value on the date on which a derivative contract is entered into and are subsequently re-measured at their fair value. The bases for the determination of fair value of derivative financial instruments are set out in Note 3.5(a). All derivatives are carried as assets when fair value is positive and as liabilities when fair value is negative.

Certain derivatives embedded in other financial instruments, such as the conversion option in a convertible bond where it is not settled by exchanging a fixed amount of cash or another financial asset for a fixed number of own equity instrument, are treated as separate derivatives when their economic characteristics and risks are not closely related to those of the host contract and the host contract is not carried at fair value through profit or loss. These embedded derivatives are measured at fair value with changes in fair value recognised in the income statement unless the Group chooses to designate the hybrid contracts at fair value through profit or loss.

The method of recognising the resulting fair value gain or loss depends on whether the derivative is designated as a hedging instrument, and if so, the nature of the item being hedged. The Group designates certain derivatives as hedges of the fair value of recognised assets or liabilities. Hedge accounting is used for derivatives designated in this way provided certain criteria are met.

NOTES TO THE FINANCIAL STATEMENTS

(以港幣千元位列示)

(Expressed in thousands of Hong Kong dollars)

2. 主要會計政策概要(續)

2.9 衍生金融工具及對沖會計處理(續)

本集團於訂立交易時需記錄對沖工具與所對沖項 目的關係,並包括其風險管理目標及進行若干對 沖交易的策略。本集團亦於開始對沖後持續就其 用於對沖交易的衍生工具是否對抵銷公平值變動 有顯著成效作出評估。

(甲) 公平值對沖

已指定並符合條件作公平值對沖的衍生工 具的公平值變動,連同與對沖風險相關的 對沖資產或負債的任何公平值變動,均於 收益賬內「淨買賣收入一以公平值對沖之金 融工具之淨虧損」項下入賬。

倘該對沖不再符合對沖會計處理的標準, 則應用實際利率法釐定該被對沖項目賬面 值的調整數,按到期前期間於收益賬內攤 銷及包含在保留盈利直至出售該被對沖項 目為止。

(乙) 不符合作對沖會計處理的衍生工具

若干衍生工具並不符合作對沖會計處理。 任何不符合作對沖會計處理的衍生工具的 公平值變動即時於收益賬內「淨買賣收入」 項下確認。就與指定金融資產或金融負債 一同管理之衍生工具而言,因其公平值變 動而產生之收益及虧損列入「淨買賣收入一 指定以公平值計量且其變動計入損益的金 融工具之淨虧損」項下。

2.10 抵銷金融工具

倘有可執行法律權利抵銷某些已確認金額及有意 以淨額基準結算或變現資產以同時清償負債時, 金融資產及負債將互相抵銷,有關之淨款項於財 務狀況表內呈報。

2. Summary of significant accounting policies (Continued)

2.9 Derivative financial instruments and hedge accounting (Continued)

The Group documents, at the inception of the transaction, the relationship between hedging instruments and hedged items, as well as its risk management objective and strategy for undertaking various hedge transactions. The Group also documents its assessment, both at hedge inception and on an ongoing basis, of whether the derivatives that are used in hedging transactions are highly effective in offsetting changes in fair values of hedged items.

(a) Fair value hedge

Changes in the fair value of derivatives that are designated and qualify as fair value hedges are recorded in the income statement under "Net trading income – Net loss arising from financial instruments subject to fair value hedge", together with any changes in the fair value of the hedged asset that are attributable to the hedged risk.

If the hedge no longer meets the criteria for hedge accounting, the adjustment to the carrying amount of a hedged item for which the effective interest method is used is amortised to profit or loss over the period to maturity and remains in retained earnings until the disposal of the hedged item.

(b) Derivatives that do not qualify for hedge accounting

Certain derivative instruments do not qualify for hedge accounting. Changes in the fair value of any derivative instrument that does not qualify for hedge accounting are recognised immediately in the income statement under "Net trading income". For derivatives that are managed in conjunction with designated financial assets or financial liabilities, the gains and losses arising from changes in their fair value are included under "Net trading income – Net loss arising from financial instruments designated at fair value through profit or loss".

2.10 Offsetting financial instruments

Financial assets and liabilities are offset and the net amount reported in the statement of financial position when there is a legally enforceable right to offset the recognised amounts and there is an intention to settle on a net basis, or realise the asset and settle the liability simultaneously.

NOTES TO THE FINANCIAL STATEMENTS

(以港幣千元位列示)

2. 主要會計政策概要(續)

2.11 出售及回購協議

有關出售附有回購協議(「回購協議」)之證券所引 致之對交易對手負債已適當地包含在「對其他銀 行之結欠」、「銀行存款」或「其他賬目及預提」中 之結餘。按再售協議(「反向回購協議」)而購入之 證券已記錄在「貸款及墊款予其他銀行」或「客戶 貸款及墊款」中。出售價與回購價之差額當作利 息處理及應用實際利率法在該協議期限內計提。 借予交易對手之證券則保留在財務報表內。

借來之證券除已售予第三者且有關購入及出售記 錄於賬內及收益或虧損包括在買賣收入外,將不 會在財務報表內確認。借來證券之歸還責任則當 作交易負債以公平值入賬。

2.12 收回資產

已收回抵押品資產之貸款不會被撤銷,並在財務 狀況表內連同已作出之合適減值準備數額列賬。

2.13 分項報告

營運業務分項之呈報方式與向總營運決策者提供 之內部報告方式一致。總營運決策者為向機構分 配資源並評估機構之營運分項表現之人仕或一組 人仕。本集團已指定行政總裁及行政委員會成員 為其總營運決策者。

所有營業分項間之交易按公平基準進行,分項之 間收益及成本於綜合賬內抵銷。在釐定營業分項 之表現時,會計入直接與各分項有關之收入及支 出。

根據香港財務報告準則第8號之規定,本集團有 以下分項:個人銀行、商業銀行、財資、海外銀 行及其他。 (Expressed in thousands of Hong Kong dollars)

2. Summary of significant accounting policies (Continued)

2.11 Sale and repurchase agreements

The liability to counterparties in respect of securities sold subject to repurchase agreements ("repos") is included in amounts due to other banks, deposits from banks, or other accounts and accruals, as appropriate. Securities purchased under agreements to resell ("reverse repos") are recorded as loans and advances to other banks or customers, as appropriate. The difference between the sale and repurchase price is treated as interest and accrued over the life of the agreements using the effective interest method. Securities lent to counterparties are also retained in the financial statements.

Securities borrowed are not recognised in the financial statements, unless these are sold to third parties, in which case the purchases and sales are recorded with the gain or loss included in trading income. The obligation to return them is recorded at fair value as a trading liability.

2.12 Repossessed assets

Loans on which collateral assets have been repossessed are not derecognised and are carried in the statement of financial position with appropriate amounts of impairment allowances made.

2.13 Segment reporting

Operating segments are reported in a manner consistent with the internal reporting provided to the chief operating decision maker. The chief operating decision maker is the person or group of persons that allocates resources to and assesses the performance of the operating segments of an entity. The Group has determined the Chief Executive and members of the Executive Committee as its chief operating decision maker.

All transactions between operating segments are conducted on an arm's length basis, with inter-segment revenues and costs being eliminated on consolidation. Income and expenses directly associated with each segment are included in determining operating segment performance.

Based on the requirements of HKFRS 8, the Group has the following segments: Personal Banking, Commercial Banking, Treasury, Overseas Banking and Others.

NOTES TO THE FINANCIAL STATEMENTS

(以港幣千元位列示)

(Expressed in thousands of Hong Kong dollars)

2. 主要會計政策概要(續)

2.14 外幣換算

(甲) 功能及呈列貨幣

本集團旗下各機構之財務報表中所載項目 乃應用該機構營運之主要經濟環境所使用 之貨幣(「功能貨幣」)計量。綜合財務報表 乃以港幣呈列。港幣乃本集團之呈列貨幣 及本公司及本集團主要業務之功能及呈列 貨幣。

(乙) 交易及結餘

外幣交易按交易日現行之匯率換算為有關 機構的功能貨幣。該等交易結算及以外幣 結算之貨幣性資產或負債按年結日之匯率 換算所產生之匯兑收益及虧損,乃於收益 賬內確認。

所有於收益賬確認之外幣換算收益及虧損 按淨額於收益賬之相應項目下呈列。其他 全面收益項目之外幣換算收益及虧損於全 面收益賬之相應項目下呈列。

倘以外幣結算並分類為可供出售之貨幣性 資產之公平值變動,會就資產之攤餘成本 變動及資產賬面值其他變動產生之換算差 額作出區分。與攤餘成本變動有關之換算 差額於收益賬內確認,而與賬面值變動(減 值除外)有關之換算差額於權益賬內確認。

非貨幣性項目,如持有以公平值計量且其 變動計入損益的股本工具投資,其換算差 額將作為公平值收益或虧損之一部份呈 報。若干非貨幣性項目,如歸類為可供出 售之金融資產之權益證券,其換算差額則 列入權益內的公平值儲備。 2. Summary of significant accounting policies (Continued)

2.14 Foreign currency translation

(a) Functional and presentation currency

Items included in the financial statements of each of the Group's entities are measured using the currency of the primary economic environment in which the entity operates (the "functional currency"). The consolidated financial statements are presented in HK dollars, which is the Group's presentation currency and the functional and presentation currency of the Company and major part of the Group.

(b) Transactions and balances

Foreign currency transactions are translated into the functional currency of the relevant entity using the exchange rates prevailing at the dates of the transactions. Foreign exchange gains and losses resulting from the settlement of such transactions and from the translation at year-end exchange rates of monetary assets and liabilities denominated in foreign currencies are recognised in the income statement.

All foreign exchange gains and losses recognised in the income statement are presented net in the income statement within the corresponding item. Foreign exchange gains and losses on other comprehensive income items are presented in the statement of comprehensive income within the corresponding item.

In the case of changes in the fair value of foreign currency denominated monetary assets classified as available-for-sale, a distinction is made between translation differences resulting from changes in amortised cost of the assets and other changes in the carrying amount of the assets. Translation differences related to changes in the amortised cost are recognised in the income statement, and those related to changes in the carrying amount, except for impairment, are recognised in equity.

Translation differences on non-monetary items, such as investments in equity instruments held at fair value through profit or loss, are reported as part of the fair value gain or loss. Translation difference on certain other non-monetary items, such as equities classified as available-for-sale financial assets, are included in the fair value reserve in equity.

NOTES TO THE FINANCIAL STATEMENTS

(以港幣千元位列示)

(Expressed in thousands of Hong Kong dollars)

- 2. 主要會計政策概要(續)
- 2.14 外幣換算(續)

(丙) 集團旗下公司

所有功能貨幣與呈列貨幣不同的集團實體 (其均非超通脹經濟之貨幣)之業績及財務 狀況按以下方式換算為呈列貨幣:

- (i) 各財務狀況表所呈列之資產及負債按 財務狀況表之報告日期之收市滙率換 算;
- (ii) 各收益賬之收入及支出按平均匯率換 算(倘此平均值並非該等交易日期通 行匯率的累積效果之合理約數,收入 及支出則按交易日匯率換算);及
- (iii) 所有兑換差額將確認為權益賬內一個 獨立項目。

上述過程產生之匯兑差異於股東權益賬「匯 兑儲備」項下呈報。

於綜合賬目時,換算國外機構淨投資所產 生之兑換差額,列入股東權益賬內。倘國 外業務被出售,該等兑換差額將列作出售 所得之部份收益或虧損在收益賬內確認。

因收購國外實體產生之商譽及公平值調 整,被當作該國外實體之資產及負債處 理,並按於結算日之匯率換算。

2. Summary of significant accounting policies (Continued)

- 2.14 Foreign currency translation (Continued)
 - (c) Group companies

The results and financial position of all the Group's entities (none of which has the currency of a hyperinflationary economy) that have a functional currency different from the presentation currency are translated into the presentation currency as follows:

- assets and liabilities for each statement of financial position presented are translated at the closing rate at the date of that statement of financial position;
- (ii) income and expenses for each income statement are translated at average exchange rates (unless this average is not a reasonable approximation of the cumulative effect of the rates prevailing on the transaction dates, in which case income and expenses are translated at the dates of the transactions); and
- (iii) all resulting exchange differences are recognised as a separate component of equity.

Exchange differences arising from the above processes are reported in shareholders' equity under "Exchange reserve".

On consolidation, exchange differences arising from the translation of the net investment in foreign entities are taken to shareholders' equity. When a foreign operation is sold, such exchange differences are recognised in the income statement as part of the gain or loss on sale.

Goodwill and fair value adjustments arising on the acquisition of a foreign entity are treated as assets and liabilities of the foreign entity and translated at the closing rate.

NOTES TO THE FINANCIAL STATEMENTS

(以港幣千元位列示)

2. 主要會計政策概要(續)

2.15 行產及其他固定資產

租賃物業包括樓宇及其所在土地。當不能可靠地 估量及分割該樓宇及其所在土地應佔之賬面值 時,則當作融資租賃處理及按公平值(公平值乃 根據外聘獨立估值師定期(至少三年一次)之估值 減累積折舊得出)列示。於重估日期,資產之賬 面淨值與任何累積折舊抵銷,其淨額重列作資產 之重估值。所有其他物業、廠房及設備按歷史成 本減除折舊及減值虧損載列。歷史成本包括收購 該等項目之直接應佔支出。

只有當該項目可能給本集團帶來相關連之未來經 濟利益,以及該項目之成本可以可靠地釐定時, 後期成本才會列於資產之賬面值中或作為個別資 產確認(視乎適合而定)。所有其他維修開支均於 產生之財政期間於收益賬內扣除。

因重估行產產生之賬面增值計入股東權益賬下之 行產重估儲備賬項內。用作抵銷同一資產過往增 值之減值,乃直接於權益賬內之公平值儲備抵 銷;所有其他減值則於收益賬內扣除。

行產及其他固定資產之折舊應用直線法計算,並 按下列所示之可使用年期分攤其成本餘值或重估 值:

- 一 行產 於五十年或剩餘租賃年期
 兩者之間較短期者
- 傢俬、裝置、 於估計使用年期(一般在 設備及汽車 五至十年之間)

按行產之經重估賬面值計算並於收益賬支出之折 舊與按行產原值計算之折舊的差額,已由行產重 估儲備轉撥至保留盈利項下。

資產之剩餘價值及使用年期於每個報告期末將被 評估,並在合適之情況下作出調整。

倘資產之賬面值高於其估計可回收金額,則該資產之賬面值將即時被減值至其可回收金額(附註2.18)。

(Expressed in thousands of Hong Kong dollars)

2. Summary of significant accounting policies (Continued)

2.15 Premises and other fixed assets

Leasehold properties comprising land and buildings held on which a reliable estimate is not available on the split of the carrying value attributable to each of the land and building elements are accounted for as finance leases and shown at fair value, based on periodic, and at least triennial, valuations by external independent valuers, less subsequent depreciation. Any accumulated depreciation at the date of revaluation is eliminated against the gross carrying amount of the asset and the net amount is restated to the revalued amount of the asset. All other property, plant and equipment are stated at historical cost less depreciation and impairment losses. Historical cost includes expenditure that is directly attributable to the acquisition of the items.

Subsequent costs are included in the asset's carrying amount or recognised as a separate asset, as appropriate, only when it is probable that future economic benefits associated with the item will flow to the Group and the cost of the item can be measured reliably. All other repairs and maintenance are expensed in the income statement during the financial period in which they are incurred.

Increases in the carrying amount arising on revaluation of premises are credited to premises revaluation reserve in shareholders' equity. Decreases that offset previous increases of the same asset are charged against fair value reserves directly in equity; all other decreases are expensed in the income statement.

Depreciation of premises and other fixed assets is calculated using the straight-line method to allocate cost or revalued amounts to their residual values over their estimated useful lives, as follows:

remaining pe - Furniture, fittings, equipment Over the estima and motor vehicles generally be

Premises

Over the shorter of 50 years or remaining period of lease Over the estimated useful lives generally between 5 and 10 years

The difference between depreciation based on the revalued carrying amount of premises charged to the income statement and depreciation based on the premises' original cost is transferred from premises revaluation reserve to retained earnings.

The assets' residual values and useful lives are reviewed, and adjusted if appropriate, at each end of the reporting period.

An asset's carrying amount is written down immediately to its recoverable amount if the asset's carrying amount is greater than its estimated recoverable amount (Note 2.18).

NOTES TO THE FINANCIAL STATEMENTS

(以港幣千元位列示)

2. 主要會計政策概要(續)

2.16 投資物業

持作收取長期租金收益或獲取資本增值或兩者兼 得且並非由集團旗下公司所佔用之物業被歸類為 投資物業。

投資物業包括根據經營租賃持有之土地及根據融 資租賃持有之樓宇。

當根據經營租賃持有之土地符合投資物業其餘定 義之條件,該等土地將歸類為投資物業及據此進 行會計處理。經營租賃當作融資租賃進行會計處 理。

投資物業最初以成本值(包括相關交易費用)計 量。

在初始確認後,投資物業按公平值列賬。公平值 乃以活躍市場之價格為基礎,於需要時就特定之 資產性質、地點或狀況之任何差異作出調整。倘 該等資料無法得到,本集團則應用替代估值法, 例如按次活躍市場最近之價格或貼現現金流量預 測進行估值。該等估值乃依照國際估值準則委員 會頒佈之指引完成。該等估值每年由外聘估值師 進行。重建並持續用作投資物業之投資物業,或 其市場活躍度下降之投資物業繼續按公平值計 量。

投資物業之公平值反映(其中包括)現時租賃之租 金收入及按現行市況預期之未來租金收入。

只有當與該項目可能給本集團帶來關連之未來經 濟利益及該項目之成本可被可靠地計量時,後期 開支才會計入該資產之賬面值。所有其他維修支 出於其產生之相關財政期間記入收益賬內。 (Expressed in thousands of Hong Kong dollars)

2. Summary of significant accounting policies (Continued)

2.16 Investment properties

Property that is held for long-term rental yields or for capital appreciation or both, and that is not occupied by the companies in the consolidated Group, is classified as investment property.

Investment property comprises land held under operating lease and buildings held under finance lease.

Land held under operating lease is classified and accounted for as investment property when the rest of the definition of investment property is met. The operating lease is accounted for as if it were a finance lease.

Investment property is measured initially at its cost, including related transaction costs.

After initial recognition, investment property is carried at fair value. Fair value is based on active market prices, adjusted, if necessary, for any difference in the nature, location or condition of the specific asset. If this information is not available, the Group uses alternative valuation methods such as recent prices on less active markets or discounted cash flow projections. These valuations are performed in accordance with the guidance issued by the International Valuation Standards Committee. These valuations are reviewed annually by external valuers. Investment property that is being redeveloped for continuing use as investment property, or for which the market has become less active, continues to be measured at fair value.

The fair value of investment property reflects, among other things, rental income from current leases and assumptions about rental income from future leases in the light of current market conditions.

Subsequent expenditure is charged to the asset's carrying amount only when it is probable that future economic benefits associated with the item will flow to the Group and the cost of the item can be measured reliably. All other repairs and maintenance costs are expensed in the income statement during the financial period in which they are incurred.

NOTES TO THE FINANCIAL STATEMENTS

(以港幣千元位列示)

2. 主要會計政策概要(續)

2.16 投資物業(續)

公平值變動於收益賬內確認。

倘投資物業由本集團旗下公司所佔用,則重新歸 類為行產及其他固定資產,其於重新歸類日期之 公平值將成為其成本值。

倘某些行產及其他固定資產因其用途改變而轉為 投資物業,根據香港會計準則第16號,該資產於 轉讓日之賬面值與公平值間任何差額,將當作行 產及其他固定資產之重估而確認於權益賬內。然 而,倘該公平值增值抵銷過往之減值虧損,該增 值則於收益賬內確認。

2.17 商譽及無形資產

商譽指收購之成本超逾本集團應佔被收購者於收 購日期之可認明資產及負債公平值淨值之金額。 商譽按成本減所有累積虧損列示。商譽將每年進 行減值測試。商譽的減值虧損不能回撥,出售實 體之收益及虧損包含該出售實體之商譽賬面值。

商譽須被分配至各現金產生單位以作為其減值測 試。所分配之單位為預期可受惠於產生該商譽之 業務合併之各現金產生單位或各組現金產生單 位。

倘因收購而產生之無形資產可與商譽獨立確認, 或倘因合約或其他法律權利而產生之無形資產, 及其價值可以可靠地估計,則無形資產與商譽分 開確認。無形資產包括核心存款、合約及客戶關 係無形資產,以及商標。無形資產根據預計使用 年期按成本減攤銷及/或累積減值虧損列示。攤 銷按其介乎五至十二年之預計使用年期以餘額遞 減法計算。 (Expressed in thousands of Hong Kong dollars)

2. Summary of significant accounting policies (Continued)

2.16 Investment properties (Continued)

Changes in fair values are recognised in the income statement.

If an investment property becomes owner-occupied, it is reclassified as premises and other fixed assets, and its fair value at the date of reclassification becomes its cost for accounting purposes.

If an item of premises and other fixed assets becomes an investment property because its use has changed, any difference resulting between the carrying amount and the fair value of this item at the date of transfer is recognised in equity as a revaluation of premises and other fixed assets under HKAS 16. However, if a fair value gain reverses a previous impairment loss, the gain is recognised in the income statement.

2.17 Goodwill and intangible assets

Goodwill represents the excess of the cost of an acquisition over the Group's share of the net fair value of the identifiable assets and liabilities of the acquiree as at the date of acquisition. Goodwill is carried at cost less any accumulated impairment losses. Goodwill is tested annually for impairment. Impairment losses on goodwill are not reversed. Gains and losses on the disposal of an entity include the carrying amount of goodwill relating to the entity sold.

Goodwill is allocated to cash-generating units for the purpose of impairment testing. The allocation is made to those cash-generating units or groups of cash-generating units that are expected to benefit from the business combination on which the goodwill arose.

Intangible assets arising from an acquisition are recognised separately from goodwill when they are separable or arise from contractual or other legal rights, and their value can be measured reliably. They include core deposits, contracts and customer relationships intangible assets, and trade names. Intangible assets are stated at cost less amortisation, and/or accumulated impairment losses. Amortisation is calculated based on estimated useful life ranging from 5 to 12 years using a diminishing balance method.

NOTES TO THE FINANCIAL STATEMENTS

(以港幣千元位列示)

(Expressed in thousands of Hong Kong dollars)

2. 主要會計政策概要(續)

2.18 商譽、無形資產及非金融資產之減值

具無使用期限或未能使用之資產將不會被攤銷, 但每年須作減值測試。倘出現某些事件或環境變 化顯示其賬面值可能不可收回時,該等資產將作 減值檢查。資產賬面值超逾可收回金額之數額被 確認為減值虧損。可收回金額乃扣除出售費用後 之資產公平值及使用價值之較高者。該等資產按 最原始類別分類從而分別認明其現金流(現金產 生單位),藉以用作減值評估用途。除商譽外, 非金融資產於各報告期就其減值之回撥可能性作 出審閱。

2.19 即期及遞延税項

本期税項支出包括即期及遞延税項。除直接於權 益賬確認之項目相關之税項於權益賬確認外,税 項在收益賬內確認。

即期税項支出按照本公司之附屬公司、聯營公司 及合營公司其獲得應課税收入之地區於報告期末 已頒佈或實質上已頒佈之税法作為基準計算。管 理層定期就適用税例內須作詮釋之情況評估報税 表內之申報狀況,並在適當時按預計須繳付予税 務機關之金額作為撥備基準。

遞延税項乃根據資產及負債的税基值及其於財務 報表內賬面值之暫時差異按負債法確認。遞延税 項應用於報告期末已經或基本已經實施及預計於 相關遞延税項資產變現或遞延税項負債清償時將 適用之税率釐定。

倘暫時差異可用以對銷日後有可能出現之應課税 溢利時,應列作遞延所得税資產入賬。結轉税項 虧損的税務影響於該等虧損可用於抵銷未來可能 產生之應課税利潤時確認為資產。 2. Summary of significant accounting policies (Continued)

2.18 Impairment of goodwill, intangible assets and nonfinancial assets

Assets that have an indefinite useful life or are not yet available for use are not subject to amortisation, but are tested annually for impairment. Assets are reviewed for impairment whenever events or changes in circumstances indicated that the carrying amount may not be recoverable. An impairment loss is recognised for the amount by which the asset's carrying amount exceeds its recoverable amount. The recoverable amount is the higher of an asset's fair value less costs to sell and value in use. For the purposes of assessing impairment, assets are grouped at the lowest levels for which there are separately identifiable cash flows (cash-generating units). Non-financial assets other than goodwill that suffered an impairment are reviewed for possible reversal of the impairment at each reporting date.

2.19 Current and deferred income tax

The tax expense for the period comprises current and deferred tax. Tax is recognised in the income statement, except to the extent that it relates to items recognised directly in equity. In this case, the tax is recognised in equity.

The current income tax charge is calculated on the basis of the tax laws enacted or substantially enacted at the end of the reporting period in the countries where the Company's subsidiaries, associates and joint ventures generate taxable income. Management periodically evaluates positions taken in tax returns with respect to situations in which applicable tax regulation is subject to interpretation. It establishes provisions where appropriate on the basis of amounts expected to be paid to the tax authorities.

Deferred income tax is recognised, using the liability method, on temporary differences arising between the tax bases of assets and liabilities and their carrying amounts in the financial statements. Deferred income tax is determined using tax rates that have been enacted or substantially enacted by the end of the reporting period and that are expected to apply when the related deferred income tax asset is realised or the deferred income tax liability is settled.

Deferred income tax assets are recognised only to the extent that it is probable that future taxable profit will be available against which the temporary differences can be utilised. The tax effects of income tax losses available for carry forward are recognised as an asset when it is probable that future taxable profits will be available against which these losses can be utilised.

NOTES TO THE FINANCIAL STATEMENTS

(以港幣千元位列示)

2. 主要會計政策概要(續)

2.19 即期及遞延税項(續)

除非暫時差異之撥回由本集團控制及該暫時差異 很可能不會在可見未來撥回,本集團已就投資於 附屬公司、聯營公司及共同控制實體而產生之暫 時差異作出撥備。

與重新計量可供出售投資之公平值相關之遞延税 項,亦直接在權益賬扣除或計入權益賬,其後於 有關投資變現時於收益賬內確認。

2.20 僱員福利

(甲) 退休金責任

集團提供一項強制性公積金及多項界定供 款退休計劃,計劃之資產一般由獨立管理 之基金持有。退休金計劃由集團相關公司 與員工供款。

集團向強制性公積金計劃及界定供款退休 計劃支付之供款在已付時當作費用支銷。 除向強制性公積金供款外,集團可將員工 在未全數取得既得之利益前退出計劃而被 沒收之僱主供款用作扣減供款。

(乙) 以股份為基礎支付之報酬

本集團設有以現金支付、以股份作為基礎 支付之報酬計劃。據此本集團須於行使日 向承授人支付購股權之現金價值。於授出 期間扣除之款項總額乃經參考授出之購股 權公平值後釐定。於每個報告期末,本集 團將重新計量購股權之公平值及於該年度 收益賬內確認任何變動。

(丙) 僱員應享假期

僱員應享年假和長期服務休假福利已在僱 員提供服務時確認。本集團於截至報告期 末已就僱員提供服務而應享之年假及長期 服務休假之估計負債作出撥備。 (Expressed in thousands of Hong Kong dollars)

2. Summary of significant accounting policies (Continued)

2.19 Current and deferred income tax (Continued)

Deferred income tax is provided on temporary differences arising on investments in subsidiaries, associates and jointly controlled entities, except where the timing of the reversal of the temporary difference is controlled by the Group and it is probable that the temporary difference will not reverse in the foreseeable future.

Deferred income tax related to fair value re-measurement of availablefor-sale investments, which is charged or credited directly to equity, is also credited or charged directly to equity and is subsequently recognised in the income statement upon the realisation of relevant investments.

2.20 Employee benefits

(a) Pension obligations

The Group offers a mandatory provident fund scheme and a number of defined contribution plans, the assets of which are generally held in separate trustee-administered funds. These pension plans are funded by payments from employees and by the relevant Group companies.

The Group's contributions to the mandatory provident fund schemes and defined contribution retirement schemes are expensed as incurred. Other than mandatory provident fund contribution, the Group's contributions may be reduced by contributions forfeited by those employees who leave prior to vesting fully in the contributions.

(b) Share-based compensation

The Group operates a cash settled, share-based compensation plan, which requires the Group to pay the intrinsic value of the share option to a grantee at the date of exercise. The total amount to be expensed over the vesting period is determined by reference to the fair value of the options granted. At each end of the reporting period, the Group will re-measure the fair value of the share options and any change is recognised in the income statement.

(c) Employee leave entitlements

Employee entitlements to annual leave and long service leave are recognised when they accrue to employees. An accrual is made for the estimated liability for annual leave and long service leave as a result of services rendered by employees up to the end of the reporting period.

NOTES TO THE FINANCIAL STATEMENTS

(以港幣千元位列示)

2. 主要會計政策概要(續)

2.20 僱員福利 (續)

(丁) 獎金計劃

當本集團因為僱員提供服務而產生之即時 或推定應付獎金責任,而有關金額須在報 告期末後十二個月內償付並能可靠地估計 時,則該獎金計劃之負債將被確認。

2.21 撥備

倘本集團因過往事件而產生即時法律或推定責 任;可能須就解除責任而導致經濟資源流失之可 能性高於不會導致資源流失之可能性;及可就承 擔之款額作出可靠估計時,則需確認重組成本及 法律索償之撥備。重組撥備包括終止租賃罰金及 終止聘約付款。未來經營虧損則不會確認為撥 備。

倘有多項同類責任時,解除該等責任導致損失之 可能性按責任之類別作整體釐定。即使在同一類 別責任內任何一項目導致損失之可能性可能會很 小,亦需就此確認撥備。

2.22 租賃

(甲) 經營租賃

出租人仍保留重大風險及回報之租賃歸類 為經營租賃。經營租賃內之支出(經扣除收 取自出租人之任何優惠),於租賃期間以直 線法在收益賬中支銷。

根據經營租賃,倘本集團為出租人時,訂 約出租之資產在綜合財務狀況表列為固定 資產。該等資產按自有同類固定資產之基 準,於其預計使用年期內折舊。租金收入 扣除給予承租人之任何優惠後以直線法於 租賃期限內確認。 (Expressed in thousands of Hong Kong dollars)

2. Summary of significant accounting policies (Continued)

2.20 Employee benefits (Continued)

(d) Bonus plans

Liabilities for bonus plans due wholly within twelve months after the end of the reporting period are recognised when the Group has a present or constructive obligation as a result of services rendered by employees and a reliable estimate of the obligation can be made.

2.21 Provisions

Provisions for restructuring costs and legal claims are recognised when: the Group has a present legal or constructive obligation as a result of past events; it is more likely than not that an outflow of resources will be required to settle the obligation; and the amount has been reliably estimated. Restructuring provisions comprise lease termination penalties and employee termination payments. Provisions are not recognised for future operating losses.

Where there are a number of similar obligations, the likelihood that an outflow will be required in settlement is determined by considering the class of obligations as a whole. A provision is recognised even if the likelihood of an outflow with respect to any one item included in the same class of obligations may be small.

2.22 Leases

(a) Operating lease

Leases in which a significant portion of the risks and rewards of ownership are retained by the lessor are classified as operating leases. Payments made under operating leases (net of any incentives received from the lessor) are expensed in the income statement on a straight-line basis over the period of the lease.

Where the Group is a lessor under operating leases, assets leased out are included in fixed assets in the consolidated statement of financial position. They are depreciated over their expected useful lives on a basis consistent with similar owned fixed assets. Rental income (net of any incentives given to lessees) is recognised on a straight-line basis over the lease term.

NOTES TO THE FINANCIAL STATEMENTS

(以港幣千元位列示)

(Expressed in thousands of Hong Kong dollars)

2. 主要會計政策概要(續)

2.22 租賃(續)

(乙) 融資租賃

倘本集團重大地持有擁有權之所有風險及 回報,有關資產租賃則歸類為融資租賃。 融資租賃在租賃開始時按租賃物業之公平 值及最低租賃付款之現值中較低者作資產 化。每項租賃付款在負債及融資支出間作 出分配以達致未償融資餘額反映固定息 率。扣除融資支出後相應之租賃責任則包 括於負債內。根據融資租賃而收購之投資 物業按其公平值列值。

倘本集團為融資租賃出租人時,租賃項下 之應付款項(扣除尚未獲得之融資收益)確 認為應收賬款,並列入「各項貸款及其他賬 目」賬項內。隱含在租賃應收賬款之融資收 入於租賃期間撥入收益賬,以達致每個會 計期間就未償還之投資淨額之固定回報 率。

2.23 受託業務

本集團一般以託管人及其他信託方式行事,代表 個人、信託及其他機構持有或存置資產。由於該 等資產及其所產生的收入並非本集團之資產,故 不會於本集團之財務報表中列賬。

2.24 股本

普通股股份被分類為權益,發行新股份應佔之新 增支出,於除税後從實收款項中扣除,並呈列於 權益賬內。

普通股股份之股息在財務報表內獲股東批准之期 間確認為負債。

2.25 現金及等同現金項目

就現金流量表而言,現金及等同現金項目包括由 購入日起計3個月內到期的結餘,包括現金、銀 行及其他金融機構結餘、國庫債券、其他合適投 資票據及存款證及可即時變現而不涉及重大風險 之投資證券。

2. Summary of significant accounting policies (Continued)

2.22 Leases (Continued)

(b) Finance lease

Leases of assets where the Group has substantially all the risks and rewards of ownership are classified as finance leases. Finance leases are capitalised at the lease's commencement at the lower of the fair value of the leased property and the present value of the minimum lease payments. Each lease payment is allocated between the liability and finance charges so as to achieve a constant rate on the finance balance outstanding. The corresponding rental obligations, net of finance charges, are included as liabilities. The investment properties acquired under finance leases are carried at their fair value.

Where the Group is a lessor under finance leases, the amounts due under the leases, net of unearned finance income, are recognised as a receivable and are included in "Advances and other accounts". Finance income implicit in rentals receivable is credited to the income statement over the lease period so as to produce a constant periodic rate of return on the net investment outstanding for each accounting period.

2.23 Fiduciary activities

The Group commonly acts as trustees and in other fiduciary capacities that result in the holding or placing of assets on behalf of individuals, trusts and other institutions. These assets are excluded from the Group's financial statements, as they are not assets of the Group.

2.24 Share capital

Ordinary shares are classified as equity. Incremental costs directly attributable to the issue of new shares are shown in equity as a deduction, net of tax, from the proceeds.

Dividends on ordinary shares are recognised as a liability in the financial statements in the period in which they are approved by shareholders.

2.25 Cash and cash equivalents

For the purposes of the cash flow statement, cash and cash equivalents comprise balances with less than three months' maturity from the date of acquisition, including: cash, balances with banks and other financial institutions, treasury bills, other eligible bills and certificates of deposit and investment securities which are readily convertible to cash and are subject to an insignificant risk of changes in value.

NOTES TO THE FINANCIAL STATEMENTS

(以港幣千元位列示)

2. 主要會計政策概要(續)

2.26 財務擔保合約

財務擔保合約是指發行人須就某指定債務人未能 根據債務合約的條款支付到期債務時須向合約持 有人支付指定款項以償付其損失之合約。該等財 務擔保乃代表客戶授予銀行、金融機構及其他團 體以擔保其貸款、透支及其他銀行信貸,及有關 客戶履行合約責任、其他人士預付款項、投標、 留存及支付入口税款而授予其他人士。

財務擔保最初於授予日時以公平值確認於財務報 表。在初始確認後,本集團之擔保負債以根據香 港會計準則第37號「準備、或然負債及或然資產」 釐定之數額及扣除確認累計攤銷後之初步確認數 額兩者之間之較高者計量。與財務擔保有關之負 債變動計入收益賬。

2.27 或然負債及或然資產

或然負債指因為過往事件而可能引起之承擔,而 其存在只能就集團控制範圍以外之一宗或多宗不 確定未來事件之出現而被確認。或然負債亦可能 是因為過往事件引致之現有承擔,但由於可能不 需要有經濟資源流失,或承擔金額未能可靠衡量 而未有記賬。

或然負債不會被確認,但會在財務報表附註中披 露。假若資源流失之可能性改變而導致資源可能 流失,則被確認為撥備。

或然資產指因為過往事件而可能產生之資產,而 其存在只能就集團控制範圍以外之一宗或多宗不 確定事件之出現而被確認。

或然資產不會被確認,但會於經濟收益有可能獲 得時在財務報表附註中披露。若實質確定有收益 獲得時,則被確認為資產。 (Expressed in thousands of Hong Kong dollars)

2. Summary of significant accounting policies (Continued)

2.26 Financial guarantee contracts

Financial guarantee contracts are contracts that require the issuer to make specified payments to reimburse the holder for a loss it incurs because a specified debtor fails to make payments when due, in accordance with the terms of a debt instrument. Such financial guarantees are given to banks, financial institutions and other bodies on behalf of customers to secure loans, overdrafts and other banking facilities, and to other parties in connection with the performance of customers under obligations related to contracts, advance payments made by other parties, tenders, retentions and the payment of import duties.

Financial guarantees are initially recognised in the financial statements at fair value on the date the guarantee was given. Subsequent to initial recognition, the Group's liabilities under such guarantees are measured at the higher of the amount determined in accordance with HKAS 37 Provisions, Contingent Liabilities and Contingent Assets and the amount initially recognised less cumulative amortisation recognised. Any changes in the liability relating to financial guarantees are taken to the income statement.

2.27 Contingent liabilities and contingent assets

A contingent liability is a possible obligation that arises from past events and whose existence will only be confirmed by the occurrence or nonoccurrence of one or more uncertain future events not wholly within the control of the Group. It can also be a present obligation arising from past events that is not recognised because it is not probable that an outflow of economic resources will be required or the amount of obligation cannot be measured reliably.

A contingent liability is not recognised but is disclosed in the notes to the financial statements. When a change in the probability of an outflow occurs so that outflow is probable, it will then be recognised as a provision.

A contingent asset is a possible asset that arises from past events and whose existence will be confirmed only by the occurrence or nonoccurrence of one or more uncertain events not wholly within the control of the Group.

A contingent asset is not recognised but is disclosed in the notes to the financial statements when an inflow of economic benefits is probable. When such inflow is virtually certain, an asset is recognised.

NOTES TO THE FINANCIAL STATEMENTS

(以港幣千元位列示)

3. 財務風險管理

本集團之營運業務承受著不同之財務風險,該等 業務活動涉及分析、評估、接受及管理若干程度 之風險或組合風險。須承擔風險乃金融業務之核 心部份,而操作風險乃從事業務不可避免之後 果。因此,本集團之目標為適當地平衡風險與回 報,並將對本集團財務表現所潛在的不良影響減 至最低。

本集團之風險管理政策旨在認明及分析此等風 險,設定合適之風險額度和控制,監控風險及使 用可靠和先進之資訊系統以嚴守額度。本集團定 期審視其風險管理政策及系統以反映市場、產品 及最佳慣例之變化。

風險管理乃遵循董事會批准之整體策略和政策而 執行。董事會授權行政委員會監督及指導不同風 險之管理,並由集團風險部及不同之功能委員會 專責管理和處理。此外,內部審核處負責獨立審 查風險管理及控制狀況。

最主要之風險類別為信貸風險、流動資金風險、 市場風險和操作風險。市場風險包括外匯風險、 利率風險及定價風險。

3.1 應用金融工具策略

本集團接受定息或浮息及不同年期之客戶存款, 並以此取得之資金投資於各種類別的資產以賺取 息差收入。本集團尋求透過整合短期資金及按較 高利率借出較長期之款項以增加此等息差收入, 同時並保持足夠之流動資金以應付可能須付之所 有到期債務。

本集團亦按信貸風險及市場情況,透過向商業及 零售借款人貸款賺取息差,以及向客戶收取合理 費用及佣金。此等活動風險不單涉及資產負債表 內之貸款及墊款,亦涉及本集團提供擔保及其他 承擔,例如信用證及其他承諾。 (Expressed in thousands of Hong Kong dollars)

3. Financial risk management

The Group's activities expose it to a variety of financial risks and those activities involve the analysis, evaluation, acceptance and management of some degree of risk or combination of risks. Taking risk is core to the financial business, and operational risks are an inevitable consequence of being in business. The Group's aim is therefore to achieve an appropriate balance between risk and return and minimise potential adverse effects on the Group's financial performance.

The Group's risk management policies are designed to identify and analyse these risks, to set appropriate risk limits and controls, and to monitor the risks and adherence to limits by means of reliable and upto-date information systems. The Group regularly reviews its risk management policies and systems to reflect changes in markets, products and emerging best practice.

Risk management is carried out pursuant to the overall strategy and policies approved by the Board of Directors. The Executive Committee under the authority delegated by the Board oversees and guides the management of different risks which are more particularly managed and dealt with by the Group Risk Division and different functional committees. In addition, Internal Audit is responsible for the independent review of risk management and the control environment.

The most important types of risk are credit risk, liquidity risk, market risk and operational risk. Market risk includes currency risk, interest rate and other price risk.

3.1 Strategy in using financial instruments

The Group accepts deposits from customers at both fixed and floating rates, and for various periods, and seeks to earn positive interest margins by investing and lending these funds in a wide range of assets. The Group seeks to increase these margins by consolidating shortterm funds and lending for longer periods at higher rates, while maintaining sufficient liquidity to meet all claims that might fall due.

The Group also seeks to apply its interest margins through its lending to commercial and retail borrowers and to charge customers appropriate fees and commission, taking into consideration credit risk and market conditions. Such exposures involve not just on-balance sheet loans and advances, as the Group also enters into guarantees and other commitments such as letters of credit, performance and other bonds.

NOTES TO THE FINANCIAL STATEMENTS

(以港幣千元位列示)

3. 財務風險管理(續)

3.1 應用金融工具策略(續)

本集團亦通過交易所及場外交易買賣包括衍生工 具之金融工具,藉著證券、債券、貨幣、利率及 商品價格之短期波動賺取利潤。董事會制定交易 限額以控制不同程度之市場持倉風險。除指定對 沖安排外,有關外匯及利率之風險一般以訂立對 銷持倉(包括與客戶及市場對手之交易)或利用衍 生工具作對沖,藉此控制有關市場持倉套現之現 金淨值。

本集團亦應用利率掉期及其他利率衍生工具以減 輕因利率變動令定息資產公平值下降或定息有期 負債公平值上升之利率風險。部分金融工具被用 作公平值對沖,對沖項目之細節,包括被對沖項 目、金額、利率、對沖期及目的,皆於各公平值 對沖項目開始時被確定和記錄,亦於開始對沖時 按預期基礎評估及不時根據實際經驗及估價重新 評估對沖有效性。倘公平值對沖關係不符合對沖 會計的有效性測試標準,則對沖會計方法將於此 公平值對沖失效日起停止。

3.2 信貸風險

本集團之主要信貸風險為借款人或交易對手未能 履行對本集團之償款責任。此等責任乃源自本集 團之貸款及投資活動、以及金融工具之買賣(包 括衍生工具)。

本集團設有集團信貸委員會負債批核重大的信貸 風險敞口。信貸管理委員會與財資投資及風險委 員會乃是分別負責制訂貸款及財資業務之信貸政 策及監察其組合之委員會,該等委員會由行政總 裁擔任主席並由若干執行董事及高級業務及信貸 人員組成。信貸風險計量,承保、批核和監測之 規定都詳列於信貸政策內。 (Expressed in thousands of Hong Kong dollars)

3. Financial risk management (Continued)

3.1 Strategy in using financial instruments (Continued)

The Group also trades in financial instruments where it takes positions in exchange-traded and over-the-counter instruments, including derivatives, to take advantage of short-term market movements in equities and bonds and in currency, interest rate and commodity prices. The Board places trading limits on the level of exposures that can be taken in relation to market positions. Apart from specific hedging arrangements, foreign exchange and interest rate exposures are normally offset by entering into counterbalancing positions (including transactions with customers or market counterparties), or by the use of derivatives, thereby controlling the variability in the net cash amounts required to liquidate market positions.

The Group also uses interest rate swap and other interest rate derivatives to mitigate interest rate risk arising from changes in interest rates that will result in decrease in the fair value of fixed rate assets or increase in the fair value of fixed rate term liabilities. Part of these financial instruments are designated as fair value hedges, and the terms of hedge including hedged item, amount, interest rates, hedge period and purpose are determined and documented at the inception of each fair value hedge. Hedge effectiveness is assessed at inception on a prospective basis and is reassessed, on an ongoing basis, based on actual experience and valuation. Fair value hedge relationships that do not meet the effectiveness test requirement of hedge accounting are discontinued with effect from the date of ineffectiveness of the fair value hedge.

3.2 Credit risk

The Group's main credit risk is that borrowers or counterparties may default on their payment obligations due to the Group. These obligations arise from the Group's lending and investment activities, and trading of financial instruments (including derivatives).

The Group has a Group Credit Committee for approving major credit exposures. The Credit Management Committee and Treasury Investment and Risk Committee are the committees responsible for credit policy formulation and portfolio monitoring of the loan and treasury businesses respectively. These committees are all chaired by the Chief Executive with certain Executive Directors and senior business and credit officers as members. Credit risk measurement, underwriting, approval and monitoring requirements are detailed in credit policies.

NOTES TO THE FINANCIAL STATEMENTS

(以港幣千元位列示)

3. 財務風險管理(續)

3.2 信貸風險(續)

本集團以審慎基礎管理各類型的信貸風險。信貸 批核須規限在信貸政策所設定之參數之內,並且 須由各級管理層人員按既定之指引及授權批核。 管理層、信貸委員會及集團風險部會定期監察及 控制信貸風險敞口、信貸限額及資產質素。本集 團內部審核師會亦作定期檢閱及審核以確保信貸 政策,程序及規管指引得以遵從。

3.2.1 信貸風險計量

(甲) 貸款及墊款

本集團在評估按交易對手級別之客戶和銀 行及其他財務機構之貸款及墊款之信貸風 險時,集中考慮之三個因素為(i)客戶或交 易對手之信貸風險;(ii)客戶及交易對手之 現有風險額;及(iii)減值準備數額。

(i) 本集團按所擬定之內部評級方法來評 定企業客戶之信貸素質。該等方法為 內部研發,結合一般信貸分析和信貸 評審人員之判斷,且當外來所得之資 料獲得時與之進行對比。本集團客戶 將劃分為十三種組別並歸納為三大評 級類別如呈列於附註3.2.3內。當借款 人信貸素質評估及經營環境轉變時, 其風險將轉移至各不同信貸級別及評 級類別。評級方法將持續審查及於有 需要時更新。

> 個人客戶之信貸素質是基於信貸政策 中的既定準則及信貸局之外部市場數 據作出評估。個人授信基本上依據其 拖欠情況以組合基礎進行監察。

- (ii) 現有風險額是指信貸額的實際使用額 及包括現有風險及未提取承擔之合同 責任。
- (iii) 個別及綜合減值之評估在附註3.2.3內 詳述。

(Expressed in thousands of Hong Kong dollars)

3. Financial risk management (Continued)

3.2 Credit risk (Continued)

The Group manages all types of credit risk on a prudent basis. Credits are extended within the parameters set out in the credit policies and are approved by different levels of management based upon established guidelines and delegated authorities. Credit exposures, limits and asset quality are regularly monitored and controlled by management, credit committees and Group Risk Division. The Group's internal auditors also conduct regular reviews and audits to ensure compliance with credit policies and procedures and regulatory guidelines.

3.2.1 Credit risk measurement

(a) Loans and advances

In measuring credit risk of loans and advances to customers and to banks and other financial institutions at a counterparty level, the Group focuses on three components, namely (i) credit risk of the client or counterparty; (ii) current exposures to client or counterparty; and (iii) the amount of impairment allowances.

(i) The Group assesses the credit quality of corporate clients using an internal rating tool. It is developed internally and combines general credit analysis and judgements of credit officers, and is reviewed, where available, by comparison with externally available data. The Group's rating scale has 13 grades which are segmented into three broad rating classes as shown in Note 3.2.3. Credit exposures migrate between credit grades and rating classes as the assessment of credit quality on the borrower and business environment changes. The rating tool is kept under review and upgraded as necessary.

Credit quality of personal clients is assessed using established criteria in credit policies and external market data from credit bureau. Loans to individuals are monitored on portfolio basis primarily based on their delinquency status.

- Current exposure represents the actual utilisation of a credit facility and contractual obligations including both current exposure and undrawn commitment.
- (iii) The assessment of individual and collective impairment is detailed in Note 3.2.3.

NOTES TO THE FINANCIAL STATEMENTS

(以港幣千元位列示)

- 3. 財務風險管理(續)
- 3.2 信貸風險(續)
- 3.2.1 信貸風險計量 (續)

(乙) 信貸承擔

信貸承擔包括銀行擔保,跟單信用證,備 用信用證及未取用具法律約束力之貸款承 諾。除跟單信用證比較短期、自動清算及 帶有較低之信貸風險及資本要求外,其他 信貸風險跟貸款相約。

(丙) 債務證券及國庫債券

就債務證券及國庫債券而言,除內部信貸 分析外,亦採用國際評級機構如標準普爾 之外部信貸評級以輔助信貸風險評估。該 等投資用以分散風險及收入流轉,並且維 持本集團隨時可使用之流動資金來源。

(丁) 衍生工具

本集團在正常之業務中,進行一系列之衍 生工具交易,包括在利率、外匯及股票市 場進行之遠期、期貨、掉期及期權交易。 衍生工具交易乃因為買賣及對沖目的而進 行。本集團使用衍生工具之目的包括以中 介人身份滿足客戶之要求,管理本集團涉 及之風險,及在可接受的額度內獲得買賣 收入。

本集團面對來自金融衍生工具持倉之交易 對手風險,此為價值風險(交易對手在預定 結算前違約而當時按市值入賬為應收收益 的信貸風險)或結算風險(可能當衍生工具 合約在結算日到期時或之後不能收回衍生 工具交易的預期現金值)。 (Expressed in thousands of Hong Kong dollars)

- 3. Financial risk management (Continued)
- 3.2 Credit risk (Continued)
- 3.2.1 Credit risk measurement (Continued)
 - (b) Credit-related commitments

Credit related commitments include bank guarantee, documentary letter of credit, standby letter of credit and undrawn commitment on legally bound facilities. Their credit risk is similar to loans except for documentary letters of credit which are usually short term and self-liquidating and carry a low level of credit risk and capital charge.

(c) Debt securities and treasury bills

For debt securities and treasury bills, external credit ratings from international credit rating agencies such as Standard & Poor's are used to assist in credit risk assessment on top of internal credit analysis. These investments help to diversify risk exposures and income streams, and to maintain a readily available source of liquidity to the Group.

(d) Derivatives

In the normal course of business, the Group enters into a variety of derivative transactions including forwards, futures, swaps and options transactions in the interest rate, foreign exchange and equity markets. Derivative transactions are conducted for both trading and hedging purposes. The Group's objectives in using derivative instruments are to meet customers' needs by acting as an intermediary, to manage the Group's exposure to risks and to generate revenues through trading activities within acceptable limits.

The Group is exposed to counterparty risk arising from its positions in derivative financial instruments, which is either "valuation risk" for the credit risk on receiving mark-to-market gains upon the default of a counterparty prior to scheduled settlement, or "settlement risk" for the possibility of not receiving the expected cash flow of a derivative transaction upon the expiry of a derivative contract on the settlement date.

NOTES TO THE FINANCIAL STATEMENTS

(以港幣千元位列示)

- 3. 財務風險管理(續)
- 3.2 信貸風險(續)
- 3.2.1 信貸風險計量(續)

(丁) 衍生工具(續)

若干金融工具之名義金額旨在提供一個與 確認在財務狀況表中之工具相比的基礎, 但並不顯示該工具之未來現金流量或其現 時之公平值,故並不代表本集團所需面對 之信貸或價格風險。該等衍生工具可因市 場利率、匯率、證券價格及信貸市場狀況 波動,而變為有利(資產)或不利(負債)。 持有之衍生工具之合約或名義金額,及其 有利或不利之程度,能令金融衍生工具資 產及負債之公平總值不時大幅波動。

本集團嚴格控制未平倉衍生合約淨額(即買 賣合約的差額)之金額及期限。於任何時 間,承受信貸風險之金額按有利於本集團 之工具現行公平價值(即公平值為正數之該 等資產)為限,此就衍生工具而言僅佔該等 工具未償還數量之合約或名義金額一小部 份。

3.2.2 減輕風險及控制額度之政策

本集團已就個別借款人或交易對手集團、行業或 國家設定框架管理及控制過度集中之風險。根據 借款人或交易對手集團、行業或國家之既定風險 額度,監察其風險狀況和向信貸委員會定期匯 報。

借款人或交易對手集團之最高風險額度是以資本 額釐定,而行業及國家之額度則與整體信貸組合 規模相對應。所有設定的額度旨在達至更為平衡 的組合。 (Expressed in thousands of Hong Kong dollars)

- 3. Financial risk management (Continued)
- 3.2 Credit risk (Continued)
- 3.2.1 Credit risk measurement (Continued)
 - (d) Derivatives (Continued)

The notional amounts of certain types of financial instruments provide a basis for comparison with instruments recognised on the statement of financial position but do not necessarily indicate the amounts of future cash flows involved or the current fair value of the instruments and, therefore, do not indicate the Group's exposure to credit or price risks. The derivative instruments become favourable (assets) or unfavourable (liabilities) as a result of fluctuations in market interest rates, foreign exchange rates, equity prices and credit market conditions. The aggregate contractual or notional amount of derivative financial instruments on hand, the extent to which instruments are favourable or unfavourable, and thus the aggregate fair values of derivative financial assets and liabilities, can fluctuate significantly from time to time.

The Group maintains strict control limits on net open derivative positions (i.e., the difference between purchase and sale contracts), by both amount and term. At any one time, the amount subject to credit risk is limited to the current fair value of instruments that are favourable to the Group (i.e., assets where their fair values are positive), which in relation to derivatives is only a small fraction of the contract, or notional values used to express the volume of instruments outstanding.

3.2.2 Risk limit control and mitigation policies

The Group has an established framework to manage and control concentrations risk with respect to individual borrower or counterparty group, industry or country. Exposure limits by borrower or counterparty group, industry or country are in place and their exposures are monitored and reported to credit committees regularly.

The large exposure limits to borrower or counterparty groups are capital based while the limits for industry and country are relative to the size of the overall credit portfolio. All these limits aim to achieve a more balanced portfolio.

NOTES TO THE FINANCIAL STATEMENTS

(以港幣千元位列示)

3. 財務風險管理(續)

3.2 信貸風險(續)

3.2.2 減輕風險及控制額度之政策(續)

本集團於適當時,為減低信貸風險,會收取抵押 品作為信貸額的擔保。為控制因衍生工具淨盤而 產生之交易對手信貸風險,本集團限制其衍生工 具買賣對手為核准之財務機構,應用已建立之市 場慣例於信貸支援及抵押品之結算,減低衍生工 具對手之信貸風險。本集團信貸委員會參考個別 對手之財務能力及信貸評價,審批個別財務機構 之包括其於衍生工具之市值額度信貸總額。認可 之抵押品類別及其特性,及各類信貸與資產比率 皆設定於信貸政策內。訂立可強制性的法律條款 可讓本集團對抵押品、擔保物或其他為增強信貸 所提供的保障進行直接、不可撤銷及無條的索 償。

所有信貸決定,無論有否收取抵押品,皆取決於 客戶或交易對手的信貸資料、現金流量情況及其 還款能力。

(甲) 貸款及墊款

本集團對特定類別抵押品能否用作擔保貸 款及墊款的可受性提供指引。主要抵押品 類別為:

- 抵押物業;
- 抵押業務資產如房產、存貨及應收 賬;
- 抵押金融工具如債務證券和股票;及
- 抵押存款。

此外,當本集團察覺到與交易對手有關之 個別貸款及墊款出現減值跡象時,會適當 地要求其提供額外抵押品以降低信貸損 失。 (Expressed in thousands of Hong Kong dollars)

- 3. Financial risk management (Continued)
- 3.2 Credit risk (Continued)

3.2.2 Risk limit control and mitigation policies (Continued)

To mitigate credit risk and where appropriate, the Group will obtain collateral to support the credit facility granted. To control credit risk exposure to counterparty arising from derivative positions, the Group limits its derivative dealings with approved financial institutions, and uses established market practices on credit support and collateral settlement to reduce credit risk exposure to derivative counterparties. Overall credit risk limit for individual financial institution counterparty, including valuation limit for derivatives, is approved by the Group Credit Committee with reference to the financial strength and credit rating of individual counterparty. The acceptable types of collateral and their characteristics are established within the credit policies, as are the respective margins of finance. Enforceable legal documentation establishes the Group's direct, irrevocable and unconditional recourse to any collateral, security or other credit enhancements provided.

Irrespective of whether collateral is taken, all credit decisions are based upon the customer's or counterparty's credit profile, cashflow position and ability to repay.

(a) Loans and advances

The Group has guidelines on the acceptability of specific classes of collateral for securing loans and advances. The principal collateral types are:

- Mortgages over properties;
- Charges over business assets such as premises, inventory and accounts receivable;
- Charges over financial instruments such as debt securities and equities; and
- Charge over deposits.

In addition, in order to minimise credit loss, the Group will, where possible, seek additional collateral from the counterparty as soon as impairment indicators are noticed on relevant individual loans and advances.

NOTES TO THE FINANCIAL STATEMENTS

(以港幣千元位列示)

3. 財務風險管理(續)

- 3.2 信貸風險(續)
- 3.2.2 減輕風險及控制額度之政策(續)

(乙) 債務證券

除受金融工具組合擔保資產抵押證券及同 類工具外,債務證券及國庫債券普遍為無 抵押。

(丙)衍生工具

由於所有衍生工具買賣的交易對手均為金 融機構,其風險管理為對金融機構之信貸 風險控制及監控程序管理之一部份,包括 信貸控制如設定價值風險之獨立限額、每 日結算限額及對個別交易對手進行定期信 貸評估。此外,本集團為了遵循於違約事 件或提前終止合約之標準市場常規淨額平 倉安排,要求所有衍生合約之交易對手簽 訂國際掉期及衍生合約協會協議。

本集團亦安排特定交易對手提供抵押,藉 以減低對該等交易對手無抵押衍生品的風 險。

3.2.3 減值及撥備政策

對編製財務報告而言,信貸、證券及衍生工具之 減值準備是根據報告期末存在的客觀減值證據而 確認(見附註2.7)。

下述為按香港會計準則第**39**號而判斷是否存在減 值之客觀證據的評核標準:

- 逾期償付本金或利息之狀況;
- 借款人陷於現金流困境(如:股本對債務比 率、銷售之淨收益百分率);
- 違反貸款契約或條款;
- 開始破產程序;
- 借款人之競爭能力惡化;及
- 抵押品價值下降。

(Expressed in thousands of Hong Kong dollars)

- 3. Financial risk management (Continued)
- 3.2 Credit risk (Continued)
- 3.2.2 Risk limit control and mitigation policies (Continued)
 - (b) Debt securities

Debt securities and treasury bills are generally unsecured, with the exception of asset-backed securities and similar instruments, which are secured by portfolios of financial instruments.

(c) Derivatives

Since all counterparties for derivatives trading are financial institutions, the risk is managed as part of the credit risk control and monitoring process in respect of financial institutions including credit controls such as setting individual limit for valuation risk, daily settlement limits and performing periodic credit assessment for individual counterparty. Moreover, the Group requires all derivative contract counterparties to enter into International Swaps and Derivatives Association ("ISDA") Agreement in order to follow the standardised market practice of close-out netting arrangement in the event of default or early termination.

Collateral arrangements with selected counterparties are also in place to limit our unsecured derivative exposures to these counterparties.

3.2.3 Impairment and provisioning policies

Impairment allowances are recognised for loans, securities and derivative exposures which have objective evidence of impairment at the end of the reporting period for financial reporting purposes (see Note 2.7).

In determining whether objective evidence of impairment exists under HKAS 39, the following criteria are assessed:

- Delinquency in contractual payments of principal or interest;
- Cash flow difficulties experienced by the borrower (e.g. equity to debt ratio, net income percentage of sales);
- Breach of loan covenants or conditions;
- Initiation of bankruptcy proceedings;
- Deterioration of the borrower's competitive position; and
- Deterioration in the value of collateral.

NOTES TO THE FINANCIAL STATEMENTS

(以港幣千元位列示)

3. 財務風險管理(續)

3.2 信貸風險(續)

3.2.3 減值及撥備政策(續)

本集團之政策規定最少每年一次,或當個別情況 需要多次評估個別高於重要性界線之金融資產。 所有個別重大賬戶之個別減值準備乃按個別基準 評估其於報告期末涉及之損失而評定。評估普遍 包含就該個別賬戶所持之抵押品(包括重新確認 對其可執行性)及預計收入和其抵押品的變現能 力。

綜合評估減值準備為(一)個別低於重要性水平之 同類資產組合;及(二)個別評估但未有個別減值 之資產作出。

下表分別列示本集團資產負債表內貸款及墊款三 種主要內部評級組別之百分比以及其資產負債表 內及外之相關減值準備(個別評估及綜合評估)的 覆蓋率。 (Expressed in thousands of Hong Kong dollars)

3. Financial risk management (Continued)

3.2 Credit risk (Continued)

3.2.3 Impairment and provisioning policies (Continued)

The Group's policy requires the review of individual financial assets that are above pre-set thresholds at least annually or more regularly when individual circumstances warrant. Individual impairment allowances on all individually significant accounts are determined by an evaluation of the incurred loss at the end of the reporting period on a case-by-case basis. The assessment normally encompasses collateral held (including re-confirmation of its enforceability) and the anticipated receipts from liquidating collaterals for that individual account.

Collectively assessed impairment allowances are provided for: (i) portfolios of homogenous assets that are individually below materiality thresholds; and (ii) assets that are individually assessed but do not have individual impairment.

The table below shows the percentage of the Group's on-balance sheet items relating to loans and advances and the associated impairment allowances (both individually and collectively assessed) covering onand off-balance sheet amounts for each of the three broad internal rating classes.

		二零	一一年	二零一零年		
		20	2011		2010	
			減值準備		減值準備	
			佔貸款餘額		佔貸款餘額	
			百分比		百分比	
		貸款及墊款	Impairment	貸款及墊款	Impairment	
		百分比	allowance	百分比	allowance	
		Loans and	as a % of	Loans and	as a % of	
集團	Group	advances	loan balance	advances	loan balance	
		%	%	%	%	
組別	Class					
1 – 正常	1 – pass	98.9	0.2	99.2	0.3	
2 – 特別關注	2 – special mention	0.4	10.5	0.2	13.5	
3-次級或以下	3 - sub-standard or below	0.7	37.9	0.6	28.8	
		100.0		100.0		

NOTES TO THE FINANCIAL STATEMENTS

(以港幣千元位列示)

3. 財務風險管理(續)

3.2 信貸風險(續)

3.2.3 減值及撥備政策(續)

有關本集團之商業銀行業務之信貸評分等級概括 地分類如下:

第一組別「正常」包含本集團內部貸款評級系統中 之第一至第九級,代表借款人現時如期償付及對 其可全數付還利息和貸款本金之能力並不置疑。

第二組別「特別關注」包含本集團內部貸款評級系 統中之第十級,代表借款人正陷於困境,及倘不 能遏制其貸款素質惡化,則可能令本集團招致信 貸損失。

第三組別「次級或以下」包含本集團內部貸款評級 系統中之第十一至第十三級,代表借款人正展露 明顯能危及付還之困難,或不可能全數收回且本 集團經考慮扣除出售費用之抵押品公平值後,預 期須承受本金及/或利息損失之貸款,又或許該 貸款經耗盡所有追收方案後被確認為無法收回。 (Expressed in thousands of Hong Kong dollars)

- 3. Financial risk management (Continued)
- 3.2 Credit risk (Continued)

3.2.3 Impairment and provisioning policies (Continued)

As far as the commercial banking business of the Group is concerned, the credit ratings are broadly categorised as follows:

Class 1 "pass", which covers Grade 1 to 9 of the Group's internal loan grading system, represents loans for which borrowers are current in meeting commitments and for which the full repayment of interest and principal is not in doubt.

Class 2 "special mention", which covers Grade 10 of the Group's internal loan grading system, represents loans with which borrowers are experiencing difficulties and which may lead to credit losses to the Group if the deterioration in loan quality cannot be contained.

Class 3 "sub-standard or below", which covers Grade 11 to 13 of the Group's internal loan grading system, represents loans in which borrowers are displaying a definable weakness that is likely to jeopardise repayment; or collection in full is improbable and the Group expects to sustain a loss of principal and/or interest, taking into account the fair value of collateral less cost to sell; or loans that are considered uncollectible after all collection options have been exhausted.

NOTES TO THE FINANCIAL STATEMENTS

(以港幣千元位列示)

(Expressed in thousands of Hong Kong dollars)

- 3. 財務風險管理(續)
- 3.2 信貸風險(續)
- 3.2.4 未計入持有之抵押品或其他信貸提昇 前之最高信貸風險值

3. Financial risk management (Continued)

3.2 Credit risk (Continued)

^{3.2.4} Maximum exposure to credit risk before collateral held or other credit enhancements

集團	Group	二零一一年 2011	二零一零年 2010
有關資產負債表內資產之信貸風險值如下:	Credit risk exposures relating to on-balance sheet assets are as follov	vs:	
現金及在銀行的結餘	Cash and balances with banks	11,904,817	8,741,123
在銀行的存款	Placements with banks	5,164,914	3,249,320
持作買賣用途的證券	Trading securities	5,406,176	5,362,955
指定以公平值計量且其變動	Financial assets designated at fair	5,400,170	5,502,555
計入損益的金融資產	value through profit or loss	8,776	1,377
衍生金融工具	Derivative financial instruments	639,631	624,214
客戶貸款及墊款	Loans and advances to customers	000,001	024,214
個人貸款	Loans to individuals		
- 信用卡	- Credit cards	4,261,547	3,793,409
- 按揭貸款	– Mortgages	23,017,708	21,904,593
- 其他	– Others	4,338,395	3,945,998
企業貸款	Loans to corporate entities	1,000,000	0,010,000
- 有期貸款	– Term loans	22,231,984	17,630,333
- 按揭貸款	– Mortgages	11,132,055	10,523,436
- 貿易融資	- Trade finance	6,990,330	4,548,252
_ 其他	– Others	10,662,014	10,402,967
其他資產	Other assets	2,711,680	2,024,277
包括在貸款及應收款項類別之	Investments in securities included in		
證券投資	the loans and receivables category	6,899,300	7,795,981
可供出售證券	Available-for-sale securities		
- 債務證券	- debt securities	16,940,749	17,016,978
持至到期證券	Held-to-maturity securities	8,171,987	8,876,572
		140,482,063	126,441,785
有關資產負債表外項目之信貸風險值如下:	Credit risk exposures relating to off-balance sheet items are as follow	s:	
財務擔保及其他信貸相關之或然負債	Financial guarantees and other credit		
	related contingent liabilities	2,491,029	1,298,710
貸款承擔及其他信貸相關之承擔	Loan commitments and other credit related commitments	EA 205 710	50 602 000
		54,285,718	50,692,990
		56,776,747	51,991,700
十二月三十一日	At 31 December	197,258,810	178,433,485

上表列示本集團於二零一一年及二零一零年十二 月三十一日在一種較差情況下的可能方案。該方 案為未計入持有之抵押品或其他信貸提昇前之信 貸風險。 The above table represents a worse case scenario of credit risk exposure to the Group at 31 December 2011 and 2010, without taking into account of any collateral held or other credit enhancements attached.

NOTES TO THE FINANCIAL STATEMENTS

(以港幣千元位列示)

(Expressed in thousands of Hong Kong dollars)

- 3. 財務風險管理(續)
- 3.2 信貸風險(續)
- 3.2.4 未計入持有之抵押品或其他信貸提昇 前之最高信貸風險值(續)

確認在資產及負債表內之金融資產之最高信貸風 險值為其賬面值。就或然負債而言,其最高信貸 風險值為本集團在該工具被行使時須支付之最高 金額。就未提取信貸而言,其最高信貸風險值為 授予客戶之未提取信貸融資總額。

本集團根據《銀行業(披露)規則》之規定對本集團 涉及之信貸風險按最終債務人出現違約時之預計 信貸風險總額計量並作出披露。

本集團之信貸表現可參考下列所述作進一步評 估:

- 貸款及墊款組合中8%被分類在內部評級系統中最高之三個等級內(二零一零年: 6%);
- 組合中之最大分類之按揭貸款乃有抵押品 之借貸;
- 貸款及墊款組合中98%為無逾期及無個別 減值(二零一零年:98%);
- 個別或綜合減值之客戶貸款及墊款佔客戶貸款及墊款總額的0.5%(二零一零年:
 0.3%);及
- 債務證券及其他庫券投資中67%(二零一零 年:66%)最少達A-信貸級別。

3. Financial risk management (Continued)

3.2 Credit risk (Continued)

3.2.4 Maximum exposure to credit risk before collateral held or other credit enhancements (Continued)

The maximum exposure to credit risk for financial assets recognised on the statement of assets and liabilities is the carrying amount. For contingent liabilities, the maximum exposure to credit risk is the maximum amount the Group would have to pay if the instrument is called upon. For undrawn facilities, the maximum exposure to credit risk is the full amount of the undrawn credit facilities granted to customers.

The Group's exposures to credit risk, measured using the expected gross credit exposures that will arise upon a default of the end obligor, are shown in the disclosures required under the Banking (Disclosure) Rules.

The results of credit performance of the Group can be further assessed with reference to the following:

- 8% of the loans and advances portfolio are categorised in the top three grades of the internal rating system (2010: 6%);
- Mortgage loans, which represent the biggest group in the portfolio, are backed by collateral;
- 98% of the loans and advances portfolio are considered to be neither past due nor individually impaired (2010: 98%);
- Loans and advances to customers that are either individually or collectively impaired constituted 0.5% (2010: 0.3%) of the total loans and advances to customers; and
- 67% (2010: 66%) of the investments in debt securities and other bills have at least an A- credit rating.

NOTES TO THE FINANCIAL STATEMENTS

(以港幣千元位列示)

(Expressed in thousands of Hong Kong dollars)

3.	財務風險管理 (續)	3.	Financial risk management (Continued)
3.2	信貸風險 (續)	3.2	Credit risk (Continued)
3.2.5	貸款及墊款	3.2.5	5 Loans and advances
貸款	及墊款概述如下:	Loar	is and advances to customers are summarised as follows:

		二零一一年	二零一零年
集團	Group	2011	2010
無逾期及無個別減值	Neither past due nor individually		
	impaired	81,079,678	71,656,605
逾期但未個別減值	Past due but not individually impaired	1,182,323	923,122
個別減值	Individually impaired	372,032	169,261
總額	Gross	82,634,033	72,748,988
減:減值準備	Less: allowance for impairment	(384,214)	(395,098)
淨額	Net	82,249,819	72,353,890
		二零一一年	二零一零年
集團	Group	2011	2010
減值貸款及墊款	Impaired loans and advances		
- 個別減值(註甲)	 Individually impaired (Note (a)) 	372,032	169,261
- 綜合減值(註乙)	- Collectively impaired (Note (b))	13,652	13,181
		385,684	182,442
減值準備	Impairment allowances made		
- 個別評估(註丙)	 Individually assessed (Note (c)) 	(190,220)	(91,405)
- 綜合評估(註乙)	 Collectively assessed (Note (b)) 	(12,392)	(12,554)
		(202,612)	(103,959)
		183,072	78,483
持有抵押品公平值*	Fair value of collaterals held*	213,682	84,547
減值貸款及墊款佔客戶貸款	Impaired loans and advances as a % of		
及墊款總額之百分比	total loans and advances to customers	0.47%	0.25%
* 抵押品公平值乃根據抵押品市值及貸款未償還結	* Eair value of collateral is determined as	the lower of the	market value of

* 抵押品公平值乃根據抵押品市值及貸款未償還結 餘,兩者中較低值釐定。 Fair value of collateral is determined as the lower of the market value of collateral and outstanding loan balance.

NOTES TO THE FINANCIAL STATEMENTS

(以港幣千元位列示)

- 3. 財務風險管理(續)
- 3.2 信貸風險(續)

3.2.5 貸款及墊款(續)

- 註:
- 甲. 個別減值貸款乃該等自初始確認為資產後發生了 一件或多件能確定其減值的客觀證據事項(「損 失事件」)的貸款,而該損失事件對該貸款之預計 未來現金流量造成影響,並能可靠地估量。
- 乙. 綜合減值貸款及墊款指該等以綜合基準作減值評 估的無抵押及於呈報日已逾期未償還超過九十天 之貸款及墊款。該等於上述呈列之減值貸款綜合 減值準備乃整體綜合減值準備的一部份。
- 丙. 以上個別減值準備已考慮有關貸款於十二月三十 一日時之抵押品價值。

貸款及墊款之減值準備總額為384,214,000港元 (二零一零年:395,098,000港元),包括對個別減 值貸款之準備190,220,000港元(二零一零年: 91,405,000港元)及對按綜合基準評估的貸款之綜 合準備193,994,000港元(二零一零年: 303,693,000港元)。附註25提供更多為客戶貸款 及墊款及其他賬目作出之減值準備資料。 (Expressed in thousands of Hong Kong dollars)

- 3. Financial risk management (Continued)
- 3.2 Credit risk (Continued)
- 3.2.5 Loans and advances (Continued)

Note:

- (a) Individually impaired loans are defined as those loans having objective evidence of impairment as a result of one or more events that occurred after the initial recognition of the asset (a "loss event") and that loss event has an impact on the estimated cash flows of the loans that can be reliably estimated.
- (b) Collectively impaired loans and advances refer to those unsecured loans and advances assessed for impairment on a collective basis and which have become overdue for more than 90 days as at the reporting date. The collective impairment allowance for these impaired loans, which is a part of the overall collective impairment allowances, is shown above.
- (c) The above individual impairment allowances were made after taking into account the value of collaterals in respect of such advances as at 31 December.

The total impairment allowance for loans and advances is HK\$384,214,000 (2010: HK\$395,098,000), comprising an allowance of HK\$190,220,000 (2010: HK\$91,405,000) for the individually impaired loans and a collective allowance of HK\$193,994,000 (2010: HK\$303,693,000) provided on loans assessed on a collective basis. Further information on the impairment allowances maintained for each of loans and advances to customers, and other accounts is provided in Note 25.

NOTES TO THE FINANCIAL STATEMENTS

(以港幣千元位列示)

(Expressed in thousands of Hong Kong dollars)

- 3. 財務風險管理(續)
- 3.2 信貸風險(續)
- 3.2.5 貸款及墊款(續)
 - (甲) 無逾期及無個別減值之貸款及墊款

貸款及墊款組合中信貸素質為無逾期及無 個別減值乃一般根據附註3.2.3提及的三大 等級作出評估。

- 3. Financial risk management (Continued)
- 3.2 Credit risk (Continued)
- 3.2.5 Loans and advances (Continued)
 - (a) Loans and advances neither past due nor individually impaired

The credit quality of the portfolio of loans and advances that were neither past due nor individually impaired is normally assessed based on the three broad gradings mentioned in Note 3.2.3.

	個人(零售客戶)			企業				客戶貸款及	
		Individ	ual (retail custo	mers)		Corporat	e entities		墊款總額
集團		信用卡					貿易融資		Total loans
二零一一年	Group	Credit	按揭貸款	其他	有期貸款	按揭貸款	Trade	其他	and advances
十二月三十一日	At 31 December 2011	cards	Mortgages	Others	Term loans	Mortgages	finance	Others	to customers
組別:	Class:								
1 – 正常	1 – pass	4,213,274	22,688,999	4,258,910	22,134,333	10,987,030	6,938,992	9,830,109	81,051,647
2-特別關注	2 - special mention	-	-	-	-	13,376	-	5,428	18,804
3-次級或以下	3 - sub-standard or below		367			8,158		702	9,227
合計	Total	4,213,274	22,689,366	4,258,910	22,134,333	11,008,564	6,938,992	9,836,239	81,079,678

		個人(零售客戶)			企業				客戶貸款及	
		Individ	lual (retail custor	mers)		Corporate	e entities		墊款總額	
集團		信用卡					貿易融資		Total loans	
二零一零年	Group	Credit	按揭貸款	其他	有期貸款	按揭貸款	Trade	其他	and advances	
十二月三十一日	At 31 December 2010	cards	Mortgages	Others	Term loans	Mortgages	finance	Others	to customers	
組別:	Class:									
1 – 正常	1 – pass	3,754,232	21,635,787	3,872,978	17,611,655	10,372,125	4,482,590	9,831,323	71,560,690	
2-特別關注	2 - special mention	-	-	-	3,000	31,093	23,349	13,405	70,847	
3-次級或以下	3 - sub-standard or below		2,345			14,458		8,265	25,068	
合計	Total	3,754,232	21,638,132	3,872,978	17,614,655	10,417,676	4,505,939	9,852,993	71,656,605	

在次級或以下組別之按揭貸款經考慮其抵 押品之回收值後被評定為未減值。 Mortgage loans in the sub-standard or below class were assessed as not impaired after taking into consideration the value and recovery of collaterals.

NOTES TO THE FINANCIAL STATEMENTS

3.

(以港幣千元位列示)

(Expressed in thousands of Hong Kong dollars)

3. 財務風險管理(續)

Financial risk management (Continued)

- 3.2 信貸風險(續)
- 3.2.5 貸款及墊款 (續)
 - (乙)逾期但未減值之貸款及墊款
- 3.2 Credit risk (Continued)
- 3.2.5 Loans and advances (Continued)

(b) Loans and advances past due but not impaired

		個人(零售客戶)			企業				客戶貸款及
	_	Individual (retail customer		ners)			orate entities		
		信用卡			有期貸款		貿易融資		Total loans
集團	Group	Credit	按揭貸款	其他	Term	按揭貸款	Trade		and advances
二零一一年十二月三十一日 	At 31 December 2011	cards	Mortgages	Others	loans	Mortgages	finance	Others	to customers
逾期一個月或以下	Past due up to 1 month	31,027	283,660	58,676	66,068	122,699	22,031	440,047	1,024,208
逾期一個月以上至三個月	Past due more than 1 month								
	and up to 3 months	8,584	35,061	15,597	-	-	570	50,772	110,584
逾期三個月以上至六個月	Past due more than 3 months								
	and up to 6 months	5,735	282	2,604	-	-	6,401	5,480	20,502
逾期六個月以上	Past due more than 6 months	2,927	712	782			6,242	16,366	27,029
合計	Total _	48,273	319,715	77,659	66,068	122,699	35,244	512,665	1,182,323
持有抵押品之公平值*	Fair value of collaterals*	-	319,483	7,688	4,405	122,670	18,539	444,305	917,090
	_		 個人(零售客戶)						客戶貸款及
			画八(冬日春)) lual (retail custom	oral		⊥⊥ : Corporate			47 頁 秋 反 墊 款 總 額
	-	信用卡	iuai (ietaii custoiii	615)	有期貸款	Corporate	g 留易融資		型水総領 Total loans
集團	Creation		按揭貸款	其他		按揭貸款		其他	
朱巒 二零一零年十二月三十一日	Group	Credit			Term		Trade		and advances
&&+T_J_T_T	At 31 December 2010	cards	Mortgages	Others	loans	Mortgages	finance	Others	to customers
逾期一個月或以下	Past due up to 1 month	21,398	237,887	53,708	-	97,148	13,810	350,783	774,734
逾期一個月以上至三個月	Past due more than 1 month								
	and up to 3 months	10,265	16,301	14,135	-	3,564	1,124	45,921	91,310
逾期三個月以上至六個月	Past due more than 3 months								
	and up to 6 months	5,097	893	3,016	-	156	368	7,775	17,305
逾期六個月以上	Past due more than 6 months	2,417		782				36,574	39,773
合計	Total –	39,177	255,081	71,641		100,868	15,302	441,053	923,122
持有抵押品之公平值*	Fair value of collaterals*	-	254,931	1,635	_	100,165	5,737	392,153	754,621

*

* 抵押品之公平值乃根據抵押品市值及貸款
 未償還結餘,兩者中較低者而定。

Fair value of collateral is determined as the lower of the market value of collateral and outstanding loan balance.

初始確認貸款及墊款時,相關抵押品之公 平值乃依據其評估有關資產之估值方法而 定。隨後期間,該抵押品之公平值乃參考 市場價格或同類資產指數而更新。 Upon initial recognition of loans and advances, the associated collateral is valued based on valuation techniques for the particular assets. In subsequent periods, the fair value of such collateral is updated by reference to market price or indexes of similar assets.

NOTES TO THE FINANCIAL STATEMENTS

(以港幣千元位列示)

(Expressed in thousands of Hong Kong dollars)

- 3. 財務風險管理(續)
- 3.2 信貸風險(續)
- 3.2.5 貸款及墊款(續)
 - (丙) 個別減值之客戶貸款及墊款

本集團未計入來自所持抵押品之現金流前之 個別減值客戶貸款及墊款為372,032,000港 元(二零一零年:169,261,000港元)。

個別減值貸款及墊款之總額及本集團所持 作擔保之相關抵押品公平值按類別分析如 下: 3. Financial risk management (Continued)

- 3.2 Credit risk (Continued)
- 3.2.5 Loans and advances (Continued)
 - (c) Loans and advances to customers individually impaired

The individually impaired loans and advances to customers of the Group before taking into consideration the cash flows from collateral held is HK\$372,032,000 (2010: HK\$169,261,000).

The analysis of the gross amount of individually impaired loans and advances by class, along with the fair value of the related collateral held by the Group as security, is as follows:

试店淮借

									减值凖備
		個人(零售	[客戶)		企業	ξ.			一 個別評估
		Individual (retai	I customers)		Corporate	entities			Impairment
						貿易融資			allowances-
集團	Group	按揭貸款	其他	有期貸款	按揭貸款	Trade	其他	合計	individual
二零一一年十二月三十一日	At 31 December 2011	Mortgages	Others	Term loans	Mortgages	finance	Others	Total	assessment
個別減值貸款	Individually impaired loans	8,627	1,826	31,583	792	16,094	313,110	372,032	190,220
持有抵押品之公平值*	Fair value of collaterals*	8,504		8,065	780	3,122	193,211	213,682	
									減值準備
		個人(零售	客戶)		企業	ξ.			— 個別評估
		Individual (retai	l customers)		Corporate	entities			Impairment
				有期貸款		貿易融資			allowances-
集團	Group	按揭貸款	其他	Term	按揭貸款	Trade	其他	合計	individual
二零一零年十二月三十一日 	At 31 December 2010	Mortgages	Others	loans	Mortgages	finance	Others	Total	assessment
個別減值貸款	Individually impaired loans	11,380	1,379	15,678	4,892	27,011	108,921	169,261	91,405
持有抵押品之公平值*	Fair value of collaterals*	10,881		11,431	3,362	7,663	51,210	84,547	

* 抵押品之公平值乃根據抵押品市值及貸款 未償還結餘,兩者中較低者而定。 Fair value of collateral is determined as the lower of the market value of collateral and outstanding loan balance.

NOTES TO THE FINANCIAL STATEMENTS

(以港幣千元位列示)

(Expressed in thousands of Hong Kong dollars)

- 3. 財務風險管理(續)
- 3.2 信貸風險(續)
- 3.2.5 貸款及墊款 (續)
 - (丁)逾期三個月以上之貸款及墊款
 - (i) 逾期未償還貸款總額

- 3. Financial risk management (Continued)
- 3.2 Credit risk (Continued)
- 3.2.5 Loans and advances (Continued)
 - (d) Loans and advances overdue for more than 3 months
 - (i) Gross amount of overdue loans

			-	一一年		二零一零	年
			2 逾期未償還	011	谕甘	2010 月未償還	
			貸款總額			家總額	
			Gross			Gross	
			amount of			nount of	佔總額
÷ –			overdue			overdue	百分比
集團 ————————————————————	Group		loans	% of to	otal	loans	% of total
未償還客戶貸款	Gross advances to custom						
總額,逾期:	which have been overdu	e for:					
- 三個月以上至六個月	 six months or less but 						
- 六個月以上至一年	over three months		49,794	(0.06	69,776	0.10
一 八個月以上主一千	 one year or less but over six months 		254,138	().30	22,615	0.03
- 一年以上	- over one year	_	78,912			116,304	0.16
			382,844	().46	208,695	0.29
(ii) 逾期未償還貸款及 所持抵押品值	墊款之減值準備及		lue of collate erdue loans			ent allowand	es against
		貸款及墊款	、 抵押品				減值準備
		<u>員</u> 新反型利 未償還數額		抵押品	抵押品	其他信貸	一個別評估
					未能承擔部份		Impairment
		amount o	•	Portion	Portion		allowances-
集團	Group	loans and		covered	not covered		individually
二零一一年十二月三十一日	At 31 December 2011	advances	s collateral	by collateral	by collateral	mitigation	assessed
~~~~~~~~~~~~~~~~~~~~~~~~~~~~~~~~~~~~~~							
逾期未償還客戶貸款及墊款	Overdue loans and advances	000.04	000.045	005 000	4 47 540		470.057
	to customers	382,844	4 320,045	235,326	147,518		173,957
		貸款及墊款	、 抵押品				減值準備
		未償還數額		抵押品	抵押品	其他信貸	— 個別評估
		Outstanding	g Current	所承擔部份	未能承擔部份	風險減輕措施	Impairment

集團 二零一零年十二月三十一日 —————————————————————	Group At 31 December 2010	loans and advances	value of collateral	covered by collateral	not covered by collateral	credit risk mitigation	individually assessed
逾期未償還客戶貸款及墊款	Overdue loans and advances to customers	208,695	185,117	129,463	79,232		71,569

所持抵押品主要為抵押存款及按揭物業。

Collateral held mainly represented pledged deposits and mortgage over properties.

### **NOTES TO THE FINANCIAL STATEMENTS**

(以港幣千元位列示)

#### (Expressed in thousands of Hong Kong dollars)

Financial risk management (Continued)

- 3. 財務風險管理(續)
- 3.2 信貸風險(續)
- 3.2.5 貸款及墊款(續)

- 3.2 Credit risk (Continued)
- 3.2.5 Loans and advances (Continued)
- (戊) 經重組貸款(已扣除包含於上述呈列 之逾期未償還貸款之數額)
- (e) Rescheduled advances net of amounts included in overdue advances shown above

		二零一一年	佔總額百分比	二零一零年	佔總額百分比
集團	Group	2011	% of total	2010	% of total
客戶貸款	Advances to customers	169,644	0.21	198,105	0.27
減值準備	Impairment allowances	900		6,812	

3.

#### 3.2.6 收回抵押品

#### 3.2.6 Repossessed collateral

於年末持有之收回抵押品如下:

Repossessed collateral held at the year-end is as follows:

		二零一一年	二零一零年
集團	Group	2011	2010
資產性質	Nature of assets		
收回物業	Repossessed properties	19,400	5,820
其他	Others	5,804	2,695
		25,204	8,515

收回抵押品按可行情況盡快出售,實收款項用以 減低有關之借款人未償還債務。 Repossessed collaterals are sold as soon as practicable with the proceeds used to reduce the outstanding indebtedness of the borrowers concerned.

### **NOTES TO THE FINANCIAL STATEMENTS**

(以港幣千元位列示)

#### (Expressed in thousands of Hong Kong dollars)

- 3. 財務風險管理(續)
- 3.2 信貸風險(續)
- 3.2.7 債務證券
  - (甲) 按評級機構指定之評級分析

下表列示於二零一一年及二零一零年十二 月三十一日按評級機構指定之評級分析之 債務證券。

- 3. Financial risk management (Continued)
- 3.2 Credit risk (Continued)
- 3.2.7 Debt securities

(a) Analysis by rating agency designation

The table below presents an analysis of debt securities by rating agency designation at 31 December 2011 and 2010.

集團 二零一一年 十二月三十一日	Group At 31 December 2011	持作買賣 用途資產 Trading assets	指定以 公平值計量 Designated at fair value	可供出售投資 Available- for-sale investments	持至到期投資 Held-to- maturity investments	貸款及 應收款項 Loans and receivables	合計 Total
AAA	AAA	90,285	-	1,203,138	109,620	-	1,403,043
AA-至AA+	AA- to AA+	5,315,729	-	7,476,517	479,430	-	13,271,676
A-至A+	A– to A+	162	-	6,362,918	3,063,753	806,708	10,233,541
有評級但低於A-	Rated but lower than A-	-	8,692	1,428,789	2,633,749	5,960,616	10,031,846
未有評級	Unrated		84	469,387	1,885,435	131,976	2,486,882
合計	Total	5,406,176	8,776	16,940,749	8,171,987	6,899,300	37,426,988
			指定以				
		持作買賣	公平值計量	可供出售投資	持至到期投資	貸款及	
集團		用途資產	Designated	Available-	Held-to-	應收款項	
二零一零年	Group	Trading	at fair	for-sale	maturity	Loans and	合計
十二月三十一日	At 31 December 2010	assets	value	investments	investments	receivables	Total
AAA	AAA	213	-	1,175,020	110,322	-	1,285,555
AA-至AA+	AA- to AA+	5,358,159	-	10,401,945	546,994	-	16,307,098
A-至A+	A– to A+	1,047	-	3,811,988	3,505,631	1,134,368	8,453,034
有評級但低於A-	Rated but lower than A-	-	1,142	1,326,419	2,990,868	6,163,893	10,482,322
未有評級	Unrated	3,536	235	301,606	1,722,757	497,720	2,525,854
合計	Total	5,362,955	1,377	17,016,978	8,876,572	7,795,981	39,053,863

### **NOTES TO THE FINANCIAL STATEMENTS**

(以港幣千元位列示)

#### (Expressed in thousands of Hong Kong dollars)

- 3. 財務風險管理(續)
- 3.2 信貸風險(續)
- 3.2.7 債務證券 (續)
  - (乙) 按逾期情况分析

於初始確認時分類為貸款及應收款項之證 券投資,於確認時及十二月三十一日為逾 期如下表所示:

### 3. Financial risk management (Continued)

- 3.2 Credit risk (Continued)
- 3.2.7 Debt securities (Continued)
  - (b) Analysis by overdue period

Investments in securities which were classified as loans and receivables upon initial recognition, and were overdue at the time of recognition, and which remain overdue as at 31 December as shown below:

		二零一一年	二零一零年
		2011	2010
於初始確認時分類為貸款及	Investments in securities classified as		
應收款項之證券投資	loans and receivables upon		
	initial recognition		
逾期	Overdue for		
——年以上	- over one year	59,441	426,044
於初始確認時分類為貸款及應收款項之證	The entire portfolio of investments	in securities clas	sified as loans

券投資組合金額已按考慮到上述逾期情況 後之價值在財務狀況表確認。 The entire portfolio of investments in securities classified as loans and receivables upon initial recognition was recognised in the statement of financial position at a value after taking into account the above overdue status.

### **NOTES TO THE FINANCIAL STATEMENTS**

3.

(以港幣千元位列示)

#### (Expressed in thousands of Hong Kong dollars)

- 3. 財務風險管理(續)
- 3.2 信貸風險(續)
- 3.2.8 附帶有信貸風險之金融資產之風險集 中程度

(甲) 區域

客戶貸款之區域分析乃根據已考慮風險轉 移後之交易對手所在地分類。一般而言, 當貸款的擔保方處於與交易對手不同之區 域時,風險將被轉移。 3.2 Credit risk (Continued)

Financial risk management (Continued)

3.2.8 Concentration of risks of financial assets with credit risk exposure

#### (a) Geographical sectors

Advances to customers by geographical area are classified according to the location of the counterparties after taking into account the transfer of risk. In general, risk transfer applies when an advance is guaranteed by a party located in an area which is different from that of the counterparty.

下表為客戶貸款總額按區域分析。

The following table analyses gross advances to customers by geographical area.

		二零一一年 十二月三十一日 -	二零一零年 +-月=+-日
		As at	As at
		31 Dec 2011	31 Dec 2010
客戶貸款總額	Gross advances to customers		
一香港	– Hong Kong	66,944,541	61,040,284
一中國	– China	6,927,228	3,859,451
一澳門	– Macau	7,585,300	6,699,625
一其他	- Others	1,176,964	1,149,628
		82,634,033	72,748,988

### **NOTES TO THE FINANCIAL STATEMENTS**

(以港幣千元位列示)

#### (Expressed in thousands of Hong Kong dollars)

- 3. 財務風險管理(續)
- 3.2 信貸風險(續)
- 3.2.8 附帶有信貸風險之金融資產之風險集 中程度(續)
  - (甲) 區域(續)

下表為本集團有關貸款及墊款,證券投資 及在銀行的結餘和存款之跨境債權分析。

- 3. Financial risk management (Continued)
- 3.2 Credit risk (Continued)
- 3.2.8 Concentration of risks of financial assets with credit risk exposure (Continued)
  - (a) Geographical sectors (Continued)

The following table analyses the cross-border claims of the Group in relation to loans and advances, investments in securities, and balances and placements with banks.

	銀行及其他			
		A 44 14 1#		
			++ //L	(41:1)
				總計
In millions of HK\$	institutions	entities	Others	Total
Asia Pacific excluding Hong Kong	19,028	147	12,457	31,632
North and South America	1,393	-	2,776	4,169
Europe	4,581	89	2,228	6,898
	25,002	236	17,461	42,699
	銀行及其他			
	金融機構			
	Banks	公營機構		
	and other	Public		
As at 31 Dec 2010	financial	sector	其他	總計
In millions of HK\$	institutions	entities	Others	Total
Asia Pacific excluding Hong Kong	14,008	93	8,918	23,019
North and South America	313	-	3,120	3,433
Europe	5,040	89	2,813	7,942
	19,361	182	14,851	34,394
	North and South America Europe As at 31 Dec 2010 In millions of HK\$ Asia Pacific excluding Hong Kong North and South America	金融機構 Banks and other financial In millions of HK\$Banks and other financial institutionsAsia Pacific excluding Hong Kong North and South America19,028 1,393 4,581Europe13,923 4,581Europe25,002銀行及其他 金融機構 Banks and otherAs at 31 Dec 2010 In millions of HK\$financial 	金融機構 Banks and other In millions of HK\$公營機構 Public sector entitiesAsia Pacific excluding Hong Kong North and South America19,028 1,393 4,581147 89 - 25,002Europe25,002236 4,581- 8925,002236 236 1- 236 9- 9As at 31 Dec 2010 In millions of HK\$financial financial sector institutions公營機構 80 9- 9Asia Pacific excluding Hong Kong In millions of HK\$14,008 14,00893 93 13 9- 9Asia Pacific excluding Hong Kong North and South America14,008 313 993 9 9- 9	金融機構 Banks公營機構 and otherAs at 31 Dec 2011financial financialsectorAs at 31 Dec 2011financial institutionssectorAsia Pacific excluding Hong Kong North and South America19,028147Lurope1,393-2,776Europe25,00223617,461銀行及其他 金融機構 Banks公營機構 and otherPublicAs at 31 Dec 2010 In millions of HK\$financial institutionssector其他As at 31 Dec 2010 In millions of HK\$14,008938,918Asia Pacific excluding Hong Kong North and South America14,008938,918Asia Pacific excluding Hong Kong14,008938,918North and South America313-3,120Europe5,040892,813-

上述跨境債權資料是在顧及風險的轉移 後,根據交易對手的所在地而披露與對外 地交易對手最終面對的風險。一般而言, 若交易對手的債權是由在不同國家的另一 方擔保,或履行債權是一間銀行的海外分 行,而其總部是處於不同的國家,才會確 認風險由一國家轉移至另一國家。 The above information of cross-border claims discloses exposures to foreign counterparties on which the ultimate risk lies, and is derived according to the location of the counterparties after taking into account any transfer of risk. In general, transfer of risk from one country to another is recognised if the claims against a counterparty are guaranteed by another party in a different country or if the claims are on an overseas branch of a bank whose head office is located in a different country.

**雨** 雨ケ

_

### 財務報表附註

### **NOTES TO THE FINANCIAL STATEMENTS**

(以港幣千元位列示)

#### (Expressed in thousands of Hong Kong dollars)

- 3. 財務風險管理(續)
- 3.2 信貸風險(續)
- 3.2.8 附帶有信貸風險之金融資產之風險集 中程度(續)
  - (乙) 行業

客戶貸款總額— 按行業及貸款用途分類

- 3. Financial risk management (Continued)
- 3.2 Credit risk (Continued)
- 3.2.8 Concentration of risks of financial assets with credit risk exposure (Continued)
  - (b) Industry sectors

Gross advances to customers by industry sector classified according to the usage of loans

集團	Group	二零一一年 2011	二零一零年 2010
在香港使用的貸款	Loans for use in Hong Kong		
工商金融 - 物業發展 - 物業投資 - 物業投企業 - 股票經紀 - 批發與怨零售業 - 艱造戰 - 康樂訊動 - 資訊科技 - 其他	Industrial, commercial and financial – Property development – Property investment – Financial concerns – Stockbrokers – Wholesale and retail trade – Manufacturing – Transport and transport equipment – Recreational activities – Information technology – Others	$\begin{array}{r} 902,519\\ 14,857,643\\ 916,269\\ 31,372\\ 2,020,735\\ 1,647,656\\ 4,192,698\\ 302,656\\ 2,864\\ 2,678,926\end{array}$	646,018 14,418,054 596,330 116,122 1,026,092 725,323 4,173,376 246,262 2,721 2,592,101
		27,553,338	24,542,399
個人 - 購買「居者有其屋計劃」、 「私人參建居屋計劃」及 「租者置其屋計劃」樓宇貸款	Individuals – Loans for the purchase of flats in Home Ownership Scheme, Private Sector Participation Scheme and Tenants Purchase Scheme	1,147,664	1,264,406
- 購買其他住宅物業貸款	<ul> <li>Loans for the purchase of other residential properties</li> </ul>	15,935,118	15,372,119
- 信用卡貸款 - 其他(註(甲))	<ul> <li>Credit card advances</li> <li>Others (Note (a))</li> </ul>	4,107,677 4,413,867	3,654,569 3,990,957
		25,604,326	24,282,051
在香港使用的貸款 貿易融資(註(乙)) 在香港以外使用的貸款(註(丙))	Loans for use in Hong Kong Trade finance (Note (b)) Loans for use outside Hong Kong (Note (c))	53,157,664 6,851,646 22,624,723	48,824,450 4,042,434 19,882,104
		82,634,033	72,748,988
註:	Note:		
(甲) 按市場慣例,過往包括在「個人 — 其他」 項下之住宅按揭貸款再融資現時呈報於 「個人 — 購買其他住宅物業貸款」項下, 比較數字據此作出重列。	(a) To align with market practice, loans which were previously incleare now reported under "Individent other residential properties". ( restated accordingly.	uded under "Indivio uals - Loans for t	duals - Others" he purchase of
(乙)上述貿易融資中包括貿易票據 1,766,805,000港元(二零一零年: 849,125,000港元)。	(b) Included in trade finance above a (2010: HK\$849,125,000).	re trade bills of HK	\$1,766,805,000
(丙) 在香港以外使用的貸款包括授予香港客戶 但在香港以外使用之貸款。不涉及香港之 貿易融資貸款總值138,684,000港元(二零 一零年:505,818,000港元)被分類於「在 香港以外使用的貸款」項下。	(c) Loans for use outside Hong K customers located in Hong Kor Hong Kong. Trade financing loans HK\$138,684,000 (2010: HK\$50 Loans for use outside Hong Kon	ng with the finance s not involving Hone 05,818,000) are cl	e used outside g Kong totalling

### **NOTES TO THE FINANCIAL STATEMENTS**

(以港幣千元位列示)

#### 3. 財務風險管理(續)

3.3 市場風險

市場風險乃指由市場上利率及價格變化而引致對 資產、負債及資產負債表外持倉之虧損風險。

各類交易之市場風險均由董事會及財資投資及風 險委員會按董事會授予之權力所核准之各項風險 限額及指引內處理。風險限額按各產品及不同風 險類別設定。該等限額綜合包含了名義金額、止 蝕限額、敏感性及運用市場風險數值之監控。所 有涉及市場風險的買賣持倉需要每日按市值入 賬。集團風險部之風險管理及監控部乃一個獨立 之風險管理及控制部門,負責比較風險和已審批 限額,以識別、計量、監控及管理該等風險及提 議具體行動去確保持倉被限制在可接受水平內。 任何不符合限額情況均須依據有關政策及程序經 財資投資及風險委員會之合適管理層或董事會審 查及批准。

集團風險政策內規定之新產品審批程序管理每個 新產品之推出,包括有關業務部門、支援部門及 集團風險部必須審閱關鍵的規定、風險評估及資 源分配方案。本集團之內部審核處則會進行定期 的獨立審閱及查核,以確保財資部、風險管理及 監控部和其他有關單位遵從市場風險政策與程 序。

大新銀行有限公司(「大新銀行」)之附屬公司澳門 商業銀行股份有限公司(「澳門商業銀行」)及大新 銀行(中國)有限公司(「大新銀行(中國)」)根據其 一套自定限額和政策及在大新銀行設定之總體市 場風險限額內執行其本行之財資活動。大新銀行 之風險管理及監控部監察及管理源自澳門商業銀 行及大新銀行(中國)財資營運之市場風險。

本集團源自其買賣賬及銀行賬之市場風險應用不 同之風險管理政策及程序。 (Expressed in thousands of Hong Kong dollars)

#### 3. Financial risk management (Continued)

#### 3.3 Market risk

Market risk is the risk of losses in assets, liabilities and off-balance sheet positions arising from movements in market rates and prices.

Market risk exposure for different types of transactions is managed within various risk limits and guidelines approved by the Board, and by Treasury Investment and Risk Committee ("TIRC") under the authority delegated from the Board. Risk limits are set by products and by different types of risks. The risk limits comprise a combination of notional, stop-loss, sensitivity and value-at-risk ("VaR") controls. All trading positions are subject to daily mark-to-market valuation. The Risk Management and Control Department ("RMCD") within the Group Risk Division, as an independent risk management and control unit, identifies, measures, monitors and controls the risk exposures against approved limits and initiates specific actions to ensure positions are managed within an acceptable level. Any exceptions have to be reviewed and sanctioned by the appropriate level of management of TIRC or by the Board as stipulated in the relevant policies and procedures.

The launch of every new product is governed by the New Product Approval process stipulated under the Group Risk Policy which requires the relevant business units, supporting functions and the Group Risk Division have to review the critical requirements, risk assessment and resources plan. The Group's Internal Audit function performs regular independent review and testing to ensure compliance by Treasury, RMCD and other relevant units with the market risk policies and procedures.

Banco Comercial de Macau, S.A. ("BCM") and Dah Sing Bank (China) Limited ("DSB China") which are subsidiaries of Dah Sing Bank, Limited ("DSB"), run their treasury functions locally under their own set of limits and policies and within the overall market risk limits set by DSB. The RMCD of DSB oversees and controls the market risk arising from the treasury operations of BCM and DSB China.

The Group applies different risk management policies and procedures in respect of the market risk arising from its trading and banking books.

### **NOTES TO THE FINANCIAL STATEMENTS**

(以港幣千元位列示)

#### 3. 財務風險管理(續)

- 3.3 市場風險(續)
- 3.3.1 源自買賣賬之市場風險

下列敍述為有關大新銀行及澳門商業銀行。

本集團之買賣賬內,在外匯、債務證券、權益性 證券及衍生工具之買賣持倉中存在市場風險。

#### (甲) 市場風險計量方法

作為市場風險管理,本集團使用各種業界 普遍採用之方法計量市場風險及控制市場 風險於設定之風險額度範圍內。用於計量 及監控市場風險之計量方法概述如下。

#### (i) 市場風險數值

本集團應用市場風險數值法,其乃一 種以統計為基準就持作買賣用途組合 因市場不利變化預計潛在損失。其表 明本集團於某個置信水平可能損失之 最大數額,就一日持倉期之基準作推 算,本集團之置信水平為99%。因此 存在明確的統計概率,實際損失可能 比市場風險數值之估計數為大。因此 採納該方法並不能避免當市場狀況發 生重大變化時超逾此等額度之損失。

市場風險數值模型假設某個持倉期 (一天)直至結束持倉。市場風險數值 亦依據持倉之現時市值、市場風險因 素過往在一個二百五十天週期(或超 過一年)之相互關係及波幅,使用一 種參數性市場風險數值法計算。

本集團藉著回顧測試買賣賬之市場風 險數值結果,持續確認市場風險數值 模型之有效性。所有回顧測試的偏差 予以調查及向高層管理人員匯報。 (Expressed in thousands of Hong Kong dollars)

- 3. Financial risk management (Continued)
- 3.3 Market risk (Continued)
- 3.3.1 Market risk arising from the trading book

The following descriptions relate to DSB and BCM.

In the Group's trading book, market risk is associated with trading positions in foreign exchange, debt securities, equity securities and derivatives.

#### (a) Market risk measurement technique

In the management of market risk, the Group measures market risks using various techniques commonly used by the industry and control market risk exposures within established risk limits. The major measurement techniques used to measure and control market risk are outlined below.

(i) Value at risk

The Group applies a "value at risk" methodology ("VaR"), which is a statistically based estimate, to measure the potential loss of its trading portfolio from adverse market movements. It expresses as the maximum amount the Group might lose given a certain level of confidence, which for the Group is 99% for a one day holding period. There is therefore a specified statistical probability that actual loss could be greater than the VaR estimate. Hence, the use of VaR does not prevent losses outside the VaR limits in the event of extreme market movements.

The VaR model assumes a certain "holding period" (oneday) until positions can be closed. It is calculated based on the current mark-to-market value of the positions, the historical correlation and volatilities of the market risk factors over an observation period of 250 days (or over one year) using a method known as parametric VaR methodology.

The VaR model is continuously validated by back-testing the VaR results for trading positions. All back-testing exceptions are investigated and back-testing results are reported to senior management.

### **NOTES TO THE FINANCIAL STATEMENTS**

(以港幣千元位列示)

- 3. 財務風險管理(續)
- 3.3 市場風險(續)
- 3.3.1 源自買賣賬之市場風險(續)
  - (甲) 市場風險計量方法(續)
    - (i) 市場風險數值(續)

因市場風險數值為本集團之市場風險 管理範疇內一重要環節,董事會就所 有買賣持倉設定不同市場風險數值額 度及分配至各業務部門,並每年審 閲。集團風險部每天審視包括市場風 險數值之實際風險與額度對比進行監 控。本集團就年內全部交易活動之市 場風險數值日均值為2,946,000港元 (二零一零年:3,319,000港元)。

(ii) 壓力測試

壓力測試提供極端情況下可能出現之 潛在損失之約額。集團風險部進行的 壓力測試包括:風險因素壓力測試, 方法為在各風險類別中施行不同壓力 程度;及個案壓力測試,方法為利用 各種可能壓力事項對特定持倉或組合 進行測算。

壓力測試之結果由資產及負債管理委 員會及董事會或其授權之委員會審 閱。 (Expressed in thousands of Hong Kong dollars)

- 3. Financial risk management (Continued)
- 3.3 Market risk (Continued)
- 3.3.1 Market risk arising from the trading book (Continued)
  - (a) Market risk measurement technique (Continued)
    - (i) Value at risk (Continued)

As VaR constitutes an integral part of the Group's market risk control regime, VaR limits are established and reviewed by the Board annually for all trading positions and allocated to business units. Actual exposures, including VaR, are monitored against limits daily by Group Risk Division. Average daily VaR for the Group for all trading activities during the year was HK\$2,946,000 (2010: HK\$3,319,000).

#### (ii) Stress tests

Stress tests provide an indication of the potential size of losses that could arise in extreme conditions. The stress tests carried out by Group Risk Division include: risk factor stress testing, where stress movements are applied to each risk category; and scenario stress testing, which includes applying possible stress events to specific positions or portfolios.

The results of the stress tests are reviewed by the Asset and Liability Management Committee and the Board or its delegated committee.

### **NOTES TO THE FINANCIAL STATEMENTS**

(以港幣千元位列示)

- 3. 財務風險管理(續)
- 3.3 市場風險(續)
- 3.3.1 源自買賣賬之市場風險(續)
  - (乙) 市場風險值概要

#### (Expressed in thousands of Hong Kong dollars)

- 3. Financial risk management (Continued)
- 3.3 Market risk (Continued)

#### 3.3.1 Market risk arising from the trading book (Continued)

#### (b) VaR summary of trading portfolio

**截至二零一一年十二月三十一日止十二個月** 截至二零一零年十二月三十一日止十二個月

		12 mon	ths to 31 Dec 20	11	12 mon	ths to 31 Dec 20	10
		平均	最高	最低	平均	最高	最低
集團	Group	Average	High	Low	Average	High	Low
外匯風險	Foreign exchange risk	1,419	2,850	876	1,438	3,056	427
利率風險	Interest rate risk	2,637	3,962	1,722	3,002	5,715	1,528
權益風險	Equity risk	-	-	-	84	84	84
全部風險	All risks	2,946	4,277	1,914	3,319	5,761	1,742

#### 3.3.2 源自銀行賬之市場風險

本集團之銀行賬中,市場風險主要來自於債務證 券及權益性證券之持倉。

#### (甲) 市場風險計量方法

在董事會及財資投資及風險委員會設立之 風險管理框架及政策中,設定了不同的額 度、指引及管理層行動觸發額,藉此控制 本集團銀行賬中有關外匯風險、利率風險 及定價風險等風險。尤其設有持倉及敏感 度額度及定價觸發額以控制投資證券的定 價風險。此外,本集團定期進行對資產負 債表內及外持倉中之利率變化之敏感度分 析及壓力測試,比對設定之監控措施以估 量及預測存在於本集團銀行賬中之市場風 險。

本集團現時並無採用市場風險數值法以計 量及監控銀行賬中之市場風險。

#### 3.3.2 Market risk arising from the banking book

In the Group's banking book, market risk is predominantly associated with positions in debt and equity securities.

#### (a) Market risk measurement technique

Within the risk management framework and policies established by the Board and TIRC, various limits, guidelines and management action triggers are established to control the exposures of the Group's banking book activities to foreign exchange risk, interest rate risk, and price risk. In particular, position and sensitivity limits and price triggers are in place to control the price risk of the investment securities. In addition, sensitivity analysis and stress testing covering shocks and shifts in interest rates on the Group's on– and off– balance sheet positions are regularly performed to gauge and forecast the market risk inherent in the Group's banking book portfolios against the established control measures.

VaR methodology is not currently being used to measure and control the market risk of the banking book.

### **NOTES TO THE FINANCIAL STATEMENTS**

(以港幣千元位列示)

- 3. 財務風險管理(續)
- 3.3 市場風險(續)
- 3.3.2 源自銀行賬之市場風險(續)
  - (乙) 非持作買賣用途組合之敏感度分析
  - (i) 外匯風險

除美元、澳門幣及人民幣外,本集團 承擔的淨外匯風險十分有限,因為由 客戶交易引致的外匯持倉及外匯結 存,通常會與其他的客戶交易或市場 交易配對抵銷。澳門幣及人民幣之匯 兑風險主要來自澳門及中國內地之海 外附屬公司之營運。淨風險持倉,無 論是個別貨幣或總體而言,每日皆由 本集團財資部控制在已制定的外匯限 額內。

若用長期外幣資金融資港元資產,通 常會透過與遠期外匯合約配對抵銷以 減低外匯風險。

於二零一一年十二月三十一日,倘所 有其他變數保持不變而港元對澳門幣 及人民幣貶值一百個基點,本年度之 除税後溢利及權益將增加一千二百萬 港元(二零一零年:增加七百萬港 元),主要受惠於換算澳門幣及人民 幣資產時之外匯收益大於換算澳門幣 及人民幣負債時之外匯虧損。

相反地,倘所有其他變數保持不變而 港元對澳門幣及人民幣升值一百個基 點,本年度之除税後溢利及權益將減 少一千二百萬港元(二零一零年:減 少七百萬港元)。 (Expressed in thousands of Hong Kong dollars)

- 3. Financial risk management (Continued)
- 3.3 Market risk (Continued)
- 3.3.2 Market risk arising from the banking book (Continued)
  - (b) Sensitivity analysis of non-trading portfolio
    - (i) Foreign exchange risk

The Group has limited net foreign exchange exposure (except for USD, Macau Pataca ("MOP") and Renminbi ("RMB")) as foreign exchange positions and foreign currency balances arising from customer transactions are normally matched against other customer transactions or transactions with the market. Foreign exchange exposure in respect of MOP and RMB arise mainly from the operation of overseas subsidiaries in Macau and Mainland China. The net exposure positions, both by individual currency and in aggregate, are managed by the Treasury of the Group on a daily basis within established foreign exchange limits.

Long-term foreign currency funding, to the extent that this is used to fund Hong Kong dollar assets, is normally matched using foreign exchange forward contracts to reduce exposure to foreign exchange risk.

At 31 December 2011, if HK\$ had weakened by 100 pips against MOP and RMB with all other variable held constant, the profit after taxation for the year and equity would have been HK\$12 million higher (2010: HK\$7 million higher), mainly as a result that the foreign exchange gain on translation of MOP and RMB denominated financial assets outweighed the foreign exchange losses on translation of MOP and RMB denominated financial liabilities.

Conversely, if HK\$ had strengthened by 100 pips against MOP and RMB with all other variables held constant, the profit after tax for the year and equity would have been HK\$12 million lower (2010: HK\$7 million lower).

### **NOTES TO THE FINANCIAL STATEMENTS**

(以港幣千元位列示)

#### (Expressed in thousands of Hong Kong dollars)

- 3. 財務風險管理(續)
- 3.3 市場風險(續)
- 3.3.2 源自銀行賬之市場風險(續)
  - (乙)非持作買賣用途組合之敏感度分析 (續)
  - (ii) 利率風險

就盈利觀點而言,利率風險乃由於市 場利率變化而導致金融工具源自未來 現金流之淨收入波動之風險。就經濟 價值觀點而言,利率風險則為由於市 場利率變化而導致金融工具之經濟價 值波動之風險。本集團就銀行賬承擔 以上兩方面之利率風險。就此而論, 息差或淨利息收入及資本之經濟價值 可能由於此等變化或突如其來之變化 而上升或下跌。董事會就可能承擔之 重訂利率錯配水平設定額度,由風險 管理及監控部定期監控。

本集團採納用以計量源自銀行賬持倉 的利率風險額之框架與香港金管局闡 述用以呈報利率風險額者相同。在這 框架下,無固定到期日之存款被視作 將於下一個工作天付還及重訂息率, 而當分配貸款餘額至各息率重訂時限 組別時,貸款預付款項則不被考慮。

於二零一一年十二月三十一日,倘所 有其他變數保持不變而港元及美元之 市場利率上升二百個基點,未來十二 個月之除税後溢利及經濟價值將分別 減少一億零四百萬港元(二零一零 年:減少七千七百萬港元)及減少四 億九千九百萬港元(二零一零年:減 少五億八千五百萬港元)。

上述於二零一零年及二零一一年應用在外 匯及利率風險之敏感度分析方法及假設基 準皆相同。

除了外匯風險及利率風險,本集團之債務 證券及權產性證券投資亦面對其他定價風 險。故此,因應不同的因素包括流動資金 風險、市場狀況及其他可能影響個別或組 合投資風險敞口之事件,此等投資的價值 可以出現重大的變化。

- 3. Financial risk management (Continued)
- 3.3 Market risk (Continued)
- 3.3.2 Market risk arising from the banking book (Continued)
  - (b) Sensitivity analysis of non-trading portfolio (Continued)

#### (ii) Interest rate risk

From an earnings perspective, interest rate risk is the risk that the net income arising from future cash flows of a financial instrument will fluctuate because of changes in market interest rates. From an economic value perspective, interest rate risk is the risk that the economic value of a financial instrument will fluctuate because of changes in market interest rates. The Group takes on interest rate risk from both perspectives in the banking book. As such, the interest margins or net interest income and the economic value of the capital may increase or decrease as a result of such changes or in the event that unexpected movements arise. The Board sets limits on the level of mismatch of interest rate repricing that may be undertaken, which are monitored regularly by RMCD.

The framework adopted by the Group to measure interest rate risk exposures arising from its banking book positions is consistent with that set forth by the HKMA for reporting interest rate risk exposures. In this framework, deposits without a fixed maturity are assumed to be repayable and to reprice on the next working day whereas loan prepayments are not considered when allocating loan balances into respective interest repricing time bands.

At 31 December 2011, if HK\$ and US\$ market interest rates had been 200 pips higher with other variables held constant, the profit after tax over the next 12 months and the economic value would have been HK\$104 million lower (2010: HK\$77 million lower) and HK\$499 million lower (2010: HK\$585 million lower) respectively.

The method and assumptions used in the above sensitivity analysis on foreign exchange and interest rate risk are on the same basis for both 2010 and 2011.

In addition to foreign exchange risk and interest rate risk, the Group's investments in debt securities and equity securities are also exposed to other price risks. Consequently, the value of such investments could change significantly depending on a variety of factors including liquidity risk, market sentiment and other events that might affect individual or portfolios of exposures.

### **NOTES TO THE FINANCIAL STATEMENTS**

(以港幣千元位列示)

#### (Expressed in thousands of Hong Kong dollars)

Financial risk management (Continued)

3. 財務風險管理(續)

3.3 市場風險(續)

3.3.3 外匯風險

3.3 Market risk (Continued)

3.3.3 Currency risk

3.

下表概列本集團按貨幣劃分及以港幣等值列出之 金融資產及負債金額。

# The table below summarises the Group's financial assets and liabilities translated into equivalent HK\$ amounts, categorised by currency.

合計	其他	人民幣	<u>澳</u> 門幣	美元	港元	Group	
Total	Others	RMB	MOP	USD	HKD	As at 31 December 2011	二零一一年十二月三十一日
						Assets	資產
11,904,817	1,400,938	6,787,707	503,769	1,738,397	1,474,006	Cash and balances with banks	現金及在銀行的結餘
						Placements with banks maturing	在銀行一至十二個月內到期的存款
5,164,914	-	3,197,430	-	1,747,484	220,000	between one and twelve months	
5,406,176	-	674	-	-	5,405,502	Trading securities	持作買賣用途的證券
						Financial assets designated	指定以公平值計量且其變動
8,776	-	-	-	8,776	-	at fair value through profit or loss	計入損益的金融資產
639,631	155,464	46,537	-	396,169	41,461	Derivative financial instruments	衍生金融工具
91,760,160	3,399,019	4,001,889	2,838,893	15,753,612	65,766,747	Advances and other accounts	各項貸款及其他賬目
17,286,806	664,334	547,473	485	10,437,797	5,636,717	Available-for-sale securities	可供出售證券
8,171,987	1,365,135	6,126	1,649,729	5,150,997		Held-to-maturity securities	持至到期證券
140,343,267	6,984,890	14,587,836	4,992,876	35,233,232	78,544,433	Total financial assets	金融資產合計
						Liabilities	負債
2,384,503	1,010	360,313	10,004	1,909,060	104,116	Deposits from banks	銀行存款
1,541,553	307,810	34,017	-	1,193,967	5,759	Derivative financial instruments	衍生金融工具
3,045,202	-	-	-	-	3,045,202	Trading liabilities	持作買賣用途的負債
113,369,268	8,697,896	12,811,663	5,645,584	13,593,365	72,620,760	Deposits from customers	客戶存款
3,164,067	-	-	14,276	-	3,149,791	Certificates of deposit issued	已發行的存款證
2,718,320	-	-	-	2,718,320	-	Issued debt securities	已發行的債務證券
3,697,610	-	-	-	3,697,610	-	Subordinated notes	後償債務
2,189,983	141,645	199,983	51,094	487,266	1,309,995	Other accounts and accruals	其他賬目及預提
132,110,506	9,148,361	13,405,976	5,720,958	23,599,588	80,235,623	Total financial liabilities	金融負債合計
8,232,761	(2,163,471)	1,181,860	(728,082)	11,633,644	(1,691,190)	Net on-balance sheet positions	資產負債表上持倉淨額
						Off-balance sheet net	資產負債表外持倉名義淨額*
166,879	1,580,370	145,690		(12,046,525)	10,487,344	notional positions*	
56,776,747	170,853	2,231,465	628,114	5,138,177	48,608,138	Credit commitments	信貸承擔

* 資產負債表外持倉名義淨額指主要用於減輕集團外 匯變動風險之外幣金融衍生工具的名義淨額。 Off-balance sheet net notional positions represent the net notional amounts of foreign currency derivative financial instruments which are principally used to reduce the Group's exposure to currency movements.

其他

合計

### 財務報表附註

## NOTES TO THE FINANCIAL STATEMENTS

(以港幣千元位列示)

#### (Expressed in thousands of Hong Kong dollars)

3.	財務風險管理 (續)	3.	Financial risk management (Continued)					
3.3	市場風險 (續)	3.3	Market risk (Continued)					
3.3.3 外匯風險(續)			3 Currency risk (Continued)					
集團	Group		港元 美元 澳門幣 人民幣					

二零一零年十二月三十一日	As at 31 December 2010	HKD	USD	MOP	RMB	Others	Total
資産	Assets						
現金及在銀行的結餘	Cash and balances with banks	950,037	776,961	268,291	6,465,046	280,788	8,741,123
在銀行一至十二個月內到期的存款	Placements with banks maturing						
	between one and twelve months	140,000	3,109,320	-	-	-	3,249,320
持作買賣用途的證券	Trading securities	5,358,361	-	-	4,594	-	5,362,955
指定以公平值計量且其變動	Financial assets designated						
計入損益的金融資產	at fair value through profit or loss	-	1,377	-	-	-	1,377
衍生金融工具	Derivative financial instruments	29,007	270,541	-	3,922	320,744	624,214
各項貸款及其他賬目	Advances and other accounts	61,280,946	11,779,164	2,272,432	3,226,255	3,536,491	82,095,288
可供出售證券	Available-for-sale securities	10,476,891	5,654,835	631	352,144	741,161	17,225,662
持至到期證券	Held-to-maturity securities		5,576,321	1,494,925		1,805,326	8,876,572
金融資產合計	Total financial assets	78,235,242	27,168,519	4,036,279	10,051,961	6,684,510	126,176,511
負債	Liabilities						
銀行存款	Deposits from banks	406,824	985,515	246	117,778	13,184	1,523,547
衍生金融工具	Derivative financial instruments	5,135	944,637	-	2,846	332,767	1,285,385
持作買賣用途的負債	Trading liabilities	4,700,893	-	-	-	-	4,700,893
客戶存款	Deposits from customers	62,881,459	12,211,817	5,149,899	8,425,943	8,611,824	97,280,942
已發行的存款證	Certificates of deposit issued	4,319,639	-	30,791	-	395,624	4,746,054
已發行的債務證券	Issued debt securities	-	1,943,342	-	-	-	1,943,342
後償債務	Subordinated notes	-	4,684,364	-	-	-	4,684,364
其他賬目及預提	Other accounts and accruals	1,219,730	460,095	34,142	89,980	158,903	1,962,850
金融負債合計	Total financial liabilities	73,533,680	21,229,770	5,215,078	8,636,547	9,512,302	118,127,377
資產負債表上持倉淨額	Net on-balance sheet positions	4,701,562	5,938,749	(1,178,799)	1,415,414	(2,827,792)	8,049,134
資產負債表外持倉名義淨額*	Off-balance sheet net						
	notional positions*	4,528,576	(6,839,140)		(30,213)	2,597,513	256,736
信貸承擔	Credit commitments	48,186,383	2,048,080	722,851	595,047	439,339	51,991,700

### **NOTES TO THE FINANCIAL STATEMENTS**

(以港幣千元位列示)

#### (Expressed in thousands of Hong Kong dollars)

#### 3. 財務風險管理(續)

- 3.3 市場風險(續)
- 3.3.4 利率風險

下表概列本集團之利率風險。表內包括本集團按 賬面金額計算之金融資產及負債,並按重定息率 日或到期日(以較早者為準)分類。

#### 3. Financial risk management (Continued)

3.3 Market risk (Continued)

#### 3.3.4 Interest rate risk

The table below summarises the Group's exposure to interest rate risks. Included in the table are the Group's financial assets and liabilities at carrying amounts, categorised by the earlier of contractual repricing or maturity dates.

			三個月以上	一年以上			
		三個月	至一年	至五年			
		或以下	Over	Over	五年以上	不計息	
集團	Group	3 months	3 months	1 year	Over	Non-interest	合計
二零一一年十二月三十一日	As at 31 December 2011	or less	to 1 year	to 5 years	5 years	Bearing	Total
資產	Assets						
現金及在銀行的結餘	Cash and balances with banks	11,106,878	-	-	-	797,939	11,904,817
在銀行一至十二個月內到期的存款	Placements with banks maturing						
	between one and twelve months	2,726,262	2,438,652	-	-	-	5,164,914
持作買賣用途的證券	Trading securities	1,948,736	3,186,148	249,666	21,626	-	5,406,176
指定以公平值計量且其變動	Financial assets designated						
計入損益的金融資產	at fair value through profit or loss	-	-	-	665	8,111	8,776
衍生金融工具	Derivative financial instruments	-	-	-	-	639,631	639,631
各項貸款及其他賬目	Advances and other accounts	74,207,978	4,209,157	7,984,372	2,120,026	3,238,627	91,760,160
可供出售證券	Available-for-sale securities	777,839	602,350	12,266,199	3,290,285	350,133	17,286,806
持至到期證券	Held-to-maturity securities	3,925,135	1,371,082	2,764,610	111,160		8,171,987
金融資產合計	Total financial assets	94,692,828	11,807,389	23,264,847	5,543,762	5,034,441	140,343,267
負債	Liabilities						
銀行存款	Deposits from banks	1,732,063	378,396	-	-	274,044	2,384,503
衍生金融工具	Derivative financial instruments	-	-	-	-	1,541,553	1,541,553
持作買賣用途的負債	Trading liabilities	1,975,365	969,257	100,580	-	-	3,045,202
客戶存款	Deposits from customers	93,080,167	15,301,861	1,209,878	-	3,777,362	113,369,268
已發行的存款證	Certificates of deposit issued	1,181,918	957,293	971,163	53,693	-	3,164,067
已發行的債務證券	Issued debt securities	2,718,320	-	-	-	-	2,718,320
後償債務	Subordinated notes	-	1,170,815	-	2,526,795	-	3,697,610
其他賬目及預提	Other accounts and accruals	326,841				1,863,142	2,189,983
金融負債合計	Total financial liabilities	101,014,674	18,777,622	2,281,621	2,580,488	7,456,101	132,110,506
利息敏感差距合計 (未經調整)*	Total interest sensitivity gap (unadjusted)	* (6,321,846)	(6,970,233)	20,983,226	2,963,274		
利率衍生工具合約之影響	Effect of interest rate derivative contract	s 931,816	6,140,694	(4,368,578)	(2,705,862)		
利息敏感差距合計 (經調整)*	Total interest sensitivity gap (adjusted)*	(5,390,030)	(829,539)	16,614,648	257,412		

* 未經調整利息敏感差距乃按資產負債表內資產和負 債的持倉量釐定。經調整利息敏感差距已計入就減 低利率風險而進行的利率衍生工具合約的效果。 Unadjusted interest sensitivity gap is determined based on positions of on-balance sheet assets and liabilities. Adjusted interest sensitivity gap takes into account the effect of interest rate derivative contracts entered into to mitigate interest rate risk.

### **NOTES TO THE FINANCIAL STATEMENTS**

(以港幣千元位列示)

3.3 市場風險(續)

3.3.4 利率風險(續)

#### (Expressed in thousands of Hong Kong dollars)

3. 財務風險管理(續)

3. Financial risk management (Continued)

3.3 Market risk (Continued)

#### 3.3.4 Interest rate risk (Continued)

			三個月以上	一年以上			
		三個月	至一年	至五年			
		或以下	Over	Over	五年以上	不計息	
集團	Group	3 months	3 months	1 year	Over	Non-interest	合計
二零一零年十二月三十一日	As at 31 December 2010	or less	to 1 year	to 5 years	5 years	Bearing	Total
資產	Assets						
現金及在銀行的結餘	Cash and balances with banks	8,041,364	-	-	-	699,759	8,741,123
在銀行一至十二個月內到期的存款	Placements with banks maturing						
	between one and twelve months	528,664	2,720,656	-	-	-	3,249,320
持作買賣用途的證券	Trading securities	2,259,519	2,544,018	559,204	214	-	5,362,955
指定以公平值計量且其變動	Financial assets designated						
計入損益的金融資產	at fair value through profit or loss	-	-	-	-	1,377	1,377
衍生金融工具	Derivative financial instruments	-	-	-	-	624,214	624,214
各項貸款及其他賬目	Advances and other accounts	62,818,352	4,039,215	9,314,534	3,097,214	2,825,973	82,095,288
可供出售證券	Available-for-sale securities	4,410,522	1,374,944	8,394,804	2,832,630	212,762	17,225,662
持至到期證券	Held-to-maturity securities	4,353,654	1,203,483	2,303,512	822,649	193,274	8,876,572
金融資產合計	Total financial assets	82,412,075	11,882,316	20,572,054	6,752,707	4,557,359	126,176,511
負債	Liabilities						
銀行存款	Deposits from banks	1,300,464	107,841	_	-	115,242	1,523,547
衍生金融工具	Derivative financial instruments	-	_	_	-	1,285,385	1,285,385
持作買賣用途的負債	Trading liabilities	3,004,239	1,542,500	154,154	-	_	4,700,893
客戶存款	Deposits from customers	79,871,014	12,006,470	1,485,406	-	3,918,052	97,280,942
已發行的存款證	Certificates of deposit issued	1,640,184	2,498,325	556,924	50,621	-	4,746,054
已發行的債務證券	Issued debt securities	1,943,342	-	-	-	-	1,943,342
後償債務	Subordinated notes	1,165,995	-	1,200,975	2,317,394	-	4,684,364
其他賬目及預提	Other accounts and accruals	586,991	-	-	-	1,375,859	1,962,850
金融負債合計	Total financial liabilities	89,512,229	16,155,136	3,397,459	2,368,015	6,694,538	118,127,377
利息敏感差距合計(未經調整)*	Total interest sensitivity gap (unadjusted)*	(7,100,154)	(4,272,820)	17,174,595	4,384,692		
利率衍生工具合約之影響	Effect of interest rate derivative contracts	2,494,376	2,484,441	(943,351)	(3,930,520)		
利息敏感差距合計(經調整)*	Total interest sensitivity gap (adjusted)*	(4,605,778)	(1,788,379)	16,231,244	454,172		
们心头心生吐口口(紅响正)	iotal interest sensitivity gap (aujusteu)	(4,000,110)	(1,100,019)				

### **NOTES TO THE FINANCIAL STATEMENTS**

(以港幣千元位列示)

#### 3. 財務風險管理(續)

3.4 流動資金風險

流動資金風險乃本集團未能就到期之金融負債履 行付款責任及當其提取時未能補充資金之風險, 後果可能是未能履行責任付還存款人及履行承擔 授出貸款。

#### 3.4.1 流動資金風險管理程序

本集團審慎地管理流動資金以確保流動資金比率 於是年度內均能保持高於法定最低要求的流動資 金比率。本集團內之銀行附屬公司是年內之平均 流動資金比率遠高於銀行業條例最低要求的 25%。

本集團的資產及負債管理委員會定期檢討現行貸 款和存款的組合及變化、融資需求及預測、對到 期錯配狀況及流動資金比率作出持續監控。本集 團亦對流動資金比率及到期錯配定下適當的限額 並持有充足的流動資產以確保能應付所有短期資 金需求。

本集團的資金主要包括客戶存款、已發行的存款 證及中期票據。發行存款證及中期票據有助延長 融資年期及減少到期錯配,在少數情況下,亦會 吸納短期銀行同業存款。本集團乃銀行同業市場 的淨放款人。

監控及呈報之形式分別按次日、下星期及下月份 之現金流計量及作出推測,因此等為流動資金管 理之主要區間。以該等推測之起步點為依據分析 金融負債之合約到期日及金融資產之預計回收 日。預測現金流亦考慮未配對中期資產,未提取 借貸承擔之餘額及類別,透支額之使用率及或然 負債(例如備用信用證及擔保)之影響。本集團定 期進行壓力測試,包括在特定及一般市場危機的 個案下流動資產狀況,並已制定緊急應變計劃, 詳列應對流動資金問題之策略和於緊急情況下填 補現金流不足之程序。 (Expressed in thousands of Hong Kong dollars)

#### 3. Financial risk management (Continued)

#### 3.4 Liquidity risk

Liquidity risk is the risk that the Group is unable to meet its payment obligations associated with its financial liabilities when they fall due and to replace funds when they are withdrawn. The consequence may be the failure to meet obligations to repay depositors and fulfil commitments to lend.

#### 3.4.1 Liquidity risk management process

The Group manages its liquidity on a prudent basis to ensure that a sufficiently high liquidity ratio relative to the statutory minimum is maintained throughout the year. The average liquidity ratio of the banking subsidiaries within the Group during the period was well above the 25% minimum ratio set by the Hong Kong Banking Ordinance.

The Group's Asset and Liability Management Committee ("ALCO") regularly reviews the Group's current loan and deposit mix and changes, funding requirements and projections, and monitors the liquidity ratio and maturity mismatch on an ongoing basis. Appropriate limits on liquidity ratio and maturity mismatch are set and sufficient liquid assets are held to ensure that the Group can meet all short-term funding requirements.

The Group's funding comprises mainly deposits of customers, certificates of deposit and medium term notes issued. The issuance of certificates of deposit and medium term notes helps lengthen the funding maturity and reduce the maturity mismatch. Short-term interbank deposits are taken on a limited basis and the Group is a net lender to the interbank market.

The monitoring and reporting take the forms of cash flow measurements and projections for the next day, week and month respectively, as these are key periods for liquidity management. The starting point for those projections is an analysis of the contractual maturity of the financial liabilities and the expected collection date of the financial assets. The cash flow projections also take into account unmatched medium-term assets, the level and type of undrawn lending commitments, the usage of overdraft facilities and the impact of contingent liabilities such as standby letters of credit and guarantees. The Group performs stress testing regularly, which include both an institution-specific crisis scenario and a general market crisis scenario on its liquidity position and has formulated a contingency plan that sets out strategies for dealing with liquidity problems and the procedures for making up cash flow deficits in emergency situations.

### **NOTES TO THE FINANCIAL STATEMENTS**

(以港幣千元位列示)

#### (Expressed in thousands of Hong Kong dollars)

#### 3. 財務風險管理(續)

3.4 流動資金風險(續)

#### 3.4.2 到期日分析

下表分析本集團按報告期末至有關合約到期日或 最早可贖回日(如適用)之剩餘時間分類之資產及 負債。

#### 3. Financial risk management (Continued)

3.4 Liquidity risk (Continued)

_個日以上

#### 3.4.2 Maturity analysis

The table below analyses the Group's assets and liabilities into relevant maturity groupings based on the remaining period at the end of the reporting period to the contractual maturity date or, where applicable, the earliest callable date.

集團 二零一一年十二月三十一日	Group As at 31 December 2011	即期償還 Repayable on demand	一個月或以下 Up to 1 month	──個月以上 旦三個月或以下 3 months or less but over 1 month	三個月以上 至一年 Over 3 months to 1 year	一年以上 至五年 Over 1 year to 5 years	五年以上 Over 5 years	無註明日期 Indefinite	合計 Total
資產	Assets								
現金及在銀行的結餘 在銀行一至十二個月內	Cash and balances with banks Placements with banks maturing	4,320,654	7,584,163	-	-	-	-	-	11,904,817
到期的存款	between one and twelve months	-	-	2,726,265	2,438,649	-	-	-	5,164,914
持作買賣用途的證券 指定以公平值計量且其變動	Trading securities Financial assets designated	-	76,991	1,868,905	3,186,146	252,508	21,626	-	5,406,176
計入損益的金融資產	at fair value through profit or loss	-	-	-	-	-	8,776	-	8,776
衍生金融工具	Derivative financial instruments	-	61,662	140,052	71,952	108,143	257,822	-	639,631
各項貸款及其他賬目	Advances and other accounts	6,815,706	7,348,245	8,352,439	11,224,250	28,572,978	28,323,173	1,123,369	91,760,160
可供出售證券	Available-for-sale securities	-	124,281	135,123	602,349	12,784,633	3,290,286	350,134	17,286,806
持至到期證券	Held-to-maturity securities	-	553,281	478,585	2,037,006	4,694,514	408,601	-	8,171,987
聯營公司投資	Investment in an associate	-	-	-	-	-	-	1,961,365	1,961,365
共同控制實體投資	Investments in jointly controlled entities	-	-	-	-	-	-	68,650	68,650
商譽	Goodwill	-	-	-	-	-	-	811,690	811,690
無形資產	Intangible assets	-	-	-	-	-	-	73,883	73,883
行產及其他固定資產	Premises and other fixed assets	-	-	-	-	-	-	3,166,932	3,166,932
投資物業	Investment properties	-	-	-	-	-	-	748,893	748,893
即期税項資產	Current income tax assets	-	-	-	4,372	-	-	-	4,372
遞延税項資產	Deferred income tax assets					8,896			8,896
資產合計	Total assets	11,136,360	15,748,623	13,701,369	19,564,724	46,421,672	32,310,284	8,304,916	147,187,948
負債	Liabilities								
銀行存款	Deposits from banks	14,495	1,076,582	477,923	815,503	-	-	-	2,384,503
衍生金融工具	Derivative financial instruments	-	31,997	42,255	20,917	1,285,521	160,863	-	1,541,553
持作買賣用途的負債	Trading liabilities	-	1,500,975	474,389	969,257	100,581	-	-	3,045,202
客戶存款	Deposits from customers	27,125,634	42,457,774	27,098,768	15,477,216	1,209,876	-	-	113,369,268
已發行的存款證	Certificates of deposit issued	-	537,200	489,736	1,112,275	971,163	53,693	-	3,164,067
已發行的債務證券	Issued debt securities	-	-	-	-	2,718,320	-	-	2,718,320
後償債務	Subordinated notes	-	-	-	1,170,815	-	2,526,795	-	3,697,610
其他賬目及預提	Other accounts and accruals	21,341	667,694	460,225	572,325	334,955	-	133,443	2,189,983
即期税項負債	Current income tax liabilities	-	-	-	27,156	-	-	-	27,156
遞延税項負債	Deferred income tax liabilities					93,689			93,689
負債合計	Total liabilities	27,161,470	46,272,222	29,043,296	20,165,464	6,714,105	2,741,351	133,443	132,231,351
淨流動性差距	Net liquidity gap	(16,025,110)	(30,523,599)	(15,341,927)	(600,740)	39,707,567	29,568,933	8,171,473	14,956,597

### **NOTES TO THE FINANCIAL STATEMENTS**

(以港幣千元位列示)

#### (Expressed in thousands of Hong Kong dollars)

3. 財務風險管理(續)

- 3.4 流動資金風險(續)
- 3.4.2 到期日分析 (續)

3.4 Liquidity risk (Continued)

#### 3.4.2 Maturity analysis (Continued)

				U	U				
				一個月以上					
			1	目三個月或以下	三個月以上	一年以上			
				3 months	至一年	至五年			
		即期償還	一個月或以下	or less	Over	Over	五年以上		
集團	Group	Repayable	Up to	but over	3 months	1 year	Over	無註明日期	合計
二零一零年十二月三十一日	As at 31 December 2010	on demand	1 month	1 month	to 1 year	to 5 years	5 years	Indefinite	Total
資産	Assets								
	Cash and balances with banks	5,724,131	3,016,992	-	-	-	-	-	8,741,123
在銀行一至十二個月內	Placements with banks maturing								
到期的存款	between one and twelve months	-	-	528,665	2,720,655	-	-	-	3,249,320
持作買賣用途的證券	Trading securities	-	12,999	2,246,521	2,544,018	559,204	213	-	5,362,955
指定以公平值計量且其變動	Financial assets designated								
計入損益的金融資產	at fair value through profit or loss	-	-	-	-	-	1,377	-	1,377
衍生金融工具	Derivative financial instruments	-	196,339	118,316	79,078	97,542	132,939	-	624,214
各項貸款及其他賬目	Advances and other accounts	6,112,239	5,939,035	5,267,771	8,739,075	27,393,461	27,685,811	957,896	82,095,288
可供出售證券	Available-for-sale securities	-	2,215,890	1,994,239	1,395,249	8,574,895	2,832,627	212,762	17,225,662
持至到期證券	Held-to-maturity securities	-	310,651	451,267	2,015,295	4,426,000	1,673,359	-	8,876,572
聯營公司投資	Investment in an associate	-	-	-	-	-	-	1,558,791	1,558,791
共同控制實體投資	Investments in jointly controlled entities	-	-	-	-	-	-	60,248	60,248
商譽	Goodwill	-	-	-	-	-	-	811,690	811,690
無形資產	Intangible assets	-	-	-	-	-	-	88,436	88,436
行產及其他固定資產	Premises and other fixed assets	-	-	-	-	-	-	2,418,339	2,418,339
投資物業	Investment properties	-	-	-	-	-	-	718,913	718,913
即期税項資產	Current income tax assets	-	-	-	342	-	-	-	342
遞延税項資產	Deferred income tax assets					5,406			5,406
資產合計	Total assets	11,836,370	11,691,906	10,606,779	17,493,712	41,056,508	32,326,326	6,827,075	131,838,676
負債	Liabilities								
泉頃 銀行存款	Deposits from banks	27,410	679,939	-	582,999	233,199		_	1,523,547
衍生金融工具	Derivative financial instruments	27,410	114,848	- 12,051	41,562	233,199	- 825,300	-	1,285,385
初 土 亚 廠 工 共 持 作 買 賣 用 途 的 負 債	Trading liabilities	-	2,177,405	826,834	1,542,499	154,155	020,000	-	4,700,893
符IF頁目而述的頁頁 客戶存款	Deposits from customers	28,555,356	34,607,956	19,719,804	12,912,420	1,485,406	_	_	97,280,942
已發行的存款證	Certificates of deposit issued	20,000,000	363,964	1,047,991	2,656,553	626,925	50,621	_	4,746,054
已發行的債務證券	Issued debt securities		- 505,504	1,047,331	2,000,000	1,943,342	50,021	_	1,943,342
後償債務	Subordinated notes	_	_	_	1,165,995	1,200,975	2,317,394	_	4,684,364
其他賬目及預提	Other accounts and accruals	13,904	497,397	467,147	796,519	15,561	2,017,004	172,322	1,962,850
兵他廠百及頂旋 即期税項負債	Current income tax liabilities	13,904	491,091	407,147	87,606	10,001	-	- 172,322	1,962,630 87,606
遞延税項負債	Deferred income tax liabilities	_			375	77,369			77,744
严严加公共识						11,509			
負債合計	Total liabilities	28,596,670	38,441,509	22,073,827	19,786,528	6,028,556	3,193,315	172,322	118,292,727
淨流動性差距	Net liquidity gap	(16,760,300)	(26,749,603)	(11,467,048)	(2,292,816)	35,027,952	29,133,011	6,654,753	13,545,949

^{3.} Financial risk management (Continued)

### **NOTES TO THE FINANCIAL STATEMENTS**

(以港幣千元位列示)

#### (Expressed in thousands of Hong Kong dollars)

#### 3. 財務風險管理(續)

3.4 流動資金風險(續)

#### 3.4.2 到期日分析 (續)

於報告期末持作投資用途及包含在資產總額內的 存款證之有關結餘,按合約到期日前之餘下期限 分析列示如下:

### 3. Financial risk management (Continued)

3.4 Liquidity risk (Continued)

#### 3.4.2 Maturity analysis (Continued)

In respect of certificates of deposit held for investment purpose and included in total assets as at the end of the reporting period, the relevant balance, analysed based on the remaining period to contractual maturity, is shown as follows:

集團	Group	即期償還 Repayable on demand	一個月或以下 Up to 1 month	ー個月以上 旦三個月或以下 3 months or less but over 1 month	三個月以上 至一年 Over 3 months to 1 year	一年以上 至五年 Over 1 year to 5 years	五年以上 Over 5 years	無註明日期 Indefinite	合計 Total
二零一一年十二月三十一日 存款證包含於: 可供出售證券	At 31 December 2011 Certificates of deposit held included in: Available-for-sale securities				24,270				24,270
二零一零年十二月三十一日 存款證包含於: 可供出售證券	At 31 December 2010 Certificates of deposit held included in: Available-for-sale securities				23,591	23,614			47,205

資產與負債期限及利率的相配和受控的錯配對集 團管理層十分重要。由於進行的業務交易經常有 不確定的期限及不同類別,對銀行而言,完全相 配的情況並不普遍。不相配的持倉既可能提高盈 利能力,但也會增加虧損風險。

資產與負債的到期日及以合理的成本替代到期之 計息負債的能力,是評估集團流動資金及其因利 率及匯率變動所承擔風險的重要因素。

因集團一般不預期第三方會根據有關協議全數動 用資金,應付擔保和備用信用證項下所需款項的 流動資金需求遠少於承擔的金額。由於很多信貸 承擔於到期或終止日毋須動用資金,因此用於提 供信貸之信貸承擔的未償付合約總金額未必等同 日後的現金需求。 The matching and controlled mismatching of the maturities and interest rates of assets and liabilities are fundamental to the management of the Group. It is unusual for banks to be completely matched, as businesses transacted are often of uncertain term and of different types. An unmatched position potentially enhances profitability, but also increases the risk of losses.

The maturities of assets and liabilities and the ability to replace, at an acceptable cost, interest-bearing liabilities as they mature are important factors in assessing the liquidity of the Group and its exposure to changes in interest rates and exchange rates.

Liquidity requirements to support calls under guarantees and standby letters of credit are considerably less than the amount of the commitment because the Group does not generally expect the third parties to fully draw funds under the agreement. The total outstanding contractual amount of commitments to extend credit does not necessarily represent future cash requirements, as many of these commitments will expire or terminate without being funded.

### **NOTES TO THE FINANCIAL STATEMENTS**

(以港幣千元位列示)

#### 3. 財務風險管理(續)

3.4 流動資金風險(續)

#### 3.4.3 按合約到期日之未貼現現金流

下表列示本集團就非衍生金融負債之應付額、衍 生金融工具結算之淨額及衍生金融工具結算之總 額,按報告期末之合約到期日剩餘時間將發生之 現金流。表內列示之數額為合約未貼現現金流, 而本集團依據預計之未貼現流入現金以管理固有 的流動資金風險。

本集團通常按淨額基準結算之衍生工具包括:

- 外匯衍生工具:場外交易外匯期權、外匯 期貨、場內交易外匯期權;
- 利率衍生工具:利率掉期、遠期利率合約、場外交易利率期權、利率期貨及其他利率合約;及
- 權益性衍生工具:權益性期權。

本集團通常按總額基準結算之衍生工具包括:

- 外匯衍生工具:遠期外匯、外匯掉期;
- 利率衍生工具:利率掉期及交換貨幣利率 掉期;及
- 信貸性衍生工具:信用違約交換合約。

#### (Expressed in thousands of Hong Kong dollars)

- 3. Financial risk management (Continued)
- 3.4 Liquidity risk (Continued)

#### 3.4.3 Undiscounted cash flows by contractual maturities

The table below presents the cash flows payable by the Group under non-derivative financial liabilities, derivative financial liabilities that will be settled on a net basis and derivative financial instruments that will be settled on gross basis by remaining contractual maturities at the end of the reporting period. The amounts disclosed in the table are the contractual undiscounted cash flows, whereas the Group manages the inherent liquidity risk based on expected undiscounted cash inflows.

The Group's derivatives that normally will be settled on a net basis include:

- Foreign exchange derivatives: over-the-counter (OTC) currency options, currency futures, exchange traded currency options;
- Interest rate derivatives: interest rate swaps, forward rate agreements, OTC interest rate options, interest rate futures and other interest rate contracts; and
- Equity derivatives: equity options.

The Group's derivatives that will be settled on a gross basis include:

- Foreign exchange derivatives: currency forward, currency swaps;
- Interest rate derivatives: interest rate swaps and cross currency interest rate swaps; and
- Credit derivatives: credit default swaps.

### **NOTES TO THE FINANCIAL STATEMENTS**

(以港幣千元位列示)

#### (Expressed in thousands of Hong Kong dollars)

3. 財務風險管理(續)

3. Financial risk management (Continued)

3.4 流動資金風險(續)

- 3.4 Liquidity risk (Continued)
- 3.4.3 按合約到期日之未貼現現金流 (續)
- 3.4.3 Undiscounted cash flows by contractual maturities (Continued)

			5	5			
			一個月以上但				
			三個月或以下	三個月以上	一年以上		
			3 months	至一年	至五年		
<b>告</b> 国		一個月或以下	or less	Over	Over	五年以上	
集團 二零一一年十二月三十一日	Group As at 31 December 2011	Up to	but over	3 months	1 year	Over	合計 Total
	AS at 51 December 2011	1 month	1 month	to 1 year	to 5 years	5 years	Total
非衍生工具現金流	Non-derivative cash flow						
負債	Liabilities						
銀行存款	Deposits from banks	994,421	589,544	833,409	3,212	-	2,420,586
客戶存款 持作買賣用途的負債	Deposits from customers Trading liabilities	70,305,297 1,501,000	27,275,503 474,918	15,728,174 970,249	1,269,128	-	114,578,102
已發行的存款證	Certificates of deposit issued	649,156	750,527	982,873	100,453 998,727	- 51,765	3,046,620 3,433,048
已發行的債務證券	Issued debt securities	12,008		34,127	2,770,030		2,816,165
後償債務	Subordinated notes	-	106,454	1,267,954	578,559	2,599,287	4,552,254
其他負債	Other liabilities	559,263	191,788	290,898	314,311		1,356,260
負債總額	Total liabilities						
(合約到期日)	(contractual maturity dates)	74,021,145	29,388,734	20,107,684	6,034,420	2,651,052	132,203,035
衍生工具現金流	Derivative cash flow						
按淨額結算之衍生金融工具	Derivative financial instruments						
拉迪顿研究之后,在中国	settled on net basis	37,958	(32,267)	9,791	71,008	2,644	89,134
按總額結算之衍生金融工具	Derivative financial instruments settled on a gross basis						
流出總額	Total outflow	19,358,838	13,691,101	9,497,697	2,389,077	569,454	45,506,167
流入總額	Total inflow	(19,371,677)	(13,823,511)	(9,336,362)	(1,410,923)	(546,199)	(44,488,672)
		(12,839)	(132,410)	161,335	978,154	23,255	1,017,495
			一個月以上但 三個月或以下	三個月以上	一年以上		
			3 months	至一年	至五年		
		一個月或以下	or less	Over	Over	五年以上	
集團	Group	Up to	but over	3 months	1 year	Over	合計
二零一零年十二月三十一日 ————————————————————	As at 31 Dec 2010	1 month	1 month	to 1 year	to 5 years	5 years	Total
非衍生工具現金流	Non-derivative cash flow						
負債	Liabilities						
銀行存款	Deposits from banks	705,775	12,620	705,774	136,982	-	1,561,151
客戶存款	Deposits from customers	63,792,103	20,928,195	11,930,795	1,604,691	-	98,255,784
持作買賣用途的負債 口 發行的 左 款 發	Trading liabilities	2,177,500	827,243	1,547,355	153,085	-	4,705,183
已發行的存款證 已發行的債務證券	Certificates of deposit issued Issued debt securities	335,611 8,096	1,024,428	2,765,929 24,025	643,373 2,007,654	53,604	4,822,945 2,039,775
後償債務	Subordinated notes	- 0,000	108,292	1,269,947	1,806,179	2,745,723	5,930,141
其他負債	Other liabilities	450,184	241,887	635,626	-		1,327,697
負債總額	Total liabilities						
(合約到期日)	(contractual maturity dates)	67,469,269	23,142,665	18,879,451	6,351,964	2,799,327	118,642,676
衍生工具現金流	Derivative cash flow						
按淨額結算之衍生金融工具	Derivative cash now Derivative financial instruments						
100 - 7 V	settled on net basis	6,933	8,118	13,303	118,060	10,983	157,397
按總額結算之衍生金融工具	Derivative financial instruments		,	,		,	,
	settled on a gross basis						
流出總額	Total outflow	22,928,970	11,745,532	14,969,614	2,177,435	951,378	52,772,929
流入總額	Total inflow	(23,038,386)	(11,877,189)	(14,803,401)	(1,159,072)	(873,256)	(51,751,304)
		(109,416)	(131,657)	166,213	1,018,363	78,122	1,021,625

### **NOTES TO THE FINANCIAL STATEMENTS**

(以港幣千元位列示)

#### 3. 財務風險管理(續)

3.4 流動資金風險(續)

#### 3.4.3 按合約到期日之未貼現現金流(續)

可用以應付所有負債及承擔未提取信貸承擔之資 產包括現金、在中央銀行的結餘、正收回之項目 及國庫債券、銀行貸款及墊款:和客戶貸款及墊 款。在日常業務中,部份按合約條款須於一年內 付還之客戶貸款將會延期。此外,債務證券及國 庫債券已被抵押用於擔保負債。本集團並可透過 出售證券及通過額外資金渠道(例如:回購市場) 以應付突發性資金淨流出。

#### 3.4.4 資產負債表外項目

下表包括以下項目:

- 已承諾授予客戶信貸及其他服務之貸款承 擔(經考慮本集團資產負債表外金融工具之 合約本金日期);
- 於申報日有關須按條款如期支付之財務擔保;
- 本集團為承租人之不可取消經營租約承擔 於未來須支付之最低租賃付款總額;及
- 購置房產及設備之資本承擔。

(Expressed in thousands of Hong Kong dollars)

- 3. Financial risk management (Continued)
- 3.4 Liquidity risk (Continued)

#### 3.4.3 Undiscounted cash flows by contractual maturities (Continued)

Assets available to meet all of the liabilities and to cover outstanding loan commitments include cash, central bank balances, items in the course of collection and treasury bills; loans and advances to banks; and loans and advances to customers. In the normal course of business, a proportion of customer loans contractually repayable within one year will be extended. In addition, debt securities and treasury bills have been pledged to secure liabilities. The Group would also be able to meet unexpected net cash outflows by selling securities and accessing additional funding sources such as asset-backed markets.

#### 3.4.4 Off-balance sheet items

Included in the table below are the following items:

- Loan commitments by reference to the dates of the contractual amounts of the Group's off-balance sheet financial instruments that commit it to extend credit to customers and other facilities;
- Financial guarantees based on the conditions existing at the reporting date as to what contractual payments are required;
- The future minimum lease payments under non-cancellable operating leases in respect of operating lease commitments where a Group company is the lessee; and
- Capital commitments for the acquisition of buildings and equipment.

### **NOTES TO THE FINANCIAL STATEMENTS**

(以港幣千元位列示)

#### (Expressed in thousands of Hong Kong dollars)

3. 財務風險管理(續)

3. Financial risk management (Continued)

- 3.4 流動資金風險(續)
- 3.4.4 資產負債表外項目 (續)
- 3.4 Liquidity risk (Continued)
- 3.4.4 Off-balance sheet items (Continued)

集團 二零一一年十二月三十一日 一	Group At 31 December 2011	一年以內 No later than 1 year	一年以後 至五年 <b>1-5 years</b>	五年以後 Over 5 years	合計 Total
貸款承擔	Loan commitments	51,030,689	3,239,398	9,871	54,279,958
擔保、承兑及	Guarantees, acceptances				
其他金融服務	and other financial facilities				
一 承兑	- Acceptances	34,954	-	-	34,954
- 擔保及備用信用証	- Guarantees and standby	014 005	010 010	00.017	700.000
明盟卫女举合田訂	letters of credit	314,365	312,018	83,217	709,600
- 跟單及商業信用証	<ul> <li>Documentary and commercial letters of credit</li> </ul>	1,746,475	-	-	1,746,475
遠期存款	Forward forward deposits placed	5,760	-	-	5,760
經營租約承擔	Operating lease commitments	111,119	130,749	78,946	320,814
資本承擔	Capital commitments	218,446			218,446
合計	Total	53,461,808	3,682,165	172,034	57,316,007
		一年以內	一年以後	五年以後	
集團	Group	No later	至五年	Over	合計
二零一零年十二月三十一日 ————————————————————	At 31 December 2010	than 1 year	1-5 years	5 years	Total
貸款承擔	Loan commitments	47,723,006	2,602,132	360,870	50,686,008
擔保、承兑及	Guarantees, acceptances and				
其他金融服務	other financial facilities				
一 承兑	- Acceptances	3,975	-	-	3,975
- 擔保及備用信用証	- Guarantees and standby				
	letters of credit	304,212	56,441	83,571	444,224
- 跟單及商業信用証	<ul> <li>Documentary and commercial</li> </ul>				
	letters of credit	743,792	106,719	-	850,511
遠期存款	Forward forward deposits placed	6,982	-	-	6,982
經營租約承擔	Operating lease commitments	91,499	112,212	63,298	267,009
資本承擔	Capital commitments	115,922			115,922
合計	Total	48,989,388	2,877,504	507,739	52,374,631

### **NOTES TO THE FINANCIAL STATEMENTS**

(以港幣千元位列示)

- 3. 財務風險管理(續)
- 3.5 金融資產及負債之公平值

(甲) 公平值之釐定

就於活躍市場買賣之金融工具,公平值之 釐定乃基於市場價格,或自彭博社及路透 社所取得之交易商或經紀人之報價。本集 團持有之金融資產所採用之市價為現時買 入價;而金融負債之適用市價為現時賣出 價。

凡金融工具之報價隨時且定期由交易所、 交易商、經紀人、行業組織、定價服務及 監管機構發佈,且報價反映實際及經常出 現按公平原則進行之市場交易,則被視作 為活躍市場報價之金融工具。倘未能符合 上述準則,則視為無活躍市場。反映非活 躍市場的狀況包括當買入/賣出價差價擴 大、或買入/賣出價之差價出現重大增 幅、或近期交易淡靜。

非於活躍市場買賣之金融工具之公平值乃 使用估值方法釐定。於該等方法中,公平 值乃根據相若之金融工具的可觀察資料來 估算,用模型估計預計現金流量之現值、 或使用於報告期末時存在之依據(例如倫敦 銀行同業拆息收益曲線、匯率、波動性、 相若之信貸息差及交易對手息差)等其他估 值方法作出估計。 (Expressed in thousands of Hong Kong dollars)

- 3. Financial risk management (Continued)
- 3.5 Fair values of financial assets and liabilities
  - (a) Determination of fair value

The fair value of financial instruments traded in active markets is based on quoted market prices, dealer price quotations or broker quotes from Bloomberg and Reuters. The quoted market price used for financial assets held by the Group is the current bid price; the appropriate quoted market price for financial liabilities is the current ask price.

A financial instrument is regarded as quoted in an active market if quoted prices are readily and regularly available from an exchange, dealer, broker, industry group, pricing service or regulatory agency, and those prices represent actual and regularly occurring market transactions on an arm's length basis. If the above criteria are not met, the market is regarded as being inactive. Indications that a market is inactive are when there is a wide bid-offer spread or significant increase in bid-offer spread or there are few recent transactions.

The fair value of financial instruments that are not traded in an active market is determined by using valuation techniques. In these techniques, fair values are estimated from observable data in respect of similar financial instruments, using models to estimate the present value of expected future cash flows or other valuation techniques using inputs (for example LIBOR yield curve, FX rates, volatilities, comparable credit spreads, and counterparty spreads) existing at the end of the reporting period.

### **NOTES TO THE FINANCIAL STATEMENTS**

(以港幣千元位列示)

(Expressed in thousands of Hong Kong dollars)

- 3. 財務風險管理(續)
- 3.5 金融資產及負債之公平值(續)

(甲) 公平值之釐定(續)

本集團使用獲廣泛認可的估值模型,包括 現值方法及期權定價模型,以釐定複雜性 較低之非規格化金融工具之公平值,例如 期權或利率及貨幣掉換。就該等金融工具 而言,輸入模型之參數一般為市場上可觀 察之資料。利率掉期之公平值乃按預計未 來現金流量之現值計算。遠期外匯合約之 公平值一般根據現行遠期匯率計算,而其 他衍生工具則按合適之定價模型定價,如 Black-Scholes期權定價模型。

本集團使用外間報價及其本身信貸風險息 差,以釐定其衍生負債及已選擇以公平值 計量之其他負債之現值。倘本集團之信貸 息差擴闊,負債之價值下降,本集團會確 認該等負債之收益。倘本集團之信貸息差 收窄,負債之價值上升,本集團會確認相 對該等負債之虧損。

如有需要,用於計量程序之價格數據及參 數會被仔細覆核及調整才應用,其中尤其 需要考慮當前的市場發展情況。 3. Financial risk management (Continued)

- 3.5 Fair values of financial assets and liabilities (Continued)
  - (a) Determination of fair value (Continued)

The Group uses widely recognised valuation models including present value techniques and option pricing models for determining the fair values of non-standardised financial instruments of lower complexity such as options or interest rate and currency swaps. For these financial instruments, inputs into models are generally market-observable. The fair value of interest-rate swaps is calculated as the present value of the estimated future cash flows. The fair value of foreign exchange forward contracts is generally based on current forward rates while other derivatives are valued using appropriate pricing models, such as Black-Scholes option pricing model.

The Group uses external price quotes and its own credit risk spreads in determining the current value for its derivative liabilities and other liabilities for which it has elected the fair value option. When the Group's credit spreads widen, the Group recognises a gain on these liabilities because the value of the liabilities has decreased. When the Group's credit spreads narrow, the Group recognises a loss on these liabilities because the value of the liabilities has increased.

Price data and parameters used in the measurement procedures applied are reviewed carefully and adjusted, if necessary, to take consideration of the current market developments.

### **NOTES TO THE FINANCIAL STATEMENTS**

(以港幣千元位列示)

- 3. 財務風險管理(續)
- 3.5 金融資產及負債之公平值(續)

(乙) 公平值體系

香港財務報告準則第7號根據輸入估值技術 使用之數據是否可觀察或不可觀察,而界 定估值方法分類之體系。可觀察之數據反 映來自獨立來源之市場資料。不可觀察之 數據反映本集團之市場假設。該兩種使用 之數據建立在下列之公平值體系:

#### 級別 內容

- 1 相同資產或負債於活躍市場中之報價 (未經調整)。本級別包括於交易所 (如香港交易所、倫敦證券交易所、 法蘭克福證券交易所、紐約證券交易 所)上市之權益性證券及債務工具, 以及於交易所買賣之衍生工具,例如 期貨(如納斯達克、標準普爾500)。
- 2 除第1級別所包括之報價外,其他資 產或負債能直接(即價格)或間接(即 從價格導出)地可觀察之數據,該級 別包括大多數場外衍生工具合約及已 發行之結構性債券。有關交易對手信 貸風險之數據參數來源包括倫敦銀行 同業拆息收益曲線或彭博社及路透 社。
- 3 資產或負債數據並非根據可觀察之市 場數據(不可觀察之數據)。本級別包 括具有大部份不顯著成份之股本投資 及債券工具。

此公平值體系要求當能取得可觀察之市場 數據時,則須運用相關資料。如可能,本 集團於估值時會考慮相關的及可觀察之市 場價格。 (Expressed in thousands of Hong Kong dollars)

#### 3. Financial risk management (Continued)

3.5 Fair values of financial assets and liabilities (Continued)

#### (b) Fair value hierarchy

HKFRS 7 specifies a hierarchy of valuation techniques based on whether the inputs to those valuation techniques are observable or unobservable. Observable inputs reflect market data obtained from independent sources; unobservable inputs reflect the Group's market assumptions. These two types of inputs have created the following fair value hierarchy:

#### Level Descriptions

2

- 1 Quoted prices (unadjusted) in active markets for identical assets or liabilities. This level includes listed equity securities and debt instruments on exchange (for example, Hong Kong Stock Exchange, London Stock Exchange, Frankfurt Stock Exchange, New York Stock Exchange) and exchanges traded derivatives like futures (for example, Nasdaq, S&P 500).
  - Inputs other than quoted prices included within Level 1 that are observable for the asset or liability, either directly (that is, as prices) or indirectly (that is, derived from prices). This level includes the majority of the over-thecounter derivative contracts, and issued structured debts. The sources of input parameters include LIBOR yield curve, or Bloomberg and Reuters for counterparty credit risk.
- 3 Inputs for the asset or liability that are not based on observable market data (unobservable inputs). This level includes equity investments and debt instruments with significant unobservable components.

The hierarchy requires the use of observable market data when available. The Group considers relevant and observable market prices in its valuations where possible.

### **NOTES TO THE FINANCIAL STATEMENTS**

(以港幣千元位列示)

集團

(Expressed in thousands of Hong Kong dollars)

3. 財務風險管理(續)

3. Financial risk management (Continued)

Assets and liabilities measured at fair value:

3.5 Fair values of financial assets and liabilities (Continued)

3.5 金融資產及負債之公平值(續)

(乙) 公平值體系(續)

(b) Fair value hierarchy (Continued)

按公平值計量之資產及負債:

二零一一年 十二月三十一日	Group At 31 Dec 2011	第1級 Level 1	第2級 Level 2	第3級 Level 3	合計 Total
內容	Descriptions				
以公平值計量且其 變動計入損益的金融資產	Financial assets at fair value through profit or loss				
持作買賣用途	Held for trading				
債務證券	Debt securities	-	5,406,176	-	5,406,176
指定以公平值計量且其	Designated at fair value				
變動計入損益	through profit or loss				
債務證券	Debt securities	-	8,776	-	8,776
衍生金融工具	Derivative financial instruments				
持作買賣用途	Held for trading	-	273,018	-	273,018
持有用作對沖	Held for hedging	-	366,613	-	366,613
可供出售之金融資產	Available-for-sale financial assets				
債務證券	Debt securities	-	16,936,671	4,078	16,940,749
權益性證券	Equity securities	195,171	75,659	75,227	346,057
按公平值計量之資產合計	Total assets measured at fair value	195,171	23,066,913	79,305	23,341,389
以公平值計量且其變動	Financial liabilities at fair value				
計入損益的金融負債	through profit or loss				
持作買賣用途	Held for trading	-	3,045,202	-	3,045,202
指定以公平值計量且其	Designated at fair value				
變動計入損益	through profit or loss	-	1,170,815	-	1,170,815
衍生金融工具	Derivative financial instruments				
持作買賣用途	Held for trading	-	203,637	-	203,637
持有用作對沖	Held for hedging		1,337,916		1,337,916
按公平值計量之負債合計	Total liabilities measured at fair value		5,757,570		5,757,570

界定為第3級別資產之金融資產為非上市權 益性證券及債券投資。其以成本值列示, 可視作公平值的合理近似值。 Financial assets classified as Level 3 assets represent investments in unlisted equity securities and debentures. They are stated at cost which is considered to be a reasonable approximation of fair value.

於截至二零一一年十二月三十一日及二零 一零年十二月三十一日止年度,概無金融 資產及負債轉入或轉出公平值體系中的第3 級別。賬面值之變動為外匯重估收益/虧 損。

For the year ended 31 December 2011 and 31 December 2010, there were no transfers of financial assets and liabilities into or out of the Level 3 fair value hierarchy. The changes in carrying value represent the exchange revaluation gains/losses.

### **NOTES TO THE FINANCIAL STATEMENTS**

(以港幣千元位列示)

隹儞

#### (Expressed in thousands of Hong Kong dollars)

3. 財務風險管理(續)

#### 3. Financial risk management (Continued)

(b) Fair value hierarchy (Continued)

- 3.5 金融資產及負債之公平值(續)
- 3.5 Fair values of financial assets and liabilities (Continued)

(乙) 公平值體系(續)

Group	15 A 100			
aroup	第1級	第2級	第 <b>3</b> 級	合計
At 31 Dec 2010	Level 1	Level 2	Level 3	Total
Descriptions				
Financial assets at fair value				
through profit or loss				
Held for trading				
Debt securities	-	5,362,955	-	5,362,955
Designated at fair value				
through profit or loss				
Debt securities	-	1,377	-	1,377
Derivative financial instruments				
Held for trading	-	474,594	-	474,594
Held for hedging	-	149,620	-	149,620
Available-for-sale financial assets				
Debt securities	-	17,012,900	4,078	17,016,978
Equity securities	80,886	52,496	75,302	208,684
Total assets measured at fair value	80,886	23,053,942	79,380	23,214,208
Financial liabilities at fair value				
through profit or loss				
Held for trading	-	4,700,893	-	4,700,893
Designated at fair value				
through profit or loss	-	1,666,701	-	1,666,701
Derivative financial instruments				
Held for trading	-	284,919	-	284,919
Held for hedging		1,000,466		1,000,466
Total liabilities measured at fair value	_	7,652,979	_	7,652,979
	Descriptions Financial assets at fair value through profit or loss Held for trading Debt securities Designated at fair value through profit or loss Debt securities Debt securities Derivative financial instruments Held for trading Held for hedging Available-for-sale financial assets Debt securities Equity securities Total assets measured at fair value through profit or loss Held for trading Designated at fair value through profit or loss Held for trading Designated at fair value through profit or loss Held for trading Designated at fair value through profit or loss Held for trading	Descriptions         Financial assets at fair value through profit or loss Held for trading Debt securities       –         Designated at fair value through profit or loss Debt securities       –         Derivative financial instruments Held for trading       –         National distruments       –         Held for hedging       –         Available-for-sale financial assets Debt securities       –         Det securities       –         Total assets measured at fair value through profit or loss Held for trading       –         Financial liabilities at fair value through profit or loss       –         Derivative financial instruments       –         Held for trading       –         Designated at fair value through profit or loss       –         Held for trading       –         Derivative financial instruments       –         Held for trading       –         Derivative financial instruments       –         Held for trading       –         Held for trading       –         Held for hedging       –	DescriptionsFinancial assets at fair value through profit or loss Held for trading Debt securities-5,362,955Designated at fair value through profit or loss Debt securities-1,377Derivative financial instruments Held for trading-474,594Held for trading-149,620Available-for-sale financial assets Debt securities-17,012,900Equity securities-17,012,900Equity securities-17,012,900Equity securities-474,594Held for hedging-17,012,900Equity securities-17,012,900Equity securities-4,700,893Designated at fair value through profit or loss Held for trading-4,700,893Designated at fair value through profit or loss-1,666,701Derivative financial instruments Held for trading-284,919Held for hedging-1,000,466	Descriptions         Financial assets at fair value         through profit or loss         Held for trading         Debt securities       -         Designated at fair value         through profit or loss         Debt securities       -         Derivative financial instruments         Held for trading       -         Held for hedging       -         Available-for-sale financial assets       -         Debt securities       -         Equity securities       -         Bo,886       52,496         75,302       79,380         Financial liabilities at fair value       80,886       23,053,942         through profit or loss       -       4,700,893       -         Held for trading       -       4,700,893       -         Designated at fair value       -       1,666,701       -         through profit or loss       -       1,666,701       -         Derivative financial instruments       -       284,919

### **NOTES TO THE FINANCIAL STATEMENTS**

(以港幣千元位列示)

(Expressed in thousands of Hong Kong dollars)

- 3. 財務風險管理(續)
- 3.5 金融資產及負債之公平值(續)

(丙) 未按公平值計量之金融工具

下表概述該等於本集團財務狀況表內未以 公平值列示之金融資產及負債之賬面值和 公平值。在披露財務資料時,此等公平值 乃根據(如適用)本集團以當時市場利率貼 現類同之金融工具未來合約約定的現金流 而估計。

#### 3. Financial risk management (Continued)

3.5 Fair values of financial assets and liabilities (Continued)

#### (c) Financial instruments not measured at fair value

The table below summarises the carrying amounts and fair values of those financial assets and liabilities not presented in the Group's statement of financial position at their fair value. For disclosure purposes, these fair values have been estimated by discounting the future contractual cash flows at the current market interest rate that is available to the Group for similar financial instruments, if applicable.

		賬面	直值	公平值		
		Carrying	g value	Fair v	alue	
		二零一一年	二零一零年	二零一一年	二零一零年	
集團	Group	2011	2010	2011	2010	
金融資產	Financial assets					
現金及在銀行的結餘	Cash and balances with banks	11,904,817	8,741,123	11,906,714	8,744,256	
在銀行一至十二個月內	Placements with banks maturing					
到期的存款	between one and twelve months	5,164,914	3,249,320	5,178,743	3,262,438	
客戶貸款	Advances to customers					
個人貸款	Loans to individuals					
- 信用卡	- Credit cards	4,261,547	3,793,409	4,262,025	3,793,538	
- 按揭貸款	– Mortgages	23,017,708	21,904,593	23,017,369	21,913,861	
- 其他	– Others	4,338,395	3,945,998	4,325,076	3,937,833	
企業貸款	Loans to corporate entities					
- 有期貸款	– Term Ioans	22,231,984	17,630,333	22,229,930	17,630,498	
- 按揭貸款	– Mortgages	11,132,055	10,523,436	11,131,636	10,528,761	
- 貿易融資	- Trade finance	6,990,330	4,548,252	6,990,399	4,548,282	
- 其他	- Others	10,662,014	10,402,967	10,539,857	10,397,969	
包括在貸款及應收	Investments in securities included in					
款項類別之證券投資	the loans and receivables category	6,899,300	7,795,981	5,819,503	7,167,316	
持至到期證券	Held-to-maturity securities	8,171,987	8,876,572	7,803,296	8,688,469	
金融負債	Financial liabilities					
銀行存款	Deposits from banks	2,384,503	1,523,547	2,385,887	1,526,492	
客戶存款	Deposits from customers	113,369,268	97,280,942	113,457,353	97,289,985	
已發行的存款證	Certificates of deposit issued	3,164,067	4,280,328	3,160,814	4,277,768	
已發行的債務證券	Issued debt securities	2,718,320	1,943,342	2,637,461	1,950,690	
後償債務	Subordinated notes	2,526,795	3,483,389	2,243,590	3,451,284	

### **NOTES TO THE FINANCIAL STATEMENTS**

(以港幣千元位列示)

- 3. 財務風險管理(續)
- 3.5 金融資產及負債之公平值(續)
  - (丙) 未按公平值計量之金融工具(續)
    - (i) 在銀行的存款和銀行貸款

在銀行的浮息存款及隔夜存款之公平 值乃其賬面值。固定利息存款之公平 值乃根據附有同類信貸風險及到期日 剩餘時間之債務以當前貨幣市場利率 計算之估計貼現現金流。

(ii) 客戶貸款及墊款

貸款及墊款之估計公平值指預計未來 將會收回的未來現金流之貼現數額。 預計現金流按現行市場利率貼現以釐 定公平值。

(iii) 證券投資

證券投資包含包括在貸款及應收款 項、及持至到期類別之附息資產。持 至到期資產和貸款及應收款項之公平 值乃依據市場價格或經紀/交易商報 價。倘未有此等資料,公平值之計量 乃採用附有相同信貸、到期日及收益 等特性的證券市場之報價。

(iv) 銀行存款、客戶存款、已發行的存款證及其他借入資金

無註明到期日之存款,包括不附息存 款,其公平值為即時付還之數額。未 有活躍市場報價之固定利息存款及其 他借款,其公平值乃根據採用附有相 同到期日剩餘時間之新債務息率計算 之貼現現金流而估量。

(v) 已發行的債務證券包括已發行 的後償債務

就未有市場報價之證券而言,則採用 適合到期日剩餘時間之當前收益曲線 之貼現現金流模型來估計公平值。 (Expressed in thousands of Hong Kong dollars)

- 3. Financial risk management (Continued)
- 3.5 Fair values of financial assets and liabilities (Continued)
  - (c) Financial instruments not measured at fair value (Continued)
    - (i) Placements with and advances to banks

The fair value of floating rate placements and overnight deposits is their carrying amount. The estimated fair value of fixed interest bearing deposits is based on discounted cash flows using prevailing money-market interest rates for debts with similar credit risk and remaining maturity.

(ii) Loans and advances to customers

The estimated fair value of loans and advances represents the discounted amount of estimated future cash flows expected to be received. Expected cash flows are discounted at current market rates to determine fair value.

(iii) Investment securities

Investment securities include interest-bearing assets included in the loans and receivables, and held to maturity categories. Fair value of held-to-maturity assets and loans and receivables is based on market prices or broker/dealer price quotations. Where this information is not available, fair value is estimated using quoted market prices for securities with similar credit, maturity and yield characteristics.

 Deposits and balances from banks, deposits from customers, certificates of deposit issued and other borrowed funds

The estimated fair value of deposits with no stated maturity, which includes non-interest bearing deposits, is the amount repayable on demand. The estimated fair value of fixed interest-bearing deposits and other borrowings not quoted in an active market is based on discounted cash flows using interest rates for new debts with similar remaining maturity.

 (v) Debt securities in issue including subordinated notes issued

For those notes where quoted market prices are not available, a discounted cash flow model is used based on current yield curve appropriate for the remaining term to maturity to estimate fair value.

### **NOTES TO THE FINANCIAL STATEMENTS**

(以港幣千元位列示)

- 3. 財務風險管理(續)
- 3.6 資本管理

本集團管理資本之目標為:

- 符合本集團機構有營運的市場之銀行業監
   管機構所設定之資本規定;
- 保障本集團持續發展業務之能力;
- 為股東爭取最高回報和帶給其他利益相關 者最佳利益;及
- 維持強大資本基礎以支持業務發展。

本集團管理層定期應用按巴塞爾委員會發出並由 香港金管局執行作監管用途指引之方法,監控集 團之香港銀行附屬公司,大新銀行及豐明銀行有 限公司(「豐明銀行」)之資本充足度及法定資本之 使用,每個季度向香港金管局申報有關規定的資 料。

香港金管局規定大新銀行及豐明銀行須維持法定 資本總額對加權風險數額比率(即資本充足比率) 不低於國際認可之最低標準8%。這些由本集團管 理層監管之銀行附屬公司其法定資本劃分為兩 級:

- 核心資本:股本、收益賬及由保留盈利撥
   付之儲備。核心資本已扣減商譽及其他無
   形資產之賬面值;及
- 附加資本:合資格永久及有期後償債務、 综合評估減值準備、監管儲備、及持有土 地及房產和可供出售權益性證券及債務證 券等價值重估的公平值收益。

附屬公司投資、在非附屬公司及股本之重大投 資、對有關連公司的風險承擔及在其他銀行的股 本投資等已自核心資本及附加資本扣減以計算法 定資本。 (Expressed in thousands of Hong Kong dollars)

- 3. Financial risk management (Continued)
- 3.6 Capital management

The Group's objectives when managing capital are:

- To comply with the capital requirements set by the banking regulators in the markets where the entities within the Group operate;
- To safeguard the Group's ability to continue its business as a going concern;
- To maximise returns to shareholders and optimise the benefits to other stakeholders; and
- To maintain a strong capital base to support the development of its business.

Capital adequacy of and the use of regulatory capital by the Group's Hong Kong banking subsidiaries, DSB and MEVAS Bank Limited ("Mevas"), are monitored regularly by the Group's management, employing techniques based on the guidelines developed by the Basel Committee, as implemented by the HKMA, for supervisory purposes. The required information is filed with the HKMA on a quarterly basis.

The HKMA requires DSB and Mevas to maintain a ratio of total regulatory capital to the risk-weighted amount (i.e. the capital adequacy ratio) at or above the internationally agreed minimum of 8%. These banking subsidiaries' regulatory capital as managed by the Group's management is divided into two tiers:

- Core capital: share capital, profit and loss, and reserves created by appropriations of retained earnings. The book value of goodwill and other intangible assets is deducted in arriving at core capital; and
- Supplementary capital: qualifying perpetual and term subordinated debts, collectively assessed impairment allowances, regulatory reserve, and fair value gains arising on revaluation of holdings of land and buildings and available-forsale equities and debt securities.

Investment in subsidiaries, significant investments in non-subsidiary companies and shares, exposures to connected companies and investments in other banks' equity are deducted from core capital and supplementary capital to arrive at the regulatory capital.

### **NOTES TO THE FINANCIAL STATEMENTS**

(以港幣千元位列示)

#### 3. 財務風險管理(續)

#### 3.6 資本管理(續)

加權風險數額包括資產負債表內及外之信貸風 險、市場風險和操作風險之加權風險數額合計。 資產負債表內風險根據債務人或各類風險性質分 類及依據香港金管局認可之外部信貸評級機構指 定的信貸評級或其他載於《銀行業(資本)規則》之 原則且已考慮減輕信貸風險對資本之影響來確定 其加權風險值,資產負債表外風險在未被分類及 加權風險計算前,已應用各項風險之相關信貸換 算系數換算其為信貸等值額,猶如當作其乃資產 負債表內風險。

本集團管理層定期按澳門金融管理局(「澳門金管局」)及中國銀行業監督管理委員會(「中國銀監 會」)就監管用途發出的指引之方法,監控集團之 澳門附屬銀行澳門商業銀行及中國附屬銀行大新 銀行(中國)之資本充足度及法定資本之使用。

澳門商業銀行及大新銀行(中國)分別向澳門金管 局及中國銀監會按季度呈報所需資料。澳門金管 局規定澳門商業銀行以及中國銀監會規定大新銀 行(中國)各須維持其自有資本或資本基礎對加權 風險總額之比率(即資本充足比率)不低於法定認 可之最低水平8%。

本集團若干非銀行附屬公司亦須遵循其他監管機 構(例如:證券及期貨事務監察委員會)之法定資 本規定。

#### 3.7 受託業務

本集團提供託管人、受託人、企業管理、投資管 理及諮詢服務予第三者,當中涉及本集團就不同 之金融工具作出分配及買賣決定。此等以受信身 份持有之資產,並不列入本集團之財務報表。此 等服務可引致本集團被追索錯誤管理之風險。 (Expressed in thousands of Hong Kong dollars)

#### 3. Financial risk management (Continued)

#### 3.6 Capital management (Continued)

Risk-weighted amount is the aggregate of the risk-weighted amounts for credit risk, market risk and operational risk, and covers both onbalance sheet and off-balance sheet exposures. On-balance sheet exposures are classified according to the obligor or the nature of each exposure and risk-weighted based on the credit assessment rating assigned by an external credit assessment institution recognised by the HKMA or other principles as set out in the Banking (Capital) Rules, taking into account the capital effects of credit risk mitigation. Offbalance sheet exposures are converted into credit-equivalent amounts by applying relevant credit conversion factors to each exposure, before being classified and risk-weighted as if they were on-balance sheet exposures.

Capital adequacy of and the use of regulatory capital by the Group's Macau banking subsidiary, BCM, and China's banking subsidiary, DSB China, are monitored regularly by the Group's management, employing techniques based on the guidelines provided by the Autoridade Monetaria de Macau ("AMCM") and the China Banking Regulatory Commission ("CBRC") respectively for supervisory purposes.

The required information is filed by BCM with the AMCM and by DSB China with the CBRC on a quarterly basis. The AMCM requires BCM and the CBRC requires DSB China to maintain a ratio of own funds or capital base to total risk weighted exposures (i.e. the capital adequacy ratio) at or above the agreed regulatory minimum of 8%.

Certain non-banking subsidiaries of the Group are also subject to statutory capital requirements from other regulatory authorities, such as the Securities and Futures Commission.

#### 3.7 Fiduciary activities

The Group provides custody, trustee, wealth management and advisory services to third parties, which involve the Group making allocation and purchase and sale decisions in relation to a variety of financial instruments. Those assets that are held in a fiduciary capacity are not included in the Group's financial statements. These services could give rise to the risk that the Group could be accused of mal-administration.

### **NOTES TO THE FINANCIAL STATEMENTS**

(以港幣千元位列示)

(Expressed in thousands of Hong Kong dollars)

#### 應用會計政策時之重要會計估計及判 斷

#### 4.1 重要會計估計及假設

本集團作出之估計及假設將會影響下一財政年度 內列報資產及負債之金額。本集團會根據過往經 驗及其他因素,包括在某些情況下,對未來事項 作出認為是合理的預期,並持續地評估所作出之 估計及判斷。估計及假設之改變可能對本集團於 作出改變之期內業績有重大影響。選擇及應用不 同之估計及假設和其後之變化,可能影響本集團 將來之溢利及淨資產值。本集團依據高層次評估 其主要會計估計及假設之改變對本集團呈報之資 產及負債之敏感度影響後,深信所採納之估計及 假設乃屬合適和合理,及呈列在本集團之財務報 表內之財務業績和狀況在所有重要性方面是公平 及合理。

#### (甲) 貸款及墊款減值準備

本集團至少每季檢視其貸款組合以評估其 減值。本集團會評估有任何顯著數據反映 貸款組合之預計現金流量於確認為個別貸 款現金流量減少前有重大的跌幅而作出判 斷,以確定減值虧損應否記錄於收益賬 上。這證據可能包括本集團借款人之還款 狀況有逆轉,或經濟情況與集團之資產拖 欠相關。當反映估計未來現金流量時,管 理層會按過往有相關貸款風險特性的資產 損失經驗,及與同類貸款組合客觀依據評 估。這個用以估計未來現金流量總額及時 間的方法及假設被定期檢閱,以減少預計 及實際損失之差異。

# 4. Critical accounting estimates, and judgements in applying accounting policies

#### 4.1 Critical accounting estimates and assumptions

The Group makes estimates and assumptions that affect the reported amounts of assets and liabilities within the next financial year. Estimates and judgements are continually evaluated and are based on historical experience and other factors, including expectations of future events that are believed to be reasonable under the circumstances. Changes in estimates and assumptions may have a significant impact on the results of the Group in the periods when changes are made. The application and selection of different estimates and assumptions, and their subsequent changes, could affect the Group's profit and net asset value in the future. The Group, based on its high-level assessment of the sensitivity impacts on the reported assets and liabilities of the Group arising from the changes in critical accounting estimates and assumptions, believes that the estimates and assumptions adopted are appropriate and reasonable, and the financial results and positions presented in the Group's financial statements are fair and reasonable in all material respects.

#### (a) Impairment allowances on loans and advances

The Group reviews its loan portfolios to assess impairment at least on a quarterly basis. In determining whether an impairment loss should be recorded in the income statement, the Group makes judgments as to whether there is any observable data indicating that there is a measurable decrease in the estimated future cash flows from a portfolio of loans before the decrease can be identified with an individual loan in that portfolio. This evidence may include observable data indicating that there has been an adverse change in the payment status of borrowers in a group, or economic conditions that correlate with defaults on assets in the Group. Management uses estimates based on historical loss experience for assets with credit risk characteristics and objective evidence of impairment similar to those in the portfolio when estimating its future cash flows of recoverable amounts. The methodology and assumptions used for estimating both the amount and timing of future cash flows are reviewed regularly to reduce any differences between loss estimates and actual loss experience.

### **NOTES TO THE FINANCIAL STATEMENTS**

4.

(以港幣千元位列示)

(Expressed in thousands of Hong Kong dollars)

- 應用會計政策時之重要會計估計及判 斷(續)
- 4.1 重要會計估計及假設(續)

#### (乙) 金融工具之公平值

本集團按公平值列賬之債務證券投資大部 份是依據公開之市場報價計量。由於二零 零八年之環球金融危機引致金融市場存在 問題,本集團察覺到市場的流動性下降及 某些證券之市場報價差距幅度擴大。本集 團在採納經判斷為最恰當報價作估值價 時,根據其參考對一系列可觀察到之報 價、近期之交易價、報價來源之可信性和 素質、及相同類別證券價格之評估。

#### (丙) 商譽及無形資產之評估

於業務合併中,繼初始確認商譽及無形資 產後,任何有關用於無形資產未來可產生 收益之假設之重大變動,包括被收購之企 業之未來收益現金流量,或因市場環境及 前景的重大改變而影響貼現率,將對此資 產之賬面價值作出調整。倘在某些情況 下,無形資產及商譽預期可收回之金額較 其賬面價值為低,則須確認該資產的減 值。

#### 4.2 應用集團會計政策之重大判斷

(甲) 投資物業與自用物業之區別

本集團自行釐定物業是否符合列作投資物 業的資格。在作出有關判斷時,本集團須 考慮該物業是否在不受本集團所持其他資 產協助下提供現金流量。業主自用物業所 提供之現金流量不僅來自物業本身,亦因 在生產或供應過程使用其他資產而產生。

- Critical accounting estimates, and judgements in applying accounting policies (Continued)
- 4.1 Critical accounting estimates and assumptions (Continued)

#### (b) Fair value of financial instruments

A majority of the Group's investments in debt securities carried at fair value are valued based on observable market quotations. As a consequence of the difficulties in financial markets caused by the 2008 global financial crisis, the Group had witnessed observable declines in market liquidity and the range of market quotations for certain securities have widened. The Group applies judgment in selecting the most appropriate quotation for valuation purposes based on its assessment of the range of observable quotations, recent observable transactions, the reliability and quality of the pricing source, and the value of securities of a similar nature.

#### (c) Goodwill and intangible asset valuation

For business combinations, subsequent to initial recognition of goodwill and intangible assets, any major change in the assumptions in relation to future benefits to be generated from the intangible assets, including future cash flow of benefits to be generated from the acquired entities, or discount rates which could be caused by major changes in market conditions and outlook, could result in adjustments to the carrying values of such assets. In the event that the expected recoverable amounts of goodwill and intangible assets are significantly lower than their carrying values, impairment of such assets would have to be recognised.

4.2 Critical judgments in applying the Group's accounting policies

### (a) Distinction between investment properties and owneroccupied properties

The Group determines whether a property qualifies as an investment property. In making its judgment, the Group considers whether the property generates cash flows largely independently of the other assets held by an entity. Owner-occupied properties generate cash flows that are attributable not only to property but also to other assets used in the production or supply process.

### **NOTES TO THE FINANCIAL STATEMENTS**

(以港幣千元位列示)

(Expressed in thousands of Hong Kong dollars)

- 應用會計政策時之重要會計估計及判 斷(續)
- 4.2 應用集團會計政策之重大判斷(續)

本集團若干物業之一部份乃用作賺取租金 或資本增值用途,而另一部份則為提供服 務或用作行政用途。倘這一部份可個別出 售(或根據一項融資租賃分開出租),本集 團則就不同部份分開入賬。倘不同部份不 能分開出售及該物業用作提供服務或行政 用途之部份極小,其將以投資物業入賬。 本集團將對確定有關服務用途之部份之重 要性而導致相關物業不符合為投資物業作 判斷,亦會在作出判斷時,分開考慮每項 物業。

(乙)可供出售權益性證券及包括在可供 出售、持至到期和貸款及應收款項 類別的債務證券投資之減值評估

本集團已於年末及截至本集團財務報表之 核準日期間對所持有之可供出售權益性證 券及包括在可供出售、持至到期和貸款及 應收款項類別的債務證券投資進行評估。 減值評估參考各發行人之財務實力及信貸 評級、行業發展和市場狀況、及信貸評級 機構提供之相同評級投資過往的損失紀 錄,按個別及綜合基準進行。除卻結構性 投資工具及該等已被評估為減值之持至到 期債務證券及貸款及應收款項類別的證券 外,本集團認為並無客觀或明確條件顯示 其任何其他可供出售、持至到期及貸款及 應收款項類別之投資證券已減值。

- 4. Critical accounting estimates, and judgements in applying accounting policies (Continued)
- 4.2 Critical judgments in applying the Group's accounting policies (Continued)
  - (a) Distinction between investment properties and owneroccupied properties (Continued)

Some properties comprise a portion that is held to earn rentals or for capital appreciation and another portion that is held to supply services or for administrative purposes. If these portions can be sold separately (or leased out separately under a finance lease), the Group accounts for the portions separately. If the portions cannot be sold separately, the property is accounted for as investment property only if an insignificant portion is held to supply services or for administrative purposes. Judgment is applied in determining whether ancillary services are so significant that a property does not qualify as investment property. The Group considers each property separately in making its judgment.

(b) Impairment assessment on available-for-sale equity securities, and investments in debt securities included in the available-for-sale, held-to-maturity and loans and receivables categories

The Group has conducted assessment of its available-for-sale equity securities, and investments in debt securities included in the available-for-sale ("AFS"), held-to-maturity ("HTM") and loans and receivables ("LNR") categories as of the end of the year and up to the date of the approval of the financial statements of the Group. Assessment for any impairment, on individual and collective basis, is made with reference to the financial strength and credit rating of each issuer, industry development and market conditions, and historical loss experience of a portfolio of similar credits provided by rating agencies. Apart from the investments in structured investment vehicles ("SIV"), and those HTM and LNR debt securities having been assessed as impaired, the Group has concluded that there are no objective or specific indications that any of its AFS, HTM and LNR securities is individually impaired.

⁽甲) 投資物業與自用物業之區別(續)

### **NOTES TO THE FINANCIAL STATEMENTS**

(以港幣千元位列示)

(Expressed in thousands of Hong Kong dollars)

- 應用會計政策時之重要會計估計及 判斷(續)
- 4.2 應用集團會計政策之重大判斷(續)
  - (乙)可供出售權益性證券及包括在可供 出售、持至到期和貸款及應收款項 類別的債務證券投資之減值評估 (續)

基於環球信貸市場之持續不明朗情況,本 集團按綜合基準對債務證券進行評估。根 據本集團之判斷,本集團察覺一些顯示某 債務證券類別之預計未來現金流可能會下 降之信息,但仍未能識別該下降與個別債 務證券有關。本集團之判斷已考慮所持證 券類別及評估市場波幅、信貸情況變動及 市場演變對可收回數額之影響。根據評 估,已於二零一一年就一債務證券類別已 確認一項綜合減值準備。

#### (丙) 持至到期證券

本集團遵循香港會計準則第39號之指引分 類具有固定或可予釐定付款及固定到期日 之非衍生金融資產為持至到期證券。此一 分類須作出重大判斷。在作出判斷時,本 集團評估其持有該等資產至到期之意向及 能力。倘本集團未能持有此等投資至到期 (不包括特別情況,例如在接近到期時出售 少量部分),整個類別則須被重新分類為可 供出售證券。該等投資將因而按其公平值 而非按攤餘成本計量。

(丁) 索償及或然承擔之評估

本集團須判斷是否須按香港會計準則第37 號《準備、或然負債及或然資產》就分銷(但 非發行或籌組)結構性投資予某些客戶而確 認償付準備。在作出該判斷時,本集團經 考慮各種因素包括最近之償付案例及法律 意見後,評估每個或同類訴訟之有關資料 及其履行責任須耗費償付之可能性和預計 之數額。

- 4. Critical accounting estimates, and judgements in applying accounting policies (Continued)
- 4.2 Critical judgments in applying the Group's accounting policies (Continued)
  - (b) Impairment assessment on available-for-sale equity securities, and investments in debt securities included in the available-for-sale, held-to-maturity and loans and receivables categories (Continued)

Given the continuing uncertain conditions in global credit markets, the Group has conducted an assessment of its debt securities on a collective basis. Based on its judgment, the Group identified certain information indicating a possible decrease in the estimated future cash flows from a certain group of debt securities, even though the decrease cannot yet be identified with an individual debt security. The judgment formed by the Group takes into account the nature of the securities held and its evaluation of the impact of market volatility, changes in credit conditions and market developments on the recoverable amounts. Based on its evaluation, a collective impairment allowance has been recognised for a group of debt securities in 2011.

#### (c) Held-to-maturity securities

The Group follows the guidance of HKAS 39 on classifying nonderivative financial assets with fixed or determinable payments and fixed maturity as held-to-maturity. This classification requires significant judgment. In making this judgment, the Group evaluates its intention and ability to hold such investments to maturity. If the Group fails to keep these investments to maturity other than for the specific circumstances – for example, selling an insignificant amount close to maturity – it will be required to reclassify the entire class as available-for-sale. The investments would therefore be measured at fair value, not amortised cost.

#### (d) Assessment of claims and contingencies

Judgment is needed to determine if provision for compensation to certain customers who had bought structured investments distributed (but not originated or arranged) by the Group need to be recorded in accordance with the requirements of HKAS 37 "Provisions, Contingent Liabilities and Contingent Assets". In making this judgment, the Group evaluates the information relating to each or similar cases, and the likelihood and estimated amount of outflow of resources which may be incurred to settle the obligation after considering factors such as recent settlement experiences and advice from legal counsel.

### **NOTES TO THE FINANCIAL STATEMENTS**

(以港幣千元位列示)

(Expressed in thousands of Hong Kong dollars)

#### 5. 營業分項報告

本集團根據香港財務報告準則第8號《營運業務分 項》編製分項報告。向包括行政總裁及其他執行 委員會成員之總營運決策人呈報而作為資源分配 及業績評估用途之資料,乃按個人銀行、商業銀 行、財資及海外銀行業務分類。本地銀行業務之 營運表現按業務活動分析,而海外銀行業務之營 運表現按業務機構分析。

本集團經考慮到本地業務之客戶群、產品及服 務,經濟環境和法規後,本集團劃分營運業務分 項為下列呈報分項:

- 個人銀行業務包括接受個人客戶存款、住
   宅樓宇按揭、私人貸款、透支和信用卡服
   務、保險業務的銷售和投資服務。
- 商業銀行業務包括接受存款、貸款、營運
   資金融資及貿易融資,其存款來源及融資
   客戶主要是工商業及機構性客戶,亦包括
   機械、汽車及運輸的租購及租賃。
- 財資業務主要包括外匯服務、中央貸存現
   金管理、利率風險管理、證券投資管理及
   集團整體之資金運用管理。
- 海外銀行業務包括由位於澳門和中國之海 外附屬公司提供之個人銀行和商業銀行業
   務及本集團於一間在中國設立之商業銀行 之權益。
- 其他包括未可直接歸類任何現有呈報分項 之營運業績之項目、集團投資及債務資金 (包括後償債務)。

5. Operating segment reporting

Segment reporting by the Group was prepared in accordance with HKFRS 8 "Operating Segments". Information reported to the chief operating decision maker, which includes the Chief Executive and other Executive Committee members, for the purposes of resource allocation and performance assessment, is determined on the basis of personal banking, commercial banking, treasury and overseas banking business. Operating performances are analysed by business activities for local banking business, and on business entity basis for overseas banking business.

Considering the customer groups, products and services of local businesses, the economic environment, and regulations, the Group splits the operating segments of the Group into the following reportable segments:

- Personal banking business includes the acceptance of deposits from individual customers and the extension of residential mortgage lending, personal loans, overdraft and credit card services, the provision of insurance sales and investment services.
- Commercial banking business includes the acceptance of deposits from and the advance of loans and working capital finance to commercial, industrial and institutional customers, and the provision of trade financing. Hire purchase finance and leasing related to equipment, vehicle and transport financing are included.
- Treasury activities are mainly the provision of foreign exchange services and centralised cash management for deposit taking and lending, interest rate risk management, management of investment in securities and the overall funding of the Group.
- Overseas banking businesses include personal banking, commercial banking business activities provided by overseas subsidiaries in Macau and China, and the Group's interest in a commercial bank in China.
- Others include results of operations not directly identified under other reportable segments, corporate investments and debt funding (including subordinated notes).

### **NOTES TO THE FINANCIAL STATEMENTS**

(以港幣千元位列示)

#### 5. 營業分項報告(續)

就分項報告而言,可直接認明為各個別分項之源 自客戶、產品及服務收入將直接呈報於有關分 項,而分項間資金運作及資源之收益及資金成本 按參照市場利率之轉讓價格機制分配至各分項。 分項間之交易乃根據授予第三者或與第三者交易 之同類條款定價。分項間之收入或支出於綜合賬 內抵銷。

所有不同分項之直接開支將歸類於有關的分項分 類。間接開支及支援部門開支乃根據開支性質, 按耗用之時間及工作量和分項營運收入,分配至 不同的分項及產品。不能合理地分配至各分項、 產品及支援部門之企業活動開支則作企業開支呈 列於「其他」項下。 (Expressed in thousands of Hong Kong dollars)

#### 5. Operating segment reporting (Continued)

For the purpose of segment reporting, revenue derived from customers, products and services directly identifiable with individual segments are reported directly under respective segments, while revenue and funding cost arising from inter-segment funding operation and funding resources are allocated to segments by way of transfer pricing mechanism with reference to market interest rates. Transactions within segments are priced based on similar terms offered to or transacted with external parties. Inter-segment income or expenses are eliminated on consolidation.

All direct costs incurred by different segments are grouped under respective segments. Indirect costs and support functions' costs are allocated to various segments and products based on effort and time spent as well as segments' operating income depending on the nature of costs incurred. Costs related to corporate activities that cannot be reasonably allocated to segments, products and support functions are grouped under Others as unallocated corporate expenses.

### NOTES TO THE FINANCIAL STATEMENTS

(以港幣千元位列示)

(Expressed in thousands of Hong Kong dollars)

#### 5. 營業分項報告(續)

#### 5. Operating segment reporting (Continued)

#### 截至二零一一年十二月三十一日止年度

#### For the year ended 31 December 2011

					海外			
		個人銀行	商業銀行		銀行業務		跨項目	
		Personal	Commercial	財資業務	Overseas	其他	Inter-	總計
		Banking	Banking	Treasury	Banking	Others	segment	Total
淨利息收入/(支出)	Net interest income/(expenses)	876,561	616,468	246,998	388,200	(208,993)	-	1,919,234
- 外界客戶	- external customers	221,406	857,364	642,439	376,363	(178,338)	_	1,919,234
一跨項目	- inter-segments	655,155	(240,896)	(395,441)	11,837	(30,655)	-	_
非利息收入/(支出)	Non-interest income/(expenses)	248,624	126,323	112,171	74,643	54,309	(29,904)	586,166
營運收入/(支出)	Total operating income/(expenses)	1,125,185	742,791	359,169	462,843	(154,684)	(29,904)	2,505,400
營運支出	Operating expenses	(809,793)	(259,537)	(107,740)	(326,285)	(53,675)	29,904	(1,527,126)
扣除減值虧損前之	Operating profit/(loss) before impairment							
營運溢利/(虧損)	losses	315,392	483,254	251,429	136,558	(208,359)	-	978,274
貸款減值虧損及其他信貸	Loan impairment losses and other credit							
撥備(提撥)/回撥	provisions (charged)/written back	(73,046)	43,815	(100,000)	(51,851)			(181,082)
扣除減值虧損後之營運溢利	Operating profit/(loss) after impairment							
/(虧損)	losses	242,346	527,069	151,429	84,707	(208,359)	-	797,192
出售投資物業,行產及其	Net (loss)/gain on disposal of and fair value							
他固定資產及其公平值	adjustment on investment properties,							
調整之淨(虧損)/收益	premises and other fixed assets	(11)	-	-	(177)	92,168	-	91,980
出售證券投資淨虧損	Net loss on disposal of investments in							
	securities	-	-	(28,175)	-	-	-	(28,175)
應佔聯營公司之業績	Share of results of an associate	-	-	-	353,404	-	-	353,404
應佔共同控制實體之業績	Share of results of jointly controlled entities					12,687		12,687
除税前溢利/(虧損)	Profit/(loss) before income tax	242,335	527,069	123,254	437,934	(103,504)	-	1,227,088
税項(支出)/回撥	Income tax (expense)/credit	(39,195)	(86,987)	(20,499)	(13,414)	10,573		(149,522)
除税後溢利/(虧損)	Profit/(loss) after income tax	203,140	440,082	102,755	424,520	(92,931)		1,077,566
截至二零一一年十二月三十一日	For the year ended							
止年度	31 December 2011							
折舊及攤銷費用	Depreciation and amortisation	54,110	19,469	12,283	48,751	21,499	-	156,112
於二零一一年十二月三十一日	As at 31 December 2011							
分項資產	Segment assets	28,558,556	43,816,296	48,481,204	23,954,589	5,681,153	(3,303,850)	147,187,948
分項負債	Segment liabilities	67,216,050	22,917,174	14,610,339	18,477,379	12,314,259	(3,303,850)	132,231,351

### **NOTES TO THE FINANCIAL STATEMENTS**

(以港幣千元位列示)

(Expressed in thousands of Hong Kong dollars)

### 5. 營業分項報告(續)

#### 5. Operating segment reporting (Continued)

#### 截至二零一零年十二月三十一日止年度

For the year ended 31 December 2010

					海外			
		個人銀行	商業銀行		銀行業務		跨項目	
		Personal	Commercial	財資業務	Overseas	其他	Inter-	總計
		Banking	Banking	Treasury	Banking	Others	segment	Total
淨利息收入/(支出)	Net interest income/(expenses)	866,702	744,733	196,901	285,499	(138,303)	-	1,955,532
一外界客戶	- external customers	451,449	801,492	528,129	305,858	(131,396)	-	1,955,532
一跨項目	- inter-segments	415,253	(56,759)	(331,228)	(20,359)	(6,907)	-	-
非利息收入/(支出)	Non-interest income/(expenses)	211,365	105,437	104,884	81,099	(6,636)	(26,005)	470,144
營運收入/(支出)	Total operating income/(expenses)	1,078,067	850,170	301,785	366,598	(144,939)	(26,005)	2,425,676
營運支出	Operating expenses	(654,054)	(241,562)	(82,477)	(273,521)	(52,809)	26,005	(1,278,418)
扣除減值虧損前之	Operating profit/(loss) before impairment							
營運溢利/(虧損)	losses	424,013	608,608	219,308	93,077	(197,748)	-	1,147,258
貸款減值虧損及其他信貸	Loan impairment losses and other credit					( - )		
撥備(提撥)/回撥	provisions (charged)/written back	(51,789)	48,534	(76,465)	(18,067)			(97,787)
扣除減值虧損後之營運溢利	Operating profit/(loss) after impairment							
/(虧損)	losses	372,224	657,142	142,843	75,010	(197,748)	-	1,049,471
出售投資物業,行產及其	Net (loss)/gain on disposal of and fair value							
他固定資產及其公平值	adjustment on investment properties,							
調整之淨(虧損)/收益	premises and other fixed assets	(359)	(2)	-	(140)	77,671	-	77,170
出售證券投資淨虧損	Net loss on disposal of investments in							
	securities	-	-	(192,598)	(6,301)	-	-	(198,899)
應佔聯營公司之業績	Share of results of an associate	-	-	-	249,001	-	-	249,001
應佔共同控制實體之業績	Share of results of jointly controlled entities	-	-	-	-	8,029	-	8,029
回購後償債務之淨收益	Net gain on repurchase of							
	subordinated notes					82,784		82,784
除税前溢利/(虧損)	Profit/(loss) before income tax	371,865	657,140	(49,755)	317,570	(29,264)	-	1,267,556
税項(支出)/回撥	Income tax (expense)/credit	(57,704)	(110,384)	8,208	(14,323)	(19,331)		(193,534)
除税後溢利/(虧損)	Profit/(loss) after income tax	314,161	546,756	(41,547)	303,247	(48,595)		1,074,022
截至二零一零年十二月三十一日	For the year ended							
止年度	31 December 2010							
折舊及攤銷費用	Depreciation and amortisation	38,850	11,784	14,716	51,696	17,049	-	134,095
於二零一零年十二月三十一日	As at 31 December 2010							
分項資產	Segment assets	26,616,109	35,878,097	47,658,498	20,460,700	5,807,460	(4,582,188)	131,838,676
分項負債	Segment liabilities	61,005,220	16,086,411	16,362,311	15,792,272	13,628,701	(4,582,188)	118,292,727

### **NOTES TO THE FINANCIAL STATEMENTS**

(以港幣千元位列示)

(Expressed in thousands of Hong Kong dollars)

#### 5. 營業分項報告(續)

外界客戶之收益乃來自位於香港、澳門及中國之 銀行附屬公司,集團所提供之主要產品與服務包 括接受存款、信貸融資、資產融資、提供客戶證 券投資服務等。

下表提供按區域歸類之資料。區域乃根據本集團 之法定機構向外界客戶提供服務,及與其商業交 易及建立關係之所在地而確認。

#### 5. Operating segment reporting (Continued)

Revenues from external customers were contributed from banking subsidiaries in Hong Kong, Macau and People's Republic of China, with major products and services including deposit taking, extension of credit, asset-based finance, securities investment services offered to customers.

The following tables provide information by geographical area, which was determined with reference to the domicile of the legal entities within the Group with business dealing and relationship with, and services to external customers.

		香港及其他 Hong Kong and Others	澳門 Macau	區域分項間 抵銷 Inter- segment elimination	總計 Total
截至二零一一年	For the year ended				
十二月三十一日止年度	31 December 2011				
營運收入	Operating income	2,275,074	230,669	(343)	2,505,400
除税前溢利	Profit before income tax	1,167,508	59,580	-	1,227,088
於二零一一年十二月三十一日	As at 31 December 2011				
資產合計	Total assets	135,044,208	13,731,520	(1,587,780)	147,187,948
負債合計	Total liabilities	122,345,445	11,473,686	(1,587,780)	132,231,351
無形資產及商譽	Intangible assets and goodwill	318,667	566,906	-	885,573
或然負債及承擔	Contingent liabilities and				
	commitments	58,998,608	1,953,302		60,951,910
				區域分項間	
				抵銷	
		香港及其他		Inter-	
		Hong Kong	澳門	segment	總計
		and Others	Macau	elimination	Total
截至二零一零年 十二月三十一日止年度	For the year ended 31 December 2010				
營運收入	Operating income	2,195,456	230,563	(343)	2,425,676
除税前溢利	Profit before income tax	1,228,456	39,100	-	1,267,556
於二零一零年十二月三十一日	As at 31 December 2010				
資產合計	Total assets	121,166,525	12,534,560	(1,862,409)	131,838,676
負債合計	Total liabilities	109,547,782	10,607,354	(1,862,409)	118,292,727
無形資產及商譽	Intangible assets and goodwill	318,667	581,459	_	900,126
或然負債及承擔	Contingent liabilities and				
	commitments	52,309,393	1,898,534		54,207,927

### **NOTES TO THE FINANCIAL STATEMENTS**

(以港幣千元位列示)

(Expressed in thousands of Hong Kong dollars)

### 6. 淨利息收入

#### 6. Net interest income

		二零一一年	二零一零年
		2011	2010
利息收入	Interest income		
現金及在銀行的結餘	Cash and balances with banks	336,652	118,527
證券投資	Investments in securities	572,200	546,191
客戶及銀行貸款	Advances to customers and banks	2,403,996	2,091,087
其他	Others		11
		3,312,848	2,755,816
利息支出	Interest expense		
銀行存款/客戶存款	Deposits from banks/Deposits from		
	customers	1,222,296	664,367
已發行的存款證	Certificates of deposit issued	38,977	18,355
已發行的債務證券	Issued debt securities	40,459	9,478
後償債務	Subordinated notes	81,020	89,953
其他	Others	10,862	18,131
		1,393,614	800,284
利息收入包括	Included within interest income		
上市投資之利息收入	Interest income on listed investments	486,473	426,261
非上市投資之利息收入	Interest income on unlisted investments	85,727	119,930
		572,200	546,191
非以公平值計量且其變動計入損益	Interest income on financial assets		
并以公十值前里且共爱期前八預益 的金融資產之利息收入	not at fair value through profit or loss	3,289,168	2,802,913
減值資產利息收入	Interest income on impaired assets	9,296	11,679
利息支出包括	Included within interest expense		
非以公平值計量且其變動計入損益	Interest expenses on financial liabilities		
的金融負債之利息支出	not at fair value through profit or loss	1,227,964	647,334

### NOTES TO THE FINANCIAL STATEMENTS

(以港幣千元位列示)

#### (Expressed in thousands of Hong Kong dollars)

7. 淨服務費及佣金收入

7. Net fee and commission income

		二零一一年	二零一零年
		2011	2010
服務費及佣金收入	Fee and commission income		
非以公平值計量且其變動	Fee and commission income from		
計入損益的金融資產及負債之	financial assets and liabilities not		
服務費及佣金收入	at fair value through profit or loss		
- 信貸有關之服務費及佣金	- Credit related fees and commissions	69,741	88,127
一 貿易融資	- Trade finance	44,327	38,997
- 信用卡	- Credit card	286,611	251,804
其他服務費及佣金收入	Other fee and commission income		
- 證券經紀佣金	<ul> <li>Securities brokerage</li> </ul>	49,602	46,100
- 保險銷售及服務	- Insurance distribution and services	41,971	33,544
- 零售投資基金及財富管理服務	- Retail investment and wealth		
	management services	65,466	16,819
- 其他服務費	- Other fees	75,608	81,198
		633,326	556,589
服務費及佣金支出	Fee and commission expense		
非以公平值計量且其變動	Fee and commission expense from		
計入損益的金融資產及負債	financial assets and liabilities not		
之服務費及佣金支出	at fair value through profit or loss		

- Handling fees and commission

- Other fees paid

- 手續費及佣金

- 已付其他服務費用

本集團向第三方提供託管、受託、企業管理及投 資管理服務。該等以受信人身份持有之資產並不 包含在此等財務報表內。

The Group provides custody, trustee, corporate administration, and investment management services to third parties. Those assets that are held in a fiduciary capacity are not included in these financial statements.

203,833

12,797

216,630

157,402

11,715

169,117

### **NOTES TO THE FINANCIAL STATEMENTS**

(以港幣千元位列示)

#### (Expressed in thousands of Hong Kong dollars)

### 8. 淨買賣收入

#### 8. Net trading income

	二零一一年	二零一零年
	2011	2010
Net gain arising from dealing in		
foreign currencies	245,497	266,204
Net gain on trading securities	1,177	99
Net loss from derivatives entered		
into for trading purpose	(42,775)	(82,926)
Net loss arising from financial instrument	S	
subject to fair value hedge	(61,379)	(58,620)
Net loss arising from financial instrument	s	
designated at fair value through		
profit or loss	(10,516)	(74,975)
	132,004	49,782
9. Other operating income		
	二零一一年	二零一零年
	2011	2010
Dividend income from investments in		
available-for-sale securities		
<ul> <li>Listed investments</li> </ul>	2.389	946
- Unlisted investments	· · ·	5,394
Gross rental income from investment	,	,
properties	19,238	12,198
Other rental income	5,448	5,331
	0,770	0,001
	foreign currencies Net gain on trading securities Net loss from derivatives entered into for trading purpose Net loss arising from financial instrument subject to fair value hedge Net loss arising from financial instrument designated at fair value through profit or loss 9. Other operating income Dividend income from investments in available-for-sale securities – Listed investments – Unlisted investments Gross rental income from investment properties	2011Net gain arising from dealing in foreign currencies245,497Net gain on trading securities1,177Net loss from derivatives entered into for trading purpose(42,775)Net loss arising from financial instruments subject to fair value hedge(61,379)Net loss arising from financial instruments designated at fair value through profit or loss(10,516)132,004132,0049. Other operating income $= = = - = #$ 2011Dividend income from investments in available-for-sale securities - Listed investments2,389 4,638Gross rental income from investment properties19,238

**37,466** 32,890

### **NOTES TO THE FINANCIAL STATEMENTS**

(以港幣千元位列示)

#### (Expressed in thousands of Hong Kong dollars)

#### 10. 營運支出

#### 10. Operating expenses

		二零一一年	二零一零年
		2011	2010
僱員薪酬及福利支出	Employee compensation		
(包括董事薪酬)(附註11)	and benefit expenses (including direc	ctors'	
	remuneration) (Note 11)	935,532	823,270
行產及其他固定資產支出,	Premises and other fixed assets		
不包括折舊	expenses, excluding depreciation		
一行產之租金	- Rental of premises	99,977	89,455
一其他	– Others	88,384	80,800
折舊(附註34)	Depreciation (Note 34)	141,559	112,099
廣告及推銷活動支出	Advertising and promotion costs	101,050	89,446
印刷、文具及郵費	Printing, stationery and postage	65,239	60,244
無形資產攤銷費用(附註33)	Amortisation expenses of intangible		
	assets (Note 33)	14,553	21,996
核數師酬金	Auditors' remuneration	6,493	5,780
其他(註)	Others (Note)	74,339	(4,672)
		1,527,126	1,278,418

#### 註:

#### Note:

包括在「其他」項下之營運支出已扣減過往就雷曼相關產 品所涉及支出及撥備之若干回撥列示。

### 11. 僱員薪酬及福利支出

# Operating expenses reported in "Others" were stated net of certain reversals of expenses and provisions previously incurred on Lehman Brothers related products.

#### 11. Employee compensation and benefit expenses

		二零一一年	二零一零年
		2011	2010
薪酬及其他人事費用	Salaries and other staff costs	894,721	791,169
以股份為基礎報酬準備回撥	Provision for share-based compensation		
(附註50)	reversed (Note 50)	(13,467)	(12,892)
退休金支出	Pension costs		
- 界定供款計劃	- defined contribution plans	54,278	44,993
		935,532	823,270

### **NOTES TO THE FINANCIAL STATEMENTS**

(以渚	<b>b幣千元位列示</b> )	(Expr	ressed in thousands of Hong Kong dollars)
11.	僱員薪酬及福利支出 (續)	11.	Employee compensation and benefit expenses (Continued)
最高	酬金之五位人士:	The	emoluments of the five highest paid individuals:
(i)	酬金總計	(i)	The aggregate emoluments
			<b>二零一一年</b> 二零一零年

	2011	2010
Salaries, housing, benefits in kind	and	
other allowances	59,173	57,210
Pensions	1,995	1,553
	61,168	58,763
	other allowances	Pensions 1,995

(ii) 五位最高收入人士的酬金組別如下:

(ii) The emoluments of the five highest paid individuals are within the following bands:

	X	、數
	Number of	individuals
	二零一一年	二零一零年
	2011	2010
港元 <b>HK\$</b>		
9,500,001 – 10,000,000	-	1
10,000,001 – 10,500,000	-	1
11,000,001 – 11,500,000	1	1
11,500,001 – 12,000,000	1	-
12,000,001 – 12,500,000	1	-
12,500,001 – 13,000,000	1	1
13,000,001 – 14,000,000	1	-
14,500,001 – 15,000,000	-	1
	5	5

在五位最高薪金收入之人士內,有四位(二零一零年:四位)為集團董事。其相關的董事酬金已 包括在隨後之附註12內。

本年內,本集團並無向任何五位最高收入人士支 付酬金,作為加入或加盟本集團之獎賞或離職補 償。

上述五位最高收入人士的酬金包括有關其在該年度所提供服務和本集團之業績的預提獎勵花紅。

Included in the emoluments of the five highest paid individuals were the emoluments of 4 (2010: 4) Directors. Their respective Directors' emoluments have been included in Note 12 below.

No emoluments were paid by the Group to any of the five highest paid individuals as an inducement to join or upon joining the Group or as compensation for loss of office during the year.

The emoluments of the five highest paid individuals shown above included incentive bonuses accrued in respect of the services rendered and the Group's performance for the financial year.

### **NOTES TO THE FINANCIAL STATEMENTS**

(以港幣千元位列示)

(Expressed in thousands of Hong Kong dollars)

```
12. 董事酬金
```

12. Directors' emoluments

各董事之薪酬如下述:

The remuneration of each Director is set out below:

			薪津及 實物利益 Salary,	有關年內提供 服務之預提 獎勵花紅 Incentive bonuses accrued in respect of	以股份為基礎		
		董事袍金	allowances	services	的支付		
截至二零一一年	Year ended	Directors'	and benefits	rendered	Share-based	退休金	合計
十二月三十一日止年度	31 December 2011	Fee	in kind	in the year	payment	Pensions	Total
主席	Chairman						
王守業先生	David Shou-Yeh Wong	500	3,960	8,500	-	-	12,960
執行董事	Executive directors						
黃漢興先生	Hon-Hing Wong (Derek Wong)	-	8,000	3,000	-	638	11,638
王伯凌先生	Gary Pak-Ling Wang	-	4,665	7,000	-	459	12,124
趙龍文先生	Lung-Man Chiu (John Chiu)	-	2,662	1,500	-	204	4,366
王祖興先生	Harold Tsu-Hing Wong	-	4,728	8,000	-	467	13,195
非執行董事	Non-executive directors						
小林一健先生	Kazutake Kobayashi	180	-	-	-	-	180
劉雪樵先生	Frederic Suet-Chiu Lau	72	-	-	-	-	72
獨立非執行董事	Independent non-executive directors						
莊先進先生	John W. Simpson	72	-	-	-	-	72
韓以德先生	David R. Hinde	72	-	-	-	-	72
史習陶先生	Robert Tsai-To Sze	300	-	-	-	-	300
梁君彥先生	Andrew Kwan-Yuen Leung	180	-	-	-	-	180
陳勝利先生	Seng-Lee Chan	221	-	-	-	-	221
董樂明先生	Lon Dounn	250	-	-	-	-	250
合計	Total	1,847	24,015	28,000	-	1,768	55,630

### **NOTES TO THE FINANCIAL STATEMENTS**

(以港幣千元位列示)

(Expressed in thousands of Hong Kong dollars)

12. 董事酬金	(續)	12.	Directors' e	emoluments	5 (Continued)		
				有關年內提供			
				服務之預提			
				獎勵花紅			
				Incentive			
			薪津及	bonuses			
			實物利益	accrued in			
			Salary,	respect of	以股份為基礎		
		董事袍金	allowances	services	的支付		
截至二零一零年	Year ended	Directors'	and benefits	rendered	Share-based	退休金	合計
十二月三十一日止年度	31 December 2010	Fee	in kind	in the year	payment	Pensions	Total
主席	Chairman						
王守業先生	David Shou-Yeh Wong	500	3,960	8,500	-	-	12,960
執行董事	Executive directors						
黃漢興先生	Hon-Hing Wong (Derek Wong)	-	8,000	6,000	-	575	14,575
王伯凌先生	Gary Pak-Ling Wang	-	3,900	6,000	-	345	10,245
趙龍文先生	Lung-Man Chiu (John Chiu)	-	2,644	1,500	-	184	4,328
王祖興先生	Harold Tsu-Hing Wong	-	3,250	7,500	-	288	11,038
劉雪樵先生	Frederic Suet-Chiu Lau	-	2,600	300	-	230	3,130
11 +1 /= ++ -+							
非執行董事	Non-executive directors						
小林一健先生	Kazutake Kobayashi	180	-	-	-	-	180
獨立非執行董事	Independent non-executive directors						
<u>强立</u> 非我门重争 莊先進先生	John W. Simpson	180	_	_	_	_	180
韓以德先生	David R. Hinde	180			_	_	180
史習陶先生	Robert Tsai-To Sze	300	_				300
义 目 阿 儿 生 梁 君 彦 先 生	Andrew Kwan-Yuen Leung	180	-	-	-	-	180
来 石	Seng-Lee Chan	180	-	_	_	_	180
咪胺利尤生 董樂明先生	Seng-Lee Gnan	130	-	-	-	-	180
里木竹儿工		13	-	-	-	-	15
合計	Total	1,713	24,354	29,800	-	1,622	57,489

### NOTES TO THE FINANCIAL STATEMENTS

(以港幣千元位列示)

(Expressed in thousands of Hong Kong dollars)

### 13. 貸款減值虧損及其他信貸撥備 13. Loan impairment losses and other credit provisions

		二零一一年	二零一零年
		2011	2010
貸款減值虧損	Loan impairment losses		
客戶貸款	Advances to customers	81,082	21,477
銀行貸款	Advances to banks		(155)
		81,082	21,322
貸款及其他款項減值虧損淨支出/(回撥)	Net charge/(reversal) of impairment		
	losses on advances		
	and other accounts		
一 個別評估	<ul> <li>Individually assessed</li> </ul>	108,772	1,556
- 綜合評估	<ul> <li>Collectively assessed</li> </ul>	(27,690)	19,766
		81,082	21,322
當中包括	Of which		
- 新增及額外準備(包括於年內直接撇銷之金額)	- new and additional allowances		
	(including amounts directly		
	written off in the year)	191,205	181,793
一 回撥	- releases	(35,389)	(90,277)
— 收回	- recoveries	(74,734)	(70,194)
		81,082	21,322
其他信貸撥備	Other credit provisions		
包括貸款及應收款項	Net charge of impairment losses on		
類別之證券投資之	investments in securities included		
減值虧損淨支出	in the loans and receivables category		
一 個別評估	<ul> <li>Individually assessed</li> </ul>	-	76,465
- 綜合評估	- Collectively assessed	100,000	
		100,000	76,465
收益賬中淨支出	Net charge to income statement	181,082	97,787

### **NOTES TO THE FINANCIAL STATEMENTS**

(以港幣千元位列示)

(Expressed in thousands of Hong Kong dollars)

- 14. 出售行產及其他固定資產及行產重估 之淨虧損
- 14. Net loss on disposal and revaluation of premises and other fixed assets

		二零一一年	二零一零年
		2011	2010
行產重估之減值虧損之支出	Deficit charged on revaluation of		
	premises	(991)	(161)
出售行產之淨收益	Net gain on disposal of premises	-	2,409
出售其他固定資產之淨虧損	Net loss from disposal of other		
	fixed assets	(188)	(2,348)
		(1,179)	(100)

15. 出售投資物業及其公平值調整之淨收 益

# 15. Net gain on disposal of and fair value adjustment on investment properties

		二零一一年	二零一零年
		2011	2010
投資物業公平值調整之淨收益	Net gain on fair value adjustment		
	on investment properties	93,423	74,726
出售投資物業之淨(虧損)/收益	Net (loss)/gain on disposal of investment		
	properties	(264)	2,544
		93,159	77,270

### **NOTES TO THE FINANCIAL STATEMENTS**

(以港幣千元位列示)

#### (Expressed in thousands of Hong Kong dollars)

#### 16. 出售及回購金融工具之淨虧損

## 16. Net loss on disposal and repurchase of financial instruments

		二零一一年	二零一零年
		2011	2010
回購後償債務淨收益(註(甲))	Net gain on repurchase of		
	subordinated notes (Note (a))	-	82,784
出售可供出售證券淨收益	Net gain on disposal of available-		
	for-sale securities	7,847	3,468
出售包括在貸款及應收款項類別之證券投資淨虧損	Net loss on disposal of investments		
	in securities included in the loans		
	and receivables category	(38,515)	(136,530)
出售持至到期證券淨收益/(虧損)(註(乙))	Net gain/(loss) on disposal of		
	held-to-maturity securities (Note (b))	2,493	(65,837)
		(28,175)	(116,115)

註:

- (甲) 於二零一零年,本集團在取得香港金管局預先同 意後,以折讓價回購名義本金總額為七千五百萬 美元由大新銀行於二零零七年二月十六日發行之 永久定息後償債務(「債務」)(附註41(丁))。原先 用於掉換債務利率至浮動利息基礎之名義合約總 額七千五百萬美元之相關利率掉期亦因此回購而 終止。所錄取之淨收益乃自該債務回購及終止相 關利率掉期而兑現之淨收益。該債務被回購之部 份原先符合界定為大新銀行之高級附加資本,但 於回購完成後已被註銷並終止確認為大新銀行之 負債及附加資本。
- (乙) 於二零一一年及二零一零年之出售乃經考慮其風險及外在因素。

#### Note: (a)

During 2010, the Group, after receiving the prior consent of the HKMA, repurchased a total of US\$75 million notional principal value of the Perpetual Subordinated Fixed Rate Notes issued by DSB on 16 February 2007 (the "Notes") at a discount (Note 41(d)). Notional contract amount of the associated interest rate swap totalling US\$75 million originally taken to swap the interest rate of the Notes to a floating rate basis was also terminated upon the repurchase. The net gain recorded is the net realised gain arising from the repurchase of the Notes and the termination of the related interest rate swap. The repurchased part of the Notes, previously qualified as upper supplementary capital of DSB, were cancelled and derecognised as the DSB's liability and also supplementary capital upon the completion of the repurchase.

(b) The disposal in 2011 and 2010 were made after considering risk and external factors.

### **NOTES TO THE FINANCIAL STATEMENTS**

(以港幣千元位列示)

### 17. 税項支出

香港利得税乃按照年內估計應課税溢利以税率 16.5%(二零一零年:16.5%)提撥準備。海外税 項支出乃按年內海外估計應課税溢利依本集團經 營業務地區之現行税率計算。

遞延税項是採用負債法就暫時差異,以税率 16.5%(二零一零年:16.5%)作全數確認。 (Expressed in thousands of Hong Kong dollars)

#### 17. Income tax expense

Hong Kong profits tax has been provided at the rate of 16.5% (2010: 16.5%) on the estimated assessable profit for the year. Taxation on overseas profits has been calculated on the estimated assessable profit for the year at the rates of taxation prevailing in the countries in which the Group operates.

Deferred taxation is calculated in full on temporary differences under the liability method using a taxation rate of 16.5% (2010:16.5%)

		二零一一年	二零一零年
		2011	2010
本年度税項:	Current income tax:		
香港利得税	Hong Kong profits tax	128,044	129,552
海外税項	Overseas taxation	14,479	13,723
於過往年度不足之撥備	Under-provision in prior years	2,369	3,781
遞延税項(附註 <b>42</b> )	Deferred income tax (Note 42)		
一關於暫時差異的產生及撥回	- Origination and reversal of temporary		
	differences	4,630	46,478
税項支出	Income tax expense	149,522	193,534

### **NOTES TO THE FINANCIAL STATEMENTS**

(以港幣千元位列示)

(Expressed in thousands of Hong Kong dollars)

### 17. 税項支出(續)

#### 17. Income tax expense (Continued)

本集團除税前溢利之税項有別於綜合各公司加權 平均税率計算之理論數額如下: The tax on the Group's profit before income tax differs from the theoretical amount that would arise using the weighted average tax rate applicable to profits of the consolidated companies as follows:

		二零一一年	二零一零年
		2011	2010
除税前溢利	Profit before income tax	1,227,088	1,267,556
按適用於各地區溢利之本地	Tax calculated at domestic tax rates		
税率計算之税項	applicable to profits in the respective		
	countries	202,470	209,147
税項調整源於:	Tax effects of:		
其他國家之不同税率	Different taxation rates in other countries	s <b>(3,875)</b>	(1,394)
無需徵税之收入	Income not subject to taxation	(35,157)	(34,105)
不能扣減的支出	Expenses not deductible	44,120	58,515
以税後基礎呈報之聯營公司及	Results of associates and jointly		
共同控制實體之業績	controlled entities reported net of tax	(60,405)	(42,410)
於過往年度不足之撥備	Under-provision in prior years	2,369	3,781
税項支出	Income tax expense	149,522	193,534

### **NOTES TO THE FINANCIAL STATEMENTS**

(以港幣千元位列示)

(Expressed in thousands of Hong Kong dollars)

#### 18. 股東應佔溢利

列於本公司財務報表內之股東應佔溢利為 349,196,000港元(二零一零年:溢利68,742,000 港元)。

#### 19. 股息

#### 18. Profit attributable to shareholders

The profit attributable to shareholders is dealt with in the financial statements of the Company to the extent of HK\$349,196,000 (2010: profit of HK\$68,742,000).

#### 19. Dividends

		二零一一年	二零一零年
公司	Company	2011	2010
一 已付中期股息:每股普通股 <b>0.08</b> 港元	Interim dividend paid of HK\$0.08		
(二零一零年:每股0.07港元)	(2010: HK\$0.07) per ordinary share	97,835	77,823
擬派末期股息:每股普通股0.20港元	Proposed final dividend of HK\$0.20	,	,020
(二零一零年:每股0.20港元)	(2010: HK\$0.20) per ordinary share	244,587	244,587
		342,422	322,410
20. 每股盈利	20. Earnings per share		
		二零一一年	二零一零年
		2011	2010
		港元	港元
		(HK\$)	(HK\$)
每股盈利	Earnings per share		
基本	Basic	0.88	0.92
攤薄	Diluted	0.88	0.92

### **NOTES TO THE FINANCIAL STATEMENTS**

(以港幣千元位列示)

(Expressed in thousands of Hong Kong dollars)

### 20. 每股盈利(續)

每股基本盈利乃按照盈利1,078,300,000港元(二 零一零年:1,074,110,000港元)及年內已發行普 通股股份之加權平均數1,222,934,755股(二零一 零年:1,162,588,278股)計算。

每股攤薄盈利乃按照盈利1,078,300,000港元(二 零一零年:1,074,110,000港元)及年內已發行普 通股股份之加權平均數1,222,980,081股(二零一 零年:1,162,588,278股)並就所有對普通股潛在 攤薄的影響予以調整計算。

### 21. 現金及在銀行的結餘

#### 20. Earnings per share (Continued)

The calculation of basic earnings per share is based on earnings of HK\$1,078,300,000 (2010: HK\$1,074,110,000) and the weighted average number of 1,222,934,755 (2010: 1,162,588,278) ordinary shares in issue during the year.

The calculation of fully diluted earnings per share is based on earnings of HK\$1,078,300,000 (2010: HK\$1,074,110,000) and the weighted average number of 1,222,980,081 (2010: 1,162,588,278) ordinary shares in issue during the year after adjusting for the effect of all dilutive potential ordinary shares.

#### 21. Cash and balances with banks

		集	惠	公	司
		Gro	up	Company	
		二零一一年	二零一零年	二零一一年	二零一零年
		2011	2010	2011	2010
現金及在銀行的結餘	Cash and balances with banks	4,278,370	5,676,180	4,024	1,008,944
通知及短期存款	Money at call and short notice	7,626,447	3,064,943	7,073	7,066
		11,904,817	8,741,123	11,097	1,016,010
22. 在銀行的存款	22. Place	ements with ba	inks		

		二零一一年	二零一零年
集團	Group	2011	2010
在銀行一至十二個月內	Placements with banks maturing		
到期的存款	between one and twelve months	5,164,914	3,249,320

### **NOTES TO THE FINANCIAL STATEMENTS**

(以港幣千元位列示)

#### (Expressed in thousands of Hong Kong dollars)

- 23. 持作買賣用途的證券及指定以公平值 計量且其變動計入損益的金融資產
- 23. Trading securities and financial assets designated at fair value through profit or loss

		二零一一年	二零一零年
集團	Group	2011	2010
持作買賣用途的證券:	Trading securities:		
債務證券:	Debt securities:		
- 香港上市	– Listed in Hong Kong	533,415	781,231
一 非上市	– Unlisted	4,872,761	4,581,724
持作買賣用途的證券總額	Total trading securities	5,406,176	5,362,955
指定以公平值計量且其變動計入	Financial assets designated		
損益的金融資產:	at fair value through profit or loss:		
債務證券:	Debt securities:		
- 香港以外上市	<ul> <li>Listed outside Hong Kong</li> </ul>	8,776	1,377
持作買賣用途的證券及指定以公平值計量	Total trading securities and financial		
且其變動計入損益的金融資產總額	assets designated at fair value through		
	profit or loss	5,414,952	5,364,332
包括在債務證券內有:	Included within debt securities are:		
- 包括在持作買賣用途證券之政府債券	- Government bonds included in		
	trading securities	5,404,319	5,354,258
- 其他債務證券	- Other debt securities	10,633	10,074
		5,414,952	5,364,332

於二零一一年及二零一零年十二月三十一日,上 述債務證券投資結餘內並無包括持有存款證。

持作買賣用途的證券及指定以公平值計量且其變 動計入損益的金融資產按發行機構類別分析如 下:

held included in the above balances of investments in debt securities.

As at 31 December 2011 and 2010, there were no certificates of deposit

Trading securities and financial assets designated at fair value through profit or loss are analysed by categories of issuers as follows:

		二零一一年	二零一零年
集團	Group	2011	2010
- 中央政府和中央銀行	- Central governments and central banks	5,404,319	5,354,258
- 公營機構	- Public sector entities	1,433	4,114
- 銀行及其他金融機構	- Banks and other financial institutions	424	4,583
一 企業	- Corporate entities	8,776	1,377
		5,414,952	5,364,332

### **NOTES TO THE FINANCIAL STATEMENTS**

(以港幣千元位列示)

(Expressed in thousands of Hong Kong dollars)

#### 24. 衍生金融工具

#### 24. Derivative financial instruments

於二零一一年十二月三十一日未到期衍生工具合 約之名義本金及其公平值如下:

The notional principal amounts of outstanding derivatives contracts and their fair values as of 31 December 2011 were as follows:

		合約/ 名義金額 Contract∕	公平 Fair va	
		notional	資產	
集團	Group	amount	Assets	Liabilities
1) 持作買賣用途之衍生工具	1) Derivatives held for trading			
a) 外匯衍生工具	a) Foreign exchange derivatives			
遠期及期貨合約	Forward and future contracts	42,691,478	231,257	(89,675)
貨幣掉換	Currency swaps	189,270	-	(21,753)
購入及沽出外匯期權	Currency options purchased and written	1,554,859	4,317	(4,299)
b) 利率衍生工具	b) Interest rate derivatives			
利率期貨	Interest rate futures	3,300,805	270	-
利率掉期	Interest rate swaps	9,735,389	7,297	(87,910)
c) 權益性衍生工具	c) Equity derivatives			
購入及沽出權益性期權	Equity options purchased and written			
持作買賣用途之衍生工具	Total derivative assets/(liabilities)			
資產/(負債)合計	held for trading	57,471,801	243,141	(203,637)
2) 持作對沖用途之衍生工具	2) Derivatives held for hedging			
<ul> <li>a) 指定以公平值對沖</li> <li>之衍生工具</li> </ul>	a) Derivatives designated as fair value hedges			
利率掉期	Interest rate swaps	15,288,995	366,613	(1,337,916)
持作對沖用途之衍生工具	Total derivative assets/(liabilities)			
資產/(負債)合計	held for hedging	15,288,995	366,613	(1,337,916)
3) 按會計準則不符合作對沖	3) Derivatives not qualified as hedges for accounting			
用途,但與指定以公平值	purposes but which are managed in conjunction			
計量且其變動計入損益的	with the financial instruments designated at			
金融工具一同管理 之衍生工具	fair value through profit or loss			
貨幣掉換	Currency swaps	_	_	-
利率掉期	Interest rate swaps	1,164,990	29,877	
不符合作對沖用途之衍生工具	Total derivative assets not			
資產合計	qualified as hedges	1,164,990	29,877	
已確認之衍生金融工具	Total recognised derivative financial			
資產/(負債)合計	assets/(liabilities)	73,925,786	639,631	(1,541,553)

### **NOTES TO THE FINANCIAL STATEMENTS**

(以港幣千元位列示)

(Expressed in thousands of Hong Kong dollars)

#### 24. 衍生金融工具(續)

#### 24. Derivative financial instruments (Continued)

於二零一零年十二月三十一日未到期衍生工具合 約之名義本金及其公平值如下: The notional principal amounts of outstanding derivatives contracts and their fair values as of 31 December 2010 were as follows:

△約 /

		合約/		
		名義金額	公平	值
		Contract/	Fair va	lues
		notional	資產	負債
集團	Group	amount	Assets	Liabilities
1) 持作買賣用途之衍生工具	1) Derivatives held for trading			
a) 外匯衍生工具	a) Foreign exchange derivatives			
遠期及期貨合約	Forward and future contracts	49,623,010	264,539	(114,276)
貨幣掉換	Currency swaps	189,434	-	(21,773)
購入及沽出外匯期權	Currency options purchased and written	389,362	1,225	(1,218)
b) 利率衍生工具	b) Interest rate derivatives			
利率期貨	Interest rate futures	8,161,965	533	(4,992)
利率掉期	Interest rate swaps	5,858,913	18,595	(142,617)
c) 權益性衍生工具	c) Equity derivatives			
購入及沽出權益性期權	Equity options purchased and written	2,809	43	(43)
持作買賣用途之衍生工具	Total derivative assets/(liabilities)			
資產/(負債)合計	held for trading	64,225,493	284,935	(284,919)
2) 持作對沖用途之衍生工具	2) Derivatives held for hedging			
a) 指定以公平值對沖 之衍生工具	a) Derivatives designated as fair value hedges			
利率掉期	Interest rate swaps	14,132,574	149,620	(1,000,466)
持作對沖用途之衍生工具	Total derivative assets/(liabilities)			
資產/(負債)合計	held for hedging	14,132,574	149,620	(1,000,466)
3) 按會計準則不符合作對沖	3) Derivatives not qualified as hedges for accounting			
用途,但與指定以公平值	purposes but which are managed in conjunction			
計量且其變動計入損益的	with the financial instruments designated			
金融工具一同管理 之衍生工具	at fair value through profit or loss			
貨幣掉換	Currency swaps	395,603	112,779	_
利率掉期	Interest rate swaps	1,235,995	76,880	-
不符合作對沖用途之衍生工具	Total derivative assets not			
資產合計	qualified as hedges	1,631,598	189,659	
已確認之衍生金融工具	Total recognised derivative financial			
資產/(負債)合計	assets/(liabilities)	79,989,665	624,214	(1,285,385)

披露衍生工具之公平值時已考慮有效之雙邊淨額 結算安排的影響。 The effect of bilateral netting agreements has been taken into account in disclosing the fair value of derivatives.

### **NOTES TO THE FINANCIAL STATEMENTS**

(以港幣千元位列示)

(Expressed in thousands of Hong Kong dollars)

#### 24. 衍生金融工具 (續)

上述根據巴塞爾準則II計算及未計入本集團訂立之 雙邊淨額結算安排之影響之資產負債表外項目的 信貸風險加權數額,呈列如下:

#### 24. Derivative financial instruments (Continued)

The credit risk weighted amounts of the above off-balance sheet exposures calculated under Basel II basis and without taking into account the effect of bilateral netting arrangements that the Group entered into, are as follows:

		二零一一年	二零一零年
集團	Group	2011	2010
衍生工具	Derivatives		
匯率合約	Exchange rate contracts	435,921	417,812
利率合約	Interest rate contracts	181,052	155,217
其他合約	Other contracts		92
		616,973	573,121

此等工具之合約數額僅為其於報告期末的交易 量,並不代表其風險數額。

信貸風險加權數額乃參考香港金管局發出之《銀 行業(資本)規則》而計算之數額,計算所得之數 額則視乎交易對手及各項合約到期特性而定。 The contract amounts of these instruments indicate the volume of transactions outstanding as at the end of the reporting period. They do not represent the amounts at risk.

The credit risk weighted amounts are the amounts that have been calculated with reference to the Banking (Capital) Rules issued by the HKMA. The amounts calculated are dependent upon the status of the counterparty and the maturity characteristics of each type of contract.

對沖方法及會計處理方式於附註2.9披露。

本集團採用以利率掉期形式之公平值對沖來對沖 包括在貸款及應收款項類別之證券投資、可供出 售債務證券及已發行負債之部份現有利率風險。 對沖工具之虧損為143,529,000港元(二零一零 年:虧損為154,709,000港元)。對沖項目應佔對 沖風險之收益為82,150,000港元(二零一零年:收 益為96,089,000港元)。此淨影響已呈列於附註8 之「用公平值對沖的相關金融工具之淨虧損」內。 The hedging practices and accounting treatment are disclosed in Note 2.9.

The Group hedges a portion of its existing interest rate risk in investments in securities included in the loans and receivables category, available-for-sale debt securities and issued liabilities by fair value hedges in the form of interest rate swap. The losses on the hedging instruments were HK\$143,529,000 (2010: losses of HK\$154,709,000). The gains on the hedged item attributable to the hedged risk were HK\$82,150,000 (2010: gains of HK\$96,089,000). The net impact is disclosed in "Net loss arising from financial instruments subject to fair value hedge" in Note 8.

### **NOTES TO THE FINANCIAL STATEMENTS**

(以港幣千元位列示)

#### (Expressed in thousands of Hong Kong dollars)

#### 25. 各項貸款及其他賬目

#### 25. Advances and other accounts

帚左

		二零一一年	二零一零年
集團	Group	2011	2010
個人貸款及墊款	Loans and advances to individuals		
- 信用卡	- Credit cards	4,261,547	3,793,409
- 按揭貸款	– Mortgages	23,017,708	21,904,593
- 其他	- Others	4,338,395	3,945,998
企業貸款及墊款	Loans and advances to corporate entitie	S	
- 有期貸款	– Term loans	22,231,984	17,630,333
- 按揭貸款	– Mortgages	11,132,055	10,523,436
一 貿易融資	- Trade finance	6,990,330	4,548,252
— 其他	- Others	10,662,014	10,402,967
客戶貸款總額	Gross advances to customers	82,634,033	72,748,988
其他資產(附註 <b>36</b> )	Other assets (Note 36)	2,711,680	2,024,277
扣除:減值準備	Less: Impairment allowances		
一 個別評估	<ul> <li>Individually assessed</li> </ul>	(190,859)	(92,044)
- 綜合評估	- Collectively assessed	(193,994)	(303,693)
		(384,853)	(395,737)
包括在貸款及應收款項類別	Investments in securities included		
之證券投資(附註26)	in the loans and receivables category		
	(Note 26)	6,799,300	7,717,760
各項貸款及其他賬目	Advances and other accounts	91,760,160	82,095,288
上述客戶貸款總額包含貿易票據1,766,805,000港	Included in gross advances to custom	ers above are	trade bills of
	-		

元(二零一零年:849,125,000港元)。

Included in gross advances to customers above are trade bills of HK\$1,766,805,000 (2010: HK\$849,125,000).

### **NOTES TO THE FINANCIAL STATEMENTS**

#### (以港幣千元位列示)

(Expressed in thousands of Hong Kong dollars)

#### 25. 各項貸款及其他賬目(續)

#### 25. Advances and other accounts (Continued)

- (甲)客戶貸款及墊款之虧損準備賬項對賬表
- (a) Reconciliation of allowance account for losses on loans and advances to customers

			Impairr	隼備一個別評估 nent allowance dual assessme	
在同	•		按揭貸款	其他	合計
集團	Group		Mortgages	Others	Total
個人貸款及墊款減值準備之變動	Movement in impairment allowances and advances to individuals	s on loans			
二零一零年一月一日的結餘	Balance at 1 January 2010		1,654	2,277	3,931
減值虧損回撥	Impairment losses reversed		(2,061)	(644)	(2,705)
未能償還貸款撇銷額	Loans written off as uncollectible		(273)	(1,811)	(2,084)
收回已於往年撇銷之貸款	Recoveries of advances written off in p	previous years	1,485	772	2,257
二零一零年十二月三十一日	At 31 December 2010		805	594	1,399
二零一一年一月一日的結餘	Balance at 1 January 2011		805	594	1,399
減值虧損(回撥)/提撥	Impairment losses (reversed)/charged		(1,777)	524	(1,253)
未能償還貸款撇銷額	Loans written off as uncollectible		-	(1,173)	(1,173)
收回已於往年撇銷之貸款	Recoveries of advances written off in p	previous years	1,364	672	2,036
二零一一年十二月三十一日	At 31 December 2011		392	617	1,009
			減值準備-綜 Impairment all – Collective ass	owances	
		信用卡	按揭貸款	其他	合計
集團	Group	Credit cards	Mortgages	Others	Total
個人貸款及墊款減值準備之變動	Movement in impairment allowances on loans and advances to individuals	5			
二零一零年一月一日的結餘	Balance at 1 January 2010	35,045	3,177	44,564	82,786
減值虧損提撥	Impairment losses charged	50,067	2,382	3,193	55,642
未能償還貸款撇銷額	Loans written off as uncollectible	(73,378)	-	(46,163)	(119,541)
收回已於往年撇銷之貸款	Recoveries of advances written off				
	in previous years	14,326	-	34,433	48,759
匯兑及其他調整	Exchange and other adjustments	(449)		(564)	(1,013)
二零一零年十二月三十一日	At 31 December 2010	25,611	5,559	35,463	66,633
二零一一年一月一日的結餘	Balance at 1 January 2011	25,611	5,559	35,463	66,633
減值虧損提撥/(回撥)	Impairment losses charged/(reversed)	51,794	(339)	23,892	75,347
未能償還貸款撤銷額	Loans written off as uncollectible	(66,866)	-	(55,613)	(122,479)
收回已於往年撇銷之貸款	Recoveries of advances written off	10 770		07 151	40.004
匯兑及其他調整	in previous years Exchange and other adjustments	13,770 –	_	27,151 6	40,921 6
二零一一年十二月三十一日	At 31 December 2011	24,309	5,220	30,899	60,428

### **NOTES TO THE FINANCIAL STATEMENTS**

(以港幣千元位列示)

#### (Expressed in thousands of Hong Kong dollars)

#### 25. 各項貸款及其他賬目(續)

#### 25. Advances and other accounts (Continued)

(甲)客戶貸款及墊款之虧損準備賬項對賬
 表(續)

(a) Reconciliation of allowance account for losses on loans and advances to customers (Continued)

		減值準備一個別評估 Impairment allowances – Individual assessment				
	-	-				
		有期貸款		貿易融資	+ 41	~ ~1
* -		Term	按揭貸款	Trade	其他	合計
<b>耒團</b>	Group	loans	Mortgages	finance	Others	Total
企業貸款及墊款 減值準備之變動	Movement in impairment allowances on loans and advances to corporate entities					
	Balance at 1 January 2010 Impairment losses	51,941	3,844	45,862	210,800	312,447
	(reversed)/charged	(5,300)	(3,294)	6,651	6,204	4,261
	Loans written off as uncollectible Recoveries of advances written	(39,491)	_	(33,332)	(173,218)	(246,041
	off in previous years	3,591	266	2,354	12,935	19,146
重兑調整	Exchange adjustments	193				193
二零一零年十二月三十一日	At 31 December 2010	10,934	816	21,535	56,721	90,006
_零一一年一月一日的結餘 減值虧損提撥/(回撥)	Balance at 1 January 2011 Impairment losses	10,934	816	21,535	56,721	90,006
	charged/(reversed)	4,609	(718)	(3,769)	109,903	110,025
<能償還貸款撇銷額 ↓回已於往年撇銷之貸款	Loans written off as uncollectible Recoveries of advances written	(609)	-	(7,915)	(34,292)	(42,816
	off in previous years	2,214	204	5,062	24,258	31,738
<b></b> 重兑調整	Exchange adjustments	258		-		258
二零一一年十二月三十一日	At 31 December 2011	17,406	302	14,913	156,590	189,211
		luon	減值 ²	準備-綜合評(		-1

		Impairment allowances – Collective assessment				nt
	-	有期貸款		貿易融資		
		Term	按揭貸款	Trade	其他	合計
集團	Group	loans	Mortgages	finance	Others	Total
企業貸款及墊款 減值準備之變動	Movement in impairment allowances on loans and advances to corporate entities					
二零一零年一月一日的結餘 減值虧損(回撥)/提撥	Balance at 1 January 2010 Impairment losses	33,678	66,370	29,210	146,013	275,271
	(reversed)/charged	(831)	(8,248)	4,488	(31,130)	(35,721)
未能償還貸款撇銷額 收回已於往年撇銷之貸款	Loans written off as uncollectible Recoveries of advances written	-	-	-	(3,597)	(3,597)
	off in previous years	-	-	-	32	32
匯兑及其他調整	Exchange and other adjustments	29		2	1,044	1,075
二零一零年十二月三十一日	At 31 December 2010	32,876	58,122	33,700	112,362	237,060
二零一一年一月一日的結餘 減值虧損回撥	Balance at 1 January 2011 Impairment losses reversed	32,876 (12,295)	58,122 (49,398)	33,700 (13,783)	112,362 (27,561)	237,060 (103,037)
未能償還貸款撇銷額 收回已於往年撇銷之貸款	Loans written off as uncollectible Recoveries of advances written	-	-	-	(771)	(771)
	off in previous years	-	-	-	39	39
匯兑及其他調整	Exchange and other adjustments	169	6	(3)	103	275
二零一一年十二月三十一日	At 31 December 2011	20,750	8,730	19,914	84,172	133,566

### **NOTES TO THE FINANCIAL STATEMENTS**

#### (以港幣千元位列示)

(Expressed in thousands of Hong Kong dollars)

#### 25. 各項貸款及其他賬目(續)

#### 25. Advances and other accounts (Continued)

- (乙)銀行貸款及墊款,及應計利息和其他 賬項之虧損準備賬項對賬表
- (b) Reconciliation of allowance account for losses on loans and advances to banks, and accrued interest and other accounts

		減值準備-	減值準備-
		綜合評估 Impairment	個別評估 Impairment
		allowances-	allowances-
		Collective	Individual
		assessment	assessment
	-		應計利息和
		銀行貸款	
		亚们貝款     及塾款	其他賬項 Accrued
		及型款 Loans and	interest and
		advances to	other
集團	Crown	banks	
	Group	Danks	accounts
銀行貸款及墊款,及應計利息和其他賬項	Movement in impairment allowances		
減值準備之變動	on loans and advances to banks, an	d	
	accrued interest and other accounts	;	
二零一零年一月一日的結餘	Balance at 1 January 2010	155	639
減值虧損回撥	Impairment losses reversed	(155)	
二零一零年十二月三十一日	At 31 December 2010		639
二零一一年一月一日的結餘	Balance at 1 January 2011	-	639
減值虧損回撥	Impairment losses reversed		
二零一一年十二月三十一日	At 31 December 2011		639

### **NOTES TO THE FINANCIAL STATEMENTS**

(以港幣千元位列示)

#### (Expressed in thousands of Hong Kong dollars)

#### 25. 各項貸款及其他賬目(續)

#### 25. Advances and other accounts (Continued)

- (丙)包括在客戶貸款及墊款之融資租賃應 收賬如下:
- (c) Loans and advances to customers include finance lease receivables as follows:

		二零一一年	二零一零年
集團	Group	2011	2010
投資在融資租賃之應收賬總額:	Gross investment in finance lease receivable:		
一年以內	Not later than 1 year	2,200,221	2,083,170
一年以上至五年	Later than 1 year and not later than		
	5 years	3,109,630	2,699,269
五年以上	Later than 5 years	3,022,982	3,126,173
		8,332,833	7,908,612
融資租賃之未賺取之融資收入	Unearned future finance income on		
	finance leases	(1,061,732)	(1,010,590)
融資租賃投資淨額	Net investment in finance leases	7,271,101	6,898,022
融資租賃投資淨額期限之分析如下:	The net investment in finance leases is		
	analysed as follows:		
一年以內	Not later than 1 year	1,930,704	1,832,581
一年以上至五年	Later than 1 year and not later than		
	5 years	2,757,379	2,373,546
五年以上	Later than 5 years	2,583,018	2,691,895
		7,271,101	6,898,022

於二零一一年十二月三十一日,上述的融資租賃 投資總額內並無擔保剩餘價值(二零一零年: 無)。 There is no unguaranteed residual value included in the gross investment in finance lease above as at 31 December 2011 (2010: Nil).

二零一一年十二月三十一日之本集團貸款減值準備包括不可收回之融資租賃應收賬作出的準備合計為110,432,000港元(二零一零年:42,550,000港元)。

The allowance for uncollectible finance lease receivables included in the impairment allowances as at 31 December 2011 of the Group amounted to HK\$110,432,000 (2010: HK\$42,550,000).

### **NOTES TO THE FINANCIAL STATEMENTS**

(以港幣千元位列示)

(Expressed in thousands of Hong Kong dollars)

- 26. 包括在貸款及應收款項類別之證券投 資
- 26. Investments in securities included in the loans and receivables category

		二零一一年	二零一零年
集團	Group	2011	2010
由可供出售類別重新分類之證券投資	Investments in securities reclassified		
	from the available-for-sale category		
- 按對沖利率風險下公平值列賬	– At fair value under		
	fair value hedge		
	(for hedging interest rate risk)	4,580,292	5,289,027
- 按攤餘成本列賬	- At amortised cost	2,259,567	2,080,910
		6,839,859	7,369,937
扣除:減值準備	Less: impairment allowances		
- 個別評估	- Individually assessed	-	(78,221)
- 綜合評估	- Collectively assessed	(100,000)	
		6,739,859	7,291,716
於初始確認時分類為貸款	Investments in securities classified		
及應收款項之證券投資	as loan and receivables		
	upon initial recognition	59,441	426,044
		6,799,300	7,717,760

二零一零年十二月三十一日之個別減值準備為就 一項賬面值96,672,000港元之債務證券投資而計 提,該項投資已於二零一一年內出售。 Individual impairment allowances as at 31 December 2010 were maintained in respect of an investment in debt security with a carrying value of HK\$96,672,000. The security had been disposed of in 2011.

### **NOTES TO THE FINANCIAL STATEMENTS**

(以港幣千元位列示)

(Expressed in thousands of Hong Kong dollars)

# 包括在貸款及應收款項類別之證券投資(續)

# 26. Investments in securities included in the loans and receivables category (Continued)

包括在貸款及應收款項類別之證券投資分析如 下: Investments in securities included in the loans and receivables category are analysed as follows:

		二零一一年	二零一零年
集團	Group	2011	2010
債務證券:	Debt securities:		
- 香港上市	– Listed in Hong Kong	667,871	737,579
- 香港以外上市	<ul> <li>Listed outside Hong Kong</li> </ul>	6,099,453	6,522,236
- 非上市	– Unlisted	131,976	536,166
		6,899,300	7,795,981
扣除:減值準備	Less: impairment allowances		
- 個別評估	<ul> <li>Individually assessed</li> </ul>	-	(78,221)
- 綜合評估	- Collectively assessed	(100,000)	
		6,799,300	7,717,760
上市證券之市值	Market value of listed securities	5,692,801	6,636,402
於二零一一年及二零一零年十二月三十一日,上	As at 31 December 2011 and 2010, th	ere were no certifica	tes of deposit
述債務證券投資結餘內並無包括持有存款證。	held included in the above balances of	of investments in deb	ots securities.

包括在貸款及應收款項類別之證券投資	Investments in securities included		
按發行機構類別分析如下:	in the loans and receivables		
	category are analysed		
	by categories of		
	issuers as follows:		
- 銀行及其他金融機構	- Banks and other financial institutions	3,614,285	4,127,967
- 企業	<ul> <li>Corporate entities</li> </ul>	3,285,015	3,668,014
	-		

**6,899,300** 7,795,981

### **NOTES TO THE FINANCIAL STATEMENTS**

(以港幣千元位列示)

(Expressed in thousands of Hong Kong dollars)

- 包括在貸款及應收款項類別之證券投 資(續)
- 26. Investments in securities included in the loans and receivables category (Continued)
- (甲)包括在貸款及應收款項類別之證券投 資之虧損準備賬項對賬表
- (a) Reconciliation of allowance account for losses on investments in securities included in the loans and receivables category

		減值準備	
		Impairment allowances	
		個別評估	綜合評估
		Individually	Collectively
		assessed	assessed
二零一零年一月一日的結餘	Balance at 1 January 2010	1,893	-
減值虧損提撥	Impairment losses charged	76,465	-
匯兑調整	Exchange adjustments	(137)	
二零一零年十二月三十一日	At 31 December 2010	78,221	
二零一一年一月一日的結餘	Balance at 1 January 2011	78,221	_
減值虧損提撥	Impairment losses charged	-	100,000
於出售相關證券投資時註銷之撥備	Allowance written off		
	upon disposal of		
	underlying investments		
	in securities	(84,150)	-
匯兑調整	Exchange adjustments	5,929	
二零一一年十二月三十一日	At 31 December 2011		100,000

### **NOTES TO THE FINANCIAL STATEMENTS**

(以港幣千元位列示)

#### (Expressed in thousands of Hong Kong dollars)

### 27. 可供出售證券

### 27. Available-for-sale securities

		二零一一年	二零一零年
集團	Group	2011	2010
債務證券:	Debt securities:		
- 香港上市	– Listed in Hong Kong	6,532,001	5,759,973
- 香港以外上市	<ul> <li>Listed outside Hong Kong</li> </ul>	9,233,246	5,288,174
- 非上市	– Unlisted	1,175,502	5,968,831
		16,940,749	17,016,978
權益性證券:	Equity securities:		
- 香港上市	<ul> <li>Listed in Hong Kong</li> </ul>	110,572	867
- 香港以外上市	<ul> <li>Listed outside Hong Kong</li> </ul>	84,599	80,019
- 非上市	- Unlisted	150,886	127,798
		346,057	208,684
可供出售證券總額	Total available-for-sale securities	17,286,806	17,225,662
包括在債務證券	Included within debt securities are:		
- 持有的存款證	- Certificates of deposit held	24,270	47,205
- 其他債務證券	- Other debt securities	16,916,479	16,969,773
		16,940,749	17,016,978
可供出售證券	Available-for-sale securities are		
按發行機構類別分析如下:	analysed by categories of issuers		
	as follows:		
-中央政府和中央銀行	<ul> <li>Central governments and central</li> </ul>		
	banks	5,814,123	9,530,291
- 公營機構	- Public sector entities	199,393	88,278
- 銀行及其他金融機構	- Banks and other financial institutions	4,874,427	3,221,041
- 企業	<ul> <li>Corporate entities</li> </ul>	6,397,335	4,384,524
- 其他	– Others	1,528	1,528
		17,286,806	17,225,662

### 財務報表附註

### **NOTES TO THE FINANCIAL STATEMENTS**

(以港幣千元位列示)

#### (Expressed in thousands of Hong Kong dollars)

#### 28. 持至到期證券

#### 28. Held-to-maturity securities

		二零一一年	二零一零年
集團	Group	2011	2010
債務證券	Debt securities		
- 香港上市	– Listed in Hong Kong	263,814	193,973
- 香港以外上市	<ul> <li>Listed outside Hong Kong</li> </ul>	5,734,221	6,643,580
- 非上市	– Unlisted	2,173,952	2,039,019
		8,171,987	8,876,572
上市證券之市值	Market value of listed securities	5,624,025	6,641,001
包括在債務證券:	Included within debt securities are:		
- 持有的存款證	<ul> <li>Certificates of deposit held</li> </ul>	6,126	_
- 其他債務證券	- Other debt securities	8,165,861	8,876,572
		8,171,987	8,876,572
持至到期證券	Held-to-maturity securities are		
按發行機構類別分析如下:	analysed by issuer as follows:		
-中央政府及中央銀行	<ul> <li>Central governments and central</li> </ul>		
	banks	1,691,869	1,494,925
- 公營機構	<ul> <li>Public sector entities</li> </ul>	193,906	193,973
- 銀行及其他金融機構	- Banks and other financial institutions	4,367,632	4,911,485
- 企業	<ul> <li>Corporate entities</li> </ul>	1,918,580	2,276,189
		8,171,987	8,876,572

### 29. 金融資產之重新分類

於二零一一年及二零一零年,本集團並無將金融 資產從可供出售類別重新分類為貸款及應收款項 類別。

就存留於二零一一年十二月三十一日重新分類之 金融資產,該等重新分類之金融資產於二零一一 年十二月三十一日之公平值及賬面值分別為 5,760,063,000港元(二零一零年:6,207,061,000 港元)及6,839,859,000港元(二零一零年: 6,721,259,000港元)。

就存留於二零一一年十二月三十一日重新分類之 金融資產,倘在過往之年度內並無將金融資產從 可供出售類別中重新分類為貸款及應收款項類 別,則在權益賬內之重估虧損將會增加 1,082,370,000港元(二零一零年:增加 512,760,000港元)。

#### 29. Reclassification of financial assets

During 2011 and 2010, the Group did not reclassify any financial assets out of the available-for-sale category into the loans and receivables category.

For the reclassified financial assets as at 31 December 2011, the fair value and carrying value of these reclassified financial assets as at 31 December 2011 were HK\$5,760,063,000 (2010: HK\$6,207,061,000) and HK\$6,839,859,000 (2010: HK\$6,721,259,000) respectively.

For the reclassified financial assets as at 31 December 2011, if reclassification from the available-for-sale category into the loans and receivables category in prior years had not taken place, the revaluation deficit in equity would have been HK\$1,082,370,000 higher (2010: HK\$512,760,000 higher).

## **NOTES TO THE FINANCIAL STATEMENTS**

(以港幣千元位列示)

(Expressed in thousands of Hong Kong dollars)

### 30. 聯營公司投資

### 30. Investment in an associate

		二零一一年	二零一零年
集團	Group	2011	2010
應佔資產淨值	Share of net assets	1,616,742	1,214,168
商譽	Goodwill	344,623	344,623
合計	Total	1,961,365	1,558,791
		二零一一年	二零一零年
集團	Group	2011	2010
一月一日	At 1 January	1,558,791	1,299,257
應佔除税後業績	Share of results, net of tax	353,404	249,001
應佔除税後投資重估儲備	Share of investment revaluation		
	reserve, net of tax	8,507	(4,259)
已收股息	Dividend received	(24,278)	(25,496)
匯兑差異	Exchange differences	64,941	40,288
十二月三十一日	At 31 December	1,961,365	1,558,791
於二零一一年及二零一零年十二月三十一日之聯	The following is the key information r	elating to the asso	ciate as at 31
營公司之主要資料如下:	December 2011 and 2010:		

	註冊及營運地點	主要業務	所佔權益百分比
名稱	Place of incorporation	Principal	Percentage of interest in
Name	and operation	activities	ownership
重慶銀行	中華人民共和國	銀行	20%
重度 或 f Chongging	アモバス六州圏 People's Republic of China	Banking	2070
Baint of offongqing		Damang	

### **NOTES TO THE FINANCIAL STATEMENTS**

(以港幣千元位列示)

#### (Expressed in thousands of Hong Kong dollars)

#### 31. 共同控制實體投資

#### 31. Investments in jointly controlled entities

		二零一一年	二零一零年
集團	Group	2011	2010
非上市股份・ 按成本	Unlisted shares, at cost	20,000	20,000
貸款予一共同控制實體	Loan to a jointly controlled entity	20,429	24,714
		40,429	44,714
應佔收購後儲備	Share of post-acquisition reserves	28,221	15,534
		68,650	60,248
於二零一一及二零一零年十二月三十一日的共同	The following are the jointly controlled	entities as at 31 De	ecember 2011

☆ 及 ~ ◆ ◆ + 1 _ 万 _ 1 □ 町 六 回 控制實體如下: The following are the jointly controlled entities as at 31 December 2011 and 2010:

名稱 Name	註冊地點 Place of incorporation	主要業務及經營地點 Principal activities and place of operation	佔擁有權之百分比 Percentage of effective interest in ownership
銀聯控股有限公司 Bank Consortium Holding Limited	香港 Hong Kong	投資控股 [,] 香港 Investment holding, Hong Kong	13.333%
銀聯信託有限公司 Bank Consortium Trust Company Limited	香港 Hong Kong	強積金業務,香港 Mandatory provident fund business, Hong Kong	13.333%
銀聯金融有限公司 BCT Financial Limited	香港 Hong Kong	強積金業務 [,] 香港 Mandatory provident fund business, Hong Kong	13.333%

本集團在銀聯控股有限公司之權益由附屬公司大 新銀行持有,而銀聯信託有限公司及銀聯金融有 限公司乃銀聯控股有限公司之全資附屬公司。 The Group's interest in Bank Consortium Holding Limited is held by DSB, a subsidiary of the Company. Bank Consortium Trust Company Limited and BCT Financial Limited are the wholly owned subsidiaries of Bank Consortium Holding Limited.

貸款予一共同控制實體為有抵押、並按一般正常 商業條款授出。 The loan to a jointly controlled entity is secured and is extended based on normal commercial terms.

### 32. 附屬公司投資

32. Investments in subsidiaries

		_ ~ 一 平	_令_令于
公司 ————————————————————	Company	2011	2010
非上市股份,按成本	Unlisted shares, at cost	5,450,282	4,450,282
應收附屬公司款項	Amounts due from subsidiaries	125,982	125,792
應付附屬公司款項	Amounts due to subsidiaries	(71,863)	(25,000)
		5,504,401	4,551,074

應收/應付附屬公司之款項均為無抵押、免息及 按要求還款。 The amounts due from/to subsidiaries are unsecured, interest free and repayable on demand.

## **NOTES TO THE FINANCIAL STATEMENTS**

(以港幣千元位列示)

(Expressed in thousands of Hong Kong dollars)

### 32. 附屬公司投資(續)

#### 32. Investments in subsidiaries (Continued)

於二零一一年十二月三十一日,本公司之附屬公 司如下: The following is a list of the Company's subsidiaries as at 31 December 2011:

		所佔股份百分比			
	Percentage of shares held				
		註冊地點			已發行普通股股本
公司名稱	主要業務	Place of	直接	間接	Particulars of issued
Name of company	Principal activity	incorporation	Directly	Indirectly	ordinary share capital
大新銀行有限公司	銀行	香港			
Dah Sing Bank, Limited	Banking	Hong Kong	100%	-	HK\$4,600,000,000
豐明銀行有限公司	銀行	香港			
MEVAS Bank Limited	Banking	Hong Kong	100%	-	HK\$400,000,000
	物業投資	英屬處女群島			
Channel Winner Limited	Property Investment	British Virgin Islands	100%	-	US\$1
大新財務有限公司	暫無營業	香港			
Dah Sing Finance Limited	Dormant	Hong Kong	100%	-	HK\$25,000,000
	暫無營業	英屬處女群島			
South Development Limited	Dormant	British Virgin Islands	100%	-	US\$1
	暫無營業	英屬處女群島			
Yield Rich Group Limited	Dormant	British Virgin Islands	100%	-	US\$1
	投資控股	百慕達			
D.A.H. Holdings Limited	Investment holding	Bermuda	75.5%	-	US\$1,000,000
大新銀行(中國)有限公司	銀行	中華人民共和國			
Dah Sing Bank (China) Limited	Banking	People's Republic of China	-	100%	RMB1,000,000,000
澳門商業銀行股份有限公司	銀行	澳門			
Banco Comercial de Macau, S.A.	Banking	Macau	-	100%	MOP225,000,000
大新電腦系統有限公司	物業投資	香港			
Dah Sing Computer Systems Limited	Property investment	Hong Kong	-	100%	HK\$20
大新保險顧問有限公司	保險經紀	香港			
Dah Sing Insurance Brokers Limited	Insurance broking	Hong Kong	-	100%	HK\$200,000
	暫無營業	英屬處女群島			
DSLI (1) Limited	Dormant	British Virgin Islands	-	100%	US\$1
	融資	英屬處女群島			
Dah Sing MTN Financing Limited	Financing	British Virgin Islands	-	100%	US\$1
大新信託有限公司	代理人服務	香港			
Dah Sing Nominees Limited	Nominee services	Hong Kong	-	100%	HK\$100,000
	投資控股	香港			
Dah Sing Properties Limited	Investment holding	Hong Kong	-	100%	HK\$9,998
	融資	英屬處女群島			
Dah Sing SAR Financing Limited	Financing	British Virgin Islands	-	100%	US\$1
	投資控股	香港			
DSB BCM (1) Limited	Investment holding	Hong Kong	-	100%	HK\$1
	投資控股	香港			
DSB BCM (2) Limited	Investment holding	Hong Kong	-	100%	HK\$1
	0	0 0			

# NOTES TO THE FINANCIAL STATEMENTS

(以港幣千元位列示)

#### (Expressed in thousands of Hong Kong dollars)

### 32. 附屬公司投資(續)

### 32. Investments in subsidiaries (Continued)

			所佔股伯 Percentage c	分百分比 of shares held	
公司名稱 Name of company	主要業務 Principal activity	註冊地點 Place of incorporation	直接 Directly	間接 Indirectly	已發行普通股股本 Particulars of issued ordinary share capital
大新證券有限公司 Dah Sing Securities Limited	證券買賣 Securities dealing 代理人服務	香港 Hong Kong 香港	-	100%	HK\$10,000,000
MEVAS Nominees Limited 怡泰富財務 (香港) 有限公司	Nominee services 無營業	Hong Kong 香港	-	100%	HK\$50,000
Pacific Finance (Hong Kong) Limited 安基財務有限公司	<b>Inactive</b> 放債	Hong Kong 香港	-	100%	HK\$450,000,000
OK Finance Limited	Money Lending 暫無營業	Hong Kong 英屬處女群島	-	100%	HK\$1,000
Shinning Bloom Investments Limited 域寶投資有限公司	<b>Dormant</b> 物業投資	British Virgin Islands 香港	-	100%	US\$1
Vanishing Border Investment Services Limited	Property investment	Hong Kong	-	100%	HK\$20
D.A.H. Hambros (Channel Islands) Limited (formerly, D.A.H. Hambros Bank (Channel Islands) Limited)	融資 Financing	格恩西島 Guernsey	-	75.5%	US\$15,000
Dragon Tigor Limitod	物業投資 Droporty investment	英屬處女群島 Britich Virgin Islanda	100%		US\$2
Dragon Tiger Limited	<b>Property investment</b> 物業投資	British Virgin Islands 英屬處女群島	100%	-	0392
Estoril Court Limited	<b>Property investment</b> 物業投資	British Virgin Islands 英屬處女群島	100%	-	US\$2
Grandmart Investments Limited 新力威集團有限公司	<b>Property investment</b> 物業投資	British Virgin Islands 香港	100%	-	US\$2
Modern World Holdings Limited 新力輝香港有限公司	<b>Property investment</b> 物業投資	Hong Kong 香港	100%	-	HK\$1
Modern Bright Hong Kong Limited 韋煇有限公司	<b>Property investment</b> 物業投資	Hong Kong 英屬處女群島	100%	-	HK\$1
River Long Limited	<b>Property investment</b> 物業投資	British Virgin Islands 英屬處女群島	100%	-	US\$2
Skill Sino Limited 日華有限公司	<b>Property investment</b> 物業投資	British Virgin Islands 英屬處女群島	100%	-	US\$2
Solar China Limited	<b>Property investment</b> 物業投資	British Virgin Islands 英屬處女群島	100%	-	US\$2
Superb Future Limited	Property investment 物業投資	British Virgin Islands 英屬處女群島	100%	-	US\$2
Talent Union Holding Limited	Property investment 物業投資	British Virgin Islands 英屬處女群島	100%	-	US\$2
Well Idea Enterprises Limited	Property investment	British Virgin Islands	100%	-	US\$1

### **NOTES TO THE FINANCIAL STATEMENTS**

(以港幣千元位列示)

#### (Expressed in thousands of Hong Kong dollars)

### 32. 附屬公司投資(續)

除大新銀行有限公司是公眾有限公司外,上述所 有公司均為私人公司或倘於香港以外地方註冊成 立,其特徵與香港註冊成立之私人公司極為相 似。

除大新銀行(中國)有限公司、澳門商業銀行有限 公司、D.A.H. Hambros (Channel Islands) Limited (「DAHCI」)及上述列明在香港以外註冊成立的公 司外,其他公司均在香港經營。

大新銀行(中國)有限公司於二零零八年七月在中 國內地註冊成立,其根據中華人民共和國之法規 註冊為「有限公司」(僅由台灣、香港或澳門之企 業出資)。

DAHCI於年內申請自願性撤銷其格恩西島之銀行 牌照,並於二零一一年八月三十一日終止成為銀 行。

#### 32. Investments in subsidiaries (Continued)

Except for Dah Sing Bank, Limited which is a public limited company, all the above companies are private companies, or, if incorporated outside Hong Kong, have substantially the same characteristics as a Hong Kong incorporated private company.

Except for Dah Sing Bank (China) Limited, Banco Comercial de Macau, S.A., D.A.H. Hambros (Channel Islands) Limited ("DAHCI") and companies incorporated outside Hong Kong specified above, all other companies operate in Hong Kong.

Dah Sing Bank (China) Limited was incorporated in Mainland China in July 2008. It is registered as "Limited liability company (solely funded by Taiwan, Hong Kong or Macau corporate body)" under the laws of the People's Republic of China.

DAHCI applied for voluntary revocation of its banking licence in Guernsey in the year and ceased to be a bank with effect from 31 August 2011.

### NOTES TO THE FINANCIAL STATEMENTS

(以港幣千元位列示)

(Expressed in thousands of Hong Kong dollars)

### 33. 商譽及無形資產

### 33. Goodwill and intangible assets

集團	Group	商譽 Goodwill	合約 無形資產 Contract intangibles	核心存款 無形資產 Core deposit intangibles	客戶關係 無形資產 Customer relationship intangibles	商號 Trade name	合計 Total
成本	Cost						
二零一一年一月一日及	At 1 January 2011						
二零一一年十二月三十一日	and 31 December 2011	811,690	26,499	80,583	40,777	58,252	1,017,801
累積減值/攤銷	Accumulated impairment/amortisation						
二零一一年一月一日	At 1 January 2011	-	26,499	70,982	20,194	-	117,675
年內支出(附註10)	Charge for the year (Note 10)			9,601	4,952		14,553
二零一一年十二月三十一日	At 31 December 2011		26,499	80,583	25,146		132,228
賬面值	Carrying value						
二零一一年十二月三十一日	At 31 December 2011	811,690			15,631	58,252	885,573
				核心存款	客戶關係		
			合約	無形資產	無形資產		
			無形資產	Core	Customer	商號	
		商譽	Contract	deposit	relationship	Trade	合計
集團	Group	Goodwill	intangibles	intangibles	intangibles	name	Total
成本	Cost						
二零一零年一月一日及	At 1 January 2010 and						
二零一零年十二月三十一日	31 December 2010	811,690	26,499	80,583	40,777	58,252	1,017,801
累積減值/攤銷	Accumulated impairment/amortisation						
二零一零年一月一日	At 1 January 2010	-	26,499	54,229	14,951	-	95,679
年內支出(附註10)	Charge for the year (Note 10)			16,753	5,243		21,996
二零一零年十二月三十一日	At 31 December 2010		26,499	70,982	20,194		117,675
賬面值	Carrying value						
二零一零年十二月三十一日	At 31 December 2010	811,690	-	9,601	20,583	58,252	900,126

### **NOTES TO THE FINANCIAL STATEMENTS**

(以港幣千元位列示)

#### 33. 商譽及無形資產(續)

有使用期限之無形資產包括合約、核心存款及客 戶關係無形資產將以餘額遞減法按其介乎五至十 二年之可用年期攤銷。商號為無使用期限並會每 年測試其減值虧損及以成本扣除累積減值虧損列 示。

於往年,商譽分配至按不同營運地區及業務分項 已認明之現金產生單位(「現金產生單位」)以作減 值評估。從二零一一年起,商譽分配至按與內部 管理報告架構一致的業務分項已認明之現金產生 單位。商譽分配概要呈列如下。

#### (Expressed in thousands of Hong Kong dollars)

#### 33. Goodwill and intangible assets (Continued)

Intangible assets of finite life include contract intangibles, core deposit intangible and customer relationship intangibles, and are amortised over their useful life ranging from 5 to 12 years using a diminishing balance method. Trade name is carried as an asset of indefinite life and is tested annually for impairment losses. It is carried at cost less accumulated impairment loss.

In prior years, goodwill is allocated to the Group's cash-generating units ("CGU") identified according to geographical area of operation and business segment for impairment losses assessment. Starting from 2011, goodwill is allocated to the Group's CGU identified according to business segments in line with the internal management reporting structure. A summary of goodwill allocation is presented below.

		二零一零年十二月三十一日及 二零一一年十二月三十一日			
		As at 31	December 2010	and 31 Decen	nber 2011
		商業銀行	個人銀行		
		Commercial	Personal	財資業務	合計
集團	Group	Banking	Banking	Treasury	Total
香港	Hong Kong	196,478	122,189	_	318,667
澳門	Macau	<u> </u>		493,023	493,023
		196,478	122,189	493,023	811,690

商譽須每年作減值測試,對比根據計算之使用價 值而釐定之現金產生單位可回收金額。該計算應 用由高層管理人員所編制,以五年計劃之預測現 金流,經考慮預測每年增長率且以固定年增長率 2%推測第五年以後至永遠。該五年計劃由高層管 理人員基於其對有關現金產生單位之業務及該業 務於預測時期內的運作情況之評估所編制。所應 用之貼現率乃建基於本集團之資本成本加權平均 數12.59%(二零一零年:12.59%)。

商號每年進行之減值測試乃應用參照同類業務交 易之3%税前專利權税率及以中期計劃之預測收 入,且以固定年增長率2%推測第五年以後至永 遠。所應用之貼現率為12.59%(二零一零年: 12.59%)乃建基於本集團之資本成本加權平均 數。

是年度並無確認商譽及商號之減值虧損(二零一 零年:無)。 Impairment testing in respect of goodwill is performed annually by comparing the recoverable amount of CGU determined based on value in use calculation. The calculations use cash flow projections prepared by the Senior Management based on a 5-year business plan, taking into account projected annual growth rate, and in perpetuity with 2% constant growth rate after the fifth year. The 5-year business plan was developed by the Senior Management based on their evaluation of the businesses of the relevant CGUs and the conditions in which such businesses will operate over the projected period. The discount rate used is based on the Group's weighted average cost of capital at 12.59% (2010: 12.59%).

For trade name, impairment testing is performed annually using pretax royalty rate of 3% with reference to similar business transactions, projected revenue in the medium-term plan, and in perpetuity with 2% constant growth rate after the fifth year. The discount rate of 12.59% (2010: 12.59%) used is based on the Group's weighted average cost of capital.

No impairment losses on goodwill and trade name were identified in the year (2010: Nil).

### NOTES TO THE FINANCIAL STATEMENTS

(以港幣千元位列示)

(Expressed in thousands of Hong Kong dollars)

### 34. 行產及其他固定資產

### 34. Premises and other fixed assets

			傢俬、 設備及汽車 Furniture equipment,	
		行產	and motor	合計
集團	Group	Premises	vehicles	Total
截至二零一零年十二月三十一日止年度	Year ended 31 December 2010			
年初賬面淨值	Opening net book amount	1,790,552	159,628	1,950,180
新增	Additions	63,201	94,140	157,341
重估盈餘	Revaluation surplus	436,341	-	436,341
重估減值轉撥收益賬	Revaluation deficits taken to			
	income statement	(161)	_	(161)
重新分類投資物業為行產	Reclassification from investment	( )		× ,
	properties to premises	101,161	_	101,161
出售	Disposals	(99,347)	(15,077)	(114,424)
折舊支出(附註 <b>10</b> )	Depreciation charge (Note 10)	(55,852)	(56,247)	(112,099)
		/		
年末賬面淨值	Closing net book amount	2,235,895	182,444	2,418,339
二零一零年十二月三十一日	At 31 December 2010			
成本/估值	Cost/valuation	2,236,149	467,740	2,703,889
累積折舊	Accumulated depreciation	(254)	(285,296)	(285,550)
賬面淨值	Net book amount	2,235,895	182,444	2,418,339
截至二零一一年十二月三十一日止年度	Year ended 31 December 2011			
年初賬面淨值	Opening net book amount	2,235,895	182,444	2,418,339
新增	Additions	119,473	126,569	246,042
重估盈餘	Revaluation surplus	528,319	-	528,319
重估減值轉撥收益賬	Revaluation deficits taken to			
	income statement	(991)	-	(991)
重新分類投資物業為行產	Reclassification from investment			
	properties to premises	117,000	-	117,000
出售	Disposals	-	(218)	(218)
折舊支出(附註10)	Depreciation charge (Note 10)	(74,938)	(66,621)	(141,559)
年末賬面淨值	Closing net book amount	2,924,758	242,174	3,166,932
二零一一年十二月三十一日	At 31 December 2011			
成本/估值	Cost/valuation	2,925,062	552,584	3,477,646
累積折舊	Accumulated depreciation	(304)	(310,410)	(310,714)
賬面淨值	Net book amount	2,924,758	242,174	3,166,932

### **NOTES TO THE FINANCIAL STATEMENTS**

(以港幣千元位列示)

(Expressed in thousands of Hong Kong dollars)

### 34. 行產及其他固定資產(續)

本集團行產最新之估值於二零一一年十二月三十 一日進行。此評估由獨立專業特許測量師第一太 平戴維斯(估值及專業顧問)有限公司(就位於香 港及中國國內之物業)及第一太平戴維斯(澳門) 有限公司(就位於澳門之物業)按公開市場價值基 準進行。

#### 34. Premises and other fixed assets (Continued)

The Group's premises were last revalued at 31 December 2011. Valuations were made on the basis of open market value by independent, professionally qualified valuer Savills (Valuation and Professional Services) Limited for premises in Hong Kong and Mainland China, and by Savills (Macau) Limited for premises in Macau.

倘行產按實際成本基準列示,其金額如下:

If premises were stated on the historical cost basis, the amounts would be as follows:

		二零一一年	二零一零年
集團	Group	2011	2010
成本	Cost	1,087,900	851,413
累積折舊	Accumulated depreciation	(183,536)	(165,117)
賬面淨值	Net book amount	904,364	686,296
			<i>a</i>

於十二月三十一日,行產及其他固定資產之成本 或估值分析如下: At 31 December, the cost or valuation of premises and other fixed assets is as follows:

集團

Group

			傢俬、 設備及汽車			
			Furniture, equipment			
		行產	and motor	合計		
二零一一年	2011	Premises	vehicles	Total		
按成本	At cost	435	552,584	553,019		
按估值 <b>-</b> 二零一一年	At valuation – 2011	2,924,627		2,924,627		
		2,925,062	552,584	3,477,646		
			傢俬、			
			設備及汽車			
			Furniture,			
		行產	equipment and motor	合計		
二零一零年	2010	Premises	vehicles	Total		
按成本	At cost	435	467,740	468,175		
按估值 – 二零一零年	At valuation – 2010	2,235,714		2,235,714		
		2,236,149	467,740	2,703,889		

Æ

= A

### 財務報表附註

### NOTES TO THE FINANCIAL STATEMENTS

(以港幣千元位列示)

#### (Expressed in thousands of Hong Kong dollars)

#### 34. 行產及其他固定資產(續)

### 34. Premises and other fixed assets (Continued)

#### 行產之賬面淨值包括:

The net book value of premises comprises:

		二零一一年	二零一零年
集團	Group	2011	2010
租借地	Leaseholds		
在香港持有之中期租約	Held in Hong Kong on medium-term		
(在十至五十年之間)	lease (between 10-50 years)	2,173,563	1,758,892
在香港以外持有之中期租約	Held outside Hong Kong on medium-		
(在十至五十年之間)	term lease (between 10-50 years)	751,195	477,003
		2,924,758	2,235,895
35. 投資物業	35. Investment properties		

#### 35. Investment properties

		_ ~ ~ - +	_令_令+
集團	Group	2011	2010
	At 1 January	718,913	657,235
新增	Additions	80,657	216,337
出售	Disposals	(27,100)	(128,224)
重新分類	Reclassification	(117,000)	(101,161)
重估公平值收益	Fair value gains on revaluation	93,423	74,726
十二月三十一日	At 31 December	748,893	718,913

本集團投資物業最新之估值於二零一一年十二月 三十一日進行,此評估由獨立專業特許測量師第 一太平戴維斯(估值及專業顧問)有限公司(就位 於香港及中國國內之物業)及第一太平戴維斯(澳 門)有限公司(就位於澳門之物業)按公開市場價 值基準進行。

投資物業之賬面淨值包括:

The Group's investment properties were last revalued at 31 December 2011. Valuations were made on the basis of open market value by independent, professionally qualified valuer Savills (Valuation and Professional Services) Limited for investment properties in Hong Kong and Mainland China, and by Savills (Macau) Limited for investment properties in Macau.

The net book value of investment properties comprises:

		二零一一年	二零一零年
集團	Group	2011	2010
租借地	Leaseholds		
在香港持有之中期租約	Held in Hong Kong on medium-term		
(在十至五十年之間)	lease (between 10-50 years)	719,782	694,204
在香港以外持有之中期租約	Held outside Hong Kong on medium-		
(在十至五十年之間)	term lease (between 10-50 years)	29,111	24,709

718,913

748,893

### **NOTES TO THE FINANCIAL STATEMENTS**

(以港幣千元位列示) (Expressed in thousands of Hong Kong dollars)

### 36. 其他資產

36. Other assets

		二零一一年	二零一零年
集團	Group	2011	2010
應收款項及預付項目	Accounts receivable and prepayments	1,734,043	1,262,397
應計收入	Accrued income	656,685	525,075
其他	Others	320,952	236,805
		2,711,680	2,024,277
37. 持作買賣用途的負債	37. Trading liabilities		
		二零一一年	二零一零年
集團	Group	2011	2010
沽空國庫票據及國庫債券	Short sales of treasury bills and treasury		
	bonds	3,045,202	4,700,893
38. 客戶存款	38. Deposits from customers		
		二零一一年	二零一零年
集團	Group	2011	2010
活期存款及往來存款	Demand deposits and current accounts	12,558,421	13,659,050
儲蓄存款	Savings deposits	14,572,400	14,831,455
定期、通知及短期存款	Time, call and notice deposits	86,238,447	68,790,437

**113,369,268** 97,280,942

客戶戶口結餘包含被持作入口信用證不可撤銷承 擔之抵押品之存款6,017,000港元(二零一零年: 28,558,000港元)。 Included in customer accounts were deposits of HK\$6,017,000 (2010: HK\$28,558,000) held as collateral for irrevocable commitments under import letters of credit.

除定期、通知及短期存款外,所有其他客户存款 皆為浮息存款。 Other than time, call and notice deposits, all other customer deposits carry variable interest rates.

### **NOTES TO THE FINANCIAL STATEMENTS**

(以港幣千元位列示)

#### (Expressed in thousands of Hong Kong dollars)

### 39. 已發行的存款證

#### 39. Certificates of deposit issued

		二零一一年	二零一零年
集團	Group	2011	2010
指定以公平值計量且其變動計入損益	Designated at fair value through		
	profit or loss	-	465,726
按對沖利率風險下公平值列賬	At fair value under fair value hedge		
	(for hedging interest rate risk)	2,676,942	3,684,849
按攤餘成本列賬	At amortised cost	487,125	595,479
		3,164,067	4,746,054

於二零一一年及二零一零年內,本集團未有於初 始確認時指定任何已發行存款證為以公平值計量 且其變動計入損益。

指定以公平值計量且其變動計入損益之已發行存 款證可歸因外部市場價格變動(例如:利率、 外匯)及本集團之信貸狀況變更之公平值變動分 別為收益439,000港元(二零一零年:收益 3,252,000港元)及虧損314,000港元(二零一零 年:虧損1,448,000港元)。

本集團在此等已發行存款證到期時按合約應付的 金額較以上所列之賬面值低24,000,000港元(二零 一零年:低17,000,000港元)。

### 40. 已發行的債務證券

During 2011 and 2010, the Group did not designate on initial recognition any certificates of deposit issued at fair value through profit or loss.

The change in the fair value of certificates of deposit issued and designated at fair value through profit or loss attributable to changes in external market prices (e.g. interest rate, currency) was a gain of HK\$439,000 (2010: a gain of HK\$\$3,252,000) and that attributable to the Group's own credit standing was a loss of HK\$314,000 (2010: a loss of HK\$1,448,000) respectively.

The amount that the Group would be contractually required to pay at maturity to the holders of these certificates of deposit is HK\$24 million lower (2010: HK\$17 million lower) than the above carrying amount.

#### 40. Issued debt securities

		二零一一年	二零一零年
集團	Group	2011	2010
250,000,000美元浮息票據(註(甲))	US\$250,000,000 Floating Rate Notes		
	(Note (a))	1,941,660	1,943,342
<b>100,000,000</b> 美元浮息票據(註(乙))	US\$100,000,000 Floating Rate Notes		
	(Note (b))	776,660	
		2,718,320	1,943,342
按攤餘成本列賬	At amortised cost	2,718,320	1,943,342

### **NOTES TO THE FINANCIAL STATEMENTS**

(以港幣千元位列示)

(Expressed in thousands of Hong Kong dollars)

#### 40. 已發行的債務證券(續)

#### 註:

- (甲)此乃大新銀行透過大新銀行之歐洲市場中期票據計劃發行,並在新加坡交易所(「新交所」)上市之 250,000,000美元浮息票據(「票據」)。該票據為 無抵押,最後到期日為二零一三年十月七日。該 票據分兩系列發行,包括於二零一零年十月七日 發行之175,000,000美元及於二零一零年十一月 十五日發行之75,000,000美元。
- (乙)此乃大新銀行於二零一一年四月二十八日透過大新銀行之歐洲市場中期票據計劃發行,並在新交所上市之100,000,000美元浮息票據(「票據」)。該票據為無抵押,最後到期日為二零一四年四月二十八日。

### 41. 後償債務

#### 40. Issued debt securities (Continued)

#### Note

- (a) This represents US\$250 million Floating Rate Notes (the "Notes") issued by DSB under DSB's Euro Medium Term Note Programme, and are listed on the Singapore Stock Exchange Trading Limited ("SGX"). The Notes are unsecured and have a final maturity on 7 October 2013. The Notes were issued in two series, comprising US\$175 million issued on 7 October 2010 and US\$75 million issued on 15 November 2010.
- (b) This represents US\$100 million Floating Rate Notes (the "Notes") issued by DSB on 28 April 2011 under DSB's Euro Medium Term Note Programme, and are listed on the SGX. The Notes are unsecured and have a final maturity on 28 April 2014.

#### 41. Subordinated notes

		二零一一年	二零一零年
		2011	2010
<b>150,000,000</b> 美元於二零一七年到期的	US\$150,000,000 Subordinated Fixed		
定息後償債務(註(甲))	Rate Notes due 2017 (Note (a))	1,170,815	1,200,975
150,000,000美元於二零一六年到期的	US\$150,000,000 Subordinated Floating		
浮息後償債務(註(乙))	Rate Notes due 2016 (Note (b))	-	1,165,995
225,000,000美元定息後償債務	US\$225,000,000 Subordinated		
(註(丙))	Fixed Rate Notes (Note (c))	2,010,665	1,819,743
200,000,000美元永久定息後償債務	US\$200,000,000 Perpetual Subordinated		
(註(丁))	Fixed Rate Notes (Note (d))	516,130	497,651
		3,697,610	4,684,364
指定以公平值計量且其變動計入損益	Designated at fair value through	==	
	profit or loss	1,170,815	1,200,975
按對沖利率風險下公平值列賬	At fair value under fair value hedge		
	(for hedging interest rate risk)	2,526,795	2,317,394
按攤餘成本列賬	At amortised cost		1,165,995
		3,697,610	4,684,364

於二零一一年及二零一零年內,本集團未有於初 始確認時指定任何後償債務為以公平值計量且其 變動計入損益。 During 2011 and 2010, the Group did not designate on initial recognition any subordinated notes at fair value through profit or loss.

### **NOTES TO THE FINANCIAL STATEMENTS**

(以港幣千元位列示)

#### (Expressed in thousands of Hong Kong dollars)

#### 41. 後償債務(續)

#### 註:

- (甲)此乃大新銀行於二零零五年八月十八日發行之 150,000,000美元年息5.451%在盧森堡交易所上 市並被界定為附加資本的定息後償債務(「債 務」)。此等債務將於二零一七年八月十八日到 期。選擇性贖還日為二零一二年八月十八日。由 發行日至其選擇性贖還日,年息為5.451%,每 半年付息一次。其後,倘債務未在選擇性贖還日 贖回,往後的利息會重訂為當時五年期美國國庫 債券息率加二百二十點子。若獲得香港金管局預 先批准,大新銀行可於選擇性贖還日或因税務理 由於利息付款日以票面價值贖回所有(非部分)債 務。大新銀行亦已與一國際銀行訂立利率掉期合 約將債務的固定利息掉換為以美元銀行同業拆息 為基礎的浮動利息付款。
- (乙)此乃大新銀行於二零零六年六月二日發行之 150,000,000美元在新交所上市並被界定為附加 資本的浮息後償債務(「債務」)。此等債務將於二 零一六年六月三日到期。選擇性贖還日為二零一 一年六月三日。大新銀行已於二零一一年全數償 還此項債務。
- (丙)此乃大新銀行於二零一零年二月十一日發行之 225,000,000美元在新交所上市並被界定為附加 資本的定息後償債務(「債務」)。此等債務將於二 零二零年二月十一日到期。年息為6.625%,每 半年付息一次。大新銀行亦已與一國際銀行訂立 利率掉期合約將債務的固定利息掉換為以美元銀 行同業拆息為基礎的浮動利息付款。
- (丁)此乃大新銀行於二零零七年二月十六日發行之 200,000,000美元在新交所上市並被界定為高層 附加資本的定息永久後償債務(「債務」)。此等債 務之選擇性贖還日為二零一七年二月十七日到 期。由發行日至其選擇性贖還日,年息為 6.253%,每半年付息一次。其後,倘債務未在 選擇性贖還日贖回,往後的利息會重訂為三個月 期美元銀行同業拆息加一百九十點子。若獲得香 港金管局預先批准,大新銀行可於選擇性贖還日 或因税務理由於利息付款日以票面價值贖回所有 (非部分)債務。大新銀行亦已與一國際銀行訂立 利率掉期合約將債務的固定利息掉換為以美元銀 行同業拆息為基礎的浮動利息付款。

於二零一零及二零零九年,大新銀行於終止相同 金額的利率掉期後以折讓價回購名義本金總額分 別為75,000,000美元及70,000,000美元,而有關 之已回購票據於獲得香港金管局之預先批准後已 註銷。該負債之賬面值及已付代價之差額已計入 綜合收益賬之「回購後償債務之淨收益」項下。

#### 41. Subordinated notes (Continued)

#### Note: (a)

- This represents US\$150,000,000 5.451% Subordinated Fixed Rate Notes qualifying as Supplementary capital of DSB issued on 18 August 2005 (the "Notes"), which are listed on the Luxembourg Stock Exchange. The Notes will mature on 18 August 2017 with an optional redemption date falling on 18 August 2012. Interest at 5.451% p.a. is payable semi-annually from the issue date to the optional redemption date. Thereafter, if the Notes are not redeemed, the interest rate will be reset and the Notes will bear interest at the then prevailing 5-year US Treasury rate plus 220 pips. DSB may, subject to receiving the prior approval of the HKMA, redeem the Notes in whole but not in part, at par either on the optional redemption date or for taxation reasons on interest payment date. An interest rate swap contract to swap the fixed rate payment liability of the Notes to floating interest rate based on LIBOR has been entered into with an international bank.
- (b) This represents US\$150,000,000 Subordinated Floating Rate Notes qualifying as Supplementary capital of DSB issued on 2 June 2006 (the "Notes"), which were listed on the SGX. The Notes had a maturity date on 3 June 2016 with an optional redemption date falling on 3 June 2011. DSB had fully repaid the Notes in 2011.
- (c) This represents US\$225,000,000 Subordinated Fixed Rate Notes qualifying as Supplementary capital of DSB issued on 11 February 2010 (the "Notes"), which are listed on the SGX. The Notes will mature on 11 February 2020. Interest at 6.625% p.a. is payable semi annually. An interest rate swap contract to swap the fixed rate payment liability of the Notes to floating interest rate based on LIBOR has been entered into with an international bank.
- (d) This represents US\$200,000,000 Perpetual Subordinated Fixed Rate Notes qualifying as upper Supplementary capital of DSB issued on 16 February 2007 (the "Notes"), which are listed on the SGX. The Notes carry an optional redemption date falling on 17 February 2017. Interest at 6.253% p.a. is payable semi annually from the issue date to the optional redemption date. Thereafter, if the Notes are not redeemed, the interest rate will reset and the Notes will bear interest at 3-month LIBOR plus 190 pips. DSB may, subject to receiving the prior approval of the HKMA, redeem the Notes in whole but not in part, at par either on the optional redemption date or for taxation reasons on interest payment date. An interest rate swap contract to swap the fixed rate payment liability of the Notes to floating interest rate based on LIBOR has been entered into with an international bank.

In 2010 and 2009, DSB repurchased a portion of the Notes with a total notional principal of US\$75,000,000 and US\$70,000,000 respectively at a discount after unwinding an identical notional amount of interest rate swap. Such repurchased Notes were cancelled after receiving prior approval of the HKMA. The difference between the carrying amount of the liability and the consideration paid is included under "Net gain on repurchase of subordinated notes" in the consolidated income statement.

### **NOTES TO THE FINANCIAL STATEMENTS**

(以港幣千元位列示)

### 41. 後償債務 (續)

指定以公平值計量且其變動計入損益之後償債務 可歸因外部市場價格變動(例如:利率、外匯)及 本集團信貸狀況變更之公平值變動於截至二零一 一年十二月三十一日止年度分別為收益 55,494,000港元(二零一零年:收益20,203,000港 元)及虧損25,334,000港元(二零一零年:虧損 72,547,000港元)。

本集團在此等後償債務到期時按合約應付的金額 較以上所列之賬面值低358,000,000港元(二零一 零年:低176,000,000港元)。

### 42. 遞延税項

遞延税項資產及負債的對銷只在具有合法執行權 對銷即期税項資產和即期税項負債時及遞延税項 與同一税務機構有關時方可進行。抵銷之金額如 下: (Expressed in thousands of Hong Kong dollars)

### 41. Subordinated notes (Continued)

The change in the fair value of subordinated notes designated at fair value through profit or loss attributable to changes in external market prices (e.g. interest rate, currency) is a gain of HK\$55,494,000 (2010: a gain of HK\$20,203,000) and that attributable to the Group's own credit standing is a loss of HK\$25,334,000 (2010: a loss of HK\$72,547,000) respectively in the year ended 31 December 2011.

The amount that the Group would be contractually required to pay at maturity to the holders of these subordinated notes is HK\$358 million lower (2010: HK\$176 million lower) than the above carrying amount.

### 42. Deferred income tax

Deferred income tax assets and liabilities are offset when there is a legally enforceable right to offset current income tax assets against current income tax liabilities and when the deferred income taxes relate to the same fiscal authority. The offset amounts are as follows:

		二零一一年	二零一零年
集團	Group	2011	2010
遞延税項資產	Deferred income tax assets	8,896	5,406
遞延税項負債	Deferred income tax liabilities	(93,689)	(77,744)
		二零一一年	二零一零年
集團	Group	2011	2010
	Deferred income tax assets: – Deferred income tax assets to be recovered after more than		
	12 months	234,386	199,458
遞延税項負債: -應在十二個月後償還之遞延税項負債	Deferred income tax liabilities: – Deferred income tax liabilities to be settled after more than 12 months	(319,179)	(271,796)
		(84,793)	(72,338)

## **NOTES TO THE FINANCIAL STATEMENTS**

(以港幣千元位列示)

#### (Expressed in thousands of Hong Kong dollars)

### 42. 遞延税項(續)

遞延税項總變動如下:

### 42. Deferred income tax (Continued)

The gross movement on the deferred income tax account is as follows:

The movement in deferred income tax assets and liabilities during the

year, without taking into consideration the offsetting of balances within

		二零一一年	二零一零年
集團	Group	2011	2010
一月一日	At 1 January	(72,338)	70,299
於收益賬內税項支出	Tax charged to the income statement		
(附註17)	(Note 17)	(4,630)	(46,478)
於權益賬內税項支出(附註46)	Tax charged to equity (Note 46)	(7,825)	(96,159)
十二月三十一日	At 31 December	(84,793)	(72,338)

遞延税項資產及負債於本年度之變動,不包括於 相同税法管轄權下抵銷之結餘如下:

遞延税項資產:

Deferred income tax assets:

the same tax jurisdiction, is as follows:

				遞延支出	
	減值準備及撥備			及其他	
	Impairment		投資重估	Deferred	
	allowances	税務虧損	Investment	expenses	合計
Group	and provisions	Tax losses	revaluation	and others	Total
At 1 January 2010	50,409	-	229,439	13,666	293,514
Charged to the					
income statement	(8,919)	-	_	-	(8,919)
Charged to equity	-	-	(71,588)	-	(71,588)
Reclassification			117	(13,666)	(13,549)
At 31 December 2010					
and 1 January 2011	41,490	-	157,968	-	199,458
Credited to the					
income statement	83	981	-	18,420	19,484
Credited to equity			15,444		15,444
At 31 December 2011	41,573	981	173,412	18,420	234,386
	At 1 January 2010 Charged to the income statement Charged to equity Reclassification At 31 December 2010 and 1 January 2011 Credited to the income statement Credited to equity	Impairment allowancesGroupand provisionsAt 1 January 201050,409Charged to the income statement(8,919)Charged to equity-Reclassification-At 31 December 2010 and 1 January 201141,490Credited to the income statement83Credited to equity-	Impairment allowances税務虧損 名務務直見Group50,409At 1 January 201050,409Charged to the income statement(8,919)Charged to equityReclassificationAt 31 December 2010 and 1 January 201141,490Credited to the income statement83981Credited to the income statement	Impairment allowances投資重估 税務虧損 的evaluationGroupand provisions石 lossesAt 1 January 201050,409-Charged to the income statement(8,919)-Charged to equityCharged to equity-(71,588)Reclassification-117At 31 December 2010 and 1 January 201141,490-Credited to the income statement83981-Credited to the income statement-157,968	減值準備及撥備及其他Impairment投資重估Deferredallowances税務虧損InvestmentexpensesGroupand provisionsTax lossesrevaluationand othersAt 1 January 201050,409-229,43913,666Charged to theincome statement(8,919)Charged to equity(71,588)-Reclassification117(13,666)At 31 December 2010 and 1 January 201141,490-157,968-Credited to the income statement83981-18,420Credited to the income statement15,444-

### **NOTES TO THE FINANCIAL STATEMENTS**

(以港幣千元位列示)

(Expressed in thousands of Hong Kong dollars)

### 42. 遞延税項(續)

### 42. Deferred income tax (Continued)

### 遞延税項負債:

#### Deferred income tax liabilities:

			加速税務折舊		投資物業重估			
			Accelerated	行產重估	Investment	投資重估		
		撥備	tax	Premises	properties	Investment	其他	合計
集團	Group	Provisions	depreciation	revaluation	revaluation	revaluation	Others	Total
二零一零年一月一日	At 1 January 2010	4,277	13,060	169,289	36,239	183	167	223,215
於收益賬內支出	Charged to the income statement	14,032	4,723	2,709	16,095	-	-	37,559
於權益賬內支出	Charged to equity	-	-	24,517	-	54	-	24,571
重新分類	Reclassification	(13,666)				117		(13,549)
二零一零年十二月三十一日	At 31 December 2010							
及二零一一年一月一日	and 1 January 2011	4,643	17,783	196,515	52,334	354	167	271,796
於收益賬內支出	Charged to the income statement	298	3,895	4,128	15,793	-	-	24,114
於權益賬內支出	Charged to equity			23,149		120		23,269
二零一一年十二月三十一日	At 31 December 2011	4,941	21,678	223,792	68,127	474	167	319,179

下述乃年內於權益賬內(支出)/回撥之遞延税 項: The deferred income tax (charged)/credited to equity during the year is as follows:

		二零一一年	二零一零年
集團	Group	2011	2010
於股東權益之公平值儲備:	Fair value reserves in shareholders' equit	y:	
- 行產(附註46)	– premises (Note 46)	(23,149)	(24,517)
- 可供出售證券(附註46)	- available-for-sale securities (Note 46)	15,324	(71,642)
		(7,825)	(96,159)

### **NOTES TO THE FINANCIAL STATEMENTS**

(以港幣千元位列示)

(Expressed in thousands of Hong Kong dollars)

### 43. 與集團公司之結餘

#### 43. Balances with Group companies

財務狀況表內賬目包括與集團公司按一般商業條 款進行交易所產生之結餘詳列如下:

Included in the following statement of financial position captions are balances with group companies arising from transactions conducted on normal commercial terms:

		二零一一年	二零一零年
集團	Group	2011	2010
與控股公司結餘	Balances with the holding company		
客戶存款	Deposits from customers	8,942	458,089
與同系附屬公司之結餘	Balances with fellow subsidiaries		
各項貸款及其他賬目	Advances and other accounts	9,728	9,869
客戶存款	Deposits from customers	1,731,232	696,212
其他賬目及預提	Other accounts and accruals	4,450	19,790
後償債務	Subordinated notes	43,123	40,172
		二零一一年	二零一零年
公司	Company	2011	2010
與附屬公司之結餘	Balances with a subsidiary		
銀行結餘	Bank balances	11,097	1,016,010
44. 或然負債及承擔	44. Contingent liabilities and co	mmitments	

### (甲) 資本承擔

於十二月三十一日在賬目內仍未提撥準備有關項 目及購入固定資產之資本承擔如下:

#### Contingent liabilities and commitments 44.

#### Capital commitments (a)

Capital expenditure in respect of projects and acquisition of fixed assets as at 31 December but not yet incurred is as follows:

		二零一一年	二零一零年
集團 	Group	2011	2010
已批准但未簽約之開支	Expenditure authorised but		
	not contracted for	88,320	1,047
已簽約但未提撥準備之開支	Expenditure contracted but		
	not provided for	130,126	114,875
		218,446	115,922

### **NOTES TO THE FINANCIAL STATEMENTS**

(以港幣千元位列示)

(Expressed in thousands of Hong Kong dollars)

### 44. 或然負債及承擔(續)

(乙) 信貸承擔

本集團資產負債表外承擔授信予客戶之金融工具 合約金額及其信貸風險加權數額如下:

#### 44. Contingent liabilities and commitments (Continued)

### (b) Credit commitments

The contract and credit risk weighted amounts of the Group's offbalance sheet financial instruments that commit it to extend credit to customers are as follows:

3,103,996

1,748,144

與交易相關之或然項目       Transaction related contingencies       247,862       37,977         與貿易相關之或然項目       Trade-related contingencies       1,781,429       854,486         可無條件取消而不須預先通知之承擔       Commitments that are unconditionally cancellable without prior notice       50,057,972       44,732,958         其他承擔       Other commitments with an original maturity of: - 少於一年       - under 1 year       3,109,602       4,267,809         - 一年及以上       - 1 year and over       1,112,384       1,685,241         遠期存款       Forward forward deposits placed       5,760       6,982         「信貨風險加權數額 Credit risk weighted amount =零-一年       二零-一年       二零- 一年       二零-一年         集團       Group       2011       2010			合約金額		
集團         Group         201         2010           直接值貸代餐品         Direct credit substitutes         461,738         406,247           與交易相關之或然項目         Transaction related contingencies         247,862         37,977           與貿易相關之或然項目         Transaction related contingencies         1,781,429         864,466           ○司無條件取消而不須預先通知之承擔         Commitments that are unconditionally         864,466           原本期限為					
與交易相關之或然項目         Transaction related contingencies         247,862         37,977           與貿易相關之或然項目         Trade-related contingencies         1,781,429         854,486           可無條件取消而不須預先通知之承擔         Commitments that are unconditionally cancellable without prior notice         50,057,972         44,732,958           其他承擔         Commitments with an original maturity of: - 少於一年         - under 1 year         3,109,602         4,267,809           - 一年及以上         - 1 year and over         1,112,384         1,685,241           透開存款         Forward forward deposits placed         5,760         6,982	集團	Group			
與貿易相關之或然項目         Trade-related contingencies         1,781,429         854,486           可無條件取消而不須預先通知之承擔         Commitments that are unconditionally cancellable without prior notice         50,057,972         44,732,958           其他承擔         原本期限為: - 少於一年         - under 1 year         3,109,602         4,267,809           - 一年及以上         - 1 year and over         1,112,384         1,685,241           遠期存款         Forward forward deposits placed         5,760         6,982	直接信貸代替品	Direct credit substitutes	461,738	406,247	
可無條件取消而不須預先通知之承擔       Commitments that are unconditionally cancellable without prior notice       50,057,972       44,732,958         其他承擔       Dther commitments with an original maturity of: <ul> <li>- 少於一年</li> <li>- under 1 year</li> <li>- 1 year and over</li> <li>- 1,112,384</li> <li>- 1,982</li> <li>- 5,760</li> <li>- 6,982</li> <li>- 5,760</li> <li>- 6,982</li> <li>- 56,776,747</li> <li>- 51,991,700</li> <li>- 6章風險加權數額</li> <li>Credit risk weighted amount =零 年</li> <li>- 零 - 零 年</li> </ul> <li>家然負債及承擔</li> <li>Contingent liabilities and commitments</li> <li>- 1,338,349</li> <li>- 1,746,053</li> <li>(丙) 已作抵押之資產</li> <li>(c) Assets pledged</li> <li>Exchange Fund debts placed the HKMA to facilitate the Group's trading and market-marking activities in Exchange Fund debts are as follows:</li> <li>= 2 年</li>	與交易相關之或然項目	Transaction related contingencies	247,862	37,977	
は他承擔         50,057,972         44,732,958           原本期限為:        少於一年        山der 1 year         3,109,602         4,267,809           -一年及以上	與貿易相關之或然項目	Trade-related contingencies	1,781,429	854,486	
其他柔擔       Other commitments with an original         原本期限為:      少於一年        少於山上	可無條件取消而不須預先通知之承擔		50,057,972	44,732,958	
- 少於一年       - under 1 year       3,109,602       4,267,809         - 中友以上       - 1 year and over       1,112,384       1,685,241         遠期存款       Forward forward deposits placed       5,760       6,982         56,776,747       51,991,700       6食風險加權數額         Credit risk       weighted amount         二零一一年       二零一一年       二零一零年         集團       Group       2011       2010         或然負債及承擔       Contingent liabilities and commitments       1,338,349       1,746,053         (内) 已作抵押之資產       (c) Assets pledged       Exchange Fund debts pledged with the HKMA to facilitate the Group's trading and market-marking activities in Exchange Fund debts are as follows:       =         二零一一年       二零一年       二零一零年	其他承擔				
-一年及以上 遠期存款       -1 year and over Forward forward deposits placed       1,112,384       1,685,241         遠期存款       Forward forward deposits placed       5,760       6,982         56,776,747       51,991,700         信貸風險加種數額 Credit risk weighted amount =零-一年       二零-一年       二零-零年         集團       Group       2011       2010         或然負債及承擔       Contingent liabilities and commitments       1,338,349       1,746,053         (丙) 已作抵押之資產       (c) Assets pledged       Exchange Fund debts pledged with the HKMA to facilitate the Group's trading and market-marking activities in Exchange Fund debts are as follows:       二零一一年       二零一零年	原本期限為:	maturity of:			
遠期存款       Forward forward deposits placed       5,760       6,982	- 少於一年	- under 1 year	3,109,602	4,267,809	
56,776,747       51,991,700         信貸風險加權數額       Credit risk         Credit risk       weighted amount         二零一一年       二零一零年         集團       Group       2011       2010         或然負債及承擔       Contingent liabilities and commitments       1,338,349       1,746,053         (丙) 已作抵押之資產       (c) Assets pledged       Exchange Fund debts pledged with the HKMA to facilitate the Group's trading and market-marking activities in Exchange Fund debts are as follows:         二零一一年       二零一零年	-一年及以上	- 1 year and over	1,112,384	1,685,241	
信貸風險加權數額 Credit risk weighted amount 二零一一年 二零一零年         集團       Group       2011       2010         或然負債及承擔       Contingent liabilities and commitments       1,338,349       1,746,053         (丙) 已作抵押之資產       (c) Assets pledged       1,338,349       1,746,053         下述乃用於本集團在外匯基金債務證券的買賣及 市場莊家活動而抵押給香港金管局之外匯基金債       Exchange Fund debts pledged with the HKMA to facilitate the Group's trading and market-marking activities in Exchange Fund debts are as follows:         二零一一年       二零一零年	遠期存款	Forward forward deposits placed	5,760	6,982	
Credit risk weighted amount 二零一一年       Credit risk weighted amount 二零一一年       二零一一年       二零一一零年         集團       Group       2011       2010         或然負債及承擔       Contingent liabilities and commitments       1,338,349       1,746,053         (丙) 已作抵押之資產       (c) Assets pledged       1,338,349       1,746,053         下述乃用於本集團在外匯基金債務證券的買賣及 市場莊家活動而抵押給香港金管局之外匯基金債       Exchange Fund debts pledged with the HKMA to facilitate the Group's trading and market-marking activities in Exchange Fund debts are as follows:       二零一一年			56,776,747	51,991,700	
上零一一年二零一零年集團Group20112010或然負債及承擔Contingent liabilities and commitments1,338,3491,746,053(丙) 已作抵押之資產(c) Assets pledged(c) Assets pledged(c) Assets pledged下述乃用於本集團在外匯基金債務證券的買賣及 市場莊家活動而抵押給香港金管局之外匯基金債 務證券:Exchange Fund debts pledged with the HKMA to facilitate the Group's trading and market-marking activities in Exchange Fund debts are as follows:二零一一年二零一零年					
集團Group20112010或然負債及承擔Contingent liabilities and commitments1,338,3491,746,053(丙) 已作抵押之資產(c) Assets pledged(c) Assets pledged下述乃用於本集團在外匯基金債務證券的買賣及 市場莊家活動而抵押給香港金管局之外匯基金債 務證券:Exchange Fund debts pledged with the HKMA to facilitate the Group's trading and market-marking activities in Exchange Fund debts are as follows:二零一一年二零一零年			weighte	d amount	
或然負債及承擔     Contingent liabilities and commitments     1,338,349     1,746,053       (丙) 已作抵押之資產     (c) Assets pledged       下述乃用於本集團在外匯基金債務證券的買賣及     Exchange Fund debts pledged with the HKMA to facilitate the Group's trading and market-marking activities in Exchange Fund debts are as follows:			二零一一年	二零一零年	
(丙) 已作抵押之資產       (c) Assets pledged         下述乃用於本集團在外匯基金債務證券的買賣及       Exchange Fund debts pledged with the HKMA to facilitate the Group's trading and market-marking activities in Exchange Fund debts are as follows:         二零一一年       二零一零年	集團	Group	2011	2010	
下述乃用於本集團在外匯基金債務證券的買賣及       Exchange Fund debts pledged with the HKMA to facilitate the Group's         市場莊家活動而抵押給香港金管局之外匯基金債       trading and market-marking activities in Exchange Fund debts are as         務證券:       follows:         二零一一年       二零一零年	或然負債及承擔	Contingent liabilities and commitments	1,338,349	1,746,053	
市場莊家活動而抵押給香港金管局之外匯基金債 務證券:	(丙) 已作抵押之資產	(c) Assets pledged			
	市場莊家活動而抵押給香港金管局之外匯基金債	trading and market-marking activities in			
			二零——年	-零-零年	
	集團	Group			

持作買賣用途之證券	Trading securities	3,103,841	1,686,155
可供出售證券	Available-for-sale securities	155	61,989

198 二零一一年年報

### **NOTES TO THE FINANCIAL STATEMENTS**

(以港幣千元位列示)

#### (Expressed in thousands of Hong Kong dollars)

### 44. 或然負債及承擔(續)

(丙)已作抵押之資產(續)

(丁) 經營租賃承擔

#### 44. Contingent liabilities and commitments (Continued)

### (c) Assets pledged (Continued)

下述乃已按回購協議抵押予非關連金融機構之非 政府債券: Non-government bonds pledged with unrelated financial institutions under repurchase agreements are as follows:

		二零一一年	二零一零年
集團	Group	2011	2010
可供出售證券	Available-for-sale securities	428,356	_
持至到期證券	Held-to-maturity securities	37,896	-
包括在貸款及應收款項	Investments in securities included in		
類別之證券投資	the loans and receivables category	65,655	85,152
		531,907	85,152

### (d) Operating lease commitments

如本集團為承租人,按不可取消物業經營租賃而 於未來須支付之最低租賃付款總額如下: Where a Group company is the lessee, the future minimum lease payments under non-cancellable building operating leases are as follows:

		二零一一年	二零一零年
集團	Group	2011	2010
一年以內	Not later than 1 year	111,119	91,499
一年以後至五年	Later than 1 year and not later than 5 year	s <b>130,749</b>	112,212
五年以上	Later than 5 years	78,946	63,298
		320,814	267,009

如本集團為出租人,按不可取消物業經營租賃而 於未來須支付之最低租賃付款總額如下: Where a Group company is the lessor, the future minimum lease payments under non-cancellable building operating leases are as follows:

	=	零一一年	二零一零年
集團	Group	2011	2010
一年以內	Not later than 1 year	14,928	15,079
一年以後至五年	Later than 1 year and not later than 5 years	13,234	20,621
		28,162	35,700

### **NOTES TO THE FINANCIAL STATEMENTS**

NOILS IO II	IL FINANCIAL STA							
(以港幣千元位列示)	(Express	(Expressed in thousands of Hong Kong dollars)						
45. 股本	45. S	hare capital						
				二零--年	二零一零年			
				2011	2010			
法定股本:	Authori	sed:						
<b>1,500,000,000</b> 股普通股 [,]	1,500	),000,000 ordinary sh	ares of					
每股面值1港元	НК	\$1 each		1,500,000	1,500,000			
		二零一	一年		-零年			
		201	1	20	10			
		股數	股本	股數	股本			
已發行及繳足股本:	Issued and fully paid:	Number of	Share	Number of	Share			
普通股 [,] 每股面值 <b>1</b> 港元	Ordinary shares of HK\$1 each	shares	Capital	shares	Capital			
一月一日	At 1 January	1,222,934,755	1,222,935	1,111,758,869	1,111,759			
發行新股份所得款項	Proceeds from shares issued			111,175,886	111,176			
十二月三十一日	At 31 December	1,222,934,755	1,222,935	1,222,934,755	1,222,935			

於二零一零年十二月二十三日,本公司完成以每股9.00港元之認購價按每持10股股份可配1股供股股份之供股。本公司合共發行111,175,886股新股股份。

On 23 December 2010, the Company completed a 1-for-10 rights issue at the subscription price of HK\$9.00 per share. A total of 111,175,886 new shares were issued.

遵照本公司的認股權計劃(「該認股權計劃」),自 該認股權計劃實行以來,62份(二零一零年:47 份)認股權以認購9,590,590股(二零一零年: 1,790,590股)每股面值1港元之本公司股份,已授 予部份董事及集團的高級行政人員。自該計劃成 立後至二零一一年十二月三十一日止,47份(二 零一零年:15份)認股權以認購1,790,590股(二零 一零年:700,000股)每股面值1港元之本公司股 份已失效或到期。 Pursuant to the Company's Share Option Scheme (the "Scheme"), 62 (2010: 47) options to subscribe for 9,590,590 shares (2010: 1,790,590 shares) of HK\$1 each of the Company had been granted to certain Directors and senior executives of the Group since the inception of the Scheme. Up to 31 December 2011 and since the incorporation of the Scheme, 47 (2010: 15) options to subscribe for 1,790,590 shares (2010: 700,000 shares) of HK\$1 each of the Company have lapsed or expired.

## **NOTES TO THE FINANCIAL STATEMENTS**

(以港幣千元位列示)

(Expressed in thousands of Hong Kong dollars)

### 45. 股本(續)

### 45. Share capital (Continued)

本年內由董事及高級行政人員持有之認股權中本 公司股份數目變動如下:

Movements in the number of the Company's shares in the share options held by directors and senior executives during the year are as follows:

		認股權中	□股份數目
		Number	of shares
		in the	options
		二零一一年	二零一零年
		2011	2010
一月一日	At 1 January	1,090,590	1,500,000
於年內授予	Granted during the year	7,800,000	-
於年內到期或失效	Expired or lapsed during the year	(1,090,590)	(450,000)
就年內完成之供股作出調整	Adjustment for rights issue completed		
	during the year		40,590
十二月三十一日	At 31 December	7,800,000	1,090,590
於十二月三十一日仍未獲行使之認股權詳列如	Particulars of the outstanding options as	at 31 December a	are as follows:

下:

			股權數目 er of options	Numbe	中股份數目 er of shares e options
		二零一一年	二零一零年	二零一一年	二零一零年
授予日及行使價 —————————————————————	Date of grant and exercise price	2011	2010	2011	2010
二零零五年八月二十五日,按行使價每股 <b>13.86</b> 港元*	25 August 2005, at an exercise price of HK\$13.86 per share*	-	20	-	571,260
二零零五年十二月三十日,按行使價每股 <b>13.79</b> 港元*	30 December 2005, at an exercise price of HK\$13.79 per share*	-	5	-	259,665
二零零七年七月十九日,按行使價每股 <b>17.18</b> 港元*	19 July 2007, at an exercise price of HK\$17.18 per share*	-	5	-	259,665
二零一一年十二月十二日,按行使價每股 <b>9.25</b> 港元*	12 December 2011, at an exercise price of HK\$9.25 per share	15		7,800,000	
		15	30	7,800,000	1,090,590

* 行使價已考慮於二零一零年十二月完成之供股影響並作出調整。

the exercise price is restated to take into account the effect of the rights issue completed in December 2010.

### **NOTES TO THE FINANCIAL STATEMENTS**

(以港幣千元位列示)

(Expressed in thousands of Hong Kong dollars)

46. 儲備

46.	R	es	erv	zes

集團	Group	股份溢價 Share Premium	綜合儲備 Consolidation Reserve	行產重估儲備 Premises Revaluation Reserve	投資重估儲備 Investment Revaluation Reserve	匯兑儲備 Exchange Reserve	一般儲備 General Reserve	保留盈利 Retained Earnings	合計 Total
二零一零年一月一日	At 1 January 2010	3,351,776	(220,986)	953,217	(1,159,862)	65,140	700,254	5,972,342	9,661,881
行產重估及可供出售證券 之公平值收益	Fair value gains on revaluation of premises and available-for-sale securities	-	_	436,341	226,755	_	-	_	663,096
公平值虧損於出售過去自可供 出售類別內重新分類為貸款 及應收款項類別及持至到期 類別之證券投資時變現 及轉撥至收益賬	Fair value loss realised and transferred to income statement upon disposal of investments in securities included in the loans and receivables category and held-to-maturity category which were previously reclassified from the available-for-sale				120,803				120,803
出售可供出售證券	category Disposal of available-for-sale	-	-	-		-	-	-	
行產重估及投資重估儲備變動 而回發之遞延稅項負債(附註42) 確認之遞延稅項負債(附註42)	securities Deferred income tax asset released/liabilities recognised on movements in premises revaluation reserve and investment revaluation reserve	-	-	-	(3,468)	-	-	-	(3,468)
儲備因出售行產而變現	(Note 42) Revaluation reserve realised on	-	-	(24,517)	(71,642)	-	-	-	(96,159)
因行產折舊而轉移 重估儲備至保留盈利	disposal of premises Revaluation reserve transferred to retained earnings	-	-	(19,676)	-	-	-	19,676	-
換算海外附屬公司財務報表 的匯兑差異	for depreciation of premises Exchange difference arising on translation of the financial	-	-	(16,496)	-	-	-	16,496	-
發行普通股股份	statements of foreign entities	-	-	-	-	73,696	-	-	73,696
年度溢利	Issue of ordinary shares Profit for the year	889,407	-	-	-	-	-	_ 1,074,110	889,407 1,074,110
二零一零年中期股息	2010 interim dividend							(77,823)	(77,823)
二零一零年十二月三十一日 及二零一一年一月一日	At 31 December 2010 and at 1 January 2011	4,241,183	(220,986)	1,328,869	(887,414)	138,836	700,254	7,004,801	12,305,543
行產重估及可供出售證券 之公平值收益	Fair value gains on revaluation of premises and available-for-sale securities	_	_	528,319	9,140	_	-	_	537,459
公平值虧損於出售過去自可供 出售類別內重新分類為貸款 及應收款項類別及持至到期 類別沒競投資現 及轉撥至收益賬	Fair value loss realised and transferred to income statement upon disposal of investments in securities included in the loans and receivables category and held-to-maturity category which were previously reclassified from the available-for-sale			020,010					
出售可供出售證券	category Disposal of available-for-sale	-	-	-	36,054	-	-	-	36,054
行產重估及投資重估儲備變動 而確認之遞延税項資產/ 遞延税項負債(附註42)	securities Deferred income tax asset/liabilities recognised on movements in investment revaluation reserve and premises revaluation	-	-	-	(7,847)	-	-	-	(7,847)
因行產折舊而轉移 重估儲備至保留盈利	reserve (Note 42) Revaluation reserve transferred to retained earnings for	-	-	(23,149)	15,324	-	-	-	(7,825)
換算海外附屬公司財務報表 的匯兑差異	depreciation of premises Exchange difference arising on translation of the financial	-	-	(24,945)	-	-	-	24,945	-
年度溢利	statements of foreign entities Profit for the year	-	-	-	-	118,896	-	- 1,078,300	118,896 1,078,300
二零一零年末期股息 二零一一年中期股息	2010 final dividend 2011 interim dividend					-		(244,587) (97,835)	(244,587) (97,835)
二零一一年一月一日	At 31 December 2011	4,241,183	(220,986)	1,809,094	(834,743)	257,732	700,254	7,765,624	13,718,158

### **NOTES TO THE FINANCIAL STATEMENTS**

(以港幣千元位列示)

(Expressed in thousands of Hong Kong dollars)

### 46. 儲備(續)

#### 註:

(i) 本集團之香港銀行附屬公司,大新銀行及豐明銀行須以監管儲備形式維持除香港財務報告準則所須以外之最低減值撥備。維持該監管儲備乃為符合香港銀行業條例及以審慎監管為目的之本地監管規定。該監管儲備規限可派發予股東之儲備金額。監管儲備之變動須與香港金管局進行諮詢,並直接於權益儲備內調撥。

於二零一一年十二月三十一日,大新銀行已指定 1,158,201,000港元(二零一零年:538,474,000 港元)之金額作為監管儲備先抵銷其綜合一般儲 備,餘額再從其保留盈利中指定。豐明銀行已自 其保留盈利中指定4,279,000港元(二零一零年: 3,701,000港元)之金額作為監管儲備。

#### 46. Reserves (Continued)

#### Note: (i)

The Group's Hong Kong banking subsidiaries, DSB and Mevas, are required to maintain minimum impairment provisions in excess of those required under HKFRS in the form of regulatory reserve. The regulatory reserve is maintained to satisfy the provisions of the Hong Kong Banking Ordinance and local regulatory requirements for prudential supervision purposes. The regulatory reserve restricts the amount of reserves which can be distributed to shareholders. Movements in the regulatory reserve are made directly through equity reserve and in consultation with the HKMA.

As at 31 December 2011, DSB has earmarked a regulatory reserve of HK1,158,201,000 (2010: HK\$538,474,000) first against its general reserve; and for any excess amount, the balance is earmarked against its retained earnings. Mevas has earmarked a regulatory reserve of HK\$4,279,000 (2010: HK\$3,701,000) in its retained earnings.

		股份溢價	保留盈利	
		Share	Retained	合計
公司	Company	Premium	Earnings	Total
二零一零年一月一日	At 1 January 2010	3,351,776	102,960	3,454,736
發行普通股份	Issue of ordinary shares	889,407	-	889,407
年度溢利	Profit for the year	-	68,742	68,742
二零一零年中期股息	2010 interim dividend		(77,823)	(77,823)
二零一零年十二月三十一日	At 31 December 2010	4,241,183	93,879	4,335,062
二零一一年一月一日,如上	At 1 January 2011, as above	4,241,183	93,879	4,335,062
年度溢利	Profit for the year	-	349,196	349,196
二零一零年末期股息	2010 final dividend	-	(244,587)	(244,587)
二零一一年中期股息	2011 interim dividend		(97,835)	(97,835)
二零一一年十二月三十一日	At 31 December 2011	4,241,183	100,653	4,341,836

### **NOTES TO THE FINANCIAL STATEMENTS**

(以港幣千元位列示)

#### (Expressed in thousands of Hong Kong dollars)

### 47. 綜合現金流量結算表附註

#### 47. Notes to the consolidated cash flow statements

- (甲)扣除減值虧損後之營運溢利與經營活動現 金流入淨額對賬表
- (a) Reconciliation of operating profit after impairment losses to net cash flows from operating activities

		二零一一年 2011	二零一零年 2010
扣除減值虧損後之營運溢利	Operating profit after impairment losses	797,192	1,049,471
淨利息收入	Net interest income	(1,919,234)	(1,955,532)
股息收益	Dividend income	(7,027)	(6,340)
貸款減值虧損及其他信貸撥備	Loan impairment losses and		
	other credit provisions	181,082	97,787
折舊	Depreciation	141,559	112,099
無形資產之攤銷	Amortisation of intangible assets	14,553	21,996
減除回收後之貸款撇銷淨額	Advances written off net of recoveries	(92,505)	(301,069)
已收利息	Interest received	3,008,404	2,540,141
已付利息	Interest paid	(974,311)	(531,175)
已收股息	Dividend received	28,877	29,287
營運資產及負債變動前之營運溢利	Operating profit before changes in operating assets and liabilities	1,178,590	1,056,665
營運資產及負債之變動:	Changes in operating assets and liabilities:		
- 原到期日超過三個月之通知及短期存款	- money at call and short notice		
	with an original maturity beyond		
	three months	(288,266)	967,549
- 原到期日超過三個月之在銀行的存款	- placements with banks with		,
	an original maturity beyond		
	three months	(895,611)	(225,185)
- 持作買賣用途的證券	<ul> <li>trading securities</li> </ul>	(406,479)	85,782
- 衍生金融工具	<ul> <li>derivative financial instruments</li> </ul>	240,751	36,215
- 指定以公平值計量且其變動計入損益的	<ul> <li>– financial assets designated at</li> </ul>		
金融資產	fair value through profit or loss	(7,399)	9,855
- 客戶貸款	<ul> <li>advances to customers</li> </ul>	(9,885,045)	(15,583,829)
- 銀行貸款	<ul> <li>advances to banks</li> </ul>	-	150,000
- 其他賬目	<ul> <li>other accounts</li> </ul>	(555,792)	(449,117)
- 包括在貸款及應收款項類別	<ul> <li>investments in securities included in</li> </ul>		
之證券投資	the loans and receivable category	824,867	913,221
- 可供出售證券	- available-for-sale securities	(60,516)	(4,908,448)
- 持至到期證券	- held-to-maturity securities	720,350	(370,353)
- 貸款予一共同控制實體	<ul> <li>loan to a jointly controlled entity</li> </ul>	4,285	8,572
- 銀行存款	- deposits from banks	860,956	88,411
- 持作買賣用途的負債 家戶左款	- trading liabilities	(1,655,691)	2,632,593
<ul> <li>– 客戶存款</li> <li>– 其他賬目及預提</li> </ul>	<ul> <li>deposits from customers</li> </ul>	16,088,326	7,708,738
— 共他版日及頂旋 匯兑調整	<ul> <li>other accounts and accruals</li> <li>Exchange adjustments</li> </ul>	313,319 60,427	89,953 272,335
<b>進尤</b> - 前	Exchange aujustments	00,427	
由經營活動流入/(所用)的現金	Cash generated from/(absorbed by)		
	operating activities	6,537,072	(7,517,043)
支付已發行的存款證之利息	Interest paid on certificates of		
	deposit issued	(61,716)	(45,677)
已繳香港利得税	Hong Kong profits tax paid	(196,978)	(1,192)
已繳海外税款	Overseas tax paid	(12,394)	(14,409)
經營活動流入/(所用)現金淨額	Net cash from/(used in)		
	operating activities	6,265,984	(7,578,321)

### **NOTES TO THE FINANCIAL STATEMENTS**

#### (以港幣千元位列示)

(Expressed in thousands of Hong Kong dollars)

### 47. 綜合現金流量結算表附註(續)

(乙) 在現金流量結算表內,現金及等同現金項

隨時轉換至確定現金數額之存款。

目包括按購置日計算三個月或以下到期之

下列結餘,及其價值變化無重大風險且可

# 47. Notes to the consolidated cash flow statements (Continued)

(b) For the purposes of the cash flow statement, cash and cash equivalents comprise the following balances with maturity of three months or less from the date of acquisition, deposits that are readily convertible to known amount of cash and which are subject to an insignificant risk of changes in value.

		二零一一年	二零一零年
集團	Group	2011	2010
現金及在銀行的結餘	Cash and balances with banks	4,278,370	5,676,180
原到期日在三個月或以下之通知及短期存款	Money at call and short notice with		
	an original maturity within three months	7,338,181	3,064,943
原到期日在三個月或以下之在銀行的存款	Placements with banks with an original		
	maturity within three months	1,548,648	528,665
持作買賣用途的證券	Trading securities	1,845,845	2,209,103
		15,011,044	11,478,891

### 48. 高級人員貸款

### 48. Loans to officers

遵照香港公司條例第161B條,貸款予高級人員之 數據披露如下:

# Particulars of loans made to officers disclosed pursuant to section 161B of the Hong Kong Companies Ordinance are as follows:

		十二月三十一日結餘		年內貸款最高結餘		
		Balance outstanding		Maximum balance		
		at 31	at 31 December		during the year	
		二零一一年	二零一零年	二零一一年	二零一零年	
		2011	2010	2011	2010	
本金及利息結餘總額	Aggregate amount outstanding in respect of principal					
	and interest	27,065	24,974	31,850	33,836	
擔保結餘總額	Aggregate amount outstanding					
	in respect of guarantees	8,149	8,149	8,149	8,149	

### NOTES TO THE FINANCIAL STATEMENTS

(以港幣千元位列示)

### 49. 有關連人士之交易

有關連人士為該等人士有能力直接或間接控制另 一方,或對另一方在作出財務及營運決策方面行 使重大影響力。倘若其他不同人士受到共同控制 或共同重大影響時,彼等人士亦被視為有關連人 士。

於二零一一年及二零一零年,本集團與有關連人 士包括本集團之控股公司、同系附屬公司、控股 公司之股東或董事直接或間接控制或具有重大影 響力之公司進行多項交易。本公司獨立非執行董 事在檢閱本集團之財務報表時,已對該等詳列於 以下註(甲)並屬於持續有關連之交易進行審閱。 該等董事根據其檢閱及根據向管理層之詢問,認 為全部持續有關連之交易乃根據本集團之正常業 務、有關協議、一般商業條款及慣例,按公平且 合理及符合本公司股東整體利益進行。

與有關連人士之重大交易如下:

(甲) 與控股公司及同系附屬公司的交易

本公司及集團全資附屬公司於年內與控股公司及 同系附屬公司簽訂之持續關連交易(定義見香港 聯合交易所有限公司證券上市規則(「上市規則」 第14A.14段)收到及產生下列之收入及支出。該 等交易之總值未超逾或符合根據上市規則第 14A.35(2)段及14A.36(1)段,適用於本集團之年度 上限。 (Expressed in thousands of Hong Kong dollars)

#### 49. Related-party transactions

Related parties are those parties, which have the ability, directly or indirectly, to control the other party or exercise significant influence over the other party in making financial and operating decisions. Parties are also considered to be related if they are subject to common control or common significant influence.

During 2011 and 2010, the Group entered into various transactions with related parties including the holding company, fellow subsidiaries of the Group, companies directly or indirectly controlled or significantly influenced by the shareholders or directors of the holding company. These, as described in Note (a) below and being continuing connected transactions, had been reviewed by the Company's independent non-executive directors in their review of the financial statements of the Group. Based on their review and enquiry with management, the Company's independent non-executive directors were satisfied that all of the continuing connected transactions were conducted in the ordinary and usual course of business of the Group, on normal commercial terms, and in accordance with relevant agreements on terms that are fair and reasonable and in the interests of the shareholders of the Company as a whole.

Details of the significant related party transactions are as follows:

(a) Transactions with the holding company and fellow subsidiaries

The Company and its wholly-owned subsidiaries within the Group received and incurred the following income and expense from the continuing connected transactions (within the definition of Rule 14A.14 of the Rules Governing the Listing of Securities on The Stock Exchange of Hong Kong Limited (the "Listing Rules")) entered into with the holding company and fellow subsidiaries during the year. The aggregate values of these transactions are within or consistent with the respective annual caps applicable to the Group pursuant to Rules 14A.35(2) and 14A.36(1) of the Listing Rules.

### NOTES TO THE FINANCIAL STATEMENTS

(以港幣千元位列示)

(Expressed in thousands of Hong Kong dollars)

### 49. 有關連人士之交易(續)

(甲) 與控股公司及同系附屬公司的交易 (續)

源自涉及附屬公司包括大新銀行、豐明銀行、澳 門商業銀行、及另一集團附屬公司域寶投資有限 公司(「域寶」)交易之收入或支出呈列如下:

### 49. Related-party transactions (Continued)

Transactions with the holding company and fellow (a) subsidiaries (Continued)

Income or expense arising from transactions involving subsidiaries. namely DSB, Mevas, BCM and another subsidiary of the Group, Vanishing Border Investment Services Limited ("VB") are as follows:

		二零一一年	二零一零年
集團	Group	2011	2010
 已付利息(註( <b>i)</b> )	Interest paid (Note (i))	(10,687)	(4,316)
已收銀行手續費(註(i))	Bank charges received (Note (i))	6,219	6,661
已收租金及相關大廈管理費及開支	Rentals and related building management		
(註 <b>(ii)</b> )	fee and charges received (Note (ii))	12,539	11,805
已付租金及相關大廈管理費	Rentals and related building management		
及開支(註 <b>(iii)</b> )	fee and charges paid (Note (iii))	(5,422)	(4,522)
已收管理費(註(iv))	Management fees received (Note (iv))	16,315	15,656
已收保險佣金(註 <b>(v)</b> )	Insurance commission received (Note (v))	40,934	23,831
已付保險保費(註 <b>(vi)</b> )	Insurance premiums paid (Note (vi))	(13,112)	(10,586)

Note:

(i)

- 註:
- (i) 源自向控股公司及同系附屬公司提供信貸融資, 接受存款以及其他基本銀行服務

已付利息乃本公司三間銀行附屬公司,大新銀 行、豐明銀行及澳門商業銀行接受控股公司及同 系附屬公司之存款的利息支出。年終之存款結餘 載於上述之附註43。

大新銀行、豐明銀行及澳門商業銀行就提供基本 銀行服務,包括支票結算、自動轉賬、支票及銀 行存款賬戶、信用卡商戶設施、與大新人壽之聯 營信用卡及投資買賣,收取銀行手續費。有關支 票結算、自動轉賬、支票及存款賬戶之銀行服 務,乃按照標準開戶及其他表格及按照正常商業 條款以提供予本集團其他客戶之相同方式提供予 控股公司及其非本集團附屬公司之同系附屬公司 (統稱「大新金融集團」)。信用卡商戶設施及聯營 信用卡安排乃根據正常商業合約並且按市場標準 提供予大新人壽。信用卡商戶設施之標準市場慣 例並無固定年期,惟本集團之銀行附屬公司可以 書面通知予以終止。本集團與大新金融集團之聯 營信用卡安排,於首兩年後可由任何一方給予不 少於六個月書面通知予以終止。所有該等銀行服 務就其性質一般不會按照固定年期提供。因此, 本集團與大新金融集團間之銀行安排,乃按非固 定年期提供。本集團向大新金融集團提供該等銀 行服務,令本集團可賺取與該等銀行服務性質及 類型一致之合理收入。

Arising from the extension of credit facilities and provision of deposit taking and other standard banking services to the holding company and fellow subsidiaries

Interest was paid by three banking subsidiaries, namely DSB, Mevas and BCM, on deposits received from the holding company and fellow subsidiaries. The balances of deposits outstanding as at the end of the vear are set out in Note 43 above.

Bank charges were levied by DSB, Mevas and BCM on the provision of standard banking services including cheque clearing, autopay, cheque and deposit bank accounts, credit card merchant facilities, co-branded credit cards in respect of Dah Sing Life Assurance Company Limited ("DSLA") and investment dealing. The banking services in respect of cheque clearing, autopay, cheque and deposit accounts are provided to the holding company and fellow subsidiaries not being subsidiaries of the Group (collectively the "DSFH Group") in the same way as they are provided to other customers of the Group under standard account opening and other forms and on normal commercial terms. The credit card merchant facilities and co-brand credit card arrangements are provided to DSLA under normal commercial contracts and are at market standard. The standard market practice for credit card merchant facilities is not to provide for a fixed term, but to allow for termination at the option of the banking subsidiaries of the Group by giving written notice. The cobrand credit card arrangements between the Group and the DSFH Group can be terminated after the first two years by either party giving not less than six months' notice in writing. All such banking services, by their nature, are not normally provided for a fixed term. Accordingly, the banking arrangement between the Group and the DSFH Group are not for a fixed term. The provision of such banking services by the Group to the DSFH Group enables the Group to earn reasonable income consistent with the nature and types of the banking services.

### **NOTES TO THE FINANCIAL STATEMENTS**

(以港幣千元位列示)

#### 49. 有關連人士之交易(續)

- (甲)與控股公司及同系附屬公司的交易 (續)
- 註: (續)
- (ii) 大新保險服務、大新保險代理、大新人壽及澳門保險和大新銀行、域寶及澳門商業銀行間之租賃及分租協議

大新銀行、澳門商業銀行及域寶已租賃及分租若 干自置及租賃物業予大新金融集團之成員公司, 即大新保險服務有限公司(「大新保險服務」)、大 新保險代理有限公司(「大新保險代理」)、大新人 壽及澳門保險有限公司(「澳門保險」)作其辦公室 用途。大新銀行、澳門商業銀行及域寶按所產生 之實際成本收取租金、空調費、大廈管理費及其 他公共設施費用。簽訂之租賃及分租撮要概列於 下表。

#### (Expressed in thousands of Hong Kong dollars)

#### 49. Related-party transactions (Continued)

(a) Transactions with the holding company and fellow subsidiaries (Continued)

#### Note: (Continued)

(ii) Lease and sub-lease of properties between DSIS, DSIA, DSLA and MIC and DSB, VB and BCM

DSB, BCM and VB have leased and sub-leased certain of their owned and rented properties to members of the DSFH Group, namely Dah Sing Insurance Services Limited ("DSIS"), Dah Sing Insurance Agency Limited ("DSIA"), DSLA and Macau Insurance Company Limited ("MIC") as their office premises. DSB, BCM and VB received from DSIS, DSIA, DSLA and MIC the lease rentals, and air-conditioning charges, building management charges and other utilities charges based on the actual amount of costs incurred. The following table summarises the leases and sub-leases that have been entered into.

交易日期 Transaction date	訂約方 Contracting parties	租賃條款 Term of lease	租賃之物業 Property subject to lease	每月租金 (不包括管理費 及水電煤支出) Monthly rent (exclusive of management fees and utility charges)
二零零八年 十二月三十日	大新銀行租予大新保險服務	二零零九年一月一日至 二零一零年十二月三十一日	香港北角英皇道510號港運大廈十八樓全層, 可出租樓面面積為14,426平方尺。	
30 Dec 2008	DSB leased to DSIS	1 Jan 2009 – 31 Dec 2010	The whole of the 18/F, Island Place Tower, 510 King's Road, North Point, Hong Kong with a lettable floor area of 14,426 square feet	HK\$375,076
二零一零年 十二月三十日	大新銀行租予大新保險服務	二零一一年一月一日至 二零一三年十二月三十一日	香港北角英皇道510號港運大廈十八樓全層, 可出租樓面面積為14.426 平方尺。	
30 Dec 2010	DSB leased to DSIS	1 Jan 2011 – 31 Dec 2013	The whole of the 18/F, Island Place Tower, 510 King's Road, North Point, Hong Kong with a lettable floor area of 14,426 square feet	HK\$447,206
二零零八年 十二月三十日	大新銀行租予大新保險服務	二零零九年一月一日至 二零一零年十二月三十一日	港運大廈二十樓部份面積,可出租樓面面積為8,183平方尺。	
30 Dec 2008	DSB leased to DSIS	1 Jan 2009 - 31 Dec 2010	A portion of the 20/F, Island Place Tower with a lettable floor area of 8,183 square feet	HK\$220,941
二零一零年 十二月三十日	大新銀行租予大新保險服務	二零一一年一月一日至 二零一三年十二月三十一日	港運大廈二十樓部份面積,可出租樓面面積為 <b>5,838</b> 平方尺。	
30 Dec 2010	DSB leased to DSIS	1 Jan 2011 – 31 Dec 2013	A portion of the 20/F., Island Place Tower with a lettable floor area of 5,838 square feet	HK\$192,654
二零零八年 十二月三十日	大新銀行租予大新保險代理	二零零九年一月一日至 二零一零年十二月三十一日	港運大廈十三樓部份面積,可出租樓面面積為 <b>1,919</b> 平方尺。	
30 Dec 2008	DSB leased to DSIA	1 Jan 2009 - 31 Dec 2010	A portion of the 13/F., Island Place Tower with a lettable floor area of 1,919 square feet	HK\$52,773

### **NOTES TO THE FINANCIAL STATEMENTS**

#### (以港幣千元位列示)

#### (Expressed in thousands of Hong Kong dollars)

### 49. 有關連人士之交易(續)

(甲)與控股公司及同系附屬公司的交易(續)

#### 註: (續)

(ii) 大新保險服務、大新保險代理、大新人壽及澳門 保險和大新銀行、域寶及澳門商業銀行間之租賃 及分租協議(續)

### 49. Related-party transactions (Continued)

(a) Transactions with the holding company and fellow subsidiaries (Continued)

#### Note: (Continued)

Lease and sub-lease of properties between DSIS, DSIA, DSLA and MIC and DSB, VB and BCM (Continued)

交易日期 Transaction date	訂約方 Contracting parties	租賃條款 Term of lease	租賃之物業 Property subject to lease	每月租金 (不包括管理費 及水電煤支出) Monthly rent (exclusive of management fees and utility charges)
二零一零年 十二月三十日	大新銀行租予大新保險代理	二零一一年一月一日至 二零一三年十二月三十一日	港運大廈二十樓部份面積,可出租樓面面積為2,186平方尺。	
30 Dec 2010	DSB leased to DSIA	1 Jan 2011 to 31 Dec 2013	A portion of the 20/F, Island Place Tower with a lettable floor area of 2,186 square feet	HK\$65,580
二零零八年 十二月三十日	域寶租予大新保險代理	二零零九年一月一日至 二零一零年十二月三十一日	中國深圳深圳發展中心1504室部分面積,總樓面面積為132平方米。	
30 Dec 2008	VB leased to DSIA	1 Jan 2009 to 31 Dec 2010	A portion of Room 1504 of Shenzhen Development Centre, Shenzhen, People's Republic of China, with a gross floor area of 132 square metres	HK\$6,410
二零一零年 十二月三十日	域寶租予大新保險代理	二零一一年一月一日至 二零一三年十二月三十一日	中國深圳深圳發展中心1504室部分面積,總樓面面積為132平方米。	
30 Dec 2010	VB leased to DSIA	1 Jan 2011 to 31 Dec 2013	A portion of Room 1504 of Shenzhen Development Centre, Shenzhen, People's Republic of China, with a gross floor area of 132 square metres	HK\$7,876
二零一零年 十二月三十日	大新銀行分租予 大新保險服務	二零零九年十二月一日至 二零一二年十一月三十日	香港灣仔告士打道108號大新金融中心三十三樓部分面積, 可出租樓面面積為604平方尺。	
30 Dec 2010	DSB sub-leased to DSIS	1 Dec 2009 to 30 Nov 2012	A portion of 33/F, Dah Sing Financial Centre, 108 Gloucester Road, Wanchai, Hong Kong with a lettable area of 604 square feet	HK\$20,355
二零零八年 十二月三十日	澳門商業銀行租予澳門保險	二零零九年十二月一日至 二零一零年十二月三十一日	澳門澳門商業銀行大廈十樓及十一樓全層, 可出租樓面面積為924平方米。	
30 Dec 2008	BCM leased to MIC	1 Dec 2009 to 31 Dec 2010	The whole of the 10/F. and 11/F., BCM Building, Macau with a total lettable floor area of 924 square metres	MOP109,000
二零一零年 十二月三十日	澳門商業銀行租予澳門保險	二零一一年一月一日至 二零一三年十二月三十一日	澳門澳門商業銀行大廈十樓及十一樓全層, 可出租樓面面積為924平方米。	
30 Dec 2010	BCM leased to MIC	1 Jan 2011 to 31 Dec 2013	The whole of the 10/F. and 11/F., BCM Building, Macau with a total lettable floor area of 924 square metres	MOP123,000

### **NOTES TO THE FINANCIAL STATEMENTS**

(以港幣千元位列示)

(Expressed in thousands of Hong Kong dollars)

- 49. 有關連人士之交易(續)
- (甲)與控股公司及同系附屬公司的交易(續)
- 註: (續)
- (iii) 大新銀行出售物業予大新人壽後租回

如本公司於二零零七年十二月十八日之通告披 露,大新銀行與大新人壽簽訂售後租回協議。根 據大新銀行與大新人壽於二零零七年十二月十八 日簽訂之租賃協議,大新人壽出租香港軒尼詩道 482號泰港大廈地下AA鋪及地庫A層部分面積(可 出租樓面面積為2,340平方尺)予大新銀行。售後 租回協議為期三年,由二零零七年十二月二十八 日起至二零一零年十二月二十七日止,每月租金 為375,000港元。

以上之售後租回協議已於租約期滿終止,大新銀 行已於二零一零年十二月三十日簽訂新租約協 議。大新銀行已向大新人壽租回該物業,為期三 年,由二零一零年十二月二十八日起至二零一三 年十二月二十七日止,每月租金為450,000港 元,不包括管理費、差餉、電費及空調費。

#### (iv) 與大新金融集團之電腦及行政服務協議

於二零零八年十二月三十日,大新金融與大新銀 行(及其附屬公司包括澳門商業銀行)簽訂電腦及 行政服務協議。服務協議由二零零九年一月一日 起生效,為期兩年。

根據此服務協議,大新銀行承諾向大新金融集團 之成員公司提供某些電腦及行政服務。此等服務 主要包括下列各項:

- 電腦服務包括數據處理、印刷及入信、系
   統發展、技術支援、系統復元及合約管理,
- 行政、公司秘書、內部審核、合規、操 作、風險管理、投資託管人及財資營運;
   及
- 調配員工至大新金融集團以提供服務(統 稱「服務」)。

憑藉大新銀行過往以本身之較龐大資源及功能性 專業知識按收回成本基準向大新金融集團旗下其 他公司提供行政及電腦服務,按收費基準向大新 金融集團提供該等服務,可促使大新金融集團收 回本集團於提供該等服務時所產生之成本外,也 可令本集團繼續擴充其規模及營運效能。

於二零一零年十二月三十日,本集團已訂立新服 務協議,協議之固定年期為三年,自二零一一年 一月一日起生效。

#### 49. Related-party transactions (Continued)

(a) Transactions with the holding company and fellow subsidiaries (Continued)

#### Note: (Continued)

(iii) Leaseback of property by DSB from DSLA

As disclosed in the Company's announcement dated 18 December 2007, DSB entered into a sale and leaseback arrangement with DSLA. Pursuant to a lease agreement entered into on 18 December 2007 by DSB with DSLA, DSB has leased a portion of Flat A on Basement and Portion AA on Ground Floor of Thai Kong Building, No. 482 Hennessy Road, Hong Kong with a lettable floor area of 2,340 square feet from DSLA. The leaseback agreement was for a term of three years commencing on 28 December 2007 and ended on 27 December 2010 at a monthly rent of HK\$375,000.

The above leaseback agreement was terminated upon the maturity of the lease term and a new lease agreement has been entered into by DSB with DSLA on 30 December 2010 pursuant to which DSB has leased from DSLA the same premises at a monthly rent of HK\$450,000 exclusive of management fees, government rates, electricity service charges and airconditioning charges for a term of three years commencing on 28 December 2010 and ending on 27 December 2013.

(iv) Computer and Administrative Services Agreement with DSFH

On 30 December 2008, DSB (and its subsidiaries including BCM) entered into a computer and administrative services agreement with DSFH. The services agreement was for a fixed term of two years with effect from 1 January 2009.

Pursuant to the services agreement, DSB has agreed to provide members of the DSFH Group with certain computer and administrative services. These services principally consist of the following:

- computer services including data processing, printing and enveloping, system development, technical support, disaster recovery and contract management;
- administrative, company secretarial, internal audit, compliance, operational, risk management, investment custodian and treasury operations; and
- secondment of, and provision of services by, staff to the DSFH Group (collectively, the "Services").

With the stronger pool of resources and functional expertise of DSB which historically has been operating to provide administrative and computer services to other companies within the DSFH Group on a cost-recovery basis, the provision of the Services to the DSFH Group at a fee enables the Group to continue to expand its scale and operational capabilities while costs incurred by the Group in providing the Services are recovered from the DSFH Group.

On 30 December 2010, the service agreement was renewed for a fixed term of three years with effect from 1 January 2011.

### **NOTES TO THE FINANCIAL STATEMENTS**

(以港幣千元位列示)

(Expressed in thousands of Hong Kong dollars)

- 49. 有關連人士之交易(續)
- (甲) 與控股公司及同系附屬公司的交易(續)
- 註: (續)
- (v) 與大新保險服務、大新保險代理、澳門保險及澳門人壽簽訂之分銷及代理協議

於二零零八年十二月三十日,大新保險服務及大 新保險代理與大新銀行及豐明銀行訂立分銷協議 與相關代理協議,透過大新銀行及豐明銀行之分 行網絡推廣及分銷人壽及一般保險產品。

根據大新保險服務與大新銀行及豐明銀行各自簽 訂之分銷協議(「大新保險服務分銷協議」),大新 銀行及豐明銀行將透過各自之分行網絡,推廣及 分銷此等經各方協定及不時檢討之人壽保險產 品。

根據大新保險服務分銷協議,大新銀行及豐明銀 行就銷售人壽保單收取經各方協定及不時檢討之 佣金,各自與大新保險服務簽訂代理協議(「大新 保險服務代理協議」)。根據大新保險服務代理協 議條款,大新保險服務就此等人壽保險產品而應 付大新銀行及豐明銀行之佣金將因應其產品種類 而不同,其介乎收取之首年保費0.1%至50%, 某些保單類別另加可達續期保費之24%。

根據大新保險代理與大新銀行及豐明銀行各自簽 訂之分銷協議(「大新保險代理分銷協議」),大新 銀行及豐明銀行將透過各自之分行網絡,推廣及 分銷此等經各方協定及不時檢討之一般保險及人 壽保險產品。

根據大新保險代理分銷協議,大新銀行及豐明銀 行就銷售一般保險及人壽保險產品收取經各方協 定及不時檢討之佣金,各自與大新保險代理簽訂 代理協議(「大新保險代理代理協議」)。根據大新 保險代理代理協議條款,大新保險代理應付大新 銀行及豐明銀行之佣金乃有關:

- (1) 一般保險產品因應其產品類別而不同,新 保單或續保保單為介乎其每年收取之保費 1%至30%。
- (2) 人壽保險產品因應其產品類別而不同,其 介乎收取之首年保費0.1%至50%,某些 保單類別另加可達續期保費之24%。

49. Related-party transactions (Continued)

(a) Transactions with the holding company and fellow subsidiaries (Continued)

#### Note: (Continued)

(v) Distribution and Agency Agreements with DSIS, DSIA, MIC and MLIC

On 30 December 2008, DSIS and DSIA entered into distribution agreements and underlying agency agreements with each of DSB and Mevas for the marketing and distribution of life and general insurance products through DSB's and Mevas' branch networks.

Pursuant to the distribution agreements entered into by DSIS with each of DSB and Mevas (the "DSIS Distribution Agreements"), DSB and Mevas will market and distribute such life assurance products as agreed between the parties from time to time for the DSFH Group through their respective branch networks.

Pursuant to the DSIS Distribution Agreements, each of DSB and Mevas has entered into an agency agreement with DSIS (the "DSIS Agency Agreements") in respect of the sale of life assurance policies in return for commission payments as agreed between the parties from time to time. Under the terms of the DSIS Agency Agreements, the commission payable by DSIS to each of DSB and Mevas in respect of such life assurance products shall vary, depending on the product type, between 0.1% and 50% of the first year's premium received, plus up to 24% of the renewal premiums in respect of certain policies.

Pursuant to the distribution agreements entered into by DSIA with each of DSB and Mevas (the "DSIA Distribution Agreements"), DSB and Mevas will market and distribute such general insurance and life assurance products as agreed between the parties from time to time for the DSFH Group through their respective branch networks.

Pursuant to the DSIA Distribution Agreements, each of DSB and Mevas has entered into an agency agreement with DSIA (the "DSIA Agency Agreements") in respect of the sale of certain general insurance and life assurance products in return for commission payments, as agreed between the parties from time to time. Under the terms of the DSIA Agency Agreements, the commission payable by DSIA to each of DSB and Mevas in respect of:

- general insurance products shall vary, depending on the product type, between 1% and 30% of each year's premium received in respect of a new or renewal policy; and
- (2) life assurance products shall vary, depending on the product type, between 0.1% and 50% of the first year's premium received, plus up to 24% of the renewal premiums in respect of certain policies.

### **NOTES TO THE FINANCIAL STATEMENTS**

(以港幣千元位列示)

- 49. 有關連人士之交易(續)
- (甲)與控股公司及同系附屬公司的交易(續)
- 註: (續)
- (v) 與大新保險服務、大新保險代理、澳門保險及澳門人壽簽訂之分銷及代理協議(續)

根據澳門人壽有限公司(「澳門人壽」)與澳門商業 銀行簽訂之分銷協議(「澳門人壽分銷協議」),澳 門商業銀行將透過其分行網絡,為澳門人壽推廣 及分銷此等經雙方協定及不時檢討之人壽保險產 品。

根據澳門人壽分銷協議,澳門商業銀行就銷售人 壽保單收取經雙方協定及不時檢討之佣金,與澳 門人壽簽訂代理協議(「澳門人壽代理協議」)。根 據澳門人壽代理協議條款,澳門人壽就此等人壽 保險產品而應付澳門商業銀行之佣金將因應其產 品類別而不同,其介乎收取首年保費之0.5%至 40%。

根據澳門保險與澳門商業銀行簽訂之分銷協議 (「澳門保險分銷協議」),澳門商業銀行將透過其 分行網絡,為澳門保險推廣及分銷此等經雙方協 定及不時檢討之一般保險產品。

根據澳門保險分銷協議,澳門商業銀行就銷售一 般保險產品收取經雙方協定及不時檢討之佣金, 與澳門保險簽訂代理協議(「澳門保險代理協 議」)。根據澳門保險代理協議條款,澳門保險就 此等一般保險產品而應付澳門商業銀行之佣金將 因應其產品類別而不同,新保單或續保保單為介 乎其每年收取保費之10%至50%。

就大新保險服務、大新保險代理、澳門人壽及澳 門保險各分銷協議(統稱「分銷協議」),大新保險 服務及大新保險代理將各自代替大新銀行及豐明 銀行,而澳門人壽及澳門保險將各自代替澳門商 業銀行,繳付協定費用,包括銀行員工銷售保險 之牌照登記費、銷售獎金、推廣費用及其他有關 執行分銷協議之成本和費用。

上列陳述之分銷及代理協議,包括在各份分銷協 議及代理協議列明之佣金率,與位於香港及澳門 之眾銀行與保險公司間之正常協議一致,及向本 集團提供保險產品及服務予其銀行附屬公司之客 戶。大新銀行、豐明銀行及澳門商業銀行透過其 分行網絡分銷不同類別之保險產品以賺取大新金 融集團付出之佣金,亦有利本集團收取費用收 入。

於二零一零年十二月三十日,本集團已訂立新分 銷及代理協議,協議之固定年期為三年,自二零 一一年一月一日起生效。 (Expressed in thousands of Hong Kong dollars)

#### 49. Related-party transactions (Continued)

(a) Transactions with the holding company and fellow subsidiaries (Continued)

#### Note: (Continued)

 Distribution and Agency Agreements with DSIS, DSIA, MIC and MLIC (Continued)

Pursuant to the distribution agreement entered into by Macau Life Insurance Company Limited ("MLIC") with BCM (the "MLIC Distribution Agreement"), BCM will market and distribute such life assurance products as agreed between the parties from time to time for MLIC through its branch network.

Pursuant to the MLIC Distribution Agreement, BCM has entered into an agency agreement with MLIC (the "MLIC Agency Agreement") in respect of the sale of life assurance policies in return for commission payments as agreed between the parties from time to time. Under the terms of the MLIC Agency Agreement, the commission payable by MLIC to BCM in respect of such life assurance products shall vary, depending on the product type, between 0.5% and 40% of the first year's premium received.

Pursuant to the distribution agreement entered into by MIC with BCM (the "MIC Distribution Agreement"), BCM will market and distribute such general insurance products of MIC as are agreed between the parties from time to time through its branch network.

Pursuant to the MIC Distribution Agreement, BCM has entered into an agency agreement with MIC (the "MIC Agency Agreement") in respect of the sale of general insurance products in return for commission payments, as agreed between the parties from time to time. Under the terms of the MIC Agency Agreement, the commission payable by MIC to BCM in respect of general insurance products shall vary, depending on the product type, between 10% and 50% of each year's premium received in respect of new or renewal policies.

In respect of each of the DSIS, DSIA, MLIC and MIC Distribution Agreements (collectively the "Distribution Agreements"), DSIS and DSIA shall each reimburse or pay on behalf of each of DSB and Mevas, and MLIC and MIC shall each reimburse or pay on behalf of BCM, agreed expenses including the registration fees for licences for the bank staff to sell insurance, sales incentives, marketing expenses and other costs and expenses related to the performance of the Distribution Agreements.

The distribution and agency arrangements described above, including the commission rates set out in the various sets of Distribution Agreements and Agency Agreements, are consistent with normal arrangements between banks and insurance companies in the Hong Kong and Macau markets, and will provide the Group with insurance products and services to be offered to the customers of the banking subsidiaries of the Group. The distribution of different types of insurance products through the respective bank branch networks of DSB, Mevas and BCM in return for a commission income to be paid by the DSFH Group will also produce fee income which will be of benefit to the Group.

On 30 December 2010, these distribution and agency agreements were renewed for a fixed term of three years with effect from 1 January 2011.

### **NOTES TO THE FINANCIAL STATEMENTS**

(以港幣千元位列示)

(Expressed in thousands of Hong Kong dollars)

### 49. 有關連人士之交易(續)

- (甲) 與控股公司及同系附屬公司的交易(續)
- 註: (續)
- (vi) 大新保險、大新保險(1976)、大新人壽、澳門保 險及澳門人壽所提供之保險服務

大新保險有限公司(「大新保險」)、大新保險 (1976)有限公司(「大新保險(1976)」)及澳門保險 承保以大新銀行和本集團其他成員公司及其客戶 之名義,及以彼等為受益人之保單須每年續期。 大新人壽及澳門人壽承保有關提供大新銀行和本 集團其他成員公司員工身故及/或危疾保險之團 體人壽保單須每年續期。

大新保險及大新保險(1976)承保以大新銀行和本 集團其他成員公司及其客戶之名義,及以彼等為 受益人之一般保險保單,保障範圍包括汽車、財 產全險、公眾責任、金錢、電子設備、僱員賠償 及團體個人意外。此等保單須每年續期。

大新人壽承保大新銀行及豐明銀行若干貸款客戶 及大新銀行及豐明銀行和本集團其他成員公司員 工之身故及/或危疾保險。提供予客戶之保障範 圍已在有關之銀行貸款協議條款內列明。此等保 單可在欠繳保費之情況下於兩個月內終止。澳門 保險承保以澳門商業銀行及其客戶之名義,及以 彼等為受益人之保單,保障範圍包括醫療、個人 意外、僱員賠償、車船、物業、民事責任及金 錢。此等保單須每年續期。

澳門人壽承保澳門商業銀行退休金計劃成員之身 故及/或危疾保險,此等保單須每年續期。

此等保單之應付保費乃參考與其相關各產品之未 償還餘額計算,及每月到期時繳付。

本集團簽訂該等保單,為使本公司某些附屬公 司,即大新銀行、豐明銀行及澳門商業銀行符合 有關監管規定,減低對本集團資產、業務和操作 及/或提供額外服務予本集團客戶之風險。此 外,董事確認大新保險、大新保險(1976)、大新 人壽、澳門保險及澳門人壽提供之保險服務有 效,及大新保險、大新保險(1976)、大新人壽、 澳門保險及澳門人壽擬分別收取之費用與市場上 其他保險公司之出價相若。

於二零一零年十二月三十日,本公司與大新金融 訂立一項合作協議,據此,大新金融集團成員公 司將向大新銀行及本集團之其他成員公司提供保 險服務。該協議於二零一一年一月一日起至二零 一三年十二月三十一日止生效,固定年期為三 年。

### 49. Related-party transactions (Continued)

(a) Transactions with the holding company and fellow subsidiaries (Continued)

#### Note: (Continued)

(vi) Insurance services provided by DSI, DSI (1976), DSLA, MIC and MLIC

The insurance policies underwritten by Dah Sing Insurance Company Limited ("DSI"), Dah Sing Insurance Company (1976) Limited ("DSI (1976)") and MIC in the name, and for the benefit, of DSB and other members of the Group and their respective customers are subject to renewal annually. The group life assurance policies underwritten by DSLA and MLIC in relation to the provision of insurance cover for the death and/or critical illness of the employees of DSB and other members of the Group are subject to renewal annually.

DSI and DSI (1976) underwrites general insurance policies in the name, and for the benefit, of DSB and other members of the Group and their respective customers including policies covering domestic motor, property all risks, public liability, money, electronic equipment, employees' compensation and group personal accident. Such policies are subject to renewal annually.

DSLA underwrites insurance policies to cover the death and/or critical illness of certain borrowing customers of DSB and Mevas and employees of DSB and Mevas and other members of the Group. The provision of the insurance cover for customers is set out in the terms and conditions of the relevant bank borrowing arrangement. Such policies can be terminated within two months in the event of non-payment of premiums. MIC underwrites insurance policies in the name, and for the benefit, of BCM and its customers including policies covering medical, personal accident, employees' compensation, motor fleet, properties, civil liability and money. Such policies are subject to renewal annually.

MLIC underwrites life insurance policies to cover the death and/or critical illness of BCM's pension plan members and such policies are subject to renewal annually.

The premiums payable under such insurance policies are payable in arrears on a monthly basis and are calculated by reference to the outstanding credit balances in respect of each of the products to which they relate.

The insurance policies are procured by the Group to enable certain of the Company's subsidiaries, namely DSB, Mevas and BCM, to comply with relevant regulatory requirements in reducing the risks to the Group's assets, businesses and operations and/or to provide additional services to the Group's customers. In addition, the Directors consider that the insurance services by DSI, DSI (1976), DSLA, MIC and MLIC are effective and the fees proposed by DSI, DSI (1976), DSLA, MIC and MLIC respectively are comparable to those offered by other insurance companies in the market.

On 30 December 2010, the Company entered into a cooperation agreement with DSFH pursuant to which members of the DSFH Group will provide insurance services to DSB and other members of the Group. The agreement is for a fixed term of three years with effect from 1 January 2011 and ending on 31 December 2013.

### **NOTES TO THE FINANCIAL STATEMENTS**

(以港幣千元位列示)

(Expressed in thousands of Hong Kong dollars)

- 49. 有關連人士之交易(續)
- (乙) 主要管理人員
- (i) 與董事及主要管理人員之重大交易及 結餘

本集團向本集團主要管理人員,其近親及其或彼 等近親所控制的企業提供信貸服務及收取存款。 截至十二月三十一日止年度,未償還之結餘如 下:

#### 49. Related-party transactions (Continued)

- (b) Key management personnel
- (i) Material transactions and balances with directors and key management personnel

The Group provides credit facilities to, and takes deposits from the Group's key management personnel, their close family members and entities controlled by them. For the year ended 31 December, the following balances were outstanding:

		二零一一年	二零一零年
集團	Group	2011	2010
貸款及墊款	Loans and advances	11,073	224
存款	Deposit	379,852	232,979
未取用之貸款承諾	Undrawn commitments	2,538	2,578
擔保	Guarantee	502	-
年內貸款及墊款之最高總額	Maximum aggregate amount of loans		
	and advances during the year	11,641	511

#### (ii) 主要管理人員酬金

本公司主要管理人員為執行董事,其報酬已包括 在及呈列於附註12。

(丙)與聯營公司及共同控制實體之交易 及結餘

年內,本集團收到由聯營公司重慶銀行 24,278,000港元(二零一零年:25,496,000港元) 股息收入。年內,本集團取得一共同控制實體銀 聯信託有限公司之存款,及於二零一一年十二月 三十一日存款結餘為82,236,000港元(二零一零 年;10,110,000港元)。本集團亦提供信貸額予一 共同控制實體銀聯控股有限公司,而其於年內, 收到196,000港元(二零一零年:245,000港元)之 利息收入。於二零一一年十二月三十一日,信貸 額為20,429,000港元(二零一零年:24,714,000港 元)。

#### (ii) Remuneration of key management personnel

Key management personnel of the Company are executive directors and their remunerations are included under Note 12.

(c) Transactions and balances with associate and jointly controlled entity

During the year, the Group received from Bank of Chongqing, an associate, dividend income of HK\$24,278,000 (2010: HK\$25,496,000). During the year, the Group received deposits from Bank Consortium Trust Company Limited, a jointly controlled entity and as at 31 December 2011, the balance of deposit was HK\$82,236,000 (2010: HK\$10,110,000). The Group also provides credit facilities to Bank Consortium Holding Limited, a jointly controlled entity and received interest income of HK\$196,000 (2010: HK\$245,000) during the year. As at 31 December 2011, the balance of this loan facility was HK\$20,429,000 (2010: HK\$24,714,000).

### **NOTES TO THE FINANCIAL STATEMENTS**

(以港幣千元位列示)

#### 50. 以股份為基礎報酬計劃

本集團透過本公司之認股權計劃(「大新銀行集團 計劃」)及其控股公司大新金融集團有限公司之認 股權計劃(「大新金融計劃」)提供以股份為基礎的 報酬予其董事及高級行政人員。有關董事之以股 份為基礎報酬之細節呈列於附註12。

### (甲) 大新銀行集團計劃

本公司授予其及其附屬公司若干董事及僱員認股 權。當中條款允許本公司及其附屬公司在該等認 股權行使日向其董事或僱員支付認股權的現金價 值,以替代分配新發行股份。本公司打算應用此 現金支付慣例於現行已授予之認股權。

該等認股權乃按大新銀行集團計劃內之條款及條件所授予。每份認股權之行使價乃由提名及薪酬 委員會代表本公司董事會以不得寬鬆於聯交所上 市規則第17.03(9)條規定下,按不低於以下三項 中之最高者作釐定:(i)本公司股份在授予日於聯 交所買賣之收市價、(ii)本公司股份在緊接在授予 日前五個交易日於聯交所買賣之平均收市價、及 (iii)本公司股本中每股股份1港元之面值。該認股 權之行使期乃於獲授予日期起計第一至第六周歲 日。

### (乙) 大新金融計劃

大新金融授予其及其附屬公司若干董事及僱員認 股權。當中條款允許大新金融及其附屬公司在該 等認股權行使日向其董事或僱員支付認股權的現 金價值,以替代分配新發行股份。大新金融已採 納現金支付慣例及打算使用此慣例於現行已授予 之認股權。 (Expressed in thousands of Hong Kong dollars)

### 50. Share-based compensation plans

Share-based compensation, pursuant to the Company's Share Option Scheme (the "DSBG Scheme") and the Share Option Scheme of its holding company, Dah Sing Financial Holdings Limited (the "DSFH Scheme"), is available to directors and senior executives of the Group. Details of the share-based compensation paid to directors are disclosed in Note 12.

### (a) DSBG Scheme

The Company issues to certain directors and employees of its subsidiaries share options on terms that allow the Company or its subsidiaries to make cash payments, determined based on the intrinsic value of each share option, to the directors or employees at the date of exercise instead of allotting newly issued shares. The Company has the intention to adopt this cash settlement practice in respect of the existing share options issued.

The share options are granted in accordance with the terms and conditions of the DSBG Scheme. The exercise prices per option share is concluded by the Nomination and Remuneration Committee on behalf of the Board of the Company on the basis no less exacting than the requirement set out in Rule 17.03(9) of the Rules Governing the Listing of Securities on SEHK and is determined as no less than the highest of (i) closing price of the Company's shares traded on the SEHK on the date of grant; (ii) the average closing price of the Company's shares for the five trading days immediately preceding the date of grant; and (iii) the nominal value of the Company's shares of HK\$1 each in the capital in issue. The exercise period is between the first and sixth anniversaries from the date of grant.

#### (b) DSFH Scheme

DSFH issues to certain directors and employees of its subsidiaries share options on terms that allow DSFH or its subsidiaries to make cash payments, determined based on the intrinsic value of each share option, to the directors or employees at the date of exercise instead of allotting newly issued shares. DSFH has adopted the cash settlement practice and intends to continue this practice in respect of the existing share options issued.

### **NOTES TO THE FINANCIAL STATEMENTS**

(以港幣千元位列示)

#### 50. 以股份為基礎報酬計劃(續)

(乙) 大新金融計劃(續)

該等認股權乃按大新金融股東於二零零五年四月 二十八日批准之新認股權計劃之條款及條件所授 予。每份認股權之行使價乃由提名及薪酬委員會 代表大新金融董事會以不得寬鬆於聯交所上市規 則第17.03(9)條規定下,按不低於以下三項中之 最高者作釐定:(i)大新金融股份在授予日於聯交 所買賣之收市價、(ii)大新金融股份在緊接在授予 日前五個交易日於聯交所買賣之平均收市價、及 (iii)大新金融股本中每股股份2港元之面值。該認 股權之行使期乃於獲授予日期起計第一至第六周 歲日。

就上述兩個認股權計劃,本集團已確認476,000港 元(二零一零年:13,943,000港元)為有關該等認 股權公平值之負債。此公平值乃以三項式期權定 價模式按下表所述之假設計算。本集團亦因 該等認股權,於二零一一年確認支出回撥總額為 13,467,000港元(二零一零年:支出回撥總額為 12,892,000港元)。該等授予者收取現金權利已既 定之認股權於二零一一年十二月三十一日並無現 金價值(二零一零年:2,700,000港元)。

輸入三項式期權定價模式之數據如下:

(Expressed in thousands of Hong Kong dollars)

#### 50. Share-based compensation plans (Continued)

#### (b) DSFH Scheme (Continued)

The share options are granted in accordance to the terms and conditions of the new Share Option Scheme approved by the shareholders of DSFH on 28 April 2005. The exercise prices per option share is concluded by the Nomination and Remuneration Committee on behalf of the Board of DSFH on the basis no less exacting than the requirement set out in Rule 17.03(9) of the Rules Governing the Listing of Securities on the SEHK and is determined as no less than the highest of (i) the closing price of DSFH's shares traded on the SEHK on the date of grant; (ii) the average closing price of DSFH's shares for the five trading days immediately preceding the date of grant; and (iii) the nominal value of DSFH shares of HK\$2 each in the capital in issue. The exercise period is between the first and sixth anniversaries from the date of grant.

With respect to the two option schemes described above, the Group has recorded liabilities of HK\$476,000 (2010: HK\$13,943,000) in respect of the fair value of the share options. Such fair value is determined by using the Trinomial Option Pricing Model based on the major assumptions set out in the following tables. The Group recorded a total reversal of expense for the share options of HK\$13,467,000 in 2011 (2010: a total reversal of expense of HK\$12,892,000). The total intrinsic value of the share options for which the grantees' right to receive cash had vested as of 31 December 2011 is nil (2010: HK\$2,700,000).

The inputs into the Trinomial Option Pricing Model are as follows:

		大新銀行集團計劃 DSBG Scheme				
		二零一	一年		-零年	
		201	1	20	10	
		二零一一年	二零零七年	二零零五年	二零零五年	
		十二月十二日	七月十九日	十二月三十日	八月二十五日	
授予日	Grant date	12 Dec 2011	19 Jul 2007	30 Dec 2005	25 Aug 2005	
本公司於十二月三十一日	Share price of the Company					
之股價(港元)	as at 31 December (HK\$)	6.63	13.20	13.20	13.20	
行使價(港元)(註(i))	Exercise price (HK\$) (Note (i))	9.25	17.18	13.79	13.86	
預計波幅(註 <b>(ii)</b> )	Expected volatility (Note (ii))	43.55%	35.3%	35.3%	35.3%	
年期(年)	Time to maturity (years)	< 6	< 3	< 1	< 1	
無風險利率(註(iii))	Risk free rate (Note (iii))	1.11%	0.82%	0.36%	0.33%	
預計股息率(註(iv))	Expected dividend rate (Note (iv))	1.54%	1.81%	1.81%	1.81%	

### NOTES TO THE FINANCIAL STATEMENTS

(以港幣千元位列示)

#### (Expressed in thousands of Hong Kong dollars)

#### 50. 以股份為基礎報酬計劃(續)

### 50. Share-based compensation plans (Continued)

						大新金融計劃 DSFH Scheme	
					二零一一年		一零年
					2011	20	)10
					二零零七年	二零零七年	二零零五年
					九月二十八日	九月二十八日	八月二十五日
授予	日	Grant date			28 Sep 2007	28 Sep 2007	25 Aug 2005
大新会	金融於十二月三十一日	Share price of DSFH	l				
之原	股價(港元)	as at 31 Decembe	er (HK\$)		23.25	50.85	50.85
行使的	賈(港元)(註(i))	Exercise price (HK\$)	(Note (i))		59.28	59.28	49.49
預計》	波幅(註 <b>(ii)</b> )	Expected volatility (N	Vote (ii))		48.01%	32.09%	32.09%
年期	(年)	Time to maturity (yea	ars)		< 2	< 3	< 1
無風	儉利率(註 <b>(iii)</b> )	Risk free rate (Note	(iii))		0.33%	0.89%	0.33%
預計	投息率(註 <b>(iv)</b> )	Expected dividend r	ate (Note	(iv))	1.66%	1.79%	1.79%
註:			Note:				
(i)	於二零一零年前授予之認股# 司及大新金融於二零一零年 整。		(i)	The exercise prices of s for the rights issues cor		•	
(ii)	預期波幅是按股價於計算日之 及大新金融如可適用的波幅市 本公司及大新金融股價之波中 權之年期內之預計波幅,並	而計算。並假設過往 畐,與上表用於認股	(ii)	Expected volatility is de the share price of the C year period immediately on the assumption that expected volatility ove historical volatility of the out above.	ompany and DSI y preceding the at there is no m er the time to n	FH, as applicable measurement da naterial differenc naturity of the o	, during the one te and is based e between the ptions and the
(iii)	無風險利率為有關年期之香洌 益率。	巷外匯基金票據之收	(iii)	Risk free rate is the Ho time to maturity.	ng Kong Exchar	nge Fund Notes y	vield of relevant
(iv)	預期股息率乃按過往股息而	訂 。	(iv)	Expected dividend rate	s are based on h	istorical dividend	ls.

### **NOTES TO THE FINANCIAL STATEMENTS**

(以港幣千元位列示)

(Expressed in thousands of Hong Kong dollars)

#### 50. 以股份為基礎報酬計劃(續)

#### 50. Share-based compensation plans (Continued)

授予之認股權數目及其加權平均行使價之變動如 下: Movements in the number of share options granted and their related weighted average exercise prices are as follows:

		二零	DSBG	ī集團計劃 Scheme ─∞	一零年	二零-	DSFH	≿融計劃 Scheme ── [∞]	一零年
		201			010	20			010
		授予可購買 大新銀行集團 設份據 股份數目 Number of DSBG shares in share options granted	加權平均 行使價 (港元) Weighted average exercise price (HK\$)	授予可購買 大新銀役權團 股份數目 Number of DSBG shares in share options granted	加權平均價 (港元()) Weighted average exercise price (HK\$) (Note (i))	授予可購買 大新金融 認股權數日 Number of DSFH shares in share options granted	加權平均 行使價 (港元) Weighted average exercise price (HK\$)	授予可購買 大新金權 股份數 DSFH shares in share options granted	加權平均價 (港范()) Weighted average exercise price (HK\$) (Note (j))
一月一日	At 1 January	1,090,590	14.63	1,500,000	15.77	2,194,005	50.42	2,100,000	52.68
供股調整 授予 已失效 已行使 已過期 十二月三十一日 十二月三十一日 十二月三十一日可行使	Adjusted for rights issue Granted Lapsed Exercised Expired At 31 December Exercisable at 31 December	- 7,800,000 (259,665) - (830,925) 7,800,000 -	9.25 17.18 13.84 9.25	40,590 _ (100,000) _ (350,000) 1,090,590 986,724	14.63 17.30 17.03 14.63 14.37	- - (1,985,055) 208,950 167,160	- - 49.49 59.28 59.28	94,005 - - 2,194,005 2,110,425	50.42 - - 50.42 50.07

註:

(i) 於二零一零年前授予之認股權之行使價已就本公司及大新金融於二零一零年完成之供股作出調整。

#### Note:

(i) The exercise prices of share options granted prior to 2010 were adjusted for the rights issues concluded by both the Company and DSFH in 2010.

本公司於二零一一年十二月三十一日未行使之認 股權之行使價為9.25港元(二零一零年:已就本公 司年內供股股份作出調整之行使價介乎13.79港元 至17.18港元)、及其加權平均剩餘合約行使期為 5.95年(二零一零年:1.18年)。關於本集團董事 及高級行政人員可適用之大新金融集團認股權, 於二零一一年十二月三十一日未行使之大新金融 認股權之行使價為59.28港元(二零一零年:已就 年內大新金融供股股份作出調整之行使價介乎 49.49港元至59.28港元),及其加權平均剩餘合約 行使期為1.75年(二零一零年:0.85年)。

於年內授予之本公司之認股權,其每認購一股股份之認股權之加權平均公平值為1.87港元(二零一零年:無)。於年內,並無大新金融認股權授予本集團之董事或高級行政人員(二零一零年: 無)。 The Company's share options outstanding as of 31 December 2011 have an exercise price of HK\$9.25 (2010: in the range of exercise prices from HK\$13.79 to HK\$17.18, adjusted for the Company's rights issue in the year), and a weighted average remaining contractual life of 5.95 years (2010: 1.18 years). In respect of directors and senior executives of the Group, their applicable DSFH's share options outstanding as of 31 December 2011 have an exercise price of HK\$59.28 (2010: in the range of exercise prices from HK\$49.49 to HK\$59.28, adjusted for DSFH's rights issue in the year), and a weighted average remaining contractual life of 1.75 years (2010: 0.85 years).

The Company's share options granted during the year had a weighted average fair value of HK\$1.87 per option to purchase a share (2010: Nil). No DSFH's share options were granted to directors and senior executives of the Group during the year (2010: Nil).

### **NOTES TO THE FINANCIAL STATEMENTS**

(以港幣千元位列示)

(Expressed in thousands of Hong Kong dollars)

#### 51. 報告期末後之事項

於二零一二年二月八日,大新銀行發行在新交所 上市之225,000,000新加坡元10年期定息後償債 務,並被界定為附加資本(須遵守香港《銀行業(資 本)規則》之規定)。該債務年息為4.875%,並且 大新銀行有可行使贖回之期權,其首次可贖回日 為二零一七年二月九日。如大新銀行並不行使其 贖回期權,該債務將於二零二二年二月九日到 期。

#### 51. Events after the end of the reporting period

On 8 February 2012, DSB issued S\$225 million 10-year Subordinated Fixed Rate Notes qualifying as supplementary capital (subject to the provisions of the Banking (Capital) Rules of Hong Kong) which are listed on the SGX. The Notes carry an interest rate of 4.875% per annum with call option exercisable by DSB, and with the first call date falling on 9 February 2017. If the call option is not exercised by DSB, the Notes will mature on 9 February 2022.

### **UNAUDITED SUPPLEMENTARY FINANCIAL INFORMATION**

(以港幣千元位列示)

(Expressed in thousands of Hong Kong dollars)

以下有關本集團資料披露只列作財務報表中附帶 資料,並不屬於經審核財務報表之一部份。

#### 1. 資本充足比率

下表概述本集團之法定資本比率及組成。本集團 及集團內個別機構符合香港金融管理局(「香港金 管局」)所有資本要求之規定。 The following information relates to the Group and is disclosed as part of the accompanying information to the financial statements and does not form part of the audited financial statements.

#### 1. Capital adequacy ratio

The table below summarises the ratios and the composition of regulatory capital of the Group. The individual entities within the Group and the Group complied with all of the externally imposed capital requirements by the Hong Kong Monetary Authority ("HKMA").

		二零一一年	二零一零年
		十二月	十二月
		三十一日	三十一日
		As at	As at
		31 Dec 2011	31 Dec 2010
資本充足比率	Capital adequacy ratio		
- 核心	– Core	10.5%	10.2%
- 整體	– Overall	15.2%	16.3%

資本充足比率乃大新銀行有限公司(「大新銀行」) 的綜合狀況(包括澳門商業銀行股份有限公司(「澳 門商業銀行」)及大新銀行(中國)有限公司(「大新 銀行(中國)」))及豐明銀行有限公司(「豐明銀行」) 參考《銀行業(資本)規則》的巴塞爾準則II基礎所 計算的合併比率。該資本充足比率的計算已考慮 到市場風險和操作風險。

根據香港銀行業條例,僅本集團香港註冊之銀行 附屬公司須遵守香港資本充足比率最低要求。澳 門商業銀行須遵守有關澳門銀行業監管的規定及 大新銀行(中國)須遵守有關中國銀行業監管的規 定。本集團上述的比率計算只供參考。 The capital adequacy ratio represents the combined ratio of the consolidated position of Dah Sing Bank, Limited ("DSB") (covering Banco Comercial de Macau, S.A. ("BCM") and Dah Sing Bank (China) Limited) ("DSB China")) and MEVAS Bank Limited ("Mevas") computed on Basel II basis with reference to the Banking (Capital) Rules. This capital adequacy ratio takes into account market risk and operational risk.

Only the Hong Kong incorporated banking subsidiaries within the Group are subject to the minimum capital adequacy ratio requirement under the Hong Kong Banking Ordinance. BCM is subject to Macau banking regulations and DSB China is subject to China banking regulations. The above ratios of the Group are calculated for reference only.

### UNAUDITED SUPPLEMENTARY FINANCIAL INFORMATION

(以港幣千元位列示)

(Expressed in thousands of Hong Kong dollars)

#### 1. 資本充足比率 (續)

#### 1. Capital adequacy ratio (Continued)

扣減後的資本基礎及用作計算上述在二零一一年 十二月三十一日資本充足比率的分析如下: The capital base after deductions used in the calculation of the above capital adequacy ratios as at 31 December 2011 is analysed as follows.

		二零一一年	二零一零年
		十二月	十二月
		三十一日	三十一日
		As at	As at
		31 Dec 2011	31 Dec 2010
核心資本	Core capital		
繳足股款的普通股股本	Paid up ordinary share capital	5,000,000	4,007,749
股份溢價	Share premium	-	55,519
儲備	Reserves	5,715,673	5,776,580
減:商譽	Less: goodwill	(811,690)	(811,690)
減:其他無形資產	Less: other intangible assets	(73,883)	(88,436)
減:淨遞延税項資產	Less: net deferred tax assets	(9,877)	(4,648)
		9,820,223	8,935,074
減:應扣減項目總額之百份之五十	Less: 50% of total amount of		
	deductible items	(457,803)	(454,103)
核心資本	Core capital	9,362,420	8,480,971
附加資本	Supplementary capital		
持有土地及物業價值重估的儲備	Reserves on revaluation of holding of		
	land and building	238,403	238,403
可計入之減值資產之綜合減值準備及	Eligible amount of collective		
監管儲備數額	impairment allowances for impaired		
	assets and regulatory reserve	1,130,931	845,869
可供出售證券的重估儲備	Revaluation reserve for		
	available-for-sale investments	949	514
無期限後償債項	Perpetual subordinated debt	427,163	427,532
有期後償債項	Term subordinated debt	2,912,475	4,079,467
附加資本總額	Total Supplementary capital	4,709,921	5,591,785
減:應扣減項目總額之百份之五十	Less: 50% of total amount of		
	deductible items	(457,803)	(454,104)
附加資本	Supplementary capital	4,252,118	5,137,681
資本基礎總額	Total capital base	13,614,538	13,618,652

### **UNAUDITED SUPPLEMENTARY FINANCIAL INFORMATION**

(以港幣千元位列示)

#### (Expressed in thousands of Hong Kong dollars)

#### 2. 流動資金比率

#### 2. Liquidity ratios

		二零一一年	二零一零年
		2011	2010
流動資金比率	Liquidity ratio	44.7%	45.7%

流動資金比率為本集團銀行附屬公司於有關年內 十二個月每個曆月的平均流動資金比率的簡單平 均數。該流動資金比率是參考銀行業條例第四附 表內的方法計算。

根據銀行業條例,僅本集團本地註冊之銀行附屬 公司須遵守流動資金比率最低要求。本集團上述 的比率計算只供參考。

#### 3. 外匯風險

相等於百萬港元

下列為本集團在二零一一年十二月三十一日之美 元和其它個別貨幣之外匯淨額(有關之外匯淨額 超逾所有外匯淨額10%),及其相應之比較數 額。 The liquidity ratio is calculated as the simple average of each calendar month's average liquidity ratio of the Group's banking subsidiaries for the twelve months of the financial year. The liquidity ratio is computed with reference to the methods set out in the Fourth Schedule of the Hong Kong Banking Ordinance.

Only the locally incorporated banking subsidiaries within the Group are subject to the minimum liquidity ratio requirement under the Hong Kong Banking Ordinance. The above ratios of the Group are calculated for reference only.

#### 3. Currency concentrations

#### Equivalent in HK\$ millions

The following sets out the Group's net foreign exchange position in USD and other individual currency that constitutes more than 10% of the total net position in all foreign currencies as at 31 December 2011 and the corresponding comparative balances.

### **UNAUDITED SUPPLEMENTARY FINANCIAL INFORMATION**

3.

(以港幣千元位列示)

(Expressed in thousands of Hong Kong dollars)

#### 3. 外匯風險(續)

Currency concentrations (Continued)

相等於百萬港元(續)

### Equivalent in HK\$ millions (Continued)

二零一一年十二月三十一日	As at 31 December 2011	美元 US dollars	人民幣 Renminbi	澳門幣 Macau pataca	澳洲元 Australian dollars	新加坡元 Singapore dollars	南非蘭特 South African Rands	其他外幣 Other foreign currencies	外幣合計 Total foreign currencies
現貨資產	Spot assets	36,984	18,698	5,098	1,198	5	5	6,741	68,729
現貨負債	Spot liabilities	(23,693)	(18,627)	(6,190)	(4,750)	(90)	(317)	(4,696)	(58,363)
遠期買入	Forward purchases	15,900	3,723	(0,130)	4,127	(30)	346	3,672	27,853
遠期賣出	Forward sales	(28,220)	(3,611)	_	(604)	(8)	-	(5,725)	,
長/(短) 盤淨額	Net long/(short) position	971	183	(1,092)	(29)	(8)	34	(8)	51
結構性持盤淨額	Net structural position								
							其他	」外幣	外幣合幣
						澳門幣	(	Other	Total
			美元		人民幣	Macau	fc	oreign	foreign
二零一零年十二月三十一日 ————————————————————	As at 31 Decemb	er 2010	US dollars	Re	nminbi	pataca	curre	ncies	currencies
現貨資產	Spot assets		28,966		12,354	4,176		7,327	52,823
現貨負債	Spot liabilities		(21,425)	(	12,043)	(5,628)	(!	9,965)	(49,061)
遠期買入	Forward purchas	es	22,551		255	-	1	9,138	31,944
遠期賣出	Forward sales	-	(29,492)		(285)		(	6,542)	(36,319)
長/(短)盤淨額	Net long/(short) p	oosition –	600			(1,452)		(42)	(613)
結構性持盤淨額	Net structural po	sition _			118				118

### **UNAUDITED SUPPLEMENTARY FINANCIAL INFORMATION**

(以港幣千元位列示)

(Expressed in thousands of Hong Kong dollars)

#### 4. 客戶貸款及墊款

#### 4. Loans and advances to customers

- (甲)按行業分類之客戶貸款總額(以貸款用 途分類及以受抵押品保障的百分比分 析)
- (a) Gross advances to customers by industry sector classified according to the usage of loans and analysed by percentage covered by collateral

		二零一一年十二月三十一日 As at 31 Dec 2011		二零一零年十 As at 31	
			貸款總額 受抵押品保障 之百分比 % of gross		貸款總額 受抵押品保障 之百分比 % of gross
		未償還結餘	advances	未償還結餘	advances
		Outstanding	covered	Outstanding	covered
		balance	by collateral	Balance	by collateral
在香港使用的貸款	Loans for use in Hong Kong				
工商金融	Industrial, commercial and financial				
- 物業發展	<ul> <li>Property development</li> </ul>	902,519	46.2	646,018	39.2
- 物業投資	<ul> <li>Property investment</li> </ul>	14,857,643	94.6	14,418,054	94.7
- 金融企業	- Financial concerns	916,269	32.2	596,330	47.9
- 股票經紀	<ul> <li>Stockbrokers</li> </ul>	31,372	52.2	116,122	62.1
- 批發與零售業	- Wholesale and retail trade	2,020,735	97.1	1,026,092	95.1
- 製造業	- Manufacturing	1,647,656	96.7	725,323	94.7
-運輸及運輸設備	- Transport and transport			4 4 7 9 9 7 9	
亡 44 VT 타	equipment	4,192,698	96.7	4,173,376	96.3
- 康樂活動	- Recreational activities	302,656	-	246,262	-
- 資訊科技	<ul> <li>Information technology</li> </ul>	2,864	75.8	2,721	78.8
- 其他	– Others	2,678,926	95.9	2,592,101	96.2
		27,553,338	90.6	24,542,399	91.5
個人	Individuals				
- 購買「居者有其屋計劃」、 「私人參建居屋計劃」及 「租者置其屋計劃」樓宇 貸款	– Loans for the purchase of flats in Home Ownership Scheme, Private Sector Participation Scheme and				
- 購買其他住宅物業貸款	Tenants Purchase Scheme – Loans for the purchase of	1,147,664	100.0	1,264,406	100.0
	other residential properties	15,935,118	99.9	15,372,119	99.9
- 信用卡貸款	- Credit card advances	4,107,677	-	3,654,569	-
-其他(註(甲))	– Others (Note (a))	4,413,867	28.1	3,990,957	30.5
		25,604,326	71.5	24,282,051	73.5
在香港使用的貸款	Loans for use in Hong Kong	53,157,664	81.4	48,824,450	82.5
貿易融資(註(乙)) 在香港以外使用的貸款(註(丙))	Trade finance (Note (b)) Loans for use outside Hong Kong	6,851,646	46.2	4,042,434	63.4
	(Note (c))	22,624,723	69.0	19,882,104	72.9
		82,634,033	75.1	72,748,988	78.8

### **UNAUDITED SUPPLEMENTARY FINANCIAL INFORMATION**

(以港幣千元位列示)

#### (Expressed in thousands of Hong Kong dollars)

#### 4. 客戶貸款及墊款(續)

(甲)按行業分類之客戶貸款總額(以貸款用 途分類及以受抵押品保障的百分比分 析)(續)

註:

- (甲) 按市場慣例,過往包括在「個人 其他」 項下之住宅按揭貸款再融資現時呈報於 「個人 — 購買其他住宅物業貸款」項下, 比較數字據此作出重列。
- (乙) 上述貿易融資中包括貿易票據 1,766,805,000港元(二零一零年: 849,125,000港元)。
- (丙) 在香港以外使用的貸款包括授予香港客戶 但在香港以外使用之貸款。不涉及香港之 貿易融資貸款總值138,684,000港元(二零 一零年:505,818,000港元)被分類於「在 香港以外使用的貸款」項下。

4. Loans and advances to customers (Continued)

 (a) Gross advances to customers by industry sector classified according to the usage of loans and analysed by percentage covered by collateral (Continued)

Note:

- (a) To align with market practice, refinancing residential mortgage loans which were previously included under "Individuals – Others" are now reported under "Individuals – Loans for the purchase of other residential properties". Comparative figures have been restated accordingly.
- (b) Included in trade finance above are trade bills of HK\$1,766,805,000 (2010: HK\$849,125,000).
- (c) Loans for use outside Hong Kong include loans extended to customers located in Hong Kong with the finance used outside Hong Kong. Trade financing loans not involving Hong Kong totalling HK\$138,684,000 (2010: HK\$505,818,000) are classified under Loans for use outside Hong Kong.

### **UNAUDITED SUPPLEMENTARY FINANCIAL INFORMATION**

(以港幣千元位列示)

(Expressed in thousands of Hong Kong dollars)

#### 4. 客戶貸款及墊款(續)

(甲)按行業分類之客戶貸款總額(以貸款用 途分類及以受抵押品保障的百分比分 析)(續)

上述分析中各構成客戶貸款總額10%或以上的行 業,其應佔減值貸款額、逾期貸款額及個別和綜 合評估的貸款減值準備如下:

#### 4. Loans and advances to customers (Continued)

(a) Gross advances to customers by industry sector classified according to the usage of loans and analysed by percentage covered by collateral (Continued)

For each industry sector reported above with loan balance constituting 10% or more of the total balance of advances to customers, the attributable amount of impaired loans, overdue loans, and individually and collectively assessed loan impairment allowances are as follows:

二零一一年十二月三十一日	As at 31 Dec 2011	未償還結餘 Outstanding balance	減值貸款 Impaired Ioans	貸款總額 逾期未償還 超過三個月 Gross advances overdue for over 3 months	個別評估 減值準備 Individually assessed impairment allowances	綜合評估 減值準備 Collectively assessed impairment allowances
在香港使用的貸款	Loans for use in Hong Kor	ng				
工商金融 物業投資	Industrial, commercial and financial – Property investment	14,857,643	-	-	-	7,531
個人 -購買其他住宅物業貸款	Individuals – Loans for the purchase of other residential properties	15,935,118		649		808
二零一零年十二月三十一日	As at 31 Dec 2010	未償還結餘 Outstanding balance	減值貸款 Impaired Ioans	貸款總額 逾期未償還 超過三個月 Gross advances overdue for over 3 months	個別評估 減值準備 Individually assessed impairment allowances	綜合評估 減值準備 Collectively assessed impairment allowances
在香港使用的貸款	Loans for use in Hong Kor	ıg				
工商金融 - 物業投資 個人	Industrial, commercial and financial – Property investment Individuals	14,418,054	-	-	-	50,394
—購買其他住宅物業貸款	<ul> <li>Loans for the purchase of other residential properties</li> </ul>	15,372,119	1,520	893	104	6,460

### UNAUDITED SUPPLEMENTARY FINANCIAL INFORMATION

#### (以港幣千元位列示)

#### (Expressed in thousands of Hong Kong dollars)

#### 4. 客戶貸款及墊款(續)

(甲)按行業分類之客戶貸款總額(以貸款用 途分類及以受抵押品保障的百分比分 析)(續)

下表披露年內在收益賬提撥之新增準備和減值貸 款及墊款之撇銷數額。

#### 4. Loans and advances to customers (Continued)

(a) Gross advances to customers by industry sector classified according to the usage of loans and analysed by percentage covered by collateral (Continued)

The amount of new allowances charged to income statement, and the amount of impaired loans and advances written off during the year were disclosed in the tables below.

				收回已於往年
			未能償還貸款	撇銷之貸款
			撇銷額	Recoveries of
			Loans	advances
		準備回撥	written	written off in
		Allownaces	off as	previous
二零一一年 ————————————————————	2011	written back	uncollectible	years
在香港使用的貸款	Loans for use in Hong Kong			
工商金融	Industrial, commercial and financial			
- 物業投資	<ul> <li>Property investment</li> </ul>	-	-	-
個人	Individuals			
- 購買其他住宅物業貸款	- Loans for the purchase of other			
	residential properties			884
		_	_	884
				收回已於往年
			未能償還貸款	撇銷之貸款
			撇銷額	Recoveries of
		· 准 . 本	Loans	advances
		準備回撥	written	written off in
二零一零年	2010	Allowances written back	off as uncollectible	previous
_\$ \$+ 	2010	WITTEL Dack	unconectible	years
在香港使用的貸款	Loans for use in Hong Kong			
工商金融	Industrial, commercial and financial			
- 物業投資	<ul> <li>Property investment</li> </ul>	(1)	-	-
個人	Individuals			
-購買其他住宅物業貸款	- Loans for the purchase of other			
	residential properties	(60)		427
		(61)	_	427

### **UNAUDITED SUPPLEMENTARY FINANCIAL INFORMATION**

(以港幣千元位列示)

#### (Expressed in thousands of Hong Kong dollars)

#### 4. 客戶貸款及墊款(續)

4. Loans and advances to customers (Continued)

二零一一年十二月三十一日

- (乙) 對中國大陸非銀行類客戶的餘額
- (b) Non-bank Mainland exposures

		As at 31 Dec 2011				
交易對手種類	Type of counterparties	資產負債表 內的餘額 On-balance sheet exposure	資產負債表 外的餘額 Off-balance sheet exposure	總餘額 Total	個別評估 減值準備 Individually assessed impairment allowances	
中國大陸機構	Mainland entities	8,610,976	1,219,140	9,830,116	42,497	
對中國大陸以外公司及 個人・而涉及的貸款 於中國大陸使用	Companies and individuals outside Mainland where the credits are granted for use in the Mainland	12,183,169	345,278	12,528,447	131,514	
其他交易對手而其風險 被認定為國內非銀行 類客戶風險	Other counterparties the exposures to whom are considered by the Group to be non-bank Mainland	12,100,100	010,210	12,020,111	101,014	
	exposures	160,624		160,624		
			二零一零年十二 As at 31 De			
		資產負債表 內的餘額 <b>On-balance</b>	資產負債表 外的餘額 Off-balance	(4 AA 4T	個別評估 減值準備 Individually assessed	
交易對手種類	Type of counterparties	sheet exposure	sheet exposure	總餘額 Total	impairment allowances	
中國大陸機構 對中國大陸以外公司及 個人,而涉及的貸款 於中國大陸使用	Mainland entities Companies and individuals outside Mainland where the credits are granted for use	5,574,796	215,605	5,790,401	5,418	
其他交易對手而其風險 被認定為國內非銀行 類客戶風險	in the Mainland Other counterparties the exposures to whom are considered by the Group to be non-bank Mainland	8,549,542	458,733	9,008,275	35,582	

註: 上述呈報餘額包括客戶貸款總額及其他對客戶索 償之金額。 Note: The balances of exposures reported above include gross advances and other balances of claims on the customers.

### **UNAUDITED SUPPLEMENTARY FINANCIAL INFORMATION**

(以港幣千元位列示)

(Expressed in thousands of Hong Kong dollars)

#### 4. 客戶貸款及墊款(續)

(丙)按區域分析之客戶貸款總額及逾期貸款

客戶貸款之區域分析乃根據已考慮風險轉移後之 交易對手所在地分類。一般而言,當貸款的擔保 方位處與交易對手不同之區域時,風險將被轉 移。

下表為客戶貸款總額、個別減值客戶貸款、逾期 客戶貸款及個別及綜合評估減值準備按區域分 析。

#### 4. Loans and advances to customers (Continued)

(c) Analysis of gross advances to customers and overdue loans by geographical area

Advances to customers by geographical area are classified according to the location of the counterparties after taking into account the transfer of risk. In general, risk transfer applies when an advance is guaranteed by a party located in an area which is different from that of the counterparty.

The following table analyses gross advances to customers, individually impaired advances to customers, overdue advances to customers, and individually and collectively assessed impairment allowances by geographical area.

			個別減值		個別評估	綜合評估
			客戶貸款		減值準備	減值準備
		客戶貸款總額	Individually	逾期客戶貸款	Individually	Collectively
		Gross	impaired	Overdue	assessed	assessed
		advances to	advances to	advances to	impairment	impairment
二零一一年十二月三十一日	31 December 2011	customers	customers	customers	allowances	allowances
香港	Hong Kong	66,944,541	194,817	200,530	140,187	129,754
中國	China	6,927,228	152,271	153,209	36,861	22,447
澳門	Macau	7,585,300	19,778	23,939	10,325	38,469
其他	Others	1,176,964	5,166	5,166	2,847	3,324
		82,634,033	372,032	382,844	190,220	193,994
			個別減值		個別評估	綜合評估
			客戶貸款		減值準備	減值準備
		客戶貸款總額	Individually	逾期客戶貸款	Individually	Collectively
		Gross	impaired	Overdue	assessed	assessed
		advances to	advances to	advances to	impairment	impairment
二零一零年十二月三十一日	31 December 2010	customers	customers	customers	allowances	allowances
香港	Hong Kong	61,040,284	133,302	152,686	74,416	253,777
中國	China	3,859,451	6,364	1,770	3,934	11,305
澳門	Macau	6,699,625	24,422	42,352	10,326	36,068
其他	Others	1,149,628	5,173	11,887	2,729	2,543
		72,748,988	169,261	208,695	91,405	303,693

### **UNAUDITED SUPPLEMENTARY FINANCIAL INFORMATION**

#### (以港幣千元位列示)

#### (Expressed in thousands of Hong Kong dollars)

#### 4. 客戶貸款及墊款(續)

#### 4. Loans and advances to customers (Continued)

- (丁)信貸承擔及或然負債受抵押品保障的 百分比分析
- (d) Credit commitments and contingent liabilities analysed by percentage covered by collateral

		二零一一年		二零-	-零年
		2011		20	10
			受抵押品		受抵押品
		合約金額 保	障的百分比	合約金額	保障的百分比
		Contract	% covered	Contract	% covered
		amount b	y collateral	amount	by collateral
財務擔保及其他信貸相關之 或然負債 貸款承擔及其他信貸相關之 承擔	Financial guarantees and other credit related contingent liabilities Loan commitments and other credit related	2,491,029	84.79%	1,298,710	34.35%
	commitments	54,285,718	6.69%	50,692,990	8.26%
		56,776,747	8.71%	51,991,700	8.79%

#### 5. 信貸、市場及操作風險之資本要求

#### 5. Capital charge for credit, market and operational risks

於附註1披露之二零一一年十二月三十一日資本 充足比率乃大新銀行的綜合狀況(包括澳門商業 銀行及大新銀行(中國))及豐明銀行參考《銀行業 (資本)規則》列明之方法按巴塞爾準則II基準所計 算的合併比率。綜合基準已在財務報表附註2.2敘 述作會計之用。 The capital adequacy ratio as at 31 December 2011 disclosed in Note 1 above represents the combined ratio of the consolidated position of DSB (covering BCM and DSB China) and Mevas computed on Basel II basis with reference to the methods set out in the Banking (Capital) Rules. For accounting purposes, the basis of consolidation is described in Note 2.2 to the financial statements.

本。

### **UNAUDITED SUPPLEMENTARY FINANCIAL INFORMATION**

(以港幣千元位列示)	(Expressed in thousands of Hong Kong dollars)					
<ol> <li>信貸、市場及操作風險之資本要求 (續)</li> </ol>	5. Capital charge for credit, market and operational risk (Continued)					
各項風險類別之資本要求概述如下:	The capital charge for each class of each cl	xposures are su	mmarised as			
(i) 信貸風險之資本要求	(i) Capital charge for credit risk					
		二零一一年	二零一零年			
		2011	2010			
主權機構風險承擔	Sovereign exposures	20,586	1,386			
公營單位風險承擔	Public Sector Entity exposures	33,322	31,198			
銀行風險承擔	Bank exposures	787,350	636,776			
澄券商風險承擔	Securities firm exposures	2,124	3,881			
法團風險承擔	Corporate exposures	3,104,935	2,833,555			
現金項目	Cash items	44,626	7,064			
監管零售風險承擔	Regulatory retail exposures	707,896	665,000			
注宅按揭貸款	Residential mortgage loans	900,231	866,778			
其他未逾期風險承擔	Other exposures which are not past					
	due exposures	937,190	829,531			
逾期風險承擔	Past due exposures	17,416	66,833			
資產負債表內風險承擔之資本要求總額	Total capital charge for					
	on-balance sheet exposures	6,555,676	5,942,002			
直接信貸代替品	Direct credit substitutes	10,354	22			
與交易相關之或然項目	Transactions-related contingencies	6,081	8,174			
與貿易相關之或然項目	Trade-related contingencies	13,098	10,824			
<b></b> 園期存款	Forward forward deposits placed	92	7,787			
其他承擔	Other commitments	77,444	1,143			
匯率合約	Exchange rate contracts	34,874	111,695			
利率合約	Interest rate contracts	14,484	33,179			
灌益性合約	Equity contracts	-	11,425			
言貸衍生工具合約	Credit derivatives contracts		7			
資產負債表外風險承擔之資本要求總額	Total capital charge for					
	off-balance sheet exposures	156,427	184,256			
信貸風險之資本要求總額	Total capital charge for credit risk	6,712,103	6,126,258			
此披露乃本集團就有關計質方法質出之軍險加婕	This disclosure is made by multiplyin					

此披露乃本集團就有關計算方法算出之風險加權 This disclosure is made by multiplying the Group's risk-weighted 數額乘以8%的數值,並非本集團之實際監管資 amount derived from the relevant calculation approach by 8%, not the institution's actual "regulatory capital".

市場風險之資本要求

本集團採用標準計算法計算市場風險。

### **UNAUDITED SUPPLEMENTARY FINANCIAL INFORMATION**

(以港幣千元位列示)

(ii)

(Expressed in thousands of Hong Kong dollars)

- 信貸、市場及操作風險之資本要求 (續)
- Capital charge for credit, market and operational risks (Continued)
- (ii) Market risk capital charge

The Group uses the Standardised Approach for calculating market risk.

		二零一一年十二月三十一日 As at 31 Dec 2011		二零一零年十二月三十一日 As at 31 Dec 2010	
		風險加權數額	資本要求	風險加權數額	資本要求
		<b>Risk weighted</b>	Capital	Risk weighted	Capital
		amount	charge	amount	charge
利率風險承擔(包括期權) 外匯風險承擔 (包括黃金及期權)	Interest rate exposures (including options) Foreign exchange exposures (including gold and options)	860,613 1,104,125 1,964,738	68,849 88,330 157,179	989,475 1,496,416 2,485,891	79,158 

風險加權數額包括澳門商業銀行及大新銀行(中國)簽訂之衍生合約數額。

(iii) 操作風險之資本要求

derivative contracts executed by BCM and DSB China.

(iii) Operational risk capital charge

本集團採用基本指標計算法計算操作風險。

The Group uses the Basic Indicator Approach for calculating operational risk.

The risk-weighted amount included those amounts arising from

		二零一一年 2011	二零一零年 2010
操作風險之資本要求	Capital charge for operational risk	368,674	389,601

#### 6. 風險管理

本集團明瞭各類風險會不停蜕變的特性並透過完 善的管理架構作有效管理。

風險管理專注於信貸風險、市場風險、利率風 險,流動資金風險、操作風險,聲譽風險及策略 性風險。信貸風險之產生主要源於本集團之信貸 組合,其中包括商業,批發和零售借貸、機械和 租購融資及財資部和金融機構業務部的批發借 貸。

#### 6. Risk management

The Group recognises the changing nature of risk and manages it through a well-developed management structure.

Risk management is focused on credit risk, market risk, interest rate risk, liquidity risk, operational risk, reputation risk and strategic risk. Credit risk occurs mainly in the Group's credit portfolios comprising commercial, wholesale and retail lending, equipment and hire purchase financing, and treasury and financial institutions wholesale lending.

### UNAUDITED SUPPLEMENTARY FINANCIAL INFORMATION

(以港幣千元位列示)

(Expressed in thousands of Hong Kong dollars)

#### 6. 風險管理(續)

大部份的市場風險乃源於財資部。此主要與本集 團資產負債表內之買賣交易及資產負債表外之買 賣交易(包括對沖活動之有關持倉)有關。

利率風險指因利率的不利變動而引致本集團的財政狀況面臨的風險。

流動資金風險之產生遍佈本集團之財務狀況表。

操作風險乃因內部程序、員工及系統之不足與疏 忽或外來的事件而產生之直接或間接虧損之風 險。

聲譽風險是指由於本集團之商業慣例、營運誤差 或營運表現而可能帶來之負面宣傳風險。這些負 面因素不論是否屬實,均可能令客戶產生憂慮或 負面看法,削弱客戶基礎及市場佔有率或導致耗 費龐大之訴訟或減少收入。

策略性風險泛指由於差劣之策略性決定、不可接 受之財務表現、策略施行上失當以及對於市場轉 變欠缺有效應變而可能對集團財務及市場狀況有 即時或日後重大負面影響之企業風險。

除財務報表附註3披露之財務風險管理外,其他 方面之風險管理詳述如下。

#### 6. Risk management (Continued)

Market risk arises mainly in Treasury and is associated principally with the Group's on-balance sheet positions in the trading book, and offbalance sheet trading positions including positions taken to hedge elements of the trading book.

Interest rate risk means the risk to the Group's financial condition resulting from adverse movements in interest rates.

Liquidity risk arises across the Group's statement of financial position.

Operational risk is the risk of loss (direct or indirect) resulting from inadequate or failed internal processes, people and systems or from external events.

Reputation risk is the risk arising from the potential that negative publicity regarding the Group's business practices, operational errors or operating performance, whether true or not, could cause customer concerns or negative view, decline in the customer base or market share, or lead to costly litigation or revenue reductions.

Strategic risk generally refers to the corporate risk that may bring significant immediate or future negative impact on the financial and market positions of the Group because of poor strategic decisions, unacceptable financial performance, and inappropriate implementation of strategies and lack of effective response to the market changes.

Apart from the description of financial risk management disclosed in Note 3 to the financial statements, the other risk management aspects are disclosed below.

### **UNAUDITED SUPPLEMENTARY FINANCIAL INFORMATION**

(以港幣千元位列示)

#### 6. 風險管理(續)

(甲) 集團風險管理架構

董事會對所有類別的風險管理負上整體的責任。 關於風險控制方面,董事會的責任包括:

- 批准整體的策略及政策以確保能在交易及 組合層面適當地管理信貸及其他風險;
- 財務和非財務方面的風險管理,透過營運
   和行政控制,包括集團審核委員會的操
   作;業績檢討(比對預測)、營運統計和政
   策問題作出監控;及
- 比對預算、檢討業績和分析主要非財務指標。

行政委員會被委任監察及領導由集團風險部和各 功能委員會主導管理及處理的不同類形風險。

#### (乙) 集團風險部

集團的獨立風險部負責確保本集團整體的政策訂 定和權責。集團風險部監察並透過風險管理及合 規委員會和行政委員會向董事會匯報集團風險狀 況,制定金融風險和資料完整性的管理標準,及 確保在產品策劃和訂價的過程中,充份考慮財務 方面的風險。集團風險部審閱和核定所有本集團 的信貸及風險政策,包括對新市場、經濟行業、 組織、信貸產品和令本集團產生信貸與相關風險 的財務工具的核定。在決定信貸及風險政策時, 集團風險部會考慮香港金管局制定的指引、業務 方向及經風險調整的業務表現。集團風險部亦列 席集團營運部門和業務的信貸或風險委員會。 (Expressed in thousands of Hong Kong dollars)

#### 6. Risk management (Continued)

#### (a) The risk management structure of the Group

The Board of Directors has the broad overall responsibility for the management of all types of risk. The responsibilities of the Board in relation to risk control are:

- the approval of the overall strategy and policies to ensure that credit and other risks are properly managed at both the transaction and portfolio levels;
- the management of risk, both financial and non-financial, conducted through operational and administrative control systems including the operation of the Group Audit Committee; review of key results (against forecasts), operational statistics and policy compliance; and
- financial performance by analysis against approved budgets and analysis of variations in key non-financial measures.

The Executive Committee has been delegated the authority to oversee and guide the management of different risks which are more particularly managed and dealt with by Group Risk Division and different functional committees.

#### (b) Group risk function

The independent Group Risk function is responsible for ensuring that policies and mandates are established for the Group as a whole. Group Risk Division monitors and reports the Group risk positions to the Board via the Risk Management and Compliance Committee and the Executive Committee, sets standards for the management of financial risks and data integrity and ensures that the financial risks are fully considered in the product planning and pricing process. Group Risk Division reviews and approves all credit and risk exposure policies for the Group including the approval of exposures to new markets, economic sectors, organisations, credit products and financial instruments which expose the Group to different types of risks. In determining risk policies, Group Risk Division takes into account the guidelines established by the HKMA, business direction, and risk adjusted performance of each business. Group Risk Division is also represented on the lending or risk committees of the Group's operating divisions and businesses.

### UNAUDITED SUPPLEMENTARY FINANCIAL INFORMATION

(以港幣千元位列示)

(Expressed in thousands of Hong Kong dollars)

#### 6. 風險管理(續)

(乙) 集團風險部 (續)

本集團風險管理的專業知識持續提升借貸組合的 整體質素,並促使本集團能應付改變中的監管要 求和有信心地掌握與授信相關的風險和回報。

在集團風險部主管領導下,本集團持續發展其風 險管理能力,並增加專注風險策略對風險和報酬 及資本回報的影響。本集團在面對日常業務管理 不同形式的風險時會採用一系列的風險管理和分 析工具。此等工具亦持續地在被改良和提升以配 合不斷改變的業務需要和監管機構的要求。風險 管理及監控部乃屬集團風險部之一部份且直接向 集團風險部的主管匯報。

#### (丙) 信貸委員會

信貸管理委員會與財資投資及風險委員會為分別 對貸款及財資業務負責核定和建議其政策、額度 和風險控制權責之委員會。為支援業務而成立的 信貸風險功能只向集團風險部滙報。

#### (丁) 信貸風險

(i) 信貸風險承擔

標準普爾評級服務公司(「標準普爾」)、穆 迪投資者服務公司(「穆迪投資」)及惠譽國 際信用評級有限公司皆為本集團採用之外 部信用評估機構(「信用評估機構」)以評估 對銀行、主權機構、公營單位及基金投資 之信貸風險承擔,及證券化類別風險承擔 和未合資格定為監管零售風險承擔之法團 風險承擔。

本集團遵循《銀行業(資本)規則》第四部份 規定之程序,配對銀行賬內之風險承擔與 信用評估機構之發行人評級。

#### 6. Risk management (Continued)

#### (b) Group risk function (Continued)

The Group's risk management expertise continues to advance the overall quality of the Group's lending portfolios, and enables the Group to meet the changing regulatory requirements and enter into credit exposures with the confidence that it understands the associated risks and rewards.

The Group is continuing to evolve its risk management capabilities under the aegis of the Head of Group Risk Division, increasing the focus of its risk strategy on risk and reward and returns on capital. The Group uses a range of risk measurement and analytical tools in its management of the various risks which it faces in its day-to-day businesses and these are continually being enhanced and upgraded to reflect the ever-changing business needs and the requirements of the regulators. The Risk Management and Control function is part of Group Risk Division and reports directly to the Head of Group Risk Division.

#### (c) Credit committees

The Credit Management Committee and Treasury Investment and Risk Committee are the committees responsible for approving and recommending policies, limits and mandates for risk control in loans and treasury business respectively. The credit risk function, while set up to support the business areas, reports solely to the Group Risk Division.

(d) Credit risk

#### (i) Credit risk exposures

Standard & Poor's Ratings Services ("Standard & Poor's"), Moody's Investors Services ("Moody's") and Fitch Ratings are the external credit assessment institutions ("ECAIs") that the Group uses for the assessment of its credit risk exposures to banks, sovereigns, public sector entities, and collective investment schemes as well as securitisation exposures and exposures to corporates that do not qualify as regulatory retail exposures.

The process it uses to map ECAI issuer ratings to exposures booked in its banking book follows the process prescribed in Part 4 of the Banking (Capital) Rules.

### **UNAUDITED SUPPLEMENTARY FINANCIAL INFORMATION**

(以港幣千元位列示)

#### (Expressed in thousands of Hong Kong dollars)

6. 風險管理(續)

6. Risk management (Continued)

- (丁) 信貸風險(續)
  - (i) 信貸風險承擔(續)

- (d) Credit risk (Continued)
  - (i) Credit risk exposures (Continued)

受認可抵押品

二零年	2011	風險承擔 總額 Total	之風 Exposu recognis	信用風險後 險承擔 ires after sed credit itigation 未有評級 (註3) Unrated	風險加 Risk-w amo 有評級 (註2) Rated	eighted	風險加權數 總額 Total risk- weighted	受認可抵押品 保障之風險 承擔總額 Total exposure covered by recognised	受認可批評品 或認可 信貸衍生工具 合約保障之 風險承擔總額 Total exposure covered by recognised guarantees or recognised credit derivative
風險類別	Class of exposures	Exposures	(Note 2)	(Note 3)	(Note 2)	(Note 3)	amounts	collateral	contracts
本集團 甲. 資產負債表內 1. 主權機構	The Group A. On-balance sheet 1. Sovereign	13,572,899	13,571,912	453,834	257,321	-	257,321	-	
<ol> <li>2. 公營單位</li> <li>3. 多邊發展銀行</li> </ol>	<ol> <li>Public Sector Entity</li> <li>Multilateral Development</li> </ol>	832,011	2,040,093	131,317	390,271	26,263	416,534	-	-
a k⊡ /=	Bank	544,804	544,804	-	-	-	-	-	-
4. 銀行 5. 證券商	4. Bank 5. Securities firm	22,713,711	24,996,134	439,941	8,739,773	1,102,096	9,841,869	-	-
5. 證券商 6. 法團	5. Securities firm 6. Corporate	53,099 48,413,939	- 12,480,828	53,099 29,713,857	- 9,122,448	26,550 29,689,240	26,550 38,811,688	- 5,921,320	- 332,514
0. 法幽 7. 現金項目	7. Cash items	1,562,226	12,400,020	4,834,961	9,122,440	29,009,240 557,828	557,828	5,921,320	332,314
8. 監管零售	8. Regulatory retail	12,057,070	_	11,798,273	_	8,848,705	8,848,705	147,885	120,333
9. 住宅按揭	9. Residential mortgage loans	25,855,976	-	24,555,536	-	11,252,890	11,252,890	-	1,330,440
10. 其他未逾期 風險承擔	10. Other exposures which are not past due								
11. 逾期風險承擔	exposures 11. Past due exposures	11,742,768 152,703	148,820 -	11,567,095 152,703	148,820 -	11,567,095 217,698	11,715,915 217,698	8,853 18,430	- 1,428
<ol> <li>資產負債表外</li> <li>1. 除場外衍生 工具貸行生 合約工具貸行生 合約工具負承 入風險承擔</li> </ol>	credit derivative								
<b>2.</b> 場外衍生工具交易		1,675,155	14,771	1,660,384	3,341	1,335,008	1,338,349	120,543	-
	transactions	1,283,714	1,010,734	272,980	363,860	253,114	616,974	444	22,456
於資本基礎扣減之 風險承擔	Exposures deducted from capital base	1,812,980							

### **UNAUDITED SUPPLEMENTARY FINANCIAL INFORMATION**

(以港幣千元位列示)

#### (Expressed in thousands of Hong Kong dollars)

6. 風險管理(續)

6. Risk management (Continued)

- (丁) 信貸風險(續)
  - (i) 信貸風險承擔(續)

- (d) Credit risk (Continued)
  - (i) Credit risk exposures (Continued)

二 <b>國</b> 險類年 國際類別	2010 Class of exposures	風險承擔 總額 Total Exposures	之風 Exposu recognis	信用風險後 險承擔 res after sed credit itigation 未有評級 (註3) Unrated (Note 3)	風險加 Risk-w 有評級 (註2) Rated (Note 2)	eighted	風險加權數 總額 Total risk- weighted amounts	受認可抵押品 保障進風險 承擔總額 Exposure covered by recognised collateral	受認可抵押品可 或整工具 合約保擔總 Total exposure covered by recognised guarantees or recognised credit derivative contracts
本集團	The Group								
<ul> <li>甲. 資產負債表內</li> <li>1. 主權機構</li> <li>2. 公營單位</li> <li>3. 多邊發展銀行</li> </ul>	<ul> <li>A. On-balance sheet</li> <li>1. Sovereign</li> <li>2. Public Sector Entity</li> <li>3. Multilateral Development</li> </ul>	13,887,181 589,154	13,882,965 1,981,580	412,854 56,308	17,324 378,708	- 11,261	17,324 389,969	-	-
, /9/-	Bank	546,582	546,582	-	-	-	-	-	-
4. 銀行 5. 證券商	<ol> <li>Bank</li> <li>Securities firm</li> </ol>	20,097,241	19,431,638	702,423	7,793,028	166,679	7,959,707	-	-
5. 證券商 6. 法團	<ol> <li>Securities firm</li> <li>Corporate</li> </ol>	97,019 38,991,459	- 11,091,051	97,019 26,757,492	- 8,711,545	48,510 26,707,893	48,510 35,419,438	- 869,408	306,442
0. 瓜園 7. 現金項目	7. Cash items	1,603,552		2,550,555	0,711,040	88,295	88,295	- 009,400	- 300,442
<ol> <li>5. 監管零售</li> </ol>	8. Regulatory retail	11,308,960	-	11,083,337	-	8,312,503	8,312,503	144,218	102,196
9. 住宅按揭	9. Residential			,		0,012,000	0,012,000	,	
10. 其他未逾期 風險承擔	mortgage loans 10. Other exposures which are not past due	24,791,753	-	23,344,016	-	10,834,722	10,834,722	-	1,447,736
	exposures	10,394,059	132,063	10,237,076	132,063	10,237,076	10,369,139	24,920	-
11. 逾期風險承擔	11. Past due exposures	567,788	-	567,788	-	835,408	835,408	27,815	1,578
<ol> <li>資產負債表外</li> <li>除場外衍生</li> <li>工具交易或</li> <li>信貸衍生工具</li> <li>合約外之資產</li> <li>負債表外</li> </ol>	transactions or credit derivative								
承擔 2. 場外衍生工具	contracts 2. OTC derivative	2,006,384	36,105	1,970,279	17,025	1,729,028	1,746,053	111,800	-
2. 物外的工工共 交易	transactions	1,417,196	1,235,514	181,682	399,957	157,183	557,140	110	20,288
於資本基礎扣減之	Exposures deducted								
風險承擔	from capital base	1,812,981							

### **UNAUDITED SUPPLEMENTARY FINANCIAL INFORMATION**

(以港幣千元位列示)

#### 6. 風險管理(續)

- (丁) 信貸風險(續)
  - (i) 信貸風險承擔(續)

附註

- 本金數額或信貸等值數額(如適用,扣除 個別評估減值準備)。
- 包括擁有信用評估機構特定發行評級之風 險承擔及推論評級之風險承擔(即未有評 級機構特定發行評級之風險承擔,但其於 資本規則確認之風險加權值乃參考配予債 務人有關風險承擔之信用評估機構發行人 評級或該債務人其他風險承擔之信用評估 機構發行之評級)。
- 未有評級機構配予評級或推論評級之風險 承擔。

#### (ii) 交易對手信貸風險承擔

本集團嚴謹控制其銀行賬或買賣賬內之場 外(「場外」)衍生交易、回購形式交易及信 貸衍生交易合約等持倉淨額之年期和未結 算餘額的額度。與此等合約有關之信貸風 險承擔主要是其公平值(如利於本集團之市 場估值正數值),該信貸風險承擔連同因市 場變動之潛在風險承擔被視為授予交易對 手的整體借貸額度之一部份而管理。此等 信貸風險承擔一般無抵押品或其他擔保。

結算風險在支付現金或交收證券或股票並 預期可收回有關現金或證券或股票時產 生。本集團為各交易對手任何日期結算總 額設定每天結算額度以減低結算風險。本 集團亦簽訂淨額結算安排,及於適當時按 收款交付基準結算。 (Expressed in thousands of Hong Kong dollars)

- 6. Risk management (Continued)
- (d) Credit risk (Continued)
  - (i) Credit risk exposures (Continued)

#### Note

- 1. principal amount or credit equivalent amount, as applicable, net of individually assessed impairment allowances.
- 2. including exposures with ECAI issue-specific rating and exposures which have an inferred rating (i.e. exposures which do not have an issue-specific rating but whose risk-weights are determined under the Capital Rules by reference to an ECAI issuer rating assigned to the obligor of the exposure or to an ECAI issue rating of any other exposures of the obligor).
- exposures which do not have ECAI issue-specific rating, nor inferred rating.

#### (ii) Counterparty credit risk exposures

The Group exercises strict control limits in tenor and outstanding amounts on net open positions arising from over-the-counter ("OTC") derivative transactions, repo-style transactions and credit derivative contracts booked in its banking book or trading book. The credit risk exposures associated with these contracts are predominantly their fair values (i.e. the positive marked-to-market values favourable to the Group). These credit risk exposures together with potential exposures from market movements are managed as part of the overall lending limits allowed to counterparties. Collateral or other security is generally not obtained for such credit risk exposures.

Settlement risk arises in situations where a payment in cash or a delivery of securities or equities is made in expectation of a corresponding receipt in cash, securities or equities. To mitigate settlement risk, daily settlement limits are established for individual counterparty on the aggregate of all settlements on any day. The Group will also enter into netting arrangements and make settlement on the basis of delivery against payment as appropriate.

### **UNAUDITED SUPPLEMENTARY FINANCIAL INFORMATION**

(以港幣千元位列示)

#### (Expressed in thousands of Hong Kong dollars)

- 6. 風險管理(續)
- (丁) 信貸風險(續)
  - (ii) 交易對手信貸風險承擔(續)

下表概述本集團源自場外衍生交易之主要 信貸風險承擔。

#### 6. Risk management (Continued)

- (d) Credit risk (Continued)
  - (ii) Counterparty credit risk exposures (Continued)

The following table summarises the Group's main credit exposures arising from OTC derivative transactions.

		十二月	二零一零年 十二月 三十一日 As at
場外衍生交易	OTC derivative transactions	31 Dec 2011	
集團	Group		
公平值正數值總額	Gross total positive fair value	740,274	746,682
信貸等值數額	Credit equivalent amount	1,283,715	1,449,157
認可抵押品價值,按類別	Value of recognised collateral by type	e	
- 債務證券	– debt securities	-	-
- 其他	- others	444	110
風險加權數額	Risk weighted amounts	616,974	573,121

### **UNAUDITED SUPPLEMENTARY FINANCIAL INFORMATION**

(以港幣千元位列示)

- (Expressed in thousands of Hong Kong dollars)
- 6. 風險管理(續)
- (丁) 信貸風險(續)
  - (ii) 交易對手信貸風險承擔(續)

下表概述信貸等值數額或信貸風險淨額及 風險加權數額之分析。

#### 6. Risk management (Continued)

(d) Credit risk (Continued)

#### (ii) Counterparty credit risk exposures (Continued)

An analysis of the credit equivalent amounts or net credit exposures, and the risk-weighted amount is summarised as follows.

		二零一一年 十二月	
			—————————————————————————————————————
		As at	As at
		31 December	31 December
場外衍生交易	OTC derivative transactions	2011	2010
集團	Group		
名義數額:	Notional amounts:		
- 公營單位	- Public sector entities	-	35,408
- 銀行	– Banks	48,946,700	68,185,924
- 法團	- Corporates	10,711,543	3,195,467
- 其他	– Others	769,663	336,780
		60,427,906	71,753,579
信貸等值數額/	Credit equivalent amounts/		
信貸風險淨額:	net credit exposures:		
- 公營單位	- Public sector entities	-	1,027
- 銀行	– Banks	1,002,144	1,264,771
- 法團	- Corporates	125,533	87,424
- 其他	– Others	156,036	95,994
		1,283,713	1,449,216
風險加權數額:	Risk-weighted amounts:		
- 公營單位	- Public sector entities	-	205
- 銀行	– Banks	359,565	414,550
- 法團	- Corporates	111,457	62,371
- 其他	– Others	145,951	95,995
		616,973	573,121

於二零一一年十二月三十一日及二零一零 年十二月三十一日,並無源自回購形式交 易及信貸衍生交易合約之信貸風險。 There were no credit exposures arising from repo-style transactions and credit derivative contracts at 31 December 2011 and 31 December 2010.

### UNAUDITED SUPPLEMENTARY FINANCIAL INFORMATION

(以港幣千元位列示)

#### 6. 風險管理(續)

- (丁) 信貸風險(續)
  - (iii) 減低信貸風險

本集團採用之減低信貸風險方式一般為《銀 行業(資本)規則》認可以減少資本加權值之 方式。收取之抵押品類別普遍為現金存 款、不動產物業及的士和公共小巴經營 牌。就某些類別之客戶貸款,本集團亦信 賴政府、公營單位及配有可接受信貸評級 法團等發出之擔保。

用作抵押品之不動產物業在授出貸款前將 被評估。問題客戶之抵押物業,公開市場 價值將最少每六個月估值一次。就已收回 之物業抵押品,本集團之政策為按可行情 況下盡快出售。

#### (戊) 市場風險

本集團面對不同類別之市場風險。所採用之風險 管理政策及程序細節於財務報表附註**3.3**內詳述。

(己) 資產證券化

本集團採用標準(證券化)計算法計算證券化資產 之信貸風險。本集團為下列各項風險之投資機 構。 (Expressed in thousands of Hong Kong dollars)

- 6. Risk management (Continued)
- (d) Credit risk (Continued)
  - (iii) Credit risk mitigation

The credit risk mitigation techniques used by the Group are generally those recognised by the Banking (Capital) Rules for reduced capital weighting. Common types of collateral obtained are cash deposits, real estate properties, as well as taxi and public light bus medallion. For certain types of advances to customers, the Group also places reliance on guarantees issued by governments, public sector entities and corporates with acceptable credit rating.

Real estate properties taken as collateral are evaluated before the loan can be drawn. For property collateral supporting problem accounts, their open market values are appraised at least every six months. For property collateral that has been repossessed, the Group's policy is to arrange for realisation as soon as practicable.

#### (e) Market risk

The Group is exposed to various types of market risk. Details of the risk management policies and procedures adopted are set out in Note 3.3 to the financial statements.

#### (f) Asset securitisation

The Group uses the standardised (securitisation) approach to calculate the credit risk for securitisation exposures. The Group is an investing institution for all classes of exposures below.

### **UNAUDITED SUPPLEMENTARY FINANCIAL INFORMATION**

(以港幣千元位列示)

(Expressed in thousands of Hong Kong dollars)

6. 風險管理(續)

- 6. Risk management (Continued)
- (己) 資產證券化 (續)
- (f) Asset securitisation (Continued)

標準普爾及穆迪投資為本集團就各個別及全部類 別之證券化風險承擔所採用之信用評估機構。 Standard & Poor's and Moody's are the ECAIs that the Group has used in relation to each and all classes of the securitisation exposures below.

二零一一年	2011					
集團	Group					
			風險加權		風險之	承擔扣減自
		未償還	數額		Exposures	deducted from
		餘額	Risk-	資本規定	核心資本	附加資本
證券化	Securitisation	Outstanding	weighted	Capital	Core	Supplementary
風險承擔 ————————————————————	exposures	amounts	amount	requirements	Capital	Capital
證券化合成	Synthetic securitisations					
<b>-</b> 結構性投資工具	- Structured investment					
	vehicles	8,775	-	-	4,388	4,387
二零一零年	2010					
集團	Group					
			風險加權		風險;	承擔扣減自
		未償還	數額		Exposures	deducted from
		餘額	Risk-	資本規定	核心資本	附加資本
證券化	Securitisation	Outstanding	weighted	Capital	Core	Supplementary
風險承擔 	exposures	amounts	amount	requirements	Capital	Capital
證券化合成	Synthetic securitisations					
-結構性投資工具	- Structured investment					
	vehicles	1,377	_		689	688

### UNAUDITED SUPPLEMENTARY FINANCIAL INFORMATION

(以港幣千元位列示)

(Expressed in thousands of Hong Kong dollars)

#### 6. 風險管理(續)

(庚) 銀行賬之股權風險

(辛) 銀行賬之利率風險

本集團於增購初始時區分權益投資為持作策略目 的或持作資本增值目的。認明為持作資本增值目 的之權益投資須經嚴謹之投資分析及須依循股票 挑選、市場流通性、估值、持盤限額和管理層行 動觸發額等之內部指引,及財資部政策手冊內列 明之其他不同監控指引作評估。所持權益投資按 市場買價基準估值。

#### 6. Risk management (Continued)

#### (g) Equity exposures in banking book

The Group distinguishes its equity holdings between those taken for strategic reasons and those taken for capital appreciation purposes at inception of the acquisition. Equity holdings identified for capital appreciation purpose is evaluated based on rigorous investment analysis and is subject to internal guidelines on stock selection, marketability, valuation, position limit, management action trigger, and various other control guidelines specified in the Treasury Policy Manual. Listed equity holdings are valued on the basis of market bid prices.

		二零一一年	二零一零年
集團	Group	2011	2010
出售/套現而變現之收益	Realised gains from sales/liquidations	-	5
未變現之重估收益	Unrealised revaluation gains		
-已包含在儲備但無確認於收益賬之數額	- Amount included in reserves but not		
	through income statement	30,886	29,973
- 扣減附加資本之數額	<ul> <li>Amount deducted from</li> </ul>		
	supplementary capital	962	511

(h) Interest rate risk exposures in banking book

				貨幣 Currency		
		港元	美元	歐元	其他	合計
二零一一年 	2011	HK\$	US\$	EUR	Others	Total
利率風險衝擊	Interest rate risk shock					
上升二百點子	+200 pips					
-盈利(減少)/增加	- (Decline)/Increase					
	in earnings	(195,000)	91,000	56,000	(172,000)	(220,000)
				貨幣		
				Currency		
		港元	美元	歐元	其他	合計
二零一零年	2010	HK\$	US\$	EUR	Others	Total
利率風險衝擊	Interest rate risk shock					
上升二百點子	+200 pips					
- 盈利(減少)/增加	- (Decline)/Increase					
	in earnings	(48,000)	(29,000)	73,000	(144,000)	(148,000)

### **UNAUDITED SUPPLEMENTARY FINANCIAL INFORMATION**

(以港幣千元位列示)

#### 6. 風險管理(續)

#### (壬) 操作風險

本集團透過一個管理架構管理操作風險,包括高 級管理層成員,一獨立風險管理小組,及來自各 業務和支援部門之操作風險人員,並透過一系列 操作風險政策、風險工具箱、操作風險事件申報 及紀錄系統,及自我評估監控和主要風險指標工 具運作。連同設立一個良好內部監控系統,操作 風險在大多數情況下均可充分地認明、評估、監 控及減低。為能向集團內各階層清晰地傳達該操 作風險架構,認知和訓練課程不時舉行。

為減低系統失靈或災難對本集團業務之影響,本 集團已設定備用場地、操作復元政策及計劃,並 對所有主要業務及支援部門進行測試。

外部及內部審核師亦定期對內部監控系統作獨立 審閱以支托操作營運架構。集團風險部負責監控 操作風險管理表現之報告及評估,並向集團風險 管理及合規委員會匯報。

#### (癸) 聲譽風險

本集團透過維持以下一系列措施管理聲譽風險: 以強調內部監控、風險管理和合規的重要性來提 升企業管治及管理層監察達至高水平,以及維持 有效政策及程序;提供適當之員工培訓及監督; 妥善處理客戶之投訴或不滿;以及沿用穩當之商 業慣例。本集團就所有範疇設定標準並制訂政策 及程序,以減低聲譽風險或受損之機會。

#### (子)策略性風險

董事會在高級管理層之協助下直接負責管理策略 性風險。董事制訂與本集團企業使命一致之策略 性目標以及主要方針,確保制訂業務策略以實踐 該等目標。監督策略發展及執行以確保其與本集 團之策略性目標一致,並檢討業務表現。適當調 配資源以達成本集團之目標,以及授權管理層人 員採取適當措施以減低風險。 (Expressed in thousands of Hong Kong dollars)

#### 6. Risk management (Continued)

#### (i) Operational risk

The Group manages its operational risk through a management structure comprising members of senior management, an independent risk management team and operational risk officers from each business and support function, and operating through a set of operational risk policies, risk tool-kits, operational risk incident reporting and tracking system, and control self assessment and key risk indicator tools. Together with a well established internal control system, operational risk in most situations can be adequately identified, assessed, monitored and mitigated. To allow the operational risk framework to be clearly communicated to all levels within the Group, awareness and training programs are conducted from time to time.

To minimise the impact on the Group's business in the event of system failure or disasters, back-up sites and operational recovery policies and plans have been established and tested for all critical business and operations functions.

Operational risk framework is also supported by periodic independent reviews of internal control systems by external and internal auditors. Reporting and assessment of the performance of operational risk management are monitored by the Group Risk Division and reported to the Group's Risk Management and Compliance Committee.

#### (j) Reputation risk

The Group manages reputation risk through upholding a high standard of corporate governance and management oversight, maintenance of effective policies and procedures with emphasis on internal control, risk management and compliance; proper staff training and supervision; proper handling of customer complaints or dissatisfaction; and adherence to sound business practices. Standards are set and policies and procedures are established by the Group in all areas, which operate to reduce vulnerability to reputation risk.

#### (k) Strategic risk

The Board of Directors, assisted by senior management, is directly responsible for the management of strategic risk. Directors formulate the strategic goals and key direction of the Group in line with the Group's corporate mission, ensure business strategies are developed to achieve these goals, oversee the strategic development and implementation to secure compatibility with the Group's strategic goals, review business performance, deploy proper resources to achieve the Group's objectives, and authorise management to take appropriate actions to mitigate risks.

### UNAUDITED SUPPLEMENTARY FINANCIAL INFORMATION

(以港幣千元位列示)

(Expressed in thousands of Hong Kong dollars)

#### 6. 風險管理(續)

(丑) 執行巴塞爾Ⅱ資本協定

經修訂之資本充足框架(即巴塞爾準則II)於二零 零七年一月起對所有在香港之本地註冊財務機構 生效。香港金管局於二零零六年底頒佈最終版本 《銀行業(資本)規則》及《銀行業(披露)規則》以實 施巴塞爾準則II。

巴塞爾準則II之架構環繞三大支柱。第一支柱除修 訂了巴塞爾準則I對信貸風險及市場風險之處理方 法外,並加入了銀行對營運風險之最低資本要 求。第二支柱要求銀行必須有完善之內部程序, 按照其風險(包括該等未包含在第一支柱之風險) 之全面評估,及監察人員應當對此程序進行管理 監察審查,以評估其資本之充足度。第三支柱透 過要求銀行對其風險組合、資本充足度及風險管 理作出公開披露,增加市場之透明度及紀律,以 補助第一支柱及第二支柱。

自二零零七年一月起,大新銀行及豐明銀行採納 標準法計算信貸風險及市場風險,及採納基本指 標法計算操作風險。此等均為《銀行業(資本)規 則》內列明之認可方法。據此,本集團已全面檢 查其系統及管理以符合該等方法要求之標準。

#### (寅) 審核處的角色

本集團之審核處是一個獨立、客觀及顧問性質的 部門,集中於改進和維持本集團業務及後勤部門 良好的內部控制。該處向一獨立非執行董事所主 持的集團審核委員會作出功能上的匯報。審核處 處理各類不同形式的內部控制活動,例如合規性 審計,操作和系統覆查以確保本集團控制系統的 完整性、效率和有效性。

#### 6. Risk management (Continued)

#### (l) Implementation of the Basel II Capital Accord

The revised capital adequacy framework known as Basel II has come into force for all locally incorporated authorized institutions in Hong Kong from January 2007. To implement Basel II, the HKMA published the final Banking (Capital) Rules and Banking (Disclosure) Rules at the end of 2006.

Basel II is structured around three "pillars". Pillar 1 stipulates the minimum capital requirements for a bank's operational risk, in addition to revising the "Basel I" treatment of credit risk and market risk. Pillar 2 requires that banks should have in place sound internal processes to assess the adequacy of their capital, based on a thorough assessment of their risks including those risks not covered under Pillar 1, and that supervisors should carry out supervisory review of this process. Pillar 3 complements Pillar 1 and Pillar 2 through enhanced market transparency and market discipline by requiring banks to make public disclosure of information on their risk profiles, capital adequacy and risk management.

Starting January 2007, DSB and Mevas adopt the standardised approach for credit risk and market risk, and the basic indicator approach for operational risk. These are the default approaches as specified in the Banking (Capital) Rules. Accordingly, the Group has overhauled its systems and controls in order to meet the standards required for these approaches.

#### (m) The role of Internal Audit

The Group's Internal Audit Division is an independent, objective assurance and consulting unit, which is designed to focus on enhancing and sustaining sound internal control in all business and operational units of the Group. The Division reports functionally to the Group Audit Committee, which is chaired by an Independent Non-Executive Director. The Division conducts a wide variety of internal control activities such as compliance audits and operations and systems reviews to ensure the integrity, efficiency and effectiveness of the systems of control of the Group.

### 獨立核數師報告 INDEPENDENT AUDITOR'S REPORT

#### 致大新銀行集團有限公司股東

(於香港註冊成立的有限公司)

本核數師(以下簡稱「我們」)已審計列載於第55至 219頁大新銀行集團有限公司(以下簡稱「貴公 司」)及其附屬公司(統稱「貴集團」)的綜合財務報 表,此綜合財務報表包括於二零一一年十二月三 十一日的綜合和公司財務狀況表與截至該日止年 度的綜合收益賬、綜合全面收益表、綜合權益變 動報表和綜合現金流量結算表,以及主要會計政 策概要及其他附註解釋資料。

#### 董事就綜合財務報表須承擔的責任

貴公司董事須負責根據香港會計師公會頒佈的香 港財務報告準則及香港《公司條例》編製綜合財務 報表,以令綜合財務報表作出真實而公平的反 映,及落實其認為編製綜合財務報表所必要的內 部控制,以使綜合財務報表不存在由於欺詐或錯 誤而導致的重大錯誤陳述。

#### 核數師的責任

我們的責任是根據我們的審計對該等綜合財務報 表作出意見,並按照香港《公司條例》第141條僅 向整體股東報告,除此之外本報告別無其他目 的。我們不會就本報告的內容向任何其他人士負 上或承擔任何責任。

我們已根據香港會計師公會頒佈的香港審計準則 進行審計。該等準則要求我們遵守道德規範,並 規劃及執行審計,以合理確定綜合財務報表是否 不存在任何重大錯誤陳述。 TO THE SHAREHOLDERS OF DAH SING BANKING GROUP LIMITED (Incorporated in Hong Kong with limited liability)

We have audited the consolidated financial statements of Dah Sing Banking Group Limited (the "Company") and its subsidiaries (together, the "Group") set out on pages 55 to 219, which comprise the consolidated and company statements of financial position as at 31 December 2011, and the consolidated income statement, the consolidated statement of comprehensive income, the consolidated statement of changes in equity and the consolidated statement of cash flows for the year then ended, and a summary of significant accounting policies and other explanatory information.

# Directors' Responsibility for the Consolidated Financial Statements

The directors of the Company are responsible for the preparation of consolidated financial statements that give a true and fair view in accordance with Hong Kong Financial Reporting Standards issued by the Hong Kong Institute of Certified Public Accountants, and the Hong Kong Companies Ordinance, and for such internal control as the directors determine is necessary to enable the preparation of consolidated financial statements that are free from material misstatement, whether due to fraud or error.

#### Auditor's Responsibility

Our responsibility is to express an opinion on these consolidated financial statements based on our audit and to report our opinion solely to you, as a body, in accordance with section 141 of the Hong Kong Companies Ordinance and for no other purpose. We do not assume responsibility towards or accept liability to any other person for the contents of this report.

We conducted our audit in accordance with Hong Kong Standards on Auditing issued by the Hong Kong Institute of Certified Public Accountants. Those standards require that we comply with ethical requirements and plan and perform the audit to obtain reasonable assurance about whether the consolidated financial statements are free from material misstatement.

### 獨立核數師報告 INDEPENDENT AUDITOR'S REPORT

#### 核數師的責任 (續)

審計涉及執行程序以獲取有關綜合財務報表所載 金額及披露資料的審計憑證。所選定的程序取決 於核數師的判斷,包括評估由於欺詐或錯誤而導 致綜合財務報表存在重大錯誤陳述的風險。在評 估該等風險時,核數師考慮與該公司編製綜合財 務報表以作出真實而公平的反映相關的內部控 制,以設計適當的審計程序,但目的並非對公司 內部控制的有效性發表意見。審計亦包括評價董 事所採用會計政策的合適性及作出會計估計的合 理性,以及評價綜合財務報表的整體列報方式。

#### 我們相信,我們所獲得的審計憑證能充足和適當 地為我們的審計意見提供基礎。

#### 意見

我們認為,該等綜合財務報表已根據香港財務報 告準則真實而公平地反映貴公司及貴集團於二零 一一年十二月三十一日的事務狀況,及貴集團截 至該日止年度的利潤及現金流量,並已按照香港 《公司條例》妥為編製。

#### Auditor's Responsibility (Continued)

An audit involves performing procedures to obtain audit evidence about the amounts and disclosures in the consolidated financial statements. The procedures selected depend on the auditor's judgment, including the assessment of the risks of material misstatement of the consolidated financial statements, whether due to fraud or error. In making those risk assessments, the auditor considers internal control relevant to the entity's preparation of consolidated financial statements that give a true and fair view in order to design audit procedures that are appropriate in the circumstances, but not for the purpose of expressing an opinion on the effectiveness of the entity's internal control. An audit also includes evaluating the appropriateness of accounting policies used and the reasonableness of accounting estimates made by the directors, as well as evaluating the overall presentation of the consolidated financial statements.

We believe that the audit evidence we have obtained is sufficient and appropriate to provide a basis for our audit opinion.

#### Opinion

In our opinion, the consolidated financial statements give a true and fair view of the state of affairs of the Company and of the Group as at 31 December 2011, and of the Group's profit and cash flows for the year then ended in accordance with Hong Kong Financial Reporting Standards and have been properly prepared in accordance with the Hong Kong Companies Ordinance.

#### 羅兵咸永道會計師事務所

執業會計師

香港,二零一二年三月二十一日

#### PricewaterhouseCoopers Certified Public Accountants

Hong Kong, 21 March 2012

分行 Branch	地址 Address	電話 Tel	傳真 Fax
大新銀行有限公司 Dah Sing Bank, Li			
香港島分行 Hong Kong Island	Branches		
香港仔分行 <b>Aberdeen</b>	香港仔湖北街20號 20 Wu Pak Street, Aberdeen	2554 5463	2554 0843
金鐘海富中心分行 Admiralty Centre	金鐘夏慤道18號海富中心商場一樓10號舖 Shop no. 10, 1st Floor of the Podium, Admiralty Centre, 18 Harcourt Road, Admiralty	3110 1886	3110 2818
銅鑼灣分行 Causeway Bay	銅鑼灣軒尼詩道482號 482 Hennessy Road, Causeway Bay	2891 2201	2591 6037
中區分行 <b>Central</b>	德輔道中19號環球大廈地下 G/F., Worldwide House, 19 Des Voeux Road Central	2521 8134	2526 9427
炮台山分行 Fortress Hill	英皇道268-270號順利大廈地下 G/F., Sunny House, 268-270 King's Road	2922 3389	2887 7604
告士打道分行 Gloucester Road	告士打道108號大新金融中心地下 G/F., Dah Sing Financial Centre, 108 Gloucester Road	2507 8866	2507 8654
跑馬地分行 Happy Valley	跑馬地毓秀街13號金毓大廈地下A號舖 Shop A, G/F., Kam Yuk Mansion, 13 Yuk Sau Street, Happy Valley	2572 0708	2572 0718
杏花邨分行 Heng Fa Chuen	柴灣盛泰街100號杏花邨杏花新城地下G59號舖 Unit G59, G/F., Heng Fa Chuen Paradise Mall, 100 Shing Tai Road, Chaiwan	2558 7485	2889 2520
莊士敦道分行 Johnston Road	灣仔莊士敦道164號 164 Johnston Road, Wanchai	2572 8849	2891 3743
北角分行 North Point	英皇道433-437號珠璣大廈地下 G/F., Chu Kee Building, 433-437 King's Road	2561 8241	2811 4474
鰂魚涌分行 Quarry Bay	鰂魚涌英皇道963號地下A4號舖 Flat A4, G/F., 963 King's Road, Quarry Bay	2884 4802	2884 3151
筲箕灣分行 Shaukiwan	筲箕灣道57-87號太安樓地下G8號舖 Shop no. G8, G/F., Tai On Building, 57-87 Shaukiwan Road	2568 5271	2567 5904
石塘咀分行 Shek Tong Tsui	皇后大道西443-453號地下15-16號舖 Shop nos. 15-16, G/F., 443-453 Queen's Road West	2857 7473	2108 4539
上環分行 <b>Sheung Wan</b>	上環德輔道中288號易通商業大廈地下B2號舖連1/F B室 G/F & 1/F., no. 288 Des Voeux Road Central, Sheung Wan	2851 6281	2581 2216

分行 Branch	地址 Address	電話 Tel	傳真 Fax	
大新銀行有限公司 Dah Sing Bank, Limited				
九龍區分行 Kowloon Branche	s			
開源道分行 Hoi Yuen Road	觀塘開源道62號駱駝漆大廈第一座地下A2舖 Portion 2 of Factory A, G/F, Block 1, Camelpaint Buildings, 62 Hoi Yuen Road, Kwun Tong	2191 8103	2191 8723	
紅磡分行 Hunghom	紅磡船澳街4-6號德裕閣地下A舖 Shop no. A, G/F., Tak Yue Mansion, 4-6 Dock Street, Hunghom	2365 8110	2363 5917	
佐敦分行 <b>Jordan</b>	佐敦彌敦道335號 335 Nathan Road, Jordan	2385 0161	2782 0993	
觀塘分行 Kwun Tong	觀塘康寧道45號宜安中心地下7-9號舖 Shop nos. 7-9, G/F., Yee On Centre, 45 Hong Ning Road, Kwun Tong	2389 3911	2341 4638	
樂富分行 Lok Fu	橫頭磡樂富廣場一樓1101至1102號舖 Shop nos. 1101 and 1102, 1/F, Lok Fu Plaza, Wang Tau Hom	2337 6300	2337 6922	
美孚新邨分行 <b>Mei Foo Sun Chuen</b>	美孚新邨萬事達廣場1至17號一樓N95號C舖 Portion C of Shop no. N95, 1/F, 1-17 Mount Sterling Mall, Mei Foo Sun Chuen	2370 2660	2370 2006	
旺角分行 <b>Mongkok</b>	旺角彌敦道697號 697 Nathan Road, Mongkok	2394 4261	2391 9104	
新蒲崗分行 San Po Kong	新蒲崗彩虹道10號 10 Choi Hung Road, San Po Kong	2326 5165	2350 0894	
深水埗分行 Sham Shui Po	深水埗福榮街124號地下 G/F., 124 Fuk Wing Street, Shamshuipo	2361 0951	2958 0985	
德福花園分行 Telford Gardens	九龍灣德福廣場一期二樓F5A-F6A號 Units F5A-F6A, Level 2, Telford Plaza I, Kowloon Bay	2927 4130	2755 4967	
土瓜灣分行 <b>Tokwawan</b>	土瓜灣道237A號益豐大廈 I-Feng Mansion, 237A Tokwawan Road	2365 9035	2363 5696	
將軍澳分行 Tseung Kwan O	將軍澳唐俊街9號君薈坊地下G31-32號商舖 Shop nos. G31-32, G/F., The Edge, 9 Tong Chun Street, Tseung Kwan O	2752 1223	2752 1098	
將軍澳 新都城中心分行 Tseung Kwan O Metro City Plaza	將軍澳新都城中心第三期一樓127號舖 Shop no. 127, Level 1, Metro City Plaza III, Tseung Kwan O	2927 2101	2702 2305	
尖沙咀分行 <b>Tsimshatsui</b>	尖沙咀彌敦道66-70號金冠大廈 Golden Crown Court, 66-70 Nathan Road, Tsimshatsui	2366 9121	2311 1491	
油麻地分行 <b>Yaumatei</b>	油麻地彌敦道561號 561 Nathan Road, Yaumatei	2782 1339	2385 9285	

分行 Branch	地址 Address	電話 Tel	傳真 Fax		
大新銀行有限公司 Dah Sing Bank, Limited					
新界區分行 New Territories Br	anches				
長發分行 Cheung Fat	青衣担杆山路6號長發廣場三樓302A及302B號舖 Shop nos. 302A and 302B, Level 3, Cheung Fat Plaza, 6 Tam Kon Shan Road, Tsing Yi	2436 1866	2436 1505		
葵芳分行 Kwai Fong	葵涌新葵芳花園平台C座地下 Block C, G/F., Podium Level, New Kwai Fong Gardens, Kwai Chung	2487 8033	2489 1253		
馬鞍山廣場分行 Ma On Shan Plaza	沙田馬鞍山西沙路608號馬鞍山廣場三樓335號舖 Shop 335 on Level 3, Ma On Shan Plaza, 608 Sai Sha Road, Ma On Shan, Shatin	2929 4137	2633 3432		
青衣城分行 <b>Maritime Square</b>	青衣青敬路33號青衣城108 D-E號舖 Shop nos. 108D-E, Maritime Square, 33 Tsing King Road, Tsing Yi	2435 1368	2435 1582		
海趣坊分行 Ocean Walk	屯門湖翠路168-236號海趣坊93-95號舖 Shop nos. 93-95, Ocean Walk, 168-236 Wu Chui Road, Tuen Mun	2404 6931	2404 7130		
沙咀道分行 Sha Tsui Road	荃灣沙咀道288號地下 G/F., no. 288 Sha Tsui Road, Tsuen Wan	2615 1510	2615 1099		
沙田分行 Shatin	沙田好運中心地下9號舖 Shop no. 9, G/F., Lucky Plaza, Shatin	2606 3533	2601 2413		
上水分行 Sheung Shui	上水新豐路55-59號兆啟樓地下B號舖 Shop no. B, G/F., Siu Kai House, 55-59 San Fung Avenue, Sheung Shui	2671 5030	2672 1533		
大埔分行 <b>Tai Po</b>	大埔安泰路1號大埔廣場地下53號及54號舖 Units 53-54 on Level 1, Tai Po Plaza, No.1 On Tai Road, Tai Po	2667 2588	2664 3637		
大圍分行 <b>Tai Wai</b>	大圍大圍道金山樓地下5號舖 Shop no. 5, G/F., Kam Shan Building, Tai Wai Road, Tai Wai	2691 1272	2606 1531		
天水圍頌富分行 Tin Shui Wai Chung Fu	天水圍頌富商場二期132號舖 Shop no. 132, Chung Fu Shopping Centre Stage 2, Tin Shui Wai	2448 9008	2448 9112		
荃灣分行 <b>Tsuen Wan</b>	荃灣大河道14-16號登發大廈 Dang Fat Mansion, 14-16 Tai Ho Road, Tsuen Wan	2492 8102	2415 0984		
屯門市廣場分行 Tuen Mun Town Plaza	屯門市廣場第二期高層地下16號舖 UG Shop 16, Tuen Mun Town Plaza Phase 2, Tuen Mun	2441 6218	2441 6613		
東涌分行 Tung Chung	大嶼山東涌慶東街1號東堤灣畔地下23號舖 Shop 23, G/F., Tung Chung Crescent, 1 Hing Tung Street, Tung Chung, Lantau Island	2109 3484	2109 4353		
華明邨分行 Wah Ming Estate	粉嶺華明邨華明商場201號舖 Shop no. 201, Wah Ming Shopping Centre, Wah Ming Estate, Fanling	2677 8830	2669 9950		
元朗分行 <b>Yuen Long</b>	元朗安寧路59B號同昌樓 Tung Cheong Mansion, 59B On Ning Road, Yuen Long	2479 0167	2474 8498		
元朗青山道分行 Yuen Long Castle Peak Road	元朗青山公路元朗段162-168號聯昇樓地下C號舖 Shop C, G/F, Len Shing Mansion, 162-168 Castle Peak Rd, Yuen Long	2479 4555	2479 4522		
深圳分行 Shenzhen Branch					
深圳分行 <b>Shenzhen</b>	中國深圳市羅湖區人民南路2010號深圳發展中心大廈十五樓1504B室 Unit 1504B, 15/F, Shenzhen Development Center Building, 2010 Renminan Road, Shenzhen, China	∑ (86-755) 8223 2284	(86-755) 8223 2279		

# 主要附屬銀行 - 分行分佈表 MAJOR BANKING SUBSIDIARIES – LISTS OF BRANCHES

分行 Branch	地址 Address	電話 Tel		
澳門商業銀行股份有限公司 Banco Comercial de Macau, S.A.				
澳門分行 Macau Branches				
南灣總行 Main Branch	南灣大馬路572號 Avenida da Praia Grande, No. 572	(853) 8791 0000		
提督分行 Almirante Lacerda	罅些喇提督大馬路43號B Avenida Almirante Lacerda, No. 43-B	(853) 2831 6191		
黑沙環分行 Areia Preta	黑沙環馬場海邊大馬路30-30E號 Estrada Marginal do Hipódromo, Nos. 30-30E	(853) 2837 8262		
高士德分行 Horta e Costa	澳門高士德大馬路53-59號地下遠洋豪軒A,B,D舖 Avenida Horta e Costa, Nos. 53-59, R/C, Edf. Grand Oceania, Lojas A,B,D.	(853) 2821 6523		
建華分行 Kin Wa	黑沙環海邊馬路建華新邨第13 座地下"A"舖 Estrada Marginal da Areia Preta, S/N, Edif. Kin Wa, Bloco 13, R/C, Loja "A"	(853) 2845 0759		
營地街分行 <b>Mercadores</b>	營地大街40-42號A地下 Rua dos Mercadores, Nos. 40-42, R/C A	(853) 2857 2610		
皇朝分行 Nape	宋玉生廣場315-363號獲多利中心地下O舖 Alameda Dr. Carlos D' Assumpção, Nos. 315-363, Edificio "Hot Line", R/C, Loja "O"	(853) 2872 2515		
賣草地分行 Palha	賣草地街4-6號 Rua da Palha, Nos. 4-6	(853) 2837 3762		
司打口分行 Ponte e Horta	司打口29號 Praça Ponte e Horta, No. 29	(853) 2837 8704		
沙梨頭分行 Ribeira do Patane	巴素打爾古街402號 Rua do Visconde Paço d'Arcos, No. 402, R/C	(853) 2895 2942		
士多紐拜斯分行 <b>Sidónio Pais</b>	士多紐拜斯大馬路69號A Avenida Sidónio Pais, No. 69-A	(853) 2857 3637		
台山分行 Toi San	台山巴波沙坊第十一街新城市花園第18座"CC"舖 Rua Onze Bairro Tamagnini Barbosa, S/N, Jardim Cidade Nova, Bloco 18, R/C Loja "CC"	(853) 2823 8483		
<b>氹仔分行</b> Taipa Branches				
太子花城分行 <b>Prince Flower City</b>	埃武拉街太子花城 — 麗新閣地下I舖 Rua de Évora, Prince Flower City, Lai San Kok, R/C I	(853) 2884 2788		
德福分行 Tak Fok	廣東大馬路德福海景花園F舖 Avenida de Kwong Tung, S/N, Edifício Tak Fok Seaview Garden, R/C, Loja "F"	(853) 2882 1308		
路環分行 Coloane Branch				
路環分行 Coloane	屠場前地9號D Largo do Matadouro, No. 9-D	(853) 2888 2374		

分行 Branch	地址 Address	電話 Tel		
大新銀行 (中國) 有限公司 Dah Sing Bank (China) Limited				
總行 Head Office	深圳市羅湖區深南東路5047號深圳發展銀行大廈16樓 16/F, Shenzhen Development Bank Building, 5047 Shennan Dong Road, Luo Hu District, Shenzhen	(86-755) 2519 9033		
深圳振業支行 Shenzhen Zhenye Sub-Branch	深圳市羅湖區寶安南路2014號振業大廈A座首層部分單位 G/F, Block A, Zhenye Building, 2014 Baoan Nan Road, Shenzhen	(86-755) 2238 5505		
廣州分行 Guangzhou	廣州市越秀區人民北路604號之二首層自編01單元、二層自編01單元 G/F 01 Unit, 1/F 01 Unit, No. 604-2, Renmin Bei Road, Yuexiu District, Guangzhou	(86-20) 8116 0888		
上海分行 <b>Shanghai</b>	上海市徐滙區漕溪北路86號1層B室 Room B, 1/F, 86 North Cao Xi Road, Xu Hui District, Shanghai	(86-21) 2411 3388		
南昌分行 Nanchang	南昌市叠山路136號第1-2層 1/F & 2/F, 136 Dieshan Road, Nanchang	(86-791) 8688 7333		
鎮江分行 <b>Zhenjiang</b>	鎮江市解放路59號 59 Jiefang Road, Zhenjiang	(86-511) 8530 9999		