


**2**〇**13** 年度報告

[ Stock Code: 00525 ]









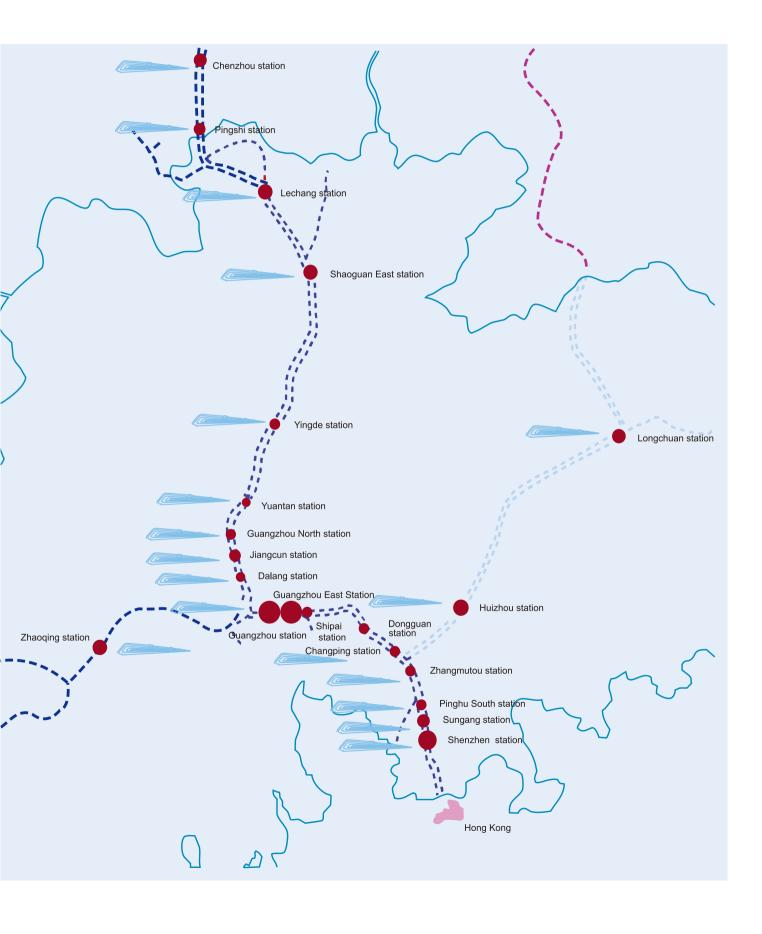


### Guangzhou-Shenzhen, Guangzhou-Pingshi and Canton Kowloon


## **Main Stops of Trains**





















## **IMPORTANT NOTICE**

The board of directors of the Company ("the Board"), the Supervisory Committee, Directors, Supervisors and senior management of the Company warrant that the contents of this annual report are authentic, accurate and complete, and there are no misrepresentations or misleading statements contained in or material omissions from this annual report, and severally and jointly accept the related legal responsibility.

All Directors of the Company attended the meeting of the Board considering this annual report.

The financial statements of the Company for the reporting year were prepared in accordance with the International Financial Reporting Standards, and were audited and awarded an audit report with standardized and unqualified audit opinions by PricewaterhouseCoopers.


Mr. Li Wenxin, Chairman of the Board, Mr. Shen Yi, General Manager, Mr. Tang Xiangdong, Chief Accountant, Mr. Lin Wensheng, Chief of Finance Department hereby declare that the authenticity, accuracy and completeness of the financial statements contained in this annual report are warranted.


At the 19th meeting of the sixth session of the Board of the Company held on March 27, 2014, the profit distribution plan of the reporting period was passed upon consideration, and the Board recommended the payment of a final cash dividend for 2013 of RMB0.08 per share (including tax) to the shareholders of the Company, based on the total share capital of 7,083,537,000 shares as at December 31, 2013, totaling RMB566,682,960. The above proposal is subject to approval at the 2013 annual general meeting to be held on May 29, 2014.

Forward-looking statements such as future plans and development strategies mentioned in this annual report do not constitute actual commitments of the Company to the investors. Investors are advised to consider the risks.


There is no non-regular appropriation of the Company's fund by its controlling shareholders and their related parties.

There is no violation of the decision-making procedures with respect to provision of external guarantee by the Company.









### Contents

Chapter 1	Definitions and Notice of Material Risks	011
Chapter 2	Company Profile	013
Chapter 3	Summary of Accounting Data and Financial Indicators	017
Chapter 4	Report of Directors	019
Chapter 5	Matters of Importance	036
Chapter 6	Changes in Share Capital and Particulars of Shareholders	042
Chapter 7	Directors, Supervisors, Senior Management and Employees	053
Chapter 8	Corporate Governance	065
Chapter 9	Internal Control	077
Chapter 10	Financial Statements	079
Chapter 11	<b>Documents Available for Inspection</b>	180





## Chapter 1

## **Definitions and Statement of Material Risks**

#### I. DEFINITIONS

In this report, unless the context otherwise requires, the expressions stated below will have the following meanings:

The Company, Company, Guangshen Railway	Guangshen Railway Company Limited
Reporting period, this period, this year	12 months from January 1 to December 31, 2013
Same period last year, last year A shares	12 months from January 1 to December 31, 2012 Renminbi-denominated ordinary shares of the Company with a par value of RMB1.00 issued in the PRC and listed on the SSE for subscription in Renminbi
H shares	Overseas listed foreign shares of the Company with a par value of RMB1.00 issued in Hong Kong and listed on the SEHK for subscription in Hong Kong dollars.
ADS	U.S. dollar-denominated American Depositary Shares representing ownership of 50 H shares issued by trustees in the United States under the authorization of the Company
CSRC	The China Securities Regulatory Commission
SSRB	The Shenzhen Securities Regulatory Bureau of the China Securities Regulatory Commission
HKSFC	The Securities and Futures Commission of Hong Kong
SSE	The Shanghai Stock Exchange
SEHK	The Hong Kong Stock Exchange
NYSE	The New York Stock Exchange
SFO	The Securities and Futures Ordinance (Cap. 571 of the Laws of Hong Kong)
Listing Rules	The listing rules of SEHK and/or the listing rules of SSE (as the case may be)
Articles	The articles of associations of the Company
Company Law	The Company Law of the People's Republic of China
Securities Law	The Securities Law of the People's Republic of China
CRC	China Railway Corporation
GRGC, largest shareholder	Guangzhou Railway (Group) Company
GEDC	Guangzhou Railway (Group) Guangshen Railway Enterprise Development Company
YCR	Guangzhou Railway Group YangCheng Railway Enterprise Development Company
GZIR	Guangdong Guangzhou Intercity Rail Transportation Company Limited
WGPR	Wuhan-Guangzhou Passenger Railway Line Co., Ltd.
GSHER	Guangzhou-Shenzhen-Hong Kong Express Rail Link Company Limited
GZR	Guangzhou-Zhuhai Railway Company Limited
XSR	Xiamen-Shenzhen Railway Company Limited

#### II. NOTICE OF MATERIAL RISKS

This annual report contains details of existing operating risks. Please read 'The Board's Discussion and Analysis on the Future Development of the Company' in the chapter 'Report of Directors' for details.

## Chapter 2

## **Company Profile**

#### I. GENERAL INFORMATION OF THE COMPANY

#### **1.** Company Information

Registered Chinese name廣深鐵路股份有限公司Registered English nameGuangshen Railway Company LimitedLegal representativeLi Wenxin

#### 2. Contact Person and Contact Information

	Company Secretary	Representative of Securities Affairs
Name	Guo Xiangdong	Deng Yanxia
Address	No. 1052, Heping Road, Shenzhen, Guangd	long Province
Tel	(86) 755-25588150	
Fax	(86) 755-25591480	
Email	ir@gsrc.com	

#### 3. Basic Information

Registered address and place of business<br/>Postal code of the Company's Registered<br/>address and place of businessNo. 1052, Heping Road, Shenzhen, Guangdong Province<br/>518010Website<br/>E-mailhttp://www.gsrc.com<br/>ir@gsrc.com

#### 4. Places for Information Disclosure and Reserve Address

Newspapers for information disclosure	China Securities Journal, Securities Times, Shanghai Securities News, Securities Daily
Websites publishing the annual report	http://www.sse.com.cn
	http://www.hkexnews.hk http://www.gsrc.com
Reserve address of the annual report	No. 1052, Heping Road, Shenzhen, Guangdong Province

#### 5. Share information of the Company


Type of the Shares	Stock Exchange	Ticker Symbol	Share Code
A Share	Shanghai Stock Exchange	廣深鐵路	601333
H Share	The Stock Exchange of Hong Kong Limited	廣深鐵路	00525
ADS	The New York Stock Exchange, Inc.	—	GSH

#### 6. Registration alteration of the Company during the reporting period

- (1) During the reporting period, there was no alteration in the registration of the Company.
- (2) For Details of the first time registration of the Company, please see 'General Particulars of the Company' in the 2006 annual report.
- (3) There was no change in the principal business since the listing of the Company.
- (4) There was no change in the largest shareholder since the listing of the Company.

#### 7. Other relevant information

Domestic auditor	Name Office address	PricewaterhouseCoopers Zhong Tian LLP 11/F PricewaterhouseCoopers Center, 2 Corporate Avenue, 202 Hu Bin Road, Huangpu District, Shanghai, The People's Republic of China
	Name of signing auditor	Chen Anqiang Qiu Xiaoying
International auditor	Name	PricewaterhouseCoopers
	Office address	22nd Floor, Prince's Building, Central, Hong Kong
Legal advisor as to	Name	Beijing Haiwen & Partners
PRC law	Office address	20th Floor, Fortune Financial Center, 5 Dong San Huan Central Road, Chao Yang District, Beijing Municipal, The People's Republic of China
Legal advisor as to	Name	Cleary Gottlieb Steen & Hamilton (Hong Kong)
Hong Kong law	Office address	37th Floor, Hysan Place, 500 Hennessy Road, Causeway Bay, Hong Kong
Legal advisor as to	Name	Shearman & Sterling LLP
United States law	Office address	12th Floor, Gloucester Tower, The Landmark, 15 Queen's Road Central, Central, Hong Kong
A Share registrar	Name	China Securities Depository and Clearing Corporation Limited Shanghai Branch
	Office address	36th Floor, China Insurance Building, No. 166, Lujiazui East Road, Pudong New district, Shanghai, The People's Republic of China
H Share registrar	Name	Computershare Hong Kong Investor Services Limited
	Office address	Rooms 1712-1716, 17th Floor, Hopewell Centre, 183 Queen's Road East, Wan Chai, Hong Kong
Depository	Name	JPMorgan Chase Bank, N.A.
	Office address	13th Floor, No. 4 New York Plaza, New York, USA
Principal banker	Name	Construction Bank of China Shenzhen Branch Jiabin Road Sub-branch
	Office address	1st to 4th Floors, Jinwei Building, Jiabin Road, Shenzhen, Guangdong Province, The People's Republic of China



#### II. COMPANY PROFILE

On March 6, 1996, the Company was registered and established in Shenzhen, the PRC in accordance with the Company Law.

In May 1996, H shares and American Depositary Shares issued by the Company were listed on the SEHK and the NYSE respectively. In December 2006, the A Share issued by the Company were listed on the SSE. In January 2007, the Company used the proceeds from the issue of A shares to acquire the railway of Guangzhou-Pingshi section, taking the coverage of the Company's operations into the national trunk line networks. Currently, the Company is the only PRC railway enterprise with its shares listed in Shanghai, Hong Kong and New York.

The Company is mainly engaged in passenger and freight transportation businesses, the Hong Kong Through Train passenger services in cooperation with MTR Corporation Limited (the 'MTR'), and management services for commissioned transportation for other railway companies in the PRC. The Company is also engaged in the provision of integrated services in relation to railway facilities and technology, commercial trading and other industrial businesses that are consistent with the Company's objectives.

The Shenzhen-Guangzhou-Pingshi Railway, which is operated solely and independently by the Company, runs 481.2 kilometers long in operation and connects the entire Guangdong Province vertically. Of which, Guangzhou-Pingshi Railway is the southern part of Beijing-Guangzhou railway, forming an aorta connecting north and south China, whereas Guangzhou-Shenzhen Railway is the only railway passway from mainland China to Hong Kong, and links with the Beijing-Guangzhou, Beijing-Kowloon, Sanshui-Maoming, Pinghu-Nantou, and Pinghu-Yantian lines, as well as to the East Rail Line in Hong Kong, forming an important integral part of the railway transportation network in the PRC.

Passenger transportation is the principal business of the Company. As of December 31, 2013, the Company operated 229 pairs of passenger trains each day, including 105 pairs of intercity high-speed passenger trains between Guangzhou and Shenzhen (including 19.5 stand-by pairs), 13 pairs of Hong Kong Through Trains (including 11 pairs of Canton-Kowloon Through Trains, 1 pair of Zhaoqing-Kowloon Through Trains and 1 pair of Beijing/Shanghai-Kowloon Through Trains) and 111 pairs of long-distance trains. The Company adopts an 'As-frequent-as-buses' operation for Guangzhou-Shenzhen inter-city trains, one pair of China Railway High-speed trains (the 'CRHs') is dispatched every 10 minutes on average during peak hours between Guangzhou and Shenzhen. The through-trains passing Hong Kong jointly operated by the Company and MTR Corporation Limited are one of the important transportation means going between Guangzhou and Hong Kong. The Company organized and operated a number of long-distance trains running from and to Guangzhou and Shenzhen that linked with most of the provinces, autonomous regions and municipals across the nation.

Freight transportation is an important business of the Company. The Company is well-equipped with comprehensive freight facilities and is able to efficiently transport full load cargo, single load cargo, containers, bulky and overweight cargo, dangerous cargo, fresh and live cargo, and oversized cargo, and the rail lines operated are closely knitted with the major ports in Guangzhou and Shenzhen and are connected to several large industrial zones, logistics zones and plants and mines in the Pearl River Delta region via the railroad sidings. The major market of the Company's freight transportation business is domestic mid- to long-distance transportation, and the Company enjoys competitive advantages in domestic mid- to long-distance freight transportation.

Railway operation service is an extended business of passenger and freight transportation expanded by the Company since the commencement of operation of WGPR in December 2009. So far, the Company has provided such service to WGPR, GZIR, GSHER, GZR and XSR. With the completion and commencement of operation of a series of high-speed railways and inter-city railways in 'Pan Pearl River Delta' successively, the geographical coverage of railway operation service provided by the Company will be more extensive. Railway operation service will also become a new business growth point of the Company.



### **Chapter 3**

# Summary of Accounting Data and Financial Indicators

## I. MAJOR ACCOUNTING DATA AND FINANCIAL INDICATORS OF THE COMPANY FOR THE PAST FIVE YEARS

(Unit: RMB thousand)


Income Items	2013	2012	Year-on- year increase/ decrease (%)	2011	2010	2009
Total revenues Total operating expenses Profit from operations Profit before tax Profit after tax	15,800,677 13,927,369 1,888,211 1,701,753 1,271,083	15,091,886 13,229,398 1,934,303 1,758,136 1,316,985	4.70 5.28 (2.38) (3.21) (3.49)	14,690,835 12,101,001 2,564,048 2,378,337 1,802,372	13,484,448 11,327,270 2,110,118 1,925,307 1,484,918	12,385,757 10,448,645 1,920,304 1,684,790 1,341,387
Consolidated profit attributable to equity holders Basic earnings per share (RMB) Earnings per ADS (RMB)	1,273,841 0.18 8.99	1,318,938 0.19 9.31	(3.42) (5.26) (3.44)	1,804,107 0.25 12.73	1,486,062 0.21 10.49	1,342,450 0.19 9.48

Assets and Liabilities Items	At the end of 2013	At the end of 2012	Year-on- year increase/ decrease (%)	At the end of 2011	At the end of 2010	At the end of 2009
Total assets Total liabilities Shareholders' equity interests (Excluding	33,231,989 6,537,624	32,867,182 6,871,143	1.11 (4.85)	32,207,347 6,819,939	30,604,502 6,381,926	29,427,247 6,122,892
Non-controlling interests) Net assets per share (RMB)	26,650,544 3.76	25,945,190 3.66	2.72 2.73	25,334,606 3.58	24,168,017 3.41	23,248,638 3.28



**Chapter 4** 

## **Report of Directors**



#### I. CHAIRMAN'S STATEMENT

Dear Shareholders,

I am hereby pleased to present the audited operating results of the Company and its subsidiaries for the year 2013 for the shareholders to review.

#### **1. Business review**

In 2013, the Company strictly upheld the operating objectives set out by the Board, strived to overcome the impacts of unfavorable factors such as slowdown in the macroeconomic growth, sluggish demand on the railway freight transportation market, intense competition in the transportation market and frequent natural disasters, vigorously fortified infrastructure safety, enhanced the operating plan of the trains, executed the reform of freight transportation organization, implemented transportation volume-increasing and revenue-increasing measures, expanded the scope of diversified operation, regulated the management of the Company's operations, and ensured the safety and stability of transportation and production. Both operating revenues and passenger delivery volume realized increases while the tonnage of freight started to rebound since July, reflecting initial results of the freight reform. However, the net profit of the Company still recorded a decline due to increases in salaries and fees, expenses for railway network and other operating costs.

In 2013, the Company achieved a passenger delivery volume of 90.9568 million persons, representing a year-to-year increase of 7.52%; a tonnage of freight of 20.3443 million tonnes, representing a year-to-year decrease of 4.81%, generating operating revenues of RMB15,801 million, representing a year-to-year increase of 4.70%; consolidated profits attributable to shareholders of RMB1,274 million, representing a year-to-year decrease of 3.42%; and basic earnings per share of RMB0.18.

In 2013, the Board has conscientiously performed its duties under the Articles, and all Directors have faithfully and diligently commenced their tasks and strived to enhance the level of management of the Company and regulated the operation management of the Company. The Company has convened 2 general meetings, 8 meetings of the Board and 6 meetings of the audit committee, in which major issues related to the financial budget, production and operation, connected transactions as well as system establishment went through scientific decision-making process to ensure the sustained stable development of the Company.

The Company upholds long-term and stable cash dividend policy. The Board recommends the payment of final cash dividend for 2013 of RMB0.08 per share, representing 44.44% of the basic earnings per share of this year. The proposed final dividend for 2013 shall be subject to approval at the annual general meeting to be held on May 29, 2014.

#### 2. Prospects

In 2014, the Company will follow the sound leadership and scientific decisions of the Board and uphold the operating objectives of the Company, proactively adapt to the market orientation of the railway system reform, firmly promote safety and risk management, incessantly deepen the reform of transportation organization, forcefully develop the core businesses of passenger and freight transportation, enhance and perfect the service management of railway operation, reinforce the efforts of operation, development and management, as well as further perfect the Company's governance, regulate the Company's operation, step up the management of the Company, promote the development of the Company in the areas of safety, operation, construction and stability, with the objective of shaping the Company into a listed company that epitomizes safety and control, quality service, sound efficiency, and scientific management.

In respect of safe production: to establish a solid belief in safe development, to deepen the implementation of safety management, with the aim of ensuring the safety, continuation and stability of railway transportation.


In respect of corporate governance: to adhere to the principle of corporate governance by law, further perfect the governance structure and system of the Company as a corporate person, and maintain the legal interests of all categories of shareholders; augment the internal control system, improve the internal control environment, regulate the internal decision procedures and ensure the operation of the Company in compliance with the laws and regulations; to fortify implementation of the information disclosure principle of 'truthfulness, accuracy, completeness, timeliness and fairness' in an effort to enhance the quality of information disclosure and increase the transparency of the Company.


In respect of operation management: tap into the potential passenger transportation market, enhance the reform of transportation system, regulate the service management of railway operation, and implement the operating strategy of diversification in depth; persist in customer and market orientation, reform of the service and facilities of passenger and freight transportation, and comprehensively enhance the quality of service; stringently execute the internal control system, strengthen budget management from all angles, regulate the tender and procurement exercises, and step up cost and expense control.

I, together with the members of the Board, believe that in the forthcoming year, the Company is going to attain new achievements in different aspects, create new values for our shareholders and make fresh contributions to the development of society under the strong support of all shareholders and various sections of the public, along with the joint efforts of the Board, supervisory committee, management and all the staff.

By order of the Board Li Wenxin Chairman of the Board

Shenzhen, China March 27, 2014





## II. THE BOARD'S DISCUSSION AND ANALYSIS ON THE OPERATION OF THE COMPANY DURING THE REPORTING PERIOD

In 2013, the operating revenues of the Company were RMB15,801 million, representing an increase of 4.70% from RMB15,092 million of the same period of last year, among which revenues from passenger transportation, freight transportation, railway network usage and other transportation related services, and other businesses were RMB8,058 million, RMB1,603 million, RMB5,035 million and RMB1,104 million, respectively, accounting for 51.00%, 10.15%, 31.86% and 6.99% of the total revenues, respectively. Profit from operation was RMB1,888 million, representing a year-on-year decrease of 2.38% from RMB1,934 million; consolidated profit attributable to equity holders was RMB1,274 million, representing a year-on-year decrease of 3.42% from RMB1,319 million.

#### I. Analysis of principal operations

#### 1. Changes in items of income statement and cash flow statement

		ι	Jnit: RMB thousand
Item	Current period	Last period	Change (%)
Operating revenues	15,800,677	15,091,886	4.70
Operating expenses	13,927,369	13,229,398	5.28
Finance costs	191,686	187,073	2.47
Income tax expenses	430,670	441,151	(2.38)
Cash flows from operating activities	1,883,411	2,177,673	(13.51)
Cash flows from investing activities	(1,572,961)	(2,160,895)	(27.21)
Cash flows from financing activities	(572,785)	(708,522)	(19.16)


#### 2. Revenue

#### (1) Passenger transportation

Passenger transportation, which is the most important transportation business segment of the Company, includes transportation business of Guangzhou-Shenzhen inter-city express trains, long-distance trains and Through Trains in Hong Kong. As at December 31, 2013, the Company operated a total of 229 pairs of passenger trains on a daily basis according to its train schedule, among which there were 105 pairs of Guangzhou-Shenzhen inter-city express trains (including 19.5 pairs of back up trains); 13 pairs of Hong Kong Through Trains (including 11 pairs of Canton-Kowloon Through Trains, 1 pair of Zhaoqing-Kowloon Through Trains and 1 pair of Beijing/Shanghai-Kowloon Through Trains) and 111 pairs of long-distance trains. The table below sets forth the revenues from passenger transportation and passenger delivery volumes for the period in comparison with those in the same period of last year:

	2013	2012	Year-on-year increase/ decrease (%)
Passenger transportation revenues (RMB)	8,058,291,095	7,841,090,787	2.77
— Guangzhou-Shenzhen inter-city trains	2,415,826,918	2,373,603,654	1.78
— Through Trains	498,268,100	480,223,336	3.76
<ul> <li>Long-distance trains</li> </ul>	5,144,196,077	4,987,263,797	3.15
Passenger delivery volume (persons)	90,956,805	84,598,653	7.52
<ul> <li>Guangzhou-Shenzhen inter-city trains</li> </ul>	36,979,072	35,784,133	3.34
— Through Trains	3,909,405	3,764,122	3.86
<ul> <li>Long-distance trains</li> </ul>	50,068,328	45,050,398	11.14
Revenue per passenger delivered (RMB)	N/A	N/A	_
— Guangzhou-Shenzhen inter-city trains	65.33	66.33	(1.51)
— Through Trains	127.45	127.58	(0.10)
— Long-distance trains	N/A	N/A	
Total passenger-kilometers		,	
(passenger-kilometers)	27,844,646,000	26,788,800,000	3.94
Revenue per passenger-kilometer (RMB)	0.29	0.29	

- The increase in passenger transportation revenues was mainly due to: increase in the passenger delivery volume of long-distance trains, Guangzhou-Shenzhen inter-city trains and through trains and thereby corresponding increases in the revenue.
- The increase in the passenger delivery volume was mainly due to: (a) relatively significant increase in the passenger delivery volume of long-distance trains due to the opening of Shenzhen-Shanghai South and Guangzhou-Yantai long distance trains by the Company on July 1, 2012, the opening of long-distance trains from Shenzhen East Station to various cities such as Nanning and Chengdu on December 21, 2012 and the opening of long-distance trains from Shenzhen Station to Yantai Station on July 1, 2013; (b) Guangzhou-Shenzhen inter-city trains implemented the new train schedule from December 21, 2012 that has increased the number of pairs of trains and thereby a corresponding increase in the passenger delivery volume; (c) an increase in the number of travelers selecting to travel to Hong Kong and Macau by the Canton-Kowloon Through Trains due to continuous appreciation of Renminbi and the installation of more comfortable trains of a new model from December 21, 2012 for the Canton-Kowloon Through Trains.



#### (2) Freight transportation

Freight transportation is the important transportation business segment of the Company including the freight transportation business on the Shenzhen-Guangzhou-Pingshi Railway. The table below sets forth the revenues from freight transportation and freight tonnage for the period in comparison with those in the same period of last year:

	2013	2012	Year-on-year increase/ decrease (%)
Freight transportation revenues (RMB)	1,603,288,242	1,344,113,255	19.28
<ul> <li>— Outbound freight</li> <li>— Inbound freight, including arrival and</li> </ul>	527,411,807	461,792,700	14.21
pass-through freight — Other revenues from freight	904,908,314	831,916,546	8.77
transportation	170,968,121	50,404,009	239.20
Tonnage of freight (tonnes)	59,556,405	62,671,108	(4.97)
<ul> <li>— Outbound freight</li> <li>— Inbound freight, including arrival and</li> </ul>	20,344,321	21,372,843	(4.81)
pass-through freight	39,212,084	41,298,265	(5.05)
Revenue per tonne (RMB)	26.92	21.45	25.50
— Outbound freight	25.92	21.61	19.94
<ul> <li>Inbound freight, including arrival and</li> </ul>			
pass-through freight	23.08	20.14	14.60
Total tonne-kilometers (tonne-kilometers)	13,293,833,000	14,620,500,000	(9.07)
Revenue per tonne-kilometer (RMB)	0.12	0.09	33.33

- The increase in freight transportation revenues was mainly due to: (a) the implementation of reform of freight transportation organization for railway across the PRC in June 2013 under which the Company has undertaken some of the freight transportation business and assets previously operated by the Guangzhou Branch Company of China Railway Express and the Dalang Handling Station of China Railway Container and thereby a corresponding increase in the related revenue; (b) an increase of RMB1.5 cents in the average transportation cost of railway freight transportation across the PRC from February 20, 2013.
- **The decrease in freight volume was mainly due to:** (a) sluggish market demand for bulk goods such as metal ores, non-metal ores and coal under the impact of decelerated domestic economic growth, the State's continuously increasing effort on adjusting the industry structure and other factors that led to decreases in both outbound and inbound freights volume; (b) the diversion of part of the freights of Guangzhou Port to Gaolan Port, Zhuhai upon the opening and operation of GZR.

(3) Railway network usage and other transportation related services business

Railway network usage and services provided by the Company mainly include locomotive traction, track usage, vehicle coupling, electric catenary usage and other services, and the other transportation services include provision of railway operation services, locomotive, leasing, passenger car fueling, parcel transportation and other transportation services. The table below sets forth the revenues from railway network usage and other transportation related services for the year in comparison with those of the same period of last year:

	2013	2012	Year-on-year increase/ decrease (%)
<ul> <li>Railway network usage and other transportation related services (RMB)</li> <li>(1) Railway network usage services <ul> <li>Locomotive traction</li> <li>Track usage</li> <li>Vehicle coupling</li> <li>Electric catenary usage</li> <li>Other services</li> </ul> </li> <li>(2) Other transportation services <ul> <li>Railway operation services</li> <li>Other services</li> </ul> </li> </ul>	5,034,676,388 3,326,538,415 1,557,442,954 1,032,197,626 361,993,803 156,262,695 218,641,337 1,708,137,973 1,383,904,130 324,233,843	4,890,639,998 3,474,241,302 1,549,459,970 1,059,938,819 326,567,693 337,928,100 200,346,720 1,416,398,696 1,078,244,830 338,153,866	$\begin{array}{c} 2.95 \\ (4.25) \\ 0.52 \\ (2.62) \\ 10.85 \\ (53.76) \\ 9.13 \\ 20.60 \\ 28.35 \\ (4.12) \end{array}$

• The increase in revenue from railway operation services was mainly due to: (a) an increase in the railway operation services provided by the Company due to increased train frequency of GZIR, WGPR and GSHER; (b) railway operation services newly provided to GZR and XSR by the Company during the reporting period.

(4) Other businesses


Other businesses of the Company mainly include train repair, sales of materials and supplies, on-board catering services, sale of goods, labor services, leasing, loading and unloading and other businesses related to railway transportation. In 2013, revenues from other businesses of the Company were RMB1,104 million, representing an increase of 8.70% from RMB1,016 million of the same period last year. The increase was mainly attributable to: revenue from preliminary intervention fees, on-board catering services and train maintenance from XSR newly generated.

(5) Top five customers of the Company

Unit: RMB

	Operating revenue	Percentage to operating revenue of the Company for the year (%)
GRGC and its subsidiaries	1,723,972,246	10.9
WGPR	720,656,700	4.6
GZIR	388,890,000	2.5
Chengdu Railway Bureau	308,736,454	2.0
Wuhan Railway Bureau	249,100,429	1.6
Total	3,391,355,829	21.6

During the reporting period, apart from interests held by the largest shareholder, GRGC in the above customers, GRGC and its subsidiaries and GZIR, none of the Directors, associates of the Directors or other shareholders (with a shareholding of more than 5% in the share capital of the Company as far as the Board is aware) had any interest in the above customers.



#### 3. Costs

(1) Analysis of costs

					Unit: I	RMB thousand
By industry	Item	2013	Percentage to total cost (%)	2012	Percentage to total cost (%)	Year-on- year increase/ decrease (%)
Railway business	Business tax Labor and benefits Equipment leases and service Lease of land use right Materials and supplies Repair expenses (excluding	357,824 3,932,120 4,166,329 56,000 1,587,251	2.78 30.53 32.35 0.43 12.32	340,035 3,516,589 4,022,514 54,800 1,532,559	2.77 28.68 32.80 0.45 12.50	5.23 11.82 3.58 2.19 3.57
materials and su Depreciation of fix Amortization of lea payment Social services fee Utility and office e Others Subtotal	materials and supplies) Depreciation of fixed assets Amortization of leasehold land payment Social services fees Utility and office expenses Others	501,711 1,392,010 15,001 67,990 71,525 731,055 12,878,816	3.90 10.81 0.12 0.53 0.55 5.68 100.00	696,884 1,358,527 15,001 93,090 107,216 525,806 12,263,021	5.68 11.08 0.12 0.76 0.87 4.29 100.00	(28.01) 2.46 (26.96) (33.29) 39.04 5.02
Other businesses	Labor and benefits Materials and supplies Depreciation of fixed assets Amortization of leasehold land payment	37,098 493,072 338,547 22,002 920	3.54 47.02 32.29 2.10 0.09	32,845 458,349 317,738 23,877 987	3.40 47.43 32.88 2.47 0.10	12.95 7.58 6.55 (7.85) (6.79)
Total	Utility and office expenses Subtotal	156,914 1,048,553 13,927,369	14.96 100.00 —	132,581 966,377 13,229,398	13.72 100.00 —	18.35 8.50 5.28

The increase in the costs of railway business was mainly due to: (a) increases in the number of employees providing railway operation services and the number of freight transportation employees subsequent to the reform of freight transportation organization, increases in salaries across the industry, increases in housing fund and base of social security payments, and increases in salaries and benefits expenses; (b) the opening of Shenzhen-Shanghai South and Guangzhou-Yantai long distance trains by the Company from July 1, 2012 and container and parcel transportation business newly operated subsequent to the reform of freight transportation organization, and thereby increases in expenses for railway network usage settlement and truck usage; (c) increases in the railway operation services and thereby increases in the related expenses and expenditures.

The increase in the cost of other businesses was mainly due to: (a) increases in salaries across the industry, increases in housing fund and base of social security payments, and increases in salaries and benefits expenses; (b) development of other businesses that led to increases in material and water and electricity consumption and other related expenses.

(2) Top 5 suppliers of the Company

Unit: RMB

	Procurement amount	Percentage to operating expenses of the Company for the year (%)
GRGC and its subsidiaries	3,610,168,009	25.9
China Railway Materials Commercial Corp., Guangzhou Company	484,231,527	3.5
Nanchang Railway Bureau	479,279,542	3.4
Guangzhou Power Supply Co., Ltd.	339,302,922	2.4
Wuhan Railway Bureau	308,039,397	2.2
Total	5,221,021,397	37.4

During the reporting period, apart from interests held by the largest shareholder, GRGC in the above suppliers, GRGC and its subsidiaries, none of the Directors, associates of the Directors or other shareholders (with a shareholding of more than 5% in the share capital of the Company as far as the Board is aware) had any interest in the above suppliers.

#### 4. Expenses

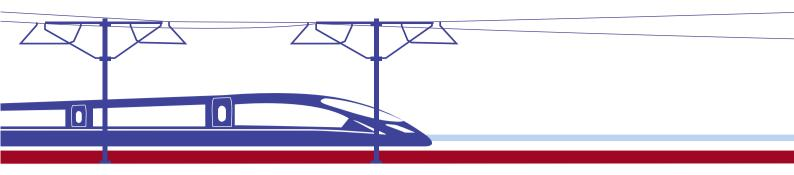
				Unit: RMB thousand
Item	2013	2012	Year-on-year increase/ decrease (%)	Major reason for the changes
Finance costs	191,686	187,073	2.47	Increase in loss arising from translation of foreign currencies
Income tax expenses	430,670	441,151	(2.38)	_

#### 5. Cash flow

In 2013, the principal capital sources of the Company were revenues generated from operating activities. The Company's capital was mainly used for operating and capital expenses, payment of taxes and dividends. The Company has sufficient cash flow and it believes it has sufficient working capital, bank loans and other capital sources to meet its operation and development needs.

Unit: RMB thousand

	2013	Y 2012	ear-on-year increase/ decrease (%)	Major reason for the changes
Net cash flows from operating activities	1,883,411	2,177,673	(13.51)	Increases in trade receivables and increases in operating expenses such as cash paid to employees.
Net cash flows from investment activities	(1,572,961)	(2,160,895)	(27.21)	Decrease in expenses for investments in fixed assets and decreases in time deposit of more than three months.
Net cash flows from financing activities	(572,785)	(708,522)	(19.16)	Decreases in cash dividend distributed during the reporting period.



#### (II) Analysis of operation by industry, product or geography

#### 1. By industry

					Unit:	RMB thousand
By industry	Revenue	Cost	Gross profit margin (%)	Year-on- year increase/ decrease in revenue (%)	Year-on- year increase/ decrease in cost (%)	Year-on- year increase/ decrease in gross profit margin (%)
Railway business Other businesses Total	14,696,255 1,104,422 15,800,677	12,878,816 1,048,553 13,927,369	12.37 5.06 11.86	4.41 8.70 4.70	5.02 8.50 5.28	(0.51) 0.17 (0.49)

#### 2. By geography

Unit: RMB thousand

Region	Operating revenue	Year-on-year increase/decrease in operating revenue (%)
PRC	15,800,677	4.70

#### (III) Analysis of assets and liabilities

#### 1. Table of analysis of assets and liabilities

Unit: RMB thousand Percentage Percentage Increase/ to total December December to total Decrease Item 31, 2013 assets (%) 31, 2012 assets (%) (%) Prepayments for fixed assets and (80.94) construction-in-progress 9,403 0.03 49,336 0.15 Trade receivables 1,554,914 4.68 1,000,025 3.04 55.49 Prepayments and other receivables 244,373 0.74 147,388 0.45 65.80 Cash and cash equivalents 412,678 1.24 675,013 2.05 (38.86)Bonds payable 3,485,473 10.60 (100.00)7,909 0.02 Employee benefits obligations 113,901 0.35 (93.06) Current portion of long-term debts 3,492,723 10.51 100.00

The decrease in prepayments for fixed assets and construction-in-progress was mainly due to: decreases in prepayment for constructions.

The increase in accounts receivable was mainly due to : increases in receivables for provision of operation service.

The increase in prepayments and other receivables was mainly due to: increases in prepayments for social insurance as at the end of the reporting period, deposits and securities.

The decrease in cash and cash equivalents was mainly due to: decreases in deposits held at call with banks.

The decrease in bonds payable and the increase in current portion of long-term debts was mainly due to: the transfer of the five-year mid-term bonds at a nominal value of RMB3,500,000,000 issued by the Company at the end of 2009 and maturing at the end of 2014 from non-current liabilities to current liabilities.

The decrease in employee benefits obligations was mainly due to: payment of termination benefits.

As at the end of the reporting period, the gearing ratio (calculated by total liabilities divided by total assets) of the Company was 19.67%.

As at the end of the reporting period, the Company had no charge on any of its assets and had not provided any guarantees, and had no entrusted deposits.

#### 2. Assets at fair value and changes in the nature of measurement for the major assets

As at the end of the reporting period, the Company had no assets at fair value and there was no change in the nature of measurement for the major assets.

#### (IV) Analysis on investment position

#### 1. General analysis on investments in external equity interests


During the reporting period, the Company had not made investment in securities such as stock, warrants or convertible bonds, and had not held or dealt in equity interests of other listed companies and non-listed financial enterprises. Details of investments on external equity interests of the Company at the end of the reporting period are set out in Notes 11 and 15 to the financial statements.

#### 2. Entrusted investment and derivatives investment on non-financial companies

During the reporting period, there was no entrusted investment or entrusted loan or derivatives investment by the Company.

#### 3. General use of raised proceeds

During the reporting period, the Company had not raised any funds and no funds raised previously have been used during the reporting period.



#### 4. Use of non-raised proceeds

During the reporting period, material investment projects of the Company using non-raised proceeds are as follows:

			Un	it: RMB thousand
Project	Amount	Progress	Investment amount for the year	Accumulated actual investment amount
Replacement with long tracks for Beijing- Guangzhou railway	258,460	64% completed	164,780	165,820

## III. THE BOARD'S DISCUSSION AND ANALYSIS ON THE FUTURE DEVELOPMENT OF THE COMPANY

#### 1. Industry development trend and competition scenario

**Industry development trend:** being the aorta of the nation's economy, an important infrastructure of the nation and a popular form of transportation, railway is of crucial importance for nation's economic and social development. As current railway development in China falls short of satiating the demand for nation's economic and social development, leading to tight demand railway passenger and freight transportation, the State Council has promulgated the Medium and Long-term Plan for Adjustment of Railway Network and the 12th Five-Year Development Plan for Integrated Transportation System in 2008 and 2012, respectively, which has opened up a new peak in the construction of railways, especially high-speed railways and inter-city railways, in China. Accordingly, it is anticipated that in a rather long time coming, the railway transportation industry will greet a new period of development opportunities with the capacity for railway passenger and freight transportation and market competitive position achieving notable enhancements as the PRC sustains continued stable growth, the State's high-speed railway network with Four East-West Lines and Four South-North Lines and numerous inter-city railways complete construction and commence operation, as well as the marketization reform of the railway industry proceeds.

**Industry competition scenario:** in the railway transportation industry which is naturally monopoly, competition within the industry has always been very low. Currently, competition mainly comes from other transportation industries such as highway, aviation and water transportation, and is expected to exist in the long run. However, as the marketization reform of the railway industry (including the reformation of the investment and financing system, the transportation management system and the pricing system) gradually deepens, the entry barrier to the industry will decrease, investors of the industry will become more diversified and the State's high-speed railway network with Four East-West Lines and Four South-North Lines and numerous inter-city railways will complete construction and commence operation, the competition structure of the railway transportation industry is expected to experience substantial changes in the future, with more intense competition not only externally from the highway, aviation and water transportation industries but also within the industry itself.

#### 2. Development strategies of the Company

Under the sound leadership scientific decision-making by the Board, the Company will capitalize the historic opportunity of extensive railway construction, proactively adapt to the policy direction of railway system reform in order to establish a steadfast foothold in the Pan Pearl River Delta, perfect and enhance its business portfolio centered on railway passenger and freight transportation and complemented by the railway-related businesses. Striving to become a top-notch railway transportation services enterprise in the PRC and actualize its development objective of scaling up and consolidating its strengths, the Company will also focus on the improvement of quality of service in the continued efforts for the advancement of management innovation, service innovation and technology innovation.

#### 3. Operating plans for 2014


At the 19th meeting of the sixth session of the Board held on March 27, 2014, the financial budget for 2014 were passed upon consideration. The Company plans to achieve passenger delivery volume of 93.50 million persons (excluding commissioned transportation), goods delivery volume of 23.60 million tonnes. To actualize the aforesaid objectives, the Company will focus on the following tasks:

(1) In respect of safe production: to intensify the management of safety risks, step up the management and education of safety risks, enhance the identification of and response to safety risks; perfect the regulation and control system of safety risks, and increase the investments in safety equipment.

(2) In respect of passenger transportation business: firstly, to enhance the operating plan of Guangzhou-Shenzhen inter-city passenger trains, to expedite the construction of Pinghu inter-city passenger transportation station, and to aggressively explore new growth points for the Guangzhou-Shenzhen inter-city passenger trains. Secondly, to fully leverage on the transportation potentials of Dongguan station and Shenzhen East station, to enhance the operating plan of long-distance trains in the Dongguan and Shenzhen regions. Thirdly, to step up the marketing and promotion efforts for the passenger transportation services of the Canton-Kowloon Through Trains in view of the ever-increasing Mainland visitors to Hong Kong. Fourthly, to persistently cater to the needs of travelers, improve the hardware of passenger transportation services, and enhance the quality of passenger transportation services.

(3) In respect of freight transportation: firstly, to comprehensively advance the reform of freight transportation organization in order to promote the expansion, logisticization and marketization of a fully open and demand-oriented freight business. Secondly, to uphold freight transportation at unified price, to persist in eradication of surcharges, to strictly deal with non-compliant charges. Thirdly, to pinpoint the emerging freight transportation markets and to enhance the competitiveness of the railway on the high added-value freight transportation market.

(4) In respect of diversified operation: to study the development concept, measures and methods for the railway asset operation in depth, to proactively advance the integrated development and utilization of railway lands and other assets. To regulate the tendering process of diversified resources, to press forward diversified operation development of Dongguan station and Shenzhen station from a high starting point, to aggressively explore the test-points of contracted operations for diversified assets such as the train service and residential building of Shenzhen East station.



(5) In respect of financial management: to strengthen budget management, and to reasonably arrange budgeting expenses in stringent adherence to the principle of 'weighting the importance and urgency, all-round coordinating, highlighting the key points, balancing income and expense' on the prerequisite of ensuring the safety of transportation and quality of service. To fortify cost control, to regulate procurement activities, to effectively lower the procurement expenses of the Company, and to reduce the general and non-production expenses. To study the spirit of the supplementary document of 'operation reform and expansion' in depth, to step up price management, license management and contract management, to regulate tax-related actions, and to reduce tax-related risks.

#### 4. Future capital demand

Currently, the Company has not investment projects of significant amount under way, and possesses adequate liquidity to maintain existing businesses. In 2014, apart from daily operating expense, the five-year mid-term bonds at a nominal value of RMB3,500,000,000 and bearing interests at a fixed rate of 4.79% per annum issued by the Company at the end of 2009 shall mature, and the Company has planned for capital investment projects of approximately RMB1,450 million, which will be funded by its own accumulated funds from daily operating revenues. For details of capital commitments and operation commitments of the Company as at the end of the reporting period, please read note 38 to the financial statements.

#### 5. Potential risks

(1) Risks of operating environment: as the main supplier for the Shenzhen-Guangzhou-Pingshi railway transportation business, the passenger and freight transportation service of the Company mainly draws businesses from Guangdong and Hong Kong. The economic development and growth of these places pose direct influences on the development of the Company's passenger and freight transportation business. Any slowdown in the economy growth of Guangdong and Hong Kong will lead to insufficient market demand for the transportation service of the Company and thereby affect the passenger and freight transportation business of the Company.

(2) Risks of market competition: the passenger and freight transportation service of the Company competes with other modes of transportation such as highways, water transportation and aviation. In many aspects including price, convenience, running frequency, quality of service and safety, the Company competes with vehicle transportation companies, shipping companies and airlines. Furthermore, with the opening of numerous high-speed passenger special railway lines in China and the gradual maturity of the rail transportation network in the Pearl River Delta, there is notable changes in the competition related to passenger and freight transportation in areas covered by the Company's passenger and freight transportation service, which brings along relatively high risks to the Company's existing passenger and freight transportation business.

(3) Risks of fluctuations and adjustments in transportation price: transportation price is one of the chief factors affecting the operating revenue of the Company. Any adjustments in the railway transportation price policy or any discrepancy between the implemented price with the expected price under the transportation price policy caused by market and other reasons will create risks to the operation of the Company.

(4) Financial risks: operating activities of the Company may be exposed to foreign exchange risks, interest rate risks, credit risks, liquidity risks and other risks, which are set out in Note 3 to the financial statements, and the Company has not used any financial instruments to hedge these risks.

(5) Risks of natural disasters: compared to other forms of transportation, railway transportation is less affected by natural disasters. However, serious natural disasters such as widespread and sustained rain, snow and cold temperature and floods pose relatively serious threats to railway transportation and bring relatively significant risks to the operation of the Company.


#### IV. DURING THE REPORTING PERIOD, THERE WAS NO CHANGE IN THE COMPANY'S ACCOUNTING POLICIES, ACCOUNTING ESTIMATES, AUDIT METHODS AND RECTIFICATION OF MATERIAL ACCOUNTING ERRORS OF PREVIOUS ACCOUNTING PERIODS.

# V. PLANS FOR PROFITS DISTRIBUTION OR COMMON RESERVE CAPITALIZATION

#### (1) Formulation, implementation, adjustment of cash dividend distribution policy

Pursuant to the related requirements of the 'Notice on Further Implementing Issues concerning Cash Dividends Distribution of Listed Companies' by CSRC and SSRB, in order to further perfect the Company's cash dividend distribution policy, regulate the decision-making mechanisms and procedures concerning its distribution plan, protect the interests of its investors, and improve the transparency of the work of cash dividend distribution, the Company amended provisions related to profit distribution in the Articles in 2012. The amended Articles clearly stipulate the standards, percentages and related decision-making procedures for cash dividend distribution by the Company, the detailed conditions, decision-making procedures and mechanisms for adjustments to the profit distribution policy by the Company, which will provide systematic guarantee of the due diligence of the Independent Directors and the full expression of the minority shareholders.

Since its listing in 1996, the Company has consistently adhered to a sustained and stable profit distribution policy, emphasized on reasonable return to investors, and at the same time strived for the sustainable development of the Company. During the reporting period, the Company implemented the profit distribution plan for 2012 and distributed a cash dividend of RMB0.08 (tax inclusive) per 10 shares to all shareholders of the Company, totaling RMB566,682,960 on the basis of the total share capital at the end of 2012.



### (2) Profit distribution plan or budget of the Company for the past three years (including the reporting period)

			Un	it: RMB thousand
Year of distribution	Amount of dividend per 10 shares (incl. tax)	Amount of cash dividend (incl. tax)	Net profit for the year of distribution (*)	Percentage to net profit (%)
2013 2012 2011	0.80 0.80 1.00	566,683 566,683 708,354	1,273,841 1,318,938 1,804,107	44.49 42.97 39.26

\* represents the consolidated profit attributable to the shareholders audited in accordance with the International Financial Reporting Standards.

Explanation of the profit distribution plan 2013: the Board recommended the payment of a final cash dividend for 2013 of RMB0.08 per share (including tax) to the shareholders of the Company, based on the total share capital of 7,083,537,000 shares as at December 31, 2013, totaling RMB566,682,960. The above proposal is subject to approval at the 2013 annual general meeting to be held on May 29, 2014.

Holders of A Shares are reminded to timely and carefully read the announcement to be issued by the Company on distribution of dividends for 2013 which contains details of the distribution of the final dividends for 2013.

Holders of H Shares are reminded to timely and carefully read the notice of the 2013 annual general meeting and the announcement of poll results of the 2013 annual general meeting to be issued by the Company on April 10, 2014 and May 29, 2014, respectively, which contain details of the distribution of the final dividends for 2013.

To the best knowledge of the Company, as at the date of publication of this annual report, there were no any arrangements of shareholders waiving or agreeing to waive the proposed distribution of final dividend for 2013.

#### VI. ACTIVE FULFILLMENT OF SOCIAL RESPONSIBILITY

During the reporting period, the Company did not have significant environment protection or other significant social safety issues. For Details of the fulfillment of social responsibilities in the areas of transportation safety, environmental protection and social welfare by the Company in the reporting period, please read the Social Responsibility Report 2013 disclosed on the website of SSE (http://www.sse.com.cn), the website of SEHK (http://www.hkexnews.hk) and the website of the Company (http://www.gsrc.com).

#### VII. OTHER DISCLOSURES

#### 1. Taxation

Details of income tax applicable to the Company during the reporting period are set out in Note 32 to the financial statements.

#### 2. Interest Capitalized

During the reporting period, no interest was capitalized in the fixed assets or construction-in-progress of the Company.

#### 3. Properties and Fixed Assets

During the reporting period, all properties held by the Company were all for the purpose of development, and their percentage ratio (as defined by Rule 14.04(9) of the Listing Rules) did not exceed 5%. Movements in the fixed assets held by the Company during the reporting period are set out in Note 6 to the financial statements.

#### 4. Undistributed Profit


Details of movements in the undistributed profit of the Company during the reporting period are set out in the Statements of Changes in Equity.

#### **5. Statutory Surplus Reserve**

Details of movements in the statutory surplus reserve of the Company during the reporting period are set out in the Statements of Changes in Equity and Note 22 to the financial statements.

#### 6. Subsidiaries

Details of the principal subsidiaries of the Company as at the end of the reporting period are set out in Note 10 to the financial statements.



### 7. Material investments held, material acquisitions and disposals of subsidiaries and associates, and future plans of material investments or acquisition of capital assets

Except as disclosed in this annual report, during the reporting period, the Company had no material investment held, and had not carried out any material acquisition or disposal of subsidiaries and associates. During the reporting period, the Company had no definite plan for material investment or acquisition of capital assets.

#### 8. Contingent liabilities

During the reporting period, the Company had no contingent liability.

#### 9. Fixed Interest Rate

During the reporting period, apart from the five-year mid-term bonds at a nominal value of RMB3,500,000,000 and bearing interests at a fixed rate of 4.79% per annum issued by the Company at the end of 2009, there was no other loans bearing fixed interest rates.

#### **10.** Laws and Regulations

During the reporting period, the Company has complied with all relevant laws and regulations that have significant impact on the Company.

#### 11. Persons of Significant Relationship with the Company

Save as disclosed in this annual report, the Company has no other relationship with its employees, customers and suppliers apart from the relationship of employees, customers and suppliers, and there was no person who had a significant impact on the business of the Company.

#### 12. Assessment of Property Interests or Tangible Assets

During the reporting period, the Company has not valued its property interests or other tangible assets in accordance with Chapter 5 of the Listing Rules.

#### **13. Management Contracts**

During the reporting period, the Company has not entered into any contract containing the following term: the counterparty of the contract undertakes the management and administration of the whole or any substantial part of any business of the Company pursuant to the contract; and the contract was not a service contract entered into with any Director or full-time employee of the Company.

#### **14. Loans to Entities**

During the reporting period, the Company has not provided any loan to any entity.

**Chapter 5** 

### **Matters of Importance**

# I. MATERIAL LITIGATION, ARBITRATION AND MATTERS DOUBTFUL TO THE GENERAL MEDIA

The Company was not involved in any material litigation, arbitration or any matters doubtful to public media in the reporting period.

# II. APPROPRIATION OF FUND AND PROGRESS OF DEBT CLEARANCE DURING THE REPORTING PERIOD


During the reporting period, there was no non-operational appropriation of the Company's fund by its controlling shareholders and their related parties.

# III. BANKRUPTCY AND RESTRUCTURING AND SUSPENSION OF LISTING OR TERMINATION OF LISTING

During the reporting period, the Company had no matters in relation to bankruptcy, restructuring and no incidents of suspension of listing or termination of listing.

#### IV. TRANSACTIONS OF ASSETS AND MERGERS OF ENTERPRISES

During the reporting period, apart from transactions of assets involved in the business combination as set out in Note 39 to the financial statements, the Company had no other significant transactions of assets or mergers of enterprises.



### V. MATERIAL CONNECTED TRANSACTIONS

#### 1. Connected transactions related to daily operations

Unit: RMB thousand

Party involved in connection transaction	Relationship	Type of connected transaction	Content of connected transaction	Pricing principle	Amount of connected transaction
GRGC and its subsidiaries	Largest shareholder and its subsidiaries	Provision of services	Train services	Determined based on negotiation between the contracting parties with reference to full cost principle or based on a pricing scheme set by the former MOR	367,745
GRGC and its subsidiaries	Largest shareholder and its subsidiaries	Provision of services	Railway network usage fees settled through CRC	Determined based on a pricing scheme set by the former MOR	1,255,572
GRGC and its subsidiaries	Largest shareholder and its subsidiaries	Provision of services	Railway operation services	Levied based on contract prices determined based on cost plus a profit margin and agreed between both parties	76,480
GRGC and its subsidiaries	Largest shareholder and its subsidiaries	Sale of goods	Sale of materials and supplies	Determined based on negotiation between the contracting parties with reference to full cost principle	24,174
GRGC and its subsidiaries	Largest shareholder and its subsidiaries	Receipt of services	Train services	Determined based on negotiation between the contracting parties with reference to full cost principle or based on a pricing scheme set by the former MOR	665,189
GRGC and its subsidiaries	Largest shareholder and its subsidiaries	Receipt of services	Railway network usage fees settled through the CRC	Determined based on a pricing scheme set by the former MOR	1,564,499
GRGC	Largest shareholder	Receipt of services	Land lease service	Determined with reference to the contract between the both parties	56,000
GEDC and YCR	Subsidiaries of largest shareholder	Receipt of services	Consolidated transportation services	Levied based on contract prices determined based on cost plus a profit margin and agreed between both parties	67,990
GRGC and its subsidiaries	Largest shareholder and its subsidiaries	Receipt of services	Maintenance and repair services	Determined based on negotiation between the contracting parties with reference to full cost principle	346,831
GRGC and its subsidiaries	Largest shareholder and its subsidiaries	Purchase of goods	Purchase of materials and supplies	Levied based on contract prices determined based on purchase amount plus a management fee ranging from 0.3% to 5%	666,771
GRGC and its subsidiaries	Largest shareholder and its subsidiaries	Receipt of services	Project construction services	Determined by the budget under the national railway engineering quota	229,999
Other		Receipt of services			12,889

#### Explanation regarding the daily continuing connected transactions:

The conditional leasing agreement entered into by the Company and GRGC on November 15, 2004 became effective on January 1, 2007, pursuant to which, the land use right for the Guangzhou-Pingshi Railway line was leased to the Company by GRCG for a leasing term of 20 years. It has been agreed by the two parties that the annual land rent should not exceed RMB74 million. In 2013, the Company paid a rent of RMB56 million to GRGC.

On October 27, 2010, the Company entered into a conditional comprehensive service framework agreement regarding a continuous connected transaction ("Comprehensive Service Framework Agreement") with GRGC and agreed the annual caps of the continuing connected transaction for each of the three financial years ended December 31, 2013. On December 21, 2010, the Company convened 2010 Extraordinary General Meeting, during which shareholders approved the Comprehensive Services Framework Agreement and confirmed the annual caps of the connected transaction for 2011 to 2013. During the reporting period, the amount of connected transactions between the Company and GRGC did not exceed the cap approved at the Extraordinary General Meeting.

On October 18, 2013, the Company entered into a conditional comprehensive service framework agreement regarding a continuous connected transaction ("Comprehensive Service Framework Agreement") with GRGC and agreed the annual caps of the continuing connected transaction for each of the three financial years ending December 31, 2016. On December 19, 2013, the Company convened 2013 Extraordinary General Meeting, during which shareholders approved the Comprehensive Services Framework Agreement and the annual caps of the connected transaction for 2014 to 2016.

As railway transportation business is conducted on an inseparable network of rail lines, the Company must use the rail lines under the control of GRGC or its subsidiaries for the dispatching of part of its passengers or freight. Thus, the mutual provision of repair or other services is necessary between the Company and GRGC and its subsidiaries. The regular connected transactions occurring between the Company and GRGC and its subsidiaries are determined on the basis of fairness and reasonableness and are priced with reference to market price, industrial guidance price or at cost plus a mark-up. These transactions are strictly subject to timely disclosure and approval of independent shareholders as required by relative regulatory rules, thus safeguarding the Company's interests by the greatest extent.

#### 2. Contracts entered into with the largest shareholder and its subsidiaries


Except as disclosed in this annual report, none of the Company or its subsidiaries had entered into other material contracts with the largest shareholder or its subsidiaries.

#### 3. Connected transactions related to acquisition or disposal of assets

During the reporting period, the Company had no connected transactions related to acquisition or disposal of assets.

#### 4. Material connected transactions related to joint external investment

During the reporting period, the Company had no material connected transaction related to joint external investment.



#### 5. Connected transactions due to factors including partial restructuring

During the period, the Company had no connected transaction due to factors including partial restructuring, characteristics of the industry, national policies or mergers and acquisitions.

#### 6. Other material connected transactions

Except as disclosed in this annual report, during the reporting period, the Company had no other material connected transaction.

#### 7. Related claim and debt

			Unit:	thousand RMB		
Related party	Relationship	Fund pro Opening balance	ovided to relate Addition	ed party Closing balance		
Shenzhen Pinghu Qun Yi Railway Store Loading and Unloading Company Limited	Subsidiary of the Company	9,080	_	9,080		
Guangzhou Tiecheng Enterprise Company Limited	Associate of the Company	14,060	240	14,300		
Other entities/companies Total	Associate of the Company	30 23,170	(20) 220	10 23,390		
Addition to fund provided to the largest shareholder and its						
Balance of fund provided to the lar subsidiaries by the Company	2			_		
Impact of the related claim and de and financial position of the Com		-	mpact on the op al position of the	-		

#### 8. Confirmation of connected transactions by independent Directors

The independent non-executive Directors of the Company confirmed that the connected transactions entered into by the Company during the reporting period were entered into in the ordinary and usual course of its business and conducted on normal commercial terms, in accordance with the relevant agreement governing them on terms that are fair and reasonable and in the interests of the Company and its shareholders as a whole, and had not exceeded the caps disclosed in the previous announcements.

In respect of each continuing connected transaction disclosed in Note 40 to the financial statements prepared in accordance with IFRS, the Company confirms that it is within the definition of "continuing connected transaction" under Chapter 14A of the Listing rules, and it has complied with the disclosure requirements in accordance with Chapter 14A of the Listing Rules.

Details of the other related party transactions entered by the Company during the year ended the end of reporting period are set out in Note 40 to the financial statements prepared in accordance with IFRS. These transactions do not constitute connected transactions under the Listing Rules.

#### 9. Confirmation of connected transactions by the auditor

For the purpose of Rule 14A.38 of the Listing Rules, the auditors of the Company have carried out procedures on the above connected transactions for the year ended the end of the reporting period as disclosed in this annual report in accordance with the Hong Kong Standard on Assurance Engagements 3000 'Assurance Engagement Other Than Audits or Reviews of Historical Financial Information' and with reference to Practice Note 740 'Auditor's Letter on Continuing Connected Transactions under the Hong Kong Listing Rules' issued by the Hong Kong Institute of Certified Public Accountants and reported that, in respect of the above connected transactions:

(1) nothing has come to our attention that causes us to believe that the disclosed continuing connected transactions had not been approved by the Board;

(2) for transactions involving the provision of goods or services by the Group, nothing has come to our attention that causes us to believe that such transactions were not, in all material respects, in accordance with the pricing policies of the Company;

(3) nothing has come to our attention that causes us to believe that such transactions were not entered into, in all material respects, in accordance with the terms of agreements governing such transactions;

(4) with respect to the aggregate amount of each of the continuing connected transactions, nothing has come to our attention that causes us to believe that the value of such continuing connected transactions have exceeded the maximum aggregate annual caps disclosed in the previous announcements.

#### VI. MATERIAL CONTRACTS AND THE IMPLEMENTATION

#### 1. Trust, contracted businesses and leasing affairs

During the reporting period, the Company did not engage in any trust, contracted businesses and leasing affairs which contribute over 10% (including 10%) of the Company's total profit for the year.

#### 2. Guarantees or financial assistances

During the reporting period, the Company did not have any guarantee or provide any financial assistance.

#### 3. Pledges

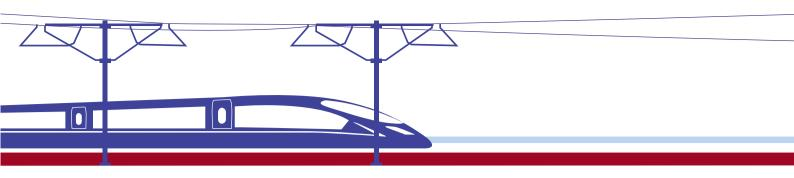
During the reporting period, the largest shareholder of the Company and its de facto controller have not pledged the interests in all or part of the shares of the Company held as support for the Company's indebtedness, guarantees or other liabilities.

#### 4. Loan agreements

During the reporting period, the Company and its subsidiaries have not entered into any loan agreements.

#### 5. Other material contracts

During the reporting period, save as disclosed in this annual report, the Company did not enter into any other material contracts.



#### VII. FULFILLMENT OF COMMITMENTS

During the reporting period, GRGC, the largest shareholder of the Company, fulfilled the following commitments:

1. GRGC and any of its subsidiaries will not engage, directly or indirectly, by any means, in any business activities that may compete with the railway transportation and related businesses of the Company within the service territory of the Company. After the acquisition of the transportation operational assets and businesses of Guangzhou-Pingshi Railway, GRGC and any of its subsidiaries will not compete with the Company within the service territory of the Company either.

2. GRGC will reduce the number of connected transactions as much as practicable in its operation relations with the Company. For necessary connected transactions, GRGC will perform these connected transactions on the basis of openness, justice and fairness without abusing its position as the largest shareholder and behaving in a manner that is detrimental to the interests of the Company.

During the reporting period, the above-mentioned commitments were fulfilled properly and no breach of any commitment occurred.

#### VIII. ENGAGEMENT AND DISMISSAL OF ACCOUNTING FIRMS

		Unit: RMB thousand
Any change in accounting firm engaged	Nil (the Company h years)	ad no change in auditors during the past three
Domestic auditor	Name Remuneration Term of engagement	PricewaterhouseCoopers Zhong Tian LLP 1,850 6
International auditor	Name Remuneration Term of engagement	PricewaterhouseCoopers 5,930
Auditor for internal control	Name Remuneration	PricewaterhouseCoopers Zhong Tian LLP 300
Financial adviser	Name Remuneration	Deloitte Touche Tohmatsu 1,000

#### IX. PUNISHMENT ON THE COMPANY, ITS DIRECTORS, SUPERVISORS, SENIOR MANAGEMENT, SHAREHOLDERS, DE FACTO CONTROLLER, PURCHASER AND THE RECTIFICATION THEREOF

During the reporting period, none of the Company, its Directors, Supervisors, senior management, shareholders with a shareholding of more than 5%, de facto controller and purchaser was subject to any punishment by administrative institutions, judicial authorities, CSRC and relevant stock exchanges.

#### X. EXPLANATION OF OTHER MATERIAL EVENTS

Save as disclosed in this annual report, there was no other material event during the reporting period.

### **Chapter 6**

# Changes in Share Capital and Particulars of Shareholders

### I. PARTICULARS OF CHANGES IN SHARE CAPITAL

#### 1. Changes in share capital

	-				Unit: share
	Before this change		Increase/ Decrease during	After this change	
	Number	Percentage (%)	the reporting period (+,-)	Number	Percentage (%)
I. Shares with selling restrictions	_	_	_	_	_
II. Shares without selling restrictions 1. Renminbi-denominated	7,083,537,000	100.00	—	7,083,537,000	100.00
ordinary shares	5,652,237,000	79.79	_	5,652,237,000	79.79
2. Overseas listed foreign shares	1,431,300,000	20.21	_	1,431,300,000	20.21
III. Total number of shares	7,083,537,000	100.00	_	7,083,537,000	100.00

#### 2. Changes in shares with selling restrictions

As at the end of the reporting period, the Company had no shares with selling restrictions.

#### II. PARTICULARS OF SECURITIES ISSUE AND LISTING

1. The Company had not issued any securities for the 3 years prior to the end of the reporting period.


2. During the reporting period, there was no change in the total number of shares and structure of shareholder, asset and liability of the Company as a result of bonus issue, increase in share capital, placing, allotment of new shares or other reasons.

3. The Company had not issued shares to any of its employees.

#### III. PARTICULARS OF SHAREHOLDERS AND DE FACTO CONTROLLERS

#### **1.** Number of shareholders

Number of shareholders as at the end of the reporting period (Number)	347,021 (A shares: 346,570; H shares: 451)
Number of shareholders as at the end of the fifth trading day before the date of disclosure of the annual report (Number)	347,484 (A shares: 347,032; H shares: 452)



#### 2. Particulars of the shareholding of the top ten shareholders

					Unit: share
	Partic	culars of the share	-	top ten shareh	olders
Name of shareholder (Full name)	Number of shares held at the end of the period	Percentage (%)	Number of shares with selling restriction held	Number of shares in pledge or frozen	Nature of shareholder
Guangzhou Railway (Group) Company	2,629,451,300	37.12	_	None	State-owned legal
HKSCC NOMINEES LIMITED (Note)	1,395,948,831	19.71	_	Unknown	person Foreign-funded shareholder
New China Life Insurance Company Ltd. – Bonus – Group Bonus – 018L – FH001Hu	59,628,725	0.84	-	Unknown	Other
Taiyuan Iron & Steel (Group) Company Limited	50,776,147	0.72	-	Unknown	State-owned legal person
Agricultural Bank of China – Franklin Templeton Flex Cap Market Value Equity Securities Investment Fund	43,113,500	0.61	_	Unknown	Other
China Pacific Life Insurance Company Limited – Bonus – Personal Bonus	31,249,603	0.44	_	Unknown	Other
Industrial and Commercial Bank of China – China Universal Growth Focus Equity Securities Investment Fund	26,999,867	0.38	_	Unknown	Other
Industrial Bank Company Limited – Xingquan Trend Investment Mixed Securities Investment Fund	24,999,899	0.35	_	Unknown	Other
YALE UNIVERSITY	20,482,813	0.29	_	Unknown	Foreign-funded shareholder
China Galaxy Securities Company Limited – Client Credit Trading Guarantee Security Account	19,847,482	0.28	_	Unknown	Other

		holding of the top ten ho ut selling restrictions	lders of shares
Name of shareholder (Full name)	Number of shares without selling restrictions held	Class and number	of shares
Guangzhou Railway (Group) Company HKSCC NOMINEES LIMITED (Note)	2,629,451,300 1,395,948,831	Class A shares H shares	Number 2,629,451,300 1,395,948,831
New China Life Insurance Company Ltd. – Bonus – Group Bonus – 018L – FH001Hu	59,628,725	A shares	59,628,725
Taiyuan Iron & Steel (Group) Company Limited Agricultural Bank of China – Franklin Templeton Flex Cap Market Value Equity Securities Investment Fund	50,776,147 43,113,500	A shares A shares	50,776,147 43,113,500
China Pacific Life Insurance Company Limited – Bonus – Personal Bonus	31,249,603	A shares	31,249,603
Industrial and Commercial Bank of China – China Universal Growth Focus Equity Securities Investment Fund	26,999,867	A shares	26,999,867
Industrial Bank Company Limited – Xingquan Trend Investment Mixed Securities Investment Fund	24,999,899	A shares	24,999,899
YALE UNIVERSITY China Galaxy Securities Company Limited – Client Credit Trading	20,482,813 19,847,482	A shares A shares	20,482,813 19,847,482
Guarantee Security Account Statement regarding connected relationship or concerted action of the above shareholders	The Company is unaware whet concerted as defined in Measur		

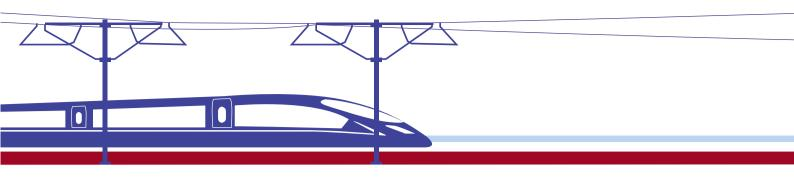
Companies.

Note: HKSCC NOMINEES LIMITED represents 香港中央結算(代理人)有限公司, which held 1,395,948,831 H shares of the Company, representing 97.53% of the H shares in issue of the Company. These H shares were held on behalf of various clients respectively.

3. So far as the Directors, Supervisors and senior management of the Company are aware, at the end of the reporting period, the following persons, other than Directors, Supervisors and senior management of the Company, held interests and short positions in the shares and underlying shares of the Company as recorded in the register required to be kept under Section 336 of Part XV of the SFO (Chapter 571 of the Laws of Hong Kong) as follows:

					Unit: share
Name of shareholder	Class of shares	Number of shares held	Capacity	Percentage of issued share capital of the same class (%)	Percentage of total share capital (%)
Guangzhou Railway (Group) Company FIL Limited The Bank of New York Mellon Corporation	A shares H shares H shares	2,629,451,300(L) 185,844,000(L) 79,230,299(L) 57,903,149(P)	Beneficial owner Investment manager Interests of controlled company Approved lending agent	46.52(L) 12.98(L) 5.54(L) 4.05(P)	37.12(L) 2.62(L) 1.12(L) 0.82(P)

Note: The letter 'L' denotes a long position; 'S' denotes a short position; and 'P' denotes the lending pool.



#### 4. Information on the largest shareholder and its de facto controller

#### (1) Information on the largest shareholder

At the end of the reporting period, the largest shareholder of the Company is GRGC.

Name	Legal Representative	Date of Incorporation	Organization code	Registered capital	Unit: RMB ten thousand Principal operations
GRGC	Li Wenxin	December 5, 1992	19034882-4	6,512,704	Organization and management of railway passenger and freight transportation, technologies and other industrial development etc.

#### (2) Changes in the largest shareholder and its de facto controller

On March 14, 2013, the de facto controller of GRGC, namely the former Ministry of Railways of the People's Republic of China (the "former MOR"), was dissolved in accordance with the proposal in relation to the institutional reform and functional transformation of the State Council and the 'Reply of the State Council to Issues concerning the Establishment of China Railway Corporation' (the "Reply"). In accordance with the Reply, the former MOR's administrative functions were transferred to the Ministry of Transport and its subordinate body, the newly established State Railway Administration, whereas its commercial functions were transferred to CRC. GRGC was a railway corporation directly under the former MOR, and its interests would be transferred to the CRC (the "Transfer"). Upon completion of the Transfer, the de facto controller of the largest shareholder of the Company would be changed to CRC. Currently, the Company is in the course of ascertaining the progress of the Transfer and will make further disclosure concerning the progress in the due course. On April 24, 2013, the Company has issued the 'Announcement on Change of De Facto Controller of the Largest Shareholder' on the website of SSE (http://www.sse.com.cn) and the 'Announcement on Change of De Facto Controller of the Largest Shareholder of the Largest Shareholder of the Company due to Transformation of Ministry of Railways' on the HKExnews website of SEHK (http://www.hkexnews.hk).

### (3) Chart on the property rights and controlling relationship amongst the Company and the largest shareholder and its de facto controller after the above Transfer is completed



#### 5. Other corporate shareholders with a shareholding of 10% or above

As at the end of the reporting period, apart from the aforesaid largest shareholder, there was no other corporate shareholder with a shareholding of 10% or above in the Company (except for HKSCC NOMINEES LIMITED).

#### 6. Public float

As of the end of the reporting period, the public float of the Company was in compliance with the requirements of the relevant rules on the sufficiency of public float.

#### 7. Duplication

During the reporting period, there was no duplication between the interests of any Director, senior executive or other person.

## IV. REPURCHASE, SALE OR REDEMPTION OF THE LISTED SHARES OF THE COMPANY

As of the end of the reporting period, there was no repurchase, sale or redemption by the Company, or any of its subsidiaries, of the listed shares of the Company.

#### V. PRE-EMPTIVE RIGHT


Under the Articles of the Company and the PRC Laws, there is no pre-emptive right, which requires the Company to offer new shares to its existing shareholders on a pro rata basis.

#### VI. TRANSACTIONS INVOLVING ITS OWN SECURITIES


As at the end of the reporting period, none of the Company and its subsidiaries has issued or granted any convertible securities, options, warrants or other similar rights, and redeemable securities and share option schemes.


#### VII. TAX DEDUCTION FOR HOLDERS OF LISTED SECURITIES

As at the end of the reporting period, holders of listed securities of the Company were not entitled to obtain any relief from taxation by reason of their holding of such securities pursuant to the laws of the PRC.








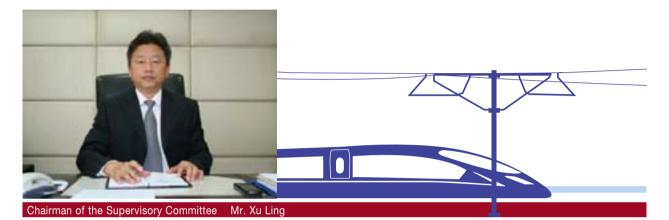






### Chapter 7


# Directors, Supervisors, Senior Management and Employees



#### I. CHANGES IN SHAREHOLDINGS AND REMUNERATIONS OF DIRECTORS, SUPERVISORS AND SENIOR MANAGEMENT (CURRENT AND RESIGNED DURING THE REPORTING PERIOD)

Name	Position	Gender	Month and year of birth	Beginning of engagement period	End of engagement period	Total remuneration received from the Company (RMB ten thousand)	Total remuneration payable received from shareholders (RMB ten thousand)
Li Wenxin	Chairman Non-executive Director	Male	April 1963	January 31, 2012 November 10, 2011	See note (1)	-	32.4
Shen Yi	Executive Director General manager	Male	April 1955	June 2, 2011 October 10, 2008	January 30, 2012 See note (1) Current	33.4	-
Sun Jing Yu Zhiming	Non-executive Director Non-executive Director	Male Male	July 1965 April 1959	May 22, 2012 June 2, 2011	See note (1) See note (1)	-	25.9 25.9
Li Liang	Non-executive Director	Male	June 1960	June 2, 2011	See note (1)	-	25.9
Luo Qing	Executive Director	Male Male	September 1964 September 1953	June 2, 2011	See note (1)	28.9	-
Lo Mun Lam Liu Xueheng	Independent non-executive Director Independent non-executive Director	Male	April 1973	June 2, 2011 June 2, 2011	See note (1) See note (1)	13.4 13.4	-
Liu Feiming	Independent non-executive Director	Female	May 1969	June 2, 2011	See note (1)	11.2	
Xu Ling	Chairman of the Supervisory Committee	Male	January 1956	June 2, 2011	See note (1)	-	27.5
Chen Shaohong	Supervisor	Male	January 1967	June 2, 2011	See note (1)	-	30.5
Shen Jiancong Li Zhiming	Supervisor Supervisor	Male Male	September 1968 May 1961	June 2, 2011 June 2, 2011	See note (1) See note (1)	-	26.0 24.0
Chen Jianping	Supervisor representing employees	Male	November 1966	June 2, 2011	The date on which the resolution for election of the new supervisor representing employees by all members of the labor union of the	-	26.0
					Company		
Xu Huiliang	Supervisor representing employees	Male	April 1963	June 2, 2011	The date on which the resolution for election of the new supervisor representing employees by all members of the labor union of the	24.0	-
					members of the labor union of the Company		
Mu Anyun	Deputy general manager	Male	June 1960	February 23, 2009	Current	29.2	-
Guo Xiangdong	Deputy general manager Secretary of the Board	Male	November 1965	December 28, 2010 January 6, 2004	Current Current	28.9	-
Tang Xiangdong	Chief accountant	Male	September 1968	December 19, 2008	Current	28.6	-
Total	-	-	-		-	211.0	218.2





#### Note:

(1) The end of engagement period set out in the above table is the earlier of June 1, 2014 and the date on which the resolution for election of the new Board (or Supervisory Committee) is passed at the 2013 annual general meeting.
 (2) During the reporting period, none of the Directors, Supervisors or senior management has held or dealt in the shares of the Company, or has held the Company's share option or has been granted any shares with selling restrictions.

### Biographies of the past five years of the current Directors, Supervisors and senior management of the Company

**Li Wenxin**, born in April 1963 , joined the Company in November 2011 and is the Chairman of the Company. He is a postgraduate with a master degree, a senior engineer and an associate researcher. He has worked at the Science Research Institute of the Ministry of Railways, Guangzhou Railway Bureau, GRGC, Qingzang Railway Company, transportation command center of the MOR, and Transportation Bureau of the MOR before 2007. From January 2007 to August 2009, he served as secretary of party committee and deputy dean of Railway Science Research Institute. He served as chief of diversified operation development center of MOR from September 2009 to May 2011. From June 2011 to November 2011, he has served as deputy chairman of the board of directors, general manager and deputy secretary of party committee of GRGC. Since December 2011, he has served as chairman of the board, general manager and deputy secretary of party committee of GRGC. Currently, Mr. Li is also the chairman of the board of Guangmeishan Railway Co., Ltd., Guangdong Sanmao Railway Co., Ltd., Guanghai Railway Co., Ltd. and Shichang Railway Co., Ltd..


**Shen Yi**, born in April 1955, joined the Company in October 2008 and is an executive Director and general manager of the Company. Mr. Shen graduated from the Northern Jiaotong University (now, Beijing Jiaotong University) and holds a bachelor's degree in railway transportation. Mr. Shen has more than 30 years of experience in railway transportation management and has served at different railway stations and sections, Railway Sub-bureaus and Railway Bureaus. He was general manager of Hong Kong Qiwen Trade Company Limited, Guangmeishan Railway Company Limited and Huaihua Railway Company of GRGC successively. Before joining the Company in October 2008, he was the general manager of Shichang Railway Company Limited.

**Sun Jing**, born in July 1965, joined the Company in May 2012 and is a non-executive Director of the Company. He is a graduate with a bachelor degree, an engineering master degree holder and also a senior engineer. Before June 2004, Mr. Sun has successively worked at the northern locomotive section of Zhengzhou Sub-bureau of Zhengzhou Railway Bureau, locomotive department of Zhengzhou Railway Bureau and Yueshan locomotive section of Zhengzhou Sub-bureau of Zhengzhou Sub-bureau of Zhengzhou Sub-bureau of Zhengzhou Sub-bureau. From June 2004 to March 2007, he has served as division chief of locomotive department of Zhengzhou Railway Bureau. He was an assistant to the director of Zhengzhou Railway Bureau from April 2007. He has been served as deputy general manager of GRGC since May 2007. Mr. Sun is now a director of Guangzhou Electric Locomotive Co., Ltd..

**Yu Zhiming**, born in April 1959, joined the Company in June 2008, now as a non-executive Director of the Company. Mr. Yu is a graduate with a bachelor degree, obtained a master degree of engineering and is a senior accountant. He has many years of experience in the financial field. Before April 2008, he has successively served as director of the Sub-division of Finance of Wuhan Railway Sub-bureau of Zhengzhou Railway Bureau, the director of the finance department of Wuhan Railway Bureau, director of capital settlement center of Wuhan Railway Bureau, and the standing vice-director of capital settlement center of MOR. Since April 2008, he has been chief accountant of GRGC. Currently, Mr. Yu is also the chairman of the board of China Railway (HK) Holdings Ltd, chairman of the supervisory committee of Yuehai Railway Company Limited, Guangdong Guangzhou–Zhuhai Inter-city Railway Traffic Co., Ltd., MaoZhan Railway Company Limited and Guangdong Pearl River Delta Inter-city Railway Traffic Co., Ltd.. Mr. Yu is the director of Guangmeishan Railway Company Limited, Guangdong Sanmao Railway Company Limited, Shichang Railway Company Limited, Hukun Passenger Railway Line (Hunan) Co., Ltd., Hainan Eastern Ring Railway Company Limited, Ganshao Railway Company Limited, China Railway Container Transportation Limited, China Railway Special Goods Transportation Limited and Huai Shao Heng Railway Co., Ltd. and a supervisor of Guangzhou–Zhuhai Railway Company Limited.

**Li Liang**, born in June 1960, joined the Company in June 2009 and is a non-executive Director of the Company. He is a graduate of university specialty education and is an engineer. Before December 2006, he has been section chief of Anyang engineering section and Xinxiang engineering section of Xinxiang Railway Sub-bureau of Zhengzhou Railway Bureau, deputy-director of Zhengzhou Railway Sub-bureau of Zhengzhou Railway Bureau, deputy-director of Zhengzhou Railway Bureau, deputy-director of Wuhan Railway Sub-bureau of Zhengzhou Railway Bureau, deputy-director of Wuhan Railway Sub-bureau of GRGC from December 2006 to March 2012. Since April 2012, he has been standing deputy general manager of Guangdong Pearl River Delta Inter-city Railway Traffic Co., Ltd..

**Luo Qing**, born in September 1964, joined the Company in December 2008 and is an executive Director of the Company. Mr. Luo graduated from the Correspondence College of the Party School of CPC, majoring in economic management, master postgraduate and is a political engineer. Before April 2006, he had served as sportsman, coach and secretary-general of Guangdong Physical Culture and Sports Team, labor union of Guangzhou Railway Sub-bureau of Guangzhou Railway Bureau, labor union of YangCheng Railway Company of GRGC, Locomotive Sports Association of YangCheng Railway Company of GRGC. Between April 2006 and October 2008, he was the chief of the organization department of trade union of GRGC. From November 2008 to April 2010, he served as the chairman of the trade union of the Company. Since May 2010, he has been the deputy secretary of the party and working committee and secretary of the discipline inspection and working commission of the Company and also the chairman of the trade union of the Company.




**Lo Mun Lam**, born in September 1953, joined the Company in June 2011 and is an independent nonexecutive Director of the Company. Mr. Lo graduated from University of Wisconsin-Madison and obtained a L.L.M. degree from the University of Hong Kong and a J.D. degree from the University of California. Mr. Lo is a chartered accountant of U.K. and Canada and a member of the International Bar Association. He is a licensed with the HKSFC as a responsible officer for Type 6 regulated activity (advising on corporate finance). Mr. Lo has served as a director and strategy consultant of multinational financial corporations and emerging international corporations and the chairman and independent non-executive director of Luk Fook Holdings (International) Limited, and is currently an executive director and co-managing partner of AsiaVest Partners Limited, and an independent non-executive director and chairman of audit committee of China Datang Corporation Renewable Power Co., Ltd.. Currently, he is in charge of an investment and corporate financing consulting entity which has offices in London and Hong Kong. He concurrently serves as an independent non-executive director of Luk Fook Holdings (International) Limited, vice chairman and nonexecutive director of Asian Capital Resources (Holdings) Limited, and an independent non-executive director of Shanghai Zendai Property Limited (all these companies are listed in Hong Kong).

**Liu Xueheng**, born in April 1973, joined the Company in June 2011 and is an independent non-executive Director of the Company. Mr. Liu obtained an MBA degree from Cambridge University in the UK in 1999. Mr. Liu has served as a senior assistant manager of DBS Bank, Hong Kong since 2000, an executive director of Partners Capital International Limited since 2002, an executive director of Vision Finance Group Limited since June 2006 and an executive director of Beijing Properties (Holdings) Limited since January 2011 which is listed in Hong Kong.

**Liu Feiming**, born in May 1969, joined the Company in June 2011 and is an independent non-executive Director of the Company. Ms. Liu graduated from Hefei Industrial University in 1989, majoring in management engineering. Ms. Liu obtained a master's degree in economics from Nankai University in July 1997 and a doctor's degree in international economics from Nankai University in July 2007. From August 1989 to February 1994, she worked in the business administrative office of Anhui Huainan Chemistry Industrial Company. She served as finance manager of Hengxing Electronic Science (Shenzhen) Co., Ltd. since March 1994, finance manager of China Motion Telecom Group Limited since May 1996 and vice president of China Motion Telecom International Limited since October 2002. She has been a director and finance president of Shangkai Group (Shenzhen) Limited Company since April 2004.

**Xu Ling**, born in January 1956, joined the Company in June 2010 and is the Chairman of the Supervisory Committee of the Company. He graduated with a bachelor degree and is a senior political engineer. Mr. Xu Ling joined the railway industry in 1977 and has more than 30 years of experience in railway transportation management. He served as the vice-secretary of the Party Committee of Guangzhou Railway Bureau, general party branch secretary of Guangzhou Railway Material Factory of Guangzhou Railway Bureau, chairman of the Trade Union of departments directly under GRGC, vice secretary of the Disciplinary Committee and head of the Supervisory Department of GRGC. Mr. Xu served as the secretary of the party committee in the Huaihua Railway Office of GRGC; director and secretary of the Party Work Committee in the Huaihua Railway Office of GRGC; director and secretary of the Party Work Committee in the Changsha Railway Office of GRGC. From March 2010 to September 2013, he has been serving as the vice-secretary of the Party Work Committee and the secretary of the disciplinary committee of GRGC, and as the secretary of the Party Work Committee and vice chairman of GRGC since October 2013. Currently, Mr. Xu also serves as the chairman of Guangdong Guangzhu Intercity Rail Transportation Company Limited, the Chairman of supervisory committee of Guangzhou–Zhuhai Railway Company Limited.

Chen Shaohong, born in January 1967, joined the Company in June 2008 and is a supervisor of the Company. Mr. Chen holds a bachelor degree and is an economist. Mr. Chen has been engaged in the research and practice of enterprise management for a long time. Before April 2006, he has been vicesection chief and section chief of mechanism reform section of corporate management office, vice-director of corporate management office and vice-director of corporate management and legal affairs department of GRGC. From April 2006 to May 2008, he served as director of corporate management and legal affairs department of GRGC. Since June 2008, Mr. Chen has been vice-chief economist and director of corporate and legal affairs department of GRGC. Mr. Chen is also the chairman of supervisory committee of Shichang Railway Company Limited, Hukun Passenger Railway Line (Hunan) Co., Ltd. and Hainan Railway Economic and Technological Development Corporation Company; director of Guangmeishan Railway Company Limited, Guangdong Sanmao Railway Enterprise Development Company, Yuehai Railway Company Limited, Xia Shen Railway (Guangdong) Company Limited, Jingyue Railway Company Limited and Guangdong Shenmao Railway Company Limited, and the supervisor of Guangdong Sanmao Railway Company Limited, Huai Shao Heng Railway Co., Ltd., Hunan Inter-city Railway Company Limited, Guangzhou Electric Locomotive Co., Ltd., Guangdong Pearl River Delta Inter-city Railway Traffic Co., Ltd., Hainan Eastern Ring Railway Company Limited, Ganshao Railway Company Limited and China Railway Express Co., Ltd.



**Shen Jiancong**, born in September 1968, joined the Company in June 2011 and is a Supervisor of the Company. He is a graduate with a bachelor degree and an economist. Before March 2011, Mr. Shen has worked as secretary of Chinese Youth League of the Guangzhou mechanical refrigerator car depot of Guangzhou Sub-bureau of Guangzhou Railway Bureau, deputy director and director of division of personnel of GRGC, deputy director of Division of Human Resources of GRGC, concurrently as deputy director of organization department of Party Committee of GRGC, and secretary of CPC committee and vice stationmaster of Shenzhen station of the Company. He has been director of division of human resources and director of organization department of party committee of GRGC since March 2011.

**Li Zhiming**, born in May 1961, joined the Company in May 2005 and is a Supervisor of the Company. Mr. Li graduated from the Party School of CPC, is a bachelor majoring in economics and management and is an accountant. Before 1996, Mr. Li had served in various managerial positions in Hengyang Railway Subbureau of Guangzhou Railway Bureau and Changsha Railway Company of GRGC. From 1996 to March 2005, he was chief of Finance Sub-division of Changsha Railway Company of GRGC. Since April 2005, Mr. Li has been deputy chief and chief of the audit department of GRGC. Mr. Li is also the chairman of the supervisory committee of Guangzhou Tiecheng Enterprise Company Limited, chairman of the supervisory committee of Xingguangji Trade Company Limited; director of Hong Kong Qiwen Limited and Hainan Railway Economic and Technological Development Corporation; supervisor of Guangmeishan Railway Company Limited, Guangdong Sanmao Railway Company Limited, Shichang Railway Company Limited, Hukun Passenger Railway Line (Hunan) Co., Ltd., Huai Shao Heng Railway Co., Ltd., Xia Shen Railway (Guangdong) Company Limited, Ganshao Railway Company Limited, Guiyang-Guangzhou Railway Co., Ltd., Hunan — Guangzhou Railway Co., Ltd. and Jingyue Railway Company Limited.


**Chen Jianping**, born in November 1966, joined the Company in 2007 and is a Supervisor representing employees of the Company. Mr. Chen worked with the First High School of Guangzhou Railway and Locomotive Sports Association of GRGC and is working with GRGC and the Company. Mr. Chen served as the office secretary of the trade union of GRGC, director of the logistic department of the Company, deputy secretary of the party committee and concurrently the secretary of committee for disciplinary inspection of the passenger transportation business unit of the Company, deputy office manager of the Company, chairman of the trade union of the mechanized line center of GRGC. From 2007 to October 2012, he has served as the section chief of Guangzhou Passenger Transportation Division, and from November 2012 to October 2013, he has been the general manager of diversified operation and development center, deputy secretary of the party committee and director of various operation and management offices of GRGC. Since November 2013, he has been the stationmaster of Shenzhen North station and deputy secretary of the Party Work Committee of the Company.

**Xu Huiliang**, born in April 1963, joined Guangshen Railway Company (predecessor of the Company) in 1992 and is a Supervisor representing employees of the Company. Mr. Xu graduated from Southwest Jiaotong University, majoring in electronic computer technology, and is a graduate with a bachelor degree and holds a master degree in engineering and is a senior engineer. Mr. Xu has been engaged in the railway information technology industry and has developed various computer engineering projects. Mr. Xu was entitled to enjoy special subsidies awarded by the State Council in 2001. From March 2009 to October 2013, he served as the director of information technology department of the Company.

**Mu Anyun**, born in June 1960, joined the Company in February 2009 and is a deputy general manager of the Company. Mr. Mu holds a bachelor degree, an MBA degree of Macau University of Science and technology and is an economist. Mr. Mu joined the railway departments in 1981 and had served in various managerial positions in Guangzhou Railway Bureau and GRGC. From May 2000 to January 2009, he was director and deputy general manager of Guangmeishan Railway Company Limited. Since February 2009, he has been deputy general manager of the Company. Currently, Mr. Mu is also a director of Guangzhou Tiecheng Enterprise Company Limited and Shenzhen Guangshen Railway Civil Engineering Company.

**Guo Xiangdong**, born in November 1965, joined Guangshen Railway Company (predecessor of the Company) in 1991 and is the Deputy General Manager and secretary of the Board. Mr. Guo graduated from Central China Normal University and is a graduate with a bachelor degree and holds an MBA degree, and is an economist. Before January 2004, he has been deputy section chief, deputy head and head of secretariat of the Board. From January 2004 to November 2010, he has been appointed as the secretary of the Board and since December 2010, Mr. Guo has been appointed as the deputy general manager and secretary of the Board.

**Tang Xiangdong**, born in September 1968, joined Guangshen Railway Company (predecessor of the Company) in June 1990 and is Chief Accountant of the Company. Mr. Tang graduated from Jinan University majoring in business administration and is a graduate with a bachelor degree and holds an MBA degree, and is a senior accountant. Before March 2006, he has served in various professional management positions in the Labor and Capital Department, Diversified Business Department and Revenue Settlement Center of the Company. From March 2006 to November 2008, he was director of Finance Department of the Company. Since December 2008, Mr. Tang has been the chief accountant of the Company. Mr. Tang is also a director of Guangzhou Tiecheng Enterprise Company Limited and Shenzhen Guangshen Railway Civil Engineering Company.



#### II. ENGAGEMENTS OF DIRECTORS, SUPERVISORS AND SENIOR MANAGEMENT (CURRENT AND RESIGNED DURING THE REPORTING PERIOD)

#### **1. Engagements in shareholders**

Name	Name of shareholder	Position at shareholder	Beginning of engagement	End of engagement
Li Wenxin	GRGC	Chairman of the board General manager and deputy secretary of the party committee	December 2011 June 2011	Current Current
		Vice-chairman of the board	June 2011	November 2011
Sun Jing	GRGC	Deputy general manager	May 2007	Current
Yu Zhiming	GRGC	Chief accountant	April 2008	Current
Xu Ling	GRGC	Secretary of the party committee and vice- chairman of the board	October 2013	Current
		Vice secretary of the party committee and secretar of the commission for inspecting discipline	yMarch 2010	September 2013
Chen Shaohong	GRGC	Vice-chief economist	June 2008	Current
-		Director of corporate management and legal affairs department	April 2006	Current
Shen Jiancong	GRGC	Director of human resources division and organization department head of the party committee	March 2011	Current
Li Zhiming	GRGC	Chief of audit division	April 2006	Current
Chen Jianping	GRGC	General manager of diversified operation and development center, deputy secretary of the party committee and director of various operation and management office	November 2012	October 2013

#### 2. Engagements in other companies

Please refer to 'Biographies of the last five years of the current Directors, Supervisors and senior management of the Company'.

# III. REMUNERATION OF DIRECTORS, SUPERVISORS AND SENIOR MANAGEMENT

Decision-making procedure	Remuneration or allowance standards of the Directors and Supervisors of the Company should be submitted for approval at the general meeting of the Company after consideration and discussion by the Board.
Basis for determination	Determined with reference to the level of remuneration in Shenzhen, where the Company is located, the job nature of individual staff, as well as the annual objective of the Company, the completion and status of works and targets and the operating results of the Company.
Remuneration payable	During the reporting period, none of the Directors Mr. Li Wenxin, Mr. Sun Jing, Mr. Yu Zhiming and Mr. Li Liang, and the Supervisors Mr. Xu Ling, Mr. Chen Shaohong, Mr. Shen Jiancong and Mr. Li Zhiming has received remuneration from the Company. As far as the Company is aware, as at the date of disclosure of this report, the Company had no arrangements of Directors, Supervisors and senior management having waived or agreed to waive any remuneration. For details of the remuneration payable to the Directors, Supervisors and senior management and details of remuneration by level of remuneration, please see the section 'I. Changes in shareholdings and remunerations of Directors, Supervisors and senior management (current and resigned during the reporting period)' above and the relevant contents of Note 29 to the financial statements of the Company prepared in accordance with the International Financial Reporting Standards.
Actual total amount of remuneration received	During the reporting period, the Directors, Supervisors and senior management received a total remuneration in the amount of RMB4.292 million.


# IV. CHANGES IN DIRECTORS, SUPERVISORS AND SENIOR MANAGEMENT

During the reporting period, there was no change in the directors, supervisors and senior management of the Company.

# V. OTHER INFORMATION ON DIRECTORS AND SUPERVISORS AND SENIOR MANAGEMENT

#### 1. Equity interests of Directors and Supervisors

As at the end of the reporting period, there was no record of interests or short positions (including the interests and short positions which were taken or deemed to have under the provisions of the SFO) of the Directors or Supervisors of the Company in the shares, underlying shares and debentures of the Company or any associated corporation (within the meaning of the SFO) in the register required to be kept under section 352 of the SFO. The Company had not received notification of such interests or short positions from any Director or Supervisor of the Company as required to be made to the Company and the SEHK pursuant to the Model Code for Securities Transactions by Directors of Listed Companies (the 'Model Code') in Appendix 10 to the Rules Governing the Listing of Securities on The Stock Exchange of Hong Kong Limited (the 'listing rules of SEHK'). None of the Company's Directors or Supervisors or their respective spouses or children under the age of 18 was granted by the Company any right to subscribe for any shares or debentures of the Company.



Other companies in which Directors and Supervisors of the Company were directors or employees did not have interests in shares and underlying shares of the Company required to be disclosed to the Company under Sections 2 and 3 of Part XV of the SFO.

#### 2. Service contracts of Directors and Supervisors

Each of the Directors of the Company has entered into a service contract with the Company, and the Company and its subsidiaries had no director's service contract that were entered into before January 31, 2004 and were waived from complying the requirements of shareholders' approval under Rule 13.68 of the Listing Rule. None of the Directors or Supervisors has entered into any service contract with the Company which is not terminable by the Company within one year without payment of compensation (other than statutory compensation).

#### 3. Interests of Directors and Supervisors in contracts

None of the Directors or Supervisors of the Company had any direct or indirect interests in any contract or arrangement of significance subsisting during the year to which the Company or any of its subsidiaries was a party.

# VI. INFORMATION OF EMPLOYEES OF PARENT COMPANY AND MAJOR SUBSIDIARIES

#### **1.** Information of employees

	Unit: Person
Number of current employees	36,886
Number of disengaged and retired employees for whom the parent company and major subsidiaries shall be liable to expenses	160
Category of profession	Number
Transit operation personnel	15,583
Engineering personnel	4,602
Driving personnel	2,950
Public works personnel	3,911
Electricity personnel	1,473
Electricity and water supplies personnel	1,962
Building construction personnel	1,037
Various operations and other employees of subsidiaries	222
Technical and administrative personnel	4,349
Other employees	797
Total	36,886
Level of education	Number
Postgraduate or above	84
University graduate	2,301
College for professional training	7,911
Other (Secondary vocational school, high school and vocational technical school, etc.)	26,590
Total	36,886

#### 2. Remuneration policy

The Company implements salary budget management, under which an annual salary budget is formulated at the beginning of each year jointly by the budget department and labor department of the Company. Budget is first discussed and approved at the meeting of the general manager's office, and then is organized for implementation by the labor department of the Company after being considered and approved by the Board of the Company.

Salary of the Company's staff is mainly comprised of basic salary, performance-based salary and benefit plans. Basic salary includes post salaries, skill salaries and various allowances and subsidies accounted for under salaries payable as required. Performance-based salary refers to salaries calculated on the basis of economic benefits and social benefits, or piece rates calculated on the basis of workload, or performance-based salary calculated on the basis of the performance of the staff at the position. Benefit plans include various social insurance and housing funds paid as required by the relevant policies. Please refer to Note 29 to the financial statements for the total wages and benefits paid by the Company to its employees in 2013.

In the process of staff salary allocation, the Company always adheres to the principles of allocation based on labor, efficiency-orientation and fairness. It follows that allocation of staff salary is determined on the premises of macro-control, on the basis of post labor assessment, and on the foundation of staff performance assessment, which fully bring out the importance of allocation arrangement in the incentive system of the Company and motivate the staff's initiative.

#### 3. Training plan

Training of the Company mainly includes training on post standardization, adaptability and continuing education. In 2013, a total of 455,766 person-times participated in trainings, completing 100% of the annual training plan of the Company for the year.

#### 4. Employee insurance and benefits plan

Pursuant to applicable national policies and industrial regulations, the Company provides the employees with a series of insurance and benefits plan that mainly include: housing fund, retirement pension (basic medical insurance, supplemental retirement pension), medical insurance (basic medical insurance, supplemental medical insurance), work-related injury insurance and unemployment insurance.

#### 5. Retirement plan

As at the end of the reporting period, the Company has not implemented any retirement plan.

### **Corporate Governance**

# I. INFORMATION OF CORPORATE GOVERNANCE AND MANAGEMENT OF REGISTRY OF INSIDERS

#### 1. Overview of corporate governance

Since the listing of the Company in 1996, the Company has been continuously improving its corporate governance structure, perfecting the internal control and management systems, enhancing information disclosures and regulating its operation in accordance with the relevant domestic and overseas listing rules and regulatory requirements, after taking into account the actual status of affairs of the Company. General meeting, the Board and the Supervisory Committee of the Company have clearly defined powers and duties, each assuming and performing its specific responsibilities and making its own decisions in an independent, efficient and transparent manner. Currently, there is no material difference between the status quo of the Company's corporate governance structure and the regulatory documents of the regulatory authorities of the place of listing of the Company's stocks related to corporate governance of listed company.

During the reporting period, the Company further perfected the corporate governance system of the Company, and made related amendments to terms of the Management Method of Information Disclosure, the System for the Management of Inside Information and Insiders and the Management Method of Disclosure of Information on Corporate Debts and Finance Instrument in accordance with the regulatory requirements in the PRC and overseas.


Improvement of corporate governance is a long-term systematic project, which needs continuous improvement and enhancement. The Company will, as it has always had, continue to promptly update and improve its internal systems according to the relevant regulations, timely discover and solve problems, strengthen its management basis and enhance its awareness of standardized operation and level of governance to promote the regulated, healthy and sustainable development of the Company.

#### 2. Establishment and implementation of the management system for the registry of insiders

The Company has established the Management System for Inside Information and Insiders, and strictly implements the related requirements on management of inside information users of the Company to prevent the leakage of information and ensure the fairness of information disclosure. During the reporting period, after self-examination conducted by the Company, there were no situations of insiders using inside information to trade the Company's shares before the publication of material sensitive information that would affect the share price, and therefore the Company had not been the subject to any regulatory measures or administrative punishments by the regulatory authorities.

Session of meeting	Date	Name of resolution	Result of resolution	Media in which resolutions were Disclosed	Date of disclosure
Annual general meeting of 2012	May 23, 2013	The work report of the Board of Directors for 2012 the work report of the Supervisory Committee for 2012, the audited financial statements for 2012, the profits distribution proposal for 2012, the financial budget proposal for 2013, the resolution in relation to the re-appointment of domestic auditor for 2013, and the resolution in relation to the re-appointment of international auditor for 2013	Passed unanimously upon consideration	Website of SSE (www.sse.com.cn) and HKExnews website of SEHK (www.hkexnews.hk)	May 24, 2013
Extraordinary general meeting of 2013	19 December, 2013	Approval of the agreement for continuing connected transactions entered into between the Company and Guangzhou Railway (Group) Company	Passed upon consideration	Website of SSE (www.sse.com.cn) and HKExnews website of SEHK (www.hkexnews.hk)	20 December, 2013

#### **II. SUMMARY OF GENERAL MEETINGS**



## III. PERFORMANCE OF DUTIES BY DIRECTORS

## 1. Attendance at Board meetings and general meetings by Directors

				Board meeting Number of Two					General meeting		
Name	Independent Director or not	Number of meetings to attend	Number of meetings attended in person	Attendance rate	number of meetings attended by way of telecommunication	Number of meetings attended by proxy	Number of absence	Two consecutive Board meetings not attended or not	Number of attendance in person	Attendance rate	Attendance at annual general meeting or not
Li Wenxin	No	8	7	87.5%	7	1	0	No	1	50%	Yes
Shen Yi	No	8	8	100%	7	0	0	No	2	100%	Yes
Sun Jing	No	8	7	87.5%	7	1	0	No	0	N/A	No
Yu Zhiming	No	8	8	100%	7	0	0	No	2	100%	Yes
Li Liang	No	8	7	87.5%	7	1	0	No	0	N/A	No
Luo Qing	No	8	8	100%	7	0	0	No	2	100%	Yes
Lo Mun Lam	Yes	8	8	100%	7	0	0	No	2	100%	Yes
Liu Xueheng	Yes	8	7	87.5%	7	1	0	No	0	N/A	No
Liu Feiming	Yes	8	8	100%	7	0	0	No	1	50%	No

There was no incident of non-attendance in person at two consecutive Board meetings.

Number of Board meetings held during the year	8
Including: Number of on-site meetings	1
Number of meetings held by way of telecommunication	7
Number of meetings held in a mixed model	0

#### 2. Performance of duties by independent directors

#### (1) Attendance at meetings

During the reporting period, the Company has held 2 general meetings, 8 board meetings and 6 audit committee meetings. The Company has not held remuneration committee meeting. The three independent directors attended all the meetings either in person or by proxy. Please read the relevant part of 'Attendance at Board meetings and general meetings by Directors' and 'Audit committee' of this chapter for details.

#### (2) Objection to related matters of the Company


During the reporting period, no objection to the proposals raised at the meetings of the Board or other matters which were not the proposals of the Board meetings of the Company was lodged by the independent Directors.

#### (3) Recommendations for the Company and approval

During the reporting period, the Company's three independent Directors faithfully performed their responsibilities and obligations stipulated by laws, regulations, the Articles and Working Rules of Independent Directors with an attitude of responsibility towards all the shareholders. They showed solicitude for the Company's operation and compliance with laws, proactively attended Board meetings and other related meetings, carefully reviewed proposals of the meetings, made valuable suggestions and opinions on important project investments, operation and management of the Company with their professional knowledge. They also raised independent opinions, according to relevant rules and facts to their knowledge, on material affairs of the Company, such as connected transactions and the engagement of Director. During the preparation and disclosure process of the annual report, independent Directors of the Company fulfilled their duties required by the security regulatory authorities and the Annual Report Working Rules of the Audit Committee and Independent Directors. They communicated with the Company, finance and auditing firms adequately and carefully and raised useful suggestions. The independent Directors exerted their independent functions adequately and ensured the legitimate rights and interests of the shareholders, especially minority shareholders, of the Company.

Firstly, they recommended the Company to cooperate with the external auditor in relation to the auditing of the 2012 annual report in accordance with the agreed audit arrangements. The Company timely provided the accounting information and other relevant information required for the audit to ensure the audit quality of the 2012 annual report.

Secondly, they recommended the re-appointment of PricewaterhouseCoopers Zhong Tian LLP as the domestic auditor and PricewaterhouseCoopers as the international auditor of the Company for 2013. The above resolutions for the re-appointment of domestic and international auditors were passed upon consideration at the 12th meeting of the sixth session of the Board and the 2012 annual general meeting of the Company.



#### (4) On-site working and inspection

During the reporting period, the independent directors of the Company attended on-site meetings and participated in on-site inspections to understand the daily operation of the Company. They also communicated with other directors, senior management and related staff of the Company through phone and emails as detailed below:

Time	Matter	Venue	Participant
March 25 to 26, 2013	Visited the Shenzhen Railway Station, attended the 3rd meeting of audit committee and the 12th meeting of the sixth session of the Board of 2013	Shenzhen Railway Statior and headquarters of th Company	
May 23, 2013	Attended the annual general meeting of 2012	Headquarters of the Company	Lo Mun Lam
December 19, 2013	Attended the extraordinary general meeting of 2013	Headquarters of the Company	Lo Mun Lam and Liu Feming

#### (5) Expression of independent opinions

During the reporting period, the independent directors of the Company expressed independent opinions as follows:

Time	Meeting	Matter	Type of opinion
March 26, 2013	The 12th meeting of the sixth session of the Board	Explanation and independent opinion on the external guarantees of the Company	During the reporting period, the Company had no external guarantees
October 18, 2013	The 18th meeting of the sixth session of the Board	Consideration and approval of the resolution on the agreement for the continuing connected transactions entered into between the Company and GRGC	Agreed to the ordinary continuing connected transactions between the Company and GRGC during 2014 to 2016. Details were proposed for discussion at the Board meetings
December 19, 2013	Extraordinary general meeting of 2013	Consideration and approval of the resolution on the agreement for the continuing connected transactions entered into between the Company and GRGC	The terms of the agreement, the continuing connected transactions and proposed annual caps were fair and reasonable to the independent shareholders and were in the interests of the Company and shareholders as a whole

IV. SPECIAL COMMITTEES UNDER THE BOARD HAD NOT MADE IMPORTANT OPINIONS AND SUGGESTIONS IN THE PERFORMANCE OF THEIR DUTIES DURING THE REPORTING PERIOD.

V. THE SUPERVISORY COMMITTEE OF THE COMPANY HAD NO OBJECTION TO THE MATTERS OF SUPERVISION DURING THE REPORTING PERIOD.

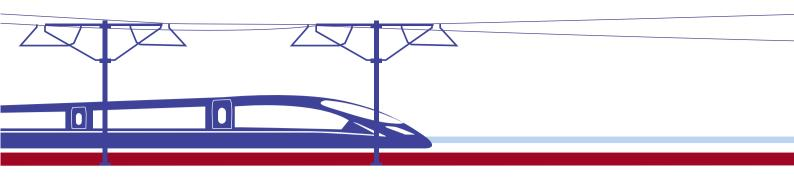
### VI. EXPLANATION OF THE COMPANY'S INDEPENDENCE FROM THE LARGEST SHAREHOLDER, AUTONOMY IN OPERATION AND SOLUTION FOR PEER COMPETITION

During the reporting period, the Company maintained autonomy in operation and finance, and maintained independence from the largest shareholder, GRGC, in such respects as business, staff, assets, organization and finance.

During the reporting period, there was no peer competition due to factors including partial restructuring, characteristics of the industry, national policies or mergers and acquisitions for the Company. The Company's largest shareholder, GRGC, also committed to avoid peer competition and minimize connected transactions. Details of the related commitments and their implementation are set out in the chapter 'Matters of Importance' of this annual report.

## VII. ESTABLISHMENT AND IMPLEMENTATION OF THE COMPANY'S APPRAISAL AND INCENTIVE MECHANISM FOR SENIOR MANAGEMENT

To strengthen the incentive and restriction of senior management, motivate the senior management to enhance their management capability and level, and to review and evaluate the work and performance of the individual senior management, the Company implements the objective responsibility assessment mechanism on senior management, under which the Board and the senior management of the Company and its subsidiaries enter into target assessment responsibility letters at the beginning of every year in relation to indicators including passenger and freight transportation volume, revenues from transportation, safety, costs, profit and management, etc.. After the assessment period, the Company realizes its incentive commitments on an individual basis based on the completion of targets and tasks by individual senior management and their assessment results.



## VIII. CORPORATE GOVERNANCE REPORT

#### 1. Compliance with the Corporate Governance Code

During the reporting period, apart from the provision of the Corporate Governance Code on the establishment of a nomination committee, as far as the Company and its Directors are aware, the Company has complied with the relevant code provisions set out in the Corporate Governance Code in Appendix 14 to the Listing Rules of the SEHK.

As at the end of the reporting period, the Board of the Company decided not to set up a nomination committee after prudent consideration of the policy environment and background of the industry to which the Company belongs as well as the corporate governance structure over a long time. According to the requirements of the Articles and the Procedures for Shareholders to Propose a Person for Election as Director, upon expiration of the term of a Director or there is a vacancy for Director, shareholders individually or collectively holding three percent or above of the issued shares of the Company may nominate a candidate for non-independent Director by way of written proposal to the Company; shareholders individually or collectively holding one percent or above of the issued shares of the Company may nominate a candidate for an independent Director by way of written proposal to the Company. Directors of the Company shall be elected at general meetings for a term of office of three years. Upon expiration of his term, Director shall be entitled to be re-elected.

## **2.** Securities transactions by Directors, Supervisors and senior management and Interests on competitive business

The Company has adopted the Model Code for Securities Transactions by Directors of Listed Issuers (the 'Model Code') as set out in Appendix 10 to the Listing Rules of the SEHK and the Administrative Rules on Shares Held by the Directors, Supervisors and Senior Management Officers of Listed Companies and the Changes Thereof (Zheng Jian Gong Si Zi [2007] No. 56) of CSRC as its own code of conduct regarding securities transactions of the Directors. The Company formulated the Administrative Rules on Shares Held by the Directors, Supervisors and Senior Management Officers of Guangshen Railway Company Limited and the Changes Thereof, which was approved at the 22nd meeting of the fourth session of the Board.

After making specific enquiries with all the Directors, Supervisors and senior management, the Company confirms that during the reporting period, all the Directors, Supervisors and senior management have complied with the required standard set out in the above-mentioned code, rules and regulations and system requirements.

After making specific enquiries with all the executive Directors, non-executive Directors and Supervisors, the Company confirms that during the reporting period, none of the Directors, non-executive Directors and Supervisors has held any interests in businesses that compete or may compete with the businesses of the Company directly or indirectly.

#### 3. Board

The Board leads the Company in a responsible attitude and effective manner. The Board is responsible for devising and reviewing the Company's development strategies and planning, reviewing and approving the annual budget and business plans, recommending the dividend proposal, ensuring the implementation of effective internal control system and supervising the performance of the management in accordance with the Articles, the rules of procedure of the general meetings and the rules of procedure of the Board meetings.

The management of the Company is led by the general manager, who is responsible for the daily operation of the Company. The general manager supervises the daily business operations, development planning and implementation under the assistance of the deputy general manager, and is liable for all businesses of the Company to the Board.

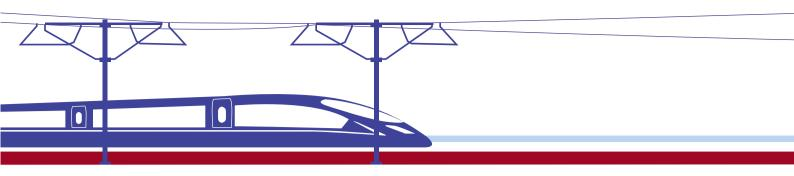
The Board comprises nine members, including three independent non-executive Directors. Members of the Board are diversified as reflecting their having different cultural and education background and extensive experience in various industries, possessing the appropriate qualifications related to the businesses of the Company, ranging from 40 to 60 in age, and therefore are able to provide recommendations to the management from multiple angles with diversified modes of thinking. The names, biographical details and occupations of the Directors are set out in the relevant part of the chapter 'Directors, Supervisors, Senior Management and Employees' of this annual report.

The Company provides information on business development of the Company to all the Directors, including statements of various forms, documents and minutes of meetings. The independent Directors timely obtain in-depth knowledge of operating situation of the Company through hearing reports of the management of the Company regarding production and operation and on-the-spot investigation. The Company undertakes to provide independent non-executive Directors with working conditions necessary for the performance of duties. The secretary to the Board actively assists independent Directors in performing their duties and other relevant persons of the Company cooperate with the independent Directors in their work performance of their duties. The fees required for the engagement of intermediaries and discharge of other duties by the independent directors shall be borne by the Company so that independent directors can effectively perform their duties.

During the reporting period, the Board held 8 meetings, which were the 11th to 18th meetings of the sixth session of the Board. For details of the attendance of the Directors at the Board meetings, please read the relevant parts of 'Performance of Duties by Directors' of this chapter.

There is no financial, business, family or other material or connected relationship between members of the Board and between the Chairman of the Board and the general manager.

The Board has established the audit committee and the remuneration committee to supervise relevant affairs of the Company. Each committee has specific responsibilities, reports to and gives advice to the Board on a regular basis.



#### 4. Chairman of the Board and general manager

Mr. Li Wenxin and Mr. Shen Yi are the Chairman of the Board and the General Manager of the Company, respectively. The Chairman of the Board is responsible for the leadership and effective running of the Board and ensuring that all key and appropriate issues are discussed by the Board in a timely manner. The Company does not have a chief executive officer and the relevant duties of a chief executive officer (including the implementation of annual business plan and investment proposal of the Company and decision-making on production, operation and management, etc.) are performed by the general manager of the Company.

## **5.** Tenure of non-executive Directors and independence confirmation of independent non-executive Directors

For the tenure of the existing non-executive Directors of the Company, please refer to the relevant part of the section 'Directors, Supervisors, Senior Management and Employees' of this annual report.

The Company has received annual confirmation letters for this year from Mr. Lo Mun Lam, Mr. Liu Xueheng and Ms. Liu Feiming, independent non-executive Directors, in respect of their independence pursuant to Rule 3.13 of the listing rules of the SEHK. The Company concurs with their independence.

#### 6. Remuneration committee and remuneration of Directors

Members of the remuneration committee are appointed by the Board. It consists of three independent non-executive Directors and two executive Directors, namely, Mr. Lo Mun Lam (chairman of remuneration committee), Mr. Liu Xueheng, Ms. Liu Feiming, Mr. Li Wenxin and Mr. Shen Yi.

According to the requirements of the Working Rules of the Remuneration Committee of the Company, the principal duties of the remuneration committee include reviewing and making recommendations to the Board for the remuneration packages for the Directors and the Supervisors of the Company. The remuneration policy of the Company seeks to provide, in accordance with the Company's business development strategy, reasonable remuneration to attract and retain high caliber executives. The remuneration committee shall obtain the benchmark information from internal and external sources in relation to market remuneration standard, packages offered in the industry and consider the overall performance of the Company when determining the Directors' and the Supervisors' emoluments and recommending the Directors' and the Supervisors' emoluments to the Board. The remuneration committee is provided with adequate resources from the Company to perform its duties.

During the reporting period, the remuneration committee of the Company did not convene any meeting.

At the annual general meeting of 2010 held by the Company on June 2, 2011, it was considered and approved that the remuneration of each of domestic independent non-executive Directors was RMB100,000 per year and the remuneration of each of overseas independent non-executive Directors was HKD150,000 per year. For details of remuneration of Directors during 2013, please refer to the relevant parts of the section 'Directors, Supervisors, Senior management and Employees' of this annual report.

#### 7. Audit committee

Members of the audit committee are appointed by the Board. It consists of three independent non-executive Directors, namely, Mr. Lo Mun Lam (chairman of audit committee), Mr. Liu Xueheng and Ms. Liu Feiming. They possess appropriate academic and professional qualifications or related financial management expertise. The secretary to the Board of the Company, Mr. Guo Xiangdong is the secretary of the audit committee.


According to the requirements of the Working Rules of the Audit Committee of the Company, the principal duties of the audit committee include but are not limited to reviewing the financial performance of the Company and its subsidiaries, confirming the nature and scope of audit as well as supervising the establishment of the internal control and compliance with the relevant laws and regulations. It shall also discuss matters raised by the internal auditors, external auditors and regulatory authorities to ensure that appropriate recommendations are implemented. The audit committee has been provided with adequate resources to perform its duties.

During the reporting period, the audit committee held 6 meetings to examine, review and supervise the Company's internal control performance related to financial reporting, review the Company's financial statements and auditing results of the auditors, and recommend the appointment of external auditors to the Board.

Attendance of each member of the audit committee is set out as below:

Name of member	Number of meetings to be attended	Number of meetings attended	Attendance rate
Lo Mun Lam	6	6	100%
Liu Xueheng	6	5	83.33%
Liu Feiming	6	6	100%

The Audit Committee discussed with external auditors on the audit plan of the annual report and urged the external auditors to submit the auditing report timely. The Audit Committee reviewed the Company's financial and accounting statements before external auditors commenced their work and made suggestions in written form. When the external auditor's made initial opinion, the Audit Committee reviewed the statements and made written suggestions again. The Company's 2013 quarterly financial statements, 2013 interim financial statements, and 2013 annual financial statements and results announcements have been reviewed by the Audit Committee.



#### 8. Auditors remuneration and related professional fee

The Company has appointed PricewaterhouseCoopers Zhong Tian LLP as its domestic auditor and PricewaterhouseCoopers as its international auditor for 2013. As at the end of the reporting period, the Company's domestic auditor has served for a consecutive term of 6 years and its international auditor has served for a consecutive term of 11 years. The rotation of persons in charge of auditing affairs and endorsing CPA is in compliance with the Requirements on the Regular Rotation of the Endorsing Accountants for Securities and Futures Auditing Services of the CSRC and the Ministry of Finance of the PRC.

During the reporting period, the Company paid a remuneration of RMB2.15 million (including RMB300,000 as audit fee for internal control) and RMB5.93 million to PricewaterhouseCoopers Zhong Tian LLP and PricewaterhouseCoopers for their annual auditing services of 2013 respectively. In addition, the Company paid a fee of RMB430,000 to PricewaterhouseCoopers Consultants (ShenZhen) Limited for its non-audit service.

#### 9. Training of Directors and company secretary

The Company places high importance on the continuing training of the Directors, Supervisors and senior management. Each Director receives materials on training of directors upon joining the Board, which contains guide on conduct and other important matters related to governance. Apart from this, we encourage all Directors to participate in related training courses and document the training record of the Directors. The deputy general manager and Secretary to the Board of the Company, Mr. Guo Xiangdong also participated in a series of business training activities organized by the SSE, the SEHK and The Hong Kong Institute of Chartered Secretaries respectively, and has taken part in not less than 15 hours of related professional training.

#### **10.** Shareholders' rights

In accordance with the requirements of the Articles, two or more shareholders holding in aggregate 10% or more of the shares carrying the right to vote at the proposed general meeting shall have the right, by delivery of one or more written requests signed in counterparts through mail or electronic mail to the Board or the company secretary to require an extraordinary general meeting or a class meeting to be called by the Board for the business specified in such request. The Board shall as soon as possible proceed to convene the extraordinary general meeting or a class meeting after receiving such request; shareholder or shareholders individually or collectively holding 3% or more of the shares carrying the right to vote at the proposed general meeting shall have the right, by delivery of one or more written requests signed in counterparts through mail or electronic mail to the Board or the company secretary to require the proposal set forth in the written request to be considered at the proposed general meeting.

Shareholders shall attend the general meetings to raise questions or opinions in relation to the results, operation, strategies and/or management of the Company. The chairman or deputy chairman of the Board, appropriate management and administrative personnel and the external auditors shall attend the general meetings to answer questions from the shareholders. Each general meeting shall make reasonable arrangements for a questioning session for the shareholders.

Shareholders may raise enquiries to the Board based on the contact information provided by the Company and make proposals at the general meetings. For contact information, please read 'Chapter 2 – Company Profile' of this annual report.

#### 11. Investor relationship

The secretary to the Board of the Company is in charge of information disclosure and investor relationship of the Company. The Company has formulated Working Rules of Secretary to the Board, Management Method of Information Disclosure and Management System for Investor Relationship. The Company has strictly fulfilled the obligation of information disclosure and commenced management of investor relationship in accordance with the relevant requirements. Investors may raise enquiries to the secretariat to the Board by mail or electronic mail. The Company shall reply to the relevant enquiries as soon as practicable.

#### 12. Accountability and auditing

The Directors of the Company acknowledge their responsibility for preparing the accounts and supervising the preparation of the accounts for each financial period, so that the accounts can truly and fairly reflect the business position, results and cash flow of the Company during the period. During the preparation of the accounts for the year ended December 31, 2013, the Directors adopted and consistently applied appropriate accounting policies, made scrupulous judgments and estimates, and prepared the accounts on a going concern basis.

The Company announced its annual and interim reports in a timely manner within the limits of 4 months and 2 months, respectively after the end of the relevant period in accordance with the Listing Rules of the SEHK. The Company also announced its annual, interim and quarter results timely in accordance with the Rules for the Listing of Stocks of SSE.

The responsibility statements of the Directors and the auditors as to the preparation of the financial statements of the Company are set out in the auditors' report.

#### 13. Material change in the Articles of Association

During the reporting period, there was no material change in the Articles of Association of the Company.

## **Internal Control**

# I. STATEMENT OF THE BOARD ON THE RESPONSIBILITY OF INTERNAL CONTROL AND ESTABLISHMENT OF INTERNAL CONTROL SYSTEM

The Board is responsible for the establishment and maintenance of adequate internal control system related to financial reporting. The objective of internal control system related to financial reporting is to ensure the trueness, accuracy and completeness of the information contained in the financial statements, and to avoid the risk of material incorrect disclosure. As there are intrinsic limitations of internal control, reasonable assurance can only be made in respect of the above objective.

Since 2006, the Company has started to commence the establishment and assessment of the efficacy of internal control related to financial reporting in accordance with the requirements of the United States Sarbanes-Oxley Act of 2002. Since 2011, the Company has started to consistently implement the Basic Regulations on Enterprise Internal Control and Implementation Guidelines for Enterprise Internal Control jointly promulgated by five departments of the PRC, and has formed an internal control system that centers around the different departments and units under the group companies and encompasses finance management, information disclosure, budget management, fund management, contract management, project management and preparation of financial reports. The Company has basically built up an internal control system that strings up decision-making, implementation and supervision, an equalizing system that separates different positions, and a management regulation and workflow that adapts to the operation characteristics of the Company to form a relatively comprehensive assessment system for internal control, which is under continuously monitor of the Company for its effective operation.

During the reporting period, the Board has complied with the relevant domestic and overseas requirements and carried out assessment of the internal control related to financial reporting and considered it as valid on December 31, 2013 (reference date). For details of the assessment report, please read the Report on Internal Control 2013 disclosed on the website of SSE (http://www.sse.com.cn), the HKExnews website of SEHK (http://www.hkexnews.hk) and the website of the Company (http://www.gsrc.com).

## II. AUDIT REPORT ON INTERNAL CONTROL

PricewaterhouseCoopers Zhong Tian LLP has assessed the efficacy of the internal control system related to financial reporting by the Board, and has also published unqualified audit report this matter. For details of the audit report, please read the Audit Report of Internal Control disclosed on the website of SSE (http:// www.sse.com.cn), the HKExnews website of SEHK (http://www.hkexnews.hk) and the website of the Company (http://www.gsrc.com).

### III. ESTABLISHMENT AND IMPLEMENTATION OF THE INVESTIGATION SYSTEM OF RESPONSIBILITIES FOR MATERIAL ERRORS IN DISCLOSURE OF ANNUAL REPORT INFORMATION

In order to ensure the authenticity, veracity, timeliness and integrality of the Company's annual report information disclosure and to improve the quality and transparency of the Company's annual report information disclosure, the Company formulated the Investigation System of Responsibilities for Material Errors in Disclosure of Annual Report Information as required by CSRC, the SSE and SSRB. This system clearly stipulates the definition, content, scope, recognition criteria and accountability measures of material errors in disclosure of annual report information. The Company will implement this system strictly to avoid material errors in disclosure of annual report information and ensure the trueness, accuracy and completeness of annual report information.

During the reporting period, there was no correction of material accounting mistakes, supplement of material omissions or modification of operating results forenotice.

## **Chapter 10**

## **Financial Statements**

## INDEPENDENT AUDITOR'S REPORT



羅兵咸永道

#### To the shareholders of Guangshen Railway Company Limited

(incorporated in the People's Republic of China with limited liability)

We have audited the consolidated financial statements of Guangshen Railway Company Limited ("the Company") and its subsidiaries (together, the "Group") set out on pages 81 to 179, which comprise the consolidated and company balance sheets as at 31 December 2013, and the consolidated comprehensive income statement, the consolidated statement of changes in equity and the consolidated cash flow statement for the year then ended, and a summary of significant accounting policies and other explanatory information.

## DIRECTORS' RESPONSIBILITY FOR THE CONSOLIDATED FINANCIAL STATEMENTS

The directors of the Company are responsible for the preparation of consolidated financial statements that give a true and fair view in accordance with International Financial Reporting Standards and the disclosure requirements of the Hong Kong Companies Ordinance, and for such internal control as the directors determine is necessary to enable the preparation of consolidated financial statements that are free from material misstatement, whether due to fraud or error.

## AUDITOR'S RESPONSIBILITY

Our responsibility is to express an opinion on these consolidated financial statements based on our audit. We conducted our audit in accordance with International Standards on Auditing. Those standards require that we comply with ethical requirements and plan and perform the audit to obtain reasonable assurance about whether the consolidated financial statements are free from material misstatement.

PricewaterhouseCoopers, 22/F Prince's Building, Central, Hong Kong T: +852 2289 8888, F: +852 2810 9888, www.pwchk.com



## 羅兵咸永道

An audit involves performing procedures to obtain audit evidence about the amounts and disclosures in the consolidated financial statements. The procedures selected depend on the auditor's judgment, including the assessment of the risks of material misstatement of the consolidated financial statements, whether due to fraud or error. In making those risk assessments, the auditor considers internal control relevant to the entity's preparation of consolidated financial statements that give a true and fair view in order to design audit procedures that are appropriate in the circumstances, but not for the purpose of expressing an opinion on the effectiveness of the entity's internal control. An audit also includes evaluating the appropriateness of accounting policies used and the reasonableness of accounting estimates made by the directors, as well as evaluating the overall presentation of the consolidated financial statements.

We believe that the audit evidence we have obtained is sufficient and appropriate to provide a basis for our audit opinion.

### OPINION


In our opinion, the consolidated financial statements give a true and fair view of the state of affairs of the Company and of the Group as at 31 December 2013, and of the Group's profit and cash flows for the year then ended in accordance with International Financial Reporting Standards and have been properly prepared in accordance with the disclosure requirements of the Hong Kong Companies Ordinance.

### OTHER MATTERS

This report, including the opinion, has been prepared for and only for you, as a body, and for no other purpose. We do not assume responsibility towards or accept liability to any other person for the contents of this report.

**PricewaterhouseCoopers** Certified Public Accountants

Hong Kong, 27 March 2014



## CONSOLIDATED BALANCE SHEET

As at 31 December 2013 (All amounts in Renminbi thousands)

	Note	As at 31 De 2013	cember 2012	
	Note	2013	2012	
ASSETS				
Non-current assets				
Fixed assets	6	24,302,653	24,524,248	
Construction-in-progress	6 7	543,350	679,528	
Prepayments for fixed assets and			0/0/020	
construction-in-progress		9,403	49,336	
Leasehold land payments	8	657,593	528,296	
Goodwill	9	281,255	281,255	
Investments in associates	11	142,054	136,826	
Deferred tax assets	12	91,227	109,161	
Long-term prepaid expenses	13	33,528	40,120	
Available-for-sale investments	15	53,826	53,826	
Long-term receivable	16	29,588	30,863	
		26,144,477	26,433,459	
• · ·				
Current assets	17	201 0 17	427 207	
Materials and supplies	17	391,947	437,297	
Trade receivables	18	1,554,914	1,000,025	
Prepayments and other receivables	19	244,373	147,388	
Short-term deposits	20	4,483,600	4,174,000	
Cash and cash equivalents	20	412,678	675,013	
		7,087,512	6,433,723	
		7,007,512	0,755,725	
Total assets		33,231,989	32,867,182	
			, ,	
EOUITY				
Capital and reserves attributable to the Company's				
equity holders				
Share capital	21	7,083,537	7,083,537	
Share premium		11,562,777	11,564,581	
Other reserves	22	2,530,747	2,402,266	
Retained earnings		5,473,483	4,894,806	
— Proposed final dividend		566,683	566,683	
		26,650,544	25,945,190	
Non-controlling interests		43,821	50,849	
Total equity		26,694,365	25,996,039	

## CONSOLIDATED BALANCE SHEET (continued)


As At 31 December 2013 (All amounts in Renminbi thousands)

		As at 31 December		
	Note	2013	2012	
LIABILITIES Non-current liabilities				
Deferred income related to government grants Bonds payable	23 24	90,404	92,864 3,485,473	
Employee benefits obligations	25	7,909	113,901	
		98,313	3,692,238	
Current liabilities				
Trade payables	26	940,045	1,131,624	
Payables for fixed assets and construction-in-progress Dividends payable		856,837 146	915,081 15	
Income tax payable		269,981	229,271	
Accruals and other payables	27	879,579	902,914	
Current portion of bonds payable	24	3,492,723		
		6,439,311	3,178,905	
Total liabilities		6,537,624	6,871,143	
Total equity and liabilities		33,231,989	32,867,182	
Net current assets		648,201	3,254,818	
Total assets less current liabilities		26,792,678	29,688,277	

The accompanying notes form an integral part of these financial statements.

The financial statements on pages 81 to 179 were approved by the Board of Directors on 27 March 2014 and were signed on its behalf.

Li Wenxin Director Shen Yi Director



## **BALANCE SHEET**

As at 31 December 2013 (All amounts in Renminbi thousands)

		As at 31 De	
	Note	2013	2012
ASSETS			
Non-current assets			
Fixed assets	6	24,208,872	24,440,108
Construction-in-progress	7	543,350	679,528
Prepayments for fixed assets and construction-in-			0,0,010
progress		9,339	48,058
Leasehold land payments	8	629,905	497,547
Goodwill	9	281,255	281,255
Investments in subsidiaries	10	86,721	80,774
Investments in associates	11	111,075	111,075
Deferred tax assets	12	91,120	108,293
Long-term prepaid expenses	13	32,788	39,429
Available-for-sale investments	15	52,108	52,108
Long-term receivable	16	29,588	30,863
		26,076,121	26,369,038
Current assets Materials and supplies	17	384,524	429,931
Trade receivables	18	1,547,642	995,097
Prepayments and other receivables	19	290,136	196,846
Short-term deposits	20	4,480,000	4,168,000
Cash and cash equivalents	20	404,626	659,459
		7,106,928	6,449,333
Total assets		33,183,049	32,818,371
Total assets EQUITY Capital and reserves attributable to the		33,183,049	32,818,3
Company's equity holders			
Share capital	21	7,083,537	7,083,537
Share premium		11,564,462	11,564,462
Other reserves	22	2,530,747	2,402,266
Retained earnings	_	5,459,965	4,875,547
— Proposed final dividend		566,683	566,683
Total equity		26,638,711	25,925,812

## BALANCE SHEET (continued)


As at 31 December 2013 (All amounts in Renminbi thousands)

	Note	As at 31 De 2013	cember 2012
	NOLE	2013	2012
LIABILITIES			
Non-current liabilities	22	00.404	02.064
Deferred income related to government grants	23 24	90,404	92,864
Bonds payable	24 25	7 000	3,485,473
Employee benefits obligations	25	7,909	111,223
		98,313	3,689,560
Current liabilities			
Trade payables	26	917,504	1,118,544
Payables for fixed assets and construction-in-progress		856,574	914,926
Dividends payable		19	15
Income tax payable		267,577	228,279
Accruals and other payables	27	911,628	941,235
Current portion of bonds payable	24	3,492,723	· _
		6,446,025	3,202,999
Total liabilities		6,544,338	6,892,559
Total equity and liabilities		33,183,049	32,818,371
Net current assets		660,903	3,246,334
Total assets less current liabilities		26,737,024	29,615,372

The accompanying notes form an integral part of these financial statements.

The financial statements on pages 81 to 179 were approved by the Board of Directors on 27 March 2014 and were signed on its behalf.

Li Wenxin Director Shen Yi Director



## CONSOLIDATED COMPREHENSIVE INCOME STATEMENT

For the year ended 31 December 2013

(All amounts in Renminbi thousands, except for earnings per share data)

	Note	Year ended 31 2013	December 2012
<b>Revenue from Railroad Businesses</b> Passenger Freight		8,058,291 1,603,288	7,841,091 1,344,113
Railway network usage and other transportation related services		5,034,676	4,890,640
Revenue from Other Businesses		14,696,255 1,104,422	14,075,844 1,016,042
Total revenue		15,800,677	15,091,886
Operating expenses:			
Railroad Businesses Business tax Labour and benefits Equipment leases and services Land use right leases Materials and supplies Repairs and facilities maintenance costs,	29 38(b)	(357,824) (3,932,120) (4,166,329) (56,000) (1,587,251)	(340,035) (3,516,589) (4,022,514) (54,800) (1,532,559)
excluding materials and supplies Depreciation of fixed assets Amortisation of leasehold land payments Social services expenses Utility and office expenses Others		(501,711) (1,392,010) (15,001) (67,990) (71,525) (731,055)	$(696,884) \\ (1,358,527) \\ (15,001) \\ (93,090) \\ (107,216) \\ (525,806)$
		(12,878,816)	(12,263,021)
Other Businesses Business tax Labour and benefits Materials and supplies Depreciation of fixed assets Amortisation of leasehold land payments Utility and office expenses	29	(37,098) (493,072) (338,547) (22,002) (920) (156,914)	(32,845) (458,349) (317,738) (23,877) (987) (132,581)
		(1,048,553)	(966,377)
Total operating expenses		(13,927,369)	(13,229,398)
Other income and other gains — net	30	14,903	71,815
Profit from operations		1,888,211	1,934,303
Finance costs Share of results of associates	31 11	(191,686) 5,228	(187,073) 10,906
Profit before income tax		1,701,753	1,758,136
Income tax expense	32	(430,670)	(441,151)
Profit for the year		1,271,083	1,316,985


## CONSOLIDATED COMPREHENSIVE INCOME STATEMENT (continued)

For the year ended 31 December 2013 (All amounts in Renminbi thousands, except for earnings per share data)

	Note	Year ended 31 2013	December 2012
Profit for the year		1,271,083	1,316,985
Other comprehensive income		_	_
Total comprehensive income for the year, net of tax		1,271,083	1,316,985
Profit attributable to: Equity holders of the Company Non-controlling interests		1,273,841 (2,758)	1,318,938 (1,953)
		1,271,083	1,316,985
<b>Total comprehensive income attributable to:</b> Equity holders of the Company Non-controlling interests		1,273,841 (2,758)	1,318,938 (1,953)
		1,271,083	1,316,985
Earnings per share for profit attributable to the equity holders of the Company during the year — Basic	34	RMB0.18	RMB0.19
— Diluted	34	RMB0.18	RMB0.19
The accompanying notes form an integral part of these fir	nancial staten	nents.	
	Noto	2013	2012

	Note	2013	2012
Dividends	35	566,683	566,683

Li Wenxin	Shen Yi
Director	Director



## CONSOLIDATED STATEMENTS OF CHANGES IN EQUITY For the year ended 31 December 2013

(All amounts in Renminbi thousands)

	Attributable to equity holders of the Company								
	Share capital (Note 21)	Share premium	Statutory surplus reserve (Note 22)	Discretionary surplus reserve (Note 22)	Other reserve (Note 22)	Retained earnings	Total	Non- controlling interests	Total equity
Balance at 1 January 2012	7,083,537	11,564,581	1,965,036	304,059	-	4,417,393	25,334,606	52,802	25,387,408
Total comprehensive income	_	_	_	_	_	1,318,938	1,318,938	(1,953)	1,316,985
Profit for the year Other comprehensive income	-		-			1,318,938	1,318,938	(1,953)	1,316,985
Special reserve-Safety Production Fund <i>(Note 22)</i>	_	-	_	_	-	-	_	-	-
Appropriation Utilisation	-	-	-	-	134,265 (134,265)	(134,265) 134,265	-	-	-
Appropriations from retained earnings <i>(Note 22)</i> Dividends relating to 2011		-	133,171 —	-	-	(133,171) (708,354)	(708,354)		(708,354)
Balance at 31 December 2012	7,083,537	11,564,581	2,098,207	304,059	_	4,894,806	25,945,190	50,849	25,996,039
Balance at 1 January 2013	7,083,537	11,564,581	2,098,207	304,059	-	4,894,806	25,945,190	50,849	25,996,039
Total comprehensive income						1,273,841	1,273,841	(2,758)	1,271,083
Profit for the year Other comprehensive income	-	_	-		_	1,273,841	1,273,841	(2,758)	1,271,083
Special reserve-Safety Production Fund ( <i>Note 22</i> )	_	_	_	_	_	_	_	_	_
Appropriation	-	-	_	-	200,839 (200,839)	(200,839) 200,839		-	-
cquisition of additional interests in subsidiary from non-controlling interests ( <i>Note 10</i> )	_	(1,804)	_	_		_	(1,804)	(4,143)	(5,947)
Appropriations from retained earnings <i>(Note 22)</i> Dividends relating to 2012	-	-	128,481	-	-	(128,481) (566,683)	(566,683)	(127)	(566,810)
Balance at 31 December 2013	7,083,537	11,562,777	2,226,688	304,059	_	5,473,483	26,650,544	43,821	26,694,365

The accompanying notes form an integral part of these financial statements.

Li Wenxin Director

Shen Yi Director


### STATEMENTS OF CHANGES IN EQUITY For the year ended 31 December 2013

For the year ended 31 December 2013 (All amounts in Renminbi thousands)

	Attributable to equity holders of the Company						
	Share capital (Note 21)	Share premium	Statutory surplus reserve (Note 22)	Discretionary surplus reserve (Note 22)	Other reserve (Note 22)	Retained earnings	Total equity
Balance at 1 January 2012 Total comprehensive income	7,083,537	11,564,462	1,965,036	304,059		4,396,267 1,320,805	25,313,361 1,320,805
Profit for the year	-	_	_	_	_	1,320,805	1,320,805
Other comprehensive income	_	-	_	-	-	-	
Special reserve-Safety Production Fund (Note 22)	_	_	_	_	_	_	_
Appropriation	-	_	-	_	134,265	(134,265)	-
Utilisation	_	_	_	-	(134,265)	134,265	-
Appropriations from retained earnings (Note 22) Dividends relating to 2011	-	-	133,171	-		(133,171) (708,354)	(708,354)
Balance at 31 December 2012	7,083,537	11,564,462	2,098,207	304,059	_	4,875,547	25,925,812
Balance at 1 January 2013	7,083,537	11,564,462	2,098,207	304,059	_	4,875,547	25,925,812
Total comprehensive income Profit		_	-	_		1,279,582	1,279,582
Other comprehensive income		_	_	_	_	1,279,582	1,279,582
Special reserve-Safety Production Fund ( <i>Note 22</i> )							
Appropriation	_		_		200,839	(200,839)	_
Utilisation	_	_	_	_	(200,839)	200,839	_
Appropriations from retained earnings (Note 22)	_	_	128,481	_	_	(128,481)	_
Dividends rélating to 2012	_	_	·	_	_	(566,683)	(566,683)
Balance at 31 December 2013	7,083,537	11,564,462	2,226,688	304,059	_	5,459,965	26,638,711

The accompanying notes form an integral part of these financial statements.

Li Wenxin Director Shen Yi Director



## CONSOLIDATED CASH FLOW STATEMENT

For the year ended 31 December 2013 (All amounts in Renminbi thousands)

	Note	Year ended 31 2013	December 2012
<b>Cash flows from operating activities</b> Cash generated from operations Interest paid Income tax paid	36(a)	2,423,086 (167,650) (372,025)	2,875,017 (167,650) (529,694)
Net cash generated from operating activities		1,883,411	2,177,673
Cash flows from investing activities Proceeds from disposal of fixed assets, leasehold land and construction-in-progress Government grants received Interest received Dividends received Payments for acquisition of fixed assets and	36(b)	75,250 647 127,318 4,904	41,071  116,688 5,500
construction-in-progress; and prepayments for fixed assets, net of related payables Increase in short-term deposits with maturities more than three months, net Payment for business combination, net of cash acquired	39	(1,376,601) (309,600) (94,879)	(1,836,154) (488,000) —
Net cash used in investing activities		(1,572,961)	(2,160,895)
<b>Cash flows from financing activities</b> Dividends paid to non-controlling interests Dividends paid to the Company's shareholders Acquisition of additional interests in subsidiary from non-controlling interests Payments for management fee of bond payables	10	 (566,680) (5,947) (158)	(10) (708,354)  (158)
Net cash used in financing activities		(572,785)	(708,522)
Net decrease in cash and cash equivalents		(262,335)	(691,744)
Cash and cash equivalents at beginning of year		675,013	1,366,757
Cash and cash equivalents at end of year	20	412,678	675,013

The accompanying notes form an integral part of these financial statements.

Li Wenxin	Shen Yi
Director	Director

## **Notes to the Financial Statements**

For the year ended 31 December 2013 (All amounts expressed in Renminbi unless otherwise stated)

## 1. GENERAL INFORMATION


Guangshen Railway Company Limited (the "Company") was established as a joint stock limited company in the People's Republic of China (the "PRC") on 6 March 1996. On the same date, the Company assumed the business operations of certain railroad and other related businesses (collectively the "Businesses") that had been undertaken previously by its predecessor, Guangshen Railway Company (the "Predecessor") and certain of its subsidiaries; and Guangzhou Railway (Group) Company (the "Guangzhou Railway Group") and certain of its subsidiaries prior to the formation of the Company.

The Predecessor is controlled by and is under the administration of the Guangzhou Railway Group. Pursuant to a restructuring agreement entered into between the Guangzhou Railway Group, the Predecessor and the Company in 1996 (the "Restructuring Agreement"), the Company issued to the Guangzhou Railway Group 100% of its equity interest in the form of 2,904,250,000 ordinary shares (the "State-owned Domestic Shares") in exchange for the assets and liabilities associated with the operations of the Businesses (the "Restructuring"). After the Restructuring, the Predecessor changed its name to Guangzhou Railway (Group) Guangshen Railway Enterprise Development Company.

In May 1996, the Company issued 1,431,300,000 shares, representing 217,812,000 H Shares ("H Shares") and 24,269,760 American Depositary Shares ("ADSs", one ADS represents 50 H Shares) in a global public offering for cash of approximately RMB4,214,000,000 in order to finance the capital expenditure and working capital requirements of the Company and its subsidiaries (collectively defined as the "Group").

In December 2006, the Company issued 2,747,987,000 A Shares on the Shanghai Stock Exchange through an initial public offering of shares in order to finance the acquisition of the business and related assets and liabilities associated with the railway transportation business of Guangzhou Railway Group Yangcheng Railway Enterprise Development Company ("Yangcheng Railway Business"), a wholly owned subsidiary of Guangzhou Railway Group which operates a railway line between the cities of Guangzhou and Pingshi in the Southern region of the PRC.

Before March 2013, the Ministry of Railway of the PRC ("MOR") was the controlling entity of the Company's single largest shareholder (i.e. Guangzhou Railway Group). In addition, it was the government authority which governed and monitored the railway business centrally within the PRC.



### 1. **GENERAL INFORMATION** (continued)

On 14 March 2013, pursuant to the approved plan on State Council Institutional Reform and Transformation of Government Functions and Approval On Setting Up China Railway Company by the State Council ("Approval"), the previous controlling entity of Guangzhou Railway Group, MOR, had been dismantled. According to the Approval, the administrative function of MOR will be transferred to the Ministry of Transport and the newly established National Railway Bureau, and its business functions and all related assets, liabilities and human resources will be transferred to the China Railway Corporation ("CRC"). Accordingly, the equity interests of Guangzhou Railway Group which was wholly controlled by MOR previously will be transferred to the CRC. Once the transfer is completed, the actual controlling entity of the Company's largest shareholder will become CRC (See note 41 for more details)

The principal activities of the Group are the provision of passenger and freight transportation on railroad. The Group also operates certain other businesses, which principally include services offered in railway stations; and sales of food, beverages and merchandises on board the trains and in the railway stations.

The registered address of the Company is No. 1052 Heping Road, Shenzhen, Guangdong Province, the People's Republic of China. The business license for the Company will expire in 2056.

As at 31 December 2013, the Company had in total approximately 36,900 employees, representing an increase of 2,300 as compared with that of 31 December 2012.

The financial statements were authorised for issue by the board of directors of the Company on 27 March 2014.

The English names of all companies listed in the financial statements are direct translations of their registered names in Chinese.

## 2. PRINCIPAL ACCOUNTING POLICIES

The principal accounting policies adopted in the preparation of these financial statements are set out below. These policies have been consistently applied to all the years presented, unless otherwise stated.

#### 2.1 Basis of preparation

The consolidated financial statements have been prepared in accordance with International Financial Reporting Standards ("IFRS") as issued by International Accounting Standards Board ('IASB') and the disclosure requirements of the Hong Kong Companies Ordinance. The consolidated financial statements have been prepared under the historical cost convention.

#### 2.1 Basis of preparation (continued)

The preparation of financial statements in conformity with IFRS requires the use of certain critical accounting estimates. It also requires management to exercise its judgement in the process of applying the Group's accounting policies. The areas involving a higher degree of judgement or complexity, or areas where assumptions and estimates are significant to the financial statements are disclosed in Note 4.

#### (a) New and amended standards adopted by the Group

In the current year, the Group has adopted the following new and revised standards, and amendments to existing standards which are mandatory for the financial year beginning 1 January 2013:

• Amendment to ISA 1, 'Financial statements presentation' regarding other comprehensive income


The main change resulting from these amendments is a requirement for entities to group items presented in 'other comprehensive income' (OCI) on the basis of whether they are potentially reclassifiable to profit or loss subsequently (reclassification adjustments).

• IFRS 10 'Consolidated financial statements'

Under IFRS 10, subsidiaries are all entities (including structured entities) over which the Group has control. The Group controls an entity when the Group has power over an entity, is exposed to, or has rights to, variable returns from its involvement with the entity and has the ability to affect these returns through its power over the entity. Subsidiaries are fully consolidated from the date on which control is transferred to the Group. They are deconsolidated from the date that control ceases.

IAS 27 (revised 2011) 'Separate financial statements'

IAS 27 (revised 2011) includes the provisions on separate financial statements that are left after the control provisions of IAS 27 have been included in the new IFRS 10.



#### 2.1 Basis of preparation (continued)

#### (a) New and amended standards adopted by the Group (continued)

• IFRS 11 'Joint arrangements'

IFRS 11 is a more realistic reflection of joint arrangements by focusing on the rights and obligations of the arrangement rather than its legal form. There are two types of joint arrangement: joint operations and joint ventures. Joint operations arise where a joint operator has rights to the assets and obligations relating to the arrangement and hence accounts for its interest in assets, liabilities, revenue and expenses. Joint ventures arise where the joint operator has rights to the net assets of the arrangement and hence equity accounts for its interest. Proportional consolidation of joint ventures is no longer allowed.

• IAS 28 (revised 2011) 'Associates and joint ventures'

IAS 28 (revised 2011) includes the requirements for joint ventures, as well as associates, to be equity accounted following the issue of IFRS 11.

• IFRS 12 'Disclosure of interests in other entities'

IFRS 12 includes the disclosure requirements for all forms of interests in other entities, including joint arrangements, associates, special purpose vehicles and other off balance sheet vehicles.

• IFRS 13 'Fair value measurement'

IFRS 13 aims to improve consistency and reduce complexity by providing a precise definition of fair value and a single source of fair value measurement and disclosure requirements for use across IFRSs. The requirements, which are largely aligned between IFRSs and US GAAP, do not extend the use of fair value accounting but provide guidance on how it should be applied where its use is already required or permitted by other standards within IFRSs or US GAAP.

#### 2.1 Basis of preparation (continued)

#### (a) New and amended standards adopted by the Group (continued)

• IAS 19 (revised) 'Employee benefits'

IAS 19 (revised) amends the accounting for employment benefits. The standard requires past service cost to be recognized immediately in profit or loss. The standard replaces interest cost and expected return on plan assets with a net interest amount that is calculated by applying the discount rate to the net defined benefit liability.

• Amendement to IFRS 7 'Financial instruments: Disclosures'


The amendment requires new disclosure requirements which focus on quantitative information about recognised financial instruments that are offset in the statement of financial position, as well as those recognised financial instruments that are subject to master netting or similar arrangements irrespective of whether they are offset.

The adoption of the above new/revised standards had no significant financial effect on these consolidated financial statements.

## (b) The following new standards, amendments and interpretations have been issued as at 31 December 2013 but are not yet effective for IFRS financial statements for the year ended 31 December 2013:

	Effective for annual periods beginning on or after
Amendment to IAS 32 "Financial instruments: Presentation — Offsetting financial assets and financial liabilities"	1 January 2014
Amendments to IFRS 10, 12 and IAS 27 'investment entities'	1 January 2014
Amendment to IAS 36, "Impairment of assets" on recoverable amount disclosures	1 January 2014
Amendment to IAS 39 "Financial Instruments: Recognition and Measurement" — Novation of derivatives	1 January 2014
IFRIC 21 "Levies" IFRS 9 "Financial instruments" — Classification and Measurement	1 January 2014 1 January 2015

Management is in the process of making an assessment of the impact of the above new and amended standards. Management is not yet in a position to state what impact they would have, if any, on the Group's results of operations and financial positions.



#### 2.2 Subsidiaries

#### 2.2.1 Consolidation

A subsidiary is an entity (including a structured entity) over which the Group has control. The Group controls an entity when the Group is exposed to, or has rights to, variable returns from its involvement with the entity and has the ability to affect those returns through its power over the entity.

Subsidiaries are consolidated from the date on which control is transferred to the Group. They are deconsolidated from the date that control ceases.

#### (a) Business combinations

The Group applies the acquisition method to account for business combinations. The consideration transferred for the acquisition of a subsidiary is the fair values of the assets transferred, the liabilities incurred to the former owners of the acquiree and the equity interests issued by the Group. The consideration transferred includes the fair value of any asset or liability resulting from a contingent consideration arrangement. Identifiable assets acquired and liabilities and contingent liabilities assumed in a business combination are measured initially at their fair values at the acquisition date. The Group recognises any non-controlling interest in the acquiree on an acquisition-by-acquisition basis, either at fair value or at the non-controlling interest's proportionate share of the recognised amounts of acquiree's identifiable net assets.

Acquisition-related costs are expensed as incurred.

If the business combination is achieved in stages, the acquirer shall remeasure its previously held equity interest in the acquiree at its acquisition-date fair value and recognise the resulting gain or loss, if any, in profit or loss.

Any contingent consideration to be transferred by the Group is recognised at fair value at the acquisition date. Subsequent changes to the fair value of the contingent consideration that is deemed to be an asset or liability is recognised in accordance with IAS 39 either in profit or loss or as a change to other comprehensive income. Contingent consideration that is classified as equity is not remeasured, and its subsequent settlement is accounted for within equity.

#### 2.2 Subsidiaries (continued)

#### 2.2.1 Consolidation (continued)

#### (a) Business combinations (continued)

The excess of the consideration transferred, the amount of any non-controlling interest in the acquiree and the acquisition-date fair value of any previous equity interest in the acquiree over the fair value of the identifiable net assets acquired is recorded as goodwill. If the total of consideration transferred, non-controlling interest recognised and previously held interest measured is less than the fair value of the net assets of the subsidiary acquired in the case of a bargain purchase, the difference is recognised directly in the income statement (Note 2.9).


Intra-group transactions, balances and unrealised gains on transactions between group companies are eliminated. Unrealised losses are also eliminated. When necessary, amounts reported by subsidiaries have been adjusted to conform with the Group's accounting policies

#### (b) Changes in ownership interests in subsidiaries without change of control

Transactions with non-controlling interests that do not result in loss of control are accounted for as equity transactions — that is, as transactions with the owners in their capacity as owners. The difference between fair value of any consideration paid and the relevant share acquired of the carrying value of net assets of the subsidiary is recorded in equity. Gains or losses on disposals to non-controlling interests are also recorded in equity.

#### (c) Disposal of subsidiaries

When the Group ceases to have control, any retained interest in the entity is remeasured to its fair value at the date when control is lost, with the change in carrying amount recognised in profit or loss. The fair value is the initial carrying amount for the purposes of subsequently accounting for the retained interest as an associate, joint venture or financial asset. In addition, any amounts previously recognised in other comprehensive income in respect of that entity are accounted for as if the Group had directly disposed of the related assets or liabilities. This may mean that amounts previously recognised in other comprehensive income are reclassified to profit or loss.



#### 2.2 Subsidiaries (continued)

#### 2.2.2 Separate financial statements

Investments in subsidiaries are accounted for at cost less impairment. Cost also includes direct attributable costs of investment. The results of subsidiaries are accounted for by the Company on the basis of dividend received and receivable.

#### 2.3 Associates

Associates are all entities over which the Group has significant influence but not control, generally accompanying a shareholding of between 20% and 50% of the voting rights. Investments in associates are accounted for using the equity method of accounting. Under the equity method, the investment is initially recognised at cost, and the carrying amount is increased or decreased to recognise the investor's share of the profit or loss of the investee after the date of acquisition. The Group's investment in associates includes goodwill identified on acquisition.

If the ownership interest in an associate is reduced but significant influence is retained, only a proportionate share of the amounts previously recognised in other comprehensive income is reclassified to profit or loss where appropriate.

The Group's share of post-acquisition profit or loss is recognised in the comprehensive income statement, and its share of post-acquisition movements in other comprehensive income is recognised in other comprehensive income with a corresponding adjustment to the carrying amount of the investment. When the Group's share of losses in an associate equals or exceeds its interest in the associate, including any other unsecured receivables, the Group does not recognise further losses, unless it has incurred legal or constructive obligations or made payments on behalf of the associate.

The Group determines at each reporting date whether there is any objective evidence that the investment in the associate is impaired. If this is the case, the Group calculates the amount of impairment as the difference between the recoverable amount of the associate and its carrying value and recognises the amount adjacent to 'share of result of associates' in the comprehensive income statement.

Profits or losses and other comprehensive income resulting from upstream and downstream transactions between the Group and its associate are recognised in the Group's financial statements only to the extent of unrelated investor's interests in the associates. Unrealised losses are eliminated unless the transaction provides evidence of an impairment of the asset transferred. Accounting policies of associates have been changed where necessary to ensure consistency with the policies adopted by the Group.

#### 2.3 Associates (continued)

In the Company's balance sheet, investments in associates are accounted for at cost less provision for impairment losses. Cost also includes direct attributable costs of investment. The results of associates are accounted for by the Company on the basis of dividend received and receivable.

#### 2.4 Segment reporting

Operating segments are reported in a manner consistent with the internal reporting provided to the chief operating decision-maker. The chief operating decision-maker, who is responsible for allocating resources and assessing performance of the operating segments, has been identified as the senior executives that make strategic decisions.

#### 2.5 Foreign currency transaction


#### (a) Functional and presentation currency

Items included in the financial statements of each of the Group's entities are measured using the currency of the primary economic environment in which the entity operates ("the functional currency"). The consolidated financial statements are presented in Renminbi ("RMB"), which is the Company's functional and the Group's presentation currency.

#### (b) Transactions and balances

Foreign currency transactions are translated into the functional currency using the exchange rates prevailing at the dates of the transactions or valuation where items are re-measured. Foreign exchange gains and losses resulting from the settlement of such transactions and from the translation at year-end exchange rates of monetary assets and liabilities denominated in foreign currencies are recognised in the comprehensive income statement.

Foreign exchange gains and losses are presented in the consolidated comprehensive income statement within 'Finance costs'.



#### 2.6 Fixed assets

Fixed assets are stated at historical cost less depreciation and impairment losses. Historical cost includes expenditure that is directly attributable to the acquisition of the items (for the case of fixed assets acquired by the Company from Predecessor during the Restructuring, the revaluated amount in the Restructuring was deemed costs).

Subsequent costs are included in the asset's carrying amount or recognised as a separate asset, as appropriate, only when it is probable that future economic benefits associated with the item will flow to the Group and the cost of the item can be measured reliably. The carrying amount of the replaced part is derecognised. All other repairs and maintenance are charged to the comprehensive income statement during the financial period in which they are incurred.

Depreciation is calculated using the straight-line method to allocate the cost amount, after taking into account the estimated residual value of not more than 4% of cost, of each asset over its estimated useful life. The estimated useful lives are as follows:

Buildings (Note a)	20 to 40 years
Tracks, bridges and service roads (Note a)	16 to 100 years
Locomotives and rolling stock	20 years
Communications and signalling systems	8 to 20 years
Other machinery and equipment	4 to 25 years

Note a:

The estimated useful lives of buildings, tracks, bridges and service roads exceed the initial lease periods of the respective land use right lease grants (the "Lease Term"); and the initial period of land use right operating leases (the "Operating Lease Term"), on which these assets are located (Notes 2.8 and 38(b)).

Pursuant to the relevant laws and regulations in the PRC governing the land use right lease grants, the Group has the right to renew the respective leases up to a period not less than 50 years with additional cost paid. This right can be exercised within one year before the expiry of the initial Lease Term, and can only be denied if such renewals are considered to be detrimental to the public interest. Accordingly, the directors of the Company consider that the approval process to be perfunctory. In addition, based on the provision of the land use right operating lease agreement entered into with the single largest shareholder (details contained in Note 38(b)), the Company can renew the lease at its own discretion upon expiry of the Operating Lease Term. Based on the above considerations, the directors have determined the estimated useful lives of these assets to extend beyond the initial Lease Term as well as the Operating Lease Term.

#### 2.6 Fixed assets (continued)

The assets' residual values and estimated useful lives are reviewed, and adjusted if appropriate, at the end of each reporting period.

An asset's carrying amount is written down immediately to its recoverable amount if the asset's carrying amount is greater than its estimated recoverable amount (Note 2.10).


Gains and losses on disposals are determined by comparing the proceeds with the carrying amount and are recognised within "other income/(expense) and other gains/(losses) — net", included in the comprehensive income statement.

#### 2.7 Construction-in-progress

Construction-in-progress represents buildings, tracks, bridges and service roads, mainly includes the construction related costs for the associated facilities of the existing railway line of the Group. Construction-in-progress is stated at cost, which includes all expenditures and other direct costs, site restoration costs, prepayments attributable to the construction and interest charges arising from borrowings used to finance the construction during the construction period, less impairment loss. Construction-in-progress is not depreciated until such assets are completed and ready for their intended use.

#### 2.8 Leasehold land payments

The Group acquired the right to use certain parcels of land for certain of its rail lines, stations and other businesses. The payment paid for such land represents pre-paid lease payments, which are amortised over the lease terms of 36.5 to 50 years using the straight-line method. Pursuant to the relevant laws and regulations in the PRC governing the land use right lease grant, the Group has the right to extend and renew the lease for a period not less than 50 years. This right can be exercised within one year before the expiry of the initial Lease Term, and can only be denied if such renewals are considered to be detrimental to the public interest. The Group considers the approval process to be perfunctory and the renewal is reasonably assured.



#### 2.9 Goodwill

Goodwill represents the excess of the consideration transferred, the amount of any noncontrolling interest in the acquiree and the acquisition-date fair value of any previous equity interest in the acquiree over the fair value of the Group's share of identifiable net assets acquired. Goodwill arising from acquisitions of subsidiaries' business is disclosed separately on the Balance Sheet.

For the purpose of impairment testing, goodwill acquired in a business combination is allocated to each of the cash-generating units ("CGUs"), or groups of CGUs, that is expected to benefit from the synergies of the combination. Each unit or group of units to which the goodwill is allocated represents the lowest level within the entity at which the goodwill is monitored for internal management purposes. Goodwill is monitored at the operating segment level.

Goodwill impairment reviews are undertaken annually or more frequently if events or changes in circumstances indicate a potential impairment. The carrying value of goodwill is compared to the recoverable amount, which is the higher of value in use and the fair value less costs to sell. Any impairment is recognised immediately as an expense and is not subsequently reversed.

## 2.10 Impairment of investment in subsidiaries, associates and non-financial assets other than goodwill

Impairment testing of the investments in subsidiaries or associates is required upon receiving dividends from these investments if the dividend exceeds the total comprehensive income of the subsidiary or associate in the period the dividend is declared or if the carrying amount of the investment in the separate financial statements exceeds the carrying amount in the consolidated financial statements of the investee's net assets including goodwill.

Assets that subjected to amortisation are reviewed for impairment whenever events or changes in circumstances indicate that the carrying amount may not be recoverable. An impairment loss is recognised for the amount by which the asset's carrying amount exceeds its recoverable amount. The recoverable amount is the higher of an asset's fair value less costs to sell and value in use. For the purposes of assessing impairment, assets are grouped at the lowest levels for which there are separately identifiable cash flows (cash-generating units). Non-financial assets other than goodwill that suffered impairment are reviewed for possible reversal of the impairment at each reporting date.

#### 2.11 Financial assets

#### 2.11.1 Classification


The Group classifies its financial assets in the following categories: at fair value through profit or loss, loans and receivables, and available-for-sale financial assets. The classification depends on the purpose for which the financial assets were acquired. Management determines the classification of its financial assets at initial recognition. Other than loans and receivables and available-for-sale financial assets, the Group did not hold any financial assets carried at fair value through profit or loss during the year ended 31 December 2013 and 2012.

#### (a) Loans and receivables

Loans and receivables are non-derivative financial assets with fixed or determinable payments that are not quoted in an active market. They are included in current assets except for the amounts that are settled or expected to be settled more than 12 months after the end of the reporting period. These are classified as non-current assets. The Group's loans and receivables comprise "long-term receivables", "trade and other receivables", "short-term deposits" and "cash and cash equivalents" in the balance sheet (Notes 2.16 and 2.17).

#### (b) Available-for-sale financial assets

Available-for-sale financial assets are non-derivatives that are either designated in this category or not classified in any of the other categories. They are included in non-current assets unless the investment matures or management intends to dispose of it within 12 months of the end of the reporting period.



### 2.11 Financial assets (continued)

### 2.11.2 Recognition and measurement

Regular way purchases and sales of financial assets are recognised on the trade-date — the date on which the Group commits to purchase or sell the asset. Investments are initially recognised at fair value plus transaction costs for all financial assets not carried at fair value through profit or loss. Available-for-sale financial assets are subsequently carried at fair value, except for those investments in equity instruments that do not have a quoted market price in an active market and whose fair value cannot be reliably measured, which shall be measured at cost. Financial assets are derecognised when the rights to receive cash flows from the investments have expired or have been transferred and the Group has transferred substantially all risks and rewards of ownership. Loans and receivables are subsequently carried at amortised cost using the effective interest method.

Changes in the fair value of monetary and non-monetary securities classified as available-for-sale are recognised in other comprehensive income.

When securities classified as available-for-sale are sold or impaired, the accumulated fair value adjustments recognised in equity are included in the comprehensive income statement as 'gains and losses from investment securities'.

Dividends on available-for-sale equity instruments are recognised in the comprehensive income statement as part of other income when the Group's right to receive payments is established.

The fair values of quoted investments are based on current bid prices. If the market for a financial asset is not active (and for unlisted securities), the Group established fair value by using valuation techniques. These include the use of recent arm's length transactions, reference to other instruments that are substantially the same, discounted cash flow analysis, and option pricing models, making maximum use of market inputs and relying as little as possible on entity-specific inputs. In case of unlisted equity instruments that do not have a quoted market price in an active market and whose fair value cannot be reliably determined via valuation techniques, they are measured at cost, subject to impairment review.

### 2.12 Offsetting financial instruments

Financial assets and liabilities are offset and the net amount reported in the balance sheet when there is a legally enforceable right to offset the recognised amounts and there is an intention to settle on a net basis, or realise the asset and settle the liability simultaneously.

### 2.13 Impairment of financial assets


### (a) Assets carried at amortised cost

The Group assesses at the end of each reporting period whether there is objective evidence that a financial asset or group of financial assets is impaired. A financial asset or a group of financial assets is impaired and impairment losses are incurred only if there is objective evidence of impairment as a result of one or more events that occurred after the initial recognition of the asset (a 'loss event') and that loss event (or events) has an impact on the estimated future cash flows of the financial asset or group of financial assets that can be reliably estimated.

The criteria that the Group uses to determine that there is objective evidence of an impairment loss include:

- Significant financial difficulty of the issuer or obligor;
- A breach of contract, such as a default or delinquency in interest or principal payments;
- The Group, for economic or legal reasons relating to the borrower's financial difficulty, granting to the borrower a concession that the lender would not otherwise consider;
- It becomes probable that the borrower will enter bankruptcy or other financial reorganisation;
- The disappearance of an active market for that financial asset because of financial difficulties; or
- Observable data indicating that there is a measurable decrease in the estimated future cash flows from a portfolio of financial assets since the initial recognition of those assets, although the decrease cannot yet be identified with the individual financial assets in the portfolio, including:
  - (i) adverse changes in the payment status of borrowers in the portfolio;
  - (ii) national or local economic conditions that correlate with defaults on the assets in the portfolio.

The Group first assesses whether objective evidence of impairment exists.



### 2.13 Impairment of financial assets (continued)

### (a) Assets carried at amortised cost (continued)

For loans and receivables category, the amount of the loss is measured as the difference between the asset's carrying amount and the present value of estimated future cash flows (excluding future credit losses that have not been incurred) discounted at the financial asset's original effective interest rate. The carrying amount of the asset is reduced and the amount of the loss is recognised in the comprehensive income statement. If a loan has a variable interest rate, the discount rate for measuring any impairment loss is the current effective interest rate determined under the contract. As a practical expedient, the Group may measure impairment on the basis of an instrument's fair value using an observable market price.

If, in a subsequent period, the amount of the impairment loss decreases and the decrease can be related objectively to an event occurring after the impairment was recognised (such as an improvement in the debtor's credit rating), the reversal of the previously recognised impairment loss is recognised in the comprehensive income statement.

### (b) Assets classified as available for sale

The Group assesses at the end of each reporting period whether there is objective evidence that a financial asset or a group of financial assets is impaired. In the case of equity investments classified as available for sale, a significant or prolonged decline in the fair value of the security below its cost is also evidence that the assets are impaired. If any such evidence exists for available-for-sale financial assets, the cumulative loss — measured as the difference between the acquisition cost and the current fair value, less any impairment loss on that financial asset previously recognised in profit or loss — is removed from equity and recognised in the consolidated comprehensive income statement. Impairment losses recognised in the consolidated comprehensive income statement on equity instruments are not reversed through the consolidated comprehensive income statement.

### 2.14 Long-term prepaid expenses

Long-term prepaid expenses include the various expenditures that have been incurred but should be recognised as expenses over more than one year in the current and subsequent periods. Long-term prepaid expenses are amortised on the straight-line basis over the expected beneficial period and are presented at actual expenditure net of accumulated amortisation.

### 2.15 Materials and supplies

Materials and supplies are stated at the lower of cost and net realisable value. Cost is determined using the weighted average method. Materials and supplies are charged as fuel costs and repair and maintenance expenses when consumed, or capitalised to fixed assets when the items are installed with the related fixed assets, whichever is appropriate. Net realisable value is the estimated selling price in the ordinary course of business, less applicable variable expenses.

### 2.16 Trade and other receivables

Trade receivables are amounts due from customers for merchandise sold or services performed in the ordinary course of business. If collection of trade and other receivables is expected in one year or less (or in the normal operating cycle of the business if longer), they are classified as current assets. If not, they are presented as non-current assets.

Trade and other receivables are recognised initially at fair value and subsequently measured at amortised cost using the effective interest method, less provision for impairment.

#### 2.17 Cash and cash equivalents

Cash and cash equivalents include cash in hand; deposits held at call with banks; and other short-term highly liquid investments with original maturities of three months or less.

#### 2.18 Share capital


Ordinary shares are classified as equity. Incremental costs directly attributable to the issue of new shares or options are shown in equity as a deduction, net of tax, from the proceeds.

#### 2.19 Trade payables

Trade payables are obligations to pay for goods or services that have been acquired in the ordinary course of business from suppliers. Accounts payable are classified as current liabilities if payment is due within one year or less (or in the normal operating cycle of the business if longer). If not, they are presented as non-current liabilities.

Trade payables are recognised initially at fair value and subsequently measured at amortised cost using the effective interest method.

The Group derecognises financial liability when, and only when, the Group's obligations are discharged, cancelled or expired. The difference between the carrying amount of the financial liability derecognised and the consideration paid and payable is recognised in profit or loss.



### 2.20 Borrowings

Borrowings (including bonds payable) are recognised initially at fair value, net of transaction costs incurred. They are subsequently carried at amortised cost; and any difference between proceeds (net of transaction costs) and the redemption value is recognised in the comprehensive income statement over the period of the borrowings using the effective interest method.

Fees paid on the establishment of loan facilities are recognised as transaction costs of the loan to the extent that it is probable that some or all of the facility will be drawn down. In this case, the fee is deferred until the draw-down occurs. To the extent there is no evidence that it is probable that some or all of the facility will be drawn down, the fee is capitalised as a prepayment for liquidity services and amortised over the period of the facility to which it relates.

Borrowings are classified as current liabilities unless the Group has an unconditional right to defer settlement of the liability for at least 12 months after the end of the reporting period.

### 2.21 Borrowing costs

General and specific borrowing costs directly attributable to the acquisition, construction or production of qualifying assets, which are assets that necessarily take a substantial period of time to get ready for their intended use or sale, are added to the cost of those assets, until such time as the assets are substantially ready for their intended use or sale.

Investment income earned on the temporary investment of specific borrowings pending their expenditure on qualifying assets is deducted from the borrowing costs eligible for capitalisation.

All other borrowing costs are recognised in profit or loss in the period in which they are incurred.

### 2.22 Current and deferred income tax

The tax expense for the period comprises current and deferred tax. Tax is recognised in the consolidated comprehensive income statement, except to the extent that it relates to items recognised in other comprehensive income or directly in equity. In this case, the tax is also recognised in other comprehensive income or directly in equity, respectively.

### 2.22 Current and deferred income tax (continued)

### (a) Current income tax

The current income tax charge is calculated on the basis of the tax laws enacted or substantively enacted at the balance sheet date in the countries where the Company's subsidiaries and associates operate and generate taxable income. Management periodically evaluates positions taken in tax returns with respect to situations in which applicable tax regulation is subject to interpretation and establishes provisions where appropriate on the basis of amounts expected to be paid to the tax authorities.

### (b) Deferred income tax


#### Inside basis differences

Deferred income tax is recognised, using the liability method, on temporary differences arising between the tax bases of assets and liabilities and their carrying amounts in the consolidated financial statements. However, the deferred income tax is not accounted for if it arises from initial recognition of an asset or liability in a transaction other than a business combination that at the time of the transaction affects neither accounting nor taxable profit nor loss. Deferred income tax is determined using tax rates (and laws) that have been enacted or substantially enacted by the balance sheet date and are expected to apply when the related deferred income tax asset is realised or the deferred income tax liability is settled.

Deferred income tax assets are recognised only to the extent that it is probable that future taxable profit will be available against which the temporary differences can be utilised. The carrying amount of deferred tax assets is reviewed at the end of the reporting period and reduced to the extent that it is no longer probable that sufficient taxable profits will be available to allow all or part of the asset to be recovered.

### Outside basis differences

Deferred income tax is provided on temporary differences arising on investments in subsidiaries and associates, except for deferred income tax liability where the timing of the reversal of the temporary difference is controlled by the Group and it is probable that the temporary difference will not reverse in the foreseeable future.



### 2.22 Current and deferred income tax (continued)

### (c) Offsetting

Deferred income tax assets and liabilities are offset when there is a legally enforceable right to offset current tax assets against current tax liabilities and when the deferred income taxes assets and liabilities relate to income taxes levied by the same taxation authority on either the taxable entity or different taxable entities where there is an intention to settle the balances on a net basis.

### **2.23 Employee benefits**

### (a) Defined contribution plan

The Group pays contributions to defined contribution schemes operated by the local government for employee benefits in respect of pension and housing, etc. The Group has no further payment obligations once the contributions have been paid. The contributions to the defined contribution schemes are recognised as staff costs when they are due.

### (b) Termination benefits

Termination benefits are payable when employment is terminated by the Group before the normal retirement date, or whenever an employee accepts voluntary redundancy in exchange for these benefits. The Group recognises termination benefits at the earlier of the following dates: (a) when the Group can no longer withdraw the offer of those benefits; and (b) when the entity recognises costs for a restructuring that is within the scope of IAS 37 and involves the payment of termination benefits. In the case of an offer made to encourage voluntary redundancy, the termination benefits are measured based on the number of employees expected to accept the offer. Benefits falling due more than 12 months after the end of the reporting period are discounted to their present value.

### 2.24 Provisions

Provisions for environmental restoration, restructuring costs and legal claims are recognised when: the Group has a present legal or constructive obligation as a result of past events; it is probable that an outflow of resources will be required to settle the obligation; and the amount has been reliably estimated.

Where there are a number of similar obligations, the likelihood that an outflow will be required in settlement is determined by considering the class of obligations as a whole. A provision is recognised even if the likelihood of an outflow with respect to any one item included in the same class of obligations may be small.

### 2.24 Provisions (continued)

Provisions are measured at the present value of the expenditures expected to be required to settle the obligation using a pre-tax discount rate that reflects current market assessments of the time value of money and the risks specific to the obligation. The increase in the provision due to passage of time is recognised as interest expense.

### 2.25 Revenue recognition

Revenue comprises the fair value of the consideration received or receivable for the sale of goods and services in the ordinary course of the Group's activities. Revenue is shown net of value-added tax, returns, rebates and discounts and after eliminating sales within the Group.

The Group recognises revenue when the amount of revenue can be reliably measured, it is probable that future economic benefits will flow to the entity and specific criteria have been met for each of the Group's activities as described below. The Group bases its estimates of return on historical results, taking into consideration the type of customer, the type of transactions and the specifics of each arrangement.

### (a) Revenue from railway business


Revenue from railway business includes revenue from passenger and freight services, revenue from railway network usage and other transportation related services. Other transportation related services include the railway transportation management service provided to other railway companies and other service provided in relation to passenger and freight transportation. Revenue from railway business is recognised when the services are rendered and revenue can be reliably measured.

### (b) Revenue from other businesses

Revenue from other business principally includes services offered in railway stations, sales of food, beverages and merchandises on board the trains and in the railway stations. Revenue from other business is recognised once the related services or goods are delivered, the related risks and rewards of ownership have been transferred and revenue can be reliably measured.

### (c) Rental income

Revenue from operating lease arrangements is recognised on a straight-line basis over the period of the respective leases.



### 2.26 Interest income

Interest income is recognised using the effective interest method. When a loan and receivable is impaired, the Group reduces the carrying amount to its recoverable amount, being the estimated future cash flow discounted at original effective interest rate of the instrument, and continues unwinding the discount as interest income. Interest income on impaired receivables is recognised using the original effective interest rate.

### 2.27 Dividend income

Dividend income is recognised when the right to receive payment is established.

### 2.28 Government grants

Grants from the government are recognised at their fair value where there is a reasonable assurance that the grant will be received and the Group will comply with all attached conditions.

Government grants relating to costs are deferred and recognised in the comprehensive income statement over the period necessary to match them with the costs that they are intended to compensate.

Government grants relating to property, plant and equipment are included in non-current liabilities as deferred government grants and are credited to the comprehensive income statement on a straight-line basis over the expected lives of the related assets.

### 2.29 Operating leases

Leases in which a significant portion of the risks and rewards of ownership are retained by the lessor are classified as operating leases. Payments made under operating leases (net of any incentives received from the lessor) are charged to the comprehensive income statement on a straight-line basis over the period of the lease.

### 2.30 Dividend distribution

Dividend distribution to the Company's shareholders is recognised as a liability in the Group's and the company's financial statements in the period in which the dividends are approved by the Company's shareholders.

# 3. FINANCIAL RISK MANAGEMENT

### 3.1 Financial risk factor

The Group's activities expose it to a variety of financial risks: price risk, foreign currency risk, cash flow and fair value interest rate risk, credit risk, and liquidity risk. The Group's overall risk management strategy seeks to minimise the potential adverse effects on the financial performance of the Group.

### (a) Price risk


The Group is exposed to price risk because of investments held by the Group and classified as available-for-sale on the consolidated balance sheet.

To manage its price risk arising from investments in equity interests, the Group diversifies its portfolio. Diversification of the portfolio is made in accordance with the limits set by the Group.

### (b) Foreign currency risk

The Group mainly operates in the PRC with most of the transactions settled in RMB. RMB is also the functional currency of the Company and its subsidiaries. RMB is not freely convertible into other foreign currencies. The conversion of RMB denominated balances into foreign currencies is subject to the rates and regulations of foreign exchange control promulgated by the PRC government. Any foreign currency denominated monetary assets and liabilities other than in RMB would subject the Group to foreign exchange exposure.

The Group's objective of managing the foreign currency risk is to minimise potential adverse effects arising from foreign transaction movements. Depending on volatility of specific foreign currency exposed, measures are taken by management to manage the foreign currency positions.



### 3.1 Financial risk factor (continued)

### (b) Foreign currency risk (continued)

The following table shows the Group's foreign currency denominated monetary assets and liabilities (in RMB equivalent):

Monetary assets and	Currency	As at 31 December		
liabilities	denomination	2013 <i>(RMB'000)</i>	2012 ( <i>RMB'000</i> )	
		(RMD 000)	(1110 000)	
Cash and cash equivalents	USD	69	39	
Cash and cash equivalents	HKD	18,561	60,910	
Other receivables	HKD	35	234	
Other payables	HKD	(109)		

The Group may experience a loss as a result of any foreign currency exchange rate fluctuations in connection with monetary assets shown above. The Group has not used any means to hedge the exposure.

As at 31 December 2013, if RMB had weakened/strengthened by 5% against the HKD with all other variables held constant, profit before tax for the year would have been RMB924,000 (2012: RMB3,057,000) higher/lower, mainly as a result of foreign exchange gains/losses on translation of HKD-denominated cash in banks. The impact of exchange fluctuations of USD is not significant.

### (c) Cash flow and fair value interest rate risk

Other than deposits held in banks, the Group does not have significant interest-bearing assets. The average interest rate of deposits held in banks in the PRC throughout the year was approximately 2.87% (2012: 2.86%). Any change in the interest rate promulgated by the People's Bank of China from time to time is not considered to have a significant impact to the Group.

The Group's interest rate risk which affects its income and operating cash flows mainly arises from bonds payable. The bonds bear interest at fixed rates, and expose the Group to fair value interest rate risk.


### **3.1** Financial risk factor (continued)

### (d) Credit risk

Credit risk is managed on a group basis. Credit risk arises from cash and cash equivalents, short-term deposits, trade and other receivables (excluding prepayments) and long-term receivable.

The credit quality of financial assets that are neither past due nor impaired can be analysed by the nature of counterparties as follows:

	Gro	up	Company		
	2013	2012	2013	2012	
	RMB'000	RMB'000	RMB'000	RMB'000	
		10.12 000			
Trade receivables					
Due from CRC Group	667,650	159,074	667,645	159,074	
Due from related parties	294,827	182,408	294,050	181,125	
Due from third parties	497,910	597,896	492,308	595,104	
· · ·	,	,	,	,	
	1,460,387	939,378	1,454,003	935,303	
	1,400,387	939,378	1,454,005	935,303	
	Gro	up	Com	pany	
	2013	2012	2013	2012	
	RMB'000	RMB'000	RMB'000	RMB'000	
Other receivebles evaluating					
Other receivables excluding					
prepayments	2 215	2 114	2 215	2 083	
prepayments Due from related parties	3,315	2,114	3,315	2,083	
prepayments	3,315 122,252	2,114 77,541	3,315 116,433	2,083 76,152	
prepayments Due from related parties	,	,	,		



### 3.1 Financial risk factor (continued)

### (d) Credit risk (continued)

	Group and Company		
	<b>2013</b> 20		
	RMB'000	RMB'000	
Long-term receivable			
Due from a third party	29,588	30,863	

For trade and other receivables, management performs ongoing credit evaluations of its customers/debtors' financial condition and generally does not require collateral from the customers/debtors. After assessing the expected realizability and timing for collection of the outstanding balances, the Group maintains a provision for impairment of receivables and actual losses incurred have been within management's expectation.

	Gre	oup	Company		
	2013 <i>RMB'000</i>	2012 <i>RMB′000</i>	2013 <i>RMB'000</i>	2012 <i>RMB′000</i>	
<b>Cash at bank and short-term</b> <b>deposits</b> Placed in listed banks in the PRC Placed in unlisted banks in the PRC	4,895,992 250	4,848,956	4,884,35 <b>1</b> 250	4,827,412	
	4,896,242	4,848,956	4,884,601	4,827,412	

Cash and short term liquid investments are placed with reputable banks. There was no recent history of default of cash and cash equivalents and short-term deposits from such financial institutions.

There were no other financial assets carrying a significant exposure to credit risk.


### **3.1** Financial risk factor (continued)

### (e) Liquidity risk

Prudent liquidity risk management includes maintaining sufficient cash, the availability of funding through an adequate amount of committed credit facilities and the ability to close out market positions. Management monitors rolling forecasts of the Group's liquidity reserves (comprising undrawn borrowing facilities and cash and cash equivalents) on the basis of expected cash flows.

The table below analyses the Group's financial liabilities into relevant maturity groupings based on the remaining period at the balance sheet to the contractual maturity date. The amounts disclosed in the table are the contractual undiscounted cash flows. Balances due within 12 months equal their carrying balances, as the impact of discounting is not significant.

Group	Less than 1 year RMB'000	Between 1 and 2 years RMB'000	Between 2 and 5 years RMB'000
At 31 December 2013			
Bonds payable (including interests) Trade and other payables excluding	3,660,760	_	_
statutory liabilities and advance	1,417,630	_	_
Dividends payable	146	_	_
Payables for fixed assets and construction-in-progress	856,837		
At 31 December 2012			
Bonds payable (including interests) Trade and other payables excluding	167,650	3,660,760	—
statutory liabilities and advance	1,565,391	_	_
Dividends payable	15	_	—
Payables for fixed assets and construction-in-progress	915,081		



### 3.1 Financial risk factor (continued)

### (e) Liquidity risk (continued)

Company	Less than 1 year RMB'000	Between 1 and 2 years RMB'000	Between 2 and 5 years RMB'000
At 31 December 2013			
Bonds payable (including interests) Trade and other payables excluding	3,660,760	_	_
statutory liabilities and advance	1,432,742	_	_
Dividends payable	19	_	_
Payables for fixed assets and construction-in-progress	856,574	_	_
At 31 December 2012			
Bonds payable (including interests) Trade and other payables excluding	167,650	3,660,760	_
statutory liabilities and advance	1,596,786	_	_
Dividends payable	15	—	—
Payables for fixed assets and construction-in-progress	914,926		_

### 3.2 Capital risk management

The Group's objectives of managing capital are to safeguard the Group's ability to continue as a going concern in order to provide returns for shareholders and benefits for other stakeholders and to maintain an optimal capital structure to reduce the cost of capital.

In order to maintain or adjust the capital structure, the Group may adjust the amount of dividends paid to shareholders, issue new shares or sell assets to reduce debt.

The Group monitors capital by regularly reviewing the gearing ratio. This ratio is calculated as net debt divided by total capital. Net debt is calculated as total bonds payable less cash and cash equivalents. Total capital is the total equity as shown in the consolidated balance sheet plus net debt.

### 3.2 Capital risk management (continued)

The gearing ratios as at 31 December 2013 and 2012 are as follows:

	2013 <i>RMB′000</i>	2012 <i>RMB'000</i>
Total bonds payable <i>(Notes 24)</i> <i>Less:</i> Cash and cash equivalents <i>(Note 20)</i>	3,492,723 (412,678)	3,485,473 (675,013)
Net debt Total equity	3,080,045 26,694,365	2,810,460 25,996,039
Total capital	29,774,410	28,806,499
Gearing ratio	10%	10%

### 3.3 Fair value estimation


According to amendment to IFRS 7 for financial instruments that are measured in the balance sheet at fair value, it requires disclosure of fair value measurements by level of following fair value measurement hierarchy:

- Quoted prices (unadjusted) in active markets for identical assets or liabilities (level 1).
- Inputs other than quoted prices included within level 1 that are observable for the asset or liability, either directly (that is, as prices) or indirectly (that is, derived from prices) (level 2).
- Inputs for the asset or liability that are not based on observable market data (that is, unobservable inputs) (level 3)

As at 31 December 2012 and 2013, the Group did not have any financial instruments that were measured at fair value.

The fair value of bonds payable for disclosure purposes are estimated by discounting the future contractual cash flows at the current market interest rate that is available to the Group for similar financial instruments. As at 31 December 2013, the fair value of bonds payable was approximately RMB3,485,462,000(2012: RMB3,463,237,000). The fair values are determined by discounted cash flow method using a discount rate of 5.23% (2012: 5.36%). It falls under level 2 in the fair value hierarchy.

As at 31 December 2013 and 2012, the fair values of other financial instruments approximated their carrying values.



# 4. CRITICAL ACCOUNTING ESTIMATES AND JUDGEMENTS

Estimates and judgements are continually evaluated and are based on historical experience and other factors, including expectations of future events that are believed to be reasonable under the circumstances.

### 4.1 Critical accounting estimates and assumptions

The Group makes estimates and assumptions concerning the future. The resulting accounting estimates will, by definition, seldom equal the related actual results. The estimates and assumptions that have a significant risk of causing a material adjustment to the carrying amounts of assets and liabilities within the next financial year are addressed below.

### (a) The estimates of the depreciable lives of fixed assets

The estimate of depreciable lives of fixed assets, especially tracks, bridges and service roads, was made by the directors with reference to the following: (1) the historical usage of the assets; (2) their expected physical wear and tear; (3) results of recent durability assessment performed; (4) technical or commercial obsolescence arising from changes or improvements in production of similar fixed assets; (5) the right of the Group to renew the land use right grants and the land use right lease on which these assets are located (Notes 2.8 and 38(b)); (6) the changes in market demand for, or legal or comparable limits imposed on, the use of such fixed assets. The useful lives and residual values have been reviewed and no change was made in current year.

The current estimated useful lives are stated in Note 2.6. If the estimated depreciable lives of tracks, bridges and service roads had been increased/decreased by 10%, the depreciation expenses of fixed assets for the year ended 31 December 2013 would have been decreased/increased by approximately RMB18,502,000 and RMB22,613,000 respectively (2012: RMB18,524,000 and RMB22,640,000).

### (b) Estimated impairment of goodwill

The Group tests annually whether goodwill has suffered any impairment, in accordance with the accounting policy stated in Note 2.9. The recoverable amounts of cash-generating units have been determined based on value-in-use calculations. These calculations require the use of estimates (Note 9).

### 4. CRITICAL ACCOUNTING ESTIMATES AND JUDGEMENTS (continued)

### **4.1 Critical accounting estimates and assumptions** (continued)


### (c) Estimated impairment of non-financial assets (other than goodwill)

In determining whether an asset is impaired or the event previously causing the impairment no longer exists, management has to exercise judgement, particularly in assessing: (1) whether an event has occurred that may affect the asset value or such event affecting the asset value has not been in existence; (2) whether the carrying value of an asset can be supported by the net present value of future cash flows which are estimated based upon the continued use of the asset or derecognition; and (3) the appropriate key assumptions to be applied in preparing cash flow projections including whether these cash flow projections are discounted using an appropriate rate. Changing the assumptions selected by management to determine the level of impairment, including the discount rate or the growth rate assumptions in the cash flow projections, could materially affect the net present value used in the impairment test.

### 5. SEGMENT INFORMATION

The chief operating decision-makers have been identified as senior executives. Senior executives review the Group's internal reporting in order to assess performance and allocate resources. Management has determined the operating segments based on these reports.

Senior executives consider the business from a perspective of revenues and operating results generated from railroad and related business conducted by the Company ("the Company's Business"). Other segments mainly include provision of on-board catering services, warehousing services, hotel management services and sales of merchandises provided by the subsidiaries of the Group. Senior executives assess the performance of the operating segments based on a measure of the profit before income tax. Other information provided, except as noted below, to senior executives is measured in a manner consistent with that in the financial statements.



# 5. SEGMENT INFORMATION (continued)

The segment results for 2013 and 2012 are as follows:

	The Company's Business		All other segments		Elimina	Elimination		Total	
	2013 <i>RMB'000</i>	2012 <i>RMB'000</i>	2013 <i>RMB'000</i>	2012 <i>RMB'000</i>	2013 <i>RMB'000</i>	2012 <i>RMB'000</i>	2013 <i>RMB'000</i>	2012 <i>RMB'000</i>	
Segment revenue — Railroad Businesses — Other Businesses — Inter-segment revenue	14,696,255 664,635 —	14,075,844 621,229 —	 464,827 	 394,813 	_ (25,040) _	- - -	14,696,255 1,104,422 —	14,075,844 1,016,042 —	
Total revenue	15,360,890	14,697,073	464,827	394,813	(25,040)	_	15,800,677	15,091,886	
Segment result	1,706,027	1,757,476	(5,011)	1,048	737	(388)	1,701,753	1,758,136	
Finance costs Share of results of	(191,501)	(186,916)	(185)	(157)	_	_	(191,686)	(187,073)	
associates Depreciation	5,228 1,409,325	10,906 1,377,855	 4,687	 4,549	-	-	5,228 1,414,012	10,906 1,382,404	
Amortisation of leasehold land payments Amortisation of long-term	15,001	15,001	920	987	-	-	15,921	15,988	
prepaid expenses Recognition of employee	12,697	7,132	201	105	-	-	12,898	7,237	
benefits obligations (Reversal of)/provision for impairment of	-	66,650	-	-	-	-	-	66,650	
receivables	(5,788)	1,464	(49)	112	_	_	(5,837)	1,576	

# 5. SEGMENT INFORMATION (continued)


A reconciliation of the segment results to profit of 2013 and 2012 is as follows:

	The Company's Business		All other s	All other segments		Elimination		Total	
	2013 <i>RMB'000</i>	2012 <i>RMB'000</i>	2013 <i>RMB'000</i>	2012 <i>RMB'000</i>	2013 <i>RMB'000</i>	2012 <i>RMB'000</i>	2013 <i>RMB'000</i>	2012 <i>RMB'000</i>	
Segment result Income tax expense Profit for the year	1,706,027 (426,445) 1,279,582	1,757,476 (436,671) 1,320,805	(5,011) (4,225) (9,236)	1,048 (4,480) (3,432)	737  737	(388) (388)	1,701,753 (430,670) 1,271,083	1,758,136 (441,151) 1,316,985	

The Group is domiciled in the PRC. All the Group's revenues were generated in the PRC, and the total assets are also located in the PRC.

	The Company's Business		All other s	All other segments Elimit		tion	To	Total	
	2013 <i>RMB'000</i>	2012 <i>RMB'000</i>	2013 <i>RMB'000</i>	2012 <i>RMB'000</i>	2013 <i>RMB'000</i>	2012 <i>RMB'000</i>	2013 <i>RMB'000</i>	2012 <i>RMB'000</i>	
Total segment assets	33,183,049	32,818,371	221,612	229,613	(172,672)	(180,802)	33,231,989	32,867,182	
Total segment assets include: Investment in associates Additions to non-current assets (other than financial instruments and deferred tax assets)	142,054 1,399,997	136,826 1,921,215	- 16,900	_ 9,210	-	-	142,054 1,416,897	136,826 1,930,425	
Total segment liabilities	6,544,338	6,892,559	105,449	99,595	(112,163)	(121,011)	6,537,624	6,871,143	

Revenues of approximately RMB1,723,972,000 (2012: RMB1,881,292,000) are derived from Guangzhou Railway Group and its subsidiaries. These revenues are attributable to the Company's Business. Except that, no revenues derived from a single external customer have exceeded 10% of the total revenues.




# 6. FIXED ASSETS

			Gro	up		
	Buildings <i>RMB'000</i>	Tracks, bridges and service roads <i>RMB'000</i>	Locomotives and rolling stock <i>RMB'000</i>	Communications and signalling systems <i>RMB'000</i>	Other machinery and equipment RMB'000	Total <i>RMB'000</i>
At 1 January 2012 Cost Accumulated depreciation Impairment	5,059,618 (1,410,190) —	14,756,797 (2,189,457) —	6,874,014 (2,298,881) (1,957)	1,510,971 (791,398) —	4,994,334 (2,513,980) (2,791)	33,195,734 (9,203,906) (4,748)
Net book amount	3,649,428	12,567,340	4,573,176	719,573	2,477,563	23,987,080
Year ended 31 December 2012 Opening net book amount Additions Transfer from construction-in-progress	3,649,428 361	12,567,340 —	4,573,176 565,143	719,573 33,157	2,477,563 122,082	23,987,080 720,743
<i>(Note 7)</i> Reclassifications Disposals Impairment	818,849 (535) (497) 	290,042 1,286 (120,562)	42,685 (44,904) 1,957	63,510 (63)	149,123 (751) (1,329) 18	1,364,209 (167,355) 1,975
Depreciation charges Closing net book amount	(193,813) 4,273,793	(208,439) 12,529,667	(414,260) 4,723,797	(159,939) 656,238	(405,953) 2,340,753	(1,382,404) 24,524,248
At 31 December 2012 Cost Accumulated depreciation Impairment	5,876,441 (1,602,648)	14,917,817 (2,388,150) —	7,374,288 (2,650,491)	1,607,556 (951,318)	5,217,526 (2,874,000) (2,773)	34,993,628 (10,466,607) (2,773)
Net book amount	4,273,793	12,529,667	4,723,797	656,238	2,340,753	24,524,248
Year ended 31 December 2013 Opening net book amount Additions due to business combination ( <i>Note 39</i> ) Other additions	4,273,793 96,879 825	12,529,667 10,431	4,723,797 48,307 85,495	656,238 	2,340,753 41,198 132,299	24,524,248 196,815 229,949
( <i>Note 7</i> ) Reclassifications Disposals Depreciation charges	220,601 (64) (4,031) (220,219)	433,487 (219,684) (210,429)	35,342 (18,215) (436,430)	103,342 (3,984) (253) (152,775)	219,812 4,048 (4,748) (394,159)	1,012,584 (246,931) (1,414,012)
Closing net book amount	4,367,784	12,543,472	4,438,296	613,898	2,339,203	24,302,653
At 31 December 2013 Cost Accumulated depreciation Impairment	6,186,344 (1,818,560) —	15,114,616 (2,571,144) —	7,486,484 (3,048,188) —	1,711,693 (1,097,795)	5,579,411 (3,237,435) (2,773)	36,078,548 (11,773,122) (2,773)
Net book amount	4,367,784	12,543,472	4,438,296	613,898	2,339,203	24,302,653

# 6. FIXED ASSETS (continued)

			Com	pany		
	Buildings <i>RMB'000</i>	Tracks, bridges and service roads <i>RMB'000</i>	Locomotives and rolling stock <i>RMB'000</i>	Communications and signalling systems <i>RMB'000</i>	Other machinery and equipment RMB'000	<b>Total</b> <i>RMB'000</i>
<b>At 1 January 2012</b> Cost Accumulated depreciation Impairment	4,940,176 (1,355,465) —	14,726,208 (2,169,345) —	6,874,014 (2,298,881) (1,957)	1,510,870 (791,297) —	4,974,942 (2,500,944) (2,791)	33,026,210 (9,115,932) (4,748)
Net book amount	3,584,711	12,556,863	4,573,176	719,573	2,471,207	23,905,530
Year ended 31 December 2012 Opening net book amount Additions Transfer from construction-in-progress (Note 7) Reclassifications Disposals	3,584,711 124 818,849 (535) (497)	12,556,863 — 290,042 1,286 (120,562)	4,573,176 565,143 42,685 (44,904)	719,573 33,157 63,510 (63)	2,471,207 118,907 145,388 (751) (1,321)	23,905,530 717,331 1,360,474 (167,347)
Impairment Depreciation charges	(190,616)	(208,368)	(414,260)	(159,939)	(404,672)	(1,377,855)
Closing net book amount	4,212,036	12,519,261	4,723,797	656,238	2,328,776	24,440,108
At 31 December 2012 Cost Accumulated depreciation Impairment	5,756,761 (1,544,725) —	14,887,228 (2,367,967) —	7,374,288 (2,650,491)	1,607,455 (951,217) —	5,191,652 (2,860,103) (2,773)	34,817,384 (10,374,503) (2,773)
Net book amount	4,212,036	12,519,261	4,723,797	656,238	2,328,776	24,440,108
Year ended 31 December 2013 Opening net book amount Additions due to business combination ( <i>Note 39</i> ) Other additions	4,212,036 96,879 446	12,519,261 10,431	4,723,797 48,307 85,495	656,238 	2,328,776 41,198 130,664	24,440,108 196,815 227,935
Transfer from construction-in-progress ( <i>Note 7</i> ) Reclassifications Disposals Depreciation charges	220,296 (64) (565) (217,368)	433,301 (219,684) (210,278)	35,343 (18,215) (436,430)	103,342 (3,984) (253) (152,775)	204,446 4,048 (4,672) (392,474)	996,728 (243,389) (1,409,325)
Closing net book amount	4,311,660	12,533,031	4,438,297	613,898	2,311,986	24,208,872
At 31 December 2013 Cost Accumulated depreciation Impairment	6,073,310 (1,761,650) —	15,084,027 (2,550,996) —	7,486,484 (3,048,187) —	1,711,693 (1,097,795) —	5,537,755 (3,222,996) (2,773)	35,893,269 (11,681,624) (2,773)
Net book amount	4,311,660	12,533,031	4,438,297	613,898	2,311,986	24,208,872



### 6. FIXED ASSETS (continued)

As at 31 December 2013, the ownership certificates of certain buildings of the Group and the Company with an aggregate carrying value of approximately RMB1,703,324,000 and RMB1,656,604,000, respectively (2012: RMB1,614,967,000 and RMB1,565,116,000) had not been obtained by the Group and the Company. After consultation made with the Company's legal counsel, the directors of the Company consider that there is no legal restriction for the Group or the Company to apply for and obtain the ownership certificates of such buildings and it should not lead to any significant adverse impact on the operations of the Group or the Company.

As at 31 December 2013, fixed assets of the Group and the Company with an aggregate net book value of approximately RMB76,164,000 (2012: RMB46,876,000) had been fully depreciated but they were still in use.

	Group		Com	pany
	2013 <i>RMB′000</i>	2012 <i>RMB'000</i>	2013 <i>RMB′000</i>	2012 <i>RMB'000</i>
At 1 January Additions due to business combination ( <i>Note 39</i> ) Other additions Transfer to fixed assets ( <i>Note 6</i> )	679,528 2,700 1,021,065 (1,012,584)	911,962 — 1,131,775 (1,364,209)	679,528 2,700 1,005,209 (996,728)	911,962 
Transfer to leasehold land (Note 8)	(147,359)	(1,504,209)	(147,359)	(1,300,474)
At 31 December	543,350	679,528	543,350	679,528

# 7. CONSTRUCTION-IN-PROGRESS


Construction-in-progress as at 31 December 2013 mainly comprises the construction of new railway stations and improvement on the existing railway equipment in the PRC.

For the year ended 31 December 2013, no interest expense (2012: Nil) was capitalised in the construction-in-progress balance as the impact of interest capitalisation was not material.

# 8. LEASEHOLD LAND PAYMENTS

The Group's interests in leasehold land represent prepaid operating lease payments in the PRC and its net book value are analyzed as follows:

	<b>Group</b> <i>RMB'000</i>	Company RMB'000
At 1 January 2012		
At 1 January 2012 Cost	791,213	750,709
Accumulated amortisation	(246,810)	(238,161)
Net book amount	544,403	512,548
Year ended 31 December 2012	, i i i i i i i i i i i i i i i i i i i	
Opening net book amount	544,403	512,548
Amortisation charges	(15,988)	(15,001)
Disposal	(119)	
Closing net book amount	528,296	497,547
At 31 December 2012		
Cost	791,054	750,709
Accumulated amortisation	(262,758)	(253,162)
Net book amount	528,296	497,547
Year ended 31 December 2013		
Opening net book amount	528,296	497,547
Addition	147,359	147,359
Amortisation charges	(15,921)	(15,001)
Disposal	(2,141)	
Closing net book amount	657,593	629,905
At 31 December 2013		
Cost	935,572	898,068
Accumulated amortisation	(277,979)	(268,163)
Net book amount	657,593	629,905



# 8. LEASEHOLD LAND PAYMENTS (continued)

As at 31 December 2013, land use right certificates of certain parcels of land of the Group and the Company with an aggregate area of 2,810,497 and 2,638,867 square meters (2012: 1,280,231 and 1,108,601 square meters), respectively had not been obtained. After consultation made with the Company's legal counsel, the directors consider that there is no legal restriction for the Group or the Company to apply for and obtain the land use right certificates and it should not lead to any significant adverse impact on the operations of the Group or the Company.

The remaining lease period of leasehold land as at 31 December 2013 was as follows:

Group	2013 <i>RMB'000</i>	2012 <i>RMB'000</i>
Lease of between 10 to 50 years	657,593	528,296
Company	2013 <i>RMB'000</i>	2012 <i>RMB'000</i>
Lease of between 10 to 50 years	629,905	497,547

### 9. GOODWILL

Group and Company	RMB'000
Year ended 31 December 2012 and 2013 Opening net book amount Additions	281,255 —
Closing net book amount	281,255
At 31 December 2012 and 2013 Cost Accumulated impairment	281,255 —
Net book amount	281,255

The goodwill balance arose from the excess of a purchase consideration paid by the Company over the aggregate fair values of the identifiable assets, liabilities and contingent liabilities of the Yangcheng Railway Business acquired by the Company.

### 9. GOODWILL (continued)

Prior to 1 January 2009, the goodwill had been allocated to a cash-generating units ("CGU") comprising the Yangcheng Railway Business. The recoverable amount of that CGU is determined based on value-in-use calculations and no impairment losses had been recognised prior to 1 January 2009.

On 1 January 2009, the Group integrated the Yangcheng Railway Business with the Group's railway business in order to improve operation efficiency. As a result, the management considers that the Yangcheng Railway Business and the Group's remaining railway business (collectively the "Combined Railway Business") represents the lowest level of cash-generating units within the Group at which goodwill is monitored for internal management purposes. In addition, the Combined Railway Business is not larger than an operating segment determined under with IFRS 8. Therefore, the Group has reallocated the goodwill to the cash generating unit ("CGU") comprising the Combined Railway Business.

The recoverable amount of the CGU is determined based on value-in-use calculations. These calculations use pre-tax cash flow projections based on financial forecasts prepared by management covering a five-year period. Cash flows beyond the five-year period are extrapolated using the estimated growth rates stated below.


The key assumptions used for value-in-use calculations are as follows:

Railroad business	2013	2012
Gross margin	28.77%	26.73%
Growth rate	2%	2%
Discount rate	12.44%	11.26%

Management estimated the gross margin and growth rate based on past performance and its expectations for the market development. The discount rate used is pre-tax and reflect specific risks relating to the railroad business segment.

If the budgeted growth rate used in the value-in-use calculation for the CGU in railroad business had been 10% lower than management's estimates as at 31 December 2013, the Group would have no impairment recognised against goodwill.

If the estimated pre-tax discount rate applied to the discounted cash flows for the CGU in railroad business had been 1% higher than management's estimates as at 31 December 2013, the Group would have no impairment recognised against goodwill.



# **10. INVESTMENTS IN SUBSIDIARIES**

	Company 2013 <i>RMB'000</i>	2012 <i>RMB'000</i>
Unlisted shares, at cost	86,721	80,774

(i) As at 31 December 2013, the Company had direct or indirect interests in the following subsidiaries which are incorporated/established and are operating in the PRC:

Name of the entity	Date of incorporation/ establishment	interest a	e of equity ttributable company Indirectly	Paid-in capital	Principal activities
Dongguan Changsheng Enterprise Company Limited	22 May 1992	51%	-	RMB38,000,000	Warehousing
Shenzhen Fu Yuan Enterprise Development Company Limited	1 November 1991	100%	-	RMB18,500,000	Hotel management
Shenzhen Pinghu Qun Yi Railway Store Loading and Unloading Company Limited ("Shenzhen Pinghu Qun Yi") (Note a)	11 September 1993	100%	-	RMB10,000,000	Cargo loading and unloading, warehousing, freight transportation
Shenzhen Nantie Construction Supervision Company Limited	8 May 1995	67.46%	9.2%	RMB3,000,000	Supervision of construction projects
Shenzhen Railway Property Management Company Limited	13 November 2001	-	100%	RMB3,000,000	Property management
Shenzhen Guangshen Railway Travel Service	16 August 1995	75%	25%	RMB2,400,000	Travel agency
Shenzhen Shenhuasheng Storage and Transportation Company Limited	2 January 1985	41.5%	58.5%	RMB2,000,000	Warehousing, freight transport and packaging agency services
Shenzhen Guangshen Railway Economic and Trade Enterprise Company Limited	7 March 2002	-	100%	RMB2,000,000	Catering management
Shenzhen Railway Station Passenger Services Company Limited	18 December 1986	100%	-	RMB1,500,000	Catering services and sales of merchandise
Guangshen Railway Station Dongqun Trade and Commerce Service Company Limited	23 November 1992	100%	-	RMB1,020,000	Sales of merchandises
Guangzhou Tielian Economy Development Company Limited ("Guangzhou Tielian")	27 December 1994	50.50%	-	RMB1,000,000	Warehousing and freight transport agency services
Guangzhou Railway Huangpu Service Company Limited	15 March 1985	100%	_	RMB379,000	Cargo loading and unloading, warehousing, freight transportation

All the above subsidiaries are limited liability companies.

### 10. INVESTMENTS IN SUBSIDIARIES (continued)

#### Note a:

In 2013, the Company acquired an additional 45% interest in Shenzhen Pinghu Qun Yi for a cash consideration of RMB5,947,000. The difference between the fair value of the consideration paid and the relevant share of the carrying amount of net assets of Shenzhen Pinghu Qun Yi acquired amounting to RMB1,804,000 was recorded in share premium of equity. After the acquisition, the interest in Shenzhen Pinghu Qun Yi held directly by the Company increased from 55% to 100%.

As at 31 December 2013, the total non-controlling interests was RMB43,821,000 (2012: RMB50,849,000), which was not material to the Group. Therefore, no information on subsidiaries with material non-controlling interests is disclosed.

### 11. INVESTMENTS IN ASSOCIATES

	Group		Comp	bany
	2013	2012	2013	2012
	<i>RMB'000</i>	<i>RMB'000</i>	<i>RMB'000</i>	<i>RMB'000</i>
Unlisted shares, at cost			210,529	210,529
Share of net assets	171,743	166,515		—
<i>Less:</i> provision for impairment in value ( <i>Note a</i> )	(29,689)	(29,689)	(99,454)	(99,454)
	142,054	136,826	111,075	111,075


#### Note a:

The impairment provision at the Group level as at 31 December 2013 represents full provision for full impairment loss in investment in Zengcheng Lihua Stock Company Limited ("Zengcheng Lihua") of approximately RMB29,689,000 (2012: RMB29,689,000) made in prior years ("Zengcheng Lihua Provision").

The provision balance at the Company level as at 31 December 2013 includes the Zengcheng Lihua Provision and provision for impairment loss of the Company's investment in Guangzhou Tiecheng Enterprise Company Limited ("Tiecheng") amounting to approximately RMB69,765,000 (2012: RMB69,765,000).

The movement of investments in associates of the Group and Company during the year is as follows:

	Gr	oup	Company		
	2013	2012	2013	2012	
	<i>RMB′000</i>	<i>RMB'000</i>	<i>RMB'000</i>	<i>RMB'000</i>	
Beginning of the year	136,826	125,920	111,075	111,075	
Share of results after tax	5,228	10,906	—	—	
End of the year	142,054	136,826	111,075	111,075	



# 11. INVESTMENTS IN ASSOCIATES (continued)

As at 31 December 2013, the Group and the Company had direct interests in the following companies which are incorporated/established and are operating in the PRC:

Name of the entity	Date of incorporation/ establishment	Percentage of equity interest attributable to the Company	Paid-in capital	Principal activities
Tiecheng	2 May 1995	49%	RMB343,050,000	Properties leasing and trading of merchandise
Shenzhen Guangshen Railway Civil Engineering Company ("Shentu")	1 March 1984	49%	RMB64,000,000	Construction of railroad properties
Zengcheng Lihua	30 July 1992	26.98%	RMB107,054,682	Real estate construction, provision of warehousing, cargo uploading and unloading services

All the above associates are limited liability companies and they are unlisted companies.


Set out below are the summarised financial information for Tiecheng, Shentu and Zengcheng Lihua which are accounted for using the equity method.

	Assets RMB'000	Liabilities RMB'000	<b>Revenue</b> <i>RMB'000</i>	<b>Profit</b> <i>RMB'000</i>	% interest held
<b>2013</b> Tiecheng Shentu Zengcheng Lihua	424,647 737,001 134,290 1,295,938	226,672 645,070 406,862 1,278,604	32,338 636,588 5,516 674,442	4,927 5,743 (6,898) 3,772	49% 49% 27%
<b>2012</b> Tiecheng Shentu Zengcheng Lihua	446,310 671,106 138,709 1,256,125	253,261 584,917 404,382 1,242,560	48,007 625,634 4,165 677,806	17,869 4,388 (4,291) 17,966	49% 49% 27%

# 11. INVESTMENTS IN ASSOCIATES (continued)

Reconciliation of the summarised financial information presented to the carrying amount of its interest in associates.

Summarised financial	Tiec	heng	She	entu	Zengche	eng Lihua	Тс	tal
information	2013 <i>RMB'000</i>	2012 <i>RMB'000</i>	2013 <i>RMB'000</i>	2012 <i>RMB'000</i>	2013 <i>RMB'000</i>	2012 <i>RMB'000</i>	2013 <i>RMB'000</i>	2012 <i>RMB'000</i>
<b>Opening net assets</b> Profit for the year Other comprehensive income	193,048 4,927 —	175,180 17,869 —	86,189 5,743 —	81,801 4,388 —	(265,674) (6,898) —	(261,383) (4,291) —	13,563 3,772 —	(4,402) 17,966 —
Closing net assets Interest in associates Goodwill	197,975 49% —	193,049 49% —	91,932 49% —	86,189 49% —	(272,572) 27% —	(265,674) 27% —	17,335 —	13,564 —
Carrying value	97,008	94,594	45,046	42,232	_		142,054	136,826



# 12. DEFERRED TAX ASSETS/(LIABILITIES)

The analysis of deferred tax assets and deferred tax liabilities is as follows:

	Group		Comp	bany
	2013 <i>RMB'000</i>	2012 <i>RMB′000</i>	2013 <i>RMB'000</i>	2012 <i>RMB'000</i>
Deferred tax assets:				
<ul> <li>Deferred tax assets to be recovered after more than 12 months</li> <li>Deferred tax assets to be recovered within</li> </ul>	85,513	108,170	85,406	107,673
12 months	27,096	29,744	27,096	29,373
	112,609	137,914	112,502	137,046
<b>Deferred tax liabilities:</b> — Deferred tax liabilities to crystallise after				
more than 12 months	(20,954)	(28,399)	(20,954)	(28,399)
<ul> <li>Deferred tax liabilities to crystallise within 12 months</li> </ul>	(428)	(354)	(428)	(354)
	(21,382)	(28,753)	(21,382)	(28,753)
Deferred tax assets (net)	91,227	109,161	91,120	108,293


The gross movement on the deferred income tax account is as follows:

	Group		Company	
	2013 <i>RMB'000</i>	2012 <i>RMB'000</i>	2013 <i>RMB'000</i>	2012 <i>RMB'000</i>
At 1 January	109,161	108,079	108,293	106,659
Charged to the comprehensive income statement (Note 32)	(17,934)	1,082	(17,173)	1,634
At 31 December	91,227	109,161	91,120	108,293

# 12. DEFERRED TAX ASSETS/(LIABILITIES) (continued)

The movement in deferred tax assets and liabilities of the Group and the Company during the year, without taking into consideration the offsetting of balances within the same tax jurisdiction, is as follows:

	At 1 January 2012 <i>RMB'000</i>	Charged/ (Credited) to the comprehensive income statement <i>RMB'000</i>	Group At 31 December 2012 <i>RMB'000</i>	Credited to the comprehensive income statement <i>RMB'000</i>	At 31 December 2013 <i>RMB'000</i>
Deferred tax assets:					
Impairment provision for receivables	20,438	365	20,803	(1,518)	19,285
Impairment provision for fixed assets and construction-	_0,.00		_0,000	(-//	
in-progress	3,039	(493)	2,546	(13)	2,533
Impairment provision for interests in associates	7,422	_	7,422	_	7,422
Impairment provision for materials and supplies	5,398	(887)	4,511	_	4,511
Difference in accounting base and tax base of the	,				
government grants	22,713	(728)	21,985	(714)	21,271
Difference in accounting base and tax base of employee					
benefits obligations	73,773	3,909	77,682	(23,060)	54,622
Loss on disposal of fixed assets	2,915	-	2,915	-	2,915
Other	50	_	50	_	50
	135,748	2,166	137,914	(25,305)	112,609



# 12. DEFERRED TAX ASSETS/(LIABILITIES) (continued)

	At 1 January 2012 <i>RMB'000</i>	Charged/ (Credited) to the comprehensive income statement <i>RMB'000</i>	Company At 31 December 2012 <i>RMB'000</i>	Credited to the comprehensive income statement <i>RMB'000</i>	At 31 December 2013 <i>RMB'000</i>
Deferred tax assets:					
Impairment provision for receivables	20,402	365	20,767	(1,518)	19,249
Impairment provision for fixed assets and construction-	- / -		- 1 -	( ) )	- 1 -
in-progress	3,039	(493)	2,546	(13)	2,533
Impairment provision for interests in associates	7,422	_	7,422	_	7,422
Impairment provision for materials and supplies	5,398	(887)	4,511	-	4,511
Difference in accounting base and tax base of the					
government grants	22,713	(728)	21,985	(714)	21,271
Difference in accounting base and tax base of employee					
benefits obligations	72,439	4,461	76,900	(22,299)	54,601
Loss on disposal of fixed assets	2,915	_	2,915	-	2,915
	134,328	2,718	137,046	(24,544)	112,502

	At 1 January 2012 <i>RMB'000</i>	Credited/ (Charged) to the comprehensive income statement <i>RMB'000</i>	Group and Compan At 31 December 2012 <i>RMB'000</i>	y Credited/ (Charged) to the comprehensive income statement <i>RMB'000</i>	At 31 December 2013 <i>RMB'000</i>
Deferred tax liabilities: Difference in accounting base and tax base in recognition of fixed assets Others	19,231 8,438	(58) 1,142	19,173 9,580	(8,142) 771	11,031 10,351
	27,669	1,084	28,753	(7,371)	21,382

# 12. DEFERRED TAX ASSETS/(LIABILITIES) (continued)

Deferred income tax assets are recognised for tax loss carry-forwards to the extent that the realisation of the related tax benefit through future taxable profits is probable.

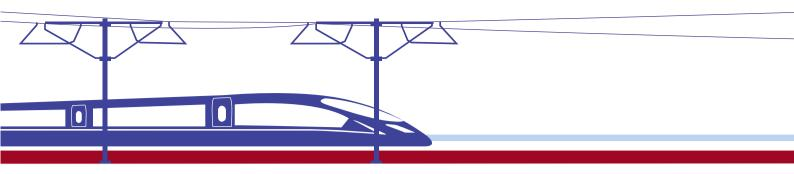
Deferred income tax assets are recognised for tax loss carry-forwards and other temporary difference to the extent that the realisation of the related tax benefit through future taxable profits is probable. The Group did not recognise deferred income tax assets in respect of tax losses and other temporary difference amounting to RMB14,894,000 (2012: RMB11,475,000) that can be carried forward against future taxable income as follows:

	Group		Company	
	2013 <i>RMB'000</i>	2012 <i>RMB'000</i>	2013 <i>RMB'000</i>	2012 <i>RMB'000</i>
Tax losses can be carried forward (Note a) Deductible temporary differences	11,572 3,322	7,895 3,580	Ξ	_
	14,894	11,475	_	

Note a:

The tax loss carry-forwards in which no deferred income tax assets were recognised amounting to RMB46,288,000 (2012: RMB31,581,000) will expire in the following years:

	Group	
	2013 <i>RMB'000</i>	2012 <i>RMB′000</i>
2014	2,022	2,022
2015	1,839	3,169
2016	10,984	10,985
2017	15,405	15,405
2018	16,038	
	46,288	31,581




# 13. LONG-TERM PREPAID EXPENSES

The movements of long-term prepaid expenses are set forth as follows:

	Group		Comp	any
	2013	2012	2013	2012
	RMB'000	RMB'000	RMB'000	RMB'000
At 1 January	40.007		47 569	
Cost	48,397	_	47,563	_
Accumulated amortisation	(8,277)		(8,134)	
Net book amount	40,120	_	39,429	_
	+0/120		55,725	
Year ended 31 December				
	40 1 20		20 420	
Opening net book amount Additions due to business combination	40,120		39,429	
	450		450	
<i>(Note 39)</i> Other additions				
Transfer	5,856	45,557	5,606	44,772
Amortisation	(12.000)	1,800	(12 607)	1,789
Amorusation	(12,898)	(7,237)	(12,697)	(7,132)
Closing net book amount	33,528	40,120	32,788	39,429
At 31 December				
Cost	54,703	48,397	53,619	47,563
Accumulated amortisation	(21,175)	(8,277)	(20,831)	(8,134)
Net book amount	33,528	40,120	32,788	39,429

# 14. FINANCIAL INSTRUMENTS BY CATEGORY

Group	Loans and receivables RMB'000	Available- for-sale RMB'000	<b>Total</b> <i>RMB'000</i>
Assets as per consolidated balance sheet As at 31 December 2013:			
Available-for-sale investments (Note 15)	_	53,826	53,826
Long-term receivable (Note 16)	29,588		29,588
Trade and other receivables excluding	,		,
prepayments (Notes 18 and 19)	1,725,513	_	1,725,513
Short-term deposits (Note 20)	4,483,600	—	4,483,600
Cash and cash equivalents (Note 20)	412,678	—	412,678
		== == =	6 707 007
Total	6,651,379	53,826	6,705,205
As at 31 December 2012:			
		E2 026	E2 026
Available-for-sale investments (Note 15) Long-term receivable (Note 16)	30,863	53,826	53,826 30,863
Trade and other receivables excluding	50,005		50,005
prepayments (Notes 18 and 19)	1,124,127	_	1,124,127
Short-term deposits ( <i>Note 20</i> )	4,174,000	_	4,174,000
Cash and cash equivalents (Note 20)	675,013	_	675,013
	,		· ·
Total	6,004,003	53,826	6,057,829




## 14. FINANCIAL INSTRUMENTS BY CATEGORY (continued)

Group	Other financial liabilities <i>RMB'000</i>
Liabilities as per consolidated balance sheet	
As at 31 December 2013:	
Bonds payable (Note 24)	3,492,723
Trade and other payables excluding statutory liabilities and advance	
(Notes 26 and 27)	1,417,630
Dividends payable	146
Payables for fixed assets and construction-in-progress	856,837
Total	5,767,336
As at 31 December 2012:	
Bonds payable (Note 24)	3,485,473
Trade and other payables excluding statutory liabilities and advance	-,,
(Notes 26 and 27)	1,565,391
Dividends payable	15
Payables for fixed assets and construction-in-progress	915,081
Total	5,965,960

## 14. FINANCIAL INSTRUMENTS BY CATEGORY (continued)

Company	Loans and receivables RMB'000	Available- for-sale RMB'000	<b>Total</b> <i>RMB'000</i>
Assets as per balance sheet			
As at 31 December 2013:		52 100	F2 100
Available-for-sale investments (Note 15)		52,108	52,108
Long-term receivable (Note 16)	29,588	_	29,588
Trade and other receivables excluding	4 764 456		4 764 456
prepayments (Notes 18 and 19)	1,764,156		1,764,156
Short-term deposits (Notes 20)	4,480,000		4,480,000
Cash and cash equivalents (Notes 20)	404,626	—	404,626
Total	6,678,370	52,108	6,730,478
As at 31 December 2012:			
Available-for-sale investments (Note 15)	_	52,108	52,108
Long-term receivable (Note 16)	30,863	,	30,863
Trade and other receivables excluding	,		,
prepayments (Notes 18 and 19)	1,168,851	_	1,168,851
Short-term deposits (Notes 20)	4,168,000	_	4,168,000
Cash and cash equivalents (Notes 20)	659,459	_	659,459
	,		,
Total	6,027,173	52,108	6,079,281



## 14. FINANCIAL INSTRUMENTS BY CATEGORY (continued)

Company	Other financial liabilities <i>RMB'000</i>
Liabilities as per balance sheet	
As at 31 December 2013:	
Bonds payable (Note 24)	3,492,723
Trade and other payables excluding statutory liabilities and advance	, ,
(Notes 26 and 27)	1,432,742
Dividends payable	19
Payables for fixed assets and construction-in-progress	856,574
Total	5,782,058
As at 31 December 2012:	
Bonds payable (Note 24)	3,485,473
Trade and other payables excluding statutory liabilities and advance	5,105,175
(Notes 26 and 27)	1,596,786
Dividends payable	15
Payables for fixed assets and construction-in-progress	914,926
Total	5,997,200

## 15. AVAILABLE-FOR-SALE INVESTMENTS

	Group		Com	pany
	2013	2012	2013	2012
	RMB'000	RMB'000	RMB'000	RMB'000
Beginning and the end of the year	53,826	53,826	52,108	52,108


The equity interests held by the Group and Company in most of these investments are less than 10%. The directors of the Company are of the opinion that no quoted market price in an active market was available for these investments and their fair values could not be reliably measured by alternative valuation methods. In accordance with the provisions under IFRS, the above non-current available-for-sale investments are carried at cost subject to review for impairment loss. As at 31 December 2013, no impairment provision was considered necessary by the directors.

#### 16. LONG-TERM RECEIVABLE

	Group and Company 2013 20 <i>RMB'000 RMB'0</i>		
Opening net book amount Unwinding of interest accrued (Note 30) Repayment received	30,863 3,725 (5,000)	34,108 4,755 (8,000)	
Closing net book amount	29,588	30,863	

The long-term receivable balance represents freight service fees receivable from a third party customer which was acquired from Yangcheng Railway Business. On the acquisition date of Yangcheng Railway Business, it was remeasured at its then fair value, which was assessed by the discounted cash flow method by making reference to the repayment schedule agreed by both parties.

The balance is subsequently carried at amortised cost using an average effective interest rate of 6.54%.



## **17. MATERIALS AND SUPPLIES**

	Group		Company	
	2013	2012	2013	2012
	<i>RMB′000</i>	<i>RMB'000</i>	<i>RMB'000</i>	<i>RMB'000</i>
Raw materials	183,676	227,772	179,905	224,169
Reusable rail-line track materials	104,338	103,991	104,338	103,991
Accessories	100,281	101,771	100,281	101,771
Retailing consumables	3,652	3,763	—	—
	391,947	437,297	384,524	429,931

The costs of materials and supplies consumed by the Group during the year were recognised as 'operating expenses' in the amount of approximately RMB1,925,798,000 (2012: RMB1,850,297,000).

For the year ended 31 December 2013, the balance of the provision for write-down of materials and supplies to net realisable values was approximately RMB18,044,000 (2012: RMB18,044,000). No additional provision was made in 2013.

#### 18. TRADE RECEIVABLES

	Group		Company	
	2013 <i>RMB'000</i>	2012 <i>RMB'000</i>	2013 <i>RMB'000</i>	2012 <i>RMB'000</i>
Trade receivables	1,561,109	1,005,932	1,553,587	1,000,754
Including: receivables from related parties	326,826	226,938	325,342	224,952
Less: Provision for impairment of receivables	(6,195)	(5,907)	(5,945)	(5,657)
	1,554,914	1,000,025	1,547,642	995,097

As at 31 December 2013, the Group and Company's trade receivables were all denominated in RMB (2012: RMB).


#### 18. TRADE RECEIVABLES (continued)

The passenger railroad services are usually transacted on a cash basis. The Group does not have formal contractual credit terms agreed with its customers for freight services but the trade receivables are usually settled within a period less than one year. As a result, the Group regards any receivable balance within a one-year credit period being not overdue. The aging analysis of the outstanding trade receivables is as follows:

	Group		Company	
	2013	2012	2013	2012
	<i>RMB′000</i>	<i>RMB'000</i>	<i>RMB'000</i>	<i>RMB'000</i>
Within 1 year	1,460,387	939,378	1,454,003	935,303
Over 1 year but within 2 years	56,284	48,881	55,990	48,616
Over 2 years but within 3 years	27,235	6,653	27,231	6,065
Over 3 years	17,203	11,020	16,363	10,770
	1,561,109	1,005,932	1,553,587	1,000,754

As at 31 December 2013, the Group and the Company's trade receivables of approximately RMB94,527,000 (2012: RMB60,646,000) and RMB93,639,000 (2012: RMB59,793,000), respectively were past due but not impaired. These relate to a number of independent customers for whom there is no significant financial difficulty and based on past experience, the overdue amounts can be recovered. The aging analysis of these trade receivables is as follows:

	Group		Company	
	2013	2012	2013	2012
	RMB'000	RMB'000	RMB'000	RMB'000
Over 1 year but within 2 years	56,284	48,881	55,990	48,616
Over 2 year but within 3 years	27,235	6,653	27,231	6,065
Over 3 years	11,008	5,112	10,418	5,112
	94,527	60,646	93,639	59,793



#### 18. TRADE RECEIVABLES (continued)

As at 31 December 2013, the Group and the Company's trade receivables of approximately RMB6,195,000 (2012: RMB5,907,000) and RMB5,945,000 (2012: RMB5,657,000), respectively had been impaired and provided for. The amount of the provision made by the Group and the Company was approximately RMB6,195,000 and RMB5,945,000 respectively as at 31 December 2013 (2012: RMB5,907,000 and RMB5,657,000). The impaired receivable balances were mainly related to the provision of freight transportation services. The related customers were in unexpected difficult financial conditions. The aging analysis of these receivables is as follows:

	Gro	Group		pany
	2013 <i>RMB'000</i>	2012 <i>RMB'000</i>	2013 <i>RMB'000</i>	2012 <i>RMB'000</i>
Over 5 years	6,195	5,907	5,945	5,657

Movements on the provision for impairment of trade receivables are as follows:

	Group		Company	
	2013 <i>RMB'000</i>	2012 <i>RMB′000</i>	2013 <i>RMB′000</i>	2012 <i>RMB'000</i>
<b>At 1 January</b> Provision for impairment loss Reversal of impairment loss provision Receivables written off during the year	5,907 591 (19)	5,244 663 —	5,657 591 (19)	4,994 663 —
as uncollectible	(284)	_	(284)	
At 31 December	6,195	5,907	5,945	5,657


The creation and release of provision for impaired receivables have been included in operating expenses in the comprehensive income statement. Amounts charged to the allowance account are generally written off against the gross accounts receivable balances when there is no expectation of recovering additional cash.

The maximum exposure to credit risk at the reporting date is the carrying value mentioned above. The Group does not hold any collateral as security.

#### **19. PREPAYMENTS AND OTHER RECEIVABLES**

	Group		Com	
	2013 <i>RMB'000</i>	2012 <i>RMB'000</i>	2013 <i>RMB'000</i>	2012 <i>RMB'000</i>
Due from third parties	155,638	110,523	149,615	108,937
Due from subsidiaries	-	· _	51,786	51,075
Due from related parties	88,735	36,865	88,735	36,834
	244,373	147,388	290,136	196,846
	Gro 2013	<b>up</b> 2012	<b>Company</b> <b>2013</b> 20	
	RMB'000	RMB'000	RMB'000	RMB'000
Other receivables Less: Provision for impairment loss (Note a)	232,317 (61,718)	192,229 (68,127)	277,363 (60,849)	240,963 (67,209)
Other receivables, net ( <i>Note b</i> ) Prepayments ( <i>Note c</i> )	170,599 73,774	124,102 23,286	216,514 73,622	173,754 23,092
	244,373	147,388	290,136	196,846

- (a) Included in the amount was a provision of approximately RMB24,965,000 set up by the Company in prior years, against the principal balance of a deposit placed with a deposit-taking agency, Zeng Cheng City Li Cheng Credit Cooperative ("Li Cheng"). The Company was unable to recover the deposit from Li Cheng upon maturity and the Company has initiated several legal proceedings against Li Cheng in order to enforce recovery but without success.
- (b) Other receivables mainly represent miscellaneous deposits and receivables arising during the course of the provision of non-railway transportation services by the Group and the Company.
- (c) Prepayments mainly represent amounts paid in advance to the suppliers for utilities and other operating expenses of the Group and the Company.



#### 19. PREPAYMENTS AND OTHER RECEIVABLES (continued)

Movements on the provision for impairment of other receivables are as follows:

	Group		Company	
	2013	2012	2013	2012
	<i>RMB'000</i>	<i>RMB'000</i>	<i>RMB'000</i>	<i>RMB'000</i>
<b>At 1 January</b>	68,127	67,214	67,209	66,408
Provision for impairment loss	43	914	43	802
Reversal of impairment loss provision	(6,452)	(1)	(6,403)	(1)
At 31 December	61,718	68,127	60,849	67,209

The carrying amounts of the Group's and the Company's prepayment and other receivables are denominated in the following currencies:

	Gre	Group		pany
	2013	2012	2013	2012
	<i>RMB′000</i>	<i>RMB'000</i>	<i>RMB'000</i>	<i>RMB'000</i>
RMB	244,338	147,154	290,101	196,612
HKD	35	234	35	234
	244,373	147,388	290,136	196,846

The maximum exposure to credit risk at the reporting date is the carrying value of each class of receivable mentioned above. The Group does not hold any collateral as security.


#### 20. CASH AND CASH EQUIVALENTS AND SHORT-TERM DEPOSITS

	Group		Company	
	2013	2012	2013	2012
	RMB'000	RMB'000	RMB'000	RMB'000
Cash at bank and on hand Term deposits with initial term of no longer	321,178	427,513	314,626	419,459
than three months	91,500	247,500	90,000	240,000
Cash and cash equivalents Term deposits with initial term of over three	412,678	675,013	404,626	659,459
months (Note a)	4,483,600	4,174,000	4,480,000	4,168,000
	4,896,278	4,849,013	4,884,626	4,827,459

Note a: The original effective interest rate of time deposits was 3.05% (2012: 3.21%).

The carrying amounts of the cash and cash equivalents and short-term deposits are denominated in the following currencies:

	Gr	oup	Company	
	2013 <i>RMB'000</i>	2012 <i>RMB'000</i>	2013 <i>RMB'000</i>	2012 <i>RMB'000</i>
USD	69	39	69	39
HKD RMB	18,561 4,877,648	60,910 4,788,064	18,561 4,865,996	60,910 4,766,510
	4,896,278	4,849,013	4,884,626	4,827,459



#### 21. SHARE CAPITAL

As at 31 December 2013, the total authorised number of ordinary shares is 7,083,537,000 shares (2012: 7,083,537,000 shares) with a par value of RMB1.00 per share (2012: RMB1.00 per share). These shares are divided into A shares and H shares. They rank pari passu against each other. (2012: divided into A shares and H shares. They rank pari passu against each other (see details below).)

Group and Company	As at 31 December 2012 <i>RMB'000</i>	Movement <i>RMB'000</i>	As at 31 December 2013 <i>RMB'000</i>
Authorised, issued and fully paid: Listed shares — H shares — A shares	1,431,300 5,652,237	=	1,431,300 5,652,237
Total	7,083,537	_	7,083,537

#### 22. RESERVES

According to the provisions of the articles of association of the Company, the Company shall first set aside 10% of its profit after tax attributable to shareholders as indicated in the Company's statutory financial statements for the statutory surplus reserve (except where the reserve has reached 50% of the Company's registered share capital) in each year. The Company may also make appropriations from its profit attributable to shareholders to a discretionary surplus reserve, provided that it is approved by a resolution passed in a shareholders' general meeting. These reserves cannot be used for purposes other than those for which they are created and are not distributable as cash dividends without the prior approval obtained from the shareholders in a shareholders' general meeting under specific circumstances.

When the statutory surplus reserve is not sufficient to make good for any losses of the Company in previous years, the current year profit attributable to shareholders shall be used to make good the losses before any allocations are set aside for the statutory surplus reserve.

#### 22. RESERVES (continued)

The statutory surplus reserve, the discretionary surplus reserve and the share premium account could be converted into share capital of the Company provided it is approved by a resolution passed in a shareholders' general meeting with the provision that the ending balance of the statutory surplus reserve does not fall below 25% of the registered share capital amount. The Company may either allot newly created shares to the shareholders at the same proportion of the existing number of shares held by these shareholders, or it may increase the par value of each share.


For the year ended 31 December 2013 and 2012, the directors proposed the following appropriations to reserves of the Company:

	2013	2013	2012	2012
	Percentage	<i>RMB'000</i>	<i>Percentage</i>	<i>RMB′000</i>
Statutory surplus reserve	10%	128,481	10%	133,171

In accordance with the provisions of the articles of association of the Company, the profit after appropriation to reserves and available for distribution to shareholders shall be the lower of the retained earnings determined under (a) PRC GAAP or (b) IFRS. Due to the fact that the statutory financial statements of the Company have been prepared in accordance with PRC GAAP, the retained earnings so reported may be different from those reported in the statement of changes in shareholders' equity prepared under IFRS contained in these financial statements. The main difference between the retained earnings of the Company determined under PRC GAAP and those determined under IFRS was relating to accounting policies in respect of investment in associates adopted under PRC GAAP and IFRS.

For the year 2013, the movement of `Special reserve — Safety Production Fund' of the Group and Company are as below:

	Group and Con 2013 <i>RMB'000</i>	n <b>pany</b> 2012 <i>RMB'000</i>
Beginning of the year Appropriation Utilization	 200,839 (200,839)	
End of the year	_	



#### 22. RESERVES (continued)

The Company is engaged in passenger and freight transportation business. In accordance with the regulation issued by Ministry of Finance and State Administration of Work Safety, the Company is required to establish a special reserve ("Safety Production Fund") calculated based on the passenger and freight transportation revenue of the previous year using the following percentages:

- (a) 1% for regular freight business;
- (b) 1.5% for passenger transportation, dangerous goods delivery business and other special business.

The Safety Production Fund is mainly used for the renovation and maintenance of security equipment and facilities. For the purpose of the consolidated financial statements under IFRS, such reserve is established through an appropriation from retained earnings based on the aforementioned method. When the Safety Production Fund is actually utilised, the actual expenses incurred are charged to comprehensive income statement. Meanwhile, the Safety Production Fund reserve is released back to retained earnings.

#### 23. DEFERRED INCOME RELATED TO GOVERNMENT GRANTS

	Group and Com	Group and Company		
	2013	2012		
	RMB'000	RMB'000		
Beginning of the year	92,864	96,022		
Additions	2,683	480		
Amortisation (Note 30)	(5,143)	(3,638)		
End of the year	90,404	92,864		

#### 24. BONDS PAYABLE

Group and Company	At 1 January 2013 <i>RMB'000</i>	Addition <i>RMB'000</i>	Amorti- sation <i>RMB'000</i>	At 31 December 2013 <i>RMB'000</i>
09 Guangshen Tie MTN1	3,485,473		7,250	3,492,723


The Company issued bonds of medium terms at a nominal value of RMB3,500,000,000 on 17 December 2009. The bonds will be matured in five years from the issue date at their nominal value of RMB3,500,000,000 and bear a coupon interest rate of 4.79% per annum.

On the issue date, the bonds were recognised based on the residual amounts of the principal after deduction of issuance costs of approximately RMB34,524,000. The bonds are subsequently carried at amortised cost using an average effective interest rate of 5.018% per annum.

The Group's bonds payable were repayable as follows:

	Group and Com 2013 <i>RMB'000</i>	2012 <i>RMB'000</i>
Within one year Between 1 and 2 years	3,492,723 —	3,485,473
	Group and Com 2013 <i>RMB'000</i>	2012 <i>RMB'000</i>
Wholly repayable within 5 years	3,492,723	3,485,473

As the bonds would be mature within one year, they were reclassified as current liabilities as at 31 December 2013.



## 25. EMPLOYEE BENEFITS OBLIGATIONS

	Group		Company	
	2013 <i>RMB'000</i>	2012 <i>RMB′000</i>	2013 <i>RMB'000</i>	2012 <i>RMB′000</i>
Employee benefits obligations Less: current portion included in accruals and	113,733	229,966	113,434	225,804
other payables (Note 27)	(105,824)	(116,065)	(105,525)	(114,581)
	7,909	113,901	7,909	111,223

Note a:

Pursuant to a redundancy plan implemented by the Group in 2006, selected employees who had met certain specified criteria and accepted voluntary redundancy were provided with an offer of early retirement benefits, up to their official age of retirement. Such arrangements required specific approval granted by management of the Group.


With the acquisition of the Yangcheng Railway Business in 2007, the Group has also assumed certain retirement and termination benefits obligations associated with the operations of Yangcheng Railway Business. These obligations mainly include the redundancy termination benefits similar to those mentioned above, as well as the obligation for funding post-retirement medical insurance premiums of retired employees before the acquisition.

## 25. EMPLOYEE BENEFITS OBLIGATIONS (continued)

The employee benefits obligations have been provided for by the Group at amounts equal to the total expected benefit payments. Where the obligation does not fall due within twelve months, the obligation payable has been discounted using a pre-tax rate that reflects management's current market assessment of the time value of money and risk specific to the obligation (the discount rate was determined with reference to market yields at the balance sheet date on high quality investments in the PRC).

The movement in the employee benefits obligation over the year is as follows:

	Gro	Group		pany
	2013	2012	2013	2012
	<i>RMB′000</i>	<i>RMB'000</i>	<i>RMB'000</i>	<i>RMB'000</i>
At 1 January	229,966	237,613	225,804	230,117
Additions <i>(Note 29)</i>		66,650		66,650
Unwinding of interest <i>(Note 31)</i>	9,127	9,415	9,127	9,415
Payments	(125,360)	(83,712)	(121,497)	(80,378)
At 31 December	113,733	229,966	113,434	225,804



## 26. TRADE PAYABLES

	Group		Company	
	2013	2012	2013	2012
	<i>RMB'000</i>	<i>RMB′000</i>	<i>RMB'000</i>	<i>RMB′000</i>
Payables to third parties	666,899	825,527	647,094	813,724
Payables to related parties	273,146	306,097	270,410	304,820
	940,045	1,131,624	917,504	1,118,544

The aging analysis of trade payables was as follows:

	Group		Company	
	2013	2012	2013	2012
	<i>RMB'000</i>	<i>RMB'000</i>	<i>RMB'000</i>	<i>RMB′000</i>
Within 1 year	844,450	1,050,233	822,307	1,037,420
Over 1 year but within 2 years	71,241	50,645	71,024	50,551
Over 2 years but within 3 years	14,232	29,168	14,222	29,148
Over 3 years	10,122	1,578	9,951	1,425
	940,045	1,131,624	917,504	1,118,544


#### 27. ACCRUALS AND OTHER PAYABLES

	Gro	Group		pany
	2013 <i>RMB'000</i>	2012 <i>RMB'000</i>	2013 <i>RMB'000</i>	2012 <i>RMB'000</i>
Due to third parties Due to subsidiaries	829,281 	865,865 —	800,990 60,377	835,026 69,184
Due to related parties	50,298	37,049	50,261	37,025
	879,579	902,914	911,628	941,235

	Group		Company	
	2013	2012	2013	2012
	RMB'000	RMB'000	RMB'000	RMB'000
Other taxes payable	59,929	166,992	56,461	164,335
Other deposits received	173,164	130,566	155,525	118,086
Deposits received for construction projects	116,600	117,577	116,600	117,577
Employee benefits obligations (Note 25)	105,824	116,065	105,525	114,581
Salary and welfare payables	115,327	102,601	114,181	101,125
Advances received from customers	120,914	83,489	120,223	82,952
Deposits received from ticketing agencies	26,106	29,426	26,106	29,426
Housing maintenance fund	16,045	15,987	16,045	15,987
Other payables	145,670	140,211	200,962	197,166
	879,579	902,914	911,628	941,235

## 28. AUDITORS' REMUNERATION

Auditors' remuneration in respect of audit and non-audit services provided by the auditors for the year ended 31 December 2013 were RMB8,080,000 and RMB430,000, respectively (2012: RMB7,700,000 and RMB250,000, respectively).



## 29. LABOUR AND BENEFITS

	2013 <i>RMB'000</i>	2012 <i>RMB′000</i>
Wages and salaries Provision for medical and other employee benefits Contributions to a defined contribution pension scheme (a) Contributions to the housing scheme (b) Employee benefits obligations (Note 25)	3,127,540 562,716 517,807 217,129 —	2,786,721 507,962 429,721 183,884 66,650
	4,425,192	3,974,938

#### (a) Pension scheme

All the full-time employees of the Group are entitled to join a statutory pension scheme. The employees would receive pension payments equal to their basic salaries payable upon their retirement up to their death. Pursuant to the PRC laws and regulations, contributions to the basic old age insurance for the Group's local staff are to be made monthly to a government agency based on 26% of the standard salary set by the provincial government, of which 18% is borne by the Company or its subsidiaries and the remainder 8% is borne by the employees. The government agency is responsible for the pension liabilities due to the employees upon their retirement. The Group accounts for these contributions on an accrual basis and charges the related contributions to expense in the year to which the contributions relate.

#### (b) Housing scheme

In accordance with the PRC housing reform regulations, the Group is required to make contributions to a state-sponsored housing fund at 9% or 13% of the salaries of the employees. At the same time, the employees are also required to make a contribution at 9% or 13% of the salaries out of their payroll. The employees are entitled to claim the entire sum of the fund under certain specified withdrawal circumstances. The Group has no further legal or constructive obligation for housing benefits of these employees beyond the above contributions made.


## 29. LABOUR AND BENEFITS (continued)

#### (c) Directors' and senior executives' emoluments

The remuneration of each Director of the Company for the year ended 31 December 2013 is set out below:

Name of Director	Fee <i>RMB'000</i>	Salary <i>RMB'000</i>	20 Bonus <i>RMB'000</i>	13 Employer's contribution to pension scheme <i>RMB'000</i>	Other benefits <i>RMB'000</i>	Total <i>RMB'000</i>
<b>Directors</b> Li, Wenxin Shen, Yi <i>(i)</i> Sun, Jing Li, Liang Yu, Zhiming Luo, Qing Lo, Mun Lam Liu, Xueheng Liu, Feiming	- - - - - -	113 — — 104 134 134 112	150 — — 118 — —	   	 40  38  	
Supervisors Xu, Ling Chen, Shaohong Shen, Jiancong Li, Zhiming Xu, Huiliang Senior Executives Mu, Anyun Tang, Xiangdong Guo, Xiangdong		  99 106 103 104	  72 117 118 118	  30 31 28 30	  39 38 37 37	  240 292 286 289

(i) The emolument of chief executive, Shen Yi, is disclosed as director in the above.



## 29. LABOUR AND BENEFITS (continued)

#### (c) Directors' and senior executives' emoluments (continued)

The remuneration of each Director of the Company for the year ended 31 December 2012 is set out below:

			- 201	2		
			201	2 Employer's		
				contribution		
				to pension		
Name of Director	Fee	Salary	Bonus	scheme	Other benefits	Total
	RMB'000	RMB'000	RMB'000	<i>RMB'000</i>	RMB'000	RMB'000
Directors						
Xu, Xiaoming <i>(ii)</i> Li, Wenxin	_	_	_	_	_	_
Shen, Yi <i>(iii)</i>	_	108	353	27		526
Sun, Jing <i>(i)</i>	_	100				520
Li, Liang	_	_	_	_	_	_
Yu, Zhiming	_	_	_	_	_	_
Luo, Qing	_	99	265	26	36	426
Lo, Mun Lam	137	_	_	_	_	137
Liu, Xueheng	137	_	—	-	—	137
Liu, Feiming	112	_	—	—	—	112
Supervisors						
Xu, Ling	_	_	_	_	_	_
Chen, Shaohong	_	_	_	_	_	_
Shen, Jiancong	_	_	-	-	-	_
Li, Zhiming	—	_	_	_	_	_
Xu, Huiliang	_	97	132	26	37	292
Chen, Jianping (ii)	_	35	141	18	19	213
Senior Executives						
Mu, Anyun	_	100	263	26	37	426
Tang, Xiangdong	—	98	264	25	36	423
Guo, Xiangdong	—	99	264	25	36	424

Appointed as director on 22 May 2012; (i)

Resigned from the positions on 30 January 2012;

(ii) (iii) The emolument of chief executive, Shen Yi, is disclosed as director in the above.

#### 29. LABOUR AND BENEFITS (continued)

#### (c) Directors' and senior executives' emoluments (continued)

During the year ended 31 December 2013, no director received any emolument from the Group as an inducement to join or leave the Group or compensation for loss of office; no directors and senior management waived or has agreed to waive any emoluments (2012: Nil).


#### (d) Five highest paid individuals

The five individuals whose emoluments were the highest in the Group for the year include two directors (2012: two), and three senior executives (2012: three), whose emoluments have already been reflected in the analysis presented above.

The emolument range of each individual is in the band of Nil to HK\$1,000,000 (equivalent to RMB786,230) (2012: same).

#### 30. OTHER INCOME AND OTHER GAINS - NET

	2013	2012
	RMB'000	RMB'000
Loss on disposal of fixed assets, leasehold land and		
construction-in-progress	(136,986)	(90,024)
Interest income from banks	137,958	152,803
Dividend income on available-for-sale investments	4,904	5,254
Government grants (Note 23)	5,143	3,638
Unwinding of interest accrued on long-term receivable	,	,
(Note 16)	3,725	4,755
Write-off of long outstanding payables	295	3,134
Others	(136)	(7,745)
	(100)	(77713)
	14 002	71 015
	14,903	71,815



## 31. FINANCE COSTS

	2013 <i>RMB'000</i>	2012 <i>RMB'000</i>
Interest expense Unwinding of interest for employee benefit obligations	167,650	167,650
(Note 25)	9,127	9,415
Amortisation of bonds payable (Note 24)	7,250	6,905
Bank charges	5,522	3,609
Net foreign exchange losses/(gains)	2,137	(506)
	191,686	187,073

## 32. INCOME TAX EXPENSE

In 2013 and 2012, the applicable income tax rate was 25%.

An analysis of the current year taxation charges is as follows:

	2013 <i>RMB'000</i>	2012 <i>RMB'000</i>
Current income tax Deferred income tax <i>(Note 12)</i>	412,736 17,934	442,233 (1,082)
	430,670	441,151

#### 32. INCOME TAX EXPENSE (continued)

The tax on the Group's profit before tax differs from the theoretical amount that would arise using the tax rate of the home country of the Company as follows:

	2013 <i>RMB'000</i>	2012 <i>RMB'000</i>
Profit before tax	1,701,753	1,758,136
Tax calculated at the statutory rate of 25% (2012: 25%) Effect of tax rates differentials Effect of income not subject to tax Effect of expenses not deductible for tax purposes Tax losses for which no deferred tax asset was recognised Utilisation of previously unrecognised tax losses	425,438 119 (2,533) 3,969 4,010 (333)	439,534 28 (4,040) 2,462 3,851 (684)
Income tax expense	430,670	441,151


The effective tax rate was 25.3% (2012: 25.1%).

#### 33. PROFIT ATTRIBUTABLE TO EQUITY HOLDERS OF THE COMPANY

The profit attributable to equity holders of the Company for the year was approximately RMB1,279,582,000 (2012: RMB1,320,805,000).

#### 34. EARNINGS PER SHARE

The calculation of basic earnings per share is based on the net profit for the year attributable to equity holders of approximately RMB1,273,841,000 (2012: RMB1,318,938,000), divided by the weighted average number of ordinary shares outstanding during the year of 7,083,537,000 shares (2012: 7,083,537,000 shares). There were no dilutive potential ordinary shares during both years.



#### 35. DIVIDENDS

The dividends paid to the ordinary shareholders of the Company in 2013 and 2012 were RMB566,683,000 (RMB0.08 per share) and RMB708,354,000 (RMB0.1 per share) respectively.

	2013 <i>RMB′000</i>	2012 <i>RMB'000</i>
Final, proposed, of RMB0.08 (2012: RMB0.08) per ordinary share	566,683	566,683


At a meeting of the directors held on 27 March 2014, the directors proposed a final dividend of RMB0.08 per ordinary share for the year ended 31 December 2013, which is subject to the approval by the shareholders in general meeting. This proposed dividend has not been reflected as a dividend payable in the financial statements, but will be reflected as an appropriation of retained earnings for the year ending 31 December 2013.

The aggregate amounts of the dividends paid and proposed during the year ended 31 December 2013 and 2012 have been disclosed in the consolidated comprehensive income statement in accordance with the Hong Kong Companies Ordinance.

## 36. CASH FLOW GENERATED FROM OPERATIONS

(a) Reconciliation from profit before income tax to cash generated from operations:

	2013 <i>RMB'000</i>	2012 <i>RMB'000</i>
Profit before income tax:	1,701,753	1,758,136
Adjustments for: Depreciation of fixed assets (Note 6) Amortisation of leasehold land payments (Note 8) Loss on disposal of fixed assets, leasehold land and	1,414,012 15,921	1,382,404 15,988
construction-in-progress (Note 30) Amortisation of long-term prepaid expenses Recognition of employee benefits obligations	136,986 12,898	90,024 7,237
(Note 25) Unwinding of interest for employee benefit	-	66,650
obligations <i>(Note 25)</i> Share of results of associates <i>(Note 11)</i> Dividends income on available-for-sale investments	9,127 (5,228)	9,415 (10,906)
(Note 30) (Reversal of)/provision for impairment of receivables Write-off of long outstanding of payables (Note 30)	(4,904) (5,837) (295)	(5,254) 1,576 (3,134)
Amortisation of bonds payable ( <i>Note 24</i> ) Amortisation of government grants related to property, plant and equipment ( <i>Note 23</i> )	7,250 (3,107)	6,905 (3,158)
Interest expense Interest income	167,650 (129,711)	167,650 (129,688)
Operating profit before working capital changes Increase in trade receivables Decrease/(increase) in materials and supplies (Increase)/decrease in prepayments and other	3,316,515 (550,421) 70,264	3,353,845 (386,690) (72,158)
receivables Decrease in long-term receivable (Decrease)/increase in trade payables Decrease in employee benefits obligations	(94,178) 5,000 (282,972) (105,992)	4,135 8,000 66,883 (54,375)
Increase/(decrease) in accrued expenses and other payables	64,870	(44,623)
Cash generated from operations	2,423,086	2,875,017



#### 36. CASH FLOW GENERATED FROM OPERATIONS (continued)

(b) In the cash flow statement, proceeds from disposal of fixed assets, leasehold land and construction-in-progress comprise:

	2013 <i>RMB'000</i>	2012 <i>RMB′000</i>
Net book amount <i>(Note 6, 7 and 8)</i> Receivable arising from disposal of fixed assets,	249,072	165,499
leasehold land Transfer to inventories	(12,334) (24,502)	(34,404)
Loss on disposal of fixed assets, leasehold land and construction-in-progress	(136,986)	(90,024)
Proceeds from disposal of fixed assets, leasehold land and construction-in-progress	75,250	41,071

## **37. CONTINGENCY**

There were no significant contingent liabilities as at the date of approval of these financial statements.

#### 38. COMMITMENTS

#### (a) Capital commitments


As at 31 December 2013, the Group had the following capital commitments which are authorized but not contracted for, and contracted but not provided for:

	Group		Company	
	2013 <i>RMB'000</i>	2012 <i>RMB'000</i>	2013 <i>RMB'000</i>	2012 <i>RMB'000</i>
Authorised but not contracted for	1,305,943	1,690,080	1,305,943	1,690,080
Contracted but not provided for	150,677	176,038	150,677	176,038

A substantial amount of these commitments is related to the reform of stations or facilities relating to the existing railway line of the Company. The related financing would be from self generated operating cash flow.

#### (b) Operating lease commitments

In connection with the acquisition of Yangcheng Railway Business, the Company signed an agreement on 15 November 2004 with Guangzhou Railway Group for leasing the land use rights associated with the land on which the acquired assets of Yangcheng Railway Business are located. The agreement became effective upon the completion of the acquisition on 1 January 2007 and the remaining lease term is 20 years, renewable at the discretion of the Company. According to the terms of the agreement, the rental for such lease would be agreed by both parties every year with a maximum amount not exceeding RMB74,000,000 per year. During the year ended 31 December 2013, the related lease rental paid and payable was RMB56,000,000 (2012: RMB54,800,000).



#### **39. BUSINESS COMBINATIONS**

On 30 November 2013, the Company entered into an agreement to acquire the freight service business and related assets of China Railway Express Co., Ltd. Guangzhou Branch ("CREC") and China Railway Container Transport Co. Ltd. Dalang Processing Station ("CRCT"), the subsidiaries of CRC which operate freight service business.

The purchase considerations for CREC and CRCT were approximately RMB102,284,000 and RMB76,894,000 respectively.

On 30 November 2013, control of the assets and operations of CREC and CRCT were transferred to the Company. Accordingly the directors of the Company determined that the effective date of acquisition was 30 November 2013. The results of the operations of the above-mentioned entities have been included in the Group's consolidated comprehensive income statement from 30 November 2013 onwards.


## 39. BUSINESS COMBINATIONS (continued)

The following table summarizes the consideration paid for CREC and CRCT, the fair value of assets acquired and liabilities assumed at the acquisition date:

	China Railway Express Co., Ltd. Guangzhou Branch RMB'000	China Railway Container Transport Co. Ltd. Dalang Processing Station RMB'000
Cash consideration paid Cash consideration payable	95,687 6,597	79,897
Total consideration	102,284	79,897
Recognised amounts of identifiable assets acquired and liabilities assumed: Cash and cash equivalents Trade and other receivables Inventories Other current assets Property, plant and equipment Construction-in-progress Long-term prepaid expenses Trade and other payables Other liabilities	 237  101,615  432 	808 65 176 24 95,200 2,700 18 (15,020) (4,074)
Total identifiable net assets	102,284	79,897
Goodwill		

Outflow of cash to acquire business, net of cash acquired

	China Railway Express Co., Ltd. Guangzhou Branch <i>RMB'000</i>	China Railway Container Transport Co. Ltd. Dalang Processing Station <i>RMB'000</i>
<ul> <li>Cash consideration paid in 2013</li> <li>Cash and cash equivalents balance acquired</li> </ul>	(95,687)	808
— Net cash flows on acquisition	(95,687)	808



#### 40. RELATED PARTY TRANSACTIONS

Parties are considered to be related if one party has the ability, directly or indirectly, to control the other party or exercise significant influence over the other party in making financial and operating decisions.

#### (a) Related parties that control the Company or are controlled by the Company:

See Note 10 for the subsidiaries.

Name of related parties

None of the shareholders is the controlling entity of the Company.

# (b) Nature of the principal related parties that do not control/are not controlled by the Company:

**Relationship with the Company** 

#### Single largest shareholder and its subsidiaries Guangzhou Railway Group Single largest shareholder Guangzhou Railway Group YangCheng Railway Subsidiary of the single largest shareholder Enterprise Development Company Guangmeishan Railway Company Limited Subsidiary of the single largest shareholder Guangzhou Railway (Group) Guangshen Railway Subsidiary of the single largest shareholder Enterprise Development Company ("GEDC") Guangzhou Railway Material Supply Company Subsidiary of the single largest shareholder Guangzhou Railway Engineer Construction Subsidiary of the single largest shareholder Enterprise Development Company Yangcheng Construction Company of YangCheng Subsidiary of the single largest shareholder Railway Enterprise Development Company Guangzhou Railway Real Estate Construction Subsidiary of the single largest shareholder Company Yuehai Railway Company Limited Subsidiary of the single largest shareholder Shichang Railway Company Limited Subsidiary of the single largest shareholder Guangzhou Railway Station Service Centre Subsidiary of the single largest shareholder Subsidiary of the single largest shareholder Changsha Railway Construction Company Limited Guangdong Sanmao Railway Company Limited Subsidiary of the single largest shareholder Guangzhou Qingda Transportation Company Subsidiary of the single largest shareholder Limited

(b) Nature of the principal related parties that do not control/are not controlled by the Company: (continued)

#### Name of related parties

Guangzhou Yuetie Operational Development Company

Guangzhou Railway Rolling Stock Works Foreign Economic & Trade Development

Corporation of Guangzhou Railway Group Shenzhen Guangshen Railway Living Service Centre

Guangzhou Yangcheng Living Service Centre Pajiangkou Stone Pit

- Guangdong Tieqing International Travel Agency Company Limited
- Guangdong Sanmao Enterprise Development Company Limited
- Guangshengang Passenger Special Line Company Limited (i)
- Guangdong Guangzhu Intercity Rail Transportation Company Limited *(ii)*

Huaihua Railway Engineer Construction Company Lechang Anjie Railway Sleeper Company Limited Xiashen Railway Guangdong Company Limited

#### Associates of the Group

Zengcheng Lihua Stock Company Limited Guangzhou Tiecheng Enterprise Company Limited Shenzhen Guangshen Railway Civil Engineering Company

#### **Relationship with the Company**

Subsidiary of the single largest shareholder

Subsidiary of the single largest shareholder Subsidiary of the single largest shareholder

Subsidiary of the single largest shareholder

Subsidiary of the single largest shareholder Subsidiary of the single largest shareholder Subsidiary of the single largest shareholder


Subsidiary of the single largest shareholder

Subsidiary of the single largest shareholder

Subsidiary of the single largest shareholder

Subsidiary of the single largest shareholder Subsidiary of the single largest shareholder Subsidiary of the single largest shareholder

Associate of the Group Associate of the Group Associate of the Group



# (b) Nature of the principal related parties that do not control/are not controlled by the Company: (continued)


- (i) In March 2012, the Guangzhou Railway Group disposed of its investment in Guangshengang Passenger Special Line Company Limited. As a result, Guangshengang Passenger Special Line Company Limited was no longer considered as a related party of the Group since the day Guangzhou Railway Group lost control of Guangshengang Passenger Special Line Company Limited. However, the transactions with Guangshengang Passenger Special Line Company Limited during the period from 1 January 2012 to the date loss of control were still disclosed as related party transactions.
- (ii) In November 2012, the Guangzhou Railway Group disposed of its investment in Guangdong Guangzhu Intercity Rail Transportation Company Limited. As a result, Guangdong Guangzhu Intercity Rail Transportation Company Limited was no longer considered as a related party of the Group since the day Guangzhou Railway Group lost control of Guangdong Guangzhu Intercity Rail Transportation Company Limited. However, the transactions with Guangdong Guangzhu Intercity Rail Transportation Company Limited during the period from 1 January 2012 to the date loss of control were still disclosed as related party transactions.

# (c) Save as disclosed in other notes to the Financial Statements, during the year, the Group had the following material transactions undertaken with related parties:

	2013 <i>RMB′000</i>	2012 <i>RMB'000</i>
Provide Services and sales of goods		
<i>Transportation related services</i> Provision of train transportation services to		
Guangzhou Railway Group and its subsidiaries (i)	367,745	352,973
Revenue collected by CRC for railway network		
usage and related services provided to Guangzhou Railway Group and its subsidiaries (ii)	1,255,572	1,238,431
Revenue from railway operation service provided to	1,200,072	1,230,131
Guangzhou Railway Group's subsidiaries (iii)	76,480	278,669
	1,699,797	1,870,073

(c) Save as disclosed in other notes to the Financial Statements, during the year, the Group had the following material transactions undertaken with related parties: *(continued)* 

	2013 <i>RMB'000</i>	2012 <i>RMB'000</i>
Other services Sales of materials and supplies to Guangzhou Railway Group and its subsidiaries (v)	24,174	11,218
Receive Services and purchase		
<i>Transportation related services</i> Provision of train transportation services by		
Guangzhou Railway Group and its subsidiaries (i) Cost settled by CRC for railway network usage and	665,189	653,787
related services provided by Guangzhou Railway Group and its subsidiaries ( <i>ii</i> ) Operating lease rental paid to Guangzhou Railway	1,564,499	1,578,108
Group for the leasing of land use rights (Note 38(b))	56,000	54,800
	2,285,688	2,286,695
Other services		
Social services (employee housing and public security services and other ancillary services) provided by		
GEDC and Yangcheng Railway (iii) Provision of repair and maintenance services by	67,990	93,090
Guangzhou Railway Group and its subsidiaries (iv)	346,831	240,761
Purchase of materials and supplies from Guangzhou Railway Group and its subsidiaries (vi)	666,771	766,309
Provision of construction services by Guangzhou Railway Group and its subsidiaries <i>(vii)</i> Others	229,999 12,889	287,903
	1,324,480	1,388,063



# (c) Save as disclosed in other notes to the Financial Statements, during the year, the Group had the following material transactions undertaken with related parties: *(continued)*


- (i) The service charges are determined based on a pricing scheme set by the MOR or based on negotiation between the contracting parties with reference to full cost principle.
- (ii) Such revenues/charges are determined by the MOR based on its standard charges applied on a nationwide basis.
- (iii) The service charges are levied based on contract prices determined based on cost plus a profit margin and explicitly agreed between both contract parties.
- (iv) The service charges are determined based on negotiation between the contracting parties with reference to full cost principle.
- (v) The prices are determined based on mutual negotiation between the contracting parties with reference to full cost principle.
- (vi) The prices are determined based on mutual negotiation between the contracting parties with reference to procurement cost plus management fee range from 0.3% to 5%.
- (vii) Determined by the budget under the national railway engineering quota.

#### (d) Key management compensation

The compensation paid or payable to key management for employee services is shown in Note 29(c) in the sections of Directors and Senior Executives.

(e) As at 31 December 2013, the Group and the Company had the following material balances maintained with related parties:

	Group		Company		
	2013	2012	2013	2012	
	RMB'000	RMB'000	RMB'000	RMB'000	
Due from Guangzhou Railway Group	236,609	194,679	235,363	193,067	
— Trade receivables (i)	196,439	189,307	195,193	187,695	
<ul> <li>Prepayments and other receivables</li> </ul>	40,170	5,372	40,170	5,372	
Due to Guangzhou Railway Group	35,316	22,914	35,298	22,895	
— Trade payables <i>(i)</i>	34,137	21,679	34,137	21,679	
— Other payables	1,179	1,235	1,161	1,216	
Due from subsidiaries of Guangzhou					
Railway Group	174,553	67,321	174,315	66,916	
— Trade receivables	130,387	37,631	130,149	37,257	
Less: impairment provision		(19)	_	(19)	
<ul> <li>Prepayments and other receivables</li> </ul>	44,166	29,709	44,166	29,678	
Due to subsidiation of Custombar					
Due to subsidiaries of Guangzhou Railway Group	281,810	314,856	279,055	313,574	
— Trade payables <i>(ii)</i>	231,810	282,266	235,111	280,989	
— Other payables ( <i>iii</i> )	43,963	32,590	43,944	32,585	
	+3,903	52,590	+J,9++	52,505	
Due from associates	4,399	1,784	4,399	1,784	
<ul> <li>Prepayments and other receivables</li> </ul>	16,711	14,096	16,711	14,096	
Less: impairment provision (v)	(12,312)	(12,312)	(12,312)	(12,312)	
Due to associates	6,318	5,376	6,318	5,376	
— Trade payables	1,162	2,152	1,162	2,152	
— Other payables <i>(iv)</i>	5,156	3,224	5,156	3,224	
Due from subsidiaries	_	_	51,786	51,075	
<ul> <li>Prepayments and other receivables</li> </ul>	_		51,786	51,075	
repayments and other receivables			51,700	51,075	
Due to subsidiaries	_	_	60,377	69,184	
— Other payables	_		60,377	69,184	



### 40. RELATED PARTY TRANSACTIONS (continued)

(e) As at 31 December 2013, the Group and the Company had the following material balances maintained with related parties: (continued)

	Group		Company	
	2013 <i>RMB'000</i>	2012 <i>RMB'000</i>	2013 <i>RMB'000</i>	2012 <i>RMB′000</i>
Prepayment for fixed assets and				
construction-in-progress	1,092	32,417	1,092	32,417
— Guangzhou Railway Group and its				
subsidiaries	1,092	1,092	1,092	1,092
— Associates	_	31,325		31,325
Payables for fixed assets and construction-in-progress	174,522	224,968	174,522	224,968
— Guangzhou Railway Group and its				,
subsidiaries	135,029	45,883	135,029	45,883
— Associates	39,493	179,085	39,493	179,085


- (i) The trade balances due from/to Guangzhou Railway Group, subsidiaries of Guangzhou Railway Group mainly represented service fees and charges payable and receivable balances arising from the provision of passenger transportation and cargo forwarding businesses jointly with these related parties within the PRC.
- (ii) The trade payables due to subsidiaries of Guangzhou Railway Group mainly represented payables arising from unsettled fees for purchase of materials and provision of other services according to various service agreements entered into between the Group and the related parties.
- (iii) The other payables due to subsidiaries of Guangzhou Railway Group mainly represented the performance deposits received for construction projects and deposits received from ticketing agencies.
- (iv) The other payables due to associates mainly represented the performance deposits received for construction projects operated by associates.
- (v) Impairment loss provision set up against a receivable balance due from Zengcheng Lihua, which was brought forward from prior years.

As at 31 December 2013, all the balances maintained with related parties were unsecured, noninterest bearing and were repayable on demand.

### 41. TRANSACTIONS WITH CRC AND OTHER RAILWAY COMPANIES

On 14 March 2013, pursuant to the approved plan on State Council Institutional Reform and Transformation of Government Functions and Approval On Setting Up China Railway Company by the State Council ("Approval"), the previous controlling entity of Guangzhou Railway Group, MOR, had been dismantled. According to the Approval, the administrative function of MOR will be transferred to the Ministry of Transport and the newly established National Railway Bureau, and its business functions and all related assets, liabilities and human resources will be transferred to the China Railway Corporation ("CRC"). Accordingly, the equity interests of Guangzhou Railway Group which was wholly controlled by MOR previously will be transferred to the CRC. Once the transfer is completed, the actual controlling entity of the Company's largest shareholder will become CRC. In the current accounting period, although the transfer has not been completed, the transactions between the Group and CRC together with the subsidiaries which were wholly controlled by MOR previously ("CRC Group") are disclosed considering the requirements of the accounting standards. In order to facilitate user's comprehensive understanding of the Company's business transactions, the Company discloses these transactions with CRC Group for 2013 and 2012. Unless otherwise specified, the transactions disclosed below have excluded the transactions with Guangzhou Railway Group and its subsidiaries disclosed in Note 40.

The Company works in cooperation with the MOR and other railway companies owned and controlled by the MOR for the operation of certain long distance passenger train and freight transportation businesses within the PRC. The revenues generated from these long-distance passenger and freight transportation businesses are collected and settled by the MOR according to its settlement systems. The charges for the use of the rail lines and services provided by other railway companies are also instructed by the MOR and settled by the MOR based on its systems. Since March 2013, the collecting, processing and distribution function of revenues which executed by MOR previously had been transferred to CRC. As at 31 December 2013, the cooperation mode and pricing model did not change.



# 41. TRANSACTIONS WITH CRC AND OTHER RAILWAY COMPANIES (continued)

(a) Save as disclosed in other notes to the financial statements, during the year, the Group had the following material transactions undertaken with the CRC Group:


	2013 <i>RMB'000</i>	2012 <i>RMB'000</i>
Provide Services and sales of goods		
Transportation related services		
Provision of train transportation services to CRC Group (i)	30,450	141,664
Revenue collected by CRC for services provided to	·	
CRC Group (ii)	2,070,966	2,235,810
Revenue from railway operation service provided to CRC Group (vi)	968,477	824,126
	3,069,893	3,201,600
Other services Provision of repairing services for cargo trucks to		
CRC Group (ii)	286,265	247,335
Sales of materials and supplies to CRC Group (vii)	65,897	107,759
Provision of apartment leasing services to CRC Group (iii)	780	_
	352,942	355,094
<b>Receive Services and purchase of goods</b> Transportation related services		
Provision of train transportation services by CRC		
Group (i)	264,372	213,755
Cost settled by CRC for services provided by CRC Group ( <i>ii</i> )	1,457,451	1,425,412
	1,721,823	1,639,167

# 41. TRANSACTIONS WITH CRC AND OTHER RAILWAY COMPANIES (continued)

(a) Save as disclosed in other notes to the Financial Statements, during the year, the Group had the following material transactions undertaken with the CRC Group: (continued)

	2013 <i>RMB'000</i>	2012 <i>RMB'000</i>
Other services Provision of repair and maintenance services by CRC Group (iii) Purchase of materials and supplies from CRC Group (iv)	68,963 131,061	51,810 390,314
	200,024	442,124

- (i) The service charges are determined based on a pricing scheme set by the MOR or based on negotiation between the contracting parties with reference to full cost principle.
- (ii) Such revenues/charges are determined by the MOR based on its standard charges applied on a nationwide basis.
- (iii) The service charges are determined based on negotiation between the contracting parties with reference to full cost principle.
- (iv) The prices are determined based on mutual negotiation between the contracting parties with reference to procurement cost plus management fee range from 0.3% to 5%.
- (v) Determined by the budget under the national railway engineering quota.
- (vi) The service charges are levied based on contract prices determined based on cost plus a profit margin and explicitly agreed between both contract parties.
- (vii) The prices are determined based on mutual negotiation between the contracting parties with reference to full cost principle.



# 41. TRANSACTIONS WITH CRC AND OTHER RAILWAY COMPANIES (continued)

#### (b) Revenue collected and settled through the CRC:

	2013 <i>RMB'000</i>	2012 <i>RMB'000</i>
<b>Revenue collected through the CRC</b> — Passenger transportation — Freight transportation — Luggage and parcel	7,740,887 871,173 100,884	7,522,886 764,359 —
	8,712,944	8,287,245

The Company works in cooperation with the CRC and other railway companies owned and controlled by the CRC for the operation of certain long distance passenger trains and freight transportation businesses within the PRC. The revenues generated from these long-distance passenger trains and freight transportation businesses are collected and settled by the CRC Group on behalf of the Group through the CRC's settlement systems.

#### (c) Balances due from/to CRC Group:

	As at 31 Dece 2013 <i>RMB'000</i>	e <b>mber</b> 2012 <i>RMB'000</i>
Due from CRC Group — Trade receivables — Other receivables	667,800 1,452	522,739 341
Due to CRC Group — Trade payables — Other payables	150,292 321	49,381 125

### 42. SUBSEQUENT EVENTS

Save as already disclosed in the notes to the financial statements, the Group had no other significant subsequent event.

## Chapter 11

# **Documents Available for Inspection**

Documents available for inspection include:

1. Accounting statements signed and stamped by the legal representative, person in charge of accounting affairs and responsible person of accounting firm;

2. Original of the audit report and financial statements prepared under PRC GAAP signed and stamped by PricewaterhouseCoopers Zhong Tian LLP and CPA; original of the audit report and financial statements prepared under IFRS signed by PricewaterhouseCooper;


3. All the original of files or announcements disclosed in Securities Times, China Securities Journal, Shanghai Securities News and Securities Daily during the reporting period;

4. Annual reports prepared for the Hong Kong securities market and annual reports in 20-F form for the US market.

The documents are placed at Secretariat to the Board of the Company.















Address: No. 1052, Heping Road, Shenzhen Postcode: 518010 Tel: (86)-755-25587920 Fax: (86)-755-25591480 Website: www.gsrc.com