

## 比亞迪電子(國際)有限公司 BYD ELECTRONIC (INTERNATIONAL) COMPANY LIMITED

(Stock Code 股份代號: 285)

2014年年報 ANNUAL REPORT



BYD Electronic (International) Company Limited ("BYD Electronic" or the "Company"; together with its subsidiaries known as the "Group"; stock code: 0285) was spun off from BYD Company Limited ("BYD", stock code: 1211) and listed on the Main Board of the Hong Kong Stock Exchange on 20 December 2007. It is a world-leading provider of handset design, components manufacturing and complete handset assembly services. The Company provides vertically integrated one-stop services to global leading handsets brands (original equipment manufacturers ("OEMs")). Its highly vertically integrated capability enhances its ability to provide customers with a full range of services, and quickly and efficiently respond to changing demands.

比亞迪電子(國際)有限公司(「比亞迪電子」或「本公司」,連同其附屬公司統稱「本集團」:股份代號:0285)於二零零七年十二月二十日由比亞迪股份有限公司(「比亞迪」:股份代號:1211)分拆於香港聯合交易所主板獨立上市。比亞迪電子是一家國際領先的手機設計、部件生產及整機組裝服務供應商。公司為全球知名手機品牌廠商(即原設備製造商或OEM)提供垂直整合的一站式服務。公司的高度垂直整合能力使得公司可以為客戶提供全面的服務,更快和更有效率地迎合市場不斷變化的需求。



# CONTENTS

Financial Highlights		2
Corporate Information		3
Chairman's Statement		6
Management Discussion and An	alysis	8
Directors and Senior Manageme	nt	12
Corporate Governance Report		15
Directors' Report		22
Independent Auditors' Report		32
Consolidated Statement of Profit	t or Loss	33
Consolidated Statement of Com	prehensive Income	34
Consolidated Statement of Finar	ncial Position	35
Consolidated Statement of Char	nges in Equity	36
Consolidated Statement of Cash	Flows	37
Statement of Financial Position		39
Notes to Financial Statements		40
Five Year Financial Summary		92



For the	Voor	andad	21	December
For the	vear	enaea	JΙ	December

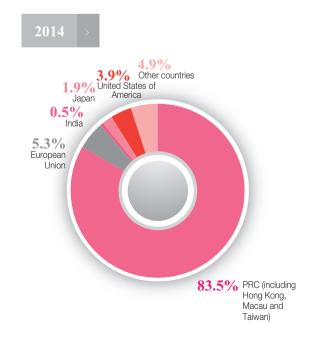
	2014	2013	2012	2011	2010
	RMB'000	RMB'000	RMB'000	RMB'000	RMB'000
Turnover	19,832,127	16,062,179	14,090,909	15,868,300	16,647,129
Gross profit	2,105,162	1,679,002	1,190,104	1,730,368	2,069,991
Gross profit margin (%)	11	10	8	11	12
Profit attributable to equity holders					
of the parent	901,697	648,405	378,946	602,806	1,037,836
Net profit margin (%)	5	4	3	4	6

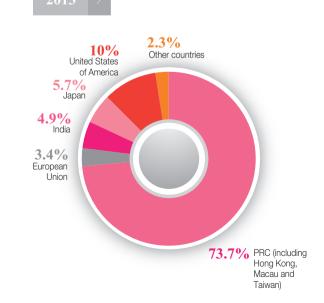
#### For the year ended 31 December

	2014	2013	2012	2011	2010
	RMB'000	RMB'000	RMB'000	RMB'000	RMB'000
Net assets	9,665,212	8,834,141	8,254,418	7,991,533	7,522,123
Total assets	16,834,457	13,876,605	11,888,796	12,577,848	11,485,108
Gearing ratio (%) (Note)	-18	-27	-26	-26	-21
Current ratio (times)	1.51	1.74	1.98	1.72	1.94
Account and bills receivable					
turnover (days)	80	70	80	83	75
Inventory turnover (days)	47	48	52	49	49

Note: Gearing ratio = Total interest-bearing bank borrowings net of cash and bank balances/equity

#### TURNOVER BREAKDOWN BY LOCATION OF CUSTOMERS









Li Ke

Sun Yi-zao

#### **NON-EXECUTIVE DIRECTORS**

Wang Chuan-fu

Wu Jing-sheng

#### INDEPENDENT NON-EXECUTIVE DIRECTORS

Chung Kwok Mo John

Antony Francis MAMPILLY

#### **COMPANY SECRETARIES**

Li Qian

Cheung Hon-wan

#### **AUDIT COMMITTEE**

Wang Chuan-fu

Wu Jing-sheng

Chung Kwok Mo John (Chairman)

Antony Francis MAMPILLY

#### **REMUNERATION COMMITTEE**

Li Ke

Wang Chuan-fu

Chung Kwok Mo John

Antony Francis MAMPILLY

#### **NOMINATION COMMITTEE**

Sun Yi-zao

Wang Chuan-fu (Chairman)

Chung Kwok Mo John

Antony Francis MAMPILLY

#### **AUTHORIZED REPRESENTATIVES**

Li Ke

Wu Jing-sheng

#### **REGISTERED OFFICE**

Part of Unit 1712, 17th Floor, Tower 2

Grand Central Plaza

No. 138 Shatin Rural Committee Road

**New Territories** 

Hona Kona

# HEAD OFFICE AND PRINCIPAL PLACE OF BUSINESS IN THE PRC

No. 3001, Bao He Road

Baolong, Longgang

Shenzhen, 518116

The PRC

#### SHARE REGISTER AND TRANSFER OFFICE

Computershare Hong Kong Investor Services Limited

Shops 1712-1716

17th Floor

Hopewell Centre

183 Queen's Road East

Wanchai

Hong Kong

# INVESTOR AND MEDIA RELATIONS CONSULTANT

iPR Ogilvy Ltd.

Tel: (852) 2136 6185

Fax: (852) 3170 6606


#### **WEBSITE**

www.byd-electronic.com

#### STOCK CODE

0285







## **CHAIRMAN'S STATEMENT**

Dear shareholders,

On behalf of the Board of Directors of BYD Electronic (International) Company Limited ("BYD Electronic" or the "Company") and its subsidiaries (which are collectively referred to as the "Group"), I hereby present the annual report of the Company for the year ended 31 December 2014 (the "Year").

In 2014, the world's consumer electronic industry maintained robust momentum of growth amid the uneven performances of major economies. In particular, the smartphone market grew rapidly with global shipments surging by 28.4% to hit a historical high of 1.24 billion units, or 66.3% of the total global handset shipments. In China, domestic manufacturers successively introduced new models of smartphones into the market, thus improving their brand influence.


During the year under review, the Group's turnover increased by 23.47% to approximately RMB19,832 million. Profit attributable to equity owners of the parent company rose by 39.06% to RMB902 million.

The increasing popularity of the application of the Group's self-developed plastic-metal hybrid (PMH) technology won its recognition in the market, thus greatly enhancing the Group's overall competitiveness and reinforcing its status as one of the major metal casing manufacturers in the world. The PMH casing business showed higher profitability when compared to the Group's traditional business. During the Year, the Group seized the opportunities to expand its production scale to reach a satisfactory growths in income and profit and consolidating its leading position in the industry.

As for customer relationships, the Group secured a number of new contracts from handset manufacturers to produce high-end smartphones for both the Chinese and overseas markets thanks to its ability to meet their stringent requirements with its overall competitiveness and advanced production technology, so much so that a well-known Korean smartphone brand has also become the Group's customer. Meanwhile, the Group actively strengthened its good business relationships with domestic manufacturers, and won contracts from them to produce a number of high-end models of handsets by catering for their needs to launch various new models of smartphones with such handset components as metal casings of PMH technology and assembly services.

As a leading manufacturer in the handset component and assembly industry, the Group has accumulated extensive experience, and has developed advanced technology and vertical integration capabilities over the years. It is now actively developing the higher-margin original design manufacturing (ODM) business, and has successfully secured a number of contracts from manufacturer at home and abroad, thus enabling the business to pick up momentum.

In the future, the demand for smartphones and tablets will remain strong on the back of the rising popularity of mobile internet and the ongoing diversification of intelligent applications, with the global shipment volume of mobile intelligent terminals estimated to continue rapid growth throughout 2015. In addition, the Group believes that PMH metal casings will become more and more popular in terms of its application, and the trend will be gathering momentum. To seize the opportunity in the market, BYD Electronic will continue to bring its capability of



highly vertical integration, economies of scale and first-mover advantages into play in order to expand its market share amid the industry's consolidation. The Group will continue to enhance its cooperative relationships with customers, and will capitalize on the launch of new products by domestic and overseas branded smartphone manufacturers by securing contracts from internationally renowned brand manufacturers. This will help it build a more varied and solid customer base. The Group will also endeavor to expand its share of the market for mobile intelligent terminals with the aim of driving the growth in revenue and profit.

Finally, on behalf of BYD Electronic, I would like to thank our loyal customers, business partners, investors and shareholders for their support and trust in the Group. And I would also like to thank all the staff for their concerted efforts during the past year. We are confident that the Group will become an internationally leading supplier of handset and other electronic product components and assembly services with capability for highly vertical integration. We look forward to another year of excellent results and will share the returns with our shareholders.

#### Wang Chuan-fu

Chairman

Hong Kong, 27 March 2015



## MANAGEMENT DISCUSSION AND ANALYSIS



For the year ended 31 December 2014 ("the Year"), the overall global economic growth was sluggish. The revival of US economy was slow and the Eurozone economy only managed a meagre growth. In 2014, China's gross domestic product grew by 7.4% as compared to 2013, indicating a steady growth of the overall economy at a new equilibrium brought about by the country's economic restructuring.

During the Year, as part of the global consumer electronic industry's favorable development, the world's handset market achieved a healthy growth, with the smartphone market maintaining momentum for rapid development. According to the statistic of Gartner, a research institution, the smartphone shipments rose by 28.4% to 1.24 billion units, accounting for 66.3% of the global handset shipments, consistently outperforming those of feature phones and maintaining its dominance in the mobile communications market.

In the Chinese market, domestic manufacturers successively introduced new models of smartphone, thereby constantly improving awareness of their brands. According to data from the Academy of Telecommunications Research under the Ministry of Industry and Information Technology (MIIT), handset shipment volume in China was 452 million units in 2014. In particular, the smartphone shipment volume was 389 million units, and had an 86% share of the handset market. During the year, various operators increased their marketing efforts on 4G terminals, triggering off replacement of old models of mobile intelligent terminals with new ones. These developments were giving impetus to the handset industry.

As for the application of material, metallic materials have been applied to the casings and structural components as essential configuration of high-end smartphones to satisfy consumers' ever higher requirement for product functions and appearance. Metallic materials were well received among the domestic and overseas smartphone manufacturers because of outstanding performance and excellent user experience. The rising penetration rate of metal components in the global smartphone market brought enormous development opportunities for suppliers with advantages in technology, quality, scale, cost and leading market positions.

#### **BUSINESS REVIEW**

BYD Electronic (International) Company Limited ("BYD Electronic" or the "Company") and its subsidiaries (which are collectively referred to as the "Group") ranks among the leading suppliers of handset components and assembly service with technological strengths and cost competitiveness. The Company adopts an operating strategy of providing one-stop services with highly vertical integration capabilities, and provides handset manufacturers of different brands with such services as the manufacture of such handset components as casings, structural parts, and modules, as well as complete handset design and assembly. It also provides such services as design, parts manufacturing and assembly for manufacturers of other electronic products.

During the Year, both the domestic and overseas handset manufacturers continued to launch new products to meet consumers' higher requirement for the appearance, texture and performance of handsets, which in turn led to higher specification for handset components. To capitalize on the rising market penetration of metal components in global smart phone manufacturing and the mass production for the new customers' projects, the Group leveraged its highly vertical integration capabilities, strong competitiveness in products which offer value for money to consistently improve its business structure. All these, coupled with the rapid growth of the original design manufacturing (ODM) business, resulted in a steady growth in the Group's profitability and drove the growth of its handset components and assembly business. During the Year, the Group's turnover rose by 23.47% to approximately RMB19,832 million. Profit attributable to shareholders increased by approximately 39.06% to approximately RMB902 million.

Taking full advantage of its leading core technologies and the wider adoption of its proprietary plastics-and-metal hybrid technology (PMH), the Group secured contracts from a number of domestic and overseas smartphone manufacturers for producing their high-end flagship models, and gained market's recognition for its technological strengths which reinforced its status as one of the major manufacturers of global metal handset casings with comprehensive competitiveness and position in the industry. Since the Group's PMH component business enjoys higher profitability than its traditional businesses, the Group seized the opportunities by expanding its production scale consistently during the Year, thus achieving satisfactory growths in revenue and profit.



As for its customers, the Group secured a number of contracts from domestic and overseas manufacturers for producing high-end smartphones because of its integrated competitive advantages, and successfully won new business from a renowned Korean smartphone brand. Meanwhile, the Group maintained good business relationships with international customers to promote the development of new businesses and reinforce its cooperation with long-term business partners. On the other hand, the Group actively strengthened its cooperation with domestic manufacturers by providing them the handset components of metal casings with PMH technologies and the assembly services in their projects of producing more new models of high-end smartphones, thus meeting the strong market demand.

With its extensive experience, outstanding technical expertise and integrated servicing capabilities, the Group, as a global leading manufacturer of handset component and assembly services, vigorously developed its ODM businesses for products such as smartphones, tablets and other mobile terminals, and secured contracts from renowned international brands to provide onestop services that range from complete handset design, manufacturing of components, to complete handset assembly service during the year. The Group continued to increase its share of the market for ODM of smartphones and tablets, thus achieving satisfactory growth in revenue.

#### **FUTURE STRATEGY**

In 2015, the global economy is anticipated to remain slow recovery. While the United States' economy is expected to continue its recovery, the European economy will still face a certain risk of downturn. In China, it is expected that the domestic economic growth will continue to slow down while the central government will remain steadfast policies in pursuing economic restructuring with the aim of transforming its industries and achieving a steady and sustainable economic growth. The positive and stable macro-economic prospect bodes well for the consistent development of various industries, and could herald a healthier operating environment for the domestic handset industry.

The rapid development of the mobile internet will generate consistent and robust demand for mobile intelligent terminals. Gartner forecasts that the global handset shipments in 2015 will grow to 1.94 billion units. It also predicts that the smartphone market will continue to grow rapidly, with the global market share rising to 88% in 2018. It also estimates that total tablet shipment volume will increase by 8% to 233 million units in 2015. In the Chinese market, the technological upgrade of the industry will drive the growth of consumers' demand for mobile communication terminals. IDC forecasts that mobile intelligent terminal shipments from China for this year will increase to 550 million units.

In view of the fast-growing market and intensified market competition, manufacturers at home and abroad are enhancing the handsets' quality by adopting more and more PMH metal casings in their products. The PMH metal casings improve the handsets' mechanical performance, aesthetical appeal in design, texture and signal reception. The Group believes that the popularity of PMH metal casings will pick up momentum and its application will become wider. As a pioneer in developing and promoting this technology, BYD Electronic will leverage its first-mover advantage and continue to reinforce its leading position. Meanwhile, it will expand the scope of applications of PMH metal casings so as to develop this business into one of the major growth drivers of the Group in the future.

In addition, it is expected that the demand for smartphones and tablets and other mobile intelligent terminals would continue to expand. The Group expects that this development would drive the rapid development of the overall ODM business. It will seize the market opportunities in ODM business development to secure more contracts from leading global brands, develop a comprehensive and stable customer base and expand its share of the mobile intelligent terminal market. This will help increase the Group's revenue and profit.

## MANAGEMENT DISCUSSION AND ANALYSIS (Continued)

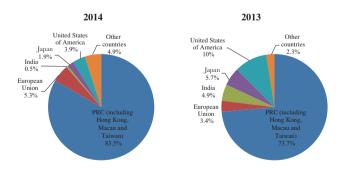
Looking forward, suppliers who possess high capabilities of vertical integration and advanced technology expertise to provide one-stop services are able to look ahead to further business expansion by tapping into the rapid development of the markets for mobile intelligent terminals which will be driven by the popularization of mobile Internet and the diversifying types of smart apps. BYD Electronic will firmly grasp the market opportunities by continuing to bring its strong capability of vertical integration into play and striving to improve its R&D capability and technical standard in order to enhance its market position and gain a larger market share amid the industry's consolidation. Meanwhile, the Group will continue to expand its businesses in relevant markets, reinforce its strategic relationships with business partners, and lower the cost through technological innovation while improving the product quality, so as to enhance its overall competitiveness, maintain rapid growth and generate solid returns to shareholders.

#### **FINANCIAL REVIEW**

Turnover recorded an increase of 23.47% as compared to the previous year. Profit attributable to equity owners of the parent increased by 39.06% as compared to the previous year, mainly attributable to the rapid growth of smart phone ODM orders from global leading brand business which drove the revenue growth and profitability.

#### SEGMENTAL INFORMATION

Set out below is the comparison of geographical information by customer location for the year ended 31 December 2013 and 2014:



#### **GROSS PROFIT AND MARGIN**

The Group's gross profit for the Year increased by approximately 25.38% to approximately RMB2,105 million. Gross profit margin rose from approximately 10.45% in 2013 to 10.61%. The increase in gross profit margin was mainly due to the Group's successful development of new smartphone projects of leading global handset manufacturers.

#### LIQUIDITY AND FINANCIAL RESOURCES

During the Year, the Group recorded cash inflow from operations of approximately RMB1,296 million, compared with approximately RMB1,647 million recorded in 2013. During the Year, funds were obtained from the net cash derived from the Company's operations. As at 31 December 2014 and 31 December 2013, the Group did not have bank borrowings.

The Company maintained sufficient daily liquidity management and capital expenditure requirements, so as to control internal operating cash flows. Turnover days of accounts and bills receivables were approximately 80 days for the year ended 31 December 2014, compared with approximately 70 days for the year ended 31 December 2013. Inventory turnover for the year ended 31 December 2014 was approximately 47 days, compared with approximately 48 days for the year ended 31 December 2013.

#### **CAPITAL STRUCTURE**

The duty of the Company's financial division is to manage the Company's financial risk, and to operate in accordance with the policies approved and implemented by the senior management. As at 31 December 2014, the Company had no bank borrowings and its cash and cash equivalents were mainly held in Renminbi and US dollars. The Company's current bank deposits and cash balances and fixed deposits as well as the Company's credit facilities and net cash derived from operating activities will be sufficient to satisfy the Company's material commitments and the requirements for working capital, capital expenditure, business expansion, investments and expected debt repayment needs for at least the next year.



#### **EXPOSURE TO FOREIGN EXCHANGE RISK**

Most of the Company's income and expenditure are settled by Renminbi and US dollars. During the year, the Company recorded losses arising from exchange differences, which was mainly attributed to the change in exchange rate of US dollars to Renminbi and of INR to US dollars. During the year, the Company did not encounter any significant difficulties or come under any impact on its operations or liquidity due to fluctuation in currency exchange rates. The directors believe that the Company will have sufficient foreign exchange to meet its own foreign exchange needs.

#### **EMPLOYMENT, TRAINING AND DEVELOPMENT**

As at 31 December 2014, the Company had employed over 60,000 employees. During the Year, total staff cost accounted for approximately 15.86% of the Company's turnover. The Company determines the remuneration of its employees based on their performance, experience and prevailing industry practices, and compensation policies are reviewed on a regular basis. Bonuses and rewards may also be given to employees based on their annual performance evaluation. Incentives may be offered to encourage individual development.

#### **SHARE CAPITAL**

As at 31 December 2014, the share capital of the Company was as follows:

Number of shares issued: 2,253,204,500 shares.

#### **PURCHASE, SALE OR REDEMPTION OF SHARES**

From 1 January 2014 to 31 December 2014, the Company did not redeem any of its shares. During the Year, neither the Company nor any of its subsidiaries purchased or sold any shares of the Company.

#### **CAPITAL COMMITMENTS**

As at 31 December 2014, the Company had capital commitment of approximately RMB1,601 million (31 December 2013: approximately RMB154 million).

#### **CONTINGENT LIABILITIES**

Please refer to Note 27 of the financial statements for details of contingent liabilities.

#### **ENVIRONMENTAL PROTECTION**

During the reporting period, the Company had no environmental protection or significant social security issues.



## **DIRECTORS AND SENIOR MANAGEMENT**



#### LI, KE

Ms. Li Ke, born in 1970, Chinese national with right of abode in the United States, bachelor degree holder. Ms. Li graduated from Fudan University (復旦大學) where she obtained her bachelor degree in statistics in 1992. Ms. Li worked at Asia Resources (亞洲資源) and joined the BYD Group in September 1996 as a manager in the marketing division and later as general manager of sales. Ms. Li joined our Group in January 2003 and is responsible for the overall strategic planning and business management. She has also been actively participating in the marketing, human resources and general administration of our Group's business. She is an Executive Director and Chief Executive Officer of the Company.

#### SUN, YI-ZAO

Mr. Sun Yi-zao, born in 1964, Chinese national with no right of abode overseas. Mr. Sun graduated from Jiangxi Radio and TV University (江西廣播電視大學) in 1990. Mr. Sun joined the BYD Group in November 1994 and held the positions as manager of the design department, the engineering department and the spare parts subplant, and general manager of Division 3. Mr. Sun joined our Group in December 2002 and is responsible for various aspects of our operations such as production, procurement and quality control. Mr. Sun is an Executive Director and the Chief Operation Officer of our Company.

#### **NON-EXECUTIVE DIRECTORS**

#### WANG, CHUAN-FU

Mr. Wang Chuan-fu, born in 1966, Chinese national with no right of abode overseas, master degree holder, senior engineer. Mr. Wang graduated from Central South University of Technology (中南工業大學) (currently known as Central South University) in 1987 with a bachelor degree majoring in metallurgy physical chemistry, and then graduated from Beijing Non-Ferrous Research Institute (北京有色金屬研究總院) in the PRC in 1990 with a master degree majoring in metallurgy physical chemistry. Mr. Wang held positions as vice supervisor in Beijing Non-Ferrous Research Institute, general manager in Shenzhen Bi Ge Battery Co. Limited (深圳市比格電池有限公司).

In February 1995, he founded Shenzhen BYD Battery Company Limited (深圳市比亞迪實業有限公司) with Lv Xiang-yang and took the position of general manager. He is a Non-Executive Director and Chairman of the Company and also the Chairman, an Executive Director and the President of the BYD Group, a director of Shenzhen BYD Daimler New Technology Co. Ltd., the vice chairman of Shenzhen Pengcheng Electric Automobiles Renting Co., Ltd. (深圳市鵬程電動汽車出租有限公司), a director of BYD Auto (Tianjin) Co., Limited (天津比亞迪汽車有限公司), the chairman of Shengshi Xindi Electronic Vehicles Services Co., Ltd (盛世新迪電動汽車服務有限公司), an independent director of Renren Inc., a director of South University of Science and Technology of China (南方科技大學) and a director of BYD Charity Foundation.

Mr. Wang, being a technology expert, enjoyed special allowances from the State Council. In June 2003, he was awarded Star of Asia by BusinessWeek. He was awarded with "Mayor award of Shenzhen in 2004" (二零零四年深圳市市長獎), "The 2008 CCTV Man of the Year China Economy Innovation Award", Southern Guangdong Meritorious Service Award (南粤功勳獎) in 2011 and Zayed Future Energy Prize Lifetime Achievement Award (札耶德未來能源獎個人終身成就獎) in 2014, etc.

#### **WU, JING-SHENG**

Mr. Wu Jing-sheng, born in 1963, Chinese national with no right of abode overseas, master degree holder. Mr. Wu graduated from Anhui Normal University (安徽 省師範大學) in 1988 majoring in Chinese language. He took part in National Examination for Lawyers (全國律 師統考) and obtained qualification as a lawyer granted by the Department of Justice of Anhui Province (安徽 省司法廳) in 1992. Mr. Wu also passed the National Examination for Certified Public Accountants (註冊會計師 全國統考) and obtained qualification as a PRC Certified Public Accountant in 1995. In July 2006, he graduated from Guanghua School of Management of the Peking University (北京大學光華管理學院) with an MBA. Mr. Wu worked at Guangzhou Youngy Investment & Management Group Company Limited (廣州融捷投資管理集團有限公 司) and was responsible for finance and related duties.



He joined the BYD Group in September 1995 as its financial manager. He is a Non-Executive Director of the Company, a vice president and chief financial officer of the BYD Group, a director of Shenzhen BYD Daimler New Technology Co. Ltd., a director of Tibet Shigatse Zhabuye Lithium High-Tech Co., Ltd., a supervisor of Qianhai Insurance Trading Center (Shenzhen) Co., Limited (前海保險交易中心(深圳)股份有限公司), the chairman of Shenzhen BYD International Financial Leasing Co., Ltd (深圳比亞迪國際融資租賃有限公司), the chairman of Shenzhen BYD Electric Vehicles Investment Co., Ltd. (深圳市比亞迪電動汽車投資有限公司), a vice chairman of Guangzhou GAC BYD New Energy Passenger Vehicle Co., Ltd. (廣州廣汽比亞迪新能源客車有限公司), the chairman of Shenzhen Dicheng New Energy Co., Ltd (深圳迪程新能源 有限公司) and the chairman of BYD Charity Foundation.

#### INDEPENDENT NON-EXECUTIVE DIRECTORS

#### **CHUNG KWOK MO JOHN**

Mr. Chung Kwok Mo John, born in 1969, Chinese national, permanent resident of the Hong Kong Special Administrative Region. Mr Chung obtained a Bachelor of Economics degree from Macquarie University, Australia in 1992 and is also a member of Hong Kong Institute of Certified Public Accountants and CPA Australia, with about 20 years of experience in auditing, financial management and corporate finance. Mr. Chung was an auditor in an international accounting firm from 1992 to 1999. From 2000 to 2014, Mr. Chung had held several senior management positions, including chief financial officer, executive director, independent non-executive director and financial advisor, in a number of listed companies in Hong Kong.

Mr. Chung is now an independent non-executive director of the Company. In addition, he is an independent non-executive director of Zhengye International Holdings Company Limited, a listed company on the Stock Exchange (Stock Code: 3363).

#### **ANTONY FRANCIS MAMPILLY**

Mr. Mampilly, born in 1950, United States national, master degree holder. Mr. Mampilly obtained a bachelor degree and a master degree in physics from Kerala University, India in 1970. Mr. Mampilly worked at Motorola, Inc. where he held positions as general manager of the Energy Systems Group, general manager of the auto electronics business, corporate vice president and chief procurement officer. He is an Independent Non-Executive Director of the Company.

#### **SENIOR MANAGEMENT**

#### DONG, GE-NING

Mr. Dong Ge-ning, born in 1972, Chinese national with no right of abode overseas, bachelor degree holder. Mr. Dong graduated from Southwest Agricultural University (西南農業大學) with a bachelor degree in engineering specializing in agricultural mechanization in 1993. Mr. Dong held positions as engineer, plant manager at Zhanjiang Agricultural Reclamation No. 2 Machinery Factory (湛江農墾第二機械廠) and worked at Foxconn International Holdings Limited where he was responsible for product development. Mr. Dong joined the BYD Group in March 2003 and is responsible for a number of areas including development of new products, project management, the research and development, design and production of moulds.

#### WANG, BO

Mr. Wang Bo, born in 1972, Chinese national with no right of abode overseas, bachelor degree holder. Mr. Wang graduated from the Harbin Institute of Technology (哈爾濱工業大學) with a bachelor degree in engineering specializing in electrochemical engineering in 1993. Mr. Wang worked as an assistant engineer at No. 18 Tianjin Institute of Power Sources (天津電源研究所第十八研究院), a senior quality engineer and resource development manager at Motorola (China) Ltd. Mr. Wang joined the Group in September 2001 and is responsible for marketing and sales and the day-to-day management of the commercial and customer service aspects of our business.



## **DIRECTORS AND SENIOR MANAGEMENT (Continued)**

#### WANG, JIANG

Mr. Wang Jiang, born in 1971, Chinese national with no right of abode overseas, master degree holder. Mr. Wang graduated from Liang Shan University (涼山大學) with a bachelor degree in integration of mechanical and electrical industry in 1992 and obtained a master degree in business administration from Tongji University (同濟大學) in 2008. Mr. Wang served as a quality control manager and a supplier quality control certification manager at Shenzhen Sang Fei Consumer Communications Co. Ltd. (深圳桑菲消費通信有限公司) and was assigned various responsibilities in plan management, production and quality control at the BYD Group. Mr. Wang joined the Group in July 2004 and is responsible for the day-to-day management of the production, quality control and planning of our business.

#### ZHU, AI-YUN

Ms. Zhu Ai-yun, born in 1965, Chinese national with no right of abode overseas, master degree holder. Ms. Zhu graduated from Changsha Communications University (長沙交通學院) with a bachelor degree in engineering financial accounting in 1988 and obtained an executive MBA degree from Peking University (北京大學) in 2008. Ms. Zhu worked as an accountant for Yantai, Marine Salvage Bureau (煙台海上救撈局) under the Ministry of Communications and joined the BYD Group in 1997 where she served as an accountant, manager and senior manager of the financial department, etc. Ms. Zhu joined our Group in April 1997 and is the Chief Financial Officer of the Company responsible for supervising financial and accounting, human resources and general administrative matters.

#### LI, QIAN

Mr. Li Qian, born in 1973, Chinese national with no right of abode overseas, bachelor degree holder. Mr. Li graduated from Jiangxi University of Finance and Economics (江西財經大學) with a bachelor degree in economics in 1997. He is currently studying an EMBA course at Guanghua School of Management of Peking University. Mr. Li worked as an auditor and business consultant at PwC China and Arthur Andersen and served as a representative of securities affairs at ZTE Corporation (中興通訊股份有限公司). Mr. Li joined the BYD Group in August 2005, he is currently a joint company secretary of the Company, a secretary to the board of directors and a company secretary of BYD Company Limited (Stock Code: 01211) and a supervisor of Tibet Shigatse Zhabuye Lithium High-Tech Co., Ltd..

#### CHEUNG, HON-WAN

Mr. Cheung Hon-wan, born in 1956, Chinese national, permanent resident of the Hong Kong Special Administrative Region, master degree holder. Mr. Cheung obtained a master degree in accounting and finance from the University of Lancaster in the United Kingdom in 1983. He is also a member of the Hong Kong Institute of Certified Public Accountants. Mr. Cheung worked at various Hong Kong listed companies and served as a qualified accountant of the Company. He is a joint company secretary of the Company.



## CORPORATE GOVERNANCE REPORT

The Board of Directors believes that good corporate governance is an essential element in enhancing the confidence of current and potential shareholders, investors, employees, business partners and the community as a whole. To this end, we strive to promote and uphold the highest standard of corporate governance.

The Company has put in place corporate governance practices to comply with all the provisions and most of the recommended best practices of the Corporate Governance code (the "Code") since the shares of the Company commenced listing on the main board of The Stock Exchanges of Hong Kong Limited.

The company has not deviated from the Code during the year ended 31 December 2014. However, as at the date of this report, Liang Ping has resigned as an independent non-executive director with effect from 3 February 2015. Pursuant to his resignation, the Company deviates from paragraph I(f) of the Code as the board of directors no longer consists of at least three independent nonexecutive directors. During the year ended 31 December 2014 and up until 2 February 2015 the Company had three independent non-executive directors. However, pursuant to the resignation of Liang Ping on 3 February 2015, the total number of independent non-executive directors has been reduced to two, which is below the minimum requirement under the Code. The Company is currently taking appropriate steps to identify a suitable candidate to fill the vacancy.

#### **BOARD OF DIRECTORS**

Accountable to the Shareholders, the Board of Directors is collectively responsible for formulating the strategic business direction of the Group and setting objectives for management, overseeing its performance and assessing the effectiveness of management strategies.

#### THE DIRECTORS

As of the date of this report, the Board comprises six Directors. There are two Executive Directors, two Non- Executive Directors and two Independent Non-Executive Directors. Brief biographical details outlining each individual Director's range of specialist experience and suitability of the successful long-term running of the Group are set out on pages 12 to 13 of this annual report.

The Group believes that its Non-executive Directors and Independent Non-executive Directors composition are well balanced with each Director having sound knowledge, experience and/or expertise relevant to the business operations and development of the Group. All Directors are aware of their collective and individual responsibilities to the Shareholders and have exercised their duties with care, skill and diligence, contributing to the successful performance of the Group for the year under review.

The Company has received from each of the Independent Non-executive Directors an annual confirmation of his independence as required under the Listing Rules. The Company considers all Independent Non-executive Directors to be independent.

The Board held eight meetings during this year to discuss the Group's overall strategy, operation and financial performance. The Board also ensures that it is provided in a timely manner with all necessary information to enable it to discharge its duties. All Board meetings adhere to a formal agenda in which a schedule of matter is specifically addressed to the Board for its discussion. Topics discussed at these Board meetings include: overall strategy; interim and annual results; recommendations on Directors' appointment(s); the Board Diversity Policy; approval of connected transactions; and other significant operational and financial matters.

The Directors decide on corporate strategies, approve overall business plans and supervise the Group's financial performance, management and organization on behalf of the shareholders. Specific tasks that the Board delegates to the Group's management included the preparation of annual and interim accounts for the Board's approval before public reporting; the implementation of various strategies approved by the Board; the monitoring of operating budgets; the implementation of internal control procedures; and the ensuring of compliance with relevant statutory requirements and other rules and regulations. The Directors acknowledge their responsibility for preparing all information and representations of the financial statements of the Company for the year ended 31 December 2014.



## **CORPORATE GOVERNANCE REPORT** (Continued)

The term of office of the non-executive Directors and independent non-executive Directors is for a period of three years with effect from 1 December 2013 and in each case, either the Company or the relevant Director can give three months' prior notice at any time to terminate the appointment without payment of compensation, and the appointments are subject to the provisions of retirement and rotation of Directors under the Articles of the Company.

In accordance with Article 106 of the Company's Articles of Association (the "Articles") at each annual general meeting, one-third of the Directors, or if their number is not three (3) or a multiple of three (3), the number which is nearest to and is at least one-third, shall retire from office by rotation at least every three (3) years. A retiring director shall be eligible for re-election. Accordingly, Ms. Li Ke, Mr. Sun Yi-zao, Mr. Wu Jing-sheng, shall retire by rotation, and it is proposed that Ms. Li Ke, and Mr. Sun Yi-zao, Mr. Wu Jing-sheng, shall be eligible for re-election at the forthcoming annual general meeting. Mr. Liang Ping has tendered his resignation to the Nomination Committee to cease acting as an independent non-executive

director of the Company, a member of the Audit Committee, a member of the Nomination Committee and a chairman of the Remuneration Committee due to personal reasons.

## CONTINUOUS PROFESSIONAL DEVELOPMENT OF DIRECTORS

Newly appointed Directors of the Company will be provided with relevant induction materials to assist them to fully understand their duties as a director under the requirements of the relevant laws and regulations, such as the Listing Rules of the Hong Kong Stock Exchange. This will also help the directors to gain insights in the Company's business and operation. In order to ensure adequate performance of duties by the independent non-executive Directors, the Company will also arrange on-site visits and sufficient communication with the management for the independent non-executive Directors. Pursuant to the the corporate governance requirements, the Directors should participate in continuous professional development programme to develop and update their knowledge and skills. The particulars of the trainings of each Director are as follow:

Name of Director	Training/ seminars participated	Reading materials
Executive Director		
LI Ke	$\sqrt{}$	
SUN Yi-zao	$\sqrt{}$	$\sqrt{}$
Non-executive Director		
WANG Chuan-fu	$\sqrt{}$	$\sqrt{}$
WU Jing-sheng	$\sqrt{}$	$\sqrt{}$
Independent Non-executive Director		
CHUNG Kwok Mo John	$\sqrt{}$	
Antony Francis MAMPILLY	√	√ 
LIANG Ping	$\sqrt{}$	$\sqrt{}$

#### THE BOARD'S DIVERSITY POLICY

During the year, the Board has adopted the Diversity Policy, which sets out the approach to diversity of Board members. In determining the Board composition, the Company considers a range of diversity elements, including but not limited to gender, age, cultural and education background, professional experience, skills and knowledge. All appointments of the Board will be made based on merit and objective criteria while taking into full account of the interest of Board's diversity.

The selection of candidate will be based on a range of diversity elements. The final decision will be made according to the strengths of the candidate and his/her contribution that would bring to the Board.

#### **CHAIRMAN AND CHIEF EXECUTIVE OFFICER**

The posts of chairman and chief executive are held separately by Mr. Wang Chuan-fu and Ms. Li Ke respectively. This segregation ensures a clear distinction between the chairman's responsibility to manage the board and the chief executive's responsibility to manage the Company's business.



#### **BOARD MEETINGS**

To ensure the highest attendance of Directors, written notices are sent to all Directors 14 days before a regular board meeting. The meeting agenda is set in consultation with members of the Board. The Board held eight meetings in 2014. The attendance of individual Director at the Board meetings is set out below:

	No. of Board	Attendance
Member of the Board	meetings attended	rate
LI Ke	8	100%
SUN Yi-zao	8	100%
WANG Chuan-fu	8	100%
WU Jing-sheng	8	100%
CHUNG Kwok Mo John	8	100%
Antony Francis MAMPILLY	8	100%
LIANG Ping	8	100%

In furtherance of good corporate governance, the Board has set up a number of committees, including:

- the Audit Committee;
- the Remuneration Committee; and
- the Nomination Committee

Each Committee reports regularly to the Board of Directors, addressing major findings with valuable recommendations for the decision making of the Board of Directors. The particulars of these Committees are set out hereunder.

#### **AUDIT COMMITTEE**

The Company has established an Audit Committee in compliance with Rule 3.21 of the Listing Rules. The primary duties of the Audit Committee will be to review and supervise our financial reporting process and internal control system and to provide advice and comments to the Board of Directors. As of the date of this report and pursuant to the resignation of Mr. LIANG Ping as disclosed above, the Audit Committee consists of four members, namely Mr. WANG Chuan-fu, Mr. WU Jingsheng, Mr. CHUNG Kwok Mo John (Chairman) and Mr. Antony Francis MAMPILLY, of whom Mr. CHUNG Kwok Mo John and Mr. Anthony Francis MAMPILLY are independent non-executive Directors of the Company and among them, Mr. CHUNG Kwok Mo John has appropriate professional qualifications or accounting or related financial management expertise as required under Rule 3.10 of the Listing Rules.

The terms of reference of the Audit Committee follow the guidelines set out by the Hong Kong Institute of Certified Public Accountants and is published on the websites of Stock Exchange and the Company pursuant to Code C.3.4.



## **CORPORATE GOVERNANCE REPORT** (Continued)

The Company established the Audit Committee on 29 November 2007 and has held two meetings during the year to review the audited consolidated financial statements of the Group for the year ended 31 December 2013 and the unaudited consolidated financial statements for the six months ended 30 June 2014 and the effectiveness of the financial reporting process and internal control system of the Company. The individual attendance of its members of the meetings is set out as follows:

	No. of Committee	Attendance
Member of the Audit Committee	meetings attended	rate
WANG Chuan-fu	2	100%
WU Jing-sheng	2	100%
CHUNG Kwok Mo John	2	100%
Antony Francis MAMPILLY	2	100%
LIANG Ping	2	100%

#### **REMUNERATION COMMITTEE**

The Company has also set up a remuneration committee on 29 November 2007 which, pursuant to the resignation of Liang Ping disclosed above, currently consists of four directors of the Company, namely Ms. LI Ke, Mr. WANG Chuan-fu, Mr. CHUNG Kwok Mo John and Mr. Antony Francis MAMPILLY, of which Mr. CHUNG Kwok Mo John and Mr. Antony Francis MAMPILLY are the independent non-executive directors of the Company, as of the date of this report. The Remuneration Committee considers and makes recommendation regarding the remuneration and other benefits paid by the Company to the Directors, Senior Management and Staff (after authorization by the shareholders' meeting) for the Board's approval. The remuneration of all Directors, Senior Management and Staff is subject to regular monitoring by the Remuneration Committee to ensure that levels of their remuneration and compensation are appropriate. The Company held one meeting during the year and the individual attendance of its members of the meetings is set out as follows:

Member of the Remuneration Committee	No. of Committee meetings attended	Attendance rate
LI Ke	1	100%
WANG Chuan-fu	1	100%
CHUNG Kwok Mo John	1	100%
Antony Francis MAMPILLY	1	100%
LIANG Ping	1	100%

The terms of reference of the Remuneration Committee is published on the websites of Stock Exchange and the Company pursuant to Code B.1.3.



#### REMUNERATION POLICY FOR DIRECTORS

The primary goal of the Group's remuneration policy for Executive Directors is to enable the Company to retain and motivate Executive Directors by linking their compensation to their individual performance as measured against the corporate objectives and the Group's operating results and taking into account the comparable market conditions. The principal elements of the remuneration package of Executive Directors include basic salary and discretionary bonus.

The Company reimburses reasonable expenses incurred by these Directors in the course of their duties as Directors.

Directors do not participate in decisions on their own remuneration.

#### REMUNERATION OF SENIOR MANAGEMENT

	Number of senior
Remuneration by bands	management
RMB0 to RMB1 million	1
RMB1 million to RMB2 million	5

The emoluments paid to each Director and the senior management of the Company for the year ended 31 December 2014 are set out in note 8 to the financial statements.

#### **NOMINATION COMMITTEE**

The Company established our Nomination Committee on 29 November 2007. The primary duties of our Nomination Committee are to make recommendations to the Board regarding candidates to fill vacancies on the Board. As of the date of this report, the Nomination Committee comprises four members, namely Mr. SUN Yi-zao, Mr. WANG Chuan-fu (Chairman), Mr. CHUNG Kwok Mo John and Mr. Antony Francis MAMPILLY, of which Mr. CHUNG Kwok Mo John and Mr. Antony Francis MAMPILLY are independent non-executive directors of the Company as of the date of this report. The Company held one meeting during the year and the individual attendance of its members of the meetings is set out as follows:

	No. of Committee	Attendance
Member of the Nomination Committee	meetings attended	rate
SUN Yi-zao	1	100%
WANG Chuan-fu	1	100%
CHUNG Kwok Mo John	1	100%
Antony Francis MAMPILLY	1	100%
LIANG Ping	1	100%

The terms of reference of the Nomination Committee is published on the websites of Stock Exchange and the Company pursuant to Code A.5.3.



## **CORPORATE GOVERNANCE REPORT** (Continued)

# INDEPENDENT INTERNATIONAL AUDITORS AND THEIR REMUNERATION

For the year ended 31 December 2014, the total remuneration paid and payable by the Company to the independent international auditors, Ernst & Young, were RMB1,340,000 for audit services. The audit fee was approved by the Board. During the reporting period, the total remuneration in respect of the non-audit services provided by the external auditor of the Company was RMB419,000.

During the year ended 31 December 2014, the Company appointed Ernst & Young as independent international auditors of the Company. The re-appointment of Ernst & Young as the Company's independent international auditors for the Year 2015 has been recommended and endorsed by the Board and is subject to approval by shareholders at the forthcoming annual general meeting.

#### **INTERNAL CONTROL**

#### **INTERNAL CONTROL SYSTEM**

The Board is fully responsible for the Company's internal control system and review of its effectiveness through the Audit Committee. The Company's internal control system plays a key role in the management of risks that are significant to the fulfilment of its business objectives. Various measures have been designed for safeguarding assets against unauthorized use or disposal; maintaining proper accounting records and the reliability of financial information used within the business or for publication. The procedures provide reasonable but not absolute assurance against material errors, losses or fraud. The Board of Directors has conducted an annual review of the Group's internal control system through the Audit Committee and considers the relevant system to be effective and adequate.

#### **INTERNAL AUDIT**

The Group has an Internal Audit Department which plays an important role in the Group's internal control framework. The tasks of the Department include regular review and audit of the practices, procedures and internal control systems on those areas of the Group's activities with the greatest perceived risks. Apart from conducting special audits of areas of concern identified by management

or the Audit Committee, the Department also conducts routine examinations and reviews on the soundness and effectiveness of general business management, thus achieving effective control and driving improvement in the overall business activities of the Company to the greatest extent possible.

The Internal Audit Department reports directly to the Audit Committee appointed by the Board of Directors at the functional level, and reports to the Chief Financial Officer at the administrative level.

With the development of the Company, the Internal Audit Department has established various internal audit standard documents such as "Internal Audit System", "Internal Control Standard" and "Internal Control Assessment and Management Requirements" to conduct inspection at company level and business level through project audit and internal control test, so as to identify risks and enhance its management.

The annual and quarterly work plan of Internal Audit Department is reviewed by the Audit Committee and reported to the Audit Committee regularly. Major audit findings will be reported to the Audit Committee on a timely basis. During the reporting year, the Internal Audit Department reviewed the key operations of the Group, identified areas of concern and established constructive communication with the Audit Committee.

#### **DIRECTORS' SECURITIES TRANSACTIONS**

The Company has adopted the Model Code for Securities Transactions by Directors of Listed Issuers ("Model Code") contained in Appendix 10 of the Listing Rules as the Company's code of conduct regarding securities transactions by its Directors. Having made specific enquiry, all Directors complied with their obligations under the Model Code regarding their securities transactions during the Year.

Specified individuals who are likely to be in possession of unpublished price-sensitive information of the Group are also subject to compliance with the Model Code. No incident of non-compliance was noted by the Company in 2014.



#### SHAREHOLDERS' RIGHTS

Under the Company's Articles of Association and the Companies Ordinance (Chapter 622 of the Laws of Hong Kong), the Directors shall, on the requisition of members of the Company holding at the date of the deposit of the requisition not less than 5% of the total voting rights of all members having the right to vote at general meetings of the Company, forthwith proceed duly to convene an extraordinary general meeting of the Company.

To safeguard shareholders' rights, the Company adopts the policy of voting by poll for all resolutions put forward at any shareholders' meetings.

Shareholders may send their enquiries requiring the Board's attention to the Company Secretary at the Company's principal place of business in Hong Kong. Other general enquiries can be directed to the Company through our Investor and Media Relations Consultant, whose contact information is disclosed in "Corporate Information" of this annual report.

#### **INVESTOR RELATIONS**

The Company believes that effective communication with the investors is essential for enhancing investors' knowledge and understanding of the Company. To achieve this, the Company pursues a proactive policy of promoting investor relations and communication. The main purpose of the Company's investor relations policy, therefore, is to enable investors to have access, on a fair and timely basis, to information that is reasonably required for making the best investment decisions.

In order to bring the Company's articles of association in line with the new Companies Ordinance which came into effect on 3 March 2014 and to update the articles of association generally, the Company adopted amendments to its articles of association during the Company's annual general meeting held on 25 June 2014. There were no significant changes other than changes made for the purpose of compliance.



The board of directors (the "Board") of BYD Electronic (International) Company Limited would like to present its annual report and audited consolidated financial statements for the year ended 31 December 2014.

#### **CORPORATE REORGANISATION**

The Company was incorporated with limited liability in Hong Kong under the Companies Ordinance on 14 June 2007. By the virtue of the reorganisation implemented in preparation for the listing of the shares of the Company on the main board of The Stock Exchange of Hong Kong Limited ("Stock Exchange") for the purpose of rationalising the structure of the Group, the Company became the holding company of the Group. The shares of the Company commenced listing on the main board of the Stock Exchange on 20 December 2007.

#### PRINCIPAL ACTIVITIES

The Company is an investment holding company. The principal activities of the Group are manufacture of handset components and modules. It also provides design and assembly services for handsets to its customers. The principal activities of its major subsidiaries are set out in note 18 to the financial statements.

#### **RESULTS AND APPROPRIATIONS**

The results of the Group for the year ended 31 December 2014 and the financial position of the Group and the Company as at the date are set out in the consolidated financial statements and their notes on pages 33 to 91 in this annual report.

The Board does not recommend the payment of final dividend for the year ended 31 December 2014.

#### **RESERVES**

Details of movements in the reserves of the Group and the Company during the year are set out in the consolidated statements of changes in equity and note 26 to the financial statements respectively.

#### PROPERTY, PLANT AND EQUIPMENT

Details of the movements during the year in the property, plant and equipment of the Group are set out in note 14 to the financial statements.

#### SHARE CAPITAL/PAID-IN CAPITAL

Details of the movements during the year in the share capital are set out in note 25 to the financial statements.

#### **DISTRIBUTABLE RESERVES OF THE COMPANY**

During the year, details of the Company's reserves and movements in reserves are set out in note 26(b) to the financial statements.

#### **DIRECTORS AND SERVICE CONTRACTS**

The Directors of the Company during the year and up to the date of this report were:

#### **EXECUTIVE DIRECTORS**

Li Ke Sun Yi-zao

#### **NON-EXECUTIVE DIRECTORS**

Wang Chuan-fu Wu Jing-sheng

#### INDEPENDENT NON-EXECUTIVE DIRECTORS

Antony Francis Mampilly Liang Ping (Resigned on 3 February 2015) Chung Kwok Mo John

Pursuant to Article 106 of the Articles of Association, at each annual general meeting, one-third of the Directors, or if their number is not three (3) or a multiple of three (3), the number which is nearest to and is at least one-third, shall retire from office by rotation at least once every three (3) years. A retiring director shall be eligible for re-election.

Each of the executive Directors has entered into a service contract with the Company to act as executive Directors for an term of three years with effect from 1 December 2013. Either party has the right to give not less than three months' written notice to terminate the agreement. The particulars of these agreements are in all material respects identical and that each of the executive Directors is entitled to a salary and, at the discretion of the Board, a bonus payment.



Each of the non-executive Directors and independent non-executive Directors has entered into an appointment letter with the Company. None of them has entered into any service contract with the Group. The term of office of the non-executive Directors and independent non-executive Directors is for a period of three years with effect from 1 December 2013 and in each case, either the Company or the relevant Director can give three months' prior notice at any time to terminate the appointment without payment of compensation, and the appointments are subject to the provisions of retirement and rotation of Directors under the Articles of the Company.

The terms of each of the appointment letters of each of such non-executive Directors and independent non-executive Directors are in all material respects identical. Each of the independent non-executive Directors is entitled to a director's fee whereas none of the non-executive Directors is entitled to a director's fee.

# BIOGRAPHICAL DETAILS OF DIRECTORS AND SENIOR MANAGEMENT

Brief biographical details of Directors and senior management of the Company are set out on pages 12 to 14.

# DIRECTORS' AND CHIEF EXECUTIVE'S INTERESTS AND SHORT POSITIONS IN SHARES

As at 31 December 2014, the relevant interests or short positions of the Directors and chief executive of the Company in the shares and underlying shares of the Company or its associated corporations (with the meaning of Part XV of the Securities and Future Ordinance ("SFO")), which are required to be notified to the Company and the Stock Exchange pursuant to Divisions 7 and 8 of Part XV of the SFO (including interests or short positions which are taken or deemed to have under such provisions of the SFO) or were required pursuant to section 352 of the SFO, to be entered in the register referred to therein or were required, pursuant to the Model Code for Securities Transactions by Directors of Listed Issuers of the Rules Governing the Listing of Securities on the Stock Exchange (the "Listing Rules") relating to securities transactions by Directors to be notified to the Company and the Stock Exchange were as follows:

Name of Director	Name of Company	Capacity	Number of issued shares held	Approximate percentage of total issued shares of that company
Ms. LI Ke	the Company	Beneficial interest	8,602,000 <sup>1</sup> (long position)	0.38%
	BYD	Personal interest	11,884,500 <sup>2</sup> (long position)	0.48%
Mr. SUN Yi-zao	the Company	Beneficial interest	5,797,000 <sup>1</sup> (long position)	0.26%
	BYD	Personal interest	8,164,680 <sup>2</sup> (long position)	0.33%
Mr. WU Jing-sheng	the Company	Beneficial interest	8,602,000 <sup>1</sup> (long position)	0.38%
	BYD	Personal interest	4,420,880 <sup>2</sup> (long position)	0.18%
Mr. WANG Chuan-fu	BYD	Personal interest	571,642,580 <sup>3</sup> (long position)	23.09%



#### Notes

- The shares are held by Gold Dragonfly Limited, a company incorporated in the British Virgin Islands and wholly owned by BF Gold Dragon Fly (PTC) Limited. BF Gold Dragon Fly (PTC) Limited acted as its trustee, while Ms. LI Ke, Mr. SUN Yi-zao and Mr. WU Jing-sheng are beneficiaries.
- 2. These are the A shares of BYD held by Ms. LI Ke, Mr. SUN Yi-zao and Mr. WU Jing-sheng. The total issued share capital of BYD as at 31 December 2014 was RMB2,476,000,000, comprising 1,561,000,000 A shares and 915,000,000 H shares, all of par value of RMB1 each. The A shares of BYD held by Ms. LI Ke, Mr. SUN Yi-zao and Mr. WU Jing-sheng represented approximately 0.76%, 0.52% and 0.28% of the total issued A shares of BYD as of 31 December 2014.
- These are the 570,642,580 A shares and 1,000,000 H shares
  of BYD held by Mr. WANG Chuan-fu, which represented
  approximately 36.56% and approximately 0.11% of total
  issued A shares and H shares of BYD as of 31 December
  2014, respectively.

Save as disclosed above, none of the Directors or chief executive had or was deemed to have any interests or short positions in any shares and underlying shares of the Company or any of its associated corporations (within the meaning of Part XV of the SFO) as at 31 December 2014.

#### **SHARE OPTIONS**

During the year under review, the Company did not adopt any share option scheme.

#### **DIRECTORS' RIGHTS TO ACQUIRE SHARES**

Save as disclosed under the heading "Directors' and Chief Executive's Interests and Short Positions in Shares" above, at no time during the year ended 31 December 2014 was the Company, its holding company or any of its fellow subsidiaries and subsidiaries, a party to any arrangements to enable the Directors or the chief executive of the Company or their associates to acquire benefits by means of the acquisition of shares in the Company or any other body corporate.

#### SUBSTANTIAL SHAREHOLDERS

As at 31 December 2014, so far as was known to the Directors of the Company, the following persons (other than the Directors and chief executive of the Company) had interests or short positions in the ordinary shares and underlying shares of the Company which were required to be disclosed to the Company and the Hong Kong Stock Exchange under the provisions of Divisions 2 and 3 of Part XV of the SFO (Cap. 571 of the Laws of Hong Kong), or which were recorded in the register required to be kept by the Company under section 336 of the SFO:

Name of shareholder	Nature of interest	Number of ordinary shares in which the interested party has or is deemed to have interests or short positions	Approximate percentage of total issued shares
Golden Link Worldwide Limited ("Golden Link")	Beneficial interest	1,481,700,000 (long position)	65.76%
BYD (H.K.) Co., Limited ("BYD Hong Kong")	Interest of controlled corporation <sup>1</sup>	1,481,700,000 (long position)	65.76%
BYD Company Limited ("BYD")	Interest of controlled corporation <sup>1</sup>	1,481,700,000 (long position)	65.76%
Gold Dragonfly Limited ("Gold Dragonfly")	Beneficial interest	150,320,300 (long position)	6.67%
BF Gold Dragon Fly (PTC) Limited ("BF Trustee")	Trustee <sup>2</sup>	150,320,300 (long position)	6.67%



#### Notes

- BYD is the sole shareholder of BYD Hong Kong, which in turn is the sole shareholder of Golden Link. As such, both BYD Hong Kong and BYD were deemed to be interested in the shares of the Company held by Golden Link.
- 2. The 150,320,300 shares of the Company are held by Gold Dragonfly, a company incorporated in the British Virgin Islands and wholly owned by BF Trustee as trustee of BF Trust, the beneficiaries of which are 32 employees of BYD, its subsidiaries and the Group. As such, BF Trustee was deemed to be interested in the shares of the Company held by Gold Dragonfly.

Save as disclosed above, as at 31 December 2014, the Company had not been notified by any persons (other than the Directors or chief executive of the Company) who had interests or short positions in the ordinary shares or underlying shares of the Company which were required to be disclosed to the Company and the Hong Kong Stock Exchange under the provisions of Divisions 2 and 3 of Part XV of the SFO, or which were recorded in the register required to be kept by the Company under section 336 of the SFO.

#### **CORPORATE GOVERNANCE**

Report for the corporate governance adopted by the Company is set out on page 15 to 21 of this annual report.

# REMUNERATIONS OF THE DIRECTORS AND THE FIVE HIGHEST PAID EMPLOYEES

For the year ended 31 December 2014, the total remuneration of the Directors and the five highest paid employees are set out in note 8 and 9 to the financial statements.

#### **PRE-EMPTIVE RIGHTS**

There are no restrictions on the right of members to transfer their fully-paid shares under the Companies Ordinance and the articles of association of the Company (except which permitted by the Stock Exchange).

#### **MAJOR CUSTOMERS AND SUPPLIERS**

The top five largest customer groups and the largest customer group of the Group represent approximately 62.3% and 24.7% of the Group's total sales of the year respectively. The top five largest suppliers and the largest suppliers of the Group represent approximately 31.1% and 13.7% of the Group's total purchase of the year respectively.

None of the Directors, any of their associates or any shareholder of the Company (which, to the knowledge of the Directors, own 5% or more of the issued shares of the Company) had any beneficial interest in the top five largest customers and suppliers of the Group.

#### **MANAGEMENT CONTRACTS**

No contract concerning the management and administration of the whole or any substantial part of the business of the Company was entered into or existed during the year ended 31 December 2014.

#### **NON-COMPETE UNDERTAKING**

BYD Company Limited declared that it has complied with the non-compete deed given by it, Mr. Wang Chuan-fu and Mr. Lv Xiang-yang in favour of the Company (for itself and as trustee for the benefit of its subsidiaries from time to time) (as described in the prospectus of the Company dated 7 December 2007) (the "Non-compete Deed").

The independent non-executive Directors have also reviewed the compliance by BYD Company Limited, Mr. Wang Chuan-fu and Mr. Lv Xiang-yang with the Non-compete Deed and the independent non-executive Directors have confirmed that, as far as they can ascertain, there is no incidence of non-compliance with the Non-compete Deed by any of BYD Company Limited, Mr. Wang Chuan-fu and Mr. Lv Xiang-yang.



#### **RELATED PARTY TRANSACTIONS**

Details of related party transactions are set out in note 30 to the financial statements. The independent non-executive Directors are of the view that the related party transactions were carried out in the ordinary and usual course of business and on normal commercial terms.

#### CONNECTED TRANSACTIONS

Details of the connected transactions are as follows:

## THE FOLLOWING CONNECTED TRANSACTIONS OF THE COMPANY ARE SUBJECT TO THE REPORTING AND ANNOUNCEMENT REQUIREMENTS UNDER CHAPTER 14A OF THE LISTING RULES

#### (i) Sale of assets by the Company to BYD

On 13 June 2014, the Company entered into another assets sale agreement with BYD for the transfer of equipment with idle capacity to produce modules and plastic components such as horizontal machining center (臥式加工中心), injection moulding machines (注塑機) and wire cutting machines (線割機) to BYD Group by the Group at a consideration of RMB28,275,000, which was determined with reference to the unaudited net asset value of the transferred assets as at 30 April 2013, subject to a downward adjustment on the day of assets delivery due to the accumulated depreciation before the delivery.

On 5 December 2014, the Company entered into another assets sale agreement with BYD for the transfer of idle equipment for precision machining such as vertical machining center (立式加工中心), spark machines (火花機) and air compressor (空氣壓縮機) and other related equipment to BYD Group by the Group at a consideration of RMB193,463,000, which was determined with reference to the unaudited net asset value of the transferred assets as at 31 October 2014, subject to a downward adjustment on the day of assets delivery due to the accumulated depreciation before the delivery.

Such sale proceeds have been used as general working capital of the Group.

As BYD is the controlling shareholder of the Company, it is a connected person of the Company and therefore the sale of assets constitutes connected transactions of the Company under Chapter 14A of the Listing Rules. The sales conducted in June and December 2014 were aggregated for the purpose of calculating the percentage ratios as stipulated under Rule 14.07 of the Listing Rules. As the applicable percentage ratios were all more than 0.1% but less than 5%, the sales were subject to the reporting and announcement requirements but are exempt from the independent shareholders' approval requirement pursuant to Rule 14A.32 of the Listing Rules.

The assets transferred to the BYD Group have not been fully utilized by the Group and the Group has incurred maintenance cost in retaining such assets. The transfer of assets therefore enabled the Group to increase the overall utilization rate of its assets and hence enhanced its competitiveness.

#### (ii) Purchase of assets by the Company from BYD

On 13 June 2014, the Company entered into another assets purchase agreement with BYD for the purchase of metal parts equipment such as vertical machining center (立式加工中心) and high precision drilling and milling center (高精度鑽銑中心) by the Company from BYD Group with a consideration of RMB20,919,000, which was determined with reference to the unaudited net asset value of the transferred assets as at 30 April 2014 and subject to a downward adjustment on the day of assets delivery due to the accumulated depreciation before the delivery.



On 5 December 2014, the Company entered into another assets purchase agreement with BYD for the purchase of metal parts mechanical equipment such as drilling process center (鑽削加工中心), electric forklift (電動叉車) and other related equipment by the Company from BYD Group with a consideration of RMB170,005,000, which was determined with reference to the unaudited net asset value of the transferred assets as at 31 October 2014 and subject to a downward adjustment on the day of assets delivery due to the accumulated depreciation before the delivery.

The considerations in relation to the aforesaid acquisitions were financed by internal resources of the Group.

As BYD is the controlling Shareholder of the Company, it is a connected person of the Company and therefore the assets purchases constituted connected transactions of the Company under Chapter 14A of the Listing Rules. The purchases conducted in June and December 2014 were aggregated for the purpose of calculating the percentage ratios as stipulated under Rule 14.07 of the Listing Rules. As the applicable percentage ratios calculated on aggregation basis were all more than 0.1% but less than 5%, the purchases were subject to the reporting and announcement requirements but are exempt from the independent Shareholders' approval requirements pursuant to Rule 14A.32 of the Listing Rules.

The purchase of the assets which have not been fully utilized by the BYD Group accommodated the business needs of the Group and minimized short-term capital commitment and transaction costs of the Group. Furthermore, due to the proximity of the location of the Group and the BYD Group, the Group has also benefited from reduced transportation cost and more convenient testing of the assets.

### (iii) Extension of entrusted loan provided by BYD Precision Manufacture Co., Ltd. to BYD Company Limited

Pursuant to the entrusted loan agreement dated 29 November 2011, BYD Precision Manufacture Company Ltd. ("BYD Precision") entrusted among others, the bank to lend the original entrusted loan of a total principal amount of RMB400 million from BYD Precision as lender to BYD as borrower. As the original entrusted loan was due to expire on 28 November 2014, BYD, BYD Precision and the bank entered into an agreement on 21 November 2014 to extend the maturity date of the original entrusted loan in an amount of RMB400 million for a further term of 36 months from the original maturity date until 28 November 2017 ("Entrusted Loan Extension Agreement").

The interest rate during the extension period under the Entrusted Loan Extension Agreement is at a fixed interest rate equivalent to the RMB benchmark interest rate for 3-year term loans effective on 29 November 2014 as announced by the People's Bank of China, and is to be settled on a monthly basis. The loan is to be repaid by a one-off repayment of the principal by BYD on its maturity, subject to early repayment as demanded by BYD Precision or opted by BYD. BYD Precision was also responsible for paying a one-off handling charge to the bank calculated at 0.02% of the total principal amount of the entrusted loan.



As BYD is the controlling Shareholder of the Company indirectly interested in approximately 65.76% of the issued shares of the Company, it is a connected person of the Company. As such, the Entrusted Loan Extension Agreement constitutes a connected transaction for the Company under Chapter 14A of the Listing Rules. As certain of the applicable percentage ratios stipulated under Rule 14.07 of the Listing Rules in respect of the extension of the Entrusted Loan under the Entrusted Loan Extension Agreement exceed 0.1% but less than 5%, the Entrusted Loan Extension Agreement is subject to the reporting and announcement requirements but are exempt from the independent Shareholders' approval requirement set out in Chapter 14A of the Listing Rules.

The Entrusted Loans were intended to enable the Group to enhance the return on its surplus cash resources also the Entrusted Loan Extension Agreement is on normal commercial terms which are fair and are reasonable and in the interests of the Company and its shareholders as a whole.

#### CONTINUING CONNECTED TRANSACTIONS

Details of the continuing connected transactions are as follows:

- A. THE FOLLOWING CONTINUING CONNECTED TRANSACTIONS OF THE COMPANY ARE SUBJECT TO THE REPORTING AND ANNOUNCEMENT REQUIREMENTS UNDER CHAPTER 14A OF THE LISTING RULES
  - (i) Leasing of factory and premises from the BYD Group (other than the Group)

Pursuant to the lease agreement dated 31 December 2012 between BYD Precision Manufacture Company Ltd. ("BYD Precision") and BYD, BYD has agreed to lease to BYD Precision certain factory and office premises situated at Baolong Industrial Park, Longgang, Shenzhen, the PRC during the period from 1

January 2013 to 31 December 2015. Pursuant to the lease agreement dated 31 December 2012 between Huizhou Electronic and BYD Huizhou, BYD Huizhou has agreed to lease to Huizhou Electronic certain factory buildings situated at Xiangshuihe, Daya Bay Economic and Technology Development Zone. Huizhou ("Daya Bay Site") during the period from 1 January 2013 to 31 December 2015. Pursuant to the lease agreement dated 31 December 2012 between BYD Precision and Beijing BYD Mould Company Limited ("BYD Beijing"), BYD Beijing has agreed to lease to BYD Precision certain premises at No. 1, Kechuang East Fifth Street, Tongzhou District, Beijing during the period from 1 January 2013 to 31 December 2015. Pursuant to the Lease Agreement dated 18 December 2014 between BYD Automobile Company Limited (比亞迪汽車有限公司) ("BYD Auto") and Xi'an BYD Electronic Company Limited (西安比亞迪電子有限公司) ("BYD Xi'an"), BYD Auto has agreed to lease certain factories and premises situated at 2 Yadi Road, Xinxing Industrial Area, Gaoxin District, Xi'an City (西安 市高新區新型工業園亞迪路二號) to BYD Xi'an during the period from 1 December 2014 to 30 November 2015.

As BYD is the controlling shareholder of the Company, BYD and its subsidiaries (other than the Group) are connected persons of the Company. For the year ended 31 December 2014, the annual cap of total amount of the rental transactions of the Company amounted to RMB35,150,000, the actual aggregate amount was approximately RMB31,546,000.

# (ii) Sharing of ancillary services with the BYD Group (other than the Group)

Pursuant to a comprehensive services master agreement dated 31 December 2012 between the Company and BYD, the BYD Group has agreed to provide to the Group community services (including recreational facilities, security control and cleaning services), telecommunication and computer network services and enterprise resources planning and office automation services (the "Ancillary Services") during the period from 1 January 2013 to 31 December 2015.

As BYD is the controlling shareholder of the Company, BYD and its subsidiaries (other than the Group) is the connected person of the Company.

The annual cap of total expenditure for acquiring the ancillary services for the year ended 31 December 2014 is RMB9,940,000, and the actual aggregate amount was approximately RMB4,066,000.

# (iii) Leasing of electric forklift by the BYD Group (other than the Group)

Pursuant to the Leasing Agreement of Electric Forklift dated 31 December 2012 between the Company and the BYD, the BYD Group has agreed to lease the electric forklift to the Group for transporting mobile phones and electronic products and raw materials of the Group between factories and premises during the period from 1 January 2013 to 31 December 2015.

As BYD is the controlling shareholder of the Company, BYD and its subsidiaries (other than the Group) are connected persons of the Company.

The annual cap of expenditure for leasing the electric forklift from the BYD Group is RMB4,375,800 for the year ended 31 December 2014, and the actual aggregate amount was approximately RMB1,629,000.

# (iv) Supply of products to the BYD Group (other than the Group)

Pursuant to the Supply Agreement dated 31 December 2012 between the Company and BYD, the Supplementary Supply Agreement dated 3 June 2014 and the Supplementary Supply Agreement dated 18 December 2014, the Company has agreed to supply to BYD Group products required for production of BYD Group's products such as plastic components, modules and various other parts involved in the productions of batteries, LCD monitors and flexible printed circuits during the production processes of automobile, and other related products at prevailing market prices during the period from 1 January 2013 to 31 December 2015.

As BYD is the controlling shareholder of the Company, BYD and its subsidiaries (other than the Group) are connected persons of the Company.

The annual cap of total amount of supply of products to the BYD Group is RMB428,510,000 for the year ended 31 December 2014, the actual aggregate amount was approximately RMB373,639,000.

# (v) Provision of processing services for the BYD Group (other than the Group)

Pursuant to the BE Processing Services Agreement dated 18 December 2014 between the Company and BYD, the Company has agreed to provide certain processing services and research and development support for certain products (including on-vehicle multimedia and vehicle-linked handset) of the BYD Group during the period from 18 December 2014 to 31 December 2015.

As BYD is the controlling shareholder of the Company, BYD and its subsidiaries (other than the Group) are connected persons of the Company.



The annual cap of total amount of the supply of products to the BYD Group is RMB37,781,000 for the year ended 31 December 2014, and the actual aggregate amount was approximately RMB1.098.000.

# (vi) Provision of processing services by the BYD Group (other than the Group)

Pursuant to the Processing Services Agreement dated 30 December 2012, the Supplemental Processing Services Agreement dated 3 June 2014 and the Supplemental Processing Services Agreement dated 18 December 2014 between the Company and BYD, the BYD Group has agreed to provide certain processing services for certain products and facilities of the Group during the period from 1 January 2013 to 31 December 2015.

As BYD is the controlling shareholder of the Company, BYD and its subsidiaries (other than the Group) are connected persons of the Company.

The annual cap of expenditure for acquiring processing services from the BYD Group is RMB260,761,000 for the year ended 31 December 2014, and the actual aggregate amount was approximately RMB53,339,000.

# (vii) Provision of purchasing service by BYD (H.K.)

Pursuant to the Supply Chain Management Service Agreement with BYD (H.K.) dated 31 July 2014 between the Company and BYD (H.K.), BYD (H.K.) has agreed to provide certain purchasing service to the Group from the date of the Supply Chain Management Service Agreement to 31 December 2015.

As BYD is the controlling shareholder of the Company, BYD and BYD (H.K.), its subsidiary, are connected persons of the Company.

The annual cap of purchasing service fee payable to BYD (H.K.) by the Company for the year ended 31 December 2014 is RMB40,000,000, and the actual aggregate amount was approximately RMB508,000.

## (viii) Provision of utility connection and/or utility by the BYD Group (other than the Group)

Pursuant to the utility services master agreement dated 31 December 2012 and the Supplemental Utility Services Master Agreement dated 18 December 2014 between the Company and BYD, the BYD Group has agreed to provide to the Group certain utility connection and/or utility (as the case may be), including water and electricity, during the period from 1 January 2013 to 31 December 2015.

As BYD is the controlling shareholder of the Company, BYD and its subsidiaries (other than the Group) are connected persons of the Company.

The annual cap of total expenditure for acquiring utility connection and/or utility from BYD for the year ended 31 December 2014 is RMB343,297,000, and the actual aggregate amount was approximately RMB264,278,000.

# B. THE FOLLOWING CONTINUING CONNECTED TRANSACTIONS OF THE COMPANY ARE SUBJECT TO THE REPORTING, ANNOUNCEMENT AND INDEPENDENT SHAREHOLDERS' APPROVAL REQUIREMENTS UNDER CHAPTER 14A OF THE LISTING RULES.

# (i) Purchasing products from the BYD Group (other than the Group)

Pursuant to the purchase agreement dated 31 December 2012 and the supplemental purchase agreement dated 3 June 2014 between the Company and BYD, BYD has agreed that the BYD Group will supply the Group with certain products such as (i) FPCs and LCDs required for the Group's high-level assembly business and handset modules; (ii) materials used for the Group's production of handset cases, keyboard and chargers; and (iii) certain other related products at prevailing market prices during the period from 1 January 2013 to 31 December 2015.



As BYD is the controlling shareholder of the Company, BYD and its subsidiaries (other than the Group) are the connected persons of the Company.

The annual cap set for the total purchases of products from the BYD Group for the year ended 31 December 2014 is RMB2,289,309,000. The actual aggregate amount was approximately RMB2,186,836,000.

The Directors (including the independent non-executive Directors) have reviewed the above continuing connected transactions and confirmed that the transactions are:

- in the ordinary and usual course of business of the Group;
- (2) on normal commercial terms; and
- (3) in accordance with the relevant agreements entered into on terms which are fair and reasonable and in the interests of the shareholders of the Company as a whole.

The auditor of the Company have provided a letter and confirmed that the aforesaid continuing connected transactions:

- have been approved by the board of the Directors;
- (2) are in accordance with the pricing policies of the Group;
- (3) have been entered into in accordance with the terms of the relevant agreements governing the transactions; and
- (4) have not exceeded the caps allowed by the independent shareholders of the Company.

## PURCHASE, SALE OR REDEMPTION OF SHARES

From 1 January 2014 to 31 December 2014, the Company did not redeem any shares. During the year, neither the Company nor any of its subsidiaries purchased or sold any shares of the Company.

#### **DIRECTORS' INTEREST IN CONTRACTS**

No Directors has direct or indirect material interests in any contracts of significance entered into by the Company or any of its subsidiaries at any time during the year.

#### SUFFICIENT PUBLIC FLOAT

Based on the information that is publicly available to the Company and within the knowledge of the Directors as at the date of this report, the Company has maintained sufficient public float during the year ended 31 December 2014.

#### **CONFIRMATION OF INDEPENDENCE**

Each Independent Non-executive Director has provided a written statement confirming his independence to the Company pursuant to Rule 3.13 of the Listing Rules. The Company assessed that each Independent Non-Executive Director continues to be independent.

#### INDEPENDENT INTERNATIONAL AUDITORS

Since the incorporation of the Company, all its financial statements have been audited by Ernst & Young. A resolution will be proposed regarding the re-appointment of Ernst & Young as the Company's independent international auditor for 2015 at the forthcoming annual general meeting.

By the order of the Board

#### LI KE

Director

27 March 2015



## **INDEPENDENT AUDITORS' REPORT**



Ernst & Young 22/F, CITIC Tower 1 Tim Mei Avenue Central, Hong Kong

安永會計師事務所 香港中環添美道1號 中信大廈22樓 Tel 電話: +852 2846 9888 Fax 傳真: +852 2868 4432 ev com

#### To the shareholders of BYD Electronic (International) Company Limited

(Incorporated in Hong Kong with limited liability)

We have audited the consolidated financial statements of BYD Electronic (International) Company Limited (the "Company") and its subsidiaries (together, the "Group") set out on pages 33 to 91, which comprise the consolidated and company statements of financial position as at 31 December 2014, and the consolidated statement of profit or loss, the consolidated statement of comprehensive income, the consolidated statement of changes in equity and the consolidated statement of cash flows for the year then ended, and a summary of significant accounting policies and other explanatory information.

#### DIRECTORS' RESPONSIBILITY FOR THE CONSOLIDATED FINANCIAL STATEMENTS

The directors of the Company are responsible for the preparation of consolidated financial statements that give a true and fair view in accordance with Hong Kong Financial Reporting Standards issued by the Hong Kong Institute of Certified Public Accountants and the Hong Kong Companies Ordinance, and for such internal control as the directors determine is necessary to enable the preparation of consolidated financial statements that are free from material misstatement, whether due to fraud or error.

#### **AUDITORS' RESPONSIBILITY**

Our responsibility is to express an opinion on these consolidated financial statements based on our audit. Our report is made solely to you, as a body, in accordance with section 80 of Schedule 11 to the Hong Kong Companies Ordinance (Cap. 622), and for no other purpose. We do not assume responsibility towards or accept liability to any other person for the contents of this report.

We conducted our audit in accordance with Hong Kong Standards on Auditing issued by the Hong Kong Institute of Certified Public Accountants. Those standards require that we comply with ethical requirements and plan and perform the audit to obtain reasonable assurance about whether the consolidated financial statements are free from material misstatement.

An audit involves performing procedures to obtain audit evidence about the amounts and disclosures in the consolidated financial statements. The procedures selected depend on the auditors' judgement, including the assessment of the risks of material misstatement of the consolidated financial statements, whether due to fraud or error. In making those risk assessments, the auditors consider internal control relevant to the entity's preparation of consolidated financial statements that give a true and fair view in order to design audit procedures that are appropriate in the circumstances, but not for the purpose of expressing an opinion on the effectiveness of the entity's internal control. An audit also includes evaluating the appropriateness of accounting policies used and the reasonableness of accounting estimates made by the directors, as well as evaluating the overall presentation of the consolidated financial statements.

We believe that the audit evidence we have obtained is sufficient and appropriate to provide a basis for our audit opinion.

#### OPINION

In our opinion, the consolidated financial statements give a true and fair view of the state of affairs of the Company and of the Group as at 31 December 2014, and of the Group's profit and cash flows for the year then ended in accordance with Hong Kong Financial Reporting Standards and have been properly prepared in accordance with the Hong Kong Companies Ordinance.

#### **Ernst & Young**

Certified Public Accountants

Hong Kong

27 March 2015



## CONSOLIDATED STATEMENT OF PROFIT OR LOSS |

Year ended 31 December 2014

	Notes	2014	2013
		RMB'000	RMB'000
REVENUE	5	19,832,127	16,062,179
Cost of sales		(17,726,965)	(14,383,177)
Gross profit		2,105,162	1,679,002
Other income and gains	5	291,908	261,870
Research and development expenses		(709,087)	(559,772)
Selling and distribution expenses		(162,091)	(132,526)
Administrative expenses		(386,929)	(343,369)
Other expenses		(121,229)	(146,392)
Finance costs	6	(5,530)	(7,248)
PROFIT BEFORE TAX	7	1,012,204	751,565
Income tax expense	10	(110,507)	(103,160)
PROFIT FOR THE YEAR			
Attributable to owners of the parent		901,697	648,405
EARNINGS PER SHARE ATTRIBUTABLE TO			
ORDINARY EQUITY HOLDERS OF THE PARENT			
- Basic and diluted			
- For profit for the year	13	RMB0.40	RMB0.29



## CONSOLIDATED STATEMENT OF COMPREHENSIVE INCOME

Year ended 31 December 2014

	2014 RMB'000	2013 RMB'000
PROFIT FOR THE YEAR	901,697	648,405
OTHER COMPREHENSIVE INCOME		
Other comprehensive income to be reclassified to profit or		
loss in subsequent periods		
Exchange differences on translation of foreign operations	(5,734)	(68,683)
OTHER COMPREHENSIVE INCOME FOR THE YEAR, NET OF TAX	(5,734)	(68,683)
TOTAL COMPREHENSIVE INCOME FOR THE YEAR	895,963	579,722
Attributable to owners of the parent	895,963	579,722

# CONSOLIDATED STATEMENT OF FINANCIAL POSITION

31 December 2014

	Notes	31 December 2014 RMB'000	31 December 2013 RMB'000
NON-CURRENT ASSETS			
Property, plant and equipment	14	4,697,261	4,209,854
Prepaid land lease payments	15	224,160	228,964
Prepayments for items of property, plant and equipment	16	464,036	65,075
Other intangible assets	17	20,596	8,851
Loan to the ultimate holding company	30(b)	400,000	400,000
Deferred tax assets	24	180,457	173,879
Total non-current assets		5,986,510	5,086,623
CURRENT ASSETS			
Inventories	19	2,438,583	1,862,279
Trade and bills receivables	20	5,273,786	3,437,408
Prepayments, deposits and other receivables	16	433,359	449,144
Due from fellow subsidiaries		237,554	63,846
Due from the intermediate holding company		133,207	109,133
Due from the ultimate holding company		350,316	206,087
Pledged deposits	21	101,909	86,851
Short-term deposits	21	139,051	200,000
Cash and cash equivalents	21	1,740,182	2,375,234
Total current assets		10,847,947	8,789,982
CURRENT LIABILITIES			
Trade and bills payables	22	5,169,794	3,833,975
Other payables	23	772,482	646,762
Due to fellow subsidiaries		682,824	379,553
Due to the intermediate holding Company		155,276	_
Due to the ultimate holding company		311,682	110,889
Tax payable		77,187	71,285
Total current liabilities		7,169,245	5,042,464
NET CURRENT ASSETS		3,678,702	3,747,518
TOTAL ASSETS LESS CURRENT LIABILITIES		9,665,212	8,834,141
Net assets		9,665,212	8,834,141
EQUITY			
Share capital: nominal value	25	_	216,999
Other statutory capital reserves		_	3,835,229
Share capital and other statutory capital reserves		4,052,228	4,052,228
Other reserves	26(a)	5,612,984	4,717,072
Proposed final dividend	12		64,841
Total equity		9,665,212	8,834,141

Director Director



	Share capital RMB'000 (note 25)	Capital redemption reserve <sup>#</sup> RMB'000	Share premium account <sup>#</sup> RMB'000	Contributed surplus RMB'000	Statutory surplus reserve RMB'000 (note (a))	Exchange fluctuation reserve RMB'000	Proposed final dividend RMB'000	Retained profits RMB'000	Total RMB'000
At 1 January 2013	216,999	1,670	3,833,559	(46,323)	518,541	(200,909)	-	3,930,882	8,254,419
Profit for the year Exchange differences on translation of	-	-	-	-	-	-	-	648,405	648,405
foreign operations	-	-	-	-	-	(68,683)	-	-	(68,683)
Total comprehensive									
income for the year	-	-	-	-	-	(68,683)	-	648,405	579,722
Proposed 2013 dividend (note 12)	-	-	-	-	-	-	64,841	(64,841)	-
Transfer to statutory surplus	_	_	_	_	74,462	_	_	(74,462)	_
At 31 December 2013									
and at 1 January 2014	216,999	1,670	3,833,559	(46,323)*	593,003*	(269,592)*	64,841	4,439,984*	8,834,141
Profit for the year	-	-	-	-	_	_	_	901,697	901,697
Exchange differences on translation of									
foreign operations	-	-	-	-	-	(5,734)	-	_	(5,734)
Total comprehensive									
income for the year	-	-	-	-	-	(5,734)	-	901,697	895,963
Transition to no-par value regime	3,835,229	(1,670)	(3,833,559)		-	-	-	-	-
Final 2013 dividend									
declared (note 12)	-	-	-	-	-	_	(64,841)	(51)	(64,892)
Transfer to statutory surplus	_		_	_	101,323		_	(101,323)	_
At 31 December 2014	4,052,228	_	-	(46,323)*	694,326*	(275,326)*	_	5,240,307*	9,665,212

#### Notes:

- (a) In accordance with the People's Republic of China ("PRC") Company Law and the articles of association of the Company's subsidiaries, each of the Company's subsidiaries registered in the PRC is required to appropriate 10% of the annual statutory net profit after tax (after offsetting any prior years' losses) to its statutory surplus reserve. When the balance of this reserve reaches 50% of its capital, any further appropriation is optional. The statutory surplus reserve can be utilised to offset prior years' losses or to increase capital. However, the balance of the statutory surplus reserve must be maintained at a minimum of 25% of capital after this usage.
- \* These reserve accounts comprise the consolidated other reserves of RMB5,612,984,000 (2013: RMB4,717,072,000) in the consolidated statement of financial position as at 31 December 2014.
- # Include in other statutory capital reserves in the consolidated statement of financial position.



# CONSOLIDATED STATEMENT OF CASH FLOWS

Year ended 31 December 2014

	Notes	2014	2013
		RMB'000	RMB'000
CASH FLOWS FROM OPERATING ACTIVITIES			
Profit before tax		1,012,204	751,565
Adjustments for:			
Finance costs	6	5,530	7,248
Interest income	5	(105,368)	(79,715)
Loss on disposal of items of property, plant and equipment	7	17,607	3,168
Depreciation	7	903,397	630,753
Amortisation of intangible assets	7	3,292	2,170
Recognition of prepaid land lease payments	7	4,931	2,872
Impairment of trade receivables	7	23,296	5,608
Impairment of trade receivables reversed	7	(5,109)	(14)
Impairment of inventories	7	49,087	46,579
Impairment of items of property, plant and equipment	7	78,315	15,373
		1,987,182	1,385,607
Increase in inventories		(625,390)	(170,319)
Increase in trade and bills receivables		(1,854,563)	(691,804)
Decrease/(increase) in prepayments, deposits and other receivables		15,811	(218,558)
(Increase)/decrease in amounts due from fellow subsidiaries		(173,708)	15,410
(Increase)/decrease in an amount due from the intermediate			
holding company		(24,074)	15
Increase in an amount due from the ultimate holding company		(144,229)	(60,444)
Increase in trade and bills payables		1,335,819	1,084,022
Increase in other payables		125,720	14,734
Increase in amounts due to fellow subsidiaries		303,270	234,391
Increase in an amount due to the immediate holding company		155,276	_
Increase in an amount due to the ultimate holding company		200,793	68,309
Cash generated from operations		1,301,907	1,661,363
Interest received		105,368	79,715
Tax paid		(111,183)	(93,977)
Net cash flows from operating activities		1,296,092	1,647,101



	Notes	2014	2013
		RMB'000	RMB'000
CASH FLOWS FROM INVESTING ACTIVITIES			
Purchases of items of property, plant and equipment		(1,960,138)	(1,043,723)
Increase in prepaid land lease payments	15	(33)	(103,721)
Additions to other intangible assets	17	(15,037)	(2,661)
Proceeds from disposal of items of property, plant and equipment		65,095	54,918
Increase in pledged deposits		(15,058)	(70,319)
Withdrawal of short-term deposits		410,063	_
Investment in short-term deposits		(349,114)	(200,000)
Net cash flows used in investing activities		(1,864,222)	(1,365,506)
CASH FLOWS FROM FINANCING ACTIVITIES			
Interest paid		(5,530)	(7,248)
Dividend paid		(64,892)	_
Net cash flows used in financing activities		(70,422)	(7,248)
NET (DECREASE)/INCREASE IN CASH AND CASH EQUIVALENTS		(638,552)	274,347
Cash and cash equivalents at beginning of year		2,375,234	2,111,365
Effect of foreign exchange rate changes, net		3,500	(10,478)
CASH AND CASH EQUIVALENTS AT END OF YEAR		1,740,182	2,375,234



# STATEMENT OF FINANCIAL POSITION |

31 December 2014

		31 December	31 December
	Notes	2014	2013
	,	RMB'000	RMB'000
NON-CURRENT ASSETS			
Investments in subsidiaries	18	1,926,000	1,926,000
CURRENT ASSETS			
Prepayments, deposits and other receivables		13	13
Due from subsidiaries	30	3,684,662	3,744,821
Due from fellow subsidiaries	30	8	8
Dividend receivable		218,048	142,111
Cash and bank balances	21	2,020	3,088
Total current assets		3,904,751	3,890,041
CURRENT LIABILITIES			
Trade payable		1,341	1,600
Due to the ultimate holding company	30	13	13
Due to the immediate holding company	30	658	658
Due to subsidiaries	30	38,630	29,291
Total current liabilities		40,642	31,562
NET CURRENT ASSETS		3,864,109	3,858,479
TOTAL ASSETS LESS CURRENT LIABILITIES		5,790,109	5,784,479
Net assets		5,790,109	5,784,479
EQUITY			
Share capital: nominal value	25	_	216,999
Other statutory capital reserves		_	5,578,523
Share capital and other statutory capital reserves		5,795,522	5,795,522
Other reserves	26(b)	(5,413)	(11,043)
Total equity		5,790,109	5,784,479

Director Director



#### 1. CORPORATE INFORMATION

The Company was incorporated in Hong Kong with limited liability on 14 June 2007.

The Company's shares have been listed on the Stock Exchange of Hong Kong Limited (the "Stock Exchange") since 20 December 2007.

The registered office of the Company is located at Unit 1712, 17th Floor, Grand Central Plaza, No. 138 Shatin Rural Committee Road, Shatin, Hong Kong.

The Group was principally engaged in the manufacture, assembly and sale of mobile handset components and modules.

In the opinion of the directors, the parent of the Company is Golden Link Worldwide Limited, an enterprise established in the British Virgin Islands, and the ultimate holding company of the Company is BYD Company Limited, which is established in the PRC.

#### 2.1 BASIS OF PREPARATION

These financial statements have been prepared in accordance with Hong Kong Financial Reporting Standards ("HKFRSs") (which include all Hong Kong Financial Reporting Standards, Hong Kong Accounting Standards ("HKASs") and Interpretations) issued by the Hong Kong Institute of Certified Public Accountants ("HKICPA"), and accounting principles generally accepted in Hong Kong. These financial statements also comply with the applicable requirements of the Hong Kong Companies Ordinance relating to the preparation of financial statements, which for this financial year and the comparative period continue to be those of the predecessor Companies Ordinance (Cap. 32), in accordance with transitional and saving arrangements for Part 9 of the Hong Kong Companies Ordinance (Cap. 622), "Accounts and Audit", which are set out in sections 76 to 87 of Schedule 11 to that Ordinance. The financial statements have been prepared under the historical cost convention. These financial statements are presented in Renminbi ("RMB") and all values are rounded to the nearest thousand except when otherwise indicated.

#### **BASIS OF CONSOLIDATION**

The consolidated financial statements include the financial statements of the Group for the year ended 31 December 2014. The financial statements of the subsidiaries are prepared for the same reporting period as the Company, using consistent accounting policies. The results of subsidiaries are consolidated from the date on which the Group obtains control, and continue to be consolidated until the date that such control ceases.

Profit or loss and each component of other comprehensive income are attributed to the owners of the parent of the Group and to the non-controlling interests, even if this results in the non-controlling interests having a deficit balance. All intra-group assets and liabilities, equity, income, expenses and cash flows relating to transactions between members of the Group are eliminated in full on consolidation.

The Group reassesses whether or not it controls an investee if facts and circumstances indicate that there are changes to one or more of the three elements of control described in the accounting policy for subsidiaries below. A change in the ownership interest of a subsidiary, without a loss of control, is accounted for as an equity transaction.

# **2.1 BASIS OF PREPARATION** (Continued)

# **BASIS OF CONSOLIDATION** (Continued)

If the Group loses control over a subsidiary, it derecognises (i) the assets (including goodwill) and liabilities of the subsidiary, (ii) the carrying amount of any non-controlling interest and (iii) the cumulative translation differences recorded in equity; and recognises (i) the fair value of the consideration received, (ii) the fair value of any investment retained and (iii) any resulting surplus or deficit in profit or loss. The Group's share of components previously recognised in other comprehensive income is reclassified to profit or loss or retained profits, as appropriate, on the same basis as would be required if the Group had directly disposed of the related assets or liabilities.

# 2.2 CHANGES IN ACCOUNTING POLICIES AND DISCLOSURES

The Group has adopted the following revised standards and a new interpretation for the first time for the current year's financial statements.

Amendments to HKFRS 10, Investment Entities

HKFRS 12 and HKAS 27 (2011)

Amendments to HKAS 32 Offsetting Financial Assets and Financial Liabilities

Amendments to HKAS 39 Novation of Derivatives and Continuation of Hedge Accounting

HK(IFRIC)-Int 21 Levies

Amendment to HKFRS 2 Definition of Vesting Condition<sup>1</sup>

included in Annual

Improvements 2010-2012 Cycle

Amendment to HKFRS 3 Accounting for Contingent Consideration in a Business Combination<sup>1</sup>

included in Annual

Improvements 2010-2012 Cycle

Amendment to HKFRS 13 Short-term Receivables and Payables

included in Annual

included in Annual

Improvements 2010-2012 Cycle

Amendment to HKFRS 1 Meaning of Effective HKFRSs

Improvements 2011-2013 Cycle

1 Effective from 1 July 2014

Except for the amendment to HKFRS 1 which is only relevant to an entity's first HKFRS financial statements, the nature and the impact of each amendment and interpretation is described below:

(a) Amendments to HKFRS 10 include a definition of an investment entity and provide an exception to the consolidation requirement for entities that meet the definition of an investment entity. Investment entities are required to account for subsidiaries at fair value through profit or loss rather than consolidate them. Consequential amendments were made to HKFRS 12 and HKAS 27 (2011). The amendments to HKFRS 12 also set out the disclosure requirements for investment entities. The amendments have had no significant financial impact on the Group as the Company does not qualify as an investment entity as defined in HKFRS 10.



# 2.2 CHANGES IN ACCOUNTING POLICIES AND DISCLOSURES (Continued)

- (b) The HKAS 32 Amendments clarify the meaning of "currently has a legally enforceable right to set off" for offsetting financial assets and financial liabilities. The amendments also clarify the application of the offsetting criteria in HKAS 32 to settlement systems (such as central clearing house systems) which apply gross settlement mechanisms that are not simultaneous. The amendments have had no impact on the Group as the Group does not have any offsetting arrangement.
- (c) The HKAS 39 Amendments provide an exception to the requirement of discontinuing hedge accounting in situations where over-the-counter derivatives designated in hedging relationships are directly or indirectly, novated to a central counterparty as a consequence of laws or regulations, or the introduction of laws or regulations. For continuance of hedge accounting under this exception, all of the following criteria must be met: (i) the novations must arise as a consequence of laws or regulations, or the introduction of laws or regulations; (ii) the parties to the hedging instrument agree that one or more clearing counterparties replace their original counterparty to become the new counterparty to each of the parties; and (iii) the novations do not result in changes to the terms of the original derivative other than changes directly attributable to the change in counterparty to achieve clearing. The amendments have had no impact on the Group as the Group has not novated any derivatives during the current and prior years.
- (d) HK(IFRIC)-Int 21 clarifies that an entity recognises a liability for a levy when the activity that triggers payment, as identified by the relevant legislation, occurs. The interpretation also clarifies that a levy liability is accrued progressively only if the activity that triggers payment occurs over a period of time, in accordance with the relevant legislation. For a levy that is triggered upon reaching a minimum threshold, the interpretation clarifies that no liability should be recognised before the specified minimum threshold is reached. The interpretation has had no impact on the Group as the Group applied, in prior years, the recognition principles under HKAS 37 Provisions, Contingent Liabilities and Contingent Assets which for the levies incurred by the Group are consistent with the requirements of HK(IFRIC)-Int 21.
- (e) The HKFRS 2 Amendment clarifies various issues relating to the definitions of performance and service conditions which are vesting conditions, including (i) a performance condition must contain a service condition; (ii) a performance target must be met while the counterparty is rendering service; (iii) a performance target may relate to the operations or activities of an entity, or to those of another entity in the same group; (iv) a performance condition may be a market or non-market condition; and (v) if the counterparty, regardless of the reason, ceases to provide service during the vesting period, the service condition is not satisfied. The amendment has had no impact on the Group.
- (f) The HKFRS 3 Amendment clarifies that contingent consideration arrangements arising from a business combination that are not classified as equity should be subsequently measured at fair value through profit or loss whether or not they fall within the scope of HKFRS 9 or HKAS 39. The amendment has had no impact on the Group.
- (g) The HKFRS 13 Amendment clarifies that short-term receivables and payables with no stated interest rates can be measured at invoice amounts when the effect of discounting is immaterial. The amendment has had no impact on the Group.

# 2.3 NEW AND REVISED HKFRSs AND NEW DISCLOSURE REQUIREMENTS UNDER THE HONG KONG COMPANIES ORDINANCE NOT YET ADOPTED

The Group has not applied the following revised HKFRSs, that have been issued but are not yet effective, in these financial statements.

HKFRS 9 Financial Instruments<sup>4</sup>

Amendments to HKFRS 10 Sale or Contribution of Assets between an Investor and its

and HKAS 28 (2011)

Associate or Joint Venture<sup>2</sup>

Amendments to HKFRS 10, Investment Entities: Applying the Consolidation Exception<sup>2</sup>

HKFRS 12 and HKAS 28 (2011)

Amendments to HKFRS 11 Accounting for Acquisitions of Interests in Joint Operations<sup>2</sup>

HKFRS 14 Regulatory Deferral Accounts<sup>5</sup>

HKFRS 15 Revenue from Contracts with Customers<sup>3</sup>

Amendments to HKAS 1 Disclosure Initiative<sup>2</sup>

Amendments to HKAS 16 Clarification of Acceptable Methods of Depreciation and

and HKAS 38 Amortisation<sup>2</sup>

Amendments to HKAS 16 Agriculture: Bearer Plants<sup>2</sup>

and HKAS 41

Amendments to HKAS 19 Defined Benefit Plans: Employee Contributions<sup>1</sup>
Amendments to HKAS 27 (2011) Equity Method in Separate Financial Statements<sup>2</sup>

Annual Improvements Amendments to a number of HKFRSs<sup>1</sup>

2010-2012 Cycle

Annual Improvements Amendments to a number of HKFRSs<sup>1</sup>

2011-2013 Cycle

Annual Improvements Amendments to a number of HKFRSs<sup>2</sup>

2012-2014 Cycle

- <sup>1</sup> Effective for annual periods beginning on or after 1 July 2014
- <sup>2</sup> Effective for annual periods beginning on or after 1 January 2016
- Effective for annual periods beginning on or after 1 January 2017
- <sup>4</sup> Effective for annual periods beginning on or after 1 January 2018
- <sup>5</sup> Effective for an entity that first adopts HKFRSs for its annual financial statements beginning on or after 1 January 2016 and therefore is not applicable to the Group

In addition, the requirements of Part 9 "Accounts and Audit" of the Hong Kong Companies Ordinance (Cap. 622) will come into operation as from the Company's first financial year commencing after 3 March 2014 in accordance with section 358 of that Ordinance, which will be the year ending 31 December 2015. The Group is in the process of making an assessment of the expected impact of the changes in the period of initial application of Part 9 of the Ordinance. So far it has concluded that the impact is unlikely to be significant and will primarily affect the presentation and disclosure of information in the consolidated financial statements.

Further information about those HKFRSs that are expected to be applicable to the Group is as follows:

In September 2014, the HKICPA issued the final version of HKFRS 9, bringing together all phases of the financial instruments project to replace HKAS 39 and all previous versions of HKFRS 9. The standard introduces new requirements for classification and measurement, impairment and hedge accounting. The Group expects to adopt HKFRS 9 from 1 January 2018. The Group expects that the adoption of HKFRS 9 will have an impact on the classification and measurement of the Group's financial assets. Further information about the impact will be available nearer the implementation date of the standard.





The amendments to HKFRS 10 and HKAS 28 (2011) address an inconsistency between the requirements in HKFRS 10 and in HKAS 28 (2011) in dealing with the sale or contribution of assets between an investor and its associate or joint venture. The amendments require a full recognition of a gain or loss when the sale or contribution of assets between an investor and its associate or joint venture constitutes a business. For a transaction involving assets that do not constitute a business, a gain or loss resulting from the transaction is recognised in the investor's profit or loss only to the extent of the unrelated investor's interest in that associate or joint venture. The amendments are to be applied prospectively. The Group expects to adopt the amendments from 1 January 2016.

The amendments to HKFRS 10 Consolidated Financial Statements, HKFRS 12 Disclosure of Interests in Other Entities and HKAS 28 Investments in Associates and Joint Ventures introduce minor clarifications to the requirements when accounting for investment entities. The amendments also provide relief in particular circumstances, which will reduce the costs of applying the Standards. The Group expects to adopt the amendments from 1 January 2016.

The amendments to HKFRS 11 require that an acquirer of an interest in a joint operation in which the activity of the joint operation constitutes a business must apply the relevant principles for business combinations in HKFRS 3. The amendments also clarify that a previously held interest in a joint operation is not remeasured on the acquisition of an additional interest in the same joint operation while joint control is retained. In addition, a scope exclusion has been added to HKFRS 11 to specify that the amendments do not apply when the parties sharing joint control, including the reporting entity, are under common control of the same ultimate controlling party. The amendments apply to both the acquisition of the initial interest in a joint operation and the acquisition of any additional interests in the same joint operation. The amendments are not expected to have any impact on the financial position or performance of the Group upon adoption on 1 January 2016.

HKFRS 15 establishes a new five-step model that will apply to revenue arising from contracts with customers. Under HKFRS 15, revenue is recognised at an amount that reflects the consideration to which an entity expects to be entitled in exchange for transferring goods or services to a customer. The principles in HKFRS 15 provide a more structured approach for measuring and recognising revenue. The standard also introduces extensive qualitative and quantitative disclosure requirements, including disaggregation of total revenue, information about performance obligations, changes in contract asset and liability account balances between periods and key judgements and estimates. The standard will supersede all current revenue recognition requirements under HKFRSs. The Group expects to adopt HKFRS 15 on 1 January 2017 and is currently assessing the impact of HKFRS 15 upon adoption.

The amendments to HKAS 1 are designed to further encourage companies to apply professional judgement in determining what information to disclose and how to structure it in their financial statements. The Group expects to adopt the amendments from 1 January 2016.

Amendments to HKAS 16 and HKAS 38 clarify the principle in HKAS 16 and HKAS 38 that revenue reflects a pattern of economic benefits that are generated from operating business (of which the asset is part) rather than the economic benefits that are consumed through the use of the asset. As a result, a revenue-based method cannot be used to depreciate property, plant and equipment and may only be used in very limited circumstances to amortise intangible assets. The amendments are to be applied prospectively. The amendments are not expected to have any impact on the financial position or performance of the Group upon adoption on 1 January 2016 as the Group has not used a revenue-based method for the calculation of depreciation of its non-current assets.

# 2.3 NEW AND REVISED HKFRSs AND NEW DISCLOSURE REQUIREMENTS UNDER THE HONG KONG COMPANIES ORDINANCE NOT YET ADOPTED (Continued)

The *Annual Improvements to HKFRSs 2010-2012 Cycle* issued in January 2014 sets out amendments to a number of HKFRSs. Except for those described in note 2.2, the Group expects to adopt the amendments from 1 January 2015. None of the amendments are expected to have a significant financial impact on the Group. Details of the amendment most applicable to the Group are as follows:

HKFRS 8 Operating Segments: Clarifies that an entity must disclose the judgements made by management in applying the aggregation criteria in HKFRS 8, including a brief description of operating segments that have been aggregated and the economic characteristics used to assess whether the segments are similar. The amendments also clarify that a reconciliation of segment assets to total assets is only required to be disclosed if the reconciliation is reported to the chief operating decision maker.

### 2.4 SUMMARY OF SIGNIFICANT ACCOUNTING POLICIES

#### **SUBSIDIARIES**

A subsidiary is an entity (including a structured entity), directly or indirectly, controlled by the Company. Control is achieved when the Group is exposed, or has rights, to variable returns from its involvement with the investee and has the ability to affect those returns through its power over the investee (i.e., existing rights that give the Group the current ability to direct the relevant activities of the investee).

When the Company has, directly or indirectly, less than a majority of the voting or similar rights of an investee, the Group considers all relevant facts and circumstances in assessing whether it has power over an investee, including:

- (a) the contractual arrangement with the other vote holders of the investee;
- (b) rights arising from other contractual arrangements; and
- (c) the Group's voting rights and potential voting rights.

The results of subsidiaries are included in the Company's statement of profit or loss to the extent of dividends received and receivable. The Company's investments in subsidiaries that are not classified as held for sale in accordance with HKFRS 5 Non-current Assets Held for Sale and Discontinued Operations are stated at cost less any impairment losses.

# **BUSINESS COMBINATIONS AND GOODWILL**

Business combinations are accounted for using the acquisition method. The consideration transferred is measured at the acquisition date fair value which is the sum of the acquisition date fair values of assets transferred by the Group, liabilities assumed by the Group to the former owners of the acquiree and the equity interests issued by the Group in exchange for control of the acquiree. For each business combination, the Group elects whether to measure the non-controlling interests in the acquiree that are present ownership interests and entitle their holders to a proportionate share of net assets in the event of liquidation at fair value or at the proportionate share of the acquiree's identifiable net assets. All other components of non-controlling interests are measured at fair value. Acquisition-related costs are expensed as incurred.



#### **BUSINESS COMBINATIONS AND GOODWILL** (Continued)

When the Group acquires a business, it assesses the financial assets and liabilities assumed for appropriate classification and designation in accordance with the contractual terms, economic circumstances and pertinent conditions as at the acquisition date. This includes the separation of embedded derivatives in host contracts of the acquiree.

If the business combination is achieved in stages, the previously held equity interest is remeasured at its acquisition date fair value and any resulting gain or loss is recognised in profit or loss.

Any contingent consideration to be transferred by the acquirer is recognised at fair value at the acquisition date. Contingent consideration classified as an asset or liability that is a financial instrument and within the scope of HKAS 39 is measured at fair value with changes in fair value either recognised in profit or loss or as a change to other comprehensive income. If the contingent consideration is not within the scope of HKAS 39, it is measured in accordance with the appropriate HKFRS. Contingent consideration that is classified as equity is not remeasured and subsequent settlement is accounted for within equity.

Goodwill is initially measured at cost, being the excess of the aggregate of the consideration transferred, the amount recognised for non-controlling interests and any fair value of the Group's previously held equity interests in the acquiree over the identifiable net assets acquired and liabilities assumed. If the sum of this consideration and other items is lower than the fair value of the net assets acquired, the difference is, after reassessment, recognised in profit or loss as a gain on bargain purchase.

After initial recognition, goodwill is measured at cost less any accumulated impairment losses. Goodwill is tested for impairment annually or more frequently if events or changes in circumstances indicate that the carrying value may be impaired. The Group performs its annual impairment test of goodwill as at 31 December. For the purpose of impairment testing, goodwill acquired in a business combination is, from the acquisition date, allocated to each of the Group's cash-generating units, or groups of cash-generating units, that are expected to benefit from the synergies of the combination, irrespective of whether other assets or liabilities of the Group are assigned to those units or groups of units.

Impairment is determined by assessing the recoverable amount of the cash-generating unit (group of cash-generating units) to which the goodwill relates. Where the recoverable amount of the cash-generating unit (group of cash-generating units) is less than the carrying amount, an impairment loss is recognised. An impairment loss recognised for goodwill is not reversed in a subsequent period.

Where goodwill has been allocated to a cash-generating unit (or group of cash-generating units) and part of the operation within that unit is disposed of, the goodwill associated with the operation disposed of is included in the carrying amount of the operation when determining the gain or loss on the disposal. Goodwill disposed of in these circumstances is measured based on the relative value of the operation disposed of and the portion of the cash-generating unit retained.

#### **FAIR VALUE MEASUREMENT**

Fair value is the price that would be received to sell an asset or paid to transfer a liability in an orderly transaction between market participants at the measurement date. The fair value measurement is based on the presumption that the transaction to sell the asset or transfer the liability takes place either in the principal market for the asset or liability, or in the absence of a principal market, in the most advantageous market for the asset or liability. The principal or the most advantageous market must be accessible by the Group. The fair value of an asset or a liability is measured using the assumptions that market participants would use when pricing the asset or liability, assuming that market participants act in their economic best interest.

A fair value measurement of a non-financial asset takes into account a market participant's ability to generate economic benefits by using the asset in its highest and best use or by selling it to another market participant that would use the asset in its highest and best use.

The Group uses valuation techniques that are appropriate in the circumstances and for which sufficient data are available to measure fair value, maximising the use of relevant observable inputs and minimising the use of unobservable inputs.

All assets and liabilities for which fair value is measured or disclosed in the financial statements are categorised within the fair value hierarchy, described as follows, based on the lowest level input that is significant to the fair value measurement as a whole:

- Level 1 based on quoted prices (unadjusted) in active markets for identical assets or liabilities
- Level 2 based on valuation techniques for which the lowest level input that is significant to the fair value measurement is observable, either directly or indirectly
- Level 3 based on valuation techniques for which the lowest level input that is significant to the fair value measurement is unobservable

For assets and liabilities that are recognised in the financial statements on a recurring basis, the Group determines whether transfers have occurred between levels in the hierarchy by reassessing categorisation (based on the lowest level input that is significant to the fair value measurement as a whole) at the end of each reporting period.

# **IMPAIRMENT OF NON-FINANCIAL ASSETS**

Where an indication of impairment exists, or when annual impairment testing for an asset is required (other than inventories, financial assets, goodwill and non-current assets), the asset's recoverable amount is estimated. An asset's recoverable amount is the higher of the asset's or cash-generating unit's value in use and its fair value less costs of disposal, and is determined for an individual asset, unless the asset does not generate cash inflows that are largely independent of those from other assets or groups of assets, in which case the recoverable amount is determined for the cash-generating unit to which the asset belongs.

An impairment loss is recognised only if the carrying amount of an asset exceeds its recoverable amount. In assessing value in use, the estimated future cash flows are discounted to their present value using a pre-tax discount rate that reflects current market assessments of the time value of money and the risks specific to the asset. An impairment loss is charged to the statement of profit or loss in the period in which it arises in those expense categories consistent with the function of the impaired asset.



#### **IMPAIRMENT OF NON-FINANCIAL ASSETS** (Continued)

An assessment is made at the end of each reporting period as to whether there is an indication that previously recognised impairment losses may no longer exist or may have decreased. If such an indication exists, the recoverable amount is estimated. A previously recognised impairment loss of an asset other than goodwill is reversed only if there has been a change in the estimates used to determine the recoverable amount of that asset, but not to an amount higher than the carrying amount that would have been determined (net of any depreciation/amortisation) had no impairment loss been recognised for the asset in prior years. A reversal of such an impairment loss is credited to statement of profit or loss in the period in which it arises, unless the asset is carried at a revalued amount, in which case the reversal of the impairment loss is accounted for in accordance with the relevant accounting policy for that revalued asset.

# **RELATED PARTIES**

A party is considered to be related to the Group if:

- (a) the party is a person or a close member of that person's family and that person
  - (i) has control or joint control over the Group;
  - (ii) has significant influence over the Group; or
  - (iii) is a member of the key management personnel of the Group or of a parent of the Group;

or

- (b) the party is an entity where any of the following conditions applies:
  - (i) the entity and the Group are members of the same group;
  - (ii) one entity is an associate or joint venture of the other entity (or of a parent, subsidiary or fellow subsidiary of the other entity);
  - (iii) the entity and the Group are joint ventures of the same third party;
  - (iv) one entity is a joint venture of a third entity and the other entity is an associate of the third entity;
  - (v) the entity is a post-employment benefit plan for the benefit of employees of either the Group or an entity related to the Group;
  - (vi) the entity is controlled or jointly controlled by a person identified in (a); and
  - (vii) a person identified in (a)(i) has significant influence over the entity or is a member of the key management personnel of the entity (or of a parent of the entity).



# PROPERTY, PLANT AND EQUIPMENT AND DEPRECIATION

Property, plant and equipment, other than construction in progress, are stated at cost less accumulated depreciation and any impairment losses. When an item of property, plant and equipment is classified as held for sale or when it is part of a disposal group classified as held for sale, it is not depreciated and is accounted for in accordance with HKFRS 5, as further explained in the accounting policy for "Non-current assets and disposal groups held for sale". The cost of an item of property, plant and equipment comprises its purchase price and any directly attributable costs of bringing the asset to its working condition and location for its intended use.

Expenditure incurred after items of property, plant and equipment have been put into operation, such as repairs and maintenance, is normally charged to the statement of profit or loss in the period in which it is incurred. In situations where the recognition criteria are satisfied, the expenditure for a major inspection is capitalised in the carrying amount of the asset as a replacement. Where significant parts of property, plant and equipment are required to be replaced at intervals, the Group recognises such parts as individual assets with specific useful lives and depreciates them accordingly.

Depreciation is calculated on the straight-line basis to write off the cost of each item of property, plant and equipment to its residual value over its estimated useful life. The principal estimated useful lives and residual value used for this purpose are as follows:

	Estimated useful lives	Residual value
Freehold land	Not depreciated	_
Buildings	50 years	5%
Leasehold improvements	Over the shorter of the lease terms and 5 years	_
Machinery and equipment	5 to 10 years	5%
Office equipment and fixtures	5 years and below	5%
Motor vehicles	5 years	5%

Where parts of an item of property, plant and equipment have different useful lives, the cost of that item is allocated on a reasonable basis among the parts and each part is depreciated separately. Residual values, useful lives and the depreciation method are reviewed, and adjusted if appropriate, at least at each financial year end.

An item of property, plant and equipment including any significant part initially recognised is derecognised upon disposal or when no future economic benefits are expected from its use or disposal. Any gain or loss on disposal or retirement recognised in the statement of profit or loss in the year the asset is derecognised is the difference between the net sales proceeds and the carrying amount of the relevant asset.

Construction in progress represents a building under construction, which is stated at cost less any impairment losses, and is not depreciated. Cost comprises the direct costs of construction during the period of construction. Construction in progress is reclassified to the appropriate category of property, plant and equipment when completed and ready for use.



# **INTANGIBLE ASSETS (OTHER THAN GOODWILL)**

Intangible assets acquired separately are measured on initial recognition at cost. The cost of intangible assets acquired in a business combination is the fair value as at the date of acquisition. The useful lives of intangible assets are assessed to be either finite or indefinite. Intangible assets with finite lives are subsequently amortised over the useful economic life and assessed for impairment whenever there is an indication that the intangible asset may be impaired. The amortisation period and the amortisation method for an intangible asset with a finite useful life are reviewed at least at each financial year end.

# Computer software

Purchased computer software is stated at cost less any impairment losses and is amortised on the straight-line basis over its estimated useful life of five years.

#### Research and development costs

All research costs are charged to the statement of profit or loss as incurred.

Expenditure incurred on projects to develop new products is capitalised and deferred only when the Group can demonstrate the technical feasibility of completing the intangible asset so that it will be available for use or sale, its intention to complete and its ability to use or sell the asset, how the asset will generate future economic benefits, the availability of resources to complete the project and the ability to measure reliably the expenditure during the development. Product development expenditure which does not meet these criteria is expensed when incurred.

#### **OPERATING LEASES**

Leases where substantially all the rewards and risks of ownership of assets remain with the lessor are accounted for as operating leases. Where the Group is the lessor, assets leased by the Group under operating leases are included in non-current assets, and rentals receivable under the operating leases are credited to the statement of profit or loss on the straight-line basis over the lease terms. Where the Group is the lessee, rentals payable under operating leases net of any incentives received from the lessor are charged to the statement of profit or loss on the straight-line basis over the lease terms.

Prepaid land lease payments under operating leases are initially stated at cost and subsequently recognised on the straight-line basis over the lease terms.

When the lease payments cannot be allocated reliably between the land and buildings elements, the entire lease payments are included in the cost of the land and buildings as a finance lease in property, plant and equipment.

# **INVESTMENT AND OTHER FINANCIAL ASSETS**

# Initial recognition and measurement

Financial assets are classified, at initial recognition, as financial assets at fair value through profit or loss and loans and receivables and available-for-sale financial investments, or as derivatives designated as hedging instruments in an effective hedge, as appropriate. When financial assets are recognised initially, they are measured at fair value plus transaction costs that are attributable to the acquisition of the financial assets, except in the case of financial assets recorded at fair value through profit or loss.

All regular way purchases and sales of financial assets are recognised on the trade date, that is, the date that the Group commits to purchase or sell the asset. Regular way purchases or sales are purchases or sales of financial assets that require delivery of assets within the period generally established by regulation or convention in the marketplace.



**INVESTMENT AND OTHER FINANCIAL ASSETS** (Continued)

#### Subsequent measurement

The subsequent measurement of financial assets depends on their classification as follows:

#### Financial assets at fair value through profit or loss

Financial assets at fair value through profit or loss include financial assets held for trading and financial assets designated upon initial recognition as at fair value through profit or loss. Financial assets are classified as held for trading if they are acquired for the purpose of sale in the near term. Derivatives, including separated embedded derivatives, are also classified as held for trading unless they are designated as effective hedging instruments as defined by HKAS 39.

Financial assets at fair value through profit or loss are carried in the statement of financial position at fair value with positive net changes in fair value presented as other income and gains and negative net changes in fair value presented as finance costs in the statement of profit or loss. These net fair value changes do not include any dividends or interest earned on these financial assets, which are recognised in accordance with the policies set out for "Revenue recognition" below.

Financial assets designated upon initial recognition as at fair value through profit or loss are designated at the date of initial recognition and only if the criteria in HKAS 39 are satisfied.

Derivatives embedded in host contracts are accounted for as separate derivatives and recorded at fair value if their economic characteristics and risks are not closely related to those of the host contracts and the host contracts are not held for trading or designated a sat fair value through profit or loss. These embedded derivatives are measured at fair value with changes in fair value recognised in the statement of profit or loss. Reassessment only occurs if there is either a change in the terms of the contract that significantly modifies the cash flows that would otherwise be required or a reclassification of a financial asset out of the fair value through profit or loss category.

# Loans and receivables

Loans and receivables are non-derivative financial assets with fixed or determinable payments that are not quoted in an active market. After initial measurement, such assets are subsequently measured at amortised cost using the effective interest rate method less any allowance for impairment. Amortised cost is calculated by taking into account any discount or premium on acquisition and includes fees or costs that are an integral part of the effective interest rate. The effective interest rate amortisation is included in other income and gains in the statement of profit or loss. The loss arising from impairment is recognised in the statement of profit or loss in finance costs for loans and in other expenses for receivables.



#### **DERECOGNITION OF FINANCIAL ASSETS**

A financial asset (or, where applicable, a part of a financial asset or part of a group of similar financial assets) is primarily derecognised (i.e., removed from the Group's consolidated statement of financial position) when:

- the rights to receive cash flows from the asset have expired; or
- the Group has transferred its rights to receive cash flows from the asset, or has assumed an obligation to pay the received cash flows in full without material delay to a third party under a "pass-through" arrangement; and either (a) the Group has transferred substantially all the risks and rewards of the asset, or (b) the Group has neither transferred nor retained substantially all the risks and rewards of the asset, but has transferred control of the asset.

When the Group has transferred its rights to receive cash flows from an asset or has entered into a pass-through arrangement, it evaluates if and to what extent it has retained the risk and rewards of ownership of the asset. When it has neither transferred nor retained substantially all the risks and rewards of the asset nor transferred control of the asset, the Group continues to recognise the transferred asset to the extent of the Group's continuing involvement. In that case, the Group also recognises an associated liability. The transferred asset and the associated liability are measured on a basis that reflects the rights and obligations that the Group has retained.

Continuing involvement that takes the form of a guarantee over the transferred asset is measured at the lower of the original carrying amount of the asset and the maximum amount of consideration that the Group could be required to repay.

# **IMPAIRMENT OF FINANCIAL ASSETS**

The Group assesses at the end of each reporting period whether there is objective evidence that a financial asset or a group of financial assets is impaired. An impairment exists if one or more events that occurred after the initial recognition of the asset have an impact on the estimated future cash flows of the financial asset or the group of financial assets that can be reliably estimated. Evidence of impairment may include indications that a debtor or a group of debtors is experiencing significant financial difficulty, default or delinquency in interest or principal payments, the probability that they will enter bankruptcy or other financial reorganisation and observable data indicating that there is a measurable decrease in the estimated future cash flows, such as changes in arrears or economic conditions that correlate with defaults.

#### Financial assets carried at amortised cost

For financial assets carried at amortised cost, the Group first assesses whether impairment exists individually for financial assets that are individually significant, or collectively for financial assets that are not individually significant. If the Group determines that no objective evidence of impairment exists for an individually assessed financial asset, whether significant or not, it includes the asset in a group of financial assets with similar credit risk characteristics and collectively assesses them for impairment. Assets that are individually assessed for impairment and for which an impairment loss is, or continues to be, recognised are not included in a collective assessment of impairment.



#### **IMPAIRMENT OF FINANCIAL ASSETS** (Continued)

# Financial assets carried at amortised cost (Continued)

The amount of any impairment loss identified is measured as the difference between the asset's carrying amount and the present value of estimated future cash flows (excluding future credit losses that have not yet been incurred) The present value of the estimated future cash flows is discounted at the financial asset's original effective interest rate (i.e., the effective interest rate computed at initial recognition).

The carrying amount of the asset is reduced through the use of an allowance account and the loss is recognised in the statement of profit or loss. Interest income continues to be accrued on the reduced carrying amount and is accrued using the rate of interest used to discount the future cash flows for the purpose of measuring the impairment loss. Loans and receivables together with any associated allowance are written off when there is no realistic prospect of future recovery and all collateral has been realised or has been transferred to the Group.

If, in a subsequent period, the amount of the estimated impairment loss increases or decreases because of an event occurring after the impairment was recognised, the previously recognised impairment loss is increased or reduced by adjusting the allowance account. If a write-off is later recovered, the recovery is credited to other expenses in the statement of profit or loss.

#### Assets carried at cost

If there is objective evidence that an impairment loss has been incurred on an unquoted equity instrument that is not carried at fair value because its fair value cannot be reliably measured, the amount of the loss is measured as the difference between the asset's carrying amount and the present value of estimated future cash flows discounted at the current market rate of return for a similar financial asset. Impairment losses on these assets are not reversed.

#### **FINANCIAL LIABILITIES**

# Initial recognition and measurement

Financial liabilities are classified, at initial recognition, as financial liabilities at fair value through profit or loss, loans and borrowings, or as derivatives designated as hedging instruments in an effective hedge, as appropriate.

All financial liabilities are recognised initially at fair value and, in the case of loans and borrowings, net of directly attributable transaction costs.

The Group's financial liabilities include trade and other payables, amounts due to fellow subsidiaries and an amount due to the ultimate holding.

# Subsequent measurement

The subsequent measurement of financial liabilities depends on their classification as follows:

# Financial liabilities at fair value through profit or loss

Financial liabilities at fair value through profit or loss include financial liabilities held for trading and financial liabilities designated upon initial recognition as at fair value through profit or loss.



FINANCIAL LIABILITIES (Continued)

# Financial liabilities at fair value through profit or loss (Continued)

Financial liabilities are classified as held for trading if they are acquired for the purpose of repurchasing in the near term. This category includes derivative financial instruments entered into by the Group that are not designated as hedging instruments in hedge relationships as defined by HKAS 39. Separated embedded derivatives, are also classified as held for trading unless they are designated as effective hedging instruments. Gains or losses on liabilities held for trading are recognised in the statement of profit or loss. The net fair value gain or loss recognised in the statement of profit or loss does not include any interest charged on these financial liabilities.

#### **DERECOGNITION OF FINANCIAL LIABILITIES**

A financial liability is derecognised when the obligation under the liability is discharged or cancelled, or expires.

When an existing financial liability is replaced by another from the same lender on substantially different terms, or the terms of an existing liability are substantially modified, such an exchange or modification is treated as a derecognition of the original liability and a recognition of a new liability, and the difference between the respective carrying amounts is recognised in the statement of profit or loss.

#### **INVENTORIES**

Inventories are stated at the lower of cost and net realisable value. Cost is determined on the weighted average basis and, in the case of work in progress and finished goods, comprises direct materials, direct labour and an appropriate proportion of overheads. Cost of moulds is determined at the actual cost incurred in the production process. Net realisable value is based on estimated selling prices less any estimated costs to be incurred to completion and disposal.

#### **CASH AND CASH EQUIVALENTS**

For the purpose of the consolidated statement of cash flows, cash and cash equivalents comprise cash on hand and demand deposits, and short term highly liquid investments that are readily convertible into known amounts of cash, are subject to an insignificant risk of changes in value, and have a short maturity of generally within three months when acquired, less bank overdrafts which are repayable on demand and form an integral part of the Group's cash management.

For the purpose of the statement of financial position, cash and cash equivalent comprise cash on hand and at banks, including term deposits and assets similar in nature to cash, which are not restricted as to use.

Term deposits with an initial term of over three months but less than one year were classified as short term deposits on the consolidated statement of financial position. The effective interest rate for the term deposits of the Group with an initial term of over three months for the year ended 31 December 2014 was 2.84% (2013: 3.05%). The carrying value of the short term deposits with an initial term of over three months approximated to their fair value as at 31 December 2014. Term deposits with an initial term of over three months were denominated in RMB and were neither past due nor impaired.



#### **PROVISION**

A provision is recognised when a present obligation (legal or constructive) has arisen as a result of a past event and it is probable that a future outflow of resources will be required to settle the obligation, provided that a reliable estimate can be made of the amount of the obligation.

When the effect of discounting is material, the amount recognised for a provision is the present value at the end of the reporting period of the future expenditures expected to be required to settle the obligation. The increase in the discounted present value amount arising from the passage of time is included in finance costs in the statement of profit or loss.

Provisions for product warranties granted by the Group on certain products are recognised based on sales volume and past experience of the level of repairs and returns, discounted to their present values as appropriate.

#### **INCOME TAX**

Income tax comprises current and deferred tax. Income tax relating to items recognised outside profit or loss is recognised outside profit or loss, either in other comprehensive income or directly in equity.

Current tax assets and liabilities for the current and prior periods are measured at the amount expected to be recovered from or paid to the taxation authorities, based on tax rates (and tax laws) that have been enacted or substantively enacted by the end of the reporting period, taking into consideration interpretations and practices prevailing in the countries in which the Group operates.

Deferred tax is provided, using the liability method, on all temporary differences at the end of the reporting period between the tax bases of assets and liabilities and their carrying amounts for financial reporting purposes.

Deferred tax liabilities are recognised for all taxable temporary differences, except:

- when the deferred tax liability arises from the initial recognition of goodwill or an asset or liability in a transaction that is not a business combination and, at the time of the transaction, affects neither the accounting profit nor taxable profit or loss; and
- in respect of taxable temporary differences associated with investments in subsidiaries when the timing of the reversal of the temporary differences can be controlled and it is probable that the temporary differences will not reverse in the foreseeable future.



#### **INCOME TAX** (Continued)

Deferred tax assets are recognised for all deductible temporary differences, the carryforward of unused tax credits and any unused tax losses. Deferred tax assets are recognised to the extent that it is probable that taxable profit will be available against which the deductible temporary differences, and the carryforward of unused tax credits and unused tax losses can be utilised, except:

- when the deferred tax asset relating to the deductible temporary differences arises from the initial recognition of an asset or liability in a transaction that is not a business combination and, at the time of the transaction, affects neither the accounting profit nor taxable profit or loss; and
- in respect of deductible temporary differences associated with investments in subsidiaries, deferred tax assets are only recognised to the extent that it is probable that the temporary differences will reverse in the foreseeable future and taxable profit will be available against which the temporary differences can be utilised.

The carrying amount of deferred tax assets is reviewed at the end of each reporting period and reduced to the extent that it is no longer probable that sufficient taxable profit will be available to allow all or part of the deferred tax asset to be utilised. Unrecognised deferred tax assets are reassessed at the end of each reporting period and are recognised to the extent that it has become probable that sufficient taxable profit will be available to allow all or part of the deferred tax asset to be recovered.

Deferred tax assets and liabilities are measured at the tax rates that are expected to apply to the period when the asset is realised or the liability is settled, based on tax rates (and tax laws) that have been enacted or substantively enacted by the end of the reporting period.

Deferred tax assets and deferred tax liabilities are offset if a legally enforceable right exists to set off current tax assets against current tax liabilities and the deferred taxes relate to the same taxable entity and the same taxation authority.

# **GOVERNMENT GRANTS**

Government grants are recognised at their fair value where there is reasonable assurance that the grant will be received and all attaching conditions will be complied with. When the grant relates to an expense item, it is recognised as income on a systematic basis over the periods that the costs, which it is intended to compensate, are expensed.

#### REVENUE RECOGNITION

Revenue is recognised when it is probable that the economic benefits will flow to the Group and when the revenue can be measured reliably on the following bases:

- (a) from the sale of goods and materials, when the significant risks and rewards of ownership have been transferred to the buyer, provided that the Group maintains neither managerial involvement to the degree usually associated with ownership, nor effective control over the goods sold;
- (b) from assembly service income, when the underlying services have been rendered; and
- (c) interest income, on an accrual basis using the effective interest method by applying the rate that exactly discounts the estimated future cash receipts over the expected life of the financial instrument or a shorter period, when appropriate to the net carrying amount of the financial asset.



#### **EMPLOYEE BENEFITS**

#### Medical benefits

The Group's contributions to various defined contribution medical benefit plans organised by the relevant municipal and provincial governments in the PRC are expensed as incurred.

#### Pension schemes - Mainland China

The employees of the Group's subsidiaries, which operate in Mainland China, are required to participate in a central pension scheme operated by the local municipal government. These subsidiaries are required to contribute a certain percentage of their payroll costs to the central pension scheme. The contributions are charged to the statement of profit or loss as they become payable in accordance with the rules of the central pension scheme.

#### Pension schemes - non-China

The Group contributes on a monthly basis to various defined contribution plans organised by the relevant governmental authorities in various areas other than Mainland China. The Group's liability in respect of these plans is limited to the contributions payable at the end of each period. Contributions to these plans are expensed as incurred.

# Housing fund - Mainland China

The Group contributes on a monthly basis to a defined contribution housing fund plan operated by the local municipal government. Contributions to this plan by the Group are expensed as incurred.

#### **BORROWING COSTS**

Borrowing costs directly attributable to the acquisition, construction or production of qualifying assets, i.e., assets that necessarily take a substantial period of time to get ready for their intended use or sale, are capitalised as part of the cost of those assets. The capitalisation of such borrowing costs ceases when the assets are substantially ready for their intended use or sale. Investment income earned on the temporary investment of specific borrowings pending their expenditure on qualifying assets is deducted from the borrowing costs capitalised. All other borrowing costs are expensed in the period in which they are incurred. Borrowing costs consist of interest and other costs that an entity incurs in connection with the borrowing of funds.

### **DIVIDENDS**

Final dividends proposed by the directors are classified as a separate allocation of retained profits within the equity section of the statement of financial position, until they have been approved by the shareholders in a general meeting. When these dividends have been approved by the shareholders and declared, they are recognised as a liability.

# **FOREIGN CURRENCIES**

These financial statements are presented in RMB, which is the Company's functional and presentation currency. Each entity in the Group determines its own functional currency and items included in the financial statements of each entity are measured using that functional currency. Foreign currency transactions recorded by the entities in the Group are initially recorded using their respective functional currency rates prevailing at the dates of the transactions. Monetary assets and liabilities denominated in foreign currencies are translated at the functional currency rates of exchange ruling at the end of the reporting period. Differences arising on settlement or translation of monetary items are recognised in the statement of profit or loss.



#### **FOREIGN CURRENCIES** (Continued)

The Group treats specific inter-company loan balances, which are not intended to be repaid in the foreseeable future, as part of its net investment. When a foreign operation is sold, such exchange differences are recognised in the statement of profit or loss as part of the gain or loss on sale.

Non-monetary items that are measured in terms of historical cost in a foreign currency are translated using the exchange rates at the dates of the initial transactions. Non-monetary items measured at fair value in a foreign currency are translated using the exchange rates at the date when the fair value was measured. The gain or loss arising on translation of a non-monetary item measured at fair value is treated in line with the recognition of the gain or loss on change in fair value of the item (i.e., translation difference on the item whose fair value gain or loss is recognised in other comprehensive income or profit or loss, respectively).

The functional currencies of certain overseas subsidiaries are currencies other than the RMB. As at the end of the reporting period, the assets and liabilities of these entities are translated into the presentation currency of the Company at the exchange rates prevailing at the end of the reporting period and their statements of profit or loss are translated into RMB at the weighted average exchange rates for the year.

The resulting exchange differences are recognised in other comprehensive income and accumulated in the exchange fluctuation reserve. On disposal of a foreign operation, the component of other comprehensive income relating to that particular foreign operation is recognised in the statement of profit or loss.

Any goodwill arising on the acquisition of a foreign operation and any fair value adjustments to the carrying amounts of assets and liabilities arising on acquisition are treated as assets and liabilities of the foreign operation and translated at the closing rate.

# 3. SIGNIFICANT ACCOUNTING JUDGEMENTS AND ESTIMATES

The preparation of the Group's financial statements requires management to make judgements, estimates and assumptions that affect the reported amounts of revenues, expenses, assets and liabilities, and their accompanying disclosures, and the disclosure of contingent liabilities. Uncertainty about these assumptions and estimates could result in outcomes that could require a material adjustment to the carrying amounts of the assets or liabilities affected in the future.

#### **JUDGEMENTS**

In the process of applying the Group's accounting policies, management has made the following judgements, apart from those involving estimations, which have the most significant effect on the amounts recognised in the financial statements:

# Deferred tax on withholding tax arising from the distributions of dividends

The Group's determination as to whether to accrue for withholding taxes arising from the distributions of dividends from certain subsidiaries levied in the relevant tax jurisdiction is subject to judgement on the timing of the payment of the dividends. The Group considers that if the earnings will not be probable to be distributed in the foreseeable future, then no deferred tax liabilities on such withholding tax should be provided. Further details are included in note 24 to the financial statements.

# 3. SIGNIFICANT ACCOUNTING JUDGEMENTS AND ESTIMATES (Continued)

#### **ESTIMATION UNCERTAINTY**

The key assumptions concerning the future and other key sources of estimation uncertainty at the end of the reporting period, that have a significant risk of causing a material adjustment to the carrying amounts of assets and liabilities within the next financial year, are described below.

# Impairment of non-financial assets (other than goodwill)

The Group assesses whether there are any indicators of impairment for all non-financial assets at the end of each reporting date. Indefinite life intangible assets are tested for impairment annually and at other times when such an indicator exists. Other non-financial assets are tested for impairment when there are indicators that the carrying amounts may not be recoverable. An impairment exists when the carrying value of an asset or a cash-generating unit exceeds its recoverable amount, which is the higher of its fair value less costs of disposal and its value in use. The calculation of the fair value less costs of disposal is based on available data from binding sales transactions in an arm's length transaction of similar assets or observable market prices less incremental costs for disposing of the asset. When value in use calculations are undertaken, management must estimate the expected future cash flows from the asset or cash-generating unit and choose a suitable discount rate in order to calculate the present value of those cash flows.

# Depreciation and amortisation

The Group calculates the depreciation of items of property, plant and equipment and amortisation of intangible assets on the straight-line basis over their estimated useful lives or on the unit of production basis and after taking into account their estimated residual value, estimated useful lives or estimated total production quantities, commencing from the date the items of property, plant and equipment and intangible assets are placed into use. The estimated useful lives or the total production quantities reflect the directors' estimate of the period that the Group intends to derive future economic benefits from the use of the Group's items of property, plant and equipment or intangible assets.

#### Deferred tax assets

Deferred tax assets are recognised for unused tax losses to the extent that it is probable that taxable profit will be available against which the losses can be utilised. Significant management judgement is required to determine the amount of deferred tax assets that can be recognised, based upon the likely timing, and level of future taxable profits together with future tax planning strategies. The carrying value of deferred tax assets relating to recognised tax losses at 31 December 2014 was nil (2013: RMB2,967,000). Further details are contained in note 24 to the financial statements.

# Allowance for doubtful receivables

Management makes provision for doubtful accounts by determining whether there is any objective evidence affecting collectability, like the insolvency of the debtor or the possibility of serious financial difficulties. Management re-estimates the allowance for doubtful receivables at the end of each reporting period.

#### Write-down of inventories based on the lower of cost and net realizable value

The Group, pursuant to the accounting policy for inventories, writes down inventories from cost to net realisable value and makes reserves for slow-moving items and obsolescence by using the lower of cost and net realisable value rule. The Group re-estimates the allowance to reduce the valuation of inventories to net realisable value item by item at the end of each reporting period.





The Group's primary business is the manufacture, assembly and sale of mobile handset components and modules. For management purposes, the Group is organised into one operating segment based on industry practice and management's vertical integration strategy. Management monitors the results of the Group as a whole for the purpose of making decisions about resources allocation and performance assessment. No further analysis thereof is presented. Segment performance is evaluated based on the revenue and profit before tax which is consistent with the Group's revenue and profit before tax.

# **GEOGRAPHICAL INFORMATION**

(a) Revenue from external customers

	2014	2013
	RMB'000	RMB'000
PRC	16,560,946	11,839,922
European Union	1,054,068	546,502
United States of America	778,974	1,600,313
Japan	380,619	921,042
India	92,290	792,864
Other countries	965,230	361,536
	19,832,127	16,062,179

The revenue information above is based on the locations of the customers.

# (b) Non-current assets

	2014	2013
	RMB'000	RMB'000
PRC	5,626,071	4,563,443
India	145,995	293,038
European Union	33,987	49,280
	5,806,053	4,905,761

The non-current assets information above is based on the locations of the assets and excludes financial instruments and deferred tax assets.

# 4. **OPERATING SEGMENT INFORMATION** (Continued)

# **INFORMATION ABOUT MAJOR CUSTOMERS**

Revenue from customers of the corresponding years contributing over 10% of the total sales of the Group is as follows:

	2014 RMB'000
Customer A <sup>1</sup>	4,893,328
Customer B <sup>1</sup>	3,147,144
	8,040,472
	2013
	RMB'000
Customer A <sup>1</sup>	3,136,947
Customer B <sup>1</sup>	2,504,585
Customer C <sup>1</sup>	2,036,244
	7,677,776

Revenue from major customers come from providing assembly services and sale of mobile handset components and modules.

# 5. REVENUE, OTHER INCOME AND GAINS

Revenue, which is also the Group's turnover, represents the net invoiced value of goods sold, after allowances for returns and trade discounts, and the value of assembly services rendered during the year.

An analysis of revenue, other income and gains is as follows:

	2014	2013
	RMB'000	RMB'000
Revenue		
Sale of mobile handset components and modules	9,055,745	9,056,372
Assembly services income	10,776,382	7,005,807
	19,832,127	16,062,179
	2014	2013
	RMB'000	RMB'000
Other income and gains		
Bank interest income	76,038	50,049
Other interest income	29,330	29,666
Sale of scrap and materials	131,298	141,989
Compensation from suppliers and customers	25,156	16,126
Others	30,086	24,040
	291,908	261,870

# 6. FINANCE COSTS

An analysis of finance costs is as follows:

	2014 RMB'000	2013 RMB'000
Interest on factored trade receivables	5,530	7,248

# 7. PROFIT BEFORE TAX

The Group's profit before tax is arrived at after charging/(crediting):

Note	es	2014 RMB'000	2013 RMB'000
Cost of inventories sold			7,719,675
		7,482,592	
Cost of services provided		10,195,286	6,616,923
Depreciation 14	-	903,397	630,753
Research and development costs:			
Current year expenditure		709,087	559,772
Minimum lease payments under operating leases:			
Land and buildings		8,888	6,986
Plant and machinery		61,673	55,429
Auditors' remuneration		1,759	2,080
Recognition of prepaid land lease payments# 15		4,931	2,872
Amortisation of intangible assets# 17	,	3,292	2,170
Employee benefit expense (including directors'			
remuneration (note 8))			
Wages and salaries		2,910,339	2,462,547
Retirement benefit scheme contributions		101,417	93,340
		3,011,756	2,555,887
Impairment of trade receivables## 20	)	23,296	5,608
Impairment losses of trade receivables reversed## 20	)	(5,109)	(14)
Impairment of items of property, plant and equipment## 14	ļ	78,315	15,373
Impairment of inventories###		49,087	46,579
Loss on disposal of items of property, plant and equipment##		17,607	3,168
Foreign exchange loss, net##		3,992	116,291

<sup>#</sup> Included in "Administrative expenses" in the consolidated statement of profit or loss.



Included in "Other expenses" in the consolidated statement of profit or loss.

<sup>\*\*\*\*</sup> Included in "Cost of sales" in the consolidated statement of profit or loss.

# 8. DIRECTORS' AND EXECUTIVE'S REMUNERATION

Directors' remuneration for the year, disclosed pursuant to the Listing Rules and Section 78 of Schedule 11 to the Hong Kong Companies Ordinance (Cap. 622), with reference to section 161 of the predecessor Hong Kong Companies Ordinance (Cap. 32), is as follows:

	Gro	oup
	2014	2013
	RMB'000	RMB'000
Fees	400	400
Other emoluments:		
Salaries, allowances and benefits in kind	7,236	7,453
Pension scheme contributions	49	46
	7,285	7,499
	7,685	7,899

# (a) Independent non-executive directors

The fees paid to independent non-executive directors during the year were as follows:

	Gro	Group		
	2014	2013		
	RMB'000	RMB'000		
Mr. Mampilly, Antony Francis	200	200		
Mr. Zhong Guo-wu	200	113		
Mr. Liang Ping	-	_		
Mr. Chan Yuk-tong	_	87		
	400	400		

There were no other emoluments payable to the independent non-executive directors during the year (2013: Nil).



# 8. DIRECTORS' AND EXECUTIVE'S REMUNERATION (Continued)

(b) Executive directors and non-executive directors

		Salaries,			
		allowances	Performance	Pension	
		and benefits	related	scheme	Total
	Fees	in kind	bonuses	contributions	remuneration
	RMB'000	RMB'000	RMB'000	RMB'000	RMB'000
31 December 2014					
Executive directors:					
Ms. Li Ke*	-	3,363	-	24	3,387
Mr. Sun Yi-zao	-	3,873	-	25	3,898
	-	7,236	-	49	7,285
Non-executive directors:					
Mr. Wang Chuan-fu	-	-	-	-	-
Mr. Wu Jing-sheng	-		-	-	
	-	_	-	-	-
31 December 2013					
Executive directors:					
Ms. Li Ke*	-	4,042	_	22	4,064
Mr. Sun Yi-zao	_	3,411	-	24	3,435
		7,453	-	46	7,499
Non-executive directors:					
Mr. Wang Chuan-fu	-	-	-	-	-
Mr. Wu Jing-sheng	_	_	-	_	
	_	_	-	_	_

There was no arrangement under which a director or the chief executive waived or agreed to waive any remuneration during the year.

<sup>\*</sup> Ms. Li Ke is also the chief executive of the Group.

# 9. FIVE HIGHEST PAID EMPLOYEES

The five highest paid employees during the year included two (2013: two) directors, details of whose remuneration are set out in note 8 above. Details of the remuneration for the year of the remaining three (2013: three) highest paid employees who are neither a director nor chief executive of the Company are as follows:

	Gro	oup
	2014	2013
	RMB'000	RMB'000
Salaries, allowances and benefits in kind	4,463	3,587
Pension scheme contributions	49	69
	4,512	3,656

The number of non-director, highest paid employees whose remuneration fell within the following bands is as follows:

	Number of	Number of employees		
	2014	2013		
RMB1,500,001 to RMB2,000,000	1	_		
RMB1,000,001 to RMB1,500,000	2	3		
	3	3		

# 10. INCOME TAX

The Group is subject to income tax on an entity basis on profits arising in or derived from the jurisdictions in which members of the Group are domiciled and operate.

Huizhou BYD Electronic Co., Limited, a wholly-owned subsidiary of the Company, is approved to be a high and new technology enterprise in November 2011, and is entitled to enjoy a reduced enterprise income tax rate of 15% from 2012 to 2014.

BYD Electronics India Private Limited, a wholly-owned subsidiary of the Company, is subject to income tax at a rate of 33.99%.

No Hong Kong profits tax has been provided since no assessable profit arose in Hong Kong during the year.



# **10. INCOME TAX** (Continued)

Taxes on profits assessable elsewhere have been calculated at the rates of tax prevailing in the jurisdictions of which the Group operates, based on existing legislation, interpretations and practices in respect thereof. No provision has been made for profits tax in Hungary, Romania, the United States of America and Finland as the Group had no assessable profits derived from these countries.

The major components of the income tax expense for the year are as follows:

	2014	2013
	RMB'000	RMB'000
Group:		
Current – PRC	117,085	100,607
Deferred (note 24)	(6,578)	2,553
Total tax charge for the year	110,507	103,160

A reconciliation of the tax expense applicable to profit before tax at the statutory rate for the jurisdiction in which the Company and the majority of its subsidiaries are domiciled to the tax expense at the effective tax rate, and a reconciliation of the applicable rate (i.e., the statutory tax rate) to the effective tax rate, are as follows:

# **GROUP**

	2014		2013		
	RMB'000	RMB'000 %		%	
Profit before tax	rofit before tax 1,012,204		751,565		
Tax at the applicable tax rate	253,051	25.0	187,891	25.0	
Expenses not deductible for tax	3,270	3,270 0.3		2.0	
Lower tax rate for specific provinces or					
enacted by local authority	(107,360)	(10.6)	(70,954)	(9.4)	
Super-deduction of research and					
development costs	(58,863)	(5.8)	(43,275)	(5.8)	
Tax losses utilised from previous periods	(32,292)	(3.2)	(1,405)	(0.2)	
Tax losses and deductible differences					
not recognised	52,701	5.2	15,883	2.1	
Tax charge at the Group's effective rate	110,507	10.9	103,160	13.7	

# 11. PROFIT ATTRIBUTABLE TO OWNERS OF THE PARENT

The consolidated profit attributable to owners of the parent for the year ended 31 December 2014 includes a profit of RMB70,522,000 (2013: loss of RMB5,540,000) which has been dealt with in the financial statements of the Company (note 26(b)).

# 12. DIVIDENDS

The directors do not recommend payment of a dividend in respect of the year. In 2013, the final dividend is as follows:

	2013
	RMB'000
Final dividend - RMB0.0288 per ordinary share	64,892

On 25 June 2014 the shareholders approved the distribution of a dividend of RMB 0.0288 per share for the year ended 31 December 2013 which has been subsequently paid on 13 August 2014.

# 13. EARNINGS PER SHARE ATTRIBUTABLE TO ORDINARY EQUITY HOLDERS OF THE PARENT

The calculation of the basic earnings per share amounts for the year is based on the profit for the year attributable to ordinary equity holders of the parent, and the weighted average number of ordinary shares of 2,253,204,500 (2013: 2,253,204,500).

No adjustment has been made to the basic earnings per share amounts presented for the years ended 31 December 2014 and 2013 in respect of a dilution as the Group had no potentially dilutive ordinary shares in issue during those years.

The calculation of basic earnings per share is based on:

	2014	2013
	RMB'000	RMB'000
Earnings		
Profit attributable to ordinary equity holders of the parent,		
used in the basic earnings per share calculation	901,697	648,405

	Number	of shares
	2014	2013
Shares		
Weighted average number of ordinary shares in issue during		
the year used in the basic earnings per share calculation	2,253,204,500	2,253,204,500



# 14. PROPERTY, PLANT AND EQUIPMENT GROUP

	Freehold land and buildings* RMB'000	Leasehold improvements RMB'000	Machinery and equipment RMB'000	Office equipment and fixtures RMB'000	Motor vehicles RMB'000	Construction in progress RMB'000	Total RMB'000
31 December 2014							
At 31 December 2013 and at 1 January 2014:							
Cost	813,063	26,792	5,225,397	1,069,672	10,286	357,011	7,502,221
Accumulated depreciation and impairment	(79,772)	(15,721)	(2,643,216)	(547,101)	(6,557)	-	(3,292,367)
Net carrying amount	733,291	11,071	2,582,181	522,571	3,729	357,011	4,209,854
At 1 January 2014, net of accumulated							
depreciation and impairment	733,291	11,071	2,582,181	522,571	3,729	357,011	4,209,854
Additions	3,111	3,704	1,166,707	127,617	4,433	255,605	1,561,177
Disposals	-	-	(72,071)	(693)	(138)	(10,552)	(83,454)
Impairment provided during the year**	(42,353)	-	(35,962)	-	-	-	(78,315)
Write-off impairment	-	-	752	-	-	-	752
Depreciation provided during the year	(27,828)	(5,391)	(681,874)	(184,788)	(3,516)	-	(903,397)
Exchange realignment	(9,119)	-	(280)	9	(26)	60	(9,356)
Transfers	241,972	-	95,217	24,356	-	(361,545)	-
At 31 December 2014, net of accumulated							
depreciation and impairment	899,074	9,384	3,054,670	489,072	4,482	240,579	4,697,261
At 31 December 2014:							
Cost	1,048,064	30,496	6,158,442	1,205,242	13,254	240,579	8,696,077
Accumulated depreciation and impairment	(148,990)	(21,112)	(3,103,772)	(716,170)	(8,772)	-	(3,998,816)
Net carrying amount	899,074	9,384	3,054,670	489,072	4,482	240,579	4,697,261

<sup>\*</sup> The land situated in Hungary with a cost of HUF283,736,000, being equivalent to RMB6,725,000 (2013: equivalent to RMB7,944,000), is freehold and not depreciated.

The buildings were revalued individually at the end of the reporting period by Dr. C. Sivaprakasam & Associates, independent professional qualified valuers, at an aggregate open market value of RMB131,498,000 based on their existing use. The difference between the fair value and book value of the buildings amounted to RMB42,353,000 has been charged to the consolidated statement of profit or loss. The fair value of the building is categorised within Level 3 of the fair value hierarchy and has been calculated by Dr. C. Sivaprakasam & Associates.



<sup>\*\*</sup> An impairment provision of RMB35,962,000 and RMB42,353,000 were respectively made to certain equipment and buildings located in India related to the reporting segment of mobile handset components and assembly service in the year ended 31 December 2014 due to decreasing of production order. The recoverable amount of the equipment based on replacement cost is determined to be nil because all the equipment is specially designed and not able to be converted to alternative use without significant additional cost.

# 14. PROPERTY, PLANT AND EQUIPMENT (Continued)

**GROUP** (Continued)

	Freehold		Machinery	Office			
	land and	Leasehold	and	equipment	Motor	Construction	
	buildings*	improvements	equipment	and fixtures	vehicles	in progress	Total
	RMB'000	RMB'000	RMB'000	RMB'000	RMB'000	RMB'000	RMB'000
31 December 2013							
At 31 December 2012 and at 1 January 2013:							
Cost	744,780	26,792	4,476,198	865,128	11,147	605,862	6,729,907
Accumulated depreciation and impairment	(58,593)	(15,271)	(2,313,095)	(422,804)	(6,332)	_	(2,816,095)
Net carrying amount	686,187	11,521	2,163,103	442,324	4,815	605,862	3,913,812
At 1 January 2013, net of accumulated							
depreciation and impairment	686,187	11,521	2,163,103	442,324	4,815	605,862	3,913,812
Additions	9,496	-	601,462	138,615	171	304,869	1,054,613
Disposals	-	-	(54,593)	(725)	(143)	(2,625)	(58,086)
Impairment**	-	-	(15,373)	-	-	-	(15,373)
Depreciation provided during the year	(24,378)	(450)	(468,672)	(136,102)	(1,151)	-	(630,753)
Exchange realignment	(28,409)	-	(20,119)	(485)	(2)	(5,344)	(54,359)
Transfers	90,395	_	376,373	78,944	39	(545,751)	_
At 31 December 2013, net of accumulated							
depreciation and impairment	733,291	11,071	2,582,181	522,571	3,729	357,011	4,209,854
At 31 December 2013:							
Cost	813,063	26,792	5,225,397	1,069,672	10,286	357,011	7,502,221
Accumulated depreciation and impairment	(79,772)	(15,721)	(2,643,216)	(547,101)	(6,557)	_	(3,292,367)
Net carrying amount	733,291	11,071	2,582,181	522,571	3,729	357,011	4,209,854

<sup>\*</sup> The land situated in Hungary with a cost of HUF283,736,000, being equivalent to RMB7,944,000 (2012: equivalent to RMB8,030,000), is freehold and not depreciated.



<sup>\*\*</sup> An impairment provision of RMB15,373,000 was made to certain equipment located in Hungary related to the reporting segment of mobile handset components and assembly services in the year ended 31 December 2013 due to performance of the specific assets not meeting the expectation. The recoverable amount of the equipment based on replacement cost is determined to be nil because all the equipment is specially designed and not able to be converted to alternative use without significant additional cost.

# 15. PREPAID LAND LEASE PAYMENTS

	Group	
	2014	2013
	RMB'000	RMB'000
Carrying amount at 1 January	233,894	136,890
Additions	33	103,721
Recognised	(4,931)	(2,872)
Exchange realignment	120	(3,845)
Carrying amount at 31 December	229,116	233,894
Current portion included in prepayments, deposits and other receivables	(4,956)	(4,930)
Non-current portion	224,160	228,964

The leasehold land situated in Mainland China is held under a medium term lease with a carrying amount of RMB201,035,000 and the leasehold land situated in India is held under a long term lease with a carrying amount of RMB23,125,000.

# 16. PREPAYMENTS, DEPOSITS AND OTHER RECEIVABLES

	Group	
	2014	2013
	RMB'000	RMB'000
Non-current portion:		
Prepayments for items of property, plant and equipment	464,036	65,075
Current portion:		
Prepayments	35,113	43,477
Deposits and other receivables	398,246	405,667
	433,359	449,144

None of the financial assets included in the above balances is either past due or impaired. The financial assets included in the above balances relate to receivables for which there was no recent history of default.

# 17. OTHER INTANGIBLE ASSETS

# **GROUP**

	Computer software RMB'000
31 December 2014	
Cost at 1 January 2014, net of accumulated amortisation	8,851
Additions	15,037
Amortisation provided during the year	(3,292)
At 31 December 2014	20,596
At 31 December 2014:	
Cost	58,375
Accumulated amortization	(37,779)
Net carrying amount	20,596
	Computer
	software
	RMB'000
31 December 2013	
Cost at 1 January 2013, net of accumulated amortisation	8,360
Additions	2,661
Amortisation provided during the year	(2,170)
At 31 December 2013	8,851
At 31 December 2013:	
Cost	43,338
Accumulated amortisation	(34,487)
Net carrying amount	8,851

# **18. INVESTMENTS IN SUBSIDIARIES**

	Company		
	2014	2013	
	RMB'000	RMB'000	
Unlisted shares, at cost	1,926,000	1,926,000	

The amounts due from and due to subsidiaries included in the Company's current assets and current liabilities of RMB3,684,662,000 (2013: RMB3,744,821,000) and RMB38,630,000 (2013: RMB29,291,000), respectively, are unsecured, interest-free and are repayable on demand. The carrying amounts of the amounts due from and to subsidiaries approximate to their fair values.



# 18. INVESTMENTS IN SUBSIDIARIES (Continued)

Particulars of the principal subsidiaries are as follows:

	Place of incorporation or registration and	Registered	Percenta equity attri to the Cor		
Company name	operations	capital	Direct	Indirect	Principal activities
BYD Electronic Company Limited ("BYD Electronic") (比亞迪電子有限公司)	Cayman Islands	HK\$1	100	-	Investment holding
Lead Wealth International Limited ("Lead Wealth") (領裕國際有限公司)	British Virgin Islands	US\$1	-	100	Investment holding
BYD Precision Manufacture Company Ltd. ("BYD Precision") (比亞迪精密製造有限公司)*	PRC/Mainland China	US\$145,000,000	-	100	Manufacture and sale of mobile handset components and modules
BYD (Tianjin) Co., Limited ("BYD Tianjin") (天津比亞迪電子有限公司)*	PRC/Mainland China	US\$40,000,000	-	100	High-level assembly and PCB assembly
Huizhou BYD Electronic Co., Limited ("BYD Huizhou") (惠州比亞迪電子有限公司)**	PRC/Mainland China	US\$110,000,000	-	100	High-level assembly
BYD Electronics India Private Limited ("BYD India")	India	INR2,407,186,600	-	100	Manufacture and sale of mobile handset components and modules
BYD Electronic Hungary Kft	Hungary	HUF500,000	-	100	Manufacture and sale of mobile handset components
Xi'an BYD Electronic Co., Limited ("Xi'an Electronic") (西安比亞迪電子有限公司)	PRC/Mainland China	RMB100,000,000	-	100	Manufacture and sale of mobile handset components

<sup>\*</sup> BYD Precision and BYD Tianjin are registered as a wholly-foreign-owned enterprises under PRC law.

The above table lists the subsidiaries of the Company which, in the opinion of the directors, principally affected the results for the year or formed a substantial portion of the net assets of the Group. To give details of other subsidiaries would, in the opinion of the directors, result in particulars of excessive length.



<sup>\*\*</sup> BYD Huizhou is registered as a co-operative joint venture enterprise.

### 19. INVENTORIES

	Gro	Group		
	2014	2013		
	RMB'000	RMB'000		
Raw materials	1,105,864	711,272		
Work in progress	12,377	22,312		
Finished goods	1,305,361	1,090,845		
Moulds held for production	14,981	37,850		
	2,438,583	1,862,279		

### 20. TRADE AND BILLS RECEIVABLES

	Gro	Group		
	2014	2013		
	RMB'000	RMB'000		
Trade and bills receivables	5,317,902	3,483,518		
Impairment	(44,116)	(46,110)		
	5,273,786	3,437,408		

The Group's trading terms with its customers are mainly on credit. The credit period is generally two to three months. Each customer has a maximum credit limit. The Group seeks to maintain strict control over its outstanding receivables and has a credit control department to minimise its credit risk. Overdue balances are reviewed regularly by senior management. At the end of the reporting period, the Group had a certain concentration of credit risk as 22% (2013: 14%) and 65% (2013: 57%) of the Group's trade receivables were due from the Group's largest customer and the five largest customers, respectively. The Group does not hold any collateral or other credit enhancements over its trade receivables balances. Trade receivables are non-interest-bearing.

An aged analysis of the trade and bills receivables as at the end of the reporting period, based on the invoice date and net of provisions, is as follows:

	Gro	Group		
	2014	2013		
	RMB'000	RMB'000		
Within 90 days	4,919,235	3,277,515		
91 to 180 days	281,710	138,828		
181 to 360 days	72,841	21,065		
	5,273,786	3,437,408		

### 20. TRADE AND BILLS RECEIVABLES (Continued)

The movements in provision for impairment of trade and bills receivables are as follows:

	Gro	oup
	2014	2013
	RMB'000	RMB'000
At 1 January	46,110	40,701
Impairment losses recognised (note 7)	23,296	5,608
Impairment losses reversed (note 7)	(5,109)	(14)
Amount written off as uncollectible	(20,179)	(185)
Exchange realignments	(2)	_
At 31 December	44,116	46,110

Included in the above provision for impairment of trade and bills receivables is a provision for impaired trade receivables of RMB44,116,000 (2013: RMB46,110,000) with a carrying amount of RMB56,997,000 (2013: RMB359,186,000).

The individually impaired trade receivables relate to customers that were in financial difficulties or were in default in principal payments and only a portion of the receivables is expected to be recovered.

The aged analysis of the trade and bills receivables that are not considered to be impaired is as follows:

	Gro	Group		
	2014	2013		
	RMB'000	RMB'000		
Neither past due nor impaired	4,268,302	2,690,709		
Less than one year past due	992,603	433,623		
	5,260,905	3,124,332		

Receivables that were neither past due nor impaired relate to recognised and creditworthy customers for whom there was no recent history of default.

Receivables that were past due but not impaired relate to a number of independent customers that have a good track record with the Group. Based on past experience, the directors of the Company are of the opinion that no provision for impairment is necessary in respect of these balances as there has not been any significant change in credit quality and the balances are still considered fully recoverable.

### 21. CASH AND BANK BALANCES AND RESTRICTED BANK DEPOSITS

	Group		Com	pany
	2014	2013	2014	2013
	RMB'000	RMB'000	RMB'000	RMB'000
Cash and bank balances	1,640,271	2,067,703	2,020	3,088
Time deposits	340,871	594,382	-	_
	1,981,142	2,662,085	2,020	3,088
Less: Restricted bank deposits:				
Short term deposits (iii)	(139,051)	(200,000)	-	_
Pledged deposit (i)	(101,909)	(86,851)	-	-
Cash and cash equivalents (ii)	1,740,182	2,375,234	2,020	3,088

- (i) At 31 December 2014, RMB101,909,000 (2013: RMB86,851,000) of the pledged bank deposit was pledged for bills payables of RMB101,909,000 (2013: RMB86,851,000). No pledged bank deposit (2013: Nii) was pledged to the customs department for the operating in bonded zone.
- (ii) At the end of the reporting period, the cash and cash equivalents of the Group is RMB1,418,367,000 (2013: RMB1,948,508,000). The RMB is not freely convertible into other currencies, however, under Mainland China's Foreign Exchange Control Regulations and Administration of Settlement, Sale and Payment of Foreign Exchange Regulations, the Group is permitted to exchange RMB for other currencies through banks authorised to conduct foreign exchange business.
- (iii) The effective interest rate for the short term deposits of the Group width an initial term of six months for the year ended 31 December 2014 was 2.84% (2013: 3.05%). The carrying value of the short term deposits with an initial term of six months approximated to their fair value as at 31 December 2014. Short term deposits with an initial term of six months were denominated in RMB and were neither past due nor impaired.
- (iv) Cash at banks earns interest at floating rates based on daily bank deposit rates. The bank balances and pledged deposits are deposited with creditworthy banks with no recent history of default.

### 22. TRADE AND BILLS PAYABLES

An aged analysis of the trade and bills payables as at the end of the reporting period, based on the invoice date, is as follows:

	Gro	Group		
	2014	2013		
	RMB'000	RMB'000		
Within 90 days	4,247,293	3,464,316		
91 to 180 days	887,953	331,182		
181 to 360 days	18,044	32,313		
1 to 2 years	14,036	4,115		
Over 2 years	2,468	2,049		
	5,169,794	3,833,975		

The trade payables are non-interest-bearing and are normally settled on 90-day terms.



# 23. OTHER PAYABLES

	Group		Company	
	2014	2013	2014	2013
	RMB'000	RMB'000	RMB'000	RMB'000
Other payables	378,685	286,969	-	_
Accrued payroll	393,797	359,793	_	_
	772,482	646,762	-	_

Other payables are non-interest-bearing and have an average term of three months.

# 24. DEFERRED TAX

The movements in deferred tax assets and liabilities during the year are as follows:

# **DEFERRED TAX ASSETS**

Group	Depreciation in excess of depreciation allowance RMB'000	Impairment of inventories RMB'000	Salary payable RMB'000	Tax Ioss RMB'000	Accruals RMB'000	Undeducted payable RMB'000	Total RMB'000
At 1 January 2014	122,730	19,311	22,197	2,967	6,225	449	173,879
Deferred tax credited/(charged) to the statement of profit or loss during the year (note 10)	(1,723)	3,663	6,370	(2,967)	1,405	(170)	6,578
At 31 December 2014	121,007	22,974	28,567	-	7,630	279	180,457
At 1 January 2013	93,579	18,452	20,529	30,890	11,573	1,409	176,432
Deferred tax credited/(charged) to the statement of profit or loss during the year (note 10)	29,151	859	1,668	(27,923)	(5,348)	(960)	(2.552)
At 31 December 2013	122,730	19,311	22,197	2,967	6,225	449	(2,553) 173,879

Deferred tax assets have not been recognised in respect of the following items:

	Group	
	2014	2013
	RMB'000	RMB'000
Tax losses	3,922	10,776
Deductible temporary differences	318,083	229,981
	322,005	240,757

### 24. **DEFERRED TAX** (Continued)

The above tax losses will expire in one to five years for offsetting against future taxable profits of BYD (Tianjin) Co. Ltd. and BYD (Xi'an) Co., Ltd. in which the losses arose. Deferred tax assets have not been recognised in respect of the above items as it is not considered probable that taxable profits will be available against which the above items can be utilised.

Pursuant to the PRC Corporate Income Tax Law, a 10% withholding tax is levied on dividends declared to foreign investors from the foreign investment enterprises established in Mainland China. The requirement is effective from 1 January 2008 and applies to earnings after 31 December 2007. A lower withholding tax rate may be applied if there is a tax treaty between Mainland China and the jurisdiction of the foreign investors. For the Group, the applicable rate is 10%. The Group is therefore liable for withholding taxes on dividends distributed by those subsidiaries established in Mainland China in respect of earnings generated from 1 January 2008.

At 31 December 2014, no deferred tax has been recognised for withholding taxes that would be payable on the unremitted earnings that are subject to withholding taxes of the Group's subsidiaries established in Mainland China. In the opinion of the directors, it is not probable that these subsidiaries will distribute such earnings in the foreseeable future. The aggregate amount of temporary differences associated with investments in the subsidiaries in Mainland China for which deferred tax liabilities have not been recognised totalled approximately RMB5,271,680,000 at 31 December 2014 (2013: RMB4,425,526,000).

There are no income tax consequences attaching to the payment of dividends by the Company to its shareholders.

### 25. SHARE CAPITAL

### **SHARES**

	2014	2013
	RMB'000	RMB'000
Authorised: (note (i))		
Ordinary shares of HK\$0.10 each (note (ii))	_	425,964
Issued and fully paid:		
2,253,204,500 (2013: 2,253,204,500) ordinary shares	4,052,228	216,999

### Notes:

- (i) Under the Hong Kong Companies Ordinance (Cap. 622), which commenced operation on 3 March 2014, the concept of authorised share capital no longer exists.
- (ii) In accordance with section 135 of the Hong Kong Companies Ordinance (Cap. 622), the Company's shares no longer have a par or nominal value with effect from 3 March 2014. There is no impact on the number of shares in issue or the relative entitlement of any of the members of the Company as a result of this transition.

# 26. RESERVES

# (A) GROUP

The amounts of the Group's reserves and the movements therein for the current and prior years are presented in the consolidated statement of changes in equity on page 4 of the financial statements.

Pursuant to the relevant laws and regulations for business enterprises, a portion of the profits of the Group's entities which are registered in the PRC has been transferred to the statutory surplus reserve, which is restricted as to use.



### 26. RESERVES (Continued)

(B) COMPANY

	Share capital RMB'000	Share premium account RMB'000	Accumulated losses RMB'000	Total RMB'000
At 1 January 2013 Total comprehensive loss for the year	216,999	5,578,523 -	(5,503) (5,540)	5,790,019 (5,540)
At 31 December 2013 Total comprehensive loss for the year	216,999 <b>-</b>	5,578,523 <b>-</b>	(11,043) <b>70,522</b>	5,784,479 <b>70,522</b>
Transition to no-par value regime Final 2013 dividend declared	5,578,523 -	(5,578,523) -	- (64,892)	- (64,892)
At 31 December 2014	5,795,522	_	(5,413)	5,790,109

### 27. CONTINGENT LIABILITIES

On 11 June 2007, a Hong Kong High Court (the "Court") action (the "June 2007 Action") was commenced by a subsidiary and an affiliate of Foxconn International Holdings Limited (the "Plaintiffs") against the Company and certain subsidiaries of the Group (the "Defendants") for using confidential information alleged to have been obtained improperly from the Plaintiffs. The Plaintiffs alleged that the Defendants have directly or indirectly through the assistance of certain employees of the Plaintiffs, induced and procured certain former employees of the Plaintiffs (some of whom were subsequently employed by the Group) to breach their contractual and fiduciary duties with their former employer, the Plaintiffs, by disclosing to the Defendants confidential information that such employees have acquired through their employment with the Plaintiffs. In addition, it was alleged that the Defendants knew or ought to have known the confidential nature of such information and that the Defendants allowed or acquiesced its misuse in establishing a handset production system that is highly similar to the Plaintiffs' handset production system and using the Plaintiffs' confidential information with respect to their suppliers and customers. The Plaintiffs discontinued the June 2007 Action on 5 October 2007 with the effect that the June 2007 Action has been wholly discontinued against all the Defendants named in the action and that this finally disposed of the June 2007 Action without any liability to the Defendants. On the same day, the Plaintiffs initiated a new set of legal proceedings in the Court (the "October 2007 Action"). The Defendants named in the October 2007 Action are the same as the Defendants in the June 2007 Action, and the claims made by the Plaintiffs in the October 2007 Action are based on the same facts and the same grounds in the June 2007 Action. In essence, the Plaintiffs alleged that the Defendants have misappropriated and misused confidential information belonging to the Plaintiffs. The remedies sought by the Plaintiffs in the October 2007 Action include an injunction restraining the Defendants from using the alleged confidential information, an order for the disgorgement of profit made by the Defendants through the use of the confidential information, damages based on the loss suffered by the Plaintiffs and exemplary damages. The Plaintiffs have quantified part of their claim for damages, consisting of the estimated cost of producing the alleged confidential information of RMB2,907,000 and an amount of RMB3,600,000 which allegedly represents compensation paid by the Plaintiffs to other parties to whom they owed a duty to keep confidential the alleged confidential information. The damages otherwise sought by the Plaintiffs in the October 2007 Action have not been quantified.

Regarding the October 2007 Action, the Company has given an indemnity in favour of other Defendants for all liabilities, losses, damages, costs and expenses (if any) incurred arising out of or in connection with the October 2007 Action. The indemnity given by the Company to the indemnified parties will not cover loss of future profit and revenue as well as any obligation, such as ceasing to use certain information, on the part of the indemnified parties to comply with any injunction order or any court order to deliver up documents. The service of writs on all of the Defendants has been duly acknowledged.

### **27. CONTINGENT LIABILITIES** (Continued)

On 2 November 2007, the Company and its fellow subsidiary, BYD Hong Kong Limited ("BYD Hong Kong"), which had been served with the writ at that time, applied for a stay of the legal proceedings. The hearing of the stay application took place on 11 and 12 June 2008 and the judgement in respect of the stay application was handed down on 27 June 2008. The stay application was turned down and an order was issued, of which the legal cost for the application of stay by the Plaintiffs is to be borne by the Company and BYD Hong Kong. The legal cost, if not agreed, will be determined by the Court. On 2 September 2009, the above-mentioned Plaintiffs made an amendment to the writ with the Court for inclusion of Foxconn Precision Component (Beijing) Co., Ltd. as a plaintiff.

On 2 October 2009 the Defendants instituted a counter-action against Hon Hai Precision Industry Co., Ltd., Foxconn International Holdings Limited, Shenzhen Futaihong Precision Industry Co., Ltd. and Hongfujin Precision Industry (Shenzhen) Co., Ltd. for their intervention, by means of illegal measures, in the operations involving the Company and certain of its subsidiaries, collusions, written and verbal defamation, and the economic loss as a result of the said activities, and made requests in respect of the action as follows: The Company requested the Court to issue an injunction banning Hon Hai Precision Industry Co., Ltd. and Foxconn International Holdings Limited from spreading, releasing and procuring the release of statements against the Company or any similar wording to discredit the Company. Requests were also made to order Hon Hai Precision Industry Co., Ltd to compensate for the damage (including aggravated damages and punitive damages) arising from its written and oral defamation, to order Foxconn International Holdings Limited to compensate for the damage (including aggravated damages and punitive damages) arising from its written defamation, and to order Hon Hai Precision Industry Co., Ltd. and Hongfujin Precision Industry (Shenzhen) Co., Ltd. to compensate for the losses due to unlawful interference with the operations of the Company and its subsidiaries, and the loss, interest, costs and other relief caused by their collusion.

On 21 January 2010, the Plaintiffs applied to the court rejecting the contents of some paragraphs in the defendant's counterclaim. On 24 August 2010, the court made a judgement dismissing the application for elimination. On 28 September 2010, the Plaintiffs appealed against the aforesaid judgement. On 31 December 2010, the Court granted leave for the appeal application. In response to the appeal application, the court held hearings on 16 September 2011 and 24 May 2012. On 20 June 2012, the court handed down the judgement to dismiss the appeal relating to the elimination request from the plaintiff.

On 30 January 2012, the Plaintiffs filed an application to the Hong Kong High Court requesting it to send a letter of request to the Shenzhen Intermediate People's Court for copying information in the mobile hard drive maintained in the Shenzhen Intermediate People's Court. On 13 April 2012, the Defendants made a reply to the application, requesting that apart from the Shenzhen Intermediate People's Court, the letter of request should also be sent to the Supreme People's Court of the PRC, the Shenzhen Bao'an District People's Court and the Shenzhen Longgang District People's Court through which the letter of request should be passed to the Bao'an Branch of the Shenzhen Public Security Bureau and the Beijing Jiuzhoushichu Intellectual Property Rights Forensic Center, requesting the aforesaid authorities or units to assist in the transfer or disclosure of evidence materials such as computers, copies of mobile hard disks and case files of parties closely related to this case. On 11 October 2012, the Hong Kong High Court decided to postpone the hearing for the above application originally scheduled to be held on 18 October 2012 to a time to be further decided.



### **27. CONTINGENT LIABILITIES** (Continued)

On 6 June 2013, Hong Hai Precision Industry Co., Ltd., Foxconn International Holdings Limited, Shenzhen Futaihong Precision Industry Co., Ltd. and Hongfujin Precision Industrial (Shenzhen) Co., Ltd. (defendants of the counterclaim) replied to the counterclaim from the Defendants and argued that the alleged intervention in the operations of the Defendants and the collusions were not actionable pursuant to the PRC laws, and the alleged charges of written and verbal defamation were legal disclosures under Taiwanese laws, therefore, the counterclaim made by the Defendants against them was groundless. On 27 June 2013, the Defendants made an application to the High Court for raising a defence against the reply from the defendants of the counterclaim. On 6 December 2013, the Defendants submitted a response against the above-mentioned defence of Foxconn. On 4 July 2014 the two parties exchanged the list of evidence.

Based on the legal opinion issued by the Group's legal counsel in 2015, the ultimate outcome of the litigation is not yet determinable. Accordingly, it is uncertain whether the litigation may lead to compensation obligations on the part of the Group.

### 28. OPERATING LEASE ARRANGEMENTS

#### **AS LESSEE**

The Group leases certain of its production plants, staff quarters and warehouses under operating lease arrangements. Leases for these properties are negotiated for terms from three to five years.

There are no contingent rentals, renewal or purchase options, escalation clauses or any restrictions imposed on dividends, additional debt and further leasing within the lease arrangements.

At the end of the reporting period, the Group had total future minimum lease payments under non-cancellable operating leases falling due as follows:

	Gre	Group	
	2014	2013	
	RMB'000	RMB'000	
Within one year	38,214	7,268	
In the second year	10	7,103	
In the third to fifth years, inclusive	5	89	
	38,229	14,460	

# 29. COMMITMENTS

In addition to the operating lease commitments detailed in note 28 above, the Group had the following capital commitments at the end of the reporting period:

	Group	
	2014	2013
	RMB'000	RMB'000
Contracted, but not provided for:		
Plant and machinery	1,473,376	95,259
Building	127,508	59,067
	1,600,884	154,326

At the end of the reporting period, neither the Group nor the Company had any significant commitments.

# **30. RELATED PARTY TRANSACTIONS**

(a) In addition to the transactions detailed elsewhere in these financial statements, the Group had the following material transactions with related parties during the year:

			Year ended	31 December
Nature of transactions	Notes	Related parties	2014 RMB'000	2013 RMB'000
Purchases of land use right	(i)	Fellow subsidiaries	-	100,029
Sales of plant and machinery	(ii)	Ultimate holding company Fellow subsidiaries	111,287 105,418	1,269 35,992
Purchases of plant and machinery	(ii)	Ultimate holding company Fellow subsidiaries	4,078 181,815	629 127,662
Purchases of inventories	(iii)	Ultimate holding company Fellow subsidiaries	1,210,454 976,382	170,484 549,806
Sales of inventories	(iii)	Ultimate holding company Fellow subsidiaries	151,485 222,154	188,786 47,554
Leasing and ancillary expenses paid	(iv)	Ultimate holding company Fellow subsidiaries	130,962 170,557	160,655 122,453
Exclusive processing services provided	(v)	Ultimate holding company Fellow subsidiaries	463 635	- -
Exclusive processing services received	(v)	Ultimate holding company Fellow subsidiaries	1,848 51,491	3,017 37,007
Provision of inspection services	(vi)	Fellow subsidiaries	-	55
Service fee for procurement service	(vii)	Intermediate holding company	508	-

### 30. RELATED PARTY TRANSACTIONS (Continued)

(a) (Continued)
Notes:

- (i) The purchases of land use rights are made at net book values.
- (ii) The sales and purchases of plant and machinery are made at net book values.
- (iii) The sales and purchases of inventories were conducted at the then prevailing market prices in accordance with prices and terms mutually agreed between the parties. In the opinion of the directors, the transactions were conducted in the ordinary and usual course of business.
- (iv) The expenses were charged on an actually incurred basis or in accordance with terms mutually agreed between the parties. In the opinion of the directors, the transactions were conducted in the ordinary and usual course of business.
- (v) The processing service fees and revenue were charged for the depreciation of the relevant machinery and equipment during the year ended 31 December 2014.
- (vi) The inspection service fees were paid or charged for the inspection of the relevant machinery and equipment during the year ended 31 December 2014.
- (vii) The agent fee for procurement service is charged on certain percentage of the total amount of procurement conducted by the intermediate holding company on behalf of the Group. For the year ended 31 December 2014, the total amount of procurement conducted is RMB159,104,000.
- (b) Outstanding balances with related parties:

Except for the entrusted loan to the ultimate holding company of RMB400,000,000, the balances with related parties are unsecured, interest-free and have no fixed terms of repayment.

(c) Compensation of key management personnel of the Group:

	2014 RMB'000	2013 RMB'000
Short term employee benefits	14,535	13,144
Pension scheme contributions	150	162
	14,685	13,306

Further details of directors' emoluments are included in note 8 to the financial statements.

The related party transactions in respect of items set out in (a) above also constitute connected transactions or continuing connected transactions as defined in Chapter 14A of the Listing Rules.



# 31. FINANCIAL INSTRUMENTS BY CATEGORY

The carrying amounts of each of the categories of financial instruments as at the end of the reporting period are as follows:

# 2014

### Financial assets

	Group
	Loans and receivables RMB'000
Loan to the ultimate holding company	400,000
Trade and bills receivables	5,273,786
Financial assets included in prepayments, deposits and other receivables (note 16)	46,912
Due from fellow subsidiaries	237,554
Due from the intermediate holding company	133,207
Due from the ultimate holding company	350,316
Pledged deposits	101,909
Short-term deposits	139,051
Cash and bank balances	1,740,182
	8,422,917

# Financial liabilities

	Group
	Financial
	liabilities at
	amortised
	cost
	RMB'000
Trade and bills payables	5,169,794
Financial liabilities included in other payables (note 23)	318,535
Due to fellow subsidiaries	682,824
Due to the intermediate holding company	155,276
Due to the ultimate holding company	311,682
	6,638,111



# 31. FINANCIAL INSTRUMENTS BY CATEGORY (Continued)

2013

Financial assets

	Group
	Loans and
	receivables
	RMB'000
Loan to the ultimate holding company	400,000
Trade and bills receivables	3,437,408
Financial assets included in prepayments, deposits and other receivables (note 16)	60,447
Due from fellow subsidiaries	63,846
Due from the intermediate holding company	109,133
Due from the ultimate holding company	206,087
Pledged deposits	86,851
Short-term time deposits	200,000
Cash and bank balances	2,375,234
	6,939,006
Financial liabilities	
	Group
	Financial
	liabilities at
	amortised
	cost
	RMB'000
Trade and bills payables	3,833,975
Financial liabilities included in other payables (note 23)	202,515
Due to fellow subsidiaries	379,553
Due to the ultimate holding company	110,889
	4,526,932

# 31. FINANCIAL INSTRUMENTS BY CATEGORY (Continued)

2014

# Financial assets

	Company
	Loans and receivables RMB'000
Financial assets included in prepayments, deposits and other receivables	13
Due from subsidiaries	3,684,662
Due from fellow subsidiaries	8
Cash and bank balances	2,020
	3,686,703

# Financial liabilities

	Company
	Financial
	liabilities at
	amortised
	cost
	RMB'000
Trade payable	1,341
Due to the ultimate holding company	13
Due to the immediate holding company	658
Due to subsidiaries	38,630
	40,642



# 31. FINANCIAL INSTRUMENTS BY CATEGORY (Continued)

2013

Financial assets

Company
Loans and
receivables
RMB'000
13
3,744,821
8
3,088
3,747,930

### Financial liabilities

	Group
	Financial
	liabilities at
	amortised
	cost
	RMB'000
Trade payable	1,600
Due to the ultimate holding company	13
Due to the immediate holding company	658
Due to subsidiaries	29,291
	31,562

# 32. FAIR VALUE AND FAIR VALUE HIERARCHY OF FINANCIAL INSTRUMENTS

The carrying amounts and fair values of the Group's and the Company's financial instruments, other than those with carrying amounts that reasonably approximate to fair values, are as follows:

# Group

	Carrying amounts		Carrying amounts Fair value		alues
	2014	2013	2014	2013	
	RMB'000	RMB'000	RMB'000	RMB'000	
Financial assets					
Loan to the ultimate holding company	400,000	400,000	400,000	400,000	

# 32. FAIR VALUE AND FAIR VALUE HIERARCHY OF FINANCIAL INSTRUMENTS (Continued)

Management has assessed that the fair values of short term deposits, cash and cash equivalents, pledged deposits, trade and bills receivables, trade and bills payables, financial assets included in prepayments, deposits and other receivables, financial liabilities included in other payables, amounts due from/to subsidiaries, amounts due from/to the ultimate holding company and the immediate holding company approximate to their carrying amounts largely due to the short term maturities of these instruments

### **FAIR VALUE HIERARCHY**

The following tables illustrate the fair value measurement hierarchy of the Group's financial instruments:

Assets for which fair values are disclosed:

### Group

### As at 31 December 2014

		Fair value measurement using		
	Quoted	Quoted		
	prices in	Significant	Significant	
	active	observable	unobservable	
	markets	inputs	inputs	
	(Level 1)	(Level 2)	(Level 3)	Total
	RMB'000	RMB'000	RMB'000	RMB'000
Loan to the ultimate holding company	-	400,000	-	400,000

#### As at 31 December 2013

	Fair value measurement using			
	Quoted			
	prices in	Significant	Significant	
	active	observable	unobservable	
	markets	inputs	inputs	
	(Level 1)	(Level 2)	(Level 3)	Total
	RMB'000	RMB'000	RMB'000	RMB'000
Loan to the ultimate holding company	_	400,000		400,000

During the year, there were no transfers of fair value measurements between Level 1 and Level 2 and no transfers into or out of Level 3 (2013: Nil).



### 33. FINANCIAL RISK MANAGEMENT OBJECTIVES AND POLICIES

The Group's principal financial instruments, other than derivatives, comprise bank loans, balances with related companies and cash and bank balances. The main purpose of these financial instruments is to raise finance for the Group's operations. The Group has various other financial assets and liabilities such as trade receivables and trade payables, which arise directly from its operations.

The main risks arising from the Group's financial instruments are foreign currency risk, credit risk and liquidity risk. The board of directors reviews and agrees policies for managing each of these risks and they are summarised below.

### **FOREIGN CURRENCY RISK**

The Group has transactional currency exposures. These exposures arise from sales or purchases by operating units in currencies other than the units' functional currencies. In addition, certain portions of the loans from related companies are denominated in currencies other than the RMB. The Group tends to accept foreign currency exchange risk avoidance or allocation terms when arriving at purchase and sale contracts. The Group takes rolling forecast on the foreign currency revenue and expenses and matches the currency and the amount incurred so as to alleviate the impact on business due to exchange rate fluctuations.

The following table demonstrates the sensitivity at the end of the reporting period to a reasonably possible change in the United States dollar exchange rate, with all other variables held constant, of the Group's profit before tax (due to changes in the fair values of monetary assets and liabilities) and the Group's equity.

		Group	
	Increase/		
	(decrease)		
	in United		
	States	Increase/	
	dollar	(decrease)	Increase/
	exchange	in profit	(decrease)
	rate	before tax	in equity*
	%	RMB'000	RMB'000
2014			
If RMB weakens against United States dollar	5	81,301	_
If RMB strengthens against United States dollar	(5)	(81,301)	-
2013			
If RMB weakens against United States dollar	5	87,582	_
If RMB strengthens against United States dollar	(5)	(87,582)	_
		·	

<sup>\*</sup> Excluding retained profits and exchange fluctuation reserve



### 33. FINANCIAL RISK MANAGEMENT OBJECTIVES AND POLICIES (Continued)

### **CREDIT RISK**

The Group trades only with recognised and creditworthy third parties. Concentrations of credit risk are managed by analyses by customer. At the end of the reporting period, the Group had certain concentrations of credit risk as 22% (2013: 14%) and 65% (2013: 57%) of the Group's trade receivables were due from the Group's largest customers and the five largest customers, respectively. It is the Group's policy that all customers who wish to trade on credit terms are subject to credit verification procedures. In addition, receivable balances are monitored on an ongoing basis and the Group's exposure to bad debts is not significant.

The credit risk of the Group's other financial assets, which comprise cash and cash equivalents and other receivables, arises from default of the counterparty, with a maximum exposure equal to the carrying amounts of these instruments.

Since the Group trades only with recognised and creditworthy third parties, there is no requirement for collateral for other financial assets such as prepayments, deposits and other receivables.

Further quantitative data in respect of the Group's exposure to credit risk arising from trade and bills receivables are disclosed in note 20 to the financial statements.

### LIQUIDITY RISK

The Group policy is to maintain sufficient cash and cash equivalents or have available funding through an adequate amount of committed facilities from banks and related companies to meet its commitments over the foreseeable future in accordance with its strategic plan. At the end of the reporting period, all of the Group's financial instruments would mature in less than one year.

The maturity profile of the Group's financial liabilities as at the end of the reporting period, based on the contractual undiscounted payments, is as follows:

# **FINANCIAL LIABILITIES**

Group 2014

		Less than	3 to less than	
	On demand RMB'000	3 months RMB'000	12 months RMB'000	Total RMB'000
Trade and bills payables (note 22)	16,504	4,247,293	905,997	5,169,794
Other payables	46,234	249,190	23,111	318,535
Due to fellow subsidiaries	682,824	-	-	682,824
Due to the immediate holding company	155,276	-	-	155,276
Due to the ultimate holding company	311,682	_	-	311,682
	1,212,520	4,496,483	929,108	6,638,111



# 33. FINANCIAL RISK MANAGEMENT OBJECTIVES AND POLICIES (Continued)

FINANCIAL LIABILITIES (Continued)

Group	2013			
			3 to less	
		Less than	than	
	On demand	3 months	12 months	Total
	RMB'000	RMB'000	RMB'000	RMB'000
Trade and bills payables (note 22)	6,164	3,464,316	363,495	3,833,975
Other payables	30,736	146,450	25,329	202,515
Due to fellow subsidiaries	379,553	_	_	379,553
Due to the ultimate holding company	110,889	_	_	110,889
	527,342	3,610,766	388,824	4,526,932

Company	2014

	On demand RMB'000	Less than 3 months RMB'000	Total RMB'000
Trade and bills payables (note 22)	_	1,341	1,341
Due to the ultimate holding company	13	-	13
Due to the immediate holding company	658	_	658
Due to a fellow subsidiary	38,630	-	38,630
	39,301	1,341	40,642

Company	2013

	On demand RMB'000	Less than 3 months RMB'000 (Reclassified)	Total RMB'000 (Reclassified)
Trade and bills payables (note 22)	_	1,600	1,600
Due to the ultimate holding company	13	_	13
Due to the immediate holding company	658	_	658
Due to a fellow subsidiary	29,291	_	29,291
	29,962	1,600	31,562

### **CAPITAL MANAGEMENT**

The primary objectives of the Group's capital management are to safeguard the Group's ability to continue as a going concern and to maintain a healthy capital ratios in order to support its business and maximise shareholders' value.

The Group manages its capital structure and makes adjustments to it in light of changes in economic conditions. To maintain or adjust the capital structure, the Group may adjust the dividend payment to shareholders, return capital to shareholders or issue new shares. No changes were made in the objectives, policies or processes for managing capital during the years ended 31 December 2014 and 31 December 2013.

### 33. FINANCIAL RISK MANAGEMENT OBJECTIVES AND POLICIES (Continued)

**CAPITAL MANAGEMENT** (Continued)

The Group monitors capital using a gearing ratio, which is net debt divided by equity. The Group's policy is to maintain the gearing ratio as low as possible. Net debt includes interest-bearing bank borrowings, less cash and bank balances. Equity represents equity attributable to owners of the parent. As the Group did not have any interest-bearing bank borrowings, the gearing ratio was zero as at 31 December 2014 and 31 December 2013.

# 34. TRANSFERRED FINANCIAL ASSETS THAT ARE DERECOGNISED IN THEIR ENTIRETY

At 31 December 2014, the Group endorsed certain bills receivable accepted by certain banks in the Mainland China (the "Derecognised Bills") to certain of its suppliers in order to settle the trade payables due to these suppliers with a carrying amount in aggregate of RMB62,560,000. The Derecognised Bills had a maturity of one to twelve months at the end of the reporting period. In accordance with the Law of Negotiable Instruments in the PRC, the holders of the Derecognised Bills have a right of recourse against the Group if the PRC banks default (the "Continuing Involvement"). In the opinion of the directors, the Group has transferred substantially all risks and rewards relating to the Derecognised Bills. Accordingly, it has derecognised the full carrying amounts of the Derecognised Bills and the associated trade payables. The maximum exposure to loss from the Group's Continuing Involvement in the Derecognised Bills and the undiscounted cash flows to repurchase these Derecognised Bills equal to their carrying amounts. In the opinion of the directors, the fair values of the Group's Continuing Involvement in the Derecognised Bills are not significant.

During the year ended 31 December 2014, the Group has not recognised any gain or loss on the date of transfer of the Derecognised Bills. No gains or losses were recognised from the Continuing Involvement, both during the year or cumulatively. The endorsement has been made evenly throughout the year.

### 35. APPROVAL OF THE FINANCIAL STATEMENTS

The financial statements were approved and authorised for issue by the board of directors on 27 March 2015.



# | FIVE YEAR FINANCIAL SUMMARY

# **RESULTS**

# Year ended 31 December

	real ended of December				
	2014 RMB'000	2013 RMB'000	2012 RMB'000	2011 RMB'000	2010 RMB'000
REVENUE	19,832,127	16,062,179	14,090,909	15,868,300	16,647,129
Cost of sales	(17,726,965)	(14,383,177)	(12,900,805)	(14,137,932)	(14,577,138)
Gross profit	2,105,162	1,679,002	1,190,104	1,730,368	2,069,991
Other income and gains	291,908	261,870	250,006	259,253	216,718
Research and development costs	(709,087)	(559,772)	(529,626)	(614,448)	(577,978)
Selling and distribution costs	(162,091)	(132,526)	(126,149)	(130,841)	(110,484)
Administrative expenses	(386,929)	(343,369)	(299,203)	(444,780)	(352,334)
Other expenses	(121,229)	(146,392)	(52,304)	(124,926)	(106,797)
Finance costs	(5,530)	(7,248)	(2,520)	(213)	(516)
PROFIT BEFORE TAX	1,012,204	751,565	430,308	674,373	1,138,600
Tax	(110,507)	(103,160)	(51,362)	(71,567)	(100,764)
PROFIT FOR THE YEAR ATTRIBUTABLE TO EQUITY HOLDERS					
OF THE COMPANY	901,697	648,405	378,946	602,806	1,037,836
ASSETS AND LIABILITIES					
TOTAL ASSETS	16,834,457	13,876,605	11,888,796	12,577,848	11,485,108
TOTAL LIABILITIES	7,169,245	5,042,464	3,634,378	4,586,315	3,962,985
Total equity	9,665,212	8,834,141	8,254,418	7,991,533	7,522,123



比亞迪電子(國際)有限公司 BYD ELECTRONIC (INTERNATIONAL) COMPANY LIMITED