

## GRACE WINE HOLDINGS LIMITED 怡園酒業控股有限公司

(Incorporated in the Cayman Islands with limited liability)

STOCK CODE: 8146

2020 Annual Report

# CHARACTERISTICS OF GEM OF THE STOCK EXCHANGE OF HONG KONG LIMITED (THE "STOCK EXCHANGE")

GEM has been positioned as a market designed to accommodate small and mid-sized companies to which a higher investment risk may be attached than other companies listed on the Stock Exchange. Prospective investors should be aware of the potential risks of investing in such companies and should make the decision to invest only after due and careful consideration.

Given that the companies listed on GEM are generally small and mid-sized companies, there is a risk that securities traded on GEM may be more susceptible to high market volatility than securities traded on the Main Board of the Stock Exchange and no assurance is given that there will be a liquid market in the securities traded on GEM.

Hong Kong Exchanges and Clearing Limited and the Stock Exchange take no responsibility for the contents of this report, make no representation as to its accuracy or completeness and expressly disclaim any liability whatsoever for any loss howsoever arising from or in reliance upon the whole or any part of the contents of this report.

This report, for which the directors (the "Directors") of Grace Wine Holdings Limited ("Grace Wine" or the "Company", and together with its subsidiaries, the "Group", "we" or "our") collectively and individually accept full responsibility, includes particulars given in compliance with the Rules Governing the Listing of Securities on GEM (the "GEM Listing Rules") for the purpose of giving information with regard to the Company. The Directors, having made all reasonable enquiries, confirm that to the best of their knowledge and belief the information contained in this report is accurate and complete in all material respects and not misleading or deceptive, and there are no other matters the omission of which would make any statement herein or this report misleading.

# **CONTENTS**

- 2 Corporate Information
- 4 Chairlady's Statement
- 6 Management Discussion and Analysis
- **15** Directors and Senior Management
- 21 Corporate Governance Report
- 38 Environmental, Social and Governance Report
- **74** Report of Directors
- 87 Independent Auditor's Report
- 93 Consolidated Statement of Profit or Loss
- 94 Consolidated Statement of Comprehensive Income
- 95 Consolidated Statement of Financial Position
- 97 Consolidated Statement of Changes in Equity
- 98 Consolidated Statement of Cash Flows
- **100** Notes to Financial Statements
- **172** Financial Summary

## **Corporate Information**

#### **BOARD OF DIRECTORS**

#### **Executive Directors**

Ms. Judy Chan *(Chairlady and Chief Executive Officer)*Mr. Fan Chi Chiu

#### **Non-executive Directors**

Ms. Hou Tan Tan Danielle Mr. Chow Christer Ho

#### **Independent non-executive Directors**

Mr. Ho Kent Ching-tak Mr. Lim Leung Yau Edwin Mr. Alec Peter Tracy

#### **COMPLIANCE OFFICER**

Mr. Fan Chi Chiu

#### **COMPANY SECRETARY**

Mr. Chiu Ming King

#### **AUTHORISED REPRESENTATIVES**

Mr. Fan Chi Chiu Mr. Chiu Ming King

#### **AUDIT COMMITTEE**

Mr. Lim Leung Yau Edwin *(Chairman)* Mr. Chow Christer Ho

Mr. Ho Kent Ching-tak

#### **REMUNERATION COMMITTEE**

Mr. Alec Peter Tracy (Chairman)
Ms. Hou Tan Tan Danielle

Mr. Lim Leung Yau Edwin

#### **NOMINATION COMMITTEE**

Ms. Judy Chan (Chairlady)
Mr. Chow Christer Ho

Mr. Ho Kent Ching-tak

Mr. Lim Leung Yau Edwin

Mr. Alec Peter Tracy

#### **COMPLIANCE ADVISER**

Southwest Securities (HK) Capital Limited 40/F, Lee Garden One 33 Hysan Avenue Causeway Bay Hong Kong

#### **AUDITOR**

Ernst & Young
Certified Public Accountants
Registered Public Interest Entity Auditor
22/F, CITIC Tower
1 Tim Mei Avenue
Central
Hong Kong

#### HONG KONG LEGAL ADVISER

H.M. Chan & Co in association with Taylor Wessing 21/F, No. 8 Queen's Road Central Hong Kong

#### **REGISTERED OFFICE**

Cricket Square
Hutchins Drive
P.O. Box 2681
Grand Cayman
KY1-1111
Cayman Islands

# PRINCIPAL PLACE OF BUSINESS IN HONG KONG

Unit 705, 7/F Westlands Centre No. 20 Westlands Road Hong Kong

## **Corporate Information**

# CAYMAN ISLANDS PRINCIPAL SHARE REGISTRAR AND TRANSFER OFFICE

Conyers Trust Company (Cayman) Limited

Cricket Square

**Hutchins Drive** 

P.O. Box 2681

Grand Cayman

KY1-1111

Cayman Islands

# HONG KONG BRANCH SHARE REGISTRAR

Tricor Investor Services Limited Level 54, Hopewell Centre 183 Queen's Road East Hong Kong

#### PRINCIPAL BANKERS

China Construction Bank Corporation, Taigu Branch No. 119 Xihuan Road Taigu County Jinzhong City PRC

China Merchants Bank, Shanghai Branch, Taixing Sub-branch No. 847 Xinzha Road Jing'an District Shanghai PRC

#### **STOCK CODE**

8146

## **Chairlady's Statement**

#### Dear Shareholders.

On behalf of the board of directors (the "Directors" or the "Board") of Grace Wine Holdings Limited ("Grace Wine" or the "Company", and together with its subsidiaries, the "Group"), I am pleased to present the Company's annual report for the year ended 31 December 2020.

It should come as no great surprise to you that in 2020, unparalleled challenges were presented to the overall economy, our markets, our customers and as a result our business. However, I am proud of all the efforts made by our team in adjusting to such negative macro developments. In 2020, our revenue was approximately RMB\$60.2 million (representing a decrease of approximately 17.2% from 2019) and we suffered a net loss of approximately RMB\$0.6 million. Such net loss was partially a result of the Coronavirus Disease 2019 ("COVID-19") lockdowns which brought down our revenue by approximately 35% in the first half of the year as compared to the same period in 2019. All of our distribution channels were negatively impacted by the COVID-19 pandemic in 2020. Restaurants were closed, retailers operated at lower consumer capacity, social gatherings were prohibited and general economic activity came to an almost complete halt. Only our direct-to-consumer business provided somewhat of a cushion to our revenue generating capabilities during these trying times. Thankfully, we managed to minimise the effects of the COVID-19 pandemic on our revenue by catching up in the second half of the year. In addition, Chinese New Year in 2021 was in February instead of in January, which also slowed down our sales in December 2020. Further, with the anticipation of market bounce-back and preparation for Chinese New Year sales, we purposely increased our sales and marketing efforts at the end of 2020, which resulted in an increase in our selling and distribution expenses by approximately 68.5% from approximately RMB4.8 million to approximately RMB8.1 million. Finally, with our new investment in our whisky and gin project, approximately RMB1.2 million of overhead was incurred in 2020 as compared to approximately RMB0.3 million for last year.

Despite the challenges that we faced in 2020, we were able to carry out approximately 90% of our sales to cash-on-delivery during the year as compared to approximately 39% in 2019, which had a significantly positive impact on our cashflow. Sales of our Chairman's Reserve and Deep Blue, which are the two products which make the highest contributions to our gross profit, were up by approximately 18% and 7% in 2020, respectively, from last year. For further details, please refer to the Management Discussion and Analysis section in this report.

I would like to take this opportunity to reflect on the progress that we have made in relation to our top three priorities for 2020.

#### 1. OPERATE CONSERVATIVELY AND FOCUS ON CASHFLOW

In light of uncertainties and market disruptions created by the outbreak of COVID-19 in 2020, we were extremely conservative with our sales and marketing in the first three quarters of the year. When we saw the signs of a turnaround in the fourth quarter, the team moved quickly to ramp up our marketing efforts. As a result, approximately 90% of our sales during 2020 were cash-on-delivery as compared to approximately 39% in 2019.

## **Chairlady's Statement**

#### 2. SUCCESSFULLY EXECUTE OUR SHANXI PLAN

In 2020, we changed from having one master distributor for the province to appointing 12 new distributors. Our distribution network expanded to cover over 3,015 tobacco, sugar and wine stores (neighbourhood stores), 2,068 convenience stores, 120 supermarkets and 238 wine shops across the province.

# 3. MICRO-SEGMENT OUR CHANNELS TO CREATE PULL FOR GRACE VINEYARD'S WINES

Firstly, as the target consumers of our Chinese New Year wine are younger and middle class consumers that may not have tasted our wines before, the price which we have set for such wine is the lowest within our range. Through promoting the wine on Douyin (a popular video-sharing social networking platform in China) and distributing the wine via convenience stores and online platforms, we achieved sales that were approximately 67% higher than our target sales amount.

Secondly, while livestreaming e-commerce is highly developed and fast changing with an astonishing sales volume in China, the top influencers take up 80% of the market and hiring them to promote our wines would have proven to be very costly. Therefore, in 2020, we found that it was more economical to partner with Key Opinion Leaders ("KOLs") that are icons in specific areas and can pinpoint the right audience.

With the market being more and more fragmented, we also started partnering with Key Opinion Customers ("KOCs") in 2020. Although the follower counts of KOCs are generally much smaller than KOLs, the sales conversion rate can be higher (wine has a low conversation rate on livestreaming in general) as the short videos are spread within their own private domain. To that end, we also believe that short videos on social media platforms are the upcoming trend in China.

We understand that while it is important to build brand value in the long term, profitability is just as essential. Hence, we need to further strengthen our foothold in the Shanxi market and increase our overall revenue significantly, develop our business strategies to create another "home market", build our spirit business into an important part of our portfolio and continue following closely with the evolution of e-commerce as to incorporate e-commerce into our overall business plan.

2020 was indeed a memorable year. I am grateful to our customers for their business, our employees for their dedication and hard work during these unprecedented times, our partners for their continued trust in the Company and our shareholders for their enduring support.

**Judy Chan** 

Chairlady

#### **BUSINESS REVIEW AND OUTLOOK**

According to data released by the National Bureau of Statistics of China, China's gross domestic product ("GDP") reached RMB72.3 trillion¹ in the first three quarters of 2020, representing an increase of 0.7% as compared with the same period in the previous year. Due to the COVID-19 pandemic in early 2020, China's domestic economic development faced severe challenges as production activities were forced to halt, which resulted in a negative impact on GDP. As a result of large-scale and stringent control measures implemented by the Chinese authorities in respect of COVID-19, the pandemic has been promptly and effectively controlled. Production activities and other economic activities gradually recovered in the second half of the year, and the economy was restored to positive growth. Per capita disposable income in the third quarter of 2020 increased to RMB32,831², representing a 2.8% growth compared to the same quarter last year. Compared with an increase of 0.8% in the first quarter, China's economic growth managed to turnaround in the first three quarters of the year.

In the first half of 2020, the COVID-19 pandemic had a noticeable impact on the Chinese wine market. Data from the China Merchant Industry Research Institute (中商產業研究院) shows that the national wine output was 208,000 kiloliters<sup>3</sup> during in the first three quarters of 2020, representing a decline of 23.5% from the corresponding period last year, yet the overall situation improved as compared with the first half of the year. Corporate production data on a national scale or larger, as announced by the China Alcoholic Drinks Association ("CADA") (中國酒業協會) in November 2020, shows that only domestic wine achieved positive growth among the three largest wine products from January to October. Although the wine market is showing a drop in production and sales in the first half of the year due to the macro environment and other factors, as the pandemic is under control within the borders of the People's Republic of China ("PRC") and the lives of PRC residents are gradually returning to normal, we expect that domestic consumption, food, beverage and business venues will gradually recover to pre-pandemic levels, and domestic wine consumption is in a resurgence. The favorable factors faced by the entire wine industry include: the growth of food and beverage income turning positive for the first time in October, market sales sustaining a pick-up momentum, and the recovery of promotional and commercial activities. Looking towards the long term, there is still potential for growth in the wine industry. China is currently the fifth largest wine-consuming nation globally and the largest wine-consuming nation in the Asia. However, due to the per capita consumption of Chinese wine still being significantly lower than the world average consumption, there is room for growth in the consumption of Chinese wine. As the demand for alcohol diversifies and we see changes in its mode of consumption, as well as an increase in health-consciousness of the public, consumers' demands for wine will no longer be restricted to formal occasions such as business gatherings. Wine consumption in an informal context, such as at food and beverage venues and leisure and entertainment venues, will become more common. As wine culture is slowly being nurtured across the country, there is room for steady long-term growth in consumption.

http://www.stats.gov.cn/tjsj/zxfb/202010/t20201020\_1794939.html

http://www.stats.gov.cn/tjsj/zxfb/202010/t20201019\_1794598.html

<sup>&</sup>lt;sup>3</sup> https://www.winesinfo.com/html/2020/10/12-83784.html

2021 is the first year of the "14th Five-Year Plan". The Chinese government plans to promote the balanced development among regions and the new-type urbanization, allowing corporates neighbouring regions with similar products to achieve healthy competition. It is beneficial to the difference between wine products and increases core competitiveness. CADA issued the "14th Five-Year Development Guide for the Chinese Alcohol Beverage Industry" (《中國酒業「十四五|發展指導意見》), which suggested fostering the blending of wine types and wine-making. enhancing the financial credits support for the wine industry, establishing complete agricultural loan risk transferring and compensation mechanism, enhancing the loan support for domestic leading wine corporates and promoting the development of the Chinese wine industry. Additionally, in the fourth quarter of 2019, CADA implemented two group standards, "Wine Grapes" and "Oak Barrels", to unify standards in China for wine-making techniques and testing parameters, and provide clear standards for evaluation based on wine quality and the use of raw materials. At the same time, at CADA's Annual National Wine Tasting Convention, the association released "Standard Wine-Producing Regions" in an attempt to clearly define standard wine-producing regions in China, and stimulate the healthy development of the Chinese wine industry. Many small and medium-sized businesses were forced to withdraw from the market due to not meeting these standards. "Helan Mountains' Eastern Base Wine Technology Standard System"(《賀蘭山東麓葡萄酒技術標準體系》) local standard was also published in 2020. It was the first technology standard system built in the full industry chain focusing on the protection of regional signature products in the domestic wine field. It leads the industry towards a new direction. In recent years, the wine industry has mainly standardised the deluxe wine market by adopting the "Deluxe Wine" (《年份酒》) group standard, establishing a China Wine Rating System, and commencing investigations of anti-dumping and anti-subsidies against imported wine. It in turn maintains the order of fair trade, unleashes the potential of domestic demand for wine and results in a positive impact on the domestic wine industry. Large-scale businesses, especially the wine grape cultivators, strive to adapt by integrating high-quality wine production, logistics, and sales. The above policies will benefit the businesses that are able to adapt and bring about new business opportunities for the Group.

In terms of financial performance, the Group recorded a 10.6% decrease in gross profit for the year of 2020, mainly because sales activities were brought to a standstill under the COVID-19 pandemic, which led to a decline in wine sales in the first quarter. The significant decline in the number of people gathering for meals domestically and sharp drop in wine consumption during the outbreak has negatively affected the short-term business of the Group. With the pandemic gradually under control, the sales condition of wine has meet a positive turn. Leveraging on the proactive sales strategies of the Group, the sales results of the Group improved in the second half of the year. The Group is still actively exploring different ways to expand its market and distribution channels. At the end of last year. the Group entered into cooperation agreements with several offline distributors to increase distribution channels. Currently, the Group also continues to actively seek cooperation with offline distributors in Shanxi region in order to spread sales risks. The gross profit margin and net profit margin in the second half of the year improved as the pandemic is gradually under control, which resulted in outstanding performance in the industry. In the mid to long term, the management plans to continue expanding our market coverage by increasing the number of distribution channels. In response to market changes, the Group will actively expand diversified sales channels and focus on the brand advertisement to enhance our market awareness. In the meantime, the Group will increase the values of products and establish clear market position, allowing us and more consumers to interact better and boost the effort of promoting our products.

The Group completed an acquisition of the entire equity interest in Maxco Asia Limited ("Maxco Asia") on 12 August 2019. Maxco Asia owns Fujian Dexi Wine Company Limited, which was established in China and mainly produces whiskey and gin in Fujian Province, China. The preliminary process of the construction of the production plant was delayed at the beginning of the year due to the negative impacts of the pandemic, and we are still in the process of preparing for construction. The preliminary production of a gin sample was completed according to schedule in 2020 and we will try our best to launch gin products in 2021. The management believes that the Group will be able to continue benefiting from its existing sales network and extensive experience in brewing alcoholic beverages. It is expected that the acquisition will have a synergetic effect on the Group's wine business and lay a foundation for the Group's entering into of the spirits industry, leading the wine business into a diversified and sustainable development.

Looking forward in 2021, we believe that with the birth of COVID-19 vaccine, as well as advanced medical inspection, the pandemic will fade out gradually and the overall domestic economy will go back to normal, bringing considerable growth to the sales volume of the Group. The Group will continue to focus on improving the product quality and consumer satisfaction of its products, maintaining the positive status of the Group's wine brand. Looking forward to the future, the Group will actively establish sales channels and produce unique high-quality wine products so as to give full play to its competitive advantages and excel in the industry. The Group will also expand and diversify its businesses in order to spread risk and create value, as well as bring sustainable return for its shareholders.

#### Revenue

Our revenue decreased by RMB12.5 million or 17.2% from RMB72.7 million for the financial year ended 31 December 2019 ("FY2019") to RMB60.2 million for the financial year ended 31 December 2020 ("FY2020"). We sold 780,000 bottles in FY2020 as compared to 1,097,000 bottles in FY2019. The average selling price increased from RMB66.3 in FY2019 to RMB77.2 in FY2020 due to the increase in proportion of sales of our high-end level wine which has higher selling prices.

The table below sets out the sales analysis by distribution channels:

	FY2020 RMB'M	FY2019 RMB'M
Distributors	51.8	62.2
Online	4.8	5.0
Retail	3.6	5.5
Total	60.2	72.7

The table below sets out the sales analysis by categories of products:

	FY2020 RMB'M	FY2019 RMB'M
High-end level	40.1	46.9
Entry level	20.1	25.8
Total	60.2	72.7

#### **Cost of sales**

Our cost of sales decreased by RMB9.1 million or 22.3% from RMB40.8 million for FY2019 to RMB31.7 million for FY2020, primarily due to the decrease in sales during FY2020.

#### **Gross profit and gross profit margin**

Our overall gross profit decreased by RMB3.4 million or 10.6% from RMB31.9 million for FY2019 to RMB28.5 million for FY2020 due to the decrease in sales as aforementioned. Our overall gross profit margin increased slightly from 43.9% for FY2019 to 47.4% for FY2020, mainly due to the increase in proportion of sales of our high-end level wine which has higher gross profit margin.

#### Other income and gains, net

Other net income and gains increased by RMB0.4 million or 23.5% from RMB2.0 million for FY2019 to RMB2.4 million for FY2020, mainly due to the government grant received in the amount of RMB0.6 million for our whisky and gin production business during FY2020.

#### Selling and distribution expenses

Selling and distribution expenses increased by RMB3.3 million or 68.5% from RMB4.8 million for FY2019 to RMB8.1 million for FY2020, mainly due to the increase in promotion and marketing expenses following the change in our distribution strategy in the Shanxi Province.

#### **Administrative expenses**

Administrative expenses decreased by RMB3.8 million or 15.5% from RMB24.5 million for FY2019 to RMB20.7 million for FY2020 due to (i) the decrease in staff costs due to the absence of shared-based payments made as remuneration to certain management personnel amounting to RMB2.7 million for FY2019.

#### Finance costs, net

No finance cost was incurred for FY2020 and FY2019 in relation to borrowings of the Group. RMB126,000 was recorded as our finance costs arising from the unwinding of the discount of the lease liabilities (FY2019: RMB92,000).

#### Income tax expense

Income tax expense decreased by RMB1.9 million or 44.4% from RMB4.4 million for FY2019 to RMB2.4 million for FY2020 due to the decrease in profit before tax in our PRC subsidiaries. Analysis of effective tax rate by jurisdiction is set out in Note 9 to the financial statements in this annual report.

#### Profit for the year

As a result of the foregoing, we recorded a loss for the year of RMB0.6 million in FY2020 as compared to a profit for the year of RMB30,000 for FY2019.

#### Liquidity, financial and capital resources

Our principal liquidity and capital requirements primarily relate to our capital investment in the acquisition of raw materials for wine production, other costs and expenses related to our business operation and the capital investment in our new whisky and gin production business. As at 31 December 2020, the carrying amount of the Group's bank and cash balances was RMB90.8 million, representing a decrease of 3.1% as compared with that of RMB93.7 million as at 31 December 2019. As at 31 December 2020, the Group's bank and cash balances include RMB76.7 million and US\$2.1 million, some insignificant amounts of HKD and EUR (31 December 2019: RMB72.0 million, US\$3.1 million, and some insignificant amounts of HKD and EUR).

#### **Gearing ratio**

The Group's gearing ratio is measured by total external borrowings divided by total equity. The gearing ratio of the Group as at 31 December 2020 was nil (31 December 2019: nil) as the Group does not have any external borrowings.

#### **Treasury policies**

The Group has adopted a prudent financial management approach towards its treasury policies to ensure the liquidity requirements from daily operation as well as capital expenditures are met. The Board closely monitors the Group's liquidity positions, while surplus cash may be invested appropriately with the consideration of the credit risks, liquidity risks and market risks of the financial instruments.

#### Foreign exchange risk

The business of the Group is primarily in Mainland China where most of the transactions are denominated in RMB, therefore the individual companies within the Group have minimal exposures of foreign exchange risk to its functional currency. Given that the presentation currency of the Group's consolidated financial positions is also RMB, the exchange gain or loss arising from currency translation is also insignificant. For the Group's subsidiaries outside Mainland China, transactions, including the Group's financing activities, may be denominated in Hong Kong Dollars or United States Dollars, and therefore are exposed to foreign exchange risks. The Group does not have a foreign currency hedging policy and does not use any financial instruments for hedging purposes. The Board monitors the Group's foreign currency exposures closely and may take appropriate measures to minimise the foreign currency risk exposures accordingly.

#### **Principal risk to the Group**

A discussion on the principal risks and uncertainties faced by the Group, together with the Group's internal control, is set out on pages 33 to 36 of this annual report. The financial risks are covered in Note 33 to the financial statements in this annual report. A more comprehensive analysis of the Group's risk factors is set out on pages 34 to 58 of the prospectus of the Company dated 12 June 2018 (the "Prospectus").

#### **Contingent liabilities**

As at 31 December 2020, the Group had no contingent liabilities (31 December 2019: Nil).

#### Pledge of assets

As at 31 December 2020, the Group did not have any assets pledged for credit facilities (31 December 2019: Nil).

#### **Employee and remuneration policies**

As at 31 December 2020, the Group had, including Directors, 129 employees (31 December 2019: 148 employees). Staff costs, including Directors' emoluments, amounted to RMB13.3 million for FY2020 (FY2019: RMB13.8 million). The remuneration policies for our Directors and employees are based on their experience, level of responsibility and general market conditions, and is reviewed and adjusted on an annual basis. The Company has adopted a share option scheme for the purpose of providing incentives and rewards to eligible members of the scheme. Each of our newly recruited employees are required to attend training courses.

#### **Comparison of Business Objectives with Actual Business Progress**

The following is a comparison of the Group's business objectives as set out in the Prospectus with the Group's actual business progress up to 31 December 2020 respectively:

Business objectives from 1 January 2020 to 31 December 2020 as set out in the Prospectus

Actual business progress up to 31 December 2020

# (1) To increase our brand awareness and sales by collaborating with selected distributors

• We intend to use approximately 4.5% of the net proceeds, or approximately RMB1.5 million, to increase marketing and promotion efforts in, among others, (i) marketing events conducted with media, such as wine pairing dinners; (ii) web and mobile social media blogs and marketing campaigns; (iii) internet marketing campaigns; and (iv) marketing department administrative fees.

Due to the significant change in distribution strategies in Shanxi Province, we have invested extra effort in our sales and marketing activities in the second half of FY2020 when the severity of COVID-19 pandemic was reduced. In particular, we have organized vineyard tours, wine appreciation events as well as distributing gifts and souvenirs to our customers for brand building purposes. It is considered that the drop in sales was improved as a result of the marketing efforts, and our sales in the second half of FY2020 had caught up significantly to RMB40.6 million (second half of FY2019: RMB43.2 million).

#### (2) To increase wine-making capacity

- We intend to use approximately 15.2%
   of the net proceeds, or approximately
   RMB5.0 million, to construct the
   second phase of our Ningxia Winery,
   namely, the construction of the
   winery, including completing the
   greenery and landscaping.
- We intend to use approximately 8.1%
   of the net proceeds, or approximately
   RMB2.7 million for the initial
   production costs of the first phase
   of our Ningxia Winery, including the
   purchase of raw materials and utility
   expenses.

After due consideration by the management, it is considered that the investment in increasing the wine-making capacity may no longer be the best strategy for the Group. As mentioned in the announcement regarding the change in use of proceeds dated 4 September 2020, we intended to reallocate the part of the Net Proceeds to the construction of a distillery facility for the production of whisky and gin in Fujian Province. As of 31 December 2020, the Group has invested RMB7.6 million in the construction of factory and acquisition of production equipment.

#### Issue of Shares and use of proceeds from initial public offering

The shares of the Company were listed on the GEM of the Stock Exchange (the "Listing") on 27 June 2018 (the "Listing Date") with a total of 200,000,000 Shares issued at HK\$0.35 each by way of public offer and placing (the "Share Offer"), raising net proceeds (the "Net Proceeds") of an estimated amount of approximately HK\$40.6 million (equivalent to RMB33.1 million) after deducting underwriting commissions and all related expenses.

The following table sets forth the status of the use of proceeds from the Listing Date up to 31 December 2020:

	Original allocation of Net proceeds as stated in the Prospectus as at 31 December 2020	Actual use of Net Proceeds as at 4 September 2020 RMB'000	Unutilised Net Proceeds as at 4 September 2020 RMB'000	Revised allocation of unutilised Net Proceeds as at 4 September 2020 (Note 1) RMB'000	Actual use of Net Proceeds from 4 September to 31 December 2020 RMB'000	Unutilized Net Proceeds as at 31 December 2020 RMB'000	Expected timeline of application of the unutilised Net Proceeds (Note 2)
Second phase construction of	15,000	_	15,000	_	_	_	_
the Ningxia Winery	10,000		10,000				
Purchase of plants and equipment for the second phase of the Ningxia Winery	6,800	-	6,800	-	-	-	-
Initial production costs of the first phase of the Ningxia Winery	6,700	5,000	1,700	1,700	1,700	-	-
Sales and marketing expenses	3,000	2,250	750	750	750	-	-
General working capital	1,598	1,198	400	400	400	-	-
Construction of the Distillery Facility (defined in Note (1) below)	-	-	-	21,800	7,545	14,255	By 31 December 2022 (Note 3)
	33,098	8,448	24,650	24,650	10,395	14,255	

#### Notes:

- (1) As mentioned in the announcement regarding the change in use of proceeds dated 4 September 2020 (the "Announcement"), the Board resolved to change the use of the unutilised Net Proceeds and reallocate the part of the unutilised Net Proceeds to the construction of a distillery facility for the production of whisky and gin in Fujian Province (the "Distillery Facility"). For details, please refer to the Announcement.
- (2) The expected timeline of application of the unutilized Net Proceeds is based on the best estimation of the future market conditions made by the Group. It will be subject to change based on the current and future development of the Group's business and the market conditions.
- (3) The expected timeline of application of the unutilised net of proceeds is extended from the fourth quarter of 2021 to 31 December 2022 mainly because of the postponed construction of the Distillery Facility as a result of a delay in obtaining approval from authorities due to further modifications of construction plans based on review and feedback of authorities.

#### **Impact of COVID-19**

Amidst the pandemic of COVID-19, the management has been closely monitoring the Group's cash flow to ensure the sufficiency of its short-term liquidity by focusing on improving the Group's sales performance and optimising its operating expenditures. As at the date of this report, the management does not foresee any material liquidity issues for the Group and considered that the Group has sufficient funds to continue its normal operations in the foreseeable future, but will continue to evaluate various measures to preserve cash and enhance the Group's liquidity position as necessary.

#### Future plans for material investments and capital assets

Save as disclosed in the Prospectus and the potential investments in the whisky and gin production business as aforementioned, the Group does not have other plans for material investments and capital assets.

#### Significant investments, material acquisition and disposals

Save as disclosed in this report, the Group did not have any significant investments, material acquisitions or disposal of assets, subsidiaries, associates or joint ventures during FY2020.

#### **EXECUTIVE DIRECTORS**

Ms. Judy Chan ("Ms. Chan"), formerly known as Judy Leissner, aged 43, was appointed as an executive Director on 14 February 2012 and the Chairlady of the Board and chief executive officer of the Company (the "Chief Executive Officer") on 24 July 2017. She is the Chairlady of the Nomination Committee of the Company. She first joined the Group in June 2002 as a director of Shanxi Grace Vineyard Co. Ltd.\* (山西怡園酒莊有限公司) ("Shanxi Grace Vineyard"). She is primarily responsible for overseeing the general management and business development and formulates the business strategies and policies for the business management and operations of the Group.

Ms. Chan has over 18 years of experience in the wine making industry. Prior to joining the Group, from March 2000 to November 2001, Ms. Chan worked as an analyst at Goldman Sachs (Asia) L.L.C., in Hong Kong. Ms. Chan has been an independent non-executive director of Sing Tao News Corporation Limited (SEHK: 1105) (principally engaged in media operations) since June 2013. She has been an independent non-executive director and a member of the remuneration committee of Memories Group Limited (SGX: 1H4) (principally engaged in tourism businesses in Myanmar) since December 2017.

Ms. Chan graduated from the University of Michigan in the United States with a bachelor's degree in psychology, women's studies and organisational studies in December 1999. Ms. Chan was named as one of the "2014 Most Innovative Women in Food and Drink" by Fortune magazine and Food & Wine magazine in September 2014. She was also named as one of the "Future Women in the Mix in Asia: 12 to Watch" by Forbes Asia in March 2013. She was named as one of the 50 most important people in "The Decanter Power List 2013" published by the Decanter in July 2013 and a "Young Global Leader" by the World Economic Forum in March 2013. Ms. Chan was also awarded "Asia Wine Personality of the Year 2012" by The Drink Business magazine and the Institute & Masters of Wine in 2012. She was named as one of "China's 25 Most Influential Businesswomen" by Fortune China magazine in November 2012 and one of the "50 Most Influential Women in the Wine Industry" by The Drink Business magazine in December 2012. Ms. Chan was also awarded "Entrepreneur of the Year China 2010" under the category of Hong Kong/Macau Region Emerging Entrepreneur of the Year by Ernst & Young in 2010. Ms. Chan has been a member of the Second Session of the Chinese People's Political Consultative Conference of Jinzhong County (中國人民政治協商會議第二屆 晉中市委員會委員), a member of the Chinese People's Political Consultative Conference of Shanxi Province (中國人 民政治協商會議山西省委員會委員) and a member of the 11th Session of the Chinese People's Political Consultative Conference of Shanxi Province (中國人民政治協商會議第十一屆山西省委員會委員) since May 2005, February 2008 and January 2013, respectively. She was appointed as a member of the Ninth Session of the Shanxi Qiaolian (山西 僑聯第九屆委員) on March 2013 and an executive director of the Fifth Session of the Shanxi Overseas Friendship Association (山西海外聯誼會第五屆常務理事) since December 2012. Ms. Chan has also been a director of the Seventh Session of the board of trustees of Huagiao University (華僑大學第七屆董事會董事) since November 2014 and an honorary chairlady of the First Session of the Huagiao University Youth Federation (華僑大學青年聯合會第一 屆名譽主席) since October 2013.

Ms. Chan is the daughter of Ms. Wong Shu Ying ("Ms. Wong"), the substantial shareholder of the Company (the "Substantial Shareholder"), and is the sister-in-law of Ms. Hou Tan Tan Danielle, the non-executive Director.

\* for identification purpose only

Mr. Fan Chi Chiu ("Mr. Fan"), aged 35, first joined the Group and was appointed as an executive Director on 24 July 2017. He is primarily responsible for overseeing the financial management and strategies, compliance and investor relations of the Group.

Mr. Fan has over 12 years of working experience in the auditing and financial management industry. Mr. Fan has worked at ELL Environmental Holdings Limited ("ELL") (principally engaged in the provision of waste water services in the PRC) (SEHK: 1395) since April 2015, with his current position as chief financial officer, where he is primarily responsible for overseeing the financial management and the company's compliance with laws and regulations in Hong Kong. Mr. Fan has been acting as an independent non-executive director of Shinelong Automotive Lightweight Application Limited (SEHK: 1930) and Hevol Services Group Co., Limited (SEHK: 6093) since June 2019. From April 2014 to March 2015, Mr. Fan was a finance director at Vantasia Holdings (H.K.) Limited (principally engaged in financial services business in the PRC) where he was primarily responsible for financial management, business strategic planning and investor relations. From July 2011 to February 2014, he worked as an analyst at Barclays Investment Bank. From October 2007 to June 2011, he worked at PricewaterhouseCoopers, with his last position as a senior associate.

Mr. Fan obtained his bachelor's degree in business administration, majoring in professional accountancy, from The Chinese University of Hong Kong in December 2007. Mr. Fan has been a member of the Hong Kong Institute of Certified Public Accountants since January 2011.

#### **NON-EXECUTIVE DIRECTORS**

**Ms. Hou Tan Tan Danielle ("Ms. Hou")**, aged 36, was appointed as a non-executive Director on 24 July 2017. She is the member of the Remuneration Committee of the Company. She is primarily responsible for advising the Company on issues of strategy, policy, performance, accountability, resources, key appointments and standard of conduct.

From June 2016 to February 2020, Ms. Hou worked as the deputy art director of King Fook Holding Limited (SEHK: 280). From February 2015 to May 2016, she worked as a specialist trainee/cataloguer in the jewellery department of Sotheby's Hong Kong Limited. From July 2008 to August 2011, Ms. Hou worked as an analyst in the China investment banking department of Citigroup Global Markets Asia Limited.

Ms. Hou obtained her bachelor's degree in business administration from Abilene Christian University in the United States in May 2008.

Ms. Hou is the daughter-in-law of Ms. Wong, the Substantial Shareholder, and is the sister-in-law of Ms. Chan, the executive Director, Chairlady and Chief Executive Officer.

Mr. Chow Christer Ho ("Mr. Chow"), formerly known as Chow Ho, aged 47, was appointed as a non-executive Director on 24 July 2017. He is the members of the Audit Committee and Nomination Committee of the Company. He is responsible for advising the Company on issues of strategy, policy, performance, accountability, resources, key appointments and standard of conduct.

Mr. Chow has over 18 years of experience in the real estate development and investment industry. Currently, Mr. Chow is a senior managing director of LaSalle Investment Management, a member of the Jones Lang LaSalle Group (principally engaged in real estate investment management), where he is primarily responsible for advising and managing real estate investment portfolios of institutional investors. From 2007 to March 2012, he worked at Jones Lang LaSalle, with his last position as the head of corporate finance, Greater China, where he was primarily responsible for providing real estate investment advisory and consulting services. From January 2003 to 2007, Mr. Chow worked at Hong Kong Disneyland Management Limited with his last position as development manager, where he was primarily responsible for the master planning, infrastructure and development management of the Hong Kong Disneyland Resort.

Mr. Chow obtained his bachelor's degree in civil engineering and his master's degree in civil engineering from the University of California, Los Angeles (UCLA) in the United States in June 1995 and June 1996, respectively. He then obtained his master's degree in business administration from the Hong Kong University of Science and Technology in August 2002. Mr. Chow also serves on the MBA Alumni Advisory Board of the Hong Kong University of Science and Technology business school since 2011 and has been on the jury board of the MIPIM Asia Awards, an internationally renowned real estate competition, since 2015.

#### INDEPENDENT NON-EXECUTIVE DIRECTORS

Mr. Ho Kent Ching-tak ("Mr. Ho"), aged 40, was appointed as an independent non-executive Director on 1 June 2018. He is the members of the Audit Committee and Nomination Committee of the Company. He is responsible for providing independent judgement on strategy, policy, performance, accountability, resources, key appointments and standard of conduct.

Mr. Ho was a non-executive director from May 2010 to February 2014 and has been acting as an executive director of Sing Tao News Corporation Limited (SEHK: 1105) since February 2014 where he is primarily responsible for the development of digital media and related business in Hong Kong, North America, Australia, Europe and the PRC.

Mr. Ho has over ten years of experience in media business development. He is also experienced in wealth management and investments focusing on high-tech industries since 2015. In May 2015, Mr. Ho founded Spectrum 28, a venture capital firm based in Silicon Valley, where he has been a managing partner since June 2015.

Mr. Ho obtained his bachelor's degree in economics and a certificate in the markets and management programme from Duke University in the United States in May 2003. He then obtained a master's degree in business administration from Stanford Graduate School of Business in the United States in June 2009. Mr. Ho has also been a member of the board of directors of the Hong Kong Science and Technology Parks Corporation since July 2017, a member of the Hong Kong Trade Development Council's Innovation and Technology Advisory Committee since April 2017 and was conferred the title of Honorary Trustee of Peking University in December 2016.

Mr. Lim Leung Yau Edwin ("Mr. Lim"), aged 58, was appointed as an independent non-executive Director on 1 June 2018. He is the chairman of the Audit Committee and the member of the Remuneration Committee and the Nomination Committee of the Company. He is responsible for providing independent judgement on strategy, policy, performance, accountability, resources, key appointments and standard of conduct.

Mr. Lim has over 35 years of experience in the finance and banking industry. Currently, he is the Market Head of China and Taiwan at HSBC Private Banking since October 2018. From July 2016 to October 2018, he worked at Credit Suisse AG Hong Kong branch, with his last position as a managing director and the market group head. From June 2011 to July 2016, Mr. Lim worked at J.P. Morgan Private Bank, with his last position as a managing director and the head of private wealth management, Northeast Asia, where he was primarily responsible for leading and supervising his team and delivering investment, wealth and capital advisory services to high net worth clients in the North East Asia region. From August 2006 to June 2011, he worked at DBS Bank (Hong Kong) Limited, with his last position as head of North Asia, private banking and wealth management, where he was primarily responsible for providing wealth management advisory services to high net worth individuals in the region. Prior to that, from 1986 to 2006, Mr. Lim had worked at various banks including Credit Suisse, Citibank, N.A. and Barclays Bank Plc.

Mr. Lim obtained his bachelor's degree in business administration, majoring in finance, from The Chinese University of Hong Kong in July 1986. Mr. Lim has been certified as a private wealth professional by the Private Wealth Management Association Limited since March 2016.

**Mr. Alec Peter Tracy ("Mr. Tracy")**, aged 55, was appointed as an independent non-executive Director on 1 June 2018. He is the chairman of the Remuneration Committee of the Company and the member of the Nomination Committee of the Company. He is responsible for providing independent judgement on strategy, policy, performance, accountability, resources, key appointments and standard of conduct.

Mr. Tracy has over 24 years of experience in the legal industry. Currently, Mr. Tracy is the Chief Operating Officer and General Counsel of Admiralty Harbour Financial Group Limited (principally engaged in asset management, capital markets and advisory and securities trading). Prior to this, Mr. Tracy was a counsel at Ascent Capital Advisors Limited (principally engaged in growth capital, middle market buyout and special situation investments) from January 2017 to December 2017, where he was primarily responsible for advising on legal matters and assisting with the making and monitoring of private equity investments. From September 1994 to June 2016, he practiced law with Skadden, Arps, Slate, Meagher & Flom LLP and its affiliated law practices ("Skadden"), with his last position as a partner in Skadden's Hong Kong office. At Skadden, he advised companies, investment banks, financial sponsors and governmental entities on cross-border mergers and acquisitions, corporate finance transactions and general corporate matters.

Mr. Tracy obtained his bachelor's degree in East Asian studies from Princeton University in the United States in June 1989. He then obtained a juris doctor degree from New York University in the United States in December 1994. Mr. Tracy was admitted to the New York State bar in August 1995 and as a solicitor of Hong Kong in June 2004.

#### **SENIOR MANAGEMENT**

Mr. Lee Yean Yean (李衍園) ("Mr. Lee"), aged 39, first joined the Group in September 2006 and has been our production and technical director since November 2009. He is primarily responsible for overseeing the management of the cultivation bases, production and logistics departments of our Group. Mr. Lee has over eleven years of experience in the wine making industry. In September 2006, Mr. Lee first joined Shanxi Grace Vineyard as a winemaker assistant, and he was also a vineyard assistant and cellar hand. Prior to joining the Group, from July 2005 to July 2006, he was a northern region sales executive at Sony (Malaysia) Sdn. Bhd. From July 2004 to June 2005, he served as a northern region sales executive and wine buyer at Harrisons Wine of Harrisons Holdings (Malaysia) BHD, responsible for setting up a branch company in the northern region of Malaysia, sourcing new wine and managing the wine list. From May 2003 to June 2004, he was a sales executive at Denise Wine Shop (Malaysia) Sdn. Bhd.

Mr. Lee obtained a higher diploma in hotel and tourism management and a higher diploma in hotel and catering management from Kolej Damansara Utama in Malaysia in October 2002.

Mr. Wang Tairan (王泰然) ("Mr. Wang"), aged 39, first joined the Group in December 2007, and has been our deputy manager for production and quality control since February 2011. He is primarily responsible for overseeing the daily operation of Shanxi Vineyard and Ningxia Vineyard.

Mr. Wang was the manager of the production department of Shanxi Grace Vineyard from April 2009 to January 2011, mainly responsible for overseeing the production department and executing the production plannings. He was the vice manager of the same department from January 2009 to March 2009, mainly responsible for assisting the manager in supervising the production staff and production plants. From December 2007 to December 2008, he served as an assistant to the manager of the same department, mainly responsible for sourcing ancillary materials for production of our wine products.

Prior to joining the Group, from August 2006 to May 2007 and from July 2005 to July 2006, Mr. Wang worked as a volunteer in the Bureau of Health of the Shuanghu County of the Tibet Autonomous Region (西藏自治區雙湖特別區 衞生局) and in the Bureau of Husbandry of the Nagqu Prefecture of the Tibet Autonomous Region (西藏自治區那曲縣組織部、畜牧局) as part of the College Students to the West Voluntary Scheme (大學生志願服務西部計劃) where he was primarily responsible for assisting in the office staff on the basic operations of the departments.

Mr. Wang obtained his bachelor's degree in rural regional development from Renmin University of China (中國人民大學) in the PRC in July 2005.

#### **COMPLIANCE OFFICER**

Mr. Fan is the compliance officer of the Company. His biographical details are set out in section headed "Directors and Senior Management" in this report.

#### **COMPANY SECRETARY**

Mr. Chiu Ming King (趙明璟) ("Mr. Chiu"), aged 44, was appointed as the company secretary of the Company (the "Company Secretary") on 24 July 2017. He has worked at Vistra Corporate Services (HK) Limited since June 2012, with his current position as executive director of corporate services. Mr. Chiu has over 16 years of experience in the company secretarial field and has held various positions, including associate director of corporate services, in various corporate secretarial companies.

Mr. Chiu obtained his bachelor's degree of arts from the University of Toronto in Canada in June 1999 and received his master's degree of arts in professional accounting and information systems from the City University of Hong Kong in November 2003. He has been an associate member of The Chartered Governance Institute in United Kingdom and the Hong Kong Institute of Chartered Secretaries ("HKICS") since 2003 and became a fellow member of the HKICS since September 2015. He does not act as our full-time employee but he has been appointed as the Company Secretary pursuant to our engagement of an external company secretarial services provider, Vistra Corporate Services (HK) Limited.

#### **CORPORATE GOVERNANCE PRACTICES**

The Company is committed to maintaining high standards of corporate governance to safeguard the interests of the shareholders of the Company and enhance its corporate value. The Company has adopted with all the applicable provisions of the Corporate Governance Code (the "CG Code") as set out in Appendix 15 of the GEM Listing Rules.

Except as expressly described below, the Company complied with all applicable code provisions set out in the CG Code throughout the year ended 31 December 2020 (the "Year").

#### **Chairman and Chief Executive**

Under code provision A.2.1 of the CG Code, the roles of chairman and chief executive officer should be separate and should not be performed by the same individual. Ms. Judy Chan holds both positions in the Company. Ms. Judy Chan has been primarily responsible for overseeing the Group's general management and business development and for formulating business strategies and policies for our business management and operations since she joined the Group in 2002. Taking into account the continuation of management and the implementation of the Group's business strategies, the Directors (including our independent non-executive Directors) consider it is most suitable for Ms. Judy Chan to hold both the positions of Chief Executive Officer and the Chairlady of the Board.

Therefore, the Board considers that the deviation from code provision A.2.1 of the CG Code is appropriate in such circumstances and the existing arrangements are beneficial and in the interests of the Company and its shareholders as a whole.

#### **Composition of Nomination Committee of the Company**

Under code provision A.5.1 of the CG Code, the nomination committee of an issuer should comprise a majority of independent non-executive Directors. For the period from 1 January 2020 to 19 March 2020, the nomination committee of the Company (the "Nomination Committee") comprised Ms. Judy Chan (chairlady), an executive Director, Mr. Chow Christer Ho, a non-executive Director and Mr. Ho Kent Ching-tak, an independent non-executive Director. As a result, the Nomination Committee did not comprise a majority of independent non-executive Directors.

As at the date of this annual report, the Company has re-complied with code provision A.5.1 of the CG Code following the appointment of Mr. Lim Leung Yau Edwin and Mr. Alec Peter Tracy as members of the Nomination Committee effective on 20 March 2020.

#### **DIRECTORS' SECURITIES TRANSACTIONS**

The Company has adopted a code of conduct regarding securities transactions (the "Model Code") by the Directors on terms no less exacting than the required standard of dealings set out in Rules 5.48 to 5.67 of the GEM Listing Rules. The Company has confirmed that, having made specific enquiry of all the Directors, all Directors have complied with the Model Code during the Year.

Pursuant to Rule 5.66 of the GEM Listing Rules, the Directors have also requested any employee of the Company or director or employee of a subsidiary of the Company who, because of his/her office or employment in the Company or a subsidiary, is likely to possess inside information in relation to the securities of the Company, not to deal in securities of the Company when he/she would be prohibited from dealing by the Model Code as if he/she was a Director

#### THE BOARD

#### Composition

As at the date of this annual report, the composition of the Board is as follows:

#### **Executive Directors**

Ms. Judy Chan (Chairlady and Chief Executive Officer)
Mr. Fan Chi Chiu

#### **Non-executive Directors**

Ms. Hou Tan Tan Danielle Mr. Chow Christer Ho

#### **Independent non-executive Directors**

Mr. Ho Kent Ching-tak Mr. Lim Leung Yau Edwin Mr. Alec Peter Tracy

In compliance with Rules 5.05A, 5.05(1) and (2) of the GEM Listing Rules, the Company has appointed three independent non-executive Directors representing more than one-third of the Board and at least one of whom has appropriate professional qualifications, or accounting or related financial management expertise. The Company has received from each independent non-executive Director an annual confirmation of his independence, and the Company considers such Directors to be independent in accordance with the various guidelines set out in Rule 5.09 of the GEM Listing Rules.

Among members of the Board, Ms. Judy Chan, the executive Director, Chairlady of the Board and Chief Executive Director, is the daughter of Ms. Wong, the Substantial Shareholder, and is the sister-in-law of Ms. Hou, the non-executive Director, who is also the daughter-in-law of Ms. Wong. Save as disclosed herein, to the best of knowledge of the Company, there are no financial, business, family or other material or relevant relationships among members of the Board. With the various experience of the Directors and the nature of the Group's business, the Board considers that the Directors have a balance of skills and experience for the business of the Group.

#### Responsibilities

The Board is responsible for the overall leadership of the Group, oversees the Group's strategic decisions and monitors business and performance. The Board has delegated the authority and responsibility for day-to-day management and operation of the Group to the senior management of the Group. To oversee particular aspects of the Company's affairs, the Board has established three Board Committees including the Audit Committee, the Remuneration Committee and the Nomination Committee. The Board has delegated to the Board Committees responsibilities as set out in their respective terms of reference. All Board Committees are provided with sufficient resources to perform their duties.

All Directors recognise the importance of good corporate governance in management and internal procedures so as to achieve effective accountability and to enable our Shareholders to evaluate how the principles of the CG Code have been applied. All Directors shall ensure that they carry out duties in good faith, in compliance with applicable laws and regulations, and in the interests of the Company and its shareholders at all times.

#### **Directors' and Officers' Liabilities Insurance**

The Company has arranged appropriate insurance cover for Directors' and officers' liabilities in respect of legal actions against Directors, officers and senior management of the Company arising out of corporate activities.

#### **Appointment, Re-election and Removal of Directors**

Each of the executive Directors, non-executive Directors and independent non-executive Directors of the Company has entered into a service contract or letter of appointment with the Company for a specific term. The non-executive Directors and independent non-executive Directors have been initially appointed for a term of three years and automatically extended for successive term of one year upon the expiry of the current term unless and until it is terminated by either the Company or such Director. The term of appointment of each Director is subject to retirement by rotation and re-election at annual general meeting in accordance with the Articles of Association of the Company (the "Articles") and the GEM Listing Rules.

Pursuant to the Articles, one-third of all Directors (whether executive or non-executive) shall retire from office by rotation provided that every Director shall be subject to retirement by rotation and re-election at each annual general meeting at least once every three years.

The Articles provide that any Director appointed by the Board to fill a casual vacancy in the Board shall hold office only until the first general meeting of the Company or as an addition to the existing Board, shall hold office only until the next following annual general meeting of the Company after his/her appointment and shall then be eligible for re-election.

The Company may, in accordance with the Articles, by ordinary resolution remove any Director before the expiration of his/her term of office notwithstanding anything to the contrary in the Articles or in any agreement between the Company and such Director.

#### **Board Diversity Policy**

Pursuant to the code provision A.5.6 of the CG Code, the nomination committee (or the board) shall have a policy concerning diversity of board members and shall disclose the policy on diversity or a summary of the policy in the corporate governance report. The policy specifies that in designing the composition the Board, Board diversity shall be considered from a number of aspects, including but not limited to gender, age, cultural and educational background, ethnicity, professional experience, skills, knowledge and length of service. All Board appointments will be based on meritocracy, and candidates will be considered against objective criteria, having due regard for the benefits of diversity on the Board.

The composition of the Board will be disclosed in the Corporate Governance Report every year and the Nomination Committee will supervise the implementation of this policy. The Nomination Committee will review the effectiveness of this policy, as appropriate, discuss any revisions that may be required, and recommend any such revisions to the Board for consideration and approval.

As at the date of this annual report, the diversity of the Board is illustrated as below. Further details on the biographies and experience of the Directors are set out on page 15 to page 18 of this annual report.

	Gender		
Name of Director		Female	Male
Ms. Judy Chan		$\sqrt{}$	
Mr. Fan Chi Chiu			$\sqrt{}$
Ms. Hou Tan Tan Danielle		$\checkmark$	
Mr. Chow Christer Ho			$\sqrt{}$
Mr. Ho Kent Ching-tak			$\sqrt{}$
Mr. Lim Leung Yau Edwin			$\sqrt{}$
Mr. Alec Peter Tracy			$\sqrt{}$
		Age Group	
		Age Group	
Name of Director	30 to 39	Age Group 40 to 49	50 to 59
Name of Director		_	50 to 59
Name of Director  Ms. Judy Chan		_	50 to 59
Ms. Judy Chan Mr. Fan Chi Chiu		40 to 49	50 to 59
Ms. Judy Chan Mr. Fan Chi Chiu Ms. Hou Tan Tan Danielle	30 to 39	40 to 49	50 to 59
Ms. Judy Chan Mr. Fan Chi Chiu Ms. Hou Tan Tan Danielle Mr. Chow Christer Ho	30 to 39	40 to 49	50 to 59
Ms. Judy Chan Mr. Fan Chi Chiu Ms. Hou Tan Tan Danielle Mr. Chow Christer Ho Mr. Ho Kent Ching-tak	30 to 39	40 to 49	50 to 59
Ms. Judy Chan Mr. Fan Chi Chiu Ms. Hou Tan Tan Danielle Mr. Chow Christer Ho	30 to 39	40 to 49	50 to 59

		P	rofessional Ex	perience	
	Fin	iance/	Media		
Name of Director	Acco	unting	Industry	Law	Real Estate
	'	'			
Ms. Judy Chan		$\sqrt{}$			
Mr. Fan Chi Chiu		$\sqrt{}$			
Ms. Hou Tan Tan Danielle		$\sqrt{}$			
Mr. Chow Christer Ho		$\sqrt{}$			$\sqrt{}$
Mr. Ho Kent Ching-tak			$\sqrt{}$		
Mr. Lim Leung Yau Edwin		$\sqrt{}$			
Mr. Alec Peter Tracy				$\sqrt{}$	
		Edu	notion Booksey	aund	
Name of Director	Accountancy	Business	cation Backgro Law	Psychology	Others
Name of Director	Accountancy	Dusiness	Lavv	Faychology	Others
Ms. Judy Chan					
Mr. Fan Chi Chiu	$\sqrt{}$			·	
Ms. Hou Tan Tan Danielle	·	$\sqrt{}$			
Mr. Chow Christer Ho					$\sqrt{}$
Mr. Ho Kent Ching-tak					$\sqrt{}$
Mr. Lim Leung Yau Edwin		$\sqrt{}$			•
Mr. Alec Peter Tracy		$\sqrt{}$	$\sqrt{}$		$\sqrt{}$

The Nomination Committee has reviewed the membership, structure and composition of the Board, and is of the opinion that the structure of the Board is reasonable, and the experiences and skills of the Directors in various aspects and fields can enable the Company to maintain high standard of operation.

#### **Continuous Professional Development**

According to the code provision A.6.5 of the CG Code, all Directors shall participate in continuous professional development ("CPD") to develop and refresh their knowledge and skills to ensure their contribution to the Board remains informed and relevant.

Pursuant to the code provision A.6.1 of the CG Code, each newly appointed Director should be provided with necessary induction and information to ensure that he/she has a proper understanding of the Company's operations and businesses as well as his/her responsibilities under relevant statues, laws, rules and regulations.

During the Year, the Directors were regularly briefed on the amendments to or updates on the relevant laws, rules and regulations.

All Directors, namely Ms. Judy Chan, Mr. Fan Chi Chiu, Ms. Hou Tan Tan Danielle, Mr. Chow Christer Ho, Mr. Chow Christer Ho, Mr. Ho Kent Ching-tak, Mr. Lim Leung Yau Edwin and Mr. Alec Peter Tracy, have been updated with the latest developments regarding the GEM Listing Rules and other applicable regulatory requirements to ensure compliance and enhance their awareness of good corporate governance practices. In addition, continuing briefing and professional development to Directors will be arranged whenever necessary.

The Directors are asked to submit their training record to the Company on an annual basis.

#### **BOARD COMMITTEE**

The Board has established three board committees, namely the Audit Committee, the Remuneration Committee and the Nomination Committee, which are sufficiently resourced to fulfil their roles and their terms of reference have been approved by the Board and are available on the Company's website (www.gracewine.com.hk) and the Stock Exchange's website (www.hkexnews.hk).

#### **Audit Committee**

The Audit Committee was established on 1 June 2018 with written terms of reference in compliance with Rule 5.28 of the GEM Listing Rules and paragraph C.3 of the CG Code as set out in Appendix 15 to the GEM Listing Rules. The Audit Committee comprises one non-executive Director, Mr. Chow Christer Ho, and two independent non-executive Directors, namely Mr. Ho Kent Ching-tak and Mr. Lim Leung Yau Edwin. Mr. Lim Leung Yau Edwin is the chairman of the Audit Committee.

The primary duties of the Audit Committee are mainly to make recommendations to the Board on the appointment and dismissal of the external auditor, review the financial statements and information, provide advice in respect of financial reporting and oversee the risk management and internal control procedures of the Company.

There were four meetings of the Audit Committee held during the Year, the attendance record of the committee members is set out in the section headed "Attendance Records of Meetings" below. The following is a summary of work performed by the Audit Committee during the Year:

- reviewed the quarterly, interim and annual financial statements, reports and results announcements for presentation to the Board for approval;
- reviewed the findings and recommendations of the external auditor; and
- monitored the Group's financial controls, internal control and risk systems.

#### **Remuneration Committee**

The Remuneration Committee was established on 1 June 2018 with written terms of reference in compliance with Rule 5.34 of the GEM Listing Rules and paragraph B.1 of the CG Code as set out in Appendix 15 to the GEM Listing Rules. The Remuneration Committee comprises one non-executive Director, Ms. Hou Tan Tan Danielle, and two independent non-executive Directors, namely Mr. Lim Leung Yau Edwin and Mr. Alec Peter Tracy. Mr. Alec Peter Tracy is the chairman of the Remuneration Committee.

The primary duties of our Remuneration Committee are to review and make recommendation to the Board on the remuneration package of our Directors and members of our senior management.

There was one meeting of the Remuneration Committee held during the Year, the attendance record of the committee members is set out in the section headed "Attendance Records of Meetings" below. The following is a summary of work performed by the Remuneration Committee during the Year:

- review and make recommendation to the Board regarding the fee of the Non-Executive Directors; and
- review and make recommendation to the Board regarding the fees of the Independent Non-Executive Directors

Details of the Directors' remuneration for the Year are set out in Note 7 to Financial Statements.

The remuneration of the senior management of the Group by band for the Year is set out below:

	Number of
Remuneration bands	senior management

HK\$1 to HK\$1,000,000

#### **Nomination Committee**

The Nomination Committee was established on 1 June 2018 with written terms of reference in compliance with paragraph A.5 of the CG code as set out in Appendix 15 to the GEM Listing Rules. The Nomination Committee comprises one executive Director, Ms. Judy Chan, one non-executive Director, Mr. Chow Christer Ho and three independent non-executive Directors, namely Mr. Ho Kent Ching-tak, Mr. Lim Leung Yau Edwin and Mr. Alec Peter Tracy. Ms. Judy Chan is the chairlady of the Nomination Committee.

The primary duties of the Nomination Committee are to review the structure, size and diversity (including the skills, knowledge and experience) of the Board and make recommendations to the Board on the appointment or re-appointment of the Directors and succession planning for Directors.

There was one meeting of the Nomination Committee held during the Year, the attendance record of the committee members is set out in the section headed "Attendance Records of Meetings" below. The following is a summary of work performed by the Nomination Committee during the Year:

- review the Board structure, size, composition and board diversity (including skills, knowledge and experience etc.);
- review the effectiveness of the related Board Diversity Policy and Directors' Nomination Policy;
- review the independence of independent non-executive directors; and
- review and consider the retirement and re-nomination of directors for re-election at the forthcoming annual general meeting of the Company (the "AGM").

#### **Corporate Governance Function**

The Board is responsible for developing, reviewing and monitoring the policies and practices on corporate governance and legal and regulatory compliance of the Group, and the training and continuous professional development of directors and senior management. The Board reviews the disclosures in the corporate governance report to ensure compliance.

The Board's responsibility in this regard includes:

- (a) to review and monitor the Company's policies and practices on compliance with legal and regulatory requirements;
- (b) to review and monitor the training and continuous professional development of Directors and senior management;
- (c) to develop, review and monitor the code of conduct and compliance manual applicable to employees and Directors;
- (d) to develop and review the Company's policies and practices on corporate governance and make recommendations to the Board and report to the Board on matters; and
- (e) to review the Company's compliance with the CG Code and disclosure in the corporate governance report.

#### **Attendance Records of Meetings**

The attendance of each Director at Board meetings, Audit Committee meetings, Remuneration Committee meeting, Nomination Committee meeting and general meeting during the Year is set out in the following table:

	Board Meeting	Audit Committee meeting	Remuneration Committee meeting	Nomination Committee meeting	General meeting
Number of meetings held					
during the Year	5	4	1	1	1
Name of Directors	Number of	meetings atten	ded/Number of m	eetings entitled	to attend
Executive Directors					
Ms. Judy Chan	5/5	-	_	1/1	1/1
Mr. Fan Chi Chiu	5/5	-	-	-	1/1
Non-executive Directors					
Ms. Hou Tan Tan Danielle	5/5	_	1/1	_	1/1
Mr. Chow Christer Ho	5/5	4/4	-	1/1	1/1
Independent					
non-executive Directors					
Mr. Ho Kent Ching-tak	4/5	3/4	_	0/1	1/1
Mr. Lim Leung Yau Edwin	5/5	4/4	1/1	1/1	1/1
Mr. Alec Peter Tracy	5/5	-	1/1	1/1	1/1

#### **NOMINATION POLICY**

The Board has adopted a nomination policy which set out the criteria and process in the nomination and appointment of Directors. Below are the nomination procedures and the process and criteria adopted by the Nomination Committee to select and recommend candidates for directorship.

#### (i) Selection Criteria

The Nomination Committee shall consider the following criteria in evaluating and selecting candidates for directorships:

- character, reputation and integrity;
- qualifications, experience and accomplishments, including professional qualifications, skills, knowledge and experience that are relevant to the Company's business and corporate strategy;
- willingness to devote adequate time to discharge duties as a Board member and other directorships and significant commitments;
- requirement for the Board to have independent directors in accordance with the GEM Listing Rules
  and whether the candidates would be considered independent with reference to the independence
  guidelines set out in the GEM Listing Rules;
- Board Diversity Policy and any measurable objectives adopted by the Nomination Committee for achieving diversity on the Board;
- any other perspectives that are appropriate to the Company's business and succession plan and where applicable, may be adopted and/or amended by the Board and/or the Nomination Committee from time to time for nomination of directors and succession planning; and
- such other perspectives appropriate to the Company's business.

#### (ii) Directors Nomination Procedures

The Board has the relevant procedures for Directors Nomination which are pursuant to GEM Listing Rules and the Articles. The details set out in the sections headed "Appointment, Re-election and Removal of Directors" and "Procedures for a Shareholder of the Company to propose a person for election as a Director" in this annual report.

#### **ACCOUNTABILITY AND AUDIT**

#### **Directors' Responsibilities for the Consolidated Financial Statements**

The Directors are responsible for the preparation of the consolidated financial statements that give a true and fair view in accordance with Hong Kong Financial Reporting Standards issued by the HKICPA and the disclosure requirements of the Hong Kong Companies Ordinance, and for such internal control as the directors determine is necessary to enable the preparation of consolidated financial statements that are free from material misstatement, whether due to fraud or error.

In preparing the consolidated financial statements, the Directors are responsible for assessing the Group's ability to continue as a going concern, disclosing, as applicable, matters related to going concern and using the going concern basis of accounting unless the directors either intend to liquidate the Group or to cease operations, or have no realistic alternative but to do so.

The Directors are responsible for overseeing the Group's financial reporting process. In preparing the consolidated financial statements for the Year, the Board has selected suitable accounting policies and applied them consistently, made judgements and estimates that are prudent, fair and reasonable and prepared the consolidated financial statements of the Group on a going concern basis. The Directors are responsible for taking all reasonable and necessary steps to safeguard the assets of the Group and to prevent and detect fraud and other irregularities.

#### **Auditor's Remuneration**

During the Year, the remuneration paid or payable to the Company's auditor, Ernst & Young, in respect of their audit and non-audit services was as follows:

	RMB
Audit services	1,277,000
Non-audit services	231,000
Total	1,508,000

The remuneration for non-audit services represents the professional services rendered related to the performance of agreed-upon procedures on the interim and quarterly financial reports.

#### **COMPANY SECRETARY**

The Company has appointed, externally, Mr. Chiu Ming King ("Mr. Chiu") as the Company Secretary. His biographical details are set out in the section "Directors and Senior Management" of this annual report. During the Year, Mr. Chiu has confirmed that he has taken no less than 15 hours of relevant professional training in compliance with Rule 5.15 of the GEM Listing Rules. Mr. Chiu's primary contact with the Company is Mr. Fan Chi Chiu, the executive Director.

#### INTERNAL CONTROL AND RISK MANAGEMENT

The Board acknowledged its overall responsibility to ensure that sound and effective risk management and internal controls are maintained, while the senior management is charged with the responsibility to design and implement an internal controls system to manage risks. A sound system of risk management and internal controls is designed to manage rather than eliminate the risk of failure to achieve business objectives and can only provide reasonable but not absolute assurance against material misstatement or loss.

The Group has established a risk management and internal control systems. Different functions and procedures of the systems are responsible by the Board of directors, the audit committee, the management of the Group (the "Management") and the internal control review team. The system monitors risks of the Group including, but not limited to, operational, financial, reporting and compliance risks. The system also aims at covering Environmental Social and Governance ("ESG") related risk factors in order to govern the identified ESG risks to the businesses and provide a robust monitoring system in all aspects. We strive to constantly enhance the system and expand the coverage of the risk factors in a feasible way.

#### **BOARD OF DIRECTORS**

The Board has a duty to ensure the effectiveness of the risk management and internal control systems of the Group. The Board oversees the risk management and internal control systems, assesses and evaluates the Group's business strategies and risk tolerance. The Board reviews, with the assistance of the Audit Committee, at least annually the effectiveness of the system and monitors it in an on-going manner.

#### **AUDIT COMMITTEE**

The Audit Committee has the primary responsibility for risk management and internal control after the Board. It assists the Board in overseeing the Group's risk management and internal control systems by providing support and advice, including on-going monitoring of the execution of risk management processes, reviewing the Group's risk register as well as reviewing and approving the internal control review plan and results.

#### **MANAGEMENT**

The Management is responsible for identifying and monitoring the risks relevant to the Group during daily operations, including strategic, operational, financial, reporting and compliance risks. The Management reports to the Board and the Audit Committee on the risks identified and their changes. The Management is also responsible for developing appropriate internal control measures to mitigate the risks, and identify and resolve material internal control defects.

#### **INTERNAL CONTROL**

The Group has established the internal audit function and the scope of work includes reviewing the effectiveness of risk management and internal control systems. The scope of the risk management and internal control review is risk-based and is reviewed by the Audit Committee. The internal audit function is able to communicate with the Audit Committee directly regarding the results of its review.

#### **RISK MANAGEMENT PROCESS**

The procedures for identifying, assessing, responding and monitoring risks and their changes are defined by the risk management process. Through regular discussions with each operating function, the Group strengthens the understanding of risk management such that all employees can understand and report various risks they have identified in a timely manner. It enhances the Group's ability to identify and manage risks.

To identify and prioritize material risks throughout the Group, the Management communicates with each operating function, collects significant risk factors that affect the Group from bottom to top, including strategic, operational, financial, reporting and compliance risks. After identifying all relevant risks, the Management assesses the potential impact and possibilities of the risks and prioritizes the risks. Appropriate internal control measures are then developed to mitigate the risks identified and the changes of risks are monitored in an on-going manner.

#### **Major risks of the Group**

Our risk management process has identified the following as major risks of the Group and their changes.

Risk	Description	Key Risk Mitigation	Changes
The pandemic of COVID-19 may continue to affect the economy and the market in our key sales locations	Our sales are directly impacted by the economy, the social activities and atmosphere in the key sales locations. In case of any further major outbreaks or worsening of the pandemic, our business	We monitor the market condition closely and seek opportunities to carry out marketing activities to drive our sales during the time the pandemic improves in order	Changes  Newly identified risk
	activities may be largely impacted and our revenue will decrease.	to catch up the slowdown in sales volume. On the other hand, we have taken a more prudent cash management strategy to limit the expenses unrelated to sales and marketing activities to ensure we have sufficient liquidity in case the situation worsen again.	

Risk	Description	Key Risk Mitigation	Changes
We relied on Shanxi as our major market	Sales in the Shanxi Province constitute a significant majority of the Group's total sales. Any material decline in the Shanxi market may result in a decline in the sales of our wine products and our revenue significantly, which may be caused by economy downturn, natural disasters, pandemics as well as other laws and regulation changes.	We have been continuously developing new markets and distribution channels including, but not limited to, online sales and cooperation with new distributors in regions outside the Shanxi Province.	Unchanged
New products and techniques developed may not be successful	Quality control of our products is extremely important to the success of the Group. When we develop new wine or other beverage products, we may incur material expenditure on manpower, production capacity and capital expenditure on plants and equipment investment. Our new product development activities involve formulating new types of wine or other beverage products. The investment may not pay off for a good quality output, and the new products may not be accepted by the market as expected, which may affect the financial results and positions of the Group.	Investment in quality control and extensive preparation on feasibility studies, market and technical research on new product development were carried out to mitigate the risks.	Increased due to the investment in the new whisky and gin production business

### **Corporate Governance Report**

Description	Key Risk Mitigation	Changes
Our sales growth by market	Emphasis on quality and	Unchanged
expanding and penetration may	brand building is the key	
be affected by the competition	strategy in keeping our	
from other domestic wine	product outstanding from	
producers given their existing	the competitors. we have	
presence in the regions. Our	also invested extensively in	
foreign competitors may have	marketing and promotion	
greater access to financial	events to ensure we can	
resources, being more	sustain a high level of	
experienced and have better	customer satisfaction.	
capability in product innovation		
and longer operating histories.		
Given the increasing western		
influence over the PRC and the		
general consumer behavior in		
the PRC, our brand equity and		
advantages may be diluted by the		
increase of foreign brands in the		
PRC, which will affect our revenue		
directly.		
	Our sales growth by market expanding and penetration may be affected by the competition from other domestic wine producers given their existing presence in the regions. Our foreign competitors may have greater access to financial resources, being more experienced and have better capability in product innovation and longer operating histories. Given the increasing western influence over the PRC and the general consumer behavior in the PRC, our brand equity and advantages may be diluted by the increase of foreign brands in the PRC, which will affect our revenue	Our sales growth by market expanding and penetration may be affected by the competition from other domestic wine producers given their existing presence in the regions. Our foreign competitors may have greater access to financial resources, being more experienced and have better capability in product innovation and longer operating histories. Given the increasing western influence over the PRC and the general consumer behavior in the PRC, our brand equity and advantages may be diluted by the increase of foreign brands in the PRC, which will affect our revenue

#### INTERNAL CONTROL REVIEW TEAM

During the Year, the Group had not established an internal control department internally. Instead, the Group has engaged an external internal control consulting company, Corporate Governance Professionals Limited, to conduct assessment and evaluation on the effectiveness of internal control measures and systems of the Group. Certain internal control enhancement suggestions have been identified and the Management has established action plans for improving the internal control effectiveness accordingly. An internal control review report has been provided to the Audit Committee which has also been reported to the Board about the findings and improvement measures. No material internal control deficiency has been identified during the Year and the Board considers that the risk assessment and internal control function of the Group to be adequate and effective.

#### Procedures and Internal Controls for the Handling and Dissemination of Inside Information

The Group strictly follows the requirements of the Securities and Futures Ordinance (the "SFO") and the GEM Listing Rules and ensures that inside information is disclosed to the public as soon as reasonably practicable unless the information falls within any of the safe harbours of the SFO. Before inside information is fully disclose to the public, such information is kept strictly confidential. In addition, the Group adopted the policy of disclosing relevant information only to appropriate staff within the Group.

### **Corporate Governance Report**

In addition, as mentioned in the above section headed "Directors' Securities Transactions", the Company has adopted Model Code as its own code of conduct regarding securities transactions, directors and employees who are likely to be in possession of unpublished inside information (in which the matters relating to the sensitive information including both financial and non-financial information (e.g. harvest result of self-cultivated grapes for the year), etc.), shall be prohibited to deal in any of the Company's securities before the publication of such information.

#### SHAREHOLDERS' RIGHTS

#### Rights to convene extraordinary general meeting

As one of the measures to safeguard Shareholders' interests and rights, the Shareholders are encouraged to participate at the general meetings of the Company and to vote thereat. An annual general meeting of the Company shall be held each year and at the place as may be determined by the Board. Each general meeting, other than an annual general meeting, shall be called an extraordinary general meeting.

The annual general meeting of the Company will provide a forum for the Board and the Shareholders to communicate. The Board will answer questions raised by Shareholders at the annual general meeting.

Pursuant to Article 64 of the Articles, extraordinary general meetings shall be convened on the requisition of one or more Shareholders holding, at the date of deposit of the requisition, not less than one tenth of the paid up capital of the Company having the right of voting at general meetings. Such requisition shall be made in writing to the Board or the Secretary for the purpose of requiring an extraordinary general meeting to be called by the Board for the transaction of any business specified in such requisition. Such meeting shall be held within two Months after the deposit of such requisition. If within 21 days of such deposit, the Board fails to proceed to convene such meeting, the requisitionist(s) himself (themselves) may do so in the same manner, and all reasonable expenses incurred by the requisitionist(s) as a result of the failure of the Board shall be reimbursed to the requisitionist(s) by the Company.

#### Procedures for a Shareholder to put forward proposals at Shareholders' meetings

There are no provisions allowing the Shareholders to make proposals or move resolutions at the general meeting under the memorandum of association of the Company and the Articles. Shareholders who wish to make proposals or move a resolution may, however, convene an extraordinary general meeting to do in accordance with the paragraph headed "Rights to convene extraordinary general meeting" above.

#### Procedures for a Shareholder to propose a person for election as a Director

Subject to the Articles and the Companies Law of the Cayman Islands (as amended from time to time), the Company may from time to time in general meeting by ordinary resolution elect any person to be a Director either to fill a casual vacancy on the Board, or as an addition to the existing Board.

Article 113 of the Articles provides that no person, other than a retiring Director, shall, unless recommended by the Board for election, be eligible for election to the office of Director at any general meeting, unless notice in writing of the intention to propose that person for election as a Director and notice in writing by that person of his/her willingness to be elected shall have been lodged at the Head Office (as defined in the Articles) or at the Registration Office (as defined in the Articles). The period for lodgement of the notices required under this Article will commence no earlier than the day after the dispatch of the notice of the general meeting appointed for such election and end no later than seven days prior to the date of such general meeting and the minimum length of the period during which such notices to the Company may be given will be at least seven days.

### **Corporate Governance Report**

Accordingly, if a Shareholder wishes to nominate a person to stand for election as a Director, the following documents must be validly served at the Company's principal place of business in Hong Kong at Unit 705, 7/F, Westlands Centre, No. 20 Westlands Road, Hong Kong or at the Company's Hong Kong share registrar, Tricor Investor Services Limited at Level 54, Hopewell Centre, 183 Queen's Road East, Hong Kong, including (i) a notice signed by the Shareholder for which such notice is given of his/her intention to propose a candidate for election; and (ii) a notice signed by the proposed candidate of the candidate's willingness to be elected together with (a) that candidate's information as required to be disclosed under Rule 17.50(2) of the GEM Listing Rules, and (b) the candidate's written consent to the publication of his/her personal data.

#### **Right to Put Enquires to the Board**

Shareholders may, at any time, direct questions, request for publicly available information and provide comments and suggestions to Directors or management of the Company. Such questions, requests and comments can be addressed to the Company by mail to Unit 705, 7/F, Westlands Centre, No. 20 Westlands Road, Hong Kong or by email to contact@gracewine.com.hk.

#### INVESTORS RELATIONS

The Company has established a range of communication channels between itself and its Shareholders, investors and other stakeholders. These include (i) the publication of quarterly, interim and annual reports and/or dispatching circulars, notices, and other announcements; (ii) the annual general meeting or extraordinary general meeting providing a forum for Shareholders to raise comments and exchanging views with the Board; (iii) updated and key information of the Group available on the websites of GEM and the Company; (iv) the Company's website offering communication channel between the Company and its stakeholders; and (v) the Company's share registrars in Hong Kong serving the Shareholders in respect of all share registration matters.

#### **CHANGE IN CONSTITUTIONAL DOCUMENTS**

There were no significant changes in the constitutional documents of the Company for the Year.

#### **ABOUT THIS REPORT**

Grace Wine Holdings Limited ("Grace Wine" or the "Company", together with its subsidiaries, collectively referred to as the "Group", "we", "us, or "our") is here to disclose its third Environmental, Social and Governance ("ESG") Report (this "Report") to its stakeholders, aiming to showcase its strategy, approach and achievements in sustainable development during the Year.

#### **Reporting Period and Scope**

Unless otherwise stated, the reporting scope of this Report covers the Group's major operations from 1 January 2020 to 31 December 2020 (the "Reporting Period") of:

- Hong Kong office;
- Shanxi Vineyard;
- Ningxia Vineyard; and
- Xiamen Sales Offices in the People's Republic of China ("PRC").

#### **Reporting Standards**

The Group prepares this Report in accordance with applicable disclosure requirements of the Environmental, Social and Governance Reporting Guide (the "ESG Reporting Guide") in Appendix 20 to the GEM Listing Rules.

#### **Reporting Principles**

The Group prepared this Report based on the following four reporting principles:

Principles	Definitions	Responses from the Group
Materiality	The issues covered in this Report should reflect the significant impacts of the Group on the economy, environment and society, or the scope of assessments and decisions of stakeholders being influenced.	Through engaging with stakeholders as well as considering the Group's business nature and development, material sustainability issues are identified.
Quantitative	This Report should disclose key performance indicators in a measurable way.	The Group discloses its key environmental and social performance indicators quantitatively where appropriate.
Balance	This Report should present the positive and negative information of the Group in an objective manner, to reflect a comprehensive picture of the sustainability performance of the Group.	The Group has identified and disclosed the environmental, social and governance issues with significant impact on the Group's business, including the results and challenges faced by the Group, in this Report.
Consistency	Preparation of this Report should be based on methods consistent with the one(s) used in previous year(s), or the Report should state the revised reporting methods, or illustrate other relevant factors that might affect meaningful comparison.	The reporting scope and reporting method are substantially consistent with those of the prior year(s), and this Report has also disclosed relevant comparative information.

#### **Data Collection Method**

The information cited in this Report originates from the Group's official documents and statistical data. This Report has been approved by the Board of Directors ("the Board") in March 2021.

#### Feedback

Every stakeholder's opinion is seen as the cornerstone of the Group's sustainable development. Should you have any opinions or suggestions with regards to the Group's sustainable development or this Report, please email us at contact@gracewine.com.hk.

#### **ABOUT GRACE WINE**

As the largest wine maker in Shanxi of the Mainland, the Group is principally engaged in wine production and sales under the brand "Grace Vineyard" in the market. In 1997, with the aspiration of "introducing a European-style wine chateau to Shanxi and producing the best wine in China", Mr. Chan Chun Keung and Frenchman Sylvain Janvier cofounded Grace Vineyard in Taigu County, Shanxi under the help of Professor Denis Boubals, a French oenologist. Grace Vineyard is dedicated to producing quality value-for-money wine that meets the wide range of tastes and price preferences of customers. Inheriting the philosophy that "only a clan can make long-term plans to produce fine wine from generation to generation", Mr. Chan passed down the vineyard to his daughter Ms. Judy Chan, who studied in the United States in her early years, in 2002.

Our wine product portfolio mainly comprises red wine, and can be broadly categorized into higher-end wine which targets the executive clientele and corporate customers and entry-level wine that caters to the price-conscious mass market at reasonable retail prices. In response to our customers' tastes and preferences, we also from time to time make white and sparkling wine, seasonal series and special blends of red wine, and import an insignificant volume of overseas-made wine.

The Group was listed on the Stock Exchange on 27 June 2018, which completed its transition from a family enterprise to a public one. Owning Shanxi Grace Vineyard and Ningxia Grace Vineyard, the Group has established strategic presence in two production areas and laid the foundation for its development in the next three decades.

With over 20 years of development, Grace Vineyard has become a well-recognized boutique winery in China, and a well-known benchmark brand amongst Chinese boutique wineries with extensive acclaim in the international wine community, including renowned wine critics Jancis Robinson and James Halliday as well as international authoritative and professional magazines "Wine Spectator" and "Decanter".

#### **AWARDS AND RECOGNITIONS**

London Wine Competition 2020 Award Grace Tasya's Reserve Cabernet Sauvignon 2017 Grace Vineyard Tasya's Reserve Chardonnay 2018 Grace Vineyard Year in a Bottle 2019

Decanter World Wine Competition Silver Award

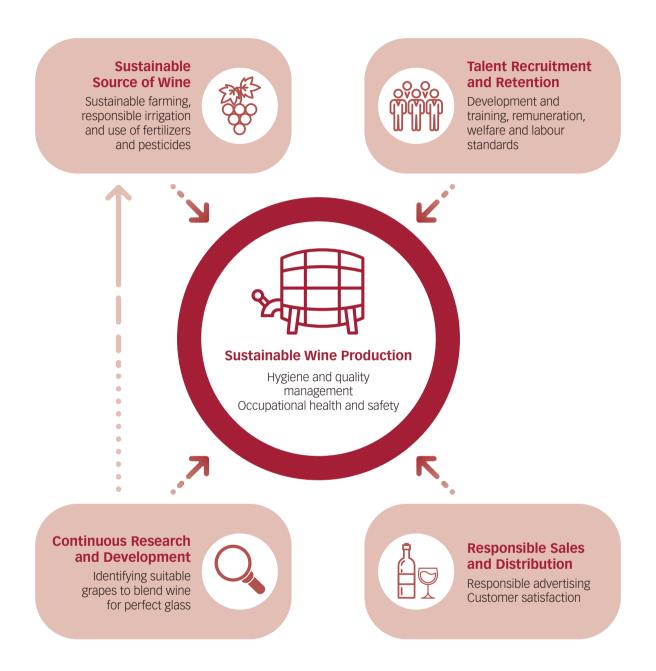
**Top 20 of Shanxi Food Brand 2020** 

Hong Kong Wine and Spirit Competition Silver Award – Deep Blue 2017 Bronze Award – Grace Tasya's Reserve Cabernet Sauvignon 2017

#### **OUR APPROACH TO SUSTAINABLE DEVELOPMENT**

Being a leading wine producer in mainland China and the industry, Grace Wine is dedicated not only to producing the best quality wine, but also to capitalizing on its influence in the industry to promote sustainable development, hoping to bring a sustainable and green future to our next generations. Rooted in Shanxi, Ningxia and Xiamen in the PRC, the Group is highly concerned about the environmental and social matters in the local communities where we operate. We believe that sustainability encompasses not just our environmental performance and contribution to the wider community, but also underpins our core business practices and our relationships with shareholders, employees, customers and suppliers. Our approach is guided by a number of sustainable development policies, including but not limited to green operations, upholding business ethics and integrity, respecting labor rights, responsible production and compliance with applicable laws and regulations. We hope that adopting such policies during our daily operations can realize our wine philosophy of "pathway to a well-lived life" in four dimensions:





#### STAKEHOLDER ENGAGEMENT

The Group strives to communicate with stakeholders and incorporate appropriate opinions and suggestions into our continuous improvement process. We have identified employees, customers, suppliers, distributors, business partners, shareholders and investors, government, media, and the wider community as our key stakeholder groups. We would collect their feedback towards the Group's operations and sustainable development performance through several formal and informal communication channels, which can be referred to in the following:

Major Stakeholders	Communication Channels		
Employees	<ul> <li>Daily communication and meetings</li> <li>Training activities</li> <li>Welfare activities</li> <li>Regular performance appraisal</li> <li>Questionnaires</li> </ul>		
Customers	<ul> <li>Telephone and face-to-face meetings</li> <li>Social media</li> <li>Customer activities</li> <li>Questionnaires</li> </ul>		
Suppliers, distributors and other business partners <sup>1</sup>	<ul> <li>Meetings</li> <li>Regular appraisal</li> <li>Site inspection</li> <li>Exchanges and visits</li> <li>Direct communication</li> </ul>		
Shareholders and investors	<ul> <li>Annual general meetings or extraordinary general meetings</li> <li>Regular corporate publications (including annual reports)</li> <li>Circulars and announcements (if necessary)</li> <li>Group website</li> </ul>		
Government	<ul> <li>Direct communication</li> <li>Compliance management</li> <li>Proactive tax payment</li> <li>Information disclosure</li> <li>Written communication (if necessary)</li> </ul>		
Media and the wider community	<ul><li> Group website</li><li> Press release and announcement</li><li> Social media</li></ul>		

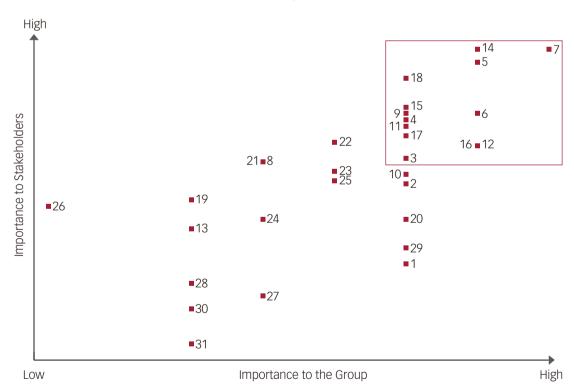
<sup>1</sup> Including seasonal farmers.

#### **MATERIALITY ASSESSMENT**

Apart from the above communication channels, we also deployed an individual consultant during the Reporting Period to conduct a stakeholder survey to further understand stakeholders' opinions towards the Group's environmental, social and governance aspects. The materiality assessment can be mainly divided into 3 steps:

- 1. Analyze our current and previous achievements in stakeholder engagement activities, industry trends and the ESG Reporting Guide of The Stock Exchange of Hong Kong Limited. A total of 31 environmental, social and governance topics applicable to the Group has been considered.
- 2. Invite key internal and external stakeholders to conduct our stakeholder survey to give ratings on the these 31 topics based on their perception on the materiality of these issues to the Group.
- 3. Gather the ratings, together with the management's opinions, plot a materiality matrix to identify ESG issues that are material to the Group.

#### **Materiality Matrix**



Based on the aggregated scores given by our internal and external stakeholders through the online questionnaire, we have mapped out and prioritized the 31 sustainability issues, reflecting their relevance to the Group and their perceived overall importance to society and the environment. The 12 issues in the upper right quadrant that are the material issues to be highlighted in this Report. We will disclose the work and progress made in various aspects, and will place emphasis to material issues in our long-term operations by formulating corresponding strategies for effective resources allocation.

Material Issue	Corresponding Section in this Report
3. Supplier assessment	Managing Suppliers
4. Tracking source of supply chain	Managing Suppliers
5. Product development	Striving for Quality
6. Product quality	Striving for Quality
Compliance of products and distribution services	Striving for Quality
11. Internet data security	Protecting Privacy and Intellectual Property Rights
12. User data and system security	Protecting Privacy and Intellectual Property Rights
14. Anti-child and forced labor	Complying with Labor Standards
15. Employee benefit	Attracting and Retaining Talents
16. Training and development	Investing in Continuous Staff Development
17. Employee communication	Attracting and Retaining Talents
18. Occupational health and safety	Caring for Employees' Health and Safety

Other issues considered in the materiality assessment:

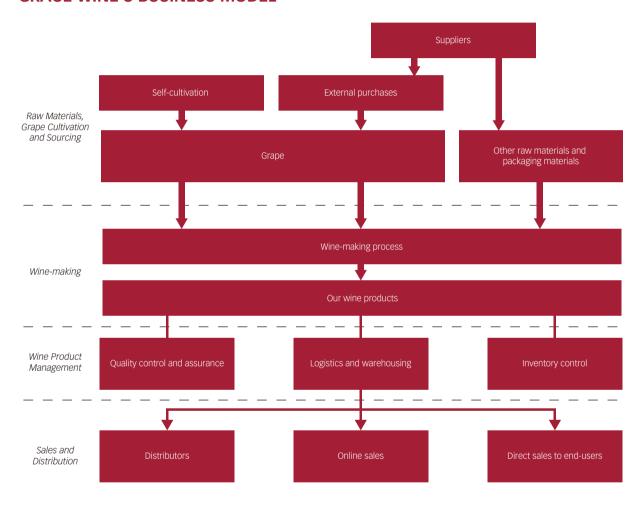
Operating Practices	Product Quality	Workplace Quality	Environmental Protection and Green Operations	Community Contributions
Anti-fraud and corruption	Customer service	Diversity and equal opportunity	Climate change	Charitable donations
Anti-corruption training	Product health and safety	Labor relationship	Energy efficiency	Organizing community activities
	Intellectual property protection		Greenhouse gas and air emissions	Industry participation
			Water resource management	Trip of resonation
			Waste management	Wine charity auction
			Use of natural resource	
			Other impact on environment	
			Environmental promotion	

#### **STRIVING FOR QUALITY**

Being a wine producer ranked top in the industry, Grace Wine strives to ensure the quality of every bottle of wine is of the best quality. During wine production and daily operation processes, the Group pays every effort to comply with applicable laws, regulations and industry standards in relations to health and safety, advertising, labelling and privacy matters regarding our wine products, including but not limited to the "Agriculture Law of the PRC" (《中華人民共和國農藥管理條例》), "Regulation on the Implementation of the Food Safety Law of the PRC" (《中華人民共和國食品安全法實施條例》), the "Production Safety Law of the PRC" (《中華人民共和國安全生產法》), the "Law of the PRC on the Protection of Consumer Rights and Interests" (《中華人民共和國消費者權益保護法》), the "Advertising Law of the PRC" (《中華人民共和國廣告法》) and the "Personal Data (Privacy) Ordinance of Hong Kong".

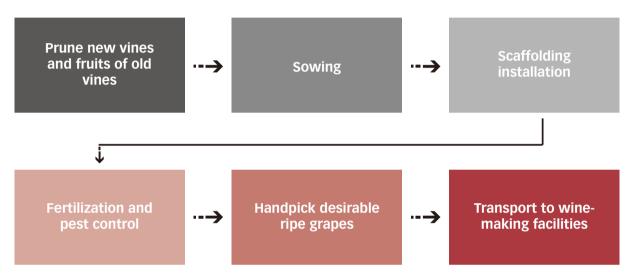
During the Reporting Period, the Group was not aware of any material non-compliance with relevant laws and regulations in relations to health and safety, advertising, labelling and privacy matters relating to products and services.

#### **GRACE WINE'S BUSINESS MODEL**



#### **Ensuring Quality of Grape Cultivation**

To produce the best quality wine, the Group mainly uses self-cultivated grapes grown in Shanxi and Ningxia Vineyards owned by the Group, accompanied by some Grapes purchased from adjacent farms with demographic, climate and other conditions similar to our vineyards. We engage local farmers as casual workers to cultivate grapes. Below diagram shows the major process of our grape growing and harvesting during dormancy in winter and harvest season from late August to early October each year:



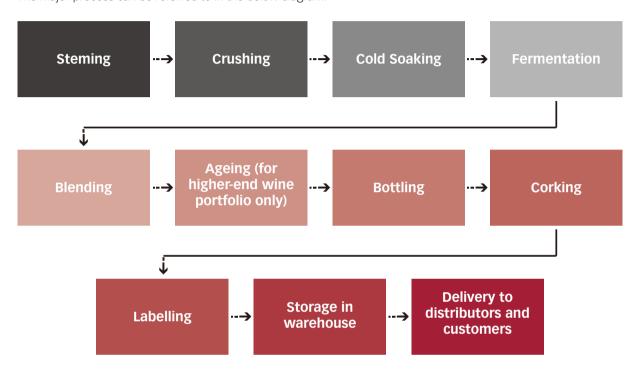
Our grape cultivation is regulated by the "Agriculture Law of the PRC" (《中華人民共和國農業法》). We have strictly complied with its requirements by introducing the "Vineyard Management Handbook" (《釀酒葡萄基地管理手冊》) which sets out the following key terms to regulate the process and quality of grapes:

Botany of grapes	Characteristics of different types of grape	Best practice of pruning and positioning grapes
Recommendations on managing grape plants in different seasons	Farmland management	Use of pesticides and fertilizers

Guaranteeing the quality of grape forms the foundation for producing the best wine. Thus, we would conduct multiple tests and inspections on both self-cultivated grapes and purchased grapes. During cultivation, we would conduct regular tests and laboratory analysis on the sugar content, acidity, pH value etc. of grapes. During harvesting, we would also conduct test on the sugar content, proportion of rotten or dried grapes, flavor, ripeness and chemical residuals of grapes. For purchased grapes, we would also conduct test in terms of their sugar content, chemical residues, appearance, hygiene and purity.

#### **Ensuring Quality of Wine Making**

We are devoted to producing the best quality wine through stringent management. The Group has obtained ISO9001:2015 Quality Management System Certification to guarantee the quality of our wine production process. The major process can be referred to in the below diagram:



We have incorporated standard procedures and measures into the entire wine production process to control the quality of each bottle of wine. Below highlights some of our quality control measures:

Filtration	Conducts germ-free filtration process to remove bacteria and residues in wine before bottling
Testing	Establishes the "Product Sample Check Policy" (《產品檢驗規程》) and conducts quality test in wine. The appearance, scent, taste, volume, alcohol level, sweetness, chemical level, bacterial level, labelling etc. will be inspected to ensure the quality meets our own requirements as well as those set out in the "National Standard of Food Safety – Limits of Pathogen in Food" (《GB29921-2013 食品中致病菌限量》), "National Standard of Food Safety – Maximum Residue Limits for Pesticides in Food" (《GB2763-2016 食品中農藥最大殘留限量》) and "National Standard of Food Safety – Contamination Limits in Food" (《GB2762-2017-kw 食品中污染物限量》)
Warehouse management	Monitors the temperature and humidity of warehouse by installing thermometers and hygrometers which are checked in the morning and afternoon every day, and introduces anti-fire, theft, leakage and work injury measures in the warehouse to ensure overall safety
Shipping and tracking	Provides logistics tracking service while delivering our products to customers and requires trucks for wine delivery to meet our hygienic standards and to be equipped with rain and dustproof facilities

#### **Managing Health and Safety of Wine**

The Group abides by the "Agriculture Law of the PRC" (《中華人民共和國農業法》), "the Food Safety Law of the PRC" (《中華人民共和國食品安全法》) and other applicable laws and regulations to address the health and safety issues of our wine products. Our grape cultivation involves the use of chemicals including pesticides and fertilizers. We have implemented the "Annual Plan for the Use of Pesticide" (《年度噴藥計劃》), guiding farmers to apply pesticides on grapes in accordance with the "Regulations on Pesticide Management of the People's Republic of China" (《中華人民共和國農藥管理條例》).

During wine production process, we apply the "Hygiene Management Policy for the Staff and Environment of Brewing Production Area" (《釀造部人員及環境衛生管理規範》) to manage the safety and hygiene of our workers to avoid contamination of grapes and wine. Workers are required to wear uniform and personal safety equipment in the working area, and to clean their hands and shoes thoroughly before entering the production areas. We also arrange annual health check for workers in the wine production plants. If any worker is found to fail to obtain the health permit, he/she is not allowed to work in the production area. Moreover, we strictly manage the quality of water used for cleaning production equipment. We would perform laboratory test on the water used in accordance with the "Sanitary Standard for Drinking Water" (《GB5749-2006 生活飲用水衛生標準》) in relations to the "Standard Procedure of Cleaning the Vessel" (《洗罐操作規程》) and the "Management Policy of Bottling" (《灌裝管理制度》) to avoid our wine being contaminated.

Concerning the labels on our wine, we will verify the content printed on the labels before distributing our wine to ensure descriptions required by the "National Standard of Food Safety – General Standard for the Labelling of Pre-Packaged Food" (《食品安全國家標準一預包裝食品標籤通則 GB7718-2011》) and the "General Standard for the Labelling of Pre-Packaged Alcoholic Beverages" (《預包裝飲料酒標籤通則 GB10344-2005》) are in place. We also print warning notice on the labels stating that "Excessive drinking can damage your health" (過量飲酒有害健康) to remind customers not to drink excessively.

#### **Collecting Customer Feedback**

We listen to and adopt customer feedback from time to time wholeheartedly as we regard them as the key to our continuous improvement and development. If customers have any opinions or complaints, they can raise out through our hotline. Our designated personnel will handle and refer to relevant department for follow-up actions in a timely manner to address their concerns. We would also conduct return visit to ensure our customers are satisfied with our follow-up actions.

#### **Advertising and Labelling**

While preparing promotional materials for our wine products, the Group is in stringent compliance with the "Advertising Law of the PRC" (《中華人民共和國廣告法》), the "Law of the PRC on the Protection of Consumer Rights and Interests" (《中華人民共和國消費者權益保護法》) and the "Management Regulations for Alcohol Advertisements" (《酒類廣告管理辦法》) to ensure the authenticity of the content to protect consumer rights and consumers' right-to-know.

Concerning product labelling, apart from the content control, the Group has implemented the "Labelling and Tractability Management System" (《標籤及追溯管理系統》) to enhance the tractability of our wine products. With labels on the wine bottles, in case of any problem concerning quality, the system enables us to trace the batch of products involved.

#### **Protecting Privacy and Intellectual Property Rights**

We acknowledge the importance of protecting data privacy and intellectual property rights to uphold business ethics. We require our employees to protect customer data and sensitive business information of the Group at all times. We require our administrators to change passwords of the operating system on a regular basis to minimize the risk of leakage of confidential data.

In terms of intellectual property rights, we have stated relevant terms in the agreement signed with our distributors, stating the rights granted to them for the application of our designated trademarks, trade names and logos when distributing designated products within designated ranges. We also prohibit them from possessing, using, disposing of or making profits from our trademarks, trade names and logos without prior consent from the Group.

#### **Managing Suppliers**

The Group's suppliers mainly supply us with grapes, raw materials including base wine and grape juice, yeast and additives and packaging materials such as corks, bottles, wine caps and boxes. During the Reporting Period, we have worked with a total of 64 suppliers. We mainly engage with local suppliers in the PRC to reduce the greenhouse gas emissions generated from transportation as far as possible. The Group strives to take advantage of its influence to bring positive impact to the entire supply chain. As a result, we would conduct management on the environmental and social risks of our suppliers through regular on-site inspection and process control, expecting our suppliers to uphold sustainability principles while supplying us with products and services.

Besides, we also conduct stringent management on the quality of products and services of our suppliers. We have formulated the "Procurement Management System" (《生產採購管理制度》) to guide our employees the procedures of supplier selection and review. We would put service quality, product quality, reputation, after-sales services and prices etc. into consideration while selecting appropriate suppliers. We would also conduct regular review on existing suppliers to ensure their product and service quality meets our requirements. Criteria include product quality, timeliness of delivery, completeness of goods delivered, after-sales support, price etc.

#### **CARING FOR EMPLOYEES**

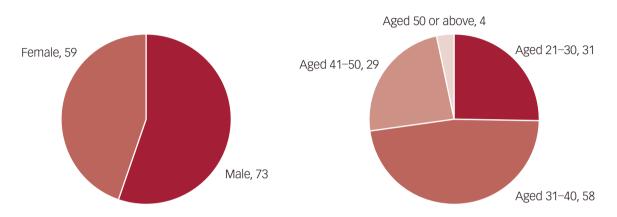
People serve as the foundation for our product and service quality service as well as the success of our business. We pledge to be an employer of choice to attract and retain our talents by creating a harmonious and safe workplace to attract, retain and develop talents. We also endeavor to offer attractive career development, learning opportunities and rewarding remuneration to our staff. The Group strictly adheres to applicable labor laws and regulations, including but not limited to the "Labor Law of the PRC" (《中華人民共和國勞動法》), the "Labor Contract Law of the PRC" (《中華人民共和國勞動合同法》), "Provisions on the Prohibition of Using Child Labor" (《禁止使用童工規定》) and the "Employment Ordinance" of Hong Kong. During the Reporting Period, the Group was not aware of any material non-compliance with relevant laws and regulations concerning compensation and dismissal, recruitment and promotion, working hours, rest periods, equal opportunity, diversity, anti-discrimination, and other benefits and welfare.

#### **Employee Overview**

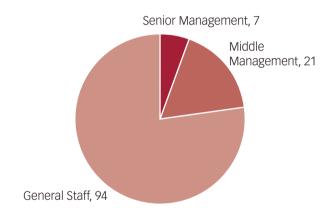
As of 31 December 2020, the Group had a total of 122 full-time employees (excluding Directors) in the PRC and Hong Kong.

#### **Total Number of Employees by Gender**

#### **Total Number of Employees by Age Group**

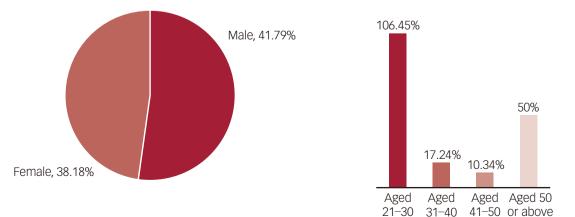


#### **Total Number of Employees by Employment Type**



**Employee Turnover Rate by Gender** 

#### **Employee Turnover Rate by Age Group**



#### **Attracting and Retaining Talents**

The Group is dedicated to attracting and retaining talents to join and grow with us. We recruit internally and externally based on manpower needs raised by different departments. Recruitment channels include department recommendation, on-site recruitment, online recruitment, campus recruitment and the Company's talent pool etc. We select suitable candidates by upholding the principle of diversity, equality and anti-discrimination regardless of race, gender, marital status, age and disability during the selection process. Such principle is also adopted during determination of remuneration, promotion, training and other labor-related processes.

To attract and retain talents, we offer a competitive remuneration and welfare package to our employees to pay back their unceasing efforts to promote the Group's development. They are offered with basic salary, position salary, performance salary, full-attendance bonus, allowance, educational qualification salary, and length-of-service salary subject to various conditions. We contribute to social insurance and housing provident fund for employees in the PRC, as well as Mandatory Provident Fund for employees in Hong Kong. Apart from the above, employees can also enjoy a number of welfare and benefits including but not limited to the following:

Holidays and Leaves	Public holidays	•	Maternity leave
	<ul> <li>Statutory holidays</li> </ul>	•	Breastfeeding leave
	<ul> <li>Sick leave</li> </ul>	•	Work injury leave
	Marriage leave		
Bonuses	Travel allowance	•	Attendance bonus
	<ul> <li>Festival bonus</li> </ul>	•	Performance bonus
	Marriage and family planning bonus		
Other benefits	Free shuttle buses	•	Annual physical examinations
	<ul> <li>Medical expense subsidies for critical</li> </ul>		
	illness		

We extend our care to employees' well-being and work-life balance by initiating and supporting various employee activities including annual dinners, team building activities, hikes, celebration events and birthday parties etc. By bringing our staff and management together, the cohesion and sense of belongings of our employees are enhanced.

#### Caring for Employees' Health and Safety

Health and safety of each employee is undoubtedly our top priority. Due to the spread of COVID-19 during the Reporting Period, the Group has formulated a series of policies and measures to enhance our occupational health and safety system, ensuring that all our employees can be taken care of to prevent the spread of virus. During the Reporting Period, we have complied with relevant laws and regulations, including but not limited to the "Law of the PRC on the Prevention and Control of Occupational Diseases" (《中華人民共和國職業病防治法》) and the "Production Safety Law of the PRC" (《中華人民共和國安全生產法》), and were not aware of any material work-related injuries or fatalies among our employees.

To ensure that we are in line with the pandemic prevention plans announced by the government and to minimize the risk of infection among our employees, the Group has implemented a number of control policies, including but not limited to:

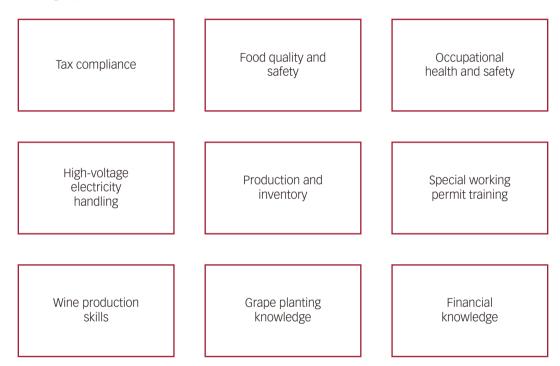
- Regularly disinfecting the office and factory
- Setting up pandemic prevention working group to oversee our pandemic prevention measures
- Having necessary pandemic prevention supplies in place, such as thermometer, disinfectants, hand wash etc.
- Requiring employees to have their meals individually
- Checking employees' temperature on a daily basis
- Requiring all employees to wear facial masks at work

Other occupational health and safety measures include:

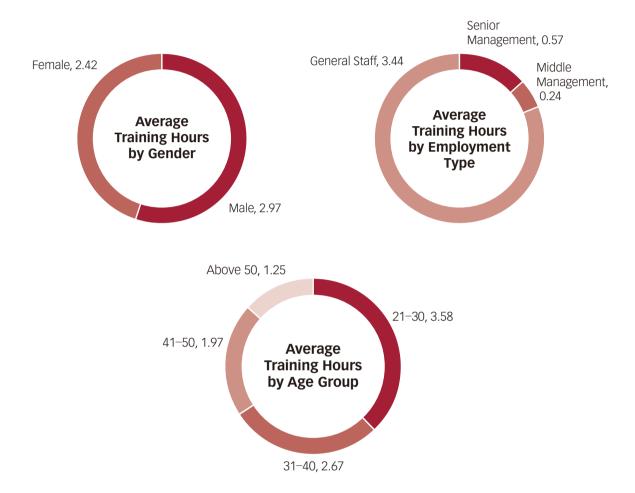
- Arranging safety education training for production employees and require them to undergo safety training assessment to ensure they are equipped with necessary safety production knowledge
- Rewarding employees with excellent performance in safety production
- Arranging regular plant-wide safety inspection to check our production equipment, safety equipment, fire
  protection facilities, protective gears and first-aid equipment, and arrange timely repair for malfunctioning
  ones to ensure they are in good condition at all times
- Establishing plant-wide duty system and arrange personnel to ensure safety of the plant 24-7
- Establishing emergency plans and arrange regular accident drills

#### **Investing in Continuous Staff Development**

We believe that investing in staff promotion and training is crucial to the Group's continuous and sustainable development. As such, we have established a comprehensive staff performance appraisal system to evaluate employees' work ability and performance on a regular basis. The appraisal results will form the basis for promotion and salary increment. Besides, we also establish and maintain an all-rounded training platform which arranges internal and external training, including public courses and specialized skills training from time to time to enhance employees' professional and personal skills, such as corporate culture, behavioral standards, professional knowledge on purchasing, planting, brewing, quality, finance, reception and safety education. During the Reporting Period, training topics we have covered include but not limited to:



During the Reporting Period, the Group has organized more than 2,000 hours of training. The average training hours by gender and employment category are outlined below:



#### **Complying with Labor Standards**

Being a responsible employer, the Group strives its best to ensure stringent compliance with relevant labor standards to protect the interest of our employees. We have clearly set out our terms and conditions in terms of remuneration, working hours, rest periods, compensations, dismissal procedures etc. in our employee handbook and relevant human resources policies. We require our staff to work 8 hours a day and 5 days a week in general. During peak seasons for harvesting, pressing and production, emergency repair or equipment maintenance, special arrangement of working hours will be applied. As for dismissal, the Group may dismiss employee who cannot assume his/her post or fails to perform according to regulations during normal working hours due to various reasons. In general conditions, our Human Resources and Administration Department would issue a "Notice of Termination of Labor Contract" (《解除勞動合同通知書》) 30 days in advance which clearly states the reasons for termination of contract. We would provide adequate compensation to the employees according to statutory requirements.

In addition, the Group adopts a "zero" tolerance approach towards the recruitment of child and forced labor. During the recruitment process, we would verify the identity documents of candidates to ensure they have met legal working age. If child labor is identified within the Group, we would bring them away from the workplace immediately, report the case to local labor bureau, arrange health check for the child labor and send them back to their original place of residence. Also, we strictly prohibit the occurrence of forced labor through our standard working hour system. If employees have to work overtime, they are required to get prior approval from the management. We would provide sufficient compensation for employees who work overtime. During the Reporting Period, the Group was not aware of any child or forced labor within the Group.

#### **Maintaining Business Ethics and Integrity**

The Group strictly abides by the "Law of the PRC on Anti-Unfair Competition" (《中華人民共和國反不正當競爭法》), the "Criminal Law of the PRC" (《中華人民共和國刑法》), Hong Kong's "Prevention of Bribery Ordinance" and other relevant laws and regulations to prohibit the occurrence of corruption, bribery, extortion, fraud and money laundering within the Group. We provide training for employees to raise their awareness and equip them with relevant knowledge and require them to uphold business ethics and integrity during daily operations at all times. We have also maintained a whistleblowing system in which employees, business partners and other third parties can report suspicious cases or other misconducts to us with their identities kept confidential. We will conduct investigation and take corresponding follow-up actions in a serious and timely manner to protect the rights of the Group and our stakeholders properly.

During the Reporting Period, we were not aware of any material non-compliance with the laws and regulations relating to corruption, bribery, extortion, fraud and money laundering.

#### PROTECTING OUR ENVIRONMENT

The Group is committed to minimizing its environmental impact and fighting the problem of climate change for the sake of a greener future. It has complied with applicable laws and regulations and environmental standards in the jurisdictions where its businesses locate, including but not limited to the Environmental Protection Law of the PRC (《中華人民共和國環境保護法》), the Law of the PRC on the Prevention and Control of Environmental Pollution by Solid Waste (《固體廢物污染環境防治法》), the Water Pollution Prevention and Control Law of the PRC (《中華人民共和國水污染防治法》), the Law of the PRC on Prevention and Control of Air Pollution (《中華人民共和國環境噪聲污染防治法》), "Water Quality Standards for Farmland Irrigation GB5084-2005" (《農田灌溉水質標準》) and Shanxi "Emission Standard of Air Pollutants for Boiler" (《鍋爐大氣污染物排放標準》) through implementing a comprehensive environmental management system which upholds the principle of emission reduction and good use of resources at all times in daily operations and production, aiming at lowering the Group's carbon footprint to the largest extent.

During the Reporting Period, the Group was not aware of any material non-compliance with environmental laws and regulations.

#### **Energy, Air and Greenhouse Gas Emissions**

The Group's energy consumption, air and greenhouse gas ("GHG") emissions can mainly be attributed to the daily use of purchased electricity and fuel for the fertilizers, boilers, vehicles, machinery and stoves. The following outlines the air and GHG emissions, as well as energy consumption data during the Reporting Period and 2019:

Indicator	Unit	2020	2019
Total GHG Emissions	Tonnes of CO <sub>2</sub> e	5,643.75	6,157.28 <sup>2</sup>
GHG Emissions (Scope 1)	Tonnes of CO <sub>2</sub> e	4,472.31	4,825.47
GHG Emissions (Scope 2)	Tonnes of CO <sub>2</sub> e	1,174.57	1,334.822
GHG Removal from Planted Trees	Tonnes of CO <sub>2</sub> e	3.13	3.01 <sup>3</sup>
GHG Emission Intensity (Scopes 1 & 2) <sup>4</sup>	kg of CO <sub>2</sub> e/sales (liter)	10.04	7.65 <sup>2</sup>
Nitrogen Oxides (NO <sub>x</sub> )	Kg	583.58	744.94
Sulphur Oxides (SO <sub>x</sub> )	Kg	76.19	131.29
Particulate Matters (PM)	Kg	5.56	8.73
Total Energy Consumption	MWh	3,590.65	5,239.38
Purchased Electricity	MWh	1,232.92	1,396.05
Diesel	MWh	114.02	56.43
Liquefied Petroleum Gas	MWh	57.29	70.78
Natural Gas	MWh	2,040.19	3,551.12
Unleaded Petrol	MWh	146.23	165.00
Energy Consumption Intensity	kWh/sales (liter)	6.39	6.51

To reduce energy consumption and thus minimize the GHG emissions as far as possible, we advocate the concept of optimizing energy consumption in the Group by requiring employees to turn off all electrical equipment when being idled and when leaving the working area to save energy. Also, we adopt natural lighting as much as possible to reduce the reliance on electricity. We have also installed motion sensors in corridors which can turn lights on or off automatically when people walk across the corridors.

In view of HKEX's having published new emission factors for mainland China based operations, scope 2 indirect emissions in 2019 have been restated.

Due to adjustment in the data collection method of planted trees, the data of GHG removal from planted trees in 2019 have been revised.

In accordance with The Greenhouse Gas Protocol – A Corporate Accounting and Reporting Standard (Revised Edition) published by World Business Council for Sustainable Development and World Resources Institute, Scope 1 direct emissions are resulted from operations that are owned or controlled by the Group, while Scope 2 indirect emissions are resulted from the generation of purchased or acquired electricity, heating, cooling and steam consumed within the Group.

#### **Waste Emissions and Use of Packaging Materials**

Our waste emissions mainly come from our wine production which generates stems, seeds, skins and other solid residual wastes from grapes as well as other general refuse, papers, plastics and the packaging of fertilizers. We ensure that we handle such waste properly to lower the burden imposed on the surrounding environment through separating the collection and storage of hazardous waste, non-recyclable and recyclable non-hazardous waste, as well as deploying certified third parties to collect and handle such waste in a timely and appropriate manner. Considering wine production as our core business, we consume a number of packaging materials including paper, plastic, glass and wood etc. The following table indicates the waste emissions as well as use of packaging materials data during the Reporting Period and 2019:

Indicator	Unit	2020	2019
Total Generation of Non-Hazardous Waste	Tonnes	206.46	211.82
Total Disposal of Non-Hazardous Waste	Tonnes	24.51	33.52
Paper	Tonnes	0.19	9.60
General refuse	Tonnes	17.08	7.82
Food Waste	Tonnes	7.24	16.10
Total Collection of Non-Hazardous Waste for Recycling	Tonnes	181.95	178.30
Paper	Tonnes	7.76	15.70
Plastic	Tonnes	0.54	1.06
Organic Waste	Tonnes	173.60	161.48
Electronic Waste	Tonnes	0.06	0.06
Total Generation of Non-Hazardous Waste in Intensity	kg/sales (liter)	0.37	0.26
Packaging Materials in Total	Tonnes	501.22	821.25
Paper	Tonnes	46.73	79.48
Plastic	Tonnes	0.57	0.56
Glass	Tonnes	450.53	736.44
Wood	Tonnes	2.36	4.09
Metal <sup>5</sup>	Tonnes	1.03	0.68
Packaging Materials in Intensity	kg/sales (liter)	0.89	1.02

Due to a more accurate data collection method during the Reporting Period, the classification of packaging materials of "Other" have been revised to "Metal".

#### **Use of Water**

The Group consumes domestic water supplied by local water companies and underground wells for its wine production and office operations. During the Reporting Period, we did not encounter any problem in water sourcing. The following shows the water consumption data during the Reporting Period and 2019:

Indicator	Unit	2020	2019
Total Water Consumption	m³	14,759.64	12,915.75
Water Consumption Intensity	m³/sales (liter)	0.03	0.02

The Group closely monitors its water consumption and advocates our employees to use water wisely in order to save water resources. We would conduct inspection and maintenance of our water consumption equipment and pipes from time to time to ensure there is no water leakage.

#### **Green Wine Production**

Being involved in wine production, the Group generates a certain amount of emissions including air pollutants from boilers, kitchen and wastewater treatment facilities, wastewater from cleaning containers and production equipment, washing bottles, cooling and boiler blowdown, green waste from grapes as well as noise from equipment during the wine production process in our Shanxi and Ningxia vineyards. We are devoted to monitoring such emissions and adopt appropriate measures to better manage and reduce these emissions, aiming to minimize our impact on the environment and natural resources. The measures we have adopted can be outlined in the following four aspects:

## Air Pollutants



- Conduct dust removal process for air emissions from boilers
- Install electrostatic fume treatment system to treat kitchen exhaust before discharge
- Use natural gas boilers instead of coal boilers to reduce GHG emissions
- Use low-sulphur boiler to reduce air emissions
- Plant more trees during the Reporting Period to absorb GHG emissions
- Plant in the surroundings of the vineyards to absorb odor generated from wastewater treatment facilities such as H<sub>2</sub>S and NH<sub>3</sub>



#### Wastewater

- Build wastewater treatment facilities with filtration, anaerobic, aerobic and sedimentation processes in vineyards to treat wastewater before discharge
- Use treated wastewater for irrigation



#### **Green Waste**

 Upcycle stems, seeds, skins and other solid residual wastes from grapes to organic fertilizers used for grape plantation



#### **Noise**

- Prefer the use of low-noise equipment
- Adopt noise elimination and shock absorption measures to reduce noise

To ensure the above emissions meet relevant national and local environmental standards including but not limited to the "Emission Standard of Air Pollutants for Boilers" (《鍋爐大氣污染物排放標準 GB13271-2001》), the "Integrated Wastewater Discharge Standard" (《污水綜合排放標準 GB8979-2002》), "Water Quality Standards for Farmland Irrigation GB5084-2005" (《農田灌溉水質標準》) and Level 2 of the "Emission Standard for Industrial Enterprises Noise at Boundary" (GB12348-2008) (《工業企業廠界環境噪聲排放標準》), we engage qualified third parties to conduct inspection of the wastewater, air emissions and noise generated on a regular basis. Inspection criteria include temperature, pH, chemical oxygen demand (COD), biological oxygen demand (BOD), metals, phosphorous etc. of treated wastewater, PM, sulphur oxides and odor etc. of air emissions as well as noise level. Government authorities would also conduct regular inspections to ensure the emissions meet relevant standards.

#### **GIVING BACK TO THE COMMUNITY**

The Group is committed to giving back to society to fulfil our corporate responsibility through understanding the needs of our community and allocating resources to address these needs. We hope that through the Group's influence and the voluntary contributions of our employees, we could help create a better and more sustainable society.

In view of the spread of COVID-19, we are highly concerned about the health and safety not only of our employees, but also of the people in the community where our business locates. As a result, during the Reporting Period, our Shanxi vineyard and Ningxia vineyard donated pandemic prevention supplies, such as facial masks, food and disinfectant which were worth over RMB50,000 to local villages, giving a hand to the villagers to fight against the virus.

#### **HKEX ESG GUIDE INDEX**

Subject areas, aspects, general disclosure and key performance indicators ("KPIs")		-	Section/ Declaration	Page number
A. Eı	nvironn	nental		
Aspe	ect A1:	Emissions		
Gene	eral Disc	losure	Protecting our Environment	60–65
Infor	mation (	on:		
(a)	the po	olicies; and		
(b)	compliance with relevant laws and regulations that have a significant impact on the issuer			
disch	narges ir	air and greenhouse gas emissions, nto water and land, and generation of nd non-hazardous waste.		
KPI A	\1.1	The types of emissions and respective emission data.	Protecting our Environment	61
KPI A	\1.2	Greenhouse gas emissions in total and intensity.	Protecting our Environment	61
KPI A	\1.3	Total hazardous waste produced and intensity.	Protecting our Environment	62
KPI A	\1.4	Total non-hazardous waste produced and intensity.	Protecting our Environment	62
KPI A	\1.5	Description of measures to mitigate emissions and results achieved.	Protecting our Environment	64–65
KPI A	A1.6	Description of how hazardous and non-hazardous wastes are handled, reduction initiatives and results achieved.	Protecting our Environment	62

Subject areas, aspects, general disclosure and key performance indicators ("KPIs")		Section/ Declaration	Page number
Aspect A	2: Use of Resources		
General D	isclosure	Protecting our Environment	60–65
	n the efficient use of resources, including ater and other raw materials.		
	sources may be used in production, in storage, asportation, in buildings, electronic equipment,		
KPI A2.1	Direct and/or indirect energy consumption by type in total and intensity.	Protecting our Environment	61
KPI A2.2	Water consumption in total and intensity.	Protecting our Environment	63
KPI A2.3	Description of energy use efficiency initiatives and results achieved.	Protecting our Environment	61
KPI A2.4	Description of whether there is any issue in sourcing water that is fit for purpose, water efficiency initiatives and results achieved.	Protecting our Environment	63
KPI A2.5	Total packaging material used for finished products and with reference to per unit produced.	Protecting our Environment	62
Aspect A	3: Environmental and Natural Resourc	es	
General D	isclosure	Green Wine Production	64–65
Policies on minimizing the issuer's significant impact on the environment and natural resources.			
KPI A3.1	Description of the significant impacts of activities on the environment and natural resources and the actions taken to manage them.	Green Wine Production	64–65

Subject areas, aspects, general disclosure and key performance indicators ("KPIs")		Section/ Declaration	Page number
B. Sc	ocial		
Empl	oyment and Labor Standards		
Aspe	ect B1: Employment		
General Disclosure		Caring for Employees	53
Infori	mation on:		
(a)	the policies; and		
(b)	compliance with relevant laws and regulations that have a significant impact on the issuer		
relating to compensation and dismissal, recruitment and promotion, working hours, rest periods, equal opportunity, diversity, anti-discrimination, and other benefits and welfare.			
KPI B	1.1 Total workforce by gender, employment type, age group and geographical region.		54
KPI B	1.2 Employee turnover rate by gender, age group and geographical region.	Employee Overview	54

Subject areas, aspects, general disclosure and key performance indicators ("KPIs")		Section/ Declaration	Page number	
Aspect B2	: Health and Safety			
General Disclosure		Caring for Employees' Health and Safety	55	
Information	on:			
(a) the	policies; and			
regu	npliance with relevant laws and lations that have a significant impact on ssuer			
_	providing a safe working environment cting employees from occupational			
KPI B2.1	Number and rate of work-related fatalities.	Not disclosed during the Reporting Period	N/A	
KPI B2.2	Lost days due to work injury.	Not disclosed during the Reporting Period	N/A	
KPI B2.3	Description of occupational health and safety measures adopted, how they are implemented and monitored.	Caring for Employees' Health and Safety	55	
Aspect B3: Development and Training				
General Disclosure		Investing in Continuous Staff Development	57–58	
Policies on improving employees' knowledge and skills for discharging duties at work. Description of training activities.				
KPI B3.1	The percentage of employees trained by gender and employee category.	Not disclosed during the Reporting Period	N/A	
KPI B3.2	The average training hours completed per employee by gender and employee category.	Investing in Continuous Staff Development	58	

## **Environmental, Social and Governance Report**

Subject areas, aspects, general disclosure and key performance indicators ("KPIs")		_	Section/ Declaration	Page number
Aspe	ect B4:	Labor Standards		
Gene	eral Disc	losure	Complying with Labor Standards	58
Inforr	mation (	on:		
(a)	the p	olicies; and		
(b)				
relati	ng to pr	reventing child and forced labor.		
KPI B	4.1	Description of measures to review employment practices to avoid child and forced labor.	Complying with Labor Standards	58
KPI B	4.2	Description of steps taken to eliminate such practices when discovered.	Complying with Labor Standards	58
Opera	ating Pr	actices		
Aspe	ect B5:	Supply Chain Management		
Gene	eral Disc	losure	Managing Suppliers	53
		managing environmental and social upply chain.		
KPI B	5.1	Number of suppliers by geographical region.	Not disclosed during the Reporting Period	N/A
KPI B5.2 Description of practices relating to engaging suppliers, number of suppliers where the practices are being implemented, how they are implemented and monitored.		to engaging suppliers, number of suppliers where the practices are being implemented, how they are	Managing Suppliers	53

## **Environmental, Social and Governance Report**

Subject areas, aspects, general disclosure and key performance indicators ("KPIs")		Section/ Declaration	Page number
Aspec	t B6: Product Responsibility		
Genera	al Disclosure	Striving for Quality	47
Inform	ation on:		
(a)	the policies; and		
(b)	compliance with relevant laws and regulations that have a significant impact on the issuer		
and p	g to health and safety, advertising, labelling rivacy matters relating to products and as provided and methods of redress.		
KPI B6	Percentage of total products sold or shipped subject to recalls for safety and health reasons.		N/A
KPI B6.	Number of products and service- related complaints received and how they are dealt with.	Not disclosed during the Reporting Period	N/A
KPI B6.	3 Description of practices relating to observing and protecting intellectual property rights.	Not applicable	N/A
KPI B6	Description of quality assurance process and recall procedures.	Ensuring Quality of Wine Making	50
KPI B6	Description of consumer data protection and privacy policies, and how they are implemented and monitored.	Protecting Privacy and Intellectual Property	N/A

## **Environmental, Social and Governance Report**

Subject areas, aspects, general disclosure and key performance indicators ("KPIs")		Section/ Declaration	Page number
Aspect	B7: Anti-Corruption		
General	Disclosure	Maintaining Business Ethics and Integrity	59
Informat	ion on:	o ,	
(a) t	ne policies; and		
r	ompliance with relevant laws and egulations that have a significant impact on ne issuer		
relating launderi	to bribery, extortion, fraud and money ng.		
KPI B7.1	Number of concluded legal cases regarding corrupt practices brought against the issuer or its employees during the reporting period and the outcomes of the cases.	Maintaining Business Ethics and Integrity	59
KPI B7.2	Description of preventive measures and whistle-blowing procedures, how they are implemented and monitored.	Maintaining Business Ethics and Integrity	59
Commui	nity		
Aspect	B8: Community Investment		
General	Disclosure	Giving back to the Community	66
the nee	on community engagement to understand ds of the communities where the issuer s and to ensure its activities take into ration the communities' interests.		
KPI B8.1	Focus areas of contribution.	Not disclosed during the Reporting Period	N/A
KPI B8.2	Resources contributed to the focus area.	Not disclosed during the Reporting Period	N/A

The Directors are pleased to present their report and the audited consolidated financial statements of the Group for FY2020.

#### LISTING ON THE GEM OF THE STOCK EXCHANGE AND REORGANISATION

The Company was incorporated in the Cayman Islands on 14 February 2012 as an exempted company with limited liability. Pursuant to the corporate reorganisation of the Group to rationalise the group structure in preparation for the Listing, the Company became the holding company of the Group in September 2017. Further details are set in the paragraph "Reorganisation" in the section headed "History, Reorganisation and Corporation Structure" to the Prospectus.

#### PRINCIPAL ACTIVITIES

The principal activity of the Company is investment holding. The principal activities and other particulars of the Company's principal subsidiaries are set out in Note 1 to Financial Statements.

#### **BUSINESS REVIEW**

A fair review of the Group's business during the year and description of principal risks and uncertainties that the Group may be facing can be found in the "Management Discussion and Analysis" section on pages 6 to 14 of this annual report. Also, the financial risks are covered in Note 33 to Financial Statements in this annual report.

In addition, discussions on the Group's environmental policies, relationships with its key stakeholders and compliance with relevant laws and regulations which have a significant impact on the Group are all contained in the "Environmental, Social and Governance Report" section on pages 38 to 73. The potential future business development of the Group is set out in the Chairlady's Statement on pages 4 to 5 and Business Review and Outlook section of the "Management Discussion and Analysis" on pages 6 to 8 of this annual report. Such discussion form part of this Report of Directors.

#### PRINCIPAL RISK AND UNCERTAINTIES

Details of principal risks and uncertainties are set out in the section headed "Management Discussion and Analysis" of this annual report on page 11.

#### **CHARITABLE DONATIONS**

During FY2020, the Group did not make any charitable donations.

#### **DIVIDEND POLICY**

The Company has adopted a dividend policy that, in recommending or declaring dividends, the Company shall maintain adequate and sufficient cash reserves for meeting its working capital requirements and future growth as well as its shareholder value. The Board has the full discretion to declare and distribute dividends to the shareholders of the Company, and any final dividend for a financial year will be subject to shareholders' approval. In proposing any dividend payout, the Board shall also take into account, among other things, the Group's financial results, cash flow situation, business conditions and strategies, expected future operations and earnings, capital requirements and expenditure plans, interests of shareholders, any restrictions on payment of dividends and any other factors the Board may consider relevant. Any payment of the dividend by the Company is also subject to any restrictions under the Companies Law of the Cayman Islands, the Articles and the Shareholders.

#### **RESULTS AND DIVIDEND**

The consolidation results of the Group for FY2020 are set out on pages 93 to 99 of this annual report.

The Board does not recommend the payment of a final dividend for FY2020.

#### CLOSURE OF THE REGISTER OF MEMBERS

The AGM will be held on Monday, 28 June 2021. The register of members of the Company will be closed from Wednesday, 23 June 2021 to Monday, 28 June 2021, both dates inclusive, during which period no transfer of Shares could be registered for determination of entitlement of the Shareholders to attend and vote at the AGM. In order to qualify for attending and voting in the AGM, all transfer documents accompanied by the relevant share certificates must be lodged with our Hong Kong branch share registrar, Tricor Investor Services Limited at Level 54, Hopewell Centre, 183 Queen's Road East, Hong Kong no later than 4:30 p.m. on Tuesday, 22 June 2021.

#### **DEED OF NON-COMPETITION**

On 1 June 2018, the Deed of Non-Competition (as defined in the Prospectus) was entered into by Ms. Judy Chan and Macmillan Equity Limited ("Macmillan Equity") in favour of the Company (for the Company and for the benefit of its subsidiaries) regarding non-competition undertakings, pursuant to which the controlling shareholders of the Company ("Controlling Shareholder(s)") unconditionally and irrevocably agrees, undertakes to and covenants with the Company (for itself and for the benefits of each other member of the Group) that they would not, and would procure that their close associates (other than any members of our Group) would not, directly or indirectly, either on their own account or in conjunction with or on behalf of any person, firm or company, among other things, carry on, participate or be interested or engaged in or acquire or hold (in each case whether as a shareholder, director, partner, agent, employee or otherwise, and whether for profit, reward or otherwise) any activity or business which competes or is likely to compete, directly or indirectly, with the business operated by the Group as described in the Prospectus. Further details of the Deed of Non-competition have been disclosed in the Prospectus under the section headed "Relationship with our Controlling Shareholders – Deed of Non-competition".

Our Company has received from each of the Controlling Shareholders an annual written declaration as to the compliance with the terms of the Deed of Non-Competition during FY2020. The independent non-executive Directors have reviewed the status of compliance and confirmed that all the undertakings under the abovementioned Deed of Non-Competition have been complied with by the Controlling Shareholders up to the date of this annual report.

#### PROPERTY, PLANT AND EQUIPMENT

Details of the movements in property and equipment of the Group during the FY2020 are set out in Note 12 to the consolidated financial statements.

#### **SHARES ISSUED IN THE YEAR**

There was no change in the Company's share capital during FY2020. As at 31 December 2020, the total number of issued Shares is 800,000,000.

#### **DISTRIBUTABLE RESERVES OF THE COMPANY**

As at 31 December 2020, the Company's reserves available for distribution to the Shareholders amounted to approximately RMB112.2 million (2019: RMB115.6 million).

#### BANK LOANS AND OTHER BORROWINGS

The Group did not have any bank loans or other borrowings as at 31 December 2020 (31 December 2019: nil).

#### **LOAN AND GUARANTEE**

During FY2020, the Group had not made any loan or provided any guarantee for loan, directly or indirectly, to the Directors, senior management of the Company, the Controlling Shareholders or their respective associates (as defined in the Listing Rules).

#### **PRE-EMPTIVE RIGHTS**

There are no provisions for pre-emptive rights under the Company's Articles or the Companies Law of the Cayman Islands which would oblige the Company to offer new Shares on a pro rata basis to existing Shareholders.

#### PURCHASE, SALE OR REDEMPTION OF THE COMPANY'S LISTED SECURITIES

During FY2020, neither the Company nor any of its subsidiaries have purchased, sold or redeemed any of the Company's listed securities.

#### **MAJOR CUSTOMERS AND SUPPLIERS**

The Group's largest customer contributed 27.7% (2019: 48.6%) of the total revenue for the year while the Group's five largest customers accounted for 64.4% (2019: 69.8%) of the total revenue for the year. The Group's largest supplier contributed 19.0% (2019: 24.3%) of the aggregation of cost of materials for the year while the Group's five largest suppliers accounted for 64.0% (2019: 82.6%) of the aggregation of cost of materials for the year. To the best of the knowledge of the Directors, none of the Directors, their respective close associates (as defined in the GEM Listing Rules) or any Shareholders (which to the best knowledge of the Directors, own more than 5% of the Company's issued shares) had any beneficial interest in any of the Group's five largest customers or suppliers referred to above.

#### TAX RELIEF AND EXEMPTION OF HOLDERS OF LISTED SECURITIES

The Company is not aware of any tax relief or exemption available to the Shareholders of the Company by reason of their respective holding of the Company's securities.

#### SHARE OPTION SCHEME

A share option scheme (the "Share Option Scheme") was adopted by the Company on 1 June 2018. The purpose of the Share Option Scheme is to enable the Company to grant options to Eligible Participants (as defined in the paragraph below) as incentives or rewards for their contribution or potential contribution to the Group.

Unless otherwise cancelled or amended, the Board is entitled at any time within the period of 10 years from the date of adoption of the Share Option Scheme to make an offer to the below eligible participants (the "Eligible Participants") of the Share Option Scheme:

- (i) any full-time or part-time employees, or potential employees, executives or officers of the Company or any of its subsidiaries;
- (ii) any Directors (including executive, non-executive and independent non-executive Directors) of the Company or any of its subsidiaries; and
- (iii) any suppliers, customers, agents and advisers who, in the sole opinion of the Board, will contribute or have contributed to our Company and/or any of its subsidiaries.

The total number of Shares which may be issued upon exercise of all options to be granted under the Share Option Scheme and any other share option schemes of the Company shall not in aggregate exceed 10% of the total number of Shares in issue as at the Listing Date, being 80,000,000 Shares. Subject to Shareholders' approval in general meeting, the Board may (i) refresh this limit at any time to 10% of the Shares in issue as at the date of the approval by the Shareholders in general meeting; and/or (ii) grant options beyond the 10% limit to Eligible Participants specially approved by the Shareholders in general meeting and the Eligible Participants are specifically identified by the Company before such approval is sought.

The total number of Shares issued and to be issued upon exercise of the options granted to each Eligible Participant (including both exercised, cancelled and outstanding options) in any 12-month period shall not exceed 1% of the total number of Shares in issue. Any further grant of options to an Eligible Participant in excess of the 1% limit shall be subject to approval by Shareholders in general meeting with such Eligible Participant and his or her close associates (or his or her associates if such Eligible Participant is a connected person) abstaining from voting.

Each of the grantees to whom an option has been granted under the Share Option Scheme shall be entitled to exercise his/her option in the manner set out in his/her offer document, provided that such period of time shall not exceed a period of ten years commencing on the date on which the option is granted. The exercise of any option shall be subject to the Shareholders in general meeting approving any necessary increase in the authorised share capital of the Company. There is no minimum period for which an option granted must be held before it can be exercised unless otherwise imposed by the Directors.

Upon acceptance of an option to subscribe for Shares granted pursuant to the Share Option Scheme (the "Option"), the Eligible Participant shall pay HK\$1.00 to the Company as consideration for the grant. The subscription price for the Shares under the Share Option Scheme shall be a price determined by the Board at its sole discretion and notified to the Participant and shall be no less than the highest of:

- (a) the official closing price of the Shares as stated in the daily quotation sheets of the Stock Exchange on the date of grant, which must be a day on which the Stock Exchange is open for business of dealing in securities;
- (b) the average of the official closing price of the Shares as stated in the daily quotation sheets of the Stock Exchange for the five business days (as defined in the GEM Listing Rules) immediately preceding the date of grant; and
- (c) the nominal value of a Share.

No share option has been granted pursuant to the Share Option Scheme since its adoption and there was no share option outstanding under the Share Option Scheme as at 31 December 2020.

#### **DIRECTORS**

The Directors during FY2020 and up to the date of this report were:

#### **Executive Directors**

Ms. Judy Chan *(Chairlady and Chief Executive Officer)*Mr. Fan Chi Chiu

#### **Non-executive Directors**

Ms. Hou Tan Tan Danielle Mr. Chow Christer Ho

#### **Independent non-executive Directors**

Mr. Ho Kent Ching-tak Mr. Lim Leung Yau Edwin Mr. Alec Peter Tracy

Pursuant to the Articles, one-third of the Directors (whether executive or non-executive) shall retire from office by rotation provided that every Director shall be subject to retirement by rotation at least once every three years. A retiring Director shall be eligible for re-election. The Company may from time to time in general meeting by ordinary resolution elect any person to be a Director either to fill a casual vacancy or as an additional Director. Any Director appointed by the Board to fill a casual vacancy shall hold office only until the first general meeting of the Company after his appointment and be subject to re-election at such meeting. Any Director appointed by the Board as an addition to the existing Board shall hold office only until the next following annual general meeting of the Company and shall then be eligible for re-election.

#### **DIRECTORS' SERVICE CONTRACTS**

Each of our executive Directors has signed a service agreement with the Company commencing on the Listing Date for a term of three years (subject to termination in certain circumstances as stipulated in the service agreement). Each of our non-executive Directors and independent non-executive Directors has signed a letter of appointment with us commencing on the Listing Date for a term of three years (subject to termination in certain circumstances as stipulated in the relevant letters of appointment). None of the Directors (including those proposed for re-election at the AGM) has a service contract which is not determinable by the Group within one year without payment of compensation (other than statutory compensation).

#### **MANAGEMENT CONTRACTS**

No contracts concerning the management and administration of the whole or any substantial part of the business of the Company were entered into or existed during FY2020.

## INDEPENDENT NON-EXECUTIVE DIRECTORS' CONFIRMATION OF INDEPENDENCE

The Company has received from each of the independent non-executive Directors an annual confirmation of their independence. The Nomination Committee has assessed the independence of the independent non-executive Directors and affirmed that all independent non-executive Directors remained independent.

## UPDATE ON THE DIRECTORS' INFORMATION UNDER RULE 17.50A(1) OF THE GEM LISTING RULES

Pursuant to Rule 17.50A(1) of the GEM Listing Rules, the Company is not aware of any changes in the Directors' information since the date of the last interim report.

# DIRECTORS' AND CHIEF EXECUTIVE'S INTERESTS AND SHORT POSITIONS IN THE SHARES, UNDERLYING SHARES OR DEBENTURES OF THE COMPANY OR ANY OF ITS ASSOCIATED CORPORATIONS

As at 31 December 2020, the interests and short positions of the Directors and chief executive of the Company in the shares (the "Shares") and underlying shares or debentures of the Company or any of its associated corporations (within the meaning of Part XV of the SFO) which were notified to the Company and the Stock Exchange pursuant to Divisions 7 and 8 of Part XV of the SFO (including interests or short positions which they were taken or deemed to have under such provisions of the SFO), or which were recorded in the register required to be kept by the Company under section 352 of the SFO, or which were notified to the Company and the Stock Exchange, pursuant to Rules 5.46 to 5.67 of the GEM Listing Rules, were as follows:

#### (i) Interests in the Company

Name of Director	Capacity/Nature of interest	Number of ordinary Shares held <sup>(1)</sup>	Approximate shareholding percentage
Ms. Judy Chan <sup>©</sup>	Interest in controlled corporation	404,820,000 (L)	50.60%
Mr. Fan Chi Chiu	Beneficial owner	600,000 (L)	0.075%

#### Notes:

- 1. The letter "L" denotes the person's long position in the Shares.
- 2. Macmillan Equity is wholly-owned by Ms. Judy Chan, and therefore Ms. Judy Chan is deemed to be interested in the 404,820,000 Shares held by Macmillan Equity pursuant to the SFO.

#### (ii) Interests in associated corporation of the Company

Name of Director	Name of associated corporation	Capacity/ Nature of interest	Number of ordinary share(s) held <sup>(1)</sup>	Approximate shareholding percentage
Ms. Judy Chan <sup>(2)</sup>	Macmillan Equity	Beneficial owner	100 (L)	100%

#### Notes:

- 1. The letter "L" denotes the person's long position in the Shares.
- Macmillan Equity is wholly-owned by Ms. Judy Chan.

Save as disclosed above, as at 31 December 2020, none of the Directors or chief executive of the Company had any interests or short positions in the Shares, underlying shares or debentures of the Company or any of its associated corporations (within the meaning of Part XV of the SFO) which were required to be notified to the Company and the Stock Exchange pursuant to Divisions 7 and 8 of Part XV of the SFO (including interests and short positions which were taken or deemed to have under the SFO), or pursuant to section 352 of the SFO, which were required to be recorded in the register referred to therein, or pursuant to Rules 5.46 to 5.67 of the GEM Listing Rules, which were to be notified to the Company and the Stock Exchange.

## SUBSTANTIAL SHAREHOLDERS' INTERESTS IN THE SHARES AND UNDERLYING SHARES OF THE COMPANY

So far as the Directors and the chief executive of the Company are aware, as at 31 December 2020, other than the Directors and Chief Executives, the following persons had or were deemed or taken to have an interest and/or short position in the shares or the underlying shares of the Company which would fall to be disclosed to the Company and the Stock Exchange under the provisions of Divisions 2 and 3 of Part XV of the SFO, or which were required to be recorded in the register of the Company required to be kept under section 336 of the SFO, or which would be, directly or indirectly, interested in 5% or more of the nominal value of any class of share capital carrying rights to vote in all circumstances at general meetings of the Company or any other members of the Group:

		Number of ordinary	Approximate shareholding
Name	Capacity/Nature of interest	Shares held(1)	percentage
Macmillan Equity <sup>(2)</sup>	Beneficial owner	404,820,000 (L)	50.60%
Palgrave Enterprises Limited ("Palgrave Enterprises")(3)	Beneficial owner	173,180,000 (L)	21.65%
Ms. Wong Shu Ying <sup>(3)</sup>	Beneficial owner	11,160,000 (L)	1.40%
	Interest in controlled corporation	173,180,000 (L)	21.65%
Mr. Chan Chun Keung <sup>(4)</sup>	Interest of spouse	184,340,000 (L)	23.04%
Mr. Ting Tan Ming	Beneficial owner	48,030,000 (L)	6.00%

#### Notes:

- 1. The letter "L" denotes the person's long position in the Shares.
- 2. Macmillan Equity is wholly-owned by Ms. Judy Chan.
- 3. Palgrave Enterprises is wholly-owned by Ms. Wong Shu Ying, and therefore Ms. Wong Shu Ying is deemed to be interested in the 173,180,000 shares held by Palgrave Enterprises pursuant to the SFO.
- 4. Mr. Chan Chun Keung, the spouse of Ms. Wong Shu Ying, is deemed to be interested in the 11,160,000 Shares held by Ms. Wong Shu Ying and the 173,180,000 Shares held by Ms. Wong Shu Ying through her controlled corporation, Palgrave Enterprises, pursuant to the SFO.

Save as disclosed above, as at 31 December 2020, the Directors were not aware of any person or corporation (other than the Directors and the Chief Executives) who had any interest or short position in the Shares or underlying shares of the Company which would fall to be disclosed to the Company under the provisions of Divisions 2 and 3 or Part XV of the SFO, or pursuant to section 336 of the SFO, which would have to be recorded in the register referred to therein

#### **ISSUE OF SHARES AND DEBENTURES**

For information on the Company's issue of shares, please refer to the paragraph headed "Issue of Shares and use of proceeds from initial public offering" in this Report.

The Company has not issued any debentures.

#### **RIGHTS TO ACQUIRE SHARES OR DEBENTURES**

Saved as disclosed above, at no time during the Year, have the Directors and the chief executive of the Company and their respective close associates (as defined under the GEM Listing Rules) had any interest in, or had been granted, or exercised any rights to subscribe for Shares or underlying shares of the Company and/or its associated corporations (within the meaning of the SFO).

Save as disclosed above in the section "Share Option Scheme", at no time during the Year was the Company, any of its subsidiaries, its associated companies or its holding companies a party to any arrangements to enable the Directors or the chief executive of the Company to hold any interests or short positions in the Shares or underlying shares in, or debentures of, the Company and/or its associated corporations (within the meaning of the SFO).

#### **EQUITY-LINKED AGREEMENTS**

Save for the Share Option Scheme, no equity-linked agreements were entered into during the Year or subsisted at the end of the Year.

#### **COMPETING INTERESTS**

During FY2020, none of the Directors, the controlling shareholders of the Company or their respective associates (as defined in the GEM Listing Rules) had any interests (other than their interest in the Company or its subsidiaries) in any business which competed or may compete, either directly or indirectly, with the business of the Group or any other conflicts of interests with the Group.

Mr. Ho Kent Ching-tak ("Mr. Ho"), an independent non-executive Director of the Company, is a director of BP Wines (AU) Pty Ltd, an entity which owns Bass Phillip, a winery based in Australia which produces and sells wine globally with the PRC being one of its target markets. Mr. Ho is also the general partner of Spectrum 28 X Fund, LP which, through BP Wines (SG) Pte. Ltd., an investment holding entity of which he is a director, has shareholding interests in BP Wines (AU) Pty Ltd.

#### CONTRACTS OF SIGNIFICANCE WITH CONTROLLING SHAREHOLDERS

During FY2020, there had been no contract of significance between the Company or any of its subsidiaries and a Controlling Shareholder (as defined in the GEM Listing Rules) or any of its subsidiaries, nor any contract of significance for the provision of services to the Company or any of its subsidiaries by a controlling shareholder or any of its subsidiaries.

## DIRECTORS' INTERESTS IN TRANSACTIONS, ARRANGEMENTS OR CONTRACTS OF SIGNIFICANCE

Save as disclosed in Note 30 to Financial Statements in this annual report, none of the Directors or any entity connected with a Director had a material interest, either directly or indirectly, in any transactions, arrangements or contracts of significance to the business of our Group, to which our Company or any of its subsidiaries was a party during the year ended 31 December 2020.

#### **RELATED PARTY TRANSACTIONS**

Details of the related party transactions of the Group for FY2020 are set out in Note 30 to Financial Statements.

Such related party transactions did not fall under the definition of "connected transaction" or "continuing connected transaction" (as defined under Chapter 20 of the GEM Listing Rules) or are fully exempt continuing connected transactions under Rule 20.74(1) or Rule 20.96 of the GEM Listing Rules.

#### CONNECTED TRANSACTIONS

During FY2020, the Group has not conducted any "one-off connected transaction" or "continuing connected transaction" (as defined under Chapter 20 of the Listing Rules) which is subject to reporting and annual review requirements under the GEM Listing Rules. The transactions disclosed in Note 30 to Financial Statements in this annual report as related party transactions did not fall under the definition of "connected transaction" or "continuing connected transaction" (as defined under Chapter 20 of the GEM Listing Rules) or are fully exempt continuing connected transactions under Rule 20.74(1) or Rule 20.96 of the GEM Listing Rules.

#### **CORPORATE GOVERNANCE**

The Company has complied with all applicable principles and the code provisions of the CG Code contained in Appendix 15 to the GEM Listing Rules during the Year (except for the deviation from CG code provision A.2.1 and A.5.1). Details of the Company's corporate governance practices are set out in the section "Corporate Governance Report" of this annual report.

Besides, to maintain high standards of corporate governance, the Company regularly reviews and maintains a sensitivity list identifying factors or developments which are likely to give rise to the emergence of inside information or development of a false market for its securities. Where applicable, the Company will publish relevant announcement relating to the Company's operation, including the information on harvest results of self-cultivated grapes, on a timely manner.

#### **ENVIRONMENTAL, SOCIAL AND GOVERNANCE**

The Group is committed to support environmental protection to ensure business development and sustainability. The Group has implemented green office practices to reduce the consumption of energy and natural resources. These practices include the use of recycled paper, reduce energy consumption by switching off idle lightings, computers and electrical appliances and the use of environmentally friendly products whenever possible. The Environmental, Social and Governance Report are set out in the section headed as the same in this annual report.

## COMPLIANCE WITH RELEVANT LAWS AND REGULATIONS AND RELATIONSHIPS WITH KEY SHAREHOLDERS

The Company has complied with all applicable laws and regulations in all material respects and maintained good relationship with its customers, suppliers, employees and investors. During the year ended 31 December 2020, there were no material and significant dispute between the Group and its employees, customers and/or suppliers.

#### **COMPLIANCE ADVISER'S INTERESTS**

As at 31 December 2020, save and except for the compliance adviser's agreement entered into between the Company and Southwest Securities (HK) Capital Limited (the "Compliance Adviser") dated 20 September 2017, neither the Compliance Adviser nor its directors, employees or close associates had any interests in relation to the Company which is required to be notified to the Group pursuant to rule 6A.32 of the GEM Listing Rules.

#### PERMITTED INDEMNITY PROVISIONS

The Articles provide that every Director shall be indemnified out of the assets of the Company against any liability, action, proceeding, claim, demand, costs, damages or expenses, including legal expenses, whatsoever which they or any of them may incur as a result of any act or failure to act in carrying out their functions other than such liability (if any) that they may incur by reason of their own actual fraud or willful defaults. The Company has arranged for appropriate insurance coverage in respect of potential legal actions against its Directors and senior management.

#### **EMOLUMENT POLICY**

The remuneration policy of the Group is to reward its employees and executives based on, among other things, the Group's operating results, individual performance and comparable market statistics. Remuneration package typically comprises of salaries, contribution to pension schemes and discretionary bonuses.

The Remuneration Committee will review annually the remuneration of all the Directors to ensure that it is attractive enough to attract and retain a competent team of executive members. The Director's fee for each of the Directors is subject to the Board's review from time to time in its discretion after taking into account the recommendation of the Remuneration Committee. The remuneration package of each of the Directors is determined by reference to market terms, seniority, experiences, duties and responsibilities of that Director within the Group.

#### RETIREMENT BENEFITS PLAN

Details of retirement benefits plan of the Group for FY2020 are set out in "Employee benefits" section of Note 2.4 to Financial Statement.

## REMUNERATION OF DIRECTORS AND FIVE INDIVIDUALS WITH HIGHEST EMOLUMENTS

Details of the Directors' remuneration and the five highest paid individuals for FY2020 are set out in Notes 7 and 8 to Financial Statements.

#### SUFFICIENCY OF PUBLIC FLOAT

Based on the information that is publicly available to the Company and within the knowledge of the Directors, the Company has maintained sufficient public float of at least 25% of the issued Shares as at the latest practicable date prior to the issue of this annual report as required under the GEM Listing Rules.

#### **EVENT AFTER THE REPORTING PERIOD**

The Group has no significant events subsequent to 31 December 2020 and up to the date of this report.

#### **AUDITOR**

Ernst & Young will retire, and being eligible, offer themselves for re-appointment at the AGM. A resolution for their re-appointment as auditor of the Company will be proposed at the AGM. There has been no change of auditor of the Company since the Listing Date.

By order of the Board

Grace Wine Holdings Limited

Judy Chan

Chairlady, Chief Executive Officer and Executive Director

Hong Kong, 19 March 2021



Ernst & Young 22/F, CITIC Tower 1 Tim Mei Avenue Central, Hong Kong 安永會計師事務所 香港中環添美道1號 中信大廈22樓 Tel 電話: +852 2846 9888 Fax 傳真: +852 2868 4432 ev.com

#### To the shareholders of Grace Wine Holdings Limited

(Incorporated in the Cayman Islands with limited liability)

#### **OPINION**

We have audited the consolidated financial statements of Grace Wine Holdings Limited (the "Company") and its subsidiaries (the "Group") set out on pages 93 to 171, which comprise the consolidated statement of financial position as at 31 December 2020, and the consolidated statement of profit or loss, the consolidated statement of comprehensive income, the consolidated statement of changes in equity and the consolidated statement of cash flows for the year then ended, and notes to the consolidated financial statements, including a summary of significant accounting policies.

In our opinion, the consolidated financial statements give a true and fair view of the consolidated financial position of the Group as at 31 December 2020, and of its consolidated financial performance and its consolidated cash flows for the year then ended in accordance with Hong Kong Financial Reporting Standards ("HKFRSs") issued by the Hong Kong Institute of Certified Public Accountants ("HKICPA") and have been properly prepared in compliance with the disclosure requirements of the Hong Kong Companies Ordinance.

#### **BASIS FOR OPINION**

We conducted our audit in accordance with Hong Kong Standards on Auditing ("HKSAs") issued by the HKICPA. Our responsibilities under those standards are further described in the *Auditor's responsibilities for the audit of the consolidated financial statements* section of our report. We are independent of the Group in accordance with the HKICPA's *Code of Ethics for Professional Accountants* (the "Code"), and we have fulfilled our other ethical responsibilities in accordance with the Code. We believe that the audit evidence we have obtained is sufficient and appropriate to provide a basis for our opinion.

#### **KEY AUDIT MATTERS**

Key audit matters are those matters that, in our professional judgement, were of most significance in our audit of the consolidated financial statements of the current period. These matters were addressed in the context of our audit of the consolidated financial statements as a whole, and in forming our opinion thereon, and we do not provide a separate opinion on these matters. For each matter below, our description of how our audit addressed the matter is provided in that context.

We have fulfilled the responsibilities described in the *Auditor's responsibilities for the audit of the consolidated financial statements* section of our report, including in relation to these matters. Accordingly, our audit included the performance of procedures designed to respond to our assessment of the risks of material misstatement of the consolidated financial statements. The results of our audit procedures, including the procedures performed to address the matters below, provide the basis for our audit opinion on the accompanying consolidated financial statements.

#### To the shareholders of Grace Wine Holdings Limited

(Incorporated in the Cayman Islands with limited liability)

#### **KEY AUDIT MATTERS (CONTINUED)**

#### Key audit matter How our audit addressed the key audit matter Valuation of biological assets As disclosed in note 16 to the consolidated financial Our audit procedures included the following: statements, the Group had biological assets during the year comprising grapes growing on bearer plants, and • We evaluated the independent external valuer's accounted for at fair value less costs to sell through competence, capability and objectivity; to the point of harvest. At the point of harvest, the valuation of the grapes was approximately RMB1.7 • We evaluated the appropriateness of the million. The estimation of the fair value less costs methodologies used in valuing the biological assets to sell of the biological assets requires significant by involving our internal valuation specialists; management judgements and estimates. • We evaluated the appropriateness of the key Independent external valuations were obtained to assist assumptions and inputs, including the estimated management with their estimate of the fair value of the market prices and growing costs, based on market biological assets. Key assumptions adopted included available data and the historical performance of the the estimated market prices and growing costs. Group; and Related disclosures are included in notes 2.4, 3 and 16 • We assessed the adequacy of the fair value to the consolidated financial statements. disclosures in relation to the biological assets.

#### To the shareholders of Grace Wine Holdings Limited

(Incorporated in the Cayman Islands with limited liability)

#### **KEY AUDIT MATTERS (CONTINUED)**

#### **Key audit matter**

#### How our audit addressed the key audit matter

Impairment assessment of goodwill allocated to the production of spirits business

As at 31 December 2020, the Group had goodwill of approximately RMB2.7 million allocated to the production of spirits cash-generating unit (the "CGU") which was acquired by the Group in 2019. The estimation of the value in use of the production of spirits CGU requires significant management judgement given this will be a new revenue stream of the Group in the future with no sales recorded during the year ended 31 December 2020.

In accordance with HKAS 36 *Impairment of Assets*, the Group is required to test goodwill for impairment at least annually, based on the recoverable amount of the cash-generating unit to which the goodwill is allocated.

An independent external professionally qualified valuer was engaged by the Group to assist management to estimate the value-in-use of the CGU, which was used to determine the recoverable amount of the CGU and whether the goodwill was impaired.

Determining the value-in-use of the CGU required significant management judgements and estimates, including those with respect to the pre-tax discounted cash flow projections based on financial budgets approved by management.

Related disclosures are included in notes 2.4, 3, and 14 to the consolidated financial statements.

Our audit procedures included the following:

- We evaluated the independent external valuer's competence, capability and objectivity;
- We obtained and reviewed the value-inuse calculation for arithmetical accuracy and reasonableness of the assumptions used based on market available data for similar products;
- We involved our internal valuation specialists to assist us to assess the methodologies applied and the key assumptions made, including the discount rate and terminal growth rate;
- We performed a sensitivity analysis for the recoverable amount of the CGU; and
- We assessed the adequacy of the goodwill disclosures in relation to the CGU.

#### To the shareholders of Grace Wine Holdings Limited

(Incorporated in the Cayman Islands with limited liability)

#### OTHER INFORMATION INCLUDED IN THE ANNUAL REPORT

The directors of the Company are responsible for the other information. The other information comprises the information included in the Annual Report, other than the consolidated financial statements and our auditor's report thereon.

Our opinion on the consolidated financial statements does not cover the other information and we do not express any form of assurance conclusion thereon.

In connection with our audit of the consolidated financial statements, our responsibility is to read the other information and, in doing so, consider whether the other information is materially inconsistent with the consolidated financial statements or our knowledge obtained in the audit or otherwise appears to be materially misstated. If, based on the work we have performed, we conclude that there is a material misstatement of this other information, we are required to report that fact. We have nothing to report in this regard.

## RESPONSIBILITIES OF THE DIRECTORS FOR THE CONSOLIDATED FINANCIAL STATEMENTS

The directors of the Company are responsible for the preparation of the consolidated financial statements that give a true and fair view in accordance with Hong Kong Financial Reporting Standards issued by the HKICPA and the disclosure requirements of the Hong Kong Companies Ordinance, and for such internal control as the directors determine is necessary to enable the preparation of consolidated financial statements that are free from material misstatement, whether due to fraud or error.

In preparing the consolidated financial statements, the directors of the Company are responsible for assessing the Group's ability to continue as a going concern, disclosing, as applicable, matters related to going concern and using the going concern basis of accounting unless the directors of the Company either intend to liquidate the Group or to cease operations or have no realistic alternative but to do so.

The directors of the Company are assisted by the Audit Committee in discharging their responsibilities for overseeing the Group's financial reporting process.

#### To the shareholders of Grace Wine Holdings Limited

(Incorporated in the Cayman Islands with limited liability)

## AUDITOR'S RESPONSIBILITIES FOR THE AUDIT OF THE CONSOLIDATED FINANCIAL STATEMENTS

Our objectives are to obtain reasonable assurance about whether the consolidated financial statements as a whole are free from material misstatement, whether due to fraud or error, and to issue an auditor's report that includes our opinion. Our report is made solely to you, as a body, and for no other purpose. We do not assume responsibility towards or accept liability to any other person for the contents of this report.

Reasonable assurance is a high level of assurance, but is not a guarantee that an audit conducted in accordance with HKSAs will always detect a material misstatement when it exists. Misstatements can arise from fraud or error and are considered material if, individually or in the aggregate, they could reasonably be expected to influence the economic decisions of users taken on the basis of these consolidated financial statements.

As part of an audit in accordance with HKSAs, we exercise professional judgement and maintain professional scepticism throughout the audit. We also:

- Identify and assess the risks of material misstatement of the consolidated financial statements, whether due
  to fraud or error, design and perform audit procedures responsive to those risks, and obtain audit evidence
  that is sufficient and appropriate to provide a basis for our opinion. The risk of not detecting a material
  misstatement resulting from fraud is higher than for one resulting from error, as fraud may involve collusion,
  forgery, intentional omissions, misrepresentations, or the override of internal control.
- Obtain an understanding of internal control relevant to the audit in order to design audit procedures that are appropriate in the circumstances, but not for the purpose of expressing an opinion on the effectiveness of the Group's internal control.
- Evaluate the appropriateness of accounting policies used and the reasonableness of accounting estimates and related disclosures made by the directors.
- Conclude on the appropriateness of the directors' use of the going concern basis of accounting and, based on the audit evidence obtained, whether a material uncertainty exists related to events or conditions that may cast significant doubt on the Group's ability to continue as a going concern. If we conclude that a material uncertainty exists, we are required to draw attention in our auditor's report to the related disclosures in the consolidated financial statements or, if such disclosures are inadequate, to modify our opinion. Our conclusions are based on the audit evidence obtained up to the date of our auditor's report. However, future events or conditions may cause the Group to cease to continue as a going concern.
- Evaluate the overall presentation, structure and content of the consolidated financial statements, including the disclosures, and whether the consolidated financial statements represent the underlying transactions and events in a manner that achieves fair presentation.
- Obtain sufficient appropriate audit evidence regarding the financial information of the entities or business
  activities within the Group to express an opinion on the consolidated financial statements. We are
  responsible for the direction, supervision and performance of the group audit. We remain solely responsible
  for our audit opinion.

#### To the shareholders of Grace Wine Holdings Limited

(Incorporated in the Cayman Islands with limited liability)

## AUDITOR'S RESPONSIBILITIES FOR THE AUDIT OF THE CONSOLIDATED FINANCIAL STATEMENTS (CONTINUED)

We communicate with the Audit Committee regarding, among other matters, the planned scope and timing of the audit and significant audit findings, including any significant deficiencies in internal control that we identify during our audit.

We also provide the Audit Committee with a statement that we have complied with relevant ethical requirements regarding independence and to communicate with them all relationships and other matters that may reasonably be thought to bear on our independence, and where applicable, actions taken to eliminate threats or safeguards applied.

From the matters communicated with the Audit Committee, we determine those matters that were of most significance in the audit of the consolidated financial statements of the current period and are therefore the key audit matters. We describe these matters in our auditor's report unless law or regulation precludes public disclosure about the matter or when, in extremely rare circumstances, we determine that a matter should not be communicated in our report because the adverse consequences of doing so would reasonably be expected to outweigh the public interest benefits of such communication.

The engagement partner on the audit resulting in this independent auditor's report is CHIU, Caroline Su Yuen.

Ernst & Young
Certified Public Accountants
Hong Kong
19 March 2021

## **Consolidated Statement of Profit or Loss**

Year ended 31 December 2020

		2020	2019
	Notes	RMB'000	RMB'000
REVENUE	5	60,224	72,709
Cost of sales		(31,686)	(40,792)
Gross profit		28,538	31,917
Other income and gains, net	5	2,409	1,951
Selling and distribution expenses		(8,084)	(4,797)
Administrative expenses		(20,683)	(24,467)
Other expenses		(179)	(99)
Finance costs	13(c)	(126)	(92)
PROFIT BEFORE TAX	6	1,875	4,413
Income tax expense	9	(2,437)	(4,383)
PROFIT/(LOSS) FOR THE YEAR AND PROFIT ATTRIBUTABLE			
TO OWNERS OF THE COMPANY		(562)	30
EARNINGS/(LOSS) PER SHARE ATTRIBUTABLE TO OWNERS			
OF THE COMPANY			
Basic and diluted (RMB cents)	11	(0.070)	0.004

## **Consolidated Statement of Comprehensive Income**

Year ended 31 December 2020

	2020 RMB'000	2019 RMB'000
PROFIT/(LOSS) FOR THE YEAR	(562)	30
THOMAN (EGGG) TOX THE TEXAS	(002)	
OTHER COMPREHENSIVE INCOME/(LOSS)		
Other comprehensive income/(loss) that may be reclassified to		
profit or loss in subsequent periods:		
Exchange differences on translation of financial information	(1,048)	731
OTHER COMPREHENSIVE INCOME/(LOSS) FOR THE YEAR, NET OF TAX	(1,048)	731
TOTAL COMPREHENSIVE INCOME/(LOSS) FOR THE YEAR AND		
TOTAL COMPREHENSIVE INCOME/(LOSS) ATTRIBUTABLE		
TO OWNERS OF THE COMPANY	(1,610)	761

## **Consolidated Statement of Financial Position**

31 December 2020

	Notes	2020 RMB'000	2019 RMB'000
NON-CURRENT ASSETS	40		7, 107
Property, plant and equipment	12	84,728	76,137
Right-of-use assets	13(a)	21,420	22,642
Deferred tax assets	22	955	-
Prepayments for acquisition of plant and equipment	18	4,238	4,128
Goodwill	14	4,087	4,087
Total non-current assets		115,428	106,994
OUDDENT ASSETS			
CURRENT ASSETS	45	// DD4	// /00
Inventories	15	66,991	66,608
Biological assets	16	-	- 0.470
Trade receivables	17	1,240	2,173
Prepayments and other receivables	18	4,399	5,633
Cash and cash equivalents	19	90,840	93,719
Total current assets		163,470	168,133
CURRENT LIABILITIES			
Trade payables	20	5,449	5,631
Other payables and accruals	21	15,179	7,782
Tax payable		1,423	3,087
Lease liabilities	13(b)	873	612
Total augment liabilities		00.004	47 440
Total current liabilities		22,924	17,112
NET CURRENT ASSETS		140,546	151,021
TOTAL ASSETS LESS CURRENT LIABILITIES		255,974	258,015

## **Consolidated Statement of Financial Position**

31 December 2020

	Notes	2020 RMB'000	2019 RMB'000
	'		
NON-CURRENT LIABILITIES			
Deferred tax liabilities	22	2,125	2,095
Deferred income		304	326
Lease liabilities	13(b)	1,080	1,519
Total non-current liabilities		3,509	3,940
Net assets		252,465	254,075
	'		
EQUITY			
Equity attributable to owners of the Company			
Issued capital	23	674	674
Reserves	24	251,791	253,401
Total equity		252,465	254,075

Judy Chan

Director

Fan Chi Chiu

Director

## **Consolidated Statement of Changes in Equity**

Year ended 31 December 2020

#### Attributable to owners of the Company

			Attributable	to owners or th	le Company		
	Issued capital	Share premium	Capital reserve	Statutory reserve funds	Exchange fluctuation reserve	Retained profits	Total
	RMB'000	RMB'000	RMB'000 (note 24(i))	RMB'000 (note 24(ii))	RMB'000 (note 24(iii))	RMB'000	RMB'000
At 1 January 2019	674	141,579	93	13,746	(5,562)	100,112	250,642
Profit for the year	-	_	-	-	_	30	30
Other comprehensive income for the year:							
Exchange differences on translation							
of financial information	_	-	_	_	731	_	731
Total comprehensive income							
for the year	_	_	_	_	731	30	761
Transfer from retained profits	_	_	_	451	_	(451)	_
Capital contribution from shareholders	_	_	2,672	_	-	_	2,672
At 31 December 2019 and							
1 January 2020	674	141,579*	2,765*	14,197*	(4,831)*	99,691*	254,075
Loss for the year	_	_	_	_	_	(562)	(562)
Other comprehensive loss for the year:						(,	(,
Exchange differences on translation							
of financial information	-	-	-	-	(1,048)	-	(1,048)
Total comprehensive loss for the year				_	(1,048)	(562)	(1,610)
Transfer from retained profits		_		677	(1,040)	(562) (677)	(1,010)
Transier from Fetamea pronto				077	<u> </u>	(077)	
At 31 December 2020	674	141,579*	2,765*	14,874*	(5,879)*	98,452*	252,465

<sup>\*</sup> These reserve accounts comprise the consolidated reserves of RMB251,791,000 (2019: RMB253,401,000) in the consolidated statement of financial position.

## **Consolidated Statement of Cash Flows**

Year ended 31 December 2020

	Notes	2020 RMB'000	2019 RMB'000
CASH FLOWS FROM OPERATING ACTIVITIES		4 075	4 412
Profit before tax		1,875	4,413
Adjustments for: Finance costs	12(0)	126	92
Bank interest income	13(c) 5		
		(595)	(890)
Depreciation of property, plant and equipment	6	9,860	10,048
Depreciation of right-of-use assets	6	1,630	1,037
Gains on disposal of items of property, plant and	г	(242)	(101)
equipment, net	5	(212) 108	(191)
Loss on disposal of items of leasehold land	13(a)	108	_
Losses arising from changes in fair value of agricultural	/	224	1.01/
produce at the date of harvest	6	331	1,016
Government grants income Write-off of inventories	5	(1,401)	(543)
	6	95	55
COVID-19-related rent concessions from lessors	13(c)	(107)	2 / 72
Equity-settled share-based payment expenses	25		2,672
		11,710	17,709
Decrease in inventories		2,410	351
Additions to biological assets		(2,630)	(2,401)
Decrease in trade receivables		933	15,951
Decrease/(increase) in prepayments and other receivables		1,201	(2,659)
Increase/(decrease) in trade payables		(182)	5,489
Decrease in other payables and accruals		(705)	(457)
Receipt of government grants		1,401	543
Treesipt of government grants		1,401	040
Cash generated from operations		14,138	34,526
Interest received		595	659
Interest paid		(126)	(92)
PRC income tax paid		(5,024)	(3,295)
Net cash flows from operating activities		9,583	31,798

## **Consolidated Statement of Cash Flows**

Year ended 31 December 2020

	Notes	2020 RMB'000	2019 RMB'000
Net cash flows from operating activities		9,583	31,798
CASH FLOWS FROM INVESTING ACTIVITIES			
		(2.700)	(4.057)
Purchases of items of property, plant and equipment		(3,798)	(4,957)
Increase in construction in progress		(7,105)	_
Proceeds from disposal of items of property,		493	212
plant and equipment  Prepayment of plant and equipment		(110)	(2,054)
Acquisition of subsidiaries	26	(110)	(12,895)
Withholding taxes paid on investing activities	20		(600)
Decrease in non-pledged time deposits with original maturity			(000)
of over three months when acquired		_	17,786
Of over three months when adquired			17,700
Net cash flows used in investing activities		(10,520)	(2,508)
CASH FLOWS FROM FINANCING ACTIVITIES			
Repayment of advances from related parties		(2)	(243)
Principal portion of lease payments		(906)	(381)
Net cash flows used in financing activities		(908)	(624)
NET INCREASE/(DECREASE) IN CASH AND CASH EQUIVALENTS		(1,845)	28,666
Cash and cash equivalents at beginning of year		93,719	64,313
Effect of foreign exchange rate changes, net		(1,034)	740
CASH AND CASH EQUIVALENTS AT END OF YEAR		90,840	93,719
ANALYSIS OF BALANCES OF CASH AND CASH EQUIVALENTS			
Cash and bank balances	19	84,840	52,193
Non-pledged time deposits with original maturity of less than			
three months when acquired		6,000	41,526
		90,840	93,719

Year ended 31 December 2020

#### 1. CORPORATE INFORMATION

Grace Wine Holdings Limited (the "Company") is a limited liability company incorporated in the Cayman Islands. The registered address of the Company is Cricket Square, Hutchins Drive, P.O. Box 2681, Grand Cayman, KY1-1111, Cayman Islands.

The Company had its listing (the "Listing") on GEM of The Stock Exchange of Hong Kong Limited (the "Stock Exchange") on 27 June 2018.

The Company is an investment holding company. The Company's principal subsidiaries were engaged in the production and distribution of wine products.

The immediate and ultimate holding company of the Company is Macmillan Equity Limited, a company incorporated in the British Virgin Islands ("BVI"). The entire issued capital of Macmillan Equity Limited is held by Ms. Judy Chan.

#### Information about subsidiaries

Particulars of the Company's principal subsidiaries are as follows:

Company nama	Place and date of incorporation/ registration and	Nominal value of issued ordinary/ registered share capital	Percentage of equity attributable to the Company		Dringing activities
Company name	place of operations		Direct	Indirect	Principal activities
Dragonet Limited	Hong Kong 3 September 1997	HK\$100	-	100	Investment holding and distribution of wine products
Shanxi Grace Vineyard Co., Limited*# (山西怡園酒莊有限公司) ("Shanxi Grace Vineyard")	People's Republic of China (the "PRC")/ Mainland China 7 August 1998	RMB46,800,000	-	100	Production and distribution of wine products
Shanxi Ziyuan Agricultural Development Co., Limited (山西紫源農業開發有限公司)** ("Shanxi Ziyuan")	PRC/Mainland China 21 November 2013	HK\$1,300,000	-	100	Planting of vines and sale of wine grapes

Year ended 31 December 2020

#### 1. CORPORATE INFORMATION (CONTINUED)

#### **Information about subsidiaries (Continued)**

Company name	Place and date of incorporation/ registration and place of operations	Nominal value of issued ordinary/ registered share capital	Percentage of equity attributable to the Company		Principal activities
		ı	Direct	Indirect	
Deep Blue Wine Trading (Shanghai) Limited*# (創平酒業貿易 (上海) 有限公司)	PRC/Mainland China 14 July 2010	US\$200,000	-	100	Distribution of wine products
Ningxia Grace Vineyard Co., Limited (寧夏怡園酒莊有限公司)** ("Ningxia Grace Vineyard")	PRC/Mainland China 12 September 2012	RMB50,000,000	-	100	Production of wine products
Xiamen Taofu Trading Co., Limited (廈門萄福貿易有限公司)*# ("Xiamen Taofu")	PRC/Mainland China 29 September 2012	US\$165,000	-	100	Distribution of wine products
Taiyuanshi Taofu Trading Co., Limited (太原市萄福貿易有限公司)*# ("Taiyuanshi Taofu")	PRC/Mainland China 9 July 2019	RMB100,000	-	100	Distribution of wine products
Fujian Dexi Wine Co., Limited (福建德熙酒業有限公司)** ("Fujian Dexi")	PRC/Mainland China 4 December 2017	RMB50,000,000	-	100	Production of spirits

#### Notes:

- \* Registered as wholly-foreign-owned enterprises under the law of the PRC
- \* For identification purpose only

No debt securities are issued by the subsidiaries of the Company above.

The above table lists the subsidiaries of the Company which, in the opinion of the directors, principally affected the results for the year or formed a substantial portion of the net assets of the Group. To give details of other subsidiaries would, in the opinion of the directors, result in particulars of excessive length.

Year ended 31 December 2020

#### 2.1 BASIS OF PRESENTATION

These financial statements have been prepared in accordance with Hong Kong Financial Reporting Standards ("HKFRSs") (which include all Hong Kong Financial Reporting Standards, Hong Kong Accounting Standards ("HKASs") and Interpretations) issued by the Hong Kong Institute of Certified Public Accountants ("HKICPA"), accounting principles generally accepted in Hong Kong and the disclosure requirements of the Hong Kong Companies Ordinance. They have been prepared under the historical cost convention, except for biological assets, which have been measured at fair value. These financial statements are presented in Renminbi ("RMB") and all values are rounded to the nearest thousand (RMB'000) except when otherwise indicated.

#### Basis of consolidation

The consolidated financial statements include the financial statements of the Company and its subsidiaries (collectively referred to as the "Group") for the year ended 31 December 2020. A subsidiary is an entity (including a structured entity), directly or indirectly, controlled by the Company. Control is achieved when the Group is exposed, or has rights, to variable returns from its involvement with the investee and has the ability to affect those returns through its power over the investee (i.e., existing rights that give the Group the current ability to direct the relevant activities of the investee).

When the Company has, directly or indirectly, less than a majority of the voting or similar rights of an investee, the Group considers all relevant facts and circumstances in assessing whether it has power over an investee including:

- (a) the contractual arrangement with the other vote holders of the investee;
- (b) rights arising from other contractual arrangements; and
- (c) the Group's voting rights and potential voting rights.

The financial statements of the subsidiaries are prepared for the same reporting period as the Company, using consistent accounting policies. The results of subsidiaries are consolidated from the date on which the Group obtains control, and continue to be consolidated until the date that such control ceases.

Profit or loss and each component of other comprehensive income are attributed to the owners of the parent of the Group and to the non-controlling interests, even if this results in the non-controlling interests having a deficit balance. All intra-group assets and liabilities, equity, income, expenses and cash flows relating to transactions between members of the Group are eliminated in full on consolidation.

Year ended 31 December 2020

#### 2.1 BASIS OF PRESENTATION (CONTINUED)

#### **Basis of consolidation (Continued)**

The Group reassesses whether or not it controls an investee if facts and circumstances indicate that there are changes to one or more of the three elements of control described above. A change in the ownership interest of a subsidiary, without a loss of control, is accounted for as an equity transaction.

If the Group loses control over a subsidiary, it derecognises (i) the assets (including goodwill) and liabilities of the subsidiary, (ii) the carrying amount of any non-controlling interest and (iii) the cumulative translation differences recorded in equity; and recognises (i) the fair value of the consideration received, (ii) the fair value of any investment retained and (iii) any resulting surplus or deficit in profit or loss. The Group's share of components previously recognised in other comprehensive income is reclassified to profit or loss or retained profits, as appropriate, on the same basis as would be required if the Group had directly disposed of the related assets or liabilities.

#### 2.2 CHANGES IN ACCOUNTING POLICIES AND DISCLOSURES

The Group has adopted the *Conceptual Framework for Financial Reporting 2018* and the following revised HKFRSs for the first time for the current year's financial statements.

Amendments to HKFRS 3 Definition of a Business

Amendments to HKFRS 9, HKAS 39 and Interest Rate Benchmark Reform

HKFRS 7

Amendment to HKFRS 16 COVID-19-Related Rent Concessions (early adopted)

Amendments to HKAS 1 and HKAS 8 Definition of Material

Year ended 31 December 2020

#### 2.2 CHANGES IN ACCOUNTING POLICIES AND DISCLOSURES (CONTINUED)

The nature and the impact of the *Conceptual Framework for Financial Reporting 2018* and the revised HKFRSs are described below:

- (a) Conceptual Framework for Financial Reporting 2018 (the "Conceptual Framework") sets out a comprehensive set of concepts for financial reporting and standard setting, and provides guidance for preparers of financial statements in developing consistent accounting policies and assistance to all parties to understand and interpret the standards. The Conceptual Framework includes new chapters on measurement and reporting financial performance, new guidance on the derecognition of assets and liabilities, and updated definitions and recognition criteria for assets and liabilities. It also clarifies the roles of stewardship, prudence and measurement uncertainty in financial reporting. The Conceptual Framework is not a standard, and none of the concepts contained therein override the concepts or requirements in any standard. The Conceptual Framework did not have any significant impact on the financial position and performance of the Group.
- (b) Amendments to HKFRS 3 clarify and provide additional guidance on the definition of a business. The amendments clarify that for an integrated set of activities and assets to be considered a business, it must include, at a minimum, an input and a substantive process that together significantly contribute to the ability to create output. A business can exist without including all of the inputs and processes needed to create outputs. The amendments remove the assessment of whether market participants are capable of acquiring the business and continue to produce outputs. Instead, the focus is on whether acquired inputs and acquired substantive processes together significantly contribute to the ability to create outputs. The amendments have also narrowed the definition of outputs to focus on goods or services provided to customers, investment income or other income from ordinary activities. Furthermore, the amendments provide guidance to assess whether an acquired process is substantive and introduce an optional fair value concentration test to permit a simplified assessment of whether an acquired set of activities and assets is not a business. The Group has applied the amendments prospectively to transactions or other events that occurred on or after 1 January 2020. The amendments did not have any impact on the financial position and performance of the Group.
- (c) Amendments to HKFRS 9, HKAS 39 and HKFRS 7 address issues affecting financial reporting in the period before the replacement of an existing interest rate benchmark with an alternative risk-free rate ("RFR"). The amendments provide temporary reliefs which enable hedge accounting to continue during the period of uncertainty before the introduction of the alternative RFR. In addition, the amendments require companies to provide additional information to investors about their hedging relationships which are directly affected by these uncertainties. The amendments did not have any impact on the financial position and performance of the Group as the Group does not have any interest rate hedging relationships.

Year ended 31 December 2020

#### 2.2 CHANGES IN ACCOUNTING POLICIES AND DISCLOSURES (CONTINUED)

(d) Amendment to HKFRS 16 provides a practical expedient for lessees to elect not to apply lease modification accounting for rent concessions arising as a direct consequence of the COVID-19 pandemic. The practical expedient applies only to rent concessions occurring as a direct consequence of the pandemic and only if (i) the change in lease payments results in revised consideration for the lease that is substantially the same as, or less than, the consideration for the lease immediately preceding the change; (ii) any reduction in lease payments affects only payments originally due on or before 30 June 2021; and (iii) there is no substantive change to other terms and conditions of the lease. The amendment is effective for annual periods beginning on or after 1 June 2020 with earlier application permitted and shall be applied retrospectively.

During the year ended 31 December 2020, certain monthly lease payments for the leases of the Group's office buildings have been reduced by the lessors as a result of the pandemic and there are no other changes to the terms of the leases. The Group has early adopted the amendment on 1 January 2020 and elected not to apply lease modification accounting for all rent concessions granted by the lessors as a result of the pandemic during the year ended 31 December 2020. Accordingly, a reduction in the lease payments arising from the rent concessions of RMB107,000 has been accounted for as a variable lease payment by derecognising part of the lease liabilities and crediting to other income for the year ended 31 December 2020.

(e) Amendments to HKAS 1 and HKAS 8 provide a new definition of material. The new definition states that information is material if omitting, misstating or obscuring it could reasonably be expected to influence decisions that the primary users of general purpose financial statements make on the basis of those financial statements. The amendments clarify that materiality will depend on the nature or magnitude of information, or both. The amendments did not have any significant impact on the financial position and performance of the Group.

Year ended 31 December 2020

## 2.3 ISSUED BUT NOT YET EFFECTIVE HONG KONG FINANCIAL REPORTING STANDARDS

The Group has not applied the following new and revised HKFRSs, that have been issued but are not yet effective, in these financial statements.

Amendments to HKFRS 3

Amendments to HKFRS 9, HKAS 39 and

HKFRS 7, HKFRS 4 and HKFRS 16

Amendments to HKFRS 10 and

HKAS 28 (2011)

HKFRS 17

Amendments to HKFRS 17

Amendments to HKAS 1

Amendments to HKAS 16

Amendments to HKAS 37

Annual Improvements to HKFRSs

2018-2020

Reference to the Conceptual Framework<sup>2</sup>
Interest Rate Benchmark Reform – Phase 2<sup>1</sup>

Sale or Contribution of Assets between an Investor and its

Associate or Joint Venture4

Insurance Contracts<sup>3</sup>

Insurance Contracts<sup>3, 6</sup>

Classification of Liabilities as Current or Non-current<sup>3,5</sup>

Property, Plant and Equipment: Proceeds before Intended Use<sup>2</sup>

Onerous Contracts - Cost of Fulfilling a Contract<sup>2</sup>

Amendments to HKFRS 1, HKFRS 9, Illustrative Examples

accompanying HKFRS 16, and HKAS 412

- Effective for annual periods beginning on or after 1 January 2021
- <sup>2</sup> Effective for annual periods beginning on or after 1 January 2022
- Effective for annual periods beginning on or after 1 January 2023
- <sup>4</sup> No mandatory effective date yet determined but available for adoption
- As a consequence of the amendments to HKAS 1, Hong Kong Interpretation 5 *Presentation of Financial Statements Classification by the Borrower of a Term Loan that Contains a Repayment on Demand Clause* was revised in October 2020 to align the corresponding wording with no change in conclusion
- As a consequence of the amendments to HKFRS 17 issued in October 2020, HKFRS 4 was amended to extend the temporary exemption that permits insurers to apply HKAS 39 rather than HKFRS 9 for annual periods beginning before 1 January 2023

Further information about those HKFRSs that are expected to be applicable to the Group is described below. Whilst management has performed an assessment of the estimated impacts of these standards, that assessment is based on the information currently available to the Group. The actual impacts upon adoption could be different to those below, depending on additional reasonable and supportable information being made available to the Group at the time of applying the standards.

Year ended 31 December 2020

# 2.3 ISSUED BUT NOT YET EFFECTIVE HONG KONG FINANCIAL REPORTING STANDARDS (CONTINUED)

Amendments to HKFRS 3 are intended to replace a reference to the previous *Framework for the Preparation and Presentation of Financial Statements* with a reference to the *Conceptual Framework for Financial Reporting* issued in June 2018 without significantly changing its requirements. The amendments also add to HKFRS 3 an exception to its recognition principle for an entity to refer to the Conceptual Framework to determine what constitutes an asset or a liability. The exception specifies that, for liabilities and contingent liabilities that would be within the scope of HKAS 37 or HK(IFRIC)-Int 21 if they were incurred separately rather than assumed in a business combination, an entity applying HKFRS 3 should refer to HKAS 37 or HK(IFRIC)-Int 21 respectively instead of the Conceptual Framework. Furthermore, the amendments clarify that contingent assets do not qualify for recognition at the acquisition date. The Group expects to adopt the amendments prospectively from 1 January 2022. Since the amendments apply prospectively to business combinations for which the acquisition date is on or after the date of first application, the Group will not be affected by these amendments on the date of transition.

Amendments to HKFRS 9, HKAS 39, HKFRS 7, HKFRS 4 and HKFRS 16 address issues not dealt with in the previous amendments which affect financial reporting when an existing interest rate benchmark is replaced with an alternative RFR. The Phase 2 amendments provide a practical expedient to allow the effective interest rate to be updated without adjusting the carrying amount when accounting for changes in the basis for determining the contractual cash flows of financial assets and liabilities, if the change is a direct consequence of the interest rate benchmark reform and the new basis for determining the contractual cash flows is economically equivalent to the previous basis immediately preceding the change. In addition, the amendments permit changes required by the interest rate benchmark reform to be made to hedge designations and hedge documentation without the hedging relationship being discontinued. Any gains or losses that could arise on transition are dealt with through the normal requirements of HKFRS 9 to measure and recognise hedge ineffectiveness. The amendments also provide a temporary relief to entities from having to meet the separately identifiable requirement when an RFR is designated as a risk component. The relief allows an entity, upon designation of the hedge, to assume that the separately identifiable requirement is met, provided the entity reasonably expects the RFR risk component to become separately identifiable within the next 24 months. Furthermore, the amendments require an entity to disclose additional information to enable users of financial statements to understand the effect of interest rate benchmark reform on an entity's financial instruments and risk management strategy. The amendments are effective for annual periods beginning on or after 1 January 2021 and shall be applied retrospectively, but entities are not required to restate the comparative information. The amendments are not expected to have any significant impact on the Group's financial statements.

Year ended 31 December 2020

# 2.3 ISSUED BUT NOT YET EFFECTIVE HONG KONG FINANCIAL REPORTING STANDARDS (CONTINUED)

Amendments to HKFRS 10 and HKAS 28 (2011) address an inconsistency between the requirements in HKFRS 10 and in HKAS 28 (2011) in dealing with the sale or contribution of assets between an investor and its associate or joint venture. The amendments require a full recognition of a gain or loss when the sale or contribution of assets between an investor and its associate or joint venture constitutes a business. For a transaction involving assets that do not constitute a business, a gain or loss resulting from the transaction is recognised in the investor's profit or loss only to the extent of the unrelated investor's interest in that associate or joint venture. The amendments are to be applied prospectively. The previous mandatory effective date of amendments to HKFRS 10 and HKAS 28 (2011) was removed by the HKICPA in January 2016 and a new mandatory effective date will be determined after the completion of a broader review of accounting for associates and joint ventures. However, the amendments are available for adoption now.

Amendments to HKAS 1 clarify the requirements for classifying liabilities as current or non-current. The amendments specify that if an entity's right to defer settlement of a liability is subject to the entity complying with specified conditions, the entity has a right to defer settlement of the liability at the end of the reporting period if it complies with those conditions at that date. Classification of a liability is unaffected by the likelihood that the entity will exercise its right to defer settlement of the liability. The amendments also clarify the situations that are considered a settlement of a liability. The amendments are effective for annual periods beginning on or after 1 January 2023 and shall be applied retrospectively. Earlier application is permitted. The amendments are not expected to have any significant impact on the Group's financial statements.

Amendments to HKAS 16 prohibit an entity from deducting from the cost of an item of property, plant and equipment any proceeds from selling items produced while bringing that asset to the location and condition necessary for it to be capable of operating in the manner intended by management. Instead, an entity recognises the proceeds from selling any such items, and the cost of those items, in profit or loss. The amendments are effective for annual periods beginning on or after 1 January 2022 and shall be applied retrospectively only to items of property, plant and equipment made available for use on or after the beginning of the earliest period presented in the financial statements in which the entity first applies the amendments. Earlier application is permitted. The amendments are not expected to have any significant impact on the Group's financial statements.

Year ended 31 December 2020

# 2.3 ISSUED BUT NOT YET EFFECTIVE HONG KONG FINANCIAL REPORTING STANDARDS (CONTINUED)

Amendments to HKAS 37 clarify that for the purpose of assessing whether a contract is onerous under HKAS 37, the cost of fulfilling the contract comprises the costs that relate directly to the contract. Costs that relate directly to a contract include both the incremental costs of fulfilling that contract (e.g., direct labour and materials) and an allocation of other costs that relate directly to fulfilling that contract (e.g., an allocation of the depreciation charge for an item of property, plant and equipment used in fulfilling the contract as well as contract management and supervision costs). General and administrative costs do not relate directly to a contract and are excluded unless they are explicitly chargeable to the counterparty under the contract. The amendments are effective for annual periods beginning on or after 1 January 2022 and shall be applied to contracts for which an entity has not yet fulfilled all its obligations at the beginning of the annual reporting period in which it first applies the amendments. Earlier application is permitted. Any cumulative effect of initially applying the amendments shall be recognised as an adjustment to the opening equity at the date of initial application without restating the comparative information. The amendments are not expected to have any significant impact on the Group's financial statements.

Annual Improvements to HKFRSs 2018–2020 sets out amendments to HKFRS 1, HKFRS 9, Illustrative Examples accompanying HKFRS 16, and HKAS 41. Details of the amendments that are expected to be applicable to the Group are as follows:

- HKFRS 9 Financial Instruments: clarifies the fees that an entity includes when assessing whether the terms of a new or modified financial liability are substantially different from the terms of the original financial liability. These fees include only those paid or received between the borrower and the lender, including fees paid or received by either the borrower or lender on the other's behalf. An entity applies the amendment to financial liabilities that are modified or exchanged on or after the beginning of the annual reporting period in which the entity first applies the amendment. The amendment is effective for annual periods beginning on or after 1 January 2022. Earlier application is permitted. The amendment is not expected to have a significant impact on the Group's financial statements.
- HKFRS 16 Leases: removes the illustration of payments from the lessor relating to leasehold improvements in Illustrative Example 13 accompanying HKFRS 16. This removes potential confusion regarding the treatment of lease incentives when applying HKFRS 16.

Year ended 31 December 2020

### 2.4 SUMMARY OF SIGNIFICANT ACCOUNTING POLICIES

#### **Business combinations and goodwill**

Business combinations are accounted for using the acquisition method. The consideration transferred is measured at the acquisition date fair value which is the sum of the acquisition date fair values of assets transferred by the Group, liabilities assumed by the Group to the former owners of the acquiree and the equity interests issued by the Group in exchange for control of the acquiree. For each business combination, the Group elects whether to measure the non-controlling interests in the acquiree that are present ownership interests and entitle their holders to a proportionate share of net assets in the event of liquidation at fair value or at the proportionate share of the acquiree's identifiable net assets. All other components of non-controlling interests are measured at fair value. Acquisition-related costs are expensed as incurred.

The Group determines that it has acquired a business when the acquired set of activities and assets includes an input and a substantive process that together significantly contribute to the ability to create outputs.

When the Group acquires a business, it assesses the financial assets and liabilities assumed for appropriate classification and designation in accordance with the contractual terms, economic circumstances and pertinent conditions as at the acquisition date. This includes the separation of embedded derivatives in host contracts of the acquiree.

If the business combination is achieved in stages, the previously held equity interest is remeasured at its acquisition date fair value and any resulting gain or loss is recognised in profit or loss.

Any contingent consideration to be transferred by the acquirer is recognised at fair value at the acquisition date. Contingent consideration classified as an asset or liability is measured at fair value with changes in fair value recognised in profit or loss. Contingent consideration that is classified as equity is not remeasured and subsequent settlement is accounted for within equity.

Goodwill is initially measured at cost, being the excess of the aggregate of the consideration transferred, the amount recognised for non-controlling interests and any fair value of the Group's previously held equity interests in the acquiree over the identifiable net assets acquired and liabilities assumed. If the sum of this consideration and other items is lower than the fair value of the net assets acquired, the difference is, after reassessment, recognised in profit or loss as a gain on bargain purchase.

After initial recognition, goodwill is measured at cost less any accumulated impairment losses. Goodwill is tested for impairment annually or more frequently if events or changes in circumstances indicate that the carrying value may be impaired. The Group performs its annual impairment test of goodwill as at 31 December. For the purpose of impairment testing, goodwill acquired in a business combination is, from the acquisition date, allocated to each of the Group's cash-generating units, or groups of cash-generating units, that are expected to benefit from the synergies of the combination, irrespective of whether other assets or liabilities of the Group are assigned to those units or groups of units.

Year ended 31 December 2020

### 2.4 SUMMARY OF SIGNIFICANT ACCOUNTING POLICIES (CONTINUED)

#### **Business combinations and goodwill (Continued)**

Impairment is determined by assessing the recoverable amount of the cash-generating unit (group of cash-generating units) to which the goodwill relates. Where the recoverable amount of the cash-generating unit (group of cash-generating units) is less than the carrying amount, an impairment loss is recognised. An impairment loss recognised for goodwill is not reversed in a subsequent period.

Where goodwill has been allocated to a cash-generating unit (or group of cash-generating units) and part of the operation within that unit is disposed of, the goodwill associated with the operation disposed of is included in the carrying amount of the operation when determining the gain or loss on the disposal. Goodwill disposed of in these circumstances is measured based on the relative value of the operation disposed of and the portion of the cash-generating unit retained.

#### Fair value measurement

Fair value is the price that would be received to sell an asset or paid to transfer a liability in an orderly transaction between market participants at the measurement date. The fair value measurement is based on the presumption that the transaction to sell the asset or transfer the liability takes place either in the principal market for the asset or liability, or in the absence of a principal market, in the most advantageous market for the asset or liability. The principal or the most advantageous market must be accessible by the Group. The fair value of an asset or a liability is measured using the assumptions that market participants would use when pricing the asset or liability, assuming that market participants act in their economic best interest.

A fair value measurement of a non-financial asset takes into account a market participant's ability to generate economic benefits by using the asset in its highest and best use or by selling it to another market participant that would use the asset in its highest and best use.

The Group uses valuation techniques that are appropriate in the circumstances and for which sufficient data are available to measure fair value, maximising the use of relevant observable inputs and minimising the use of unobservable inputs.

All assets and liabilities for which fair value is measured or disclosed in the financial statements are categorised within the fair value hierarchy, described as follows, based on the lowest level input that is significant to the fair value measurement as a whole:

Level 1	-	based on quoted prices (unadjusted) in active markets for identical assets or liabilities
Level 2	_	based on valuation techniques for which the lowest level input that is significant to the

fair value measurement is observable, either directly or indirectly

Level 3 – based on valuation techniques for which the lowest level input that is significant to the fair value measurement is unobservable

Year ended 31 December 2020

### 2.4 SUMMARY OF SIGNIFICANT ACCOUNTING POLICIES (CONTINUED)

#### **Fair value measurement (Continued)**

For assets and liabilities that are recognised in the financial statements on a recurring basis, the Group determines whether transfers have occurred between levels in the hierarchy by reassessing categorisation (based on the lowest level input that is significant to the fair value measurement as a whole) at the end of each reporting period.

### Impairment of non-financial assets

Where an indication of impairment exists, or when annual impairment testing for an asset is required (other than inventories and financial assets), the asset's recoverable amount is estimated. An asset's recoverable amount is the higher of the asset's or cash-generating unit's value in use and its fair value less costs of disposal, and is determined for an individual asset, unless the asset does not generate cash inflows that are largely independent of those from other assets or groups of assets, in which case the recoverable amount is determined for the cash-generating unit to which the asset belongs.

An impairment loss is recognised only if the carrying amount of an asset exceeds its recoverable amount. In assessing value in use, the estimated future cash flows are discounted to their present value using a pre-tax discount rate that reflects current market assessments of the time value of money and the risks specific to the asset. An impairment loss is charged to profit or loss in the period in which it arises in those expense categories consistent with the function of the impaired asset.

An assessment is made at the end of each reporting period as to whether there is an indication that previously recognised impairment losses may no longer exist or may have decreased. If such an indication exists, the recoverable amount is estimated. A previously recognised impairment loss of an asset other than goodwill is reversed only if there has been a change in the estimates used to determine the recoverable amount of that asset, but not to an amount higher than the carrying amount that would have been determined (net of any depreciation/amortisation) had no impairment loss been recognised for the asset in prior years. A reversal of such an impairment loss is credited to the statement of profit or loss in the period in which it arises.

Year ended 31 December 2020

### 2.4 SUMMARY OF SIGNIFICANT ACCOUNTING POLICIES (CONTINUED)

#### **Related parties**

A party is considered to be related to the Group if:

- (a) the party is a person or a close member of that person's family and that person
  - (i) has control or joint control over the Group;
  - (ii) has significant influence over the Group; or
  - (iii) is a member of the key management personnel of the Group or of a parent of the Group;

or

- (b) the party is an entity where any of the following conditions applies:
  - (i) the entity and the Group are members of the same group;
  - (ii) one entity is an associate or joint venture of the other entity (or of a parent, subsidiary or fellow subsidiary of the other entity);
  - (iii) the entity and the Group are joint ventures of the same third party;
  - (iv) one entity is a joint venture of a third entity and the other entity is an associate of the third entity;
  - (v) the entity is a post-employment benefit plan for the benefit of employees of either the Group or an entity related to the Group;
  - (vi) the entity is controlled or jointly controlled by a person identified in (a);
  - (vii) a person identified in (a)(i) has significant influence over the entity or is a member of the key management personnel of the entity (or of a parent of the entity); and
  - (viii) the entity, or any member of a group of which it is a part, provides key management personnel services to the Group or to the parent of the Group.

Year ended 31 December 2020

### 2.4 SUMMARY OF SIGNIFICANT ACCOUNTING POLICIES (CONTINUED)

#### Property, plant and equipment and depreciation

Property, plant and equipment, other than construction in progress, are stated at cost less accumulated depreciation and any impairment losses. The cost of an item of property, plant and equipment comprises its purchase price and any directly attributable costs of bringing the asset to its working condition and location for its intended use.

Expenditure incurred after items of property, plant and equipment have been put into operation, such as repairs and maintenance, is normally charged to the statement of profit or loss in the period in which it is incurred. In situations where the recognition criteria are satisfied, the expenditure for a major inspection is capitalised in the carrying amount of the asset as a replacement. Where significant parts of property, plant and equipment are required to be replaced at intervals, the Group recognises such parts as individual assets with specific useful lives and depreciates them accordingly.

Depreciation is calculated on the straight-line basis to write off the cost of each item of property, plant and equipment to its residual value over its estimated useful life. The principal annual rates used for this purpose are as follows:

Buildings5% to 20%Leasehold improvements5% to 10%Plant and machinery9% to 48%Furniture and fixtures10% to 48%Motor vehicles20% to 33.3%

Vineyard infrastructure 10%

Bearer plants Over the shorter of the lease terms and 5%

Where parts of an item of property, plant and equipment have different useful lives, the cost of that item is allocated on a reasonable basis among the parts and each part is depreciated separately. Residual values, useful lives and depreciation methods are reviewed, and adjusted if appropriate, at least at each financial year end.

An item of property, plant and equipment and any significant part initially recognised is derecognised upon disposal or when no future economic benefits are expected from its use or disposal. Any gain or loss on disposal or retirement recognised in the statement of profit or loss in the year the asset is derecognised is the difference between the net sales proceeds and the carrying amount of the relevant asset.

Construction in progress represents buildings under construction and bearer plants before they reach maturity, which are stated at cost less any impairment losses, and is not depreciated. Cost comprises the direct costs of construction/plantation during the period of construction/plantation. Construction in progress is reclassified to the appropriate category of property, plant and equipment when completed and ready for use.

Year ended 31 December 2020

### 2.4 SUMMARY OF SIGNIFICANT ACCOUNTING POLICIES (CONTINUED)

#### **Biological assets**

Biological assets comprise grapes before harvest in leased farms and are classified as current assets due to the short development period, prior to harvest.

Biological assets are stated at fair value less costs to sell from initial recognition up to the point of harvest, except where fair value cannot be measured reliably due to unavailability of quoted market prices and for which alternative fair value measurements are determined to be unreliable, in which case the assets are held at growing costs incurred less any accumulated impairment losses.

Once the fair value becomes reliably measurable, the biological assets are measured at fair value less costs to sell and changes in fair value are recognised in the consolidated statement of profit or loss for the period in which they arise.

Biological assets that meet the definition of bearer plants (i.e., grapevines) are within the scope of HKAS 16 *Property, Plant and Equipment*. Bearer plants are accounted for in the same way as self-constructed items of property, plant and equipment before they are in the location and condition necessary to be capable of operating in the manner intended by management. After initial recognition, bearer plants are measured at cost less any impairment before maturity. Subsequently when the bearer plants are mature, they are measured at cost, less any accumulated depreciation and impairment, with changes recognised in profit or loss.

The grapevines are presented and accounted for as bearer plants, see "property, plant and equipment". However, the fresh fruit bunches growing on the grapevines are accounted for as biological assets up to the point of harvest. Harvested grapes are transferred to inventories at fair value less costs to sell at the point of harvest. Fair value at the point of harvest is based on the selling prices for similar fruits prevailing in the market as at or close to the harvest dates.

Costs to sell include the incremental selling costs, including auctioneers' fees, commission paid to brokers and dealers and estimated costs of transport to the market but exclude finance costs and income taxes.

Year ended 31 December 2020

### 2.4 SUMMARY OF SIGNIFICANT ACCOUNTING POLICIES (CONTINUED)

#### Leases

The Group assesses at contract inception whether a contract is, or contains, a lease. A contract is, or contains, a lease if the contract conveys the right to control the use of an identified asset for a period of time in exchange for consideration.

#### Group as a lessee

The Group applies a single recognition and measurement approach for all leases, except for short-term leases and leases of low-value assets. The Group recognises lease liabilities to make lease payments and right-of-use assets representing the right to use the underlying assets.

#### (a) Right-of-use assets

Right-of-use assets are recognised at the commencement date of the lease (that is the date the underlying asset is available for use). Right-of-use assets are measured at cost, less any accumulated depreciation and any impairment losses, and adjusted for any remeasurement of lease liabilities. The cost of right-of-use assets includes the amount of lease liabilities recognised, initial direct costs incurred, and lease payments made at or before the commencement date less any lease incentives received. Right-of-use assets are depreciated on a straight-line basis over the shorter of the lease terms and the estimated useful lives of the assets as follows:

Land 5–50 years Buildings 2–5 years

If ownership of the leased asset transfers to the Group by the end of the lease term or the cost reflects the exercise of a purchase option, depreciation is calculated using the estimated useful life of the asset.

Year ended 31 December 2020

### 2.4 SUMMARY OF SIGNIFICANT ACCOUNTING POLICIES (CONTINUED)

#### **Leases (Continued)**

Group as a lessee (Continued)

#### (b) Lease liabilities

Lease liabilities are recognised at the commencement date of the lease at the present value of lease payments to be made over the lease term. The lease payments include fixed payments (including insubstance fixed payments) less any lease incentives receivable, variable lease payments that depend on an index or a rate, and amounts expected to be paid under residual value guarantees. The lease payments also include the exercise price of a purchase option reasonably certain to be exercised by the Group and payments of penalties for termination of a lease, if the lease term reflects the Group exercising the option to terminate the lease. The variable lease payments that do not depend on an index or a rate are recognised as an expense in the period in which the event or condition that triggers the payment occurs.

In calculating the present value of lease payments, the Group uses its incremental borrowing rate at the lease commencement date because the interest rate implicit in the lease is not readily determinable. After the commencement date, the amount of lease liabilities is increased to reflect the accretion of interest and reduced for the lease payments made. In addition, the carrying amount of lease liabilities is remeasured if there is a modification, a change in the lease term, a change in lease payments (e.g., a change to future lease payments resulting from a change in an index or rate) or a change in assessment of an option to purchase the underlying asset.

#### (c) Short-term leases

The Group applies the short-term lease recognition exemption to its short-term leases of buildings (that is those leases that have a lease term of 12 months or less from the commencement date and do not contain a purchase option).

Year ended 31 December 2020

### 2.4 SUMMARY OF SIGNIFICANT ACCOUNTING POLICIES (CONTINUED)

### **Investments and other financial assets**

#### Initial recognition and measurement

Financial assets are classified, at initial recognition, as subsequently measured at amortised cost, fair value through other comprehensive income, and fair value through profit or loss.

The classification of financial assets at initial recognition depends on the financial asset's contractual cash flow characteristics and the Group's business model for managing them. With the exception of trade receivables that do not contain a significant financing component or for which the Group has applied the practical expedient of not adjusting the effect of a significant financing component, the Group initially measures a financial asset at its fair value, plus in the case of a financial asset not at fair value through profit or loss, transaction costs. Trade receivables that do not contain a significant financing component or for which the Group has applied the practical expedient are measured at the transaction price determined under HKFRS 15 in accordance with the policies set out for "Revenue recognition" below.

In order for a financial asset to be classified and measured at amortised cost or fair value through other comprehensive income, it needs to give rise to cash flows that are solely payments of principal and interest ("SPPI") on the principal amount outstanding. Financial assets with cash flows that are not SPPI are classified and measured at fair value through profit or loss, irrespective of the business model.

The Group's business model for managing financial assets refers to how it manages its financial assets in order to generate cash flows. The business model determines whether cash flows will result from collecting contractual cash flows, selling the financial assets, or both. Financial assets classified and measured at amortised cost are held within a business model with the objective to hold financial assets in order to collect contractual cash flows, while financial assets classified and measured at fair value through other comprehensive income are held within a business model with the objective of both holding to collect contractual cash flows and selling. Financial assets which are not held within the aforementioned business models are classified and measured at fair value through profit or loss.

All regular way purchases and sales of financial assets are recognised on the trade date, that is, the date that the Group commits to purchase or sell the asset. Regular way purchases or sales are purchases or sales of financial assets that require delivery of assets within the period generally established by regulation or convention in the marketplace.

Year ended 31 December 2020

### 2.4 SUMMARY OF SIGNIFICANT ACCOUNTING POLICIES (CONTINUED)

# Investments and other financial assets (Continued) Subsequent measurement

The subsequent measurement of financial assets depends on their classification as follows:

#### Financial assets at amortised cost (debt instruments)

Financial assets at amortised cost are subsequently measured using the effective interest method and are subject to impairment. Gains and losses are recognised in the statement of profit or loss when the asset is derecognised, modified or impaired.

#### **Derecognition of financial assets**

A financial asset (or, where applicable, a part of a financial asset or part of a group of similar financial assets) is primarily derecognised (i.e., removed from the Group's consolidated statement of financial position) when:

- the rights to receive cash flows from the asset have expired; or
- the Group has transferred its rights to receive cash flows from the asset or has assumed an obligation to pay the received cash flows in full without material delay to a third party under a "pass-through" arrangement; and either (a) the Group has transferred substantially all the risks and rewards of the asset, or (b) the Group has neither transferred nor retained substantially all the risks and rewards of the asset, but has transferred control of the asset.

When the Group has transferred its rights to receive cash flows from an asset or has entered into a pass-through arrangement, it evaluates if, and to what extent, it has retained the risks and rewards of ownership of the asset. When it has neither transferred nor retained substantially all the risks and rewards of the asset nor transferred control of the asset, the Group continues to recognise the transferred asset to the extent of the Group's continuing involvement. In that case, the Group also recognises an associated liability. The transferred asset and the associated liability are measured on a basis that reflects the rights and obligations that the Group has retained.

Continuing involvement that takes the form of a guarantee over the transferred asset is measured at the lower of the original carrying amount of the asset and the maximum amount of consideration that the Group could be required to repay.

Year ended 31 December 2020

### 2.4 SUMMARY OF SIGNIFICANT ACCOUNTING POLICIES (CONTINUED)

#### Impairment of financial assets

The Group recognises an allowance for expected credit losses ("ECL") for all debt instruments not held at fair value through profit or loss. ECLs are based on the difference between the contractual cash flows due in accordance with the contract and all the cash flows that the Group expects to receive, discounted at an approximation of the original effective interest rate. The expected cash flows will include cash flows from the sale of collateral held or other credit enhancements that are integral to the contractual terms.

#### General approach

ECLs are recognised in two stages. For credit exposures for which there has not been a significant increase in credit risk since initial recognition, ECLs are provided for credit losses that result from default events that are possible within the next 12 months (a 12-month ECL). For those credit exposures for which there has been a significant increase in credit risk since initial recognition, a loss allowance is required for credit losses expected over the remaining life of the exposure, irrespective of the timing of the default (a lifetime ECL).

At each reporting date, the Group assesses whether the credit risk on a financial instrument has increased significantly since initial recognition. When making the assessment, the Group compares the risk of a default occurring on the financial instrument as at the reporting date with the risk of a default occurring on the financial instrument as at the date of initial recognition and considers reasonable and supportable information that is available without undue cost or effort, including historical and forward-looking information.

The Group considers a financial asset in default when contractual payments are 90 days past due. However, in certain cases, the Group may also consider a financial asset to be in default when internal or external information indicates that the Group is unlikely to receive the outstanding contractual amounts in full before taking into account any credit enhancements held by the Group. A financial asset is written off when there is no reasonable expectation of recovering the contractual cash flows.

Financial assets at amortised cost are subject to impairment under the general approach and they are classified within the following stages for measurement of ECLs except for trade receivables and contract assets which apply the simplified approach as detailed below.

- Stage 1 Financial instruments for which credit risk has not increased significantly since initial recognition and for which the loss allowance is measured at an amount equal to 12-month ECLs
- Stage 2 Financial instruments for which credit risk has increased significantly since initial recognition but that are not credit-impaired financial assets and for which the loss allowance is measured at an amount equal to lifetime ECLs
- Stage 3 Financial assets that are credit-impaired at the reporting date (but that are not purchased or originated credit-impaired) and for which the loss allowance is measured at an amount equal to lifetime ECLs

Year ended 31 December 2020

### 2.4 SUMMARY OF SIGNIFICANT ACCOUNTING POLICIES (CONTINUED)

# Impairment of financial assets (Continued) Simplified approach

For trade receivables and contract assets that do not contain a significant financing component or when the Group applies the practical expedient of not adjusting the effect of a significant financing component, the Group applies the simplified approach in calculating ECLs. Under the simplified approach, the Group does not track changes in credit risk, but instead recognises a loss allowance based on lifetime ECLs at each reporting date. The Group has established a provision matrix that is based on its historical credit loss experience, adjusted for forward-looking factors specific to the debtors and the economic environment.

#### Financial liabilities

#### Initial recognition and measurement

Financial liabilities are classified, at initial recognition, as financial liabilities at fair value through profit or loss, loans and borrowings, payables, or as derivatives designated as hedging instruments in an effective hedge, as appropriate.

All financial liabilities are recognised initially at fair value and, in the case of loans and borrowings and payables, net of directly attributable transaction costs.

The Group's financial liabilities include trade and other payables, amounts due to related companies/parties and interest-bearing bank and other borrowings.

#### Subsequent measurement

The subsequent measurement of financial liabilities depends on their classification as follows:

#### Financial liabilities at amortised cost (loans and borrowings)

After initial recognition, interest-bearing loans and borrowings are subsequently measured at amortised cost, using the effective interest rate method unless the effect of discounting would be immaterial, in which case they are stated at cost. Gains and losses are recognised in the statement of profit or loss when the liabilities are derecognised as well as through the effective interest rate amortisation process.

Amortised cost is calculated by taking into account any discount or premium on acquisition and fees or costs that are an integral part of the effective interest rate. The effective interest rate amortisation is included in finance costs in the statement of profit or loss.

Year ended 31 December 2020

### 2.4 SUMMARY OF SIGNIFICANT ACCOUNTING POLICIES (CONTINUED)

#### **Derecognition of financial liabilities**

A financial liability is derecognised when the obligation under the liability is discharged or cancelled, or expires.

When an existing financial liability is replaced by another from the same lender on substantially different terms, or the terms of an existing liability are substantially modified, such an exchange or modification is treated as a derecognition of the original liability and a recognition of a new liability, and the difference between the respective carrying amounts is recognised in the statement of profit or loss.

#### Offsetting of financial instruments

Financial assets and financial liabilities are offset and the net amount is reported in the statement of financial position if there is a currently enforceable legal right to offset the recognised amounts and there is an intention to settle on a net basis, or to realise the assets and settle the liabilities simultaneously.

#### **Inventories**

Inventories are stated at the lower of cost or the deemed cost for agricultural produce harvested from biological assets and net realisable value. Cost is determined on the weighted average basis and, in the case of work in progress and finished goods, comprises direct materials, direct labour and an appropriate proportion of overheads. Net realisable value is based on estimated selling prices less any estimated costs to be incurred to completion and disposal.

#### **Cash and cash equivalents**

For the purpose of the consolidated statement of cash flows, cash and cash equivalents comprise cash on hand and demand deposits, and short term highly liquid investments that are readily convertible into known amounts of cash, are subject to an insignificant risk of changes in value, and have a short maturity of generally within three months when acquired, less bank overdrafts which are repayable on demand and form an integral part of the Group's cash management.

For the purpose of the consolidated statement of financial position, cash and bank balances comprise cash on hand and at banks, which are not restricted as to use.

Year ended 31 December 2020

### 2.4 SUMMARY OF SIGNIFICANT ACCOUNTING POLICIES (CONTINUED)

#### Income tax

Income tax comprises current and deferred tax. Income tax relating to items recognised outside profit or loss is recognised outside profit or loss, either in other comprehensive income or directly in equity.

Current tax assets and liabilities are measured at the amount expected to be recovered from or paid to the taxation authorities, based on tax rates (and tax laws) that have been enacted or substantively enacted by the end of the reporting period, taking into consideration interpretations and practices prevailing in the countries in which the Group operates.

Deferred tax is provided, using the liability method, on all temporary differences at the end of the reporting period between the tax bases of assets and liabilities and their carrying amounts for financial reporting purposes.

Deferred tax liabilities are recognised for all taxable temporary differences, except:

- when the deferred tax liability arises from the initial recognition of goodwill or an asset or liability in a transaction that is not a business combination and, at the time of the transaction, affects neither the accounting profit nor taxable profit or loss; and
- in respect of taxable temporary differences associated with investments in subsidiaries, when the timing of the reversal of the temporary differences can be controlled and it is probable that the temporary differences will not reverse in the foreseeable future.

Deferred tax assets are recognised for all deductible temporary differences, and the carryforward of unused tax credits and any unused tax losses. Deferred tax assets are recognised to the extent that it is probable that taxable profit will be available against which the deductible temporary differences, and the carryforward of unused tax credits and unused tax losses can be utilised, except:

- when the deferred tax asset relating to the deductible temporary differences arises from the initial
  recognition of an asset or liability in a transaction that is not a business combination and, at the time
  of the transaction, affects neither the accounting profit nor taxable profit or loss; and
- in respect of deductible temporary differences associated with investments in subsidiaries, deferred tax assets are only recognised to the extent that it is probable that the temporary differences will reverse in the foreseeable future and taxable profit will be available against which the temporary differences can be utilised.

Year ended 31 December 2020

### 2.4 SUMMARY OF SIGNIFICANT ACCOUNTING POLICIES (CONTINUED)

#### **Income tax (Continued)**

The carrying amount of deferred tax assets is reviewed at the end of each reporting period and reduced to the extent that it is no longer probable that sufficient taxable profit will be available to allow all or part of the deferred tax asset to be utilised. Unrecognised deferred tax assets are reassessed at the end of each reporting period and are recognised to the extent that it has become probable that sufficient taxable profit will be available to allow all or part of the deferred tax asset to be recovered.

Deferred tax assets and liabilities are measured at the tax rates that are expected to apply to the period when the asset is realised or the liability is settled, based on tax rates (and tax laws) that have been enacted or substantively enacted by the end of the reporting period.

Deferred tax assets and deferred tax liabilities are offset if and only if the Group has a legally enforceable right to set off current tax assets and current tax liabilities and the deferred tax assets and deferred tax liabilities relate to income taxes levied by the same taxation authority on either the same taxable entity or different taxable entities which intend either to settle current tax liabilities and assets on a net basis, or to realise the assets and settle the liabilities simultaneously, in each future period in which significant amounts of deferred tax liabilities or assets are expected to be settled or recovered.

#### **Provisions**

A provision is recognised when a present obligation (legal or constructive) has arisen as a result of a past event and it is probable that a future outflow of resources will be required to settle the obligation, provided that a reliable estimate can be made of the amount of the obligation.

When the effect of discounting is material, the amount recognised for a provision is the present value at the end of the reporting period of the future expenditures expected to be required to settle the obligation. The increase in the discounted present value amount arising from the passage of time is included in finance costs in the statement in profit or loss.

#### **Government grants**

Government grants are recognised at their fair value where there is reasonable assurance that the grant will be received and all attaching conditions will be complied with. When the grant relates to an expense item, it is recognised in the profit or loss on a systematic basis over the periods that the costs, for which it is intended to compensate, are expensed.

Where the grant relates to an asset, the fair value is credited to a deferred income account and is released to the statement of profit or loss over the expected useful life of the relevant asset by equal annual instalments or deducted from the carrying amount of the asset and released to profit or loss by way of a reduced depreciation charge.

Year ended 31 December 2020

### 2.4 SUMMARY OF SIGNIFICANT ACCOUNTING POLICIES (CONTINUED)

#### **Revenue recognition**

#### Revenue from contracts with customers

Revenue from contracts with customers is recognised when control of goods or services is transferred to the customers at an amount that reflects the consideration to which the Group expects to be entitled in exchange for those goods or services.

When the consideration in a contract includes a variable amount, the amount of consideration is estimated to which the Group will be entitled in exchange for transferring the goods or services to the customer. The variable consideration is estimated at contract inception and constrained until it is highly probable that a significant revenue reversal in the amount of cumulative revenue recognised will not occur when the associated uncertainty with the variable consideration is subsequently resolved.

When the contract contains a financing component which provides the customer with a significant benefit of financing the transfer of goods or services to the customer for more than one year, revenue is measured at the present value of the amount receivable, discounted using the discount rate that would be reflected in a separate financing transaction between the Group and the customer at contract inception. When the contract contains a financing component which provides the Group with a significant financial benefit for more than one year, revenue recognised under the contract includes the interest expense accreted on the contract liability under the effective interest method. For a contract where the period between the payment by the customer and the transfer of the promised goods or services is one year or less, the transaction price is not adjusted for the effects of a significant financing component, using the practical expedient in HKFRS 15.

The Group is mainly involved in the sale of wine products. Revenue is measured based on the fair value of consideration received or receivable specified in the contracts with customers.

#### Sale of goods

Revenue from the sale of goods is recognised at the point in time when control of the asset is transferred to the customer, generally on delivery of the products. The Group does not expect to have any contracts where the period between the transfer of the promised goods to the customer and the payment by the customer exceeds one year. As a consequence, the Group does not adjust any of the transaction prices for the time value of money.

#### Tourism and servicing income

Tourism and servicing income represented income earned from the provision of services to customers staying overnight in the vineyard. Revenue is recognised over the scheduled period on a straight-line basis because the customer simultaneously receives and consumes the benefits provided by the Group.

#### Revenue from other sources

Interest income is recognised on an accrual basis using the effective interest method by applying the rate that exactly discounts the estimated future cash receipts over the expected life of the financial instrument or a shorter period, when appropriate, to the net carrying amount of the financial asset.

Year ended 31 December 2020

### 2.4 SUMMARY OF SIGNIFICANT ACCOUNTING POLICIES (CONTINUED)

#### **Contract assets**

A contract asset is the right to consideration in exchange for goods or services transferred to the customer. If the Group performs by transferring goods or services to a customer before the customer pays consideration or before payment is due, a contract asset is recognised for the earned consideration that is conditional. Contract assets are subject to impairment assessment, details of which are included in the accounting policies for impairment of financial assets.

#### **Contract liabilities**

A contract liability is recognised when a payment is receive or a payment is due (whichever is earlier). from a customer before the Group transfers the related goods or services. Contract liabilities are recognised as revenue when the Group performs under the contract (i.e., transfers control of the related goods or services to the customer).

### **Employee benefits**

#### **Pension schemes**

The Group operates a defined contribution Mandatory Provident Fund retirement benefit scheme (the "MPF Scheme") under the Mandatory Provident Fund Schemes Ordinance for those employees who are eligible to participate in the MPF Scheme. Contributions are made based on a percentage of the employees' basic salaries and are charged to the statement of profit or loss as they become payable in accordance with the rules of the MPF Scheme. The assets of the MPF Scheme are held separately from those of the Group in an independently administered fund. The Group's employer contributions vest fully with the employees when contributed into the MPF Scheme.

The employees of the Group's subsidiaries which operate in Mainland China are required to participate in central pension schemes operated by the local municipal governments. These subsidiaries are required to contribute a certain percentage of their payroll costs to the central pension schemes. The contributions are charged to the statement of profit or loss as they become payable in accordance with the rules of the central pension schemes.

Year ended 31 December 2020

### 2.4 SUMMARY OF SIGNIFICANT ACCOUNTING POLICIES (CONTINUED)

#### **Share-based payments**

#### Awarded shares/share options granted to employees and service providers

For grants of shares/share options that are conditional upon satisfying specified vesting conditions, the fair value of services received is determined by reference to the fair value of shares/share options granted at the date of grant and is expensed on a straight-line basis over the vesting period, with a corresponding increase in equity. For grants of shares/share options that vest immediately at the date of grant, the fair value of the awarded shares is recognised immediately in profit or loss.

At the end of reporting period, the Group revises its estimates of the number of the number of share options that are expected to ultimately vest. The impact of the revision of the original estimates, if any, is recognised in profit or loss such that the cumulative expense reflects the revised estimate, with a corresponding adjustment to capital reserve.

When share options are exercised, the amount previously recognised in capital reserve will be transferred to share premium. When the share options are forfeited after the vesting date or are still not exercised at the expiry date, the amount previously recognised in capital reserve will be transferred to retained profits.

#### **Borrowing costs**

Borrowing costs directly attributable to the acquisition, construction or production of qualifying assets, i.e., assets that necessarily take a substantial period of time to get ready for their intended use or sale, are capitalised as part of the cost of those assets. The capitalisation of such borrowing costs ceases when the assets are substantially ready for their intended use or sale. Investment income earned on the temporary investment of specific borrowings pending their expenditure on qualifying assets is deducted from the borrowing costs capitalised. All other borrowing costs are expensed in the period in which they are incurred. Borrowing costs consist of interest and other costs that an entity incurs in connection with the borrowing of funds.

#### **Dividends**

Final dividends are recognised as a liability when they are approved by the shareholders in a general meeting.

Interim dividends are simultaneously proposed and declared, because the Company's memorandum and articles of association grant the directors the authority to declare interim dividends. Consequently, interim dividends are recognised immediately as a liability when they are proposed and declared.

Year ended 31 December 2020

### 2.4 SUMMARY OF SIGNIFICANT ACCOUNTING POLICIES (CONTINUED)

### **Foreign currencies**

The Company's functional currency is Hong Kong Dollar ("HK\$"). Because most of the subsidiaries' functional currencies are RMB, the financial statements are presented in RMB. Each entity in the Group determines its own functional currency and items included in the financial statements of each entity are measured using that functional currency. Foreign currency transactions recorded by the entities in the Group are initially recorded using their respective functional currency rates ruling at the dates of the transactions. Monetary assets and liabilities denominated in foreign currencies are retranslated at the functional currency rates of exchange ruling at the end of the reporting period. Differences arising on settlement or translation of monetary items are taken to the statement of profit or loss.

Non-monetary items that are measured in terms of historical cost in a foreign currency are translated using the exchange rates at the dates of the initial transactions. Non-monetary items measured at fair value in a foreign currency are translated using the exchange rates at the date when the fair value was determined. The gain or loss arising on retranslation of a non-monetary item is treated in line with the recognition of the gain or loss on change in fair value of the item (i.e., translation differences on items whose fair value gain or loss is recognised in other comprehensive income or profit or loss are also recognised in other comprehensive income or profit or loss, respectively).

In determining the exchange rate on initial recognition of the related asset, expense or income on the derecognition of a non-monetary asset or non-monetary liability relating to an advance consideration, the date of initial transaction is the date on which the Group initially recognises the non-monetary asset or non-monetary liability arising from the advance consideration. If there are multiple payments or receipts in advance, the Group determines the transaction date for each payment or receipt of the advance consideration.

The functional currencies of certain overseas subsidiaries are currencies other than the RMB. As at the end of the reporting period, the assets and liabilities of these entities are translated into the presentation currency of the Company at the exchange rates ruling at the end of the reporting period and their statements of profit or loss are translated into RMB at the weighted average exchange rates for the year.

The resulting exchange differences are recognised in other comprehensive income and accumulated in the exchange fluctuation reserve. On disposal of a foreign operation, the component of other comprehensive income relating to that particular foreign operation is recognised in the statement of profit or loss.

Any goodwill arising on the acquisition of a foreign operation and any fair value adjustments to the carrying amounts of assets and liabilities arising on acquisition are treated as assets and liabilities of the foreign operation and translated at the closing rate.

For the purpose of the consolidated statement of cash flows, the cash flows of operations with functional currencies other than RMB are translated into RMB at the exchange rates ruling at the dates of the cash flows. Frequently recurring cash flows of overseas subsidiaries which arise throughout the year are translated into RMB at the weighted average exchange rates for the year.

Year ended 31 December 2020

#### 3. SIGNIFICANT ACCOUNTING JUDGEMENTS AND ESTIMATES

The preparation of the Group's financial statements requires management to make judgements, estimates and assumptions that affect the reported amounts of revenues, expenses, assets and liabilities, and their accompanying disclosures, and the disclosure of contingent liabilities. However, uncertainty about these assumptions and estimates could result in outcomes that could require a material adjustment to the carrying amounts of the assets or liabilities affected in the future.

The major judgements, estimates and assumptions, that have the most significant effect on the amounts recognised in the financial statements and have a significant risk of causing a material adjustment to the carrying amounts of assets and liabilities within the next financial year, are set out below:

#### Fair value measurements and valuation processes of biological assets

The biological assets of the Group are measured at fair value less costs to sell for financial reporting purposes. The directors of the Company have engaged a qualified external valuer to determine the appropriate valuation techniques and inputs for fair value measurements.

In estimating the fair value of biological assets, the Group uses market-observable data to the extent that they are available. Where Level 1 inputs are not available, the Group engages an independent qualified valuer to perform the valuation. Management works closely with the qualified external valuer to establish the appropriate valuation techniques and inputs to the model. Management reports the external valuer's findings to the board of directors of the Company.

#### Impairment of non-financial assets

The Group assesses whether there are any indicators of impairment for all non-financial assets at the end of the reporting period. Non-financial assets are tested for impairment when there are indicators that the carrying amounts may not be recoverable. An impairment exists when the carrying value of an asset or a cash-generating unit exceeds its recoverable amount, which is the higher of its fair value less costs to sell and its value in use. The calculation of the fair value less costs to sell is based on available data from binding sales transactions in an arm's length transaction of similar assets or observable market prices less incremental costs for disposing of the asset. When value-in-use calculations are undertaken, management must estimate the expected future cash flows from the asset or cash generating unit and choose a suitable discount rate in order to calculate the present value of those cash flows.

### Impairment of goodwill

The Group determines whether goodwill is impaired at least on an annual basis. This requires an estimation of the value in use of the cash-generating units to which the goodwill is allocated. Estimating the value in use requires the Group to make an estimate of the expected future cash flows from the cash-generating units and also to choose a suitable discount rate in order to calculate the present value of those cash flows.

Year ended 31 December 2020

#### 4. SEGMENT INFORMATION

#### **Operating segments**

HKFRS 8 *Operating Segments* requires operating segments to be identified on the basis of internal reporting about components of the Group that are regularly reviewed by the chief operating decision-maker in order to allocate resources to segments and to assess their performance. During the year, the Group revised the presentation of reportable segments because of changes in resource allocation and assessment of segment performance by the chief operation decision makers subsequent to the acquisition of Maxco Asia Limited and its subsidiary. The resources were allocated to two reporting segments, namely (i) production of wines and (ii) production of spirits.

Management monitors the results of the Group's operating segments separately for the purpose of making decisions about resource allocation and performance assessment. Segment performance is evaluated based on reportable segment's profit/(loss), which is a measure of adjusted profit/(loss) before tax. The adjusted profit/(loss) before tax is measured consistently with the Group's profit/(loss) before tax except that interest income and corporate income/(expenses) are excluded from such measurement.

Segment assets exclude deferred tax assets, cash and cash equivalents and other unallocated corporate assets as these assets are managed on a group basis.

Segment liabilities exclude tax payable, deferred tax liabilities, an amount due to a related party and other unallocated corporate liabilities as these liabilities are managed on a group basis.

Year ended 31 December 2020

# 4. **SEGMENT INFORMATION (CONTINUED)**

## **Operating segments (Continued)**

	Production of wines		Production	n of spirits	Total	
	2020	2019	2020	2019	2020	2019
	RMB'000	RMB'000	RMB'000	RMB'000	RMB'000	RMB'000
Segment revenue:						
Sales to external customers	60,224	72,709	-	-	60,224	72,709
Other revenue	1,148	929	571	-	1,719	929
	61,372	73,638	571	-	61,943	73,638
Segment results	8,250	13,822	(1,245)	(316)	7,005	13,506
Reconciliation:						
Other unallocated income					95	132
Interest income					595	890
Corporate and other					(= aaa)	(40.445)
unallocated expenses					(5,820)	(10,115)
Profit before tax					1,875	4,413
Tronc boloro tax					1,070	7,710
Segment assets	158,152	168,834	28,053	12,088	186,205	180,922
		,	.,	,		,
Reconciliation:						
Corporate and other						
unallocated assets					92,693	94,205
Total assets					278,898	275,127
Segment liabilities	(14,259)	(15,005)	(7,983)	(133)	(22,242)	(15,138)
Reconciliation:						
Corporate and other						
unallocated liabilities					(4,191)	(5,914)
טוומווטטמנכט וומטווונוכט					(4, 17 1)	(0,714)
Total liabilities					(26,433)	(21,052)
TO WILLIAM THE TOTAL THE TENTE THE T					(20,700)	(21,002)

Year ended 31 December 2020

### 4. **SEGMENT INFORMATION (CONTINUED)**

### Other segment information

	Production of wines		Production	Production of spirits		Total	
	2020 RMB'000	2019 RMB'000	2020 RMB'000	2019 RMB'000	2020 RMB'000	2019 RMB'000	
Daniel de la constant							
Depreciation of property,	(0.00.1)	(40,000)	(0.4)	(0)	(0.0.0)	(40.040)	
plant and equipment	(9,834)	(10,039)	(26)	(9)	(9,860)	(10,048)	
Depreciation of right-of-use							
assets	(1,229)	(964)	(199)	(50)	(1,428)	(1,014)	
Corporate and other							
unallocated depreciation							
of right-of-use assets	_	_	_	_	(202)	(23)	
Losses arising from changes							
in fair value of agricultural							
produce at the point of							
harvest	(331)	(1,016)	_	_	(331)	(1,016)	
Write-off inventories	(95)	(55)	_	_	(95)	(55)	
Other non-cash expenses	(108)	(00)	_	_	(108)	(00)	
			15 714	7 021		12 270	
Capital expenditures#	3,308	5,457	15,716	7,821	19,024	13,278	

<sup>\*</sup> Capital expenditure consists of additions to property, plant and equipment including asset from the acquisition of subsidiaries.

### **Geographical information**

	2020 RMB'000	2019 RMB'000
Revenue from external customers Mainland China Other jurisdictions	59,800 424	71,558 1,151
	60,224	72,709

Over 90% of the Group's non-current assets are based in the PRC during the year.

#### **Information about major customers**

Revenue from major customers of the Group which individually accounted for 10% or more of the Group's revenue was derived from production of wines segment. The respective revenue generated by the customers for each reporting period is set out below:

	2020 RMB'000	2019 RMB'000
Customer 1	16,683	N/A*
Customer 2	12,616	N/A*
Customer 3	N/A*	35,328

<sup>\*</sup> The corresponding revenue from these customers is not disclosed as its individually did not contribute 10% or more to the Group's revenue for the year.

Year ended 31 December 2020

### 5. REVENUE, OTHER INCOME AND GAINS, NET

An analysis of revenue is as follows:

	2020 RMB'000	2019 RMB'000
Revenue from contracts with customers Sales of goods	60,224	72,709

All of the Group's revenue was recognised at point in time as at the end of the reporting period.

The performance obligation for sales of goods is satisfied within one year upon delivery of wine products. No transaction prices were allocated to the remaining performance obligation (unsatisfied or partially unsatisfied) as at 31 December 2019 and 2020.

The following table shows the amounts of revenue recognised in the current reporting period that were included in the contract liabilities at the beginning of the reporting period.

	2020 RMB'000	2019 RMB'000
Sales of goods	2,383	-
Other income and gains		
	2020 RMB'000	2019 RMB'000
Other income		
Other income Bank interest income Government grants* COVID-19-related rent concessions from lessors Others	595 1,401 107 94	890 543 - 267
	2,197	1,700
Gains Gains on disposal of items of property, plant and equipment, net Foreign exchange differences, net	212 -	191 60
	212	251
Other income and gains, net	2,409	1,951

<sup>\*</sup> The Group received various government grants for attracting overseas investment, the promotion of the wine industry, support of agricultural development and stabilisation of employment in Mainland China and Hong Kong. Government grants received for which related expenditure has not yet been undertaken are included in deferred income in the statement of financial position. There were no unfulfilled conditions or contingencies relating to these grants.

Year ended 31 December 2020

### 6. PROFIT BEFORE TAX

The Group's profit before tax is arrived at after charging/(crediting):

	Notes	2020 RMB'000	2019 RMB'000
Cost of inventories sold		16,394	24,754
Employee benefit expense (including directors'			
remuneration (note 7)):			
Wages and salaries		11,570	10,760
Pension scheme contributions		4.057	1 (10
(defined contribution schemes) Equity-settled share-based payments expenses		1,057	1,612 1,461
Equity Settled Share based payments expenses			1,401
		12,627	13,833
Depreciation of property, plant and equipment	12	10,152	10,356
Less: government grants released		(22)	(46)
Less: amount capitalised into inventories		(270)	(262)
		9,860	10,048
Depreciation of right-of-use assets	13(a)	1,949	1,353
Less: amount capitalised into biological assets	13(a)	(319)	(316)
2005. ATTOUTE CAPITATION OF THE BIOLOGICAL ASSETS		(017)	(010)
		1,630	1,037
Lease payments not included in the measurement			
of lease liabilities	13(c)	163	719
Auditor's remuneration		1,277	1,226
Write-off of inventories*		95	55
Losses arising from changes in fair value of agricultural			
produce at the point of harvest*	16	331	1,016
Loss on disposal of items of leasehold land		108	_
Foreign exchange differences, net		22	(60)

<sup>\*</sup> The above items are included in "Cost of sales" in the consolidated statement of profit or loss for the year.

Year ended 31 December 2020

### 7. DIRECTORS' REMUNERATION

Directors' remuneration for the year, disclosed pursuant to the Listing Rules, section 383(1)(a), (b), (c) and (f) of the Hong Kong Companies Ordinance and Part 2 of the Companies (Disclosure of Information about Benefits of Directors) Regulation, is as follows:

	2020	2019
	RMB'000	RMB'000
Fees	1,143	1,391
Other emoluments:		
Salaries, allowances and benefits in kind	477	189
Pension scheme contributions	16	16
Equity-settled share-based payment expense	_	145
	1,636	1,741

### (a) Executive directors

	Fees RMB'000	Salaries, allowances and benefits in kind RMB'000	Pension scheme contributions RMB'000	Equity-settled share-based payment expense RMB'000	Total remuneration RMB'000
Year ended 31 December 2020					
Judy Chan	377	477	16	_	870
Fan Chi Chiu	321	-	-	_	321
	698	477	16	_	1,191
Year ended 31 December 2019					
Judy Chan	634	189	16	_	839
Fan Chi Chiu	317	-	_	145	462
	951	189	16	145	1,301

There was no arrangement under which a director waived or agreed to waive any remuneration during the year. No discretionary or performance-related bonus was paid or receivable by directors during the year.

Year ended 31 December 2020

### 7. DIRECTORS' REMUNERATION (CONTINUED)

### (b) Non-executive directors

	2020	2019
	RMB'000	RMB'000
Fees		
Hou Tan Tan Danielle	89	88
Chow Christer Ho	89	88
	178	176

There was no arrangement under which a director waived or agreed to waive any remuneration during the year. No discretionary or performance-related bonus was paid or receivable by directors during the year.

### (c) Independent non-executive directors

	2020	2019
	RMB'000	RMB'000
Fees		
Ho Kent Ching-tak	89	88
Lim Leung Yau Edwin	89	88
Alec Peter Tracy	89	88
	267	264

There was no arrangement under which a director waived or agreed to waive any remuneration during the year. No discretionary or performance-related bonus was paid or receivable by directors during the year.

Year ended 31 December 2020

### 8. FIVE HIGHEST PAID EMPLOYEES

The five highest paid employees during the year included two directors (2019: two directors). The details of directors' remuneration are set out in note 7 above. Details of the remuneration of the remaining three (2019: three) highest paid employees who are non-directors during the year are as follows:

	2020	2019
	RMB'000	RMB'000
Salaries, allowances and benefits in kind	882	946
Performance related bonuses	107	198
Pension scheme contributions	69	126
Equity-settled share-based payments	-	1,316
	1,058	2,586

The number of non-director, highest paid employees whose remuneration fell within the following bands is as follows:

	Number of employees			
	2020	2019		
Nil to HK\$1,000,000	3	1		
HK\$1,000,001 to HK\$1,500,000	-	2		
	3	3		

During the year, no remuneration was paid by the Group to the directors or any of the five highest paid employees as an inducement to join or upon joining the Group or as compensation for loss of office.

Year ended 31 December 2020

### 9. INCOME TAX

The Group is subject to income tax on an entity basis on profits arising in or derived from the jurisdictions in which members of the Group are domiciled and operate.

No provision for Hong Kong profits tax has been made for the year as the Group did not generate any assessable profits arising in Hong Kong during the year.

Under the Law of the PRC on Enterprises Income Tax (the "EIT Law") and Implementation Regulation of the EIT Law, the tax rate for the PRC subsidiaries is 25%.

According to relevant EIT Law and Implementation Regulation of the EIT Law, a wholly-owned subsidiary in agricultural operation in the PRC was exempted from Enterprise Income Tax ("EIT") on profits derived from fruit cultivation for the years ended 31 December 2020 and 2019, subject to annual review by the local PRC tax authority of the Company's subsidiaries and any future changes in the relevant tax exemption policies or regulations.

	Note	2020 RMB'000	2019 RMB'000
Current – Mainland China			
Charge for the year		3,382	4,902
Underprovision/(overprovision) in prior years		(20)	15
Deferred tax	22	(925)	(534)
Total tax charge for the year		2,437	4,383

Year ended 31 December 2020

# 9. INCOME TAX (CONTINUED)

A reconciliation of the tax expense applicable to profit before tax at the statutory rate for the jurisdictions in which the Company and the subsidiaries are domiciled to the tax expenses at the effective tax rates is as follows:

### 2020

	<b>Mainland China</b>		Hong Kong		Total		
	RMB'000	%	RMB'000	%	RMB'000	%	
Profit/(loss) before tax	7,990		(6,115)		1,875		
	·		'				
Tax at the weighted average							
applicable	1,998	25.0	(1,009)	16.5	989	52.7	
Lower tax rate for specific	•						
provinces or enacted by							
local authority	(441)		-		(441)		
Effect of withholding tax on							
the distributable profits							
of the Group's PRC							
subsidiaries	113		-		113		
Adjustments in respect of							
current tax of previous							
periods	(20)		-		(20)		
Income not subject to tax	(38)		(3)		(41)		
Temporary difference not							
recognised	111		-		111		
Expenses not deductible							
for tax	423		96		519		
Tax losses utilised from							
previous periods	(194)		-		(194)		
Tax losses not recognised	485		916	_	1,401		
Tax charge for the year	2,437	30.5	-	-	2,437	130.0	

Year ended 31 December 2020

# 9. INCOME TAX (CONTINUED)

### 2019

	Mainland China		Hong Kong		Total	
	RMB'000	%	RMB'000	%	RMB'000	%
Profit/(loss) before tax	13,482		(9,069)		4,413	
Tax at the weighted average						
applicable tax rate	3,371	25.0	(1,496)	16.5	1,875	42.5
Lower tax rate for specific						
provinces or enacted						
by local authority	(395)		-		(395)	
Effect of withholding tax on						
the distributable profits						
of the Group's PRC						
subsidiaries	295		-		295	
Adjustments in respect of						
current tax of previous						
periods	15		-		15	
Income not subject to tax	-		(147)		(147)	
Temporary difference not						
recognised	1,305		-		1,305	
Expenses not deductible						
for tax	165		486		651	
Tax losses utilised from						
previous periods	(436)		_		(436)	
Tax losses not recognised	63	_	1,157	_	1,220	
Tax charge for the year	4,383	32.5	-	-	4,383	99.3

Year ended 31 December 2020

### 10. DIVIDENDS

The board of directors does not recommend any payment of final dividend for the year ended 31 December 2020 (2019: Nil).

# 11. EARNINGS/(LOSS) PER SHARE ATTRIBUTABLE TO OWNERS OF THE COMPANY

The calculation of basic earnings/(loss) per share is based on the loss for the year attributable to owners of the Company of RMB562,000 (2019: profit of RMB30,000), and the weighted average number of ordinary shares of 800,000,000 (2019: 800,000,000) in issue during the year.

No adjustment has been made to the basic earnings/(loss) per share presented for the years ended 31 December 2020 and 2019 as the Group had no potentially dilutive ordinary shares in issue during these years.

Year ended 31 December 2020

## 12. PROPERTY, PLANT AND EQUIPMENT

	Notes	Buildings RMB'000	Leasehold improvements RMB'000	Plant and machinery RMB'000	Furniture and fixtures RMB'000	Motor vehicles RMB'000	Vineyard infrastructure RMB'000	Bearer plants RMB'000	Construction in progress RMB'000	<b>Total</b> RMB'000
31 December 2020										
At 31 December 2019 and 1 January 2020: Cost		91,786	6,627	46,410	20,198	2,526	700	3,720	89	172,056
Accumulated depreciation		(33,706)	(4,026)	(37,806)	(15,779)	(2,194)	(413)	(1,995)		(95,919)
Net carrying amount	I	58,080	2,601	8,604	4,419	332	287	1,725	89	76,137
At 1 January 2020, net of accumulated depreciation Additions Disposals and write-off Depreciation provided		58,080 29 -	2,601 - -	8,604 890 (28)	4,419 2,879 (206)	332 - -	287 - (47)	1,725 - -	89 15,226 -	76,137 19,024 (281)
during the year Transfers	6	(3,861) 71	(671) -	(2,982)	(2,041)	(84)	(85)	(428)	- (71)	(10,152) -
At 31 December 2020, net of accumulated depreciation		54,319	1,930	6,484	5,051	248	155	1,297	15,244	84,728
At 31 December 2020: Cost Accumulated depreciation		91,886 (37,567)	6,627 (4,697)	47,690 (41,206)	22,398 (17,347)	2,526 (2,278)	500 (345)	3,720 (2,423)	15,244 -	190,591 (105,863)
Net carrying amount		54,319	1,930	6,484	5,051	248	155	1,297	15,244	84,728
31 December 2019										
At 1 January 2019: Cost Accumulated depreciation		87,745 (29,879)	6,539 (3,265)	46,293 (34,156)	19,724 (15,524)	2,700 (2,469)	700 (343)	3,715 (1,573)	1,306	168,722 (87,209)
Net carrying amount		57,866	3,274	12,137	4,200	231	357	2,142	1,306	81,513
At 1 January 2019, net of accumulated depreciation Additions Acquisition of subsidiaries Disposals and write-off	26	57,866 894 - (107)	3,274 88 - -	12,137 499 23 (405)	4,200 1,723 21 (2)	231 218 - (14)	357 - - -	2,142 5 - -	1,306 2,037 - -	81,513 5,464 44 (528)
Depreciation provided during the year Transfers	6	(3,827) 3,254	(761)	(3,650)	(1,523)	(103)	(70)	(422)	- (3,254)	(10,356)
At 31 December 2019, net of accumulated depreciation		58,080	2,601	8,604	4,419	332	287	1,725	89	76,137
At 31 December 2019: Cost Accumulated depreciation		91,786 (33,706)	6,627 (4,026)	46,410 (37,806)	20,198 (15,779)	2,526 (2,194)	700 (413)	3,720 (1,995)	89 -	172,056 (95,919)
Net carrying amount		58,080	2,601	8,604	4,419	332	287	1,725	89	76,137

In prior years, the Group received a residential flat from the Shanxi government as a result of being a significant taxpayer in the region. The Group is in the process of applying for the property certificate. The carrying value for this residential flat as at 31 December 2020 was RMB337,000 (2019: RMB360,000).

Year ended 31 December 2020

## 13. LEASES

#### The Group as a lessee

The Group has lease contracts for certain of its offices, staff quarters and warehouses used in its operations. Lump sum payments were made upfront to acquire the leased land from the owners with lease periods of 50 years, and no ongoing payments will be made under the terms of these land leases. Leases of buildings generally have lease terms between 2 and 5 years, while farmland generally has lease terms of 5 years. Other buildings generally have lease terms of 12 months or less. Generally, the Group is restricted from assigning and subleasing the leased assets outside the Group.

#### (a) Right-of-use assets

The carrying amounts of the Group's right-of-use assets and the movements during the year are as follows:

		Leasehold			
		land	Buildings	Farmland	Total
	Notes	RMB'000	RMB'000	RMB'000	RMB'000
A		40.740	4.040	0	45.540
As at 1 January 2019		13,713	1,819	8	15,540
Additions		-	685	_	685
Additions as a result of					
acquisition of subsidiaries	26	7,770	_	-	7,770
Depreciation charge	6	(885)	(465)	(3)	(1,353)
As at 21 December 2010 and					
As at 31 December 2019 and		00 500		_	00.740
1 January 2020		20,598	2,039	5	22,642
Additions		-	835	-	835
Disposal		(108)	-	-	(108)
Depreciation charge	6	(981)	(965)	(3)	(1,949)
As at 21 December 2022		40 500	4.000	2	24.422
As at 31 December 2020		19,509	1,909	2	21,420

Year ended 31 December 2020

## 13. LEASES (CONTINUED)

## The Group as a lessee (Continued)

### (b) Lease liabilities

The carrying amount of lease liabilities and the movements during the year are as follows:

	2020	2019
	RMB'000	RMB'000
Carrying amount at 1 January	2,131	1,827
New leases	835	685
Accretion of interest recognised during the year	126	92
COVID-19-related rent concessions from lessors	(107)	_
Payments	(1,032)	(473)
Carrying amount at 31 December	1,953	2,131
Analysed into:		
Current portion	873	612
Non-current portion	1,080	1,519

The maturity analysis of lease liabilities is disclosed in the note 33 to the financial statements.

As disclosed in note 2.2(d) to the financial statements, the Group has early adopted the amendment to HKFRS 16 and applied the practical expedient to all eligible rent concessions granted by the lessors for leases of office buildings during the year.

### (c) The amounts recognised in profit or loss in relation to leases are as follows:

	Note	2020 RMB'000	2019 RMB'000
	NOLE	KIVID 000	TAIVID 000
Interest on lease liabilities		126	92
Depreciation charge of right-of-use assets		1,949	1,353
Expense relating to short-term leases and			
other leases with remaining lease terms			
ended on or before 31 December 2019			
(included in administrative expenses)	6	163	719
COVID-19-related rent concessions from lessors		(107)	_
Loss on disposal of items of leasehold land		108	_
Total amount recognised in profit or loss		2,239	2,164

Year ended 31 December 2020

## 14. GOODWILL

	Note	2020 RMB'000	2019 RMB'000
At the beginning of the year:			
Cost		4,087	1,361
Net carrying amount		4,087	1,361
Carrying amount at the beginning of the year		4,087	1,361
Acquisition of subsidiaries	26	_	2,726
Cost at the end of the year		4,087	4,087
At the end of the year:			
Cost		4,087	4,087
Net carrying amount		4,087	4,087

## Impairment testing of goodwill

Goodwill acquired through business combinations is allocated to the following cash-generating units for impairment testing:

- Online sales cash-generating unit; and
- Production of spirits cash-generating unit

The carrying amount of goodwill allocated to each of the cash-generating units is as follows:

	Online sales		Production of spirits		Total	
	2020	2019	2020	2019	2020	2019
	RMB'000	RMB'000	RMB'000	RMB'000	RMB'000	RMB'000
Carrying amount of goodwill	1,361	1,361	2,726	2,726	4,087	4,087

Year ended 31 December 2020

## 14. GOODWILL (CONTINUED)

## Impairment testing of goodwill (Continued)

#### Online sales cash-generating unit

The recoverable amount of the online sales cash-generating unit has been determined based on a value-inuse calculation using cash flow projections based on financial budgets covering a five-year period approved by senior management. The pre-tax discount rate applied to the cash flow projections is 22.1% (2019: 23.3%). The growth rate used to extrapolate the cash flows beyond the five-year period is 3% (2019: 3%).

Assumptions were used in the value-in-use calculation of the online sales cash-generating unit for 31 December 2020 and 2019. The following describes each key assumption on which management has based its cash flow projections to undertake impairment testing of goodwill:

Budgeted gross margins – The basis used to determine the value assigned to the budgeted gross margins is the average gross margins achieved in the year immediately before the budget year, and expected market development.

Discount rate – the discount rate used is before tax and reflects specific risks relating to the relevant unit.

Growth rate – the growth rate is based on management expectation of the long-term forecast growth rate of the product.

### Production of spirits cash-generating unit

The recoverable amount of the production of spirits cash-generating unit has been determined based on a value-in-use calculation using cash flow projections based on financial budgets covering a five-year period approved by senior management. The pre-tax discount rate applied to the cash flow projections is 21.7% (2019: 24.8%). The growth rate used to extrapolate the cash flows beyond the five-year period is 3% (2019: 3%).

Year ended 31 December 2020

## 14. GOODWILL (CONTINUED)

### Impairment testing of goodwill (Continued)

### **Production of spirits cash-generating unit (Continued)**

Assumptions were used in the value-in-use calculation of the production of spirits cash-generating unit for 31 December 2020 and 2019. The following describes each key assumption on which management has based its cash flow projections to undertake impairment testing of goodwill:

Budgeted selling price – The basis used to determine the value assigned to the budgeted selling price is based on industry comparison.

Discount rate – the discount rate used is before tax and reflects specific risks relating to the relevant unit.

Growth rate – the growth rate is based on management expectation of the long-term forecast growth rate of the product.

The determination of the recoverable amount of the production of spirits cash-generating unit was particularly sensitive to changes in the discount rate for the year ended 31 December 2020. In the opinion of the Company's directors, an increase in the pre-tax discount rate by 1% to 22.7% would cause the headroom of RMB1,108,000 to be zero.

### 15. INVENTORIES

	2020	2019
	RMB'000	RMB'000
Raw materials	3,922	3,300
Work in progress	53,152	54,805
Finished goods	9,917	8,503
	66,991	66,608

Year ended 31 December 2020

### 16. BIOLOGICAL ASSETS

Movements of biological assets, representing grapes growing on bearer plants, are summarised as follows:

		2020	2019
	Note	RMB'000	RMB'000
At the beginning of the year		_	_
Increase due to cultivation		2,017	2,717
Losses arising from changes in fair value of agricultural			
produce at the point of harvest	6	(331)	(1,016)
Transfer of harvested grapes to inventories		(1,686)	(1,701)
At the end of the year		_	_

During the year, the Group harvested 187.0 tonnes (2019: 175.8 tonnes) of grapes. The directors measured the fair value less costs to sell of grapes at harvest based on market prices as at or close to the harvest dates.

Cultivation costs incurred are accounted for as additions to the biological assets. All grapes are harvested annually from late August to October of each year. After the harvest, plantation works commence again on the farmland. The directors consider that there was no active market for the grapes before harvest. The market approach is adopted to value the harvested grapes (the "Agricultural Produce") and the cost approach is adopted to value the immature grapes (the "Immature Grapes") during the growing period. The costs of direct raw materials, direct labour, labour service, cultivation cost incurred during the growing period, including fertilisers, water, pesticides and other direct costs including rentals of the farmland, have been considered in the determination of the fair values during the growing period and these costs approximate to their fair values. During the harvesting period, the market approach is adopted whereby the fair values of the Agricultural Produce are calculated to be the product of the market price and estimated quantities of the Agricultural Produce after deducting reasonable costs related to selling.

The fair value measurement of the grapes is categorised as level 3 fair value measurement within the three-level fair value hierarchy as defined in HKFRS 13 *Fair Value Measurement*. Significant unobservable inputs are mainly the replacement cost for the Immature Grapes and the market price for harvested grapes.

During the year, no transfers occurred between levels in the hierarchy.

The fair values were determined by an independent professionally qualified valuer, Avista Valuation Advisory Limited, with reference to market-determined prices, cultivation areas, species, growing conditions, and costs incurred. Avista Valuation Advisory Limited is located at 23rd Floor, Siu On Centre, 188 Lockhart Road, Wanchai, Hong Kong.

Year ended 31 December 2020

## 16. BIOLOGICAL ASSETS (CONTINUED)

The fair values of agricultural produce are calculated based on the inputs to the valuation techniques used. The following table gives information about how the fair values of these biological assets are determined (in particular, the valuation techniques and inputs used), as well as the fair value hierarchy in which the fair value measurements are categorised (Levels 1 to 3) based on the degree to which the inputs to the fair value measurements are observable.

Biological assets	Fair value hierarchy	Valuation techniques and key inputs	Significant unobservable inputs	Relationship of unobservable inputs to fair value	Range
2101081001 000010	- Included the	noy inpute	pato	to rail value	Manage
Immature Grapes	3	Replacement cost approach	Various costs for replacing	The higher the costs incurred, the higher the fair value	Not applicable
		The key input is: Various costs for replacing			
Agricultural Produce	3	Market approach	Market price of grapes	The higher the market price, the higher the	2020: RMB9.0 per kg to RMB11.0 per kg;
		The key input is:		fair value	(2019: RMB9.5 per kg
		Market price per kilogram ("kg") of			to RMB11.5 per kg); varies for different
		grapes			types of grapes

### 17. TRADE RECEIVABLES

	Notes	2020 RMB'000	2019 RMB'000
Trade receivables from third parties Due from related companies Impairment	(ii)	1,226 14 _*	2,129 44 _*
Trade receivables	(i)	1,240	2,173

<sup>\*</sup> Less than RMB1,000.

The Group's trading terms with its customers are normally payment in advance, except for the online sales customers and customers with long trading history which are on credit. The credit period is generally for a period from one to three months. The Group seeks to apply strict control over its outstanding receivables to minimise credit risk. Overdue balances are reviewed regularly by senior management. The Group does not hold any collateral or other credit enhancements over its trade receivable balances. Trade receivables are non-interest-bearing.

Year ended 31 December 2020

## 17. TRADE RECEIVABLES (CONTINUED)

Notes:

#### (i) Trade receivables

An ageing analysis of the trade receivables, based on the invoice date and net of loss allowance, is as follows:

	2020	2019
	RMB'000	RMB'000
Within 30 days	1,240	2,173

The movements in the loss allowance for impairment of trade receivables are as follows:

	2020	2019
	RMB'000	RMB'000
At beginning of year	_*	(2)
Impairment losses, net	_*	2
At end of year	_*	_*

<sup>\*</sup> Less than RMB1,000.

An impairment analysis is performed at each reporting date using a provision matrix to measure expected credit losses. The provision rates are based on days past due for groupings of various customer segments with similar loss patterns (i.e., by customer type and credit rating). The calculation reflects the probability-weighted outcome, the time value of money and reasonable and supportable information that is available at the reporting date about past events, current conditions and forecasts of future economic conditions. Generally, trade receivables are written off if past due for more than six months and are not subject to enforcement activity.

Year ended 31 December 2020

## 17. TRADE RECEIVABLES (CONTINUED)

Notes: (Continued)

#### (i) Trade receivables (Continued)

Set out below is the information about the credit risk exposure on the Group's trade receivables using a provision matrix:

#### As at 31 December 2020

	_	Past due	
	Current	Less than	Total
	ourrent	Timonui	Total
Expected credit loss rate	0.01%	0.50%	0.02%
Gross carrying amount (RMB'000)	1,211	29	1,240
Expected credit losses (RMB'000)	_*	_*	_*

<sup>\*</sup> Less than RMB1,000.

### As at 31 December 2019

	_	Past due	
	Current	Less than 1 month	Total
Expected credit loss rate	0.01%	0.50%	0.02%
Gross carrying amount (RMB'000)	2,140	33	2,173
Expected credit losses (RMB'000)	_*	_*	_*

Less than RMB1,000.

Year ended 31 December 2020

## 17. TRADE RECEIVABLES (CONTINUED)

Notes: (Continued)

#### (ii) Due from related parties

		2020	2019
	Notes	RMB'000	RMB'000
Chan Kwan	(a)	-	6
Chan Chun Keung	(b)	14	38
		14	44

#### Notes:

- (a) Chan Kwan is a brother of Judy Chan.
- (b) Chan Chun Keung is the father of Judy Chan and spouse of Wong Shu Ying.

The balances are unsecured, non-interest-bearing and have repayment terms of 90 days, which are on credit terms similar to those offered to other customers.

## 18. PREPAYMENTS AND OTHER RECEIVABLES

	2020 RMB'000	2019 RMB'000
NON-CURRENT		
Prepayments for acquisition of plant and equipment	4,238	4,128
CURRENT		
Prepayments	3,146	2,546
Deposits and other receivables	770	1,041
VAT recoverable	483	2,046
	4,399	5,633

Deposits and other receivables mainly represent rental deposits and deposits with suppliers. Where applicable, an impairment analysis is performed on deposits and other receivables at each reporting date by considering the probability of default of comparable companies with published credit ratings. In the situation where no comparable companies with credit ratings can be identified, expected credit losses are estimated by a loss rate approach with reference to the historical loss record of the Group. The loss rate is adjusted to reflect the current conditions and forward-looking information, as appropriate.

Year ended 31 December 2020

### 18. PREPAYMENTS AND OTHER RECEIVABLES (CONTINUED)

As at 31 December 2020 and 2019, the Group has concluded that the probability of default and loss rate are low and the financial impact of expected credit losses for deposits and other receivables under HFKRS 9 was insignificant for the years ended 31 December 2020 and 2019. The financial assets included in the above balances relate to receivables for which there was no recent history of default and past due amounts. As at 31 December 2020 and 2019, the loss allowance was assessed to be minimal.

## 19. CASH AND CASH EQUIVALENTS

	2020	2019
	RMB'000	RMB'000
Cash and bank balances	84,840	52,193
Time deposits	6,000	41,526
	90,840	93,719

At the end of the reporting period, the cash and cash equivalents of the Group denominated in RMB amounted to RMB76,662,000 (2019: RMB72,032,000). The RMB is not freely convertible into other currencies, however, under Mainland China's Foreign Exchange Control Regulations and Administration of Settlement, Sale and Payment of Foreign Exchange Regulations, the Group is permitted to exchange RMB for other currencies through banks authorised to conduct foreign exchange business.

Cash at banks earns interest at floating rates based on daily bank deposit rates. Short term time deposits are made for varying periods of between one day and three months depending on the immediate cash requirements of the Group, and earn interest at the respective short term time deposit rates. The bank balances are deposited with creditworthy banks with no recent history of default.

### 20. TRADE PAYABLES

As at the end of the reporting period, an ageing analysis of the trade payables, based on the invoice date, is as follows:

	2020	2019
	RMB'000	RMB'000
Within 30 days	800	1,628
31 to 90 days	4,649	3,934
91 days to 1 year	_	69
	5,449	5,631

The trade payables are non-interest-bearing and are normally settled on terms of 30 to 90 days.

Year ended 31 December 2020

## 21. OTHER PAYABLES AND ACCRUALS

	Notes	2020 RMB'000	2019 RMB'000
Accruals		1,429	1,366
Other payables	(i)	10,049	3,784
Contract liabilities	(ii)	3,654	2,583
Deferred revenue		22	22
Due to related parties	(iii)	25	27
		15,179	7,782

#### Notes:

- (i) Other payables are non-interest-bearing and have an average term of 30 to 90 days.
- (ii) Contract liabilities mainly represent short-term advances received to deliver wine products. The contract liabilities balance as at 1 January 2019 was RMB200,000. The increase in contract liabilities in 2020 and 2019 was mainly due to an increase in the short-term advances received from customers in relation to the delivery of goods at the end of the year.
- (iii) Due to related parties:

	2020	2019
	RMB'000	RMB'000
Sanlion International Investment Limited (note)	25	27

Note: Each of Chan Chun Keung, Judy Chan, Wong Shu Ying, Chan Kwan and Chan Pak Lim Brian (brother of Judy Chan) effectively hold 60%, 10%, 10%, 10% and 10% equity interests in this company, respectively.

The outstanding balances with related parties are non-trade in nature, unsecured, interest-free and repayable on demand.

Year ended 31 December 2020

## 22. DEFERRED TAX

The movements in deferred tax assets/(liabilities) during the year are as follows:

	Fair value of agricultural produce at the date of harvest RMB'000	Withholding taxes RMB'000	Fair value adjustments arising from acquisition of subsidiaries RMB'000	Deferred income RMB'000	Depreciation in excess of related depreciation allowance RMB'000	Right-of-use assets RMB'000	Unrealised profits from intra-group transactions RMB'000	<b>Total</b> RMB'000
At 1 January 2019	1	(2,879)	_	94	183	_	_	(2,601)
Acquisition of subsidiaries	ı	(2,077)		74	100			(2,001)
(note 26)	_	-	(28)	_	_	_	_	(28)
Deferred tax credited/(charged)								
to the statement of profit								
or loss during the year (note 9)	212	305	_	(5)	_	22	-	534
At 31 December 2019 and								
1 January 2020	213	(2,574)	(28)	89	183	22	-	(2,095)
Deferred tax credited/(charged)								
to the statement of profit								
or loss during the year (note 9)	64	(113)	1	(5)	_	(12)	990	925
		4						
At 31 December 2020	277	(2,687)	(27)	84	183	10	990	(1,170)

Year ended 31 December 2020

## 22. DEFERRED TAX (CONTINUED)

For presentation purposes, certain deferred tax assets and liabilities have been offset in the statement of financial position. The following is an analysis of the deferred tax balances of the Group for financial reporting purposes:

	2020 RMB'000	2019 RMB'000
Net deferred tax assets recognised in the consolidated statement of financial position  Net deferred tax liabilities recognised in the consolidated statement	955	-
of financial position	(2,125)	(2,095)
Net deferred tax liabilities	(1,170)	(2,095)

The Group has tax losses arising in Hong Kong of RMB53,287,000 (2019: RMB47,754,000) and subject to the confirmation from the Hong Kong Inland Revenue Department, that are available indefinitely for offsetting against future taxable profits of the companies in which the losses arose.

The Group has tax loss arising in Mainland China of RMB2,191,000 (2019: RMB252,000) as at 31 December 2020, that will expire in one to five years for offsetting against future taxable profits.

Deferred tax assets have not been recognised in respect of these losses as they have arisen in subsidiaries that have been loss-making for some time and it is not considered probable that taxable profits will be available against which the tax losses can be utilised.

Pursuant to the PRC Corporate Income Tax Law, 10% withholding tax is levied on dividends declared to foreign investors from the foreign investment enterprises established in Mainland China. The requirement is effective from 1 January 2008 and applies to earnings after 31 December 2007. A lower withholding tax rate may be applied if there is a tax treaty between Mainland China and the jurisdiction of the foreign investors. For the Group, the applicable rate is 5% or 10%. Deferred tax liabilities have been provided based on the foreseeable dividend distributions in the coming years by those subsidiaries established in Mainland China in respect of earnings generated from 1 January 2008.

Year ended 31 December 2020

## 23. SHARE CAPITAL

		2020			2019	
	Number		RMB'000	Number		RMB'000
	of shares	HK\$'000	equivalent	of shares	HK\$'000	equivalent
Authorised: Ordinary shares of HK\$0.001 each	8,000,000,000	8,000		8,000,000,000	8,000	
Issued and fully paid: Ordinary shares of HK\$0.001 each	800,000,000	800	674	800,000,000	800	674

#### 24. RESERVES

The amounts of the Group's reserves and movements therein for the reporting period are presented in the consolidated statement of changes in equity.

### (i) Capital reserve

The capital reserve represented the excess of capital contribution over the registered capital upon the capital injection of subsidiaries of the Group established in the PRC and capital contribution from shareholders on share-based payment expenses.

### (ii) Statutory reserve funds

In accordance with the Law of the PRC for Enterprises with Foreign Investments and the articles of association of subsidiaries of the Group established in the PRC, appropriations from net profits, after offsetting accumulated losses brought forward from prior years, should be made to the reserve funds before distributions are made to the owners. The percentage of net profits to be appropriated to the reserve funds should not be less than 10% of the net profits. When the balance of the reserve funds reaches 50% of the paid-up capital, no further appropriations are required to be made.

## (iii) Exchange fluctuation reserve

The exchange fluctuation reserve comprises all foreign currency exchange differences arising from the translation of the financial statements.

Year ended 31 December 2020

### 25. SHARE-BASED PAYMENT

#### (a) Share award

During the year ended 31 December 2019, 11,000,000 shares of the Company, representing 1.4% of the issued share of the Company as at the date of grant, were transferred from Macmillan Equity Limited ("Macmillan") and Palgrave Enterprises Limited ("Palgrave"), which are held by shareholders of the Company, Judy Chan and Wong Shu Ying, respectively, to personnel who contributed to the listing to the Company, including the senior management and Director of the Company.

Details of the share award plan are as follows:

Grant date	Transferee	Number of shares granted	<b>Fair value</b> RMB'000
26 March 2019	Director – Fan Chi Chiu	600,000	145
26 to 29 March 2019	Senior management	5,400,000	1,316
26 March 2019	Consultant	5,000,000	1,211
		11,000,000	2,672

The management of the Company considers that the vesting condition set out in the relevant award notices has been achieved. The estimated fair value of the award shares as at the grant date amounted to RMB2,672,000 was recognised in profit or loss for the year ended 31 December 2019. During the year ended 31 December 2020, no share award was granted.

### (b) Share options scheme

In order to attract and retain the eligible participants, to provide incentives or rewards for their contribution to the Group and to promote the success of the business of the Group, the Company conditionally adopted a share option scheme (the "Scheme") on 1 June 2018 whereby the board of directors (the "Board") is authorised, at its absolute discretion and subject to the terms of the Scheme, to grant options to subscribe the shares of the Company (the "Shares") to, *inter alia*, any employees (full-time or part-time), potential employees, executives or officers (including executive, non-executive and independent non-executive Directors) of the Group and any suppliers, customer agents and advisers who contributed to the Group. The Scheme shall be valid and effective for a period of ten years commencing on 1 June 2018, subject to the early termination provisions contained in the Scheme.

Year ended 31 December 2020

## 25. SHARE-BASED PAYMENT (CONTINUED)

#### (b) Share options scheme (Continued)

The Company shall be entitled to issue options, provided that the total number of shares which may be issued upon exercise of all options to be granted under the Scheme does not exceed 10% of the shares in issue on the Listing Date. The Company may at any time refresh this limit, subject to the shareholders' approval and issue of a circular in compliance with the Listing Rules, provided that the total number of shares which may be issued upon exercise of all outstanding options granted and yet to be exercised under all the share option schemes of the Company does not exceed 30% of the shares in issue at the time.

The total number of shares issued and to be issued upon exercise of options granted to any grantee (including both exercised and outstanding options) under the Scheme, in any 12-month period up to the date of grant, shall not exceed 0.1% of the shares in issue.

Share options granted to a director, chief executive or substantial shareholder of the Company, or to any of their associates, are subject to approval in advance by the independent non-executive directors. In addition, any share options granted to a substantial shareholder or an independent non-executive director of the Company, or to any of their associates, in excess of 0.1% of the shares of the Company in issue at any time or with an aggregate value (based on the price of the Company's shares at the date of grant) in excess of HK\$5 million, within any 12-month period, are subject to shareholders' approval in advance in a general meeting.

The offer of a grant of share options may be accepted within seven days from the date of offer, upon payment of a nominal consideration of HK\$1 in total by the grantee. An option may be exercised in accordance with the terms of the Scheme at any time during a period as the Board may determine which shall not exceed ten years from the date of grant subject to the provisions of early termination thereof.

The exercise price of share options is determinable by the directors, but may not be less than the highest of (i) the official closing price of the Shares as stated in The Stock Exchange's daily quotation sheet on the date of grant of the option; (ii) the average of the closing prices of the shares as stated in the Stock Exchange's daily quotation sheets for the five business days (as defined in the GEM Listing Rules) immediately preceding the date of grant of the option; and (iii) the nominal value of a Share on the date of grant of the option provided always that for the purpose of calculating the subscription price, where the Company has been listed on The Stock Exchange for less than five business days, the issue price shall be used as the closing price for any trading day falling within the period before the date of listing of the shares.

Share options do not confer rights on the holders to dividends or to vote at shareholders' meetings.

At 31 December 2020 and at the date of approval of these financial statements, the Company had no share options outstanding under the Scheme.

Year ended 31 December 2020

## 26. BUSINESS COMBINATION

On 11 October 2019, the Group acquired a 100% interest in Maxco Asia Limited, a wholly-owned immediate holding company of Fujian Dexi, from Judy Chan. Maxco Asia Limited is an investment holding company and Maxco Asia Limited is engaged in production of spirits. The acquisition was made as part of the Group's strategy to achieve diversified and sustainable development of the Group. The purchase consideration for the acquisition of HK\$15.0 million (equivalent to RMB13.6 million) was in the form of cash paid on the same date.

The fair values of the consolidated identifiable assets and liabilities of Maxco Asia Limited and Fujian Dexi as at the date of acquisition were as follows:

Fair value
recognised
on acquisition
DN4D1000

	0	
	Notes	RMB'000
Property, plant and equipment	12	44
Right-of-use assets	13(a)	7,770
Cash and bank balances		661
Prepayments, deposits and other receivables		2,430
Other payables and accruals		(47)
Deferred tax liabilities	22	(28)
Total identifiable net assets at fair value		10,830
Goodwill on acquisition	14	2,726
Satisfied by cash		13,556

The fair value of the other receivables as at the date of acquisition amounted to RMB25,000. The gross contractual amount of other receivables was RMB25,000, of which none is expected to be uncollectible.

The Group incurred no material transaction costs for this acquisition.

Year ended 31 December 2020

## 26. BUSINESS COMBINATION (CONTINUED)

An analysis of the cash flows in respect of the acquisition of subsidiaries is as follows:

	2019
	RMB'000
Cash consideration	(13,556)
Cash and bank balances acquired	661
Net outflow of cash and cash equivalents included in cash flows from	
investing activities	(12,895)
Transaction costs of the acquisition included in cash flows from operating activities	_
	(12,895)

Since the acquisition, Fujian Dexi has not contributed any revenve to the Group and has contributed to the Group's loss of RMB316,000 to the consolidated loss for the year ended 31 December 2019.

Had the combination taken place at the beginning of the period, the revenue of the Group and the loss of the Group for the year ended 31 December 2019 would have been RMB72,995,000 and RMB598,000, respectively.

Year ended 31 December 2020

## 27. NOTES TO THE CONSOLIDATED STATEMENT OF CASH FLOWS

## (a) Major non-cash transactions

During the year, the Group had non-cash additions to right-of-use assets and lease liabilities of RMB835,000 (2019: RMB685,000) and RMB835,000 (2019: RMB685,000), respectively, in respect of lease arrangements for buildings.

## (b) Changes in liabilities arising from financing activities

	Lease liabilities	Due to related parties	Total
	RMB'000	RMB'000	RMB'000
	KIVID UUU	KIVID UUU	KIVID 000
At 1 January 2019	1,827	270	2,097
New leases	685	_	685
Interest expense	92	_	92
Interest paid classified as operating			
cash flows	(92)	_	(92)
Financing cash flows	(381)	(243)	(624)
At 31 December 2019 and 1 January 2020	2,131	27	2,158
New leases	835	_	835
Interest expense	126	_	126
Interest paid classified as operating			
cash flows	(126)	_	(126)
COVID-19-related rent concessions	, ,		, ,
from lessors	(107)	_	(107)
Financing cash flows	(906)	(2)	(908)
At 31 December 2020	1,953	25	1,978

Year ended 31 December 2020

### 28. CONTINGENT LIABILITIES

At the end of the reporting period, the Group had no significant contingent liabilities.

## 29. COMMITMENTS

(a) The Group had the following capital commitments at the end of the reporting period:

	2020	2019
	RMB'000	RMB'000
Contracted, but not provided for:		
Plant and machinery	1,228	3,279
Construction in progress	2,014	_
	3,242	3,279

- (b) The Group has no lease contracts for offices that have not yet commenced as at 31 December 2020. As at 31 December 2019, the future lease payments for these non-cancellable lease contracts are RMB342,000 due within one year and RMB461,000 due in the second to fifth years, inclusive.
- (c) The Group's lease commitments for short-term leases accounted for RMB78,000 (2019: RMB75,000) as at 31 December 2020.

#### 30. RELATED PARTY TRANSACTIONS

(a) In addition to those transactions and balances disclosed elsewhere in the financial statements, the Group had the following material transactions with related parties during the year:

	2020	2019
	RMB'000	RMB'000
Sales of products		
- Rugao Hengfa Water Treatment Company Limited (note (a)(i))	-	4
– Chan Kwan	25	27
– Chan Chun Keung	137	167
– Judy Chan	52	4

Year ended 31 December 2020

### 30. RELATED PARTY TRANSACTIONS

#### Notes:

- (a) (i) Rugao Hengfa Water Treatment Company Limited is a wholly-owned subsidiary of ELL Environmental Holdings Limited. Chan Kwan serves as an executive director of ELL Environmental Holdings Limited. Fan Chi Chiu serves as Chief Financial Officer of ELL Environmental Holdings Limited.
  - (ii) All of the above transactions were conducted at prices mutually agreed between the parties.

The above transactions also constitute connected transactions as defined in Chapter 20 of the GEM Listing Rules.

- (b) The Group has paid Dragonfield Management Limited amounting to RMB219,000 (2019: RMB580,000) for leases of commercial premises for use as offices during the year. The payment in respect of other administrative services provided by Dragonfield Management Limited during the year on behalf of the Group was RMB956,000 (2019: RMB849.000).
- (c) On 11 October 2019, the Group acquired the entire equity interest in Maxco Asia Limited and its subsidiary Fujian Dexi from Judy Chan. Further details are included in note 26.
- (d) Details of the Group's balances with the related parties are included in notes 17 and 21 to the financial statements.
- (e) Compensation of key management personnel of the Group:

	2020	2019
	RMB'000	RMB'000
Fee	876	1,127
Salaries, allowances and benefits in kind	1,359	1,135
Performance related bonuses	107	73
Pension scheme contributions	85	142
Equity-settled share-based payment expense	-	1,461
	2,427	3,938

Further details of directors' emoluments are included in note 8 to the financial statements.

### 31. FINANCIAL INSTRUMENTS BY CATEGORY

All financial assets and liabilities of the Group as at the end of the reporting period are loans and receivables, and financial liabilities stated at amortised cost, respectively.

Year ended 31 December 2020

### 32. FAIR VALUE HIERARCHY

At the end of the reporting period, the Group did not have any financial assets or financial liabilities measured at fair value.

## 33. FINANCIAL RISK MANAGEMENT OBJECTIVES AND POLICIES

The Group's principal financial instruments comprise cash and bank balances. The main purpose of these financial instruments is to raise finance for the Group's operations. The Group has various other financial assets and liabilities such as trade receivables and trade payables, which arise directly from its operations.

The main risks arising from the Group's financial instruments are foreign currency risk, credit risk and liquidity risk. The directors review and agree policies for managing each of these risks and they are summarised below.

#### Foreign currency risk

Foreign currency risk refers to the risk on the fluctuation of fair value or future cash flows of financial instruments which arose from changes in exchange rates.

The Group's businesses are mainly located in Mainland China and are mainly transacted and settled in RMB. Accordingly, the directors considered that the Group's foreign currency exchange risk is insignificant. Certain sales and purchases were settled in other currencies including Hong Kong dollars, United States dollars, Euro and British Pounds. The fluctuation of the exchange rates of such currencies against RMB will affect the Group's results of operations. In addition, the RMB is currently not a freely convertible currency. The PRC Government imposes controls on the convertibility of RMB into foreign currencies and, in certain cases, the remittance of the currency out of China. Shortages in the availability of foreign currencies may restrict the ability of the Group's PRC subsidiaries to remit sufficient foreign currencies to pay dividends or other amounts to the Group.

Under existing PRC foreign exchange regulations, payments of current account items, including dividends, trade and service-related foreign exchange transactions, can be made in foreign currencies without prior approval from the State Administration for Foreign Exchange by complying with certain procedural requirements. However, approval from appropriate PRC Government authorities is required where RMB is to be converted into foreign currencies and remitted out of Mainland China to pay for capital account items, such as the repayment of bank loans denominated in foreign currencies.

Year ended 31 December 2020

### 33. FINANCIAL RISK MANAGEMENT OBJECTIVES AND POLICIES (CONTINUED)

### **Foreign currency risk (Continued)**

Currently, the Group's PRC subsidiaries may purchase foreign exchange for settlement of current account transactions, including payment of dividends to the shareholders of the PRC subsidiaries, with the prior approval of the State Administration for Foreign Exchange. The Group's PRC subsidiaries may also retain foreign exchange in their current accounts to satisfy foreign exchange liabilities or to pay dividends. Since foreign exchange transactions on the capital account are still subject to limitations and require approval from the State Administration for Foreign Exchange, this could affect the Group's subsidiaries' ability to obtain the required foreign currency amounts through debt or equity financing, including by means of loans or capital contributions from the Company. There are limited hedging instruments available in the PRC to reduce the Group's exposure to exchange rate fluctuations between RMB and other currencies. To date, the Group has not entered into any hedging transactions in an effort to reduce the Group's exposure to foreign currency exchange risks. While the Group may decide to enter into hedging transactions in the future, the availability and effectiveness of these hedges may be limited and the Group may not be able to hedge the Group's exposure successfully, or at all. A reasonably possible change of 5% in the exchange rate between the Hong Kong dollar and RMB would have no material impact on the Group's profit during the year and there would be no material impact on the Group's equity.

#### Credit risk

The Group trades only with recognised and creditworthy third parties. It is the Group's policy that all customers who wish to trade on credit terms are subject to credit verification procedures. In addition, receivable balances are monitored on an ongoing basis and the Group's exposure to bad debts is not significant.

The credit risk of the Group's other financial assets, which mainly comprise cash and cash equivalents, trade receivables, and prepayments and other receivables, arises from default of the counterparty, with a maximum exposure equal to the carrying amounts of these instruments.

The Group has no significant concentration of credit risk on prepayments and other receivables, with exposure spread over a large number of counterparties and customers.

### Maximum exposure and year-end staging

The tables below show the credit quality and the maximum exposure to credit risk based on the Group's credit policy, which is mainly based on past due information unless other information is available without undue cost or effort, and year-end staging classification as at 31 December. The amounts presented are gross carrying amounts for financial assets.

Year ended 31 December 2020

## 33. FINANCIAL RISK MANAGEMENT OBJECTIVES AND POLICIES (CONTINUED)

Maximum exposure and year-end staging (Continued) As at 31 December 2020

	12-month ECLs	L	ifetime ECLs	;	
	Stage 1 RMB'000	Stage 2 RMB'000	Stage 3 RMB'000	Simplified approach RMB'000	RMB'000
Trade receivables* Financial assets included in prepayments and other receivables	-	-	-	1,240	1,240
<ul><li>Normal**</li><li>Cash and cash equivalents</li></ul>	770	-	-	-	770
- Not yet past due	90,840	_	_		90,840
	91,610	_	-	1,240	92,850

#### As at 31 December 2019

	12-month ECLs	l	Lifetime ECLs		
	Stage 1 RMB'000	Stage 2 RMB'000	Stage 3 RMB'000	Simplified approach RMB'000	RMB'000
Trade receivables* Financial assets included in prepayments and other	_	_	_	2,173	2,173
receivables – Normal** Cash and cash equivalents	1,041	-	_	_	1,041
- Not yet past due	93,719		_		93,719
	94,760	_	_	2,173	96,933

<sup>\*</sup> For trade receivables to which the Group applies the simplified approach for impairment, information based on the provision matrix is disclosed in note 17 to the financial statements.

Further quantitative data in respect of the Group's exposure to credit risk arising from trade receivables are disclosed in note 17 to the financial statements.

<sup>\*\*</sup> The credit quality of the financial assets included in prepayments and other receivables is considered to be "normal" when they are not past due and there is no information indicating that the financial assets had a significant increase in credit risk since initial recognition. Otherwise, the credit quality of the financial assets is considered to be "doubtful".

Year ended 31 December 2020

### 33. FINANCIAL RISK MANAGEMENT OBJECTIVES AND POLICIES (CONTINUED)

#### **Liquidity risk**

Liquidity risk refers to the risk that an enterprise may encounter difficulties to obtain adequate finance to repay the debt related to financial instruments. Liquidity risk may arise from the inability to dispose of financial assets promptly, counterparties being unable to repay their contracted debt obligations, the repayment of debts before the maturity dates of debt obligations, or the inability to generate the expected cash flows.

In the management of the liquidity risk, the Group monitors and maintains a level of cash deemed adequate by management to finance the Group's operations and mitigate the effects of fluctuations in cash flows. The Group's objective is to maintain a balance between continuity of funding and flexibility through the funding from related parties. In the opinion of the directors of the Company, the Group expects to have adequate sources of funding to finance the Group and manage the liquidity position.

The maturity profile of the Group's financial liabilities as at the end of the reporting period, based on the contractual undiscounted payments, was as follows:

#### As at 31 December 2020

	Within 1 year or on demand RMB'000	Between 1–5 years RMB'000	Over 5 years RMB'000	Total RMB'000
Trade payables	5,449	_	_	5,449
Other payables and accruals	11,478	_	_	11,478
Due to related parties	25	_	_	25
Lease liabilities	873	1,080	_	1,953
	17,825	1,080	_	18,905

### As at 31 December 2019

	Within 1 year or on demand RMB'000	Between 1–5 years RMB'000	Over 5 years RMB'000	Total RMB'000
Trade payables	5,631	_	_	5,631
Other payables and accruals	5,150	_	_	5,150
Due to related parties	27	_	_	27
Lease liabilities	612	1,519	_	2,131
	11,420	1,519	_	12,939

Year ended 31 December 2020

### 33. FINANCIAL RISK MANAGEMENT OBJECTIVES AND POLICIES (CONTINUED)

#### **Capital management**

The primary objectives of the Group's capital management are to safeguard the Group's ability to continue as a going concern, and to maintain healthy capital ratios in order to support its business.

The Group manages the capital structure and makes adjustments to it in light of changes in economic conditions. In order to maintain or adjust the capital structure, the Group may adjust the dividend payment to shareholders, return capital to shareholders or issue new shares. No changes were made in the objectives, policies or processes for managing capital during the year.

The Group monitors capital using a net debt to equity ratio, which is calculated as total interest-bearing bank borrowings net of cash and bank balances, and divided by total equity and multiplied by 100%. Net debt includes interest-bearing bank borrowings (as shown in the consolidated statement of financial position) less cash and cash equivalents. Total equity includes all components of equity attributable to owners of the Company. The Group aims to maintain the net debt to equity ratio at a reasonable level. The net debt to equity ratios as at the end of the reporting periods were as follows:

	2020	2019
	RMB'000	RMB'000
Net cash	(90,840)	(93,719)
Total equity	252,465	254,075
Net debt to equity ratio	N/A	N/A

Year ended 31 December 2020

## 34. STATEMENT OF FINANCIAL POSITION OF THE COMPANY

	2020 RMB'000	2019 RMB'000
NON-CURRENT ASSETS		
Investments in subsidiaries	13,532	13,532
CURRENT ASSETS		
Due from subsidiaries	140,036	148,950
Prepayments	-	134
Cash and bank balances	14,040	21,552
Total current assets	154,076	170,636
CURRENT LIABILITIES		
Other payables and accruals	111	606
Due to subsidiaries	49,293	55,175
Total current liabilities	49,404	55,781
NET CURRENT ASSETS	104,672	114,855
Net assets	118,204	128,387
EQUITY		
Issued capital	674	674
Reserves (note)	117,530	127,713
Total equity	118,204	128,387

Year ended 31 December 2020

## 34. STATEMENT OF FINANCIAL POSITION OF THE COMPANY (CONTINUED)

Note:

A summary of the Company's reserves is as follows:

	Exchange							
	Share	Capital	fluctuation	Accumulated				
	premium	reserve	reserve	losses	Total			
	RMB'000	RMB'000	RMB'000	RMB'000	RMB'000			
At 1 January 2019	141,579	_	7,048	(20,562)	128,065			
•								
Loss for the year	_	_	_	(5,439)	(5,439)			
Other comprehensive income/								
(loss) for the year:								
Exchange differences on								
translation of financial								
information			2,415		2,415			
Total comprehensive income/			0.445	(F. 420)	(2.024)			
(loss) for the year Capital contribution from	_	_	2,415	(5,439)	(3,024)			
shareholders	_	2,672	_	_	2,672			
3HareHolder3		2,072			2,072			
At 31 December 2019 and								
1 January 2020	141,579	2,672	9,463	(26,001)	127,713			
	,	_,-,-	,,,,,,	(_0,000,0	121,711			
Loss for the year	_	_	_	(3,422)	(3,422)			
Other comprehensive loss for								
the year:								
Exchange differences on								
translation of financial								
information		_	(6,761)		(6,761)			
Total comprehensive loss for								
the year	<del>-</del>	<del>-</del>	(6,761)	(3,422)	(10,183)			
At 24 December 2000	444 570	0.770	0.700	(00.400)	447 500			
At 31 December 2020	141,579	2,672	2,702	(29,423)	117,530			

## 35. APPROVAL OF THE FINANCIAL STATEMENTS

The financial statements were approved and authorised for issue by the board of directors on 19 March 2021.

# **Financial Summary**

A summary of the results and assets and liabilities of the Group for the last five financial years, as extracted from the Company's published audited consolidated financial statements and the Prospectus, is set out below:

## **RESULTS**

	Year ended 31 December					
	2020	2019	2018	2017	2016	
	RMB'000	RMB'000	RMB'000	RMB'000	RMB'000	
Revenue	60,224	72,709	72,556	70,384	53,367	
Profit before tax	1,875	4,413	3,711	8,659	16,941	
Income tax credit/(expense)	(2,437)	(4,383)	2,454	(7,545)	(5,656)	
Profit/(loss) for the year	(562)	30	6,165	1,114	11,285	

## **ASSETS AND LIABILITIES**

	As at 31 December				
	2020	2019	2018	2017	2016
	RMB'000	RMB'000	RMB'000	RMB'000	RMB'000
Total assets	278,898	275,127	264,473	228,819	296,681
Total liabilities	26,433	21,052	13,831	24,759	182,186
Total equity	252,465	254,075	250,642	204,060	114,495