

# G.A. Holdings Limited G.A. 控股有限公司

(incorporated in the Cayman Islands with limited liability and carrying on business in Hong Kong under the trading name of German Automobiles International Limited)

(Stock Code: 8126)









# CHARACTERISTICS OF GEM OF THE STOCK EXCHANGE OF HONG KONG LIMITED (THE "STOCK EXCHANGE")

GEM has been positioned as a market designed to accommodate small and mid-sized companies to which a higher investment risk may be attached than other companies listed on the Stock Exchange. Prospective investors should be aware of the potential risks of investing in such companies and should make the decision to invest only after due and careful consideration.

Given that the companies listed on GEM are generally small and mid-sized companies, there is a risk that securities traded on GEM may be more susceptible to high market volatility than securities traded on the Main Board of the Stock Exchange and no assurance is given that there will be a liquid market in the securities traded on GEM.

Hong Kong Exchanges and Clearing Limited and the Stock Exchange take no responsibility for the contents of this report, make no representation as to its accuracy or completeness and expressly disclaim any liability whatsoever for any loss howsoever arising from or in reliance upon the whole or any part of the contents of this report.

This report, for which the directors (the "Directors") of G.A. Holdings Limited (the "Company") collectively and individually accept full responsibility, includes particulars given in compliance with the Rules Governing the Listing of Securities on GEM of the Stock Exchange (the "GEM Listing Rules") for the purpose of giving information with regard to the Company. The Directors, having made all reasonable enquiries, confirm that, to the best of their knowledge and belief, the information contained in this report is accurate and complete in all material respects and not misleading or deceptive, and there are no other matters the omission of which would make any statement herein or this report misleading.



# Contents

Pages
Corporate Information
Group Structure
Chairman's Statement
Biographical Information of Directors
Management Discussion and Analysis8
Directors' Report
Corporate Governance Report
Environmental, Social and Governance Report
Independent Auditor's Report
Consolidated Statement of Profit or Loss and Other Comprehensive Income
Consolidated Statement of Financial Position
Consolidated Statement of Changes in Equity61
Consolidated Statement of Cash Flows62
Notes to the Consolidated Financial Statements
Financial Summary



# **Corporate Information**

#### **DIRECTORS**

Mr. Yuen Kin Pheng\* (Chairman)

Mr. Choy Choong Yew (Managing Director)

Ms. Guan Xin\*

Mr. Li Ze Qing (appointed on 15 February 2023)

Mr. Lin Ju Zheng#

Mr. Ma Hang Kon, Louis

Mr. Xue Guo Qiang (resigned on 31 January 2023)

Mr. Zhang Xi

Mr. Zhou Ming\*

- \* Independent Non-Executive Directors
- # Non-Executive Director

#### **AUDIT COMMITTEE**

Mr. Yuen Kin Pheng\* (Chairman)

Mr. Zhou Ming\*

Ms. Guan Xin\*

#### REMUNERATION COMMITTEE

Mr. Zhou Ming\* (Chairman)

Mr. Yuen Kin Pheng\*

Ms. Guan Xin\*

#### NOMINATION COMMITTEE

Mr. Yuen Kin Pheng\* (Chairman)

Ms. Guan Xin\*

Mr. Zhou Ming\*

#### **COMPLIANCE OFFICER**

Mr. Choy Choong Yew

#### **AUTHORISED REPRESENTATIVES**

Mr. Choy Choong Yew

Mr. Ma Hang Kon, Louis

#### **COMPANY SECRETARY**

Mr. Ma Hang Kon, Louis

#### **AUDITOR**

Grant Thornton Hong Kong Limited Certified Public Accountants

#### PRINCIPAL BANKERS

Shanghai Commercial Bank Limited

Bank of China Limited

China Merchants Bank Company Limited

# PRINCIPAL SHARE REGISTRAR AND TRANSFER OFFICE

Suntera (Cayman) Limited

Suite 3204, Unit 2A,

Block 3, Building D,

P.O. Box 1586,

Gardenia Court, Camana Bay,

Grand Cayman, KY1-1100,

Cayman Islands

# HONG KONG BRANCH SHARE REGISTRAR AND TRANSFER OFFICE

Computershare Hong Kong Investor Services Limited

17M Floor Hopewell Centre

183 Queen's Road East

Wan Chai, Hong Kong

#### REGISTERED OFFICE

Cricket Square, Hutchins Drive

P.O. Box 2681

Grand Cayman KY1-1111

Cayman Islands

#### **HEAD OFFICE**

51 Goldhill Plaza #15-05

Singapore 308900

#### PRINCIPAL PLACE OF BUSINESS

Unit 1007, Level 10, Tower I

Grand Century Place,

193 Prince Edward Road West,

Mongkok, Kowloon, Hong Kong

#### **COMPANY WEBSITE**

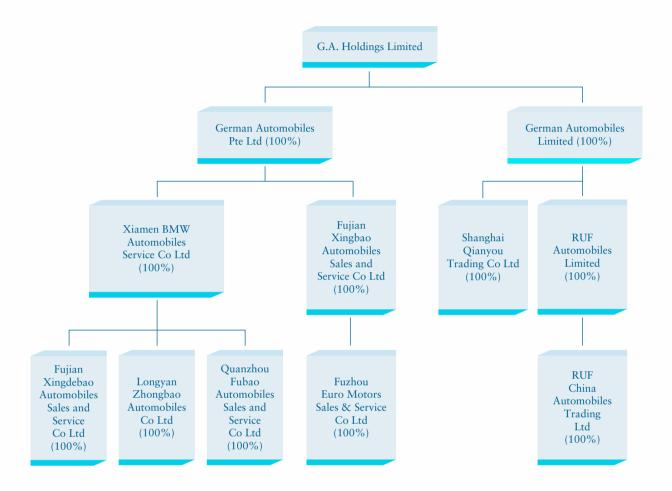
https://www.ga-holdings.com.hk

#### **STOCK CODE**

8126



# **Group Structure**



Only principal subsidiaries are presented



### Chairman's Statement

Dear Shareholders,

On behalf of the board (the "Board") of directors (the "Directors") of G.A. Holdings Limited (the "Company" and together with its subsidiaries, the "Group"), I am pleased to present the annual results of the Group for the year ended 31 December 2022.

China experienced a new wave of COVID-19 infections in 2022, prompting the government to take actions to contain the spread in many cities. Lockdowns and restrictions in various cities have dampened the market and the economy. As a result, the Group's overall revenue decreased by 8.8% from HK\$2,588,968,000 for the year ended 31 December 2021 to HK\$2,362,390,000 for the year ended 31 December 2022. The profit for the year also suffered a drop to HK\$26,104,000 from HK\$65,433,000 in 2021.

In 2023, with the lifting of zero-COVID restrictions, China has embarked on a new phase of high-quality development in the post-pandemic era and has seen modest recovery in its economy in the first 2 months. It is however too early to tell whether the trajectory will continue as there is still a significant amount of work ahead for the country to return to pre-pandemic levels of growth. The Group expects that recovery in the general social climate in China will help to energize growth in the automobiles market. The Group will continue to exercise vigilant cost control and drive productivity as well as uphold our high quality of service to our customers. We would also leverage on long-term good relationships with leading automobile suppliers of premium brands to capture new opportunities for growth.

In order to retain adequate working capital for the expansion of our dealership business and related corporate development, the Board does not propose any payment of dividend for the year ended 31 December 2022.

On behalf of the Board, I would like to express our sincere gratitude to all our customers, business partners, employees and shareholders for their continuous support.

Yours sincerely,
Yuen Kin Pheng
Chairman

Hong Kong, 23 March 2023



# **Biographical Information of Directors**

#### **EXECUTIVE DIRECTORS**

Mr. Choy Choong Yew, Managing Director and Compliance Officer

Mr. Choy, aged 69, is currently the Managing Director and Compliance Officer of the Group and an authorised representative of the Company under the GEM Listing Rules as well as the director and general manager of Fujian Xingbao Automobiles Sales and Service Co., Ltd., a wholly-owned subsidiary of the Company. He joined the Group in 1987 as the administration and finance manager of the Group and has achieved significant results for the Group in several roles since then. He has been an executive Director of the Company since 2012.

Mr. Choy has broad-based expertise in general management, operations and finance. He is known for his ability to drive excellent business outcomes, through insightful strategic planning, participative leadership, and focus on operational efficiency and sound financial management principles. Mr. Choy's educational qualifications include a Professional Diploma for Finance Controllers & Finance Directors of Foreign Investment and Foreign Enterprise in China (Zhongshan University and Hong Kong Management Association), Master of Finance (University of Royal Melbourne Institute of Technology), Diploma in Financial Management (Hong Kong Management Association) and Higher Diploma in Accounting (London Chamber of Commerce and Industry).

#### Mr. Li Ze Qing

Mr. Li, aged 47, was appointed as an executive Director on 15 February 2023. He graduated from Chang'an University (長安大學) (formerly known as Xi'an Highway University (西安公路交通大學)) with a bachelor degree in automotives application engineering in July 1998. Mr. Li began his career as an after-sales service engineer in Xiamen BMW Automobiles Service Co., Ltd, a wholly-owned subsidiary of the Company and departed the Group in 2009 as a technical trainer. Mr. Li has over 20 years of experience in automobiles operation management, spare parts logistics and managing relationships with customers and car manufacturers.

#### Mr. Ma Hang Kon, Louis

Mr. Ma, aged 60, was appointed as the chief financial officer, the company secretary and an authorised representative of the Company under the GEM Listing Rules in November 2015. He has over 30 years of working experience, mainly in professional services in Hong Kong, petrochemical, electronics and resources industries, both in the United States and in the Asia Pacific region. He also has extensive experience in managing businesses in listed companies both in Hong Kong and in the United States. Mr. Ma is a member of each of the Hong Kong Institute of Certified Public Accountants, the Association of Chartered Certified Accountants and the Chartered Governance Institute (formerly known as the Institute of Chartered Secretaries and Administrators). He graduated from the Kellogg School of Business, Northwestern University in the United States, the Hong Kong University of Science and Technology and the Hong Kong Polytechnic (the predecessor of The Hong Kong Polytechnic University). He is an independent non-executive director of Carnival Group International Holdings Limited (stock Code: 996 listed on the Main Board of the Stock Exchange) since May 2019. He is also an executive director, chief financial officer and secretary of Vision Sensing Acquisition Corp. (stock code: VSACU listed on Nasdaq Global Market) since November 2021.

#### Mr. Zhang Xi

Mr. Zhang, aged 39, is currently the director and deputy general manager of Xiamen BMW Automobiles Service Co, Ltd, a wholly-owned subsidiary of the Company. He is also a director of certain subsidiaries of the Company. Prior to joining the Group, Mr. Zhang has worked in international high-end automobiles companies as key management, mainly responsible for overseeing operational efficiency and strategic planning. Mr. Zhang holds a Bachelor degree of Information Management System from Beihang University (北京航空航天大學) and a Master degree in International Relations from the University of International Relations (國際關係學院). He was appointed as an executive Director of the Company in September 2015.



# **Biographical Information of Directors**

#### NON-EXECUTIVE DIRECTOR

#### Mr. Lin Ju Zheng

Mr. Lin, aged 75, holds a bachelor degree in foreign language majoring in English from Fujian No. 2 Normal College (福建第二師範學院) (which merged with other colleges to become Fujian Normal University (福建師範大學)). He is a senior economist with extensive experience in banking operations and management. Before joining the Company, Mr. Lin occupied senior positions in one of the major banks in the PRC till December 2007. Mr. Lin was appointed as an independent non-executive Director in June 2010 and was re-designated as an executive Director of the Company in March 2012. On 23 March 2017, he was re-designated as a non-executive Director of the Company.

#### INDEPENDENT NON-EXECUTIVE DIRECTORS

#### Mr. Yuen Kin Pheng, Chairman

Mr. Yuen Kin Pheng, aged 73, currently the advisor to Spirit Aero Systems, a large aero structures manufacturer in the United States of America. Throughout his career, he held various senior executive leadership positions in Fortune 500 companies as well as major listed companies in Singapore, covering businesses in the Asia Pacific region. His executive positions included chief executive officer, president and vice president, spanning across various industries such as aerospace and aviation, HVAC (heating, ventilation and air conditioning), diesel engines, home appliances and building materials. Mr. Yuen has a distinguished career with the Republic of Singapore Air force with a number of diverse positions in operations, planning and administration. He left the service to pursue a second career in business after 18 years with the rank of Lieutenant Colonel. Mr. Yuen holds a bachelor's degree (First-Class Honors) in business administration and a master of business administration from the National University of Singapore and completed the advanced management program from the Wharton School of Business at the University of Pennsylvania, United States of America. He was appointed as an independent non-executive Director of the Company on 23 March 2017 and appointed as chairman of the Board on 18 February 2022.

#### Ms. Guan Xin

Ms. Guan, aged 46, is currently the general manager of a company providing management, training and consultancy services in the PRC. She has extensive experience in other major industries including finance, renewable energy, telecommunication and public accounting. Ms. Guan graduated from the Guanghua School of Management of Peking University with a master degree in professional accounting and is a certified public accountant in the PRC. She was appointed as an independent non-executive Director of the Company in July 2016.

#### Mr. Zhou Ming

Mr. Zhou, aged 50, graduated from China University of Political Science and Law (中國政法大學) and holds a master degree in law from Peking University Law School (北京大學法學院). Mr. Zhou joined Global Law Office (Beijing) in 2001 and was admitted as a partner in 2007. He was appointed as an independent non-executive Director of the Company in November 2015.



#### **BUSINESS REVIEW**

During the year ended 31 December 2022, China experienced a new wave of COVID-19 inflection and prompted the government to take actions to contain the spread in many cities. Lockdowns and restrictions in various cities have dampened the market and the economy. The Group's car sales and after sales services experienced slowdown in 2022 with lower revenue and profit.

#### FINANCIAL REVIEW

During the year ended 31 December 2022, the consolidated revenue decreased by 8.8% from HK\$2,588,968,000 for the year ended 31 December 2021 to HK\$2,362,390,000 for the year ended 31 December 2022. The profit for the year ended 31 December 2022 was HK\$26,104,000, representing a 60.1% decrease compared to HK\$65,433,000 for the year ended 31 December 2021. The decrease in the revenue and profit from operations was mainly due to COVID-19 related lockdowns and restrictions infections in the PRC in the year 2022.

#### Sales of Motor Vehicles

Sales of motor vehicles decreased by 7.3% from HK\$1,891,045,000 for the year ended 31 December 2021 to HK\$1,752,680,000 for the year ended 31 December 2022 mainly due to China's measures implemented for the control of COVID-19 epidemic during the year ended 31 December 2022.

#### Servicing of Motor Vehicles and Sales of Auto Parts

Revenue generated from servicing of motor vehicles and sales of auto parts decreased by 12.5% from HK\$659,705,000 for the year ended 31 December 2021 to HK\$577,473,000 for the year ended 31 December 2022 mainly due to the above-mentioned reason.

#### Technical Service Fee Income

The Group received technical service fee income from Xiamen Zhong Bao Automobiles Co., Ltd.\* ("Xiamen Zhong Bao") for providing management consulting and technical assistance in relation to the PRC locally assembled BMW motor vehicles sold by Xiamen Zhong Bao.

Technical service fee income for the year ended 31 December 2022 was HK\$10,010,000, decreased by 2.1% as compared to HK\$10,222,000 for year ended 31 December 2021 since there was a decrease in the number of PRC locally assembled BMW motor vehicles sold by Xiamen Zhong Bao due to COVID-19 related measures in the PRC.

#### Car Rental Business

The income from car rental business in Hong Kong for the year ended 31 December 2022 was HK\$22,227,000, representing a decrease of 20.6% compared to HK\$27,996,000 for the year ended 31 December 2021. This was mainly due to decrease in long-term leasing customers amidst general business uncertainties in Hong Kong resulting from the COVID-19 pandemic.



#### Gross Operating Profit and Gross Operating Margin

Gross operating profit is calculated based on revenue for the year minus changes in inventories and auto parts and accessories, and motor vehicles purchased during the year. Gross operating margin is calculated based on the gross operating profit for the year divided by revenue for the year multiplied by 100%.

The gross operating profit for the year ended 31 December 2022 decreased by 22.0% to HK\$281,811,000, as compared to HK\$361,155,000 for the year ended 31 December 2021. This decrease was mainly due to (i) decrease in revenue during the year ended 31 December 2022; and (ii) more discounts on car sales were offered to customers during the year ended 31 December 2022 ahead of facelifting of several models.

The gross operating margin for the year ended 31 December 2022 was 11.9%, as compared to 13.9% for the year ended 31 December 2021. The decrease in gross operating margin during the year was mainly due to (i) more discounts on car sales were offered to customers ahead of facelifting of several models during the year ended 31 December 2022; and (ii) decrease in revenue contribution from servicing of motor vehicles and sales of auto parts during the year ended 31 December 2022, which yields relatively higher profit as compared to revenue from the sales of motor vehicles.

#### Other Income

Other income increased by 18.0% from HK\$50,736,000 for the year ended 31 December 2021 to HK\$59,891,000 for the year ended 31 December 2022 mainly due to the increase in consultancy service income during the year.

#### **Employee Benefit Expenses**

The Group recorded employee benefit expenses of HK\$135,364,000 for the year ended 31 December 2022, representing a slightly increase of 2.3% as compared to HK\$132,365,000 for the year ended 31 December 2021. The increase was mainly due to an increase in general staff salaries during the year.

#### Depreciation and Amortisation

Depreciation and amortisation expenses decreased slightly by 3.0% from HK\$61,062,000 for the year ended 31 December 2021 to HK\$59,226,000 for the year ended 31 December 2022.

#### Foreign Exchange Exposure

For the year ended 31 December 2022, there was an exchange loss of approximately HK\$4,018,000 (2021: HK\$1,518,000), which mainly resulted from the translation of receivables and payables denominated in foreign currencies other than the functional currencies of the group companies.

#### Other Expenses

For the year ended 31 December 2022, other expenses were HK\$69,494,000, representing a decrease of 15.3% compared to HK\$82,013,000 for the year ended 31 December 2021. The decrease was mainly attributable to (i) a written-off of property, plant and equipment amount to HK\$6,617,000 during the year ended 31 December 2021 while nil incurred for the year ended 31 December 2022; (ii) a decrease in loss allowance from financial guarantee contract, a non-cash expenses, of HK\$2,262,000 during the year ended 31 December 2022; (iii) a decrease in taxes and levies, repair and maintenance expenses and legal and professional fee by HK\$1,945,000, HK\$1,810,000 and HK\$1,789,000 respectively during the year ended 31 December 2022; offset by (iv) increase in advertising and promotion expenses by HK\$3,282,000.



#### Finance Costs

Finance costs decreased by 4.4% from HK\$34,665,000 for the year ended 31 December 2021 to HK\$33,156,000 for the year ended 31 December 2022 mainly due to decrease in average borrowings and lease liabilities during the year ended 31 December 2022.

#### Income Tax Expense

Income tax expense during the year ended 31 December 2022 was HK\$12,237,000, a decrease by 50.9% compared to HK\$24,900,000 during the year ended 31 December 2021. The effective tax rate of the Group increased from 27.6% for the year ended 31 December 2021 to 31.9% for the year ended 31 December 2022. The increase was due to increase in losses of the Group's loss making subsidiaries compared to last year.

#### Financial Resources and Liquidity

As at 31 December 2022, shareholders' fund of the Group amounted to HK\$769,988,000 (2021: HK\$815,812,000). Current assets of the Group amounted to HK\$1,257,472,000 (2021: HK\$1,464,928,000), of which HK\$195,304,000 (2021: HK\$237,870,000) were cash and bank balances and pledged deposits. Current liabilities of the Group amounted to 842,082,000 (2021: HK\$995,694,000), mainly represented trade payables, bills payables, borrowings, contract liabilities, accruals and other payables and current portion of lease liabilities. The Group had non-current liabilities of approximately HK\$125,779,000 (2021: HK\$151,421,000) and mainly represents the non-current portion of borrowings and lease liabilities and deferred tax liabilities. The net asset value per share as at 31 December 2022 was HK\$1.62 (2021: HK\$1.71).

#### Capital Structure of the Group

During the year ended 31 December 2022, the Group had no debt securities in issue (2021: nil).

The Group obtained funding mainly from bank and other borrowings. They are mainly denominated in United States dollars and Renminbi ("RMB"). As at 31 December 2022, the Group has available unutilised banking facilities of approximately HK\$224,434,000 (2021: HK\$231,080,000).

#### Capital Expenditure and Capital Commitments

In 2022, the Group incurred capital expenditure of approximately HK\$110,334,000 and HK\$1,328,000 (2021: HK\$43,077,000 and HK\$7,363,000 respectively) on acquisition of property, plant and equipment and right-of-use assets respectively.

As at 31 December 2022, the Group's has no commitment contracted but not provided for the purchase of property, plant and equipment (2021: HK\$31,593,000).

#### Material Acquisitions and Disposals of Subsidiaries or Affiliated Companies

The Group had no acquisitions and disposals of subsidiaries or affiliated companies during the years ended 31 December 2022 and 2021.



#### **Employees**

As at 31 December 2022, the total number of employees of the Group was 799 (2021: 786). For the year ended 31 December 2022, the staff costs including directors' remuneration of the Group amounted to HK\$135,364,000 (2021: HK\$132,365,000), representing 5.7% (2021: 5.1%) of the revenue of the Group. Appropriate staff force is maintained cautiously in accordance with the operational needs and activities of the Group.

It is the Group's policy to review its employee's pay levels and performance bonus system regularly to ensure the remuneration policy is competitive within the industry.

#### Charges on Group's Assets

As at 31 December 2022, fixed deposits of HK\$105,186,000 (2021: HK\$122,542,000) were pledged to banks and other financial institutions to secure facilities of the Group while amounts of HK\$9,423,000 (2021: HK\$12,524,000) were pledged to banks as security in favor of one of our suppliers.

As at 31 December 2022, certain motor vehicles and plant and machinery with net carrying amount of approximately HK\$16,798,000 (2021: HK\$10,778,000) was pledged as collateral for the other borrowings of the Group.

As at 31 December 2022, building with net carrying amount of approximately HK\$20,265,000 (2021: HK\$25,097,000) was pledged as collateral for the bank borrowings of the Group.

As at 31 December 2022, certain motor vehicles included in right-of-use assets with net carrying amount of approximately HK\$4,457,000 (2021: HK\$9,019,000) was pledged as collateral for the lease liabilities of the Group.

As at 31 December 2022, leasehold land included in right-of-use assets with net carrying amounts of approximately HK\$67,575,000 and HK\$2,454,000 (2021: HK\$76,690,000 and HK\$2,746,000) were pledged as collateral for the bank borrowings of the Group and Xiamen Zhong Bao respectively.

#### Gearing Ratio

The Group expresses its gearing ratio as a percentage of total borrowings (including bills payable, lease liabilities, short-term and long-term borrowings, as shown in the consolidated statement of financial position), less cash and bank balances (net debt), divided by total equity, plus net debt. As at 31 December 2022, the Group had a gearing ratio of 0.48 (2021: 0.49).

#### **Contingent Liabilities**

As at 31 December 2022, the Group provided guarantees with aggregate principal amounts of approximately HK\$158,450,000 (2021: HK\$173,177,000) in respect of banking facilities to Zhong Bao Group.

#### Subsequent Events

Subsequent to 31 December 2022 and up to the date of this report, there was no material event relevant to the business or financial performance of the Group that comes into the attention of the Directors.



#### **DIVIDEND**

The Directors do not recommend the payment of any dividend for the year ended 31 December 2022 (2021: nil).

#### **PROSPECT**

After three years of the epidemic, starting in December 2022, several pandemic control measures in China were eased or eliminated and since January 2023, quarantine requirements for inbound travelers to Hong Kong and Mainland China were removed. The Group anticipates that the general social climate will recover and is prepared to seize opportunities that may accordingly emerge. The Group will also continue to exercise vigilant cost control to improve productivity and uphold quality service to customers as well as leverage on long-term good relationships with leading automobile suppliers of premium and ultra-luxury brands. The Group endeavours to overcome the hurdles ahead and realize its value to the shareholders and business partners.

# for identification purpose only



The Board is pleased to present the annual report and the audited consolidated financial statements of the Group for the year ended 31 December 2022.

#### PRINCIPAL ACTIVITIES

The Company is an investment holding company. Its subsidiaries are principally engaged in sales of motor vehicles and provision of car-related technical services, servicing of motor vehicles, sales of auto parts and provision of car rental services.

The business of each subsidiary and details of its nature of business, country of incorporation or other establishment, and particulars of the issued share capital and debt securities are set out in note 41 to the consolidated financial statements. An analysis of the Group's revenue, other income and profit before income tax is set out in notes 6, 8 and 10 to the consolidated financial statements.

#### **BUSINESS REVIEW**

A business review of the Group for the year ended 31 December 2022 and a discussion on the Group's future business development are provided in the sections "Chairman's Statement" and "Management Discussion and Analysis" of this annual report.

#### RESULTS, DIVIDENDS AND APPROPRIATIONS

The results of the Group for the year ended 31 December 2022 are set out in the consolidated financial statements on pages 57 to 145 of this annual report.

The Board does not recommend the payment of any dividend for the year ended 31 December 2022. As far as the Company is aware, as at the date of this report, there was no arrangement under which any shareholder has waived or agreed to waive any dividend proposed to be distributed for the year ended 31 December 2022 (2021: nil).

#### **CLOSURE OF REGISTER OF MEMBERS**

The Annual General Meeting ("AGM") is scheduled to be convened on Wednesday, 10 May 2023. For determining the entitlement to attend and vote at the AGM, the register of members of the Company will be closed from Friday, 5 May 2023 to Wednesday, 10 May 2023 both days inclusive, during which period no transfer of shares will be registered. In order to qualify for attending and voting at the AGM, all transfer of shares accompanied by the relevant share certificates must be lodged with the Company's Hong Kong branch share registrar, Computershare Hong Kong Investor Services Limited, at 17M Floor, Hopewell Centre, 183 Queen's Road East, Wanchai, Hong Kong for registration not later than 4:30 p.m. on Thursday, 4 May 2023.

#### DISTRIBUTABLE RESERVES

The Company is an investment holding company and has not carried out any business. Accordingly, the Company did not have any distributable reserve available for distribution to the shareholders as at 31 December 2022. Further details of the Company's distributable reserve as at 31 December 2022 are set out in note 32 to the consolidated financial statements.



#### **SHARE CAPITAL**

Details of the share capital of the Company are set out in note 31 to the consolidated financial statements.

#### PROPERTY, PLANT AND EQUIPMENT

Details of movements of property, plant and equipment of the Group during the year ended 31 December 2022 are set out in note 14 to the consolidated financial statements.

# DIRECTORS' INTERESTS AND SHORT POSITIONS IN SHARES, UNDERLYING SHARES AND DEBENTURES

As at 31 December 2022, the interests or short positions of Directors in the shares, underlying shares and debentures of the Company and its associated corporation (within the meaning of Part XV of the Securities and Futures Ordinance ("SFO")) which are notified to the Company and the Stock Exchange pursuant to SFO (including interests or short positions which they are taken or deemed to have under the provisions of the SFO), or which are required, pursuant to Section 352 of the SFO, to be entered in the register referred to therein, or which were required pursuant to Rule 5.48 of the rules governing that the listing of securities on the GEM of the Stock Exchange (the "GEM Listing Rules"), to be notified to the Company and the Stock Exchange, were as follows:

#### Long positions in shares

Name	Capacity	Number of ordinary shares held	Approximate percentage of total issued voting shares
Ma Hang Kon, Louis	Personal interest	500,000	0.10%
Xue Guo Qiang	Personal interest	19,484,000	4.09%
Zhang Xi	Personal interest	500,000	0.10%

Save as disclosed above, as at 31 December 2022, none of the Directors or their associates had any interests or short position in the shares, underlying shares and debentures of the Company and its associated corporation (within the meaning of Part XV of the SFO) which are notified to the Company and the Stock Exchange pursuant to Divisions 7 and 8 of Part XV of the SFO (including interests or short positions which they are taken or deemed to have under the provisions of the SFO), or which are required, pursuant to Section 352 of the SFO, to be entered in the register referred to therein, or which were required pursuant to Rule 5.46 to 5.67 of the GEM Listing Rules to be notified to the Company and the Stock Exchange.



#### INTERESTS AND SHORT POSITIONS OF SHAREHOLDERS

As at 31 December 2022, the persons or corporations (other than Directors or chief executive of the Company) who have interests or short positions in the shares and underlying shares of the Company as recorded in the register required to be kept under Section 336 of the SFO or have otherwise notified to the Company were as follows:

Name	Capacity	Number of shares held	Approximate percentage of total issued voting shares
Loh Nee Peng	Beneficial owner and interest of controlled corporations (note 1)	107,780,320	22.63%
Loh & Loh Construction Group Ltd	Beneficial owner (note 1)	45,284,000	9.51%
Big Reap Investment Limited	Beneficial owner (note 1)	32,676,320	6.86%
Galligan Holdings Limited	Beneficial owner (note 2)	39,700,000	8.34%
Credit Suisse Trust Limited	Interest of a controlled corporation (note 2)	39,700,000	8.34%

#### Notes:

- 1. The 107,780,320 Shares are held as to 32,676,320 Shares by Big Reap Investment Limited and as to 45,284,000 Shares by Loh & Loh Construction Group Ltd as well as 29,820,000 shares directly by Mr. Loh Nee Peng. Big Reap Investment Limited is interested as to 100% by Mr. Loh Nee Peng and Loh & Loh Construction Group Ltd. is interested as to 64% by Mr. Loh Nee Peng. By virtue of Part XV of the SFO, Mr. Loh Nee Peng is deemed to be interested in the shares held by Big Reap Investment Limited and Loh & Loh Construction Group Ltd.
- 2. The 39,700,000 shares are held by Galligan Holdings Limited which is interested as to 100% indirectly held by Credit Suisse Trust Limited. By virtue of Part XV of the SFO, Credit Suisse Trust Limited is deemed to be interested in the shares held by Galligan Holdings Limited.

Save as disclosed above, as at 31 December 2022, the Directors were not aware of any other person or corporation who had interests or short positions in the Shares or underlying Shares which would fall to be disclosed under Divisions 2 and 3 of Part XV of the SFO, or who was expected to be interested in 5% or more of the nominal value of any class of share capital or carrying rights to vote in all circumstances at general meetings of the Company.



#### **DIRECTORS AND DIRECTORS' SERVICE CONTRACTS**

The Directors during the year ended 31 December 2022 and as at the date of this report were:

#### **Executive Directors**

Mr. Luo Wan Ju (Chairman) (resigned as chairman and executive Director on 18 February 2022)

Mr. Choy Choong Yew (Managing Director)

Mr. Li Ze Qing (appointed on 15 February 2023)

Mr. Ma Hang Kon, Louis

Mr. Xue Guo Qiang (resigned on 31 January 2023)

Mr. Zhang Xi

#### Non-Executive Director

Mr. Lin Ju Zheng

#### **Independent Non-Executive Directors**

Mr. Yuen Kin Pheng (Chairman) (appointed as chairman on 18 February 2022)

Ms. Guan Xin

Mr. Zhou Ming

In accordance with Article 84 (1) of the Company's Articles of Association (the "Articles") adopted on 11 May 2012, at each AGM one-third of the Directors for the time being (or, if their number is not a multiple of three, the number nearest to but not less than one-third) shall retire from office by rotation, provided that every Director shall be subject to retirement at AGM at least once every three years. Pursuant to Article 83 of the Articles, any Director appointed by the Board to fill a casual vacancy shall hold office until the first general meeting of members after his appointment and be subject to re-election at such meeting and any Director appointed by the Board as an addition to the existing Board shall hold office only until the next following AGM of the Company and shall then be eligible for re-election. At the AGM, it is intended that Mr. Choy Choong Yew, Mr. Li Ze Qing and Ms. Guan Xin, will be retired by rotation and will offer themselves for re-election thereof.

Mr. Choy Choong Yew, Mr. Li Ze Qing, Mr. Ma Hang Kon Louis, Mr. Zhang Xi and Mr. Lin Ju Zheng, each entered into a service contract with the Company for an initial term of three years commencing from 16 May 2021, 15 February 2023, 16 November 2021, 23 September 2021 and 23 March 2023 respectively subject to early termination by the Company giving not less than three months' notice of termination in writing or payment in lieu at any time during the term.

Mr. Yuen Kin Pheng, Ms. Guan Xin and Mr. Zhou Ming each entered into an appointment letter with the Company for a term of three years commencing from 23 March 2023, 26 July 2022 and 16 November 2021 respectively, subject to early termination by the Company giving not less than three months' notice of termination in writing or payment in lieu.



# DIRECTORS' AND CONTROLLING SHAREHOLDERS' INTERESTS IN TRANSACTIONS, ARRANGEMENTS OR CONTRACTS

No transaction, arrangement or contract of significance (as defined in the GEM Listing Rules) to which the Company or any of its subsidiaries was a party in which a Director or a controlling shareholder of the Company had a material interest, whether directly or indirectly, subsisted at the end of the year or at any time during the year.

# DIRECTORS' AND CHIEF EXECUTIVES' RIGHT TO SUBSCRIBE FOR EQUITY OR DEBT SECURITIES

None of the Directors and chief executives or their spouse or children under the age of 18 was granted by the Company or any of its subsidiaries any right to subscribe for equity or debt securities of the Company or any body corporate.

#### **GROUP'S EMOLUMENT POLICY**

The Group's employees are selected, remunerated and promoted based on their merit, qualifications and competence. The emoluments of the Directors of the Company are determined with regard to the performance of individual, the Company's operating results and market standards.

#### DIRECTORS' EMOLUMENTS AND THE HIGHEST PAID EMPLOYEES

Details of the Directors' emoluments and the highest paid employees are set out in note 13 to the consolidated financial statements.

#### CONNECTED TRANSACTIONS AND RELATED PARTY TRANSACTIONS

The related party transactions of the Company are set out in note 35 to the consolidated financial statements in this annual report. The related party transactions of the Company did not constitute connected transactions or continuing connected transactions of the Company under Chapter 20 of the GEM Listing Rules which are required to comply with any of the reporting, announcement or independent shareholders' approval requirements under the GEM Listing Rules. For the year ended 31 December 2022, the Group had not entered into any transactions constituting connected transactions (including continuing connected transactions) which are subject to the disclosure requirements under Chapter 20 of the GEM Listing Rules.

#### FINANCIAL SUMMARY

A summary of the results and of the assets and liabilities of the Group is set out in the financial summary on page 146 of this annual report. This summary does not form part of the audited consolidated financial statements.

#### MANAGEMENT OF RISKS

Details of risk management are set out in note 37 to the consolidated financial statements.

#### **SEGMENTAL INFORMATION**

Details of the segmental information of the Group are set out in note 7 to the consolidated financial statements.



#### **BIOGRAPHICAL DETAILS OF DIRECTORS**

Biographical details of Directors are set out on pages 6 to 7 of this annual report.

#### INDEPENDENT NON-EXECUTIVE DIRECTORS

Confirmation of independence has been received from each of the independent non-executive Directors of the Company and the Company considers all existing independent non-executive Directors to be independent in accordance with the independence guidelines as set out in Rule 5.09 of the GEM Listing Rules.

#### MAJOR CUSTOMERS AND SUPPLIERS

For the year ended 31 December 2022, the percentage of sales and purchases attributable to the Group's major customers and suppliers are set out as below:

#### Sales

- The largest customer	3.8%
- The total of five largest customers	7.3%

#### **Purchases**

- The largest supplier	72.2%
- The total of five largest suppliers	97.1%

As far as the Directors are aware, neither the Directors nor their respective close associates nor any shareholders (which to the knowledge of Directors own more than 5% of the Company's issued share capital) had any interest in the five largest customers and suppliers of the Group.

#### **PUBLIC FLOAT**

Based on the information that is publicly available to the Company and within the knowledge of the Directors, throughout the year ended 31 December 2022 and up to the date of this report, the Company has maintained the prescribed public float as required by the GEM Listing Rules.

#### PRE-EMPTIVE RIGHTS

There is no provision for pre-emptive rights under the Articles or the laws in Cayman Islands, which would oblige the Company to offer new shares on a pro-rata basis to existing shareholders.

#### **AUDITOR**

The consolidated financial statements of the Company for the year ended 31 December 2022 were audited by Grant Thornton Hong Kong Limited ("Grant Thornton"), who will retire and a resolution to re-appoint Grant Thornton as auditor of the Company will be proposed at the forthcoming AGM.



#### **COMPANY SECRETARY**

Mr. Ma Hang Kon, Louis, aged 60, was appointed as the company secretary and authorised representative of the Company with effect from 16 November 2015. He is a member of each of the Hong Kong Institute of Certified Public Accountants, the Association of Chartered Certified Accountants, and the Chartered Governance Institute (formerly known as the Institute of Chartered Secretaries and Administrators). Mr. Ma confirmed that he has taken no less than 15 hours of relevant professional training during the year ended 31 December 2022.

#### **COMPLIANCE OFFICER**

Mr. Choy Choong Yew, Managing Director and Compliance Officer

Mr. Choy, aged 69, is currently the Managing Director and Compliance Officer of the Group and an authorized representative of the Company under the GEM Listing Rules as well as the director and general manager of Fujian Xingbao Automobiles Sales and Service Co., Ltd., a wholly-owned subsidiary of the Company. He joined the Group in 1987 as the administration and finance manager of the Group and has achieved significant results for the Group in several roles since then.

Mr. Choy was appointed as an executive director of the Company in May 2012. Mr. Choy's educational qualifications include a Professional Diploma for Finance Controllers & Finance Directors of Foreign Investment and Foreign Enterprise in China (Zhongshan University and Hong Kong Management Association), Master of Finance (University of Royal Melbourne Institute of Technology), Diploma in Financial Management (Hong Kong Management Association) and Higher Diploma in Accounting (London Chamber of Commerce and Industry).

#### **COMPETING INTERESTS**

None of the Directors or the management shareholders of the Company had any interest in a business which competes or may compete with the business of the Group.

#### SHARE OPTION SCHEME

The Company has adopted a share option scheme (the "Share Option Scheme") for the purpose of providing incentives to participants in the Share Option Scheme to contribute to the Group and enabling the Company to recruit high-calibre employees and attract human resources that are valuable to the Group.

Details of the Share Option Scheme are set out in note 39 to the consolidated financial statements.

No share option has been granted under the Share Option Scheme in prior years and during the year.

#### **EQUITY-LINKED AGREEMENTS**

No equity-linked agreements were entered into during the year.

#### **SUBSIDIARIES**

Particulars regarding the principal subsidiaries of the Company are set out in note 41 to the consolidated financial statements.



#### **ADVANCES TO ENTITIES**

As defined in the GEM Listing Rule 17.14, "relevant advance to an entity" means the aggregate of amounts due from and all guarantees given on behalf of (i) an entity; (ii) the entity's controlling shareholder; (iii) the entity's subsidiaries; (iv) the entity's affiliated companies; and (v) any other entity with the same controlling shareholders.

Pursuant to the GEM Listing Rule 17.16, a disclosure obligation arises where the increment of the relevant advance amount to an entity from the Group exceeds 3% under the assets ratio as defined under Rule 19.07 (1) of the GEM Listing Rules (the "Assets Ratio").

As at 31 December 2022, the Company's consolidated total assets were approximately HK\$1,737,849,000.

	(Audited)		(Audited)	
	As at		As at	Increment as
	31 December		31 December	compared to
	2022	Assets Ratio	2021	Assets Ratio
	HK\$'000	(%)	HK\$'000	(%)
Guarantees to Zhong Bao Group (note)	158,450	9.1	173,177	0.3

Relevant advances in comparison to the previous disclosure are shown below:

	(Audited)		(Unaudited)	
	As at		As at	Increment as
	31 December		30 September	compared to
	2022	Assets Ratio	2022	Assets Ratio
	HK\$'000	(%)	HK\$'000	(%)
Guarantees to Zhong Bao Group (note)	158,450	9.1	156,610	0.1

Note: Such amounts include the principal amount of the facilities granted by the banks to Xiamen Zhong Bao and its related companies ("Zhong Bao Group").

The Group entered into a guarantee agreement on 7 June 2021 (the "Guarantee Agreement A") with Fuzhou Zhong Bao Automobiles Sales and Service Co., Ltd.\* ("FZZB") and Ningde Zhong Bao Automobiles Sales and Services Co., Ltd.\* ("NDZB"). Pursuant to the Guarantee Agreement A, Xiamen BMW Automobiles Service Co, Ltd.\*, Quanzhou Fubao Automobiles Sales and Services Co., Ltd.\* and Fujian Xingbao Automobiles Sales and Services Co., Ltd.\*, all being whollyowned subsidiaries of the Company, will during the period from 1 August 2021 to 31 July 2023 guarantee FZZB and NDZB banking facilities to be incurred in its ordinary course of business in a maximum aggregate amount of RMB51.0 million. The Guarantee Agreement A and the transactions contemplated thereunder have been approved by shareholders at the Company's extraordinary general meeting held on 30 July 2021.



The Group entered into another guarantee agreement on 15 November 2021 (the "Guarantee Agreement B") with Xiamen Zhong Bao Automobiles Co., Ltd.\* ("Xiamen Zhong Bao") to replace the previous one entered into on 12 November 2019, which expired on 31 December 2021. Pursuant to the Guarantee Agreement B, Xiamen BMW Automobiles Service Co, Ltd.\* and its immediate holding company, German Automobiles Pte Ltd. will during the period from 1 January 2022 to 31 December 2023 guarantee Xiamen Zhong Bao's banking facilities to be incurred in its ordinary course of business in a maximum aggregate amount of RMB101.0 million. The Guarantee Agreement B and the transactions contemplated thereunder have been approved by shareholders at the Company's extraordinary general meeting held on 20 December 2021.

Further details for the Guarantee Agreement A and Guarantee Agreement B were set out in the circular of the Company dated 15 July 2021 and 3 December 2021 respectively.

#### PURCHASE, SALE OR REDEMPTION OF THE COMPANY'S LISTED SECURITIES

Neither the Company nor any of its subsidiaries purchased, sold or redeemed any of the Company's listed shares during the year ended 31 December 2022.

#### PERMITTED INDEMNITY PROVISIONS

During the year and up to the date of this report, a permitted indemnity provision in line with the requirements specified in section 469(2) of the Hong Kong Companies Ordinance for the benefit of all directors of the Company was in force.

On behalf of the Board
G.A. Holdings Limited
Yuen Kin Pheng
Chairman

Hong Kong, 23 March 2023

# for identification purpose only



#### **CORPORATE GOVERNANCE CODE**

The Group is committed to promoting good corporate governance, with the following objectives: (i) the maintenance of responsible decision making, (ii) the improvement in transparency and disclosure of information to shareholders, (iii) the continuance of respect for the rights of shareholders and the recognition of the legitimate interests of the shareholders, and (iv) the improvement in management of risk and the enhancement of performance by the Group.

The Group has complied with the code provisions set out in the Corporate Governance Code and Corporate Governance Report contained in Appendix 15 of the GEM Listing Rules (the "Code Provisions") throughout the year ended 31 December 2022.

The Board continues to monitor and review the Group's progress in respect of corporate governance practices to ensure compliance. The Board and senior management are responsible for performing the corporate governance duties set out in Code Provision D.3.1.

#### CODE OF CONDUCT REGARDING SECURITIES TRANSACTIONS BY DIRECTORS

For the year ended 31 December 2022, the Company had adopted a code of conduct regarding securities transactions by Directors on terms no less exacting than the required standard of dealings set out in Rules 5.48 to 5.67 of the GEM Listing Rules. The Company had also made specific enquiry of all Directors and the Company was not aware of any non-compliance with the required standard of dealings and its code of conduct regarding securities transactions by Directors.

#### **BOARD**

#### **Board Composition**

As at the date of this report, the Board consists of four executive Directors, one non-executive Director and three independent non-executive Directors.

#### **Executive Directors**

Mr. Choy Choong Yew (Managing Director)

Mr. Li Ze Qing

Mr. Ma Hang Kon, Louis

Mr. Zhang Xi

#### Non-executive Director

Mr. Lin Ju Zheng

#### Independent non-executive Directors

Mr. Yuen Kin Pheng (Chairman)

Ms. Guan Xin

Mr. Zhou Ming



#### **Board Meetings**

The Board meets regularly over the Company's affairs and operations and held five board meetings in 2022. The attendance records of each Director are set out below:

#### Executive Directors' attendance

Luo Wan Ju (resigned on 18 February 2022)	0/0
Choy Choong Yew	5/5
Ma Hang Kon, Louis	5/5
Xue Guo Qiang (resigned on 31 January 2023)	5/5
Zhang Xi	5/5
Non-executive Director's attendance	
Lin Ju Zheng	5/5
Independent non-executive Directors' attendance	
Yuen Kin Pheng	5/5
Guan Xin	5/5
Thou Ming	5/5

#### Responsibilities, accountabilities and contributions of the Board and management

The Board is entrusted with the overall responsibility for promoting the success of the Company through its direction and supervision. In practice, the Board takes responsibilities for decision making in all major matters of the Company while the day-to-day management, administration and operation of the Company are delegated to the senior executives. Approval has to be obtained from the Board prior to any significant transactions being entered into.

Details of the backgrounds and qualifications of the Chairman of the Company and other Directors are set out on pages 6 to 7 of this annual report. All Directors have given sufficient time and attention to the affairs of the Group.

#### Retirement of directors

Under Code Provision A.4.2, every Director should be subject to retirement by rotation at least once every three years. According to the existing Articles of Association of the Company, at each annual general meeting, one-third of the Directors for the time being, or if their number is not a multiple of three, the number nearest to but not less than one-third, shall retire from office by rotation provided that every Director shall be subject to retirement at an annual general meeting at least once every three years. Pursuant to Article 83 of the Articles, any Director appointed by the Board to fill a casual vacancy shall hold office until the first general meeting of members after his appointment and be subject to re-election at such meeting and any Director appointed by the Board as an addition to the existing Board shall hold office only until the next following AGM of the Company and shall then be eligible for re-election. In order to comply with the Code Provision A.4.2 and Articles of Association of the Company, Mr. Choy Choong Yew, Mr. Li Ze Qing and Ms. Guan Xin will retire at the forthcoming annual general meeting of the Company, and being eligible, will offer themselves for re-election at the forthcoming annual general meeting.



#### Continuous Professional Development

Pursuant to Code Provision A.6.5, all Directors should participate in continuous professional development to develop and refresh their knowledge and skills. This is to ensure that their contribution to the Board remains informed and relevant.

Up to the date of this report, all Directors have participated in continuous professional development by reading relevant materials, attending trainings conducted by accredited service providers and in-house briefing on topics related to corporate governance regulations and Directors' duties. All Directors are also currently members of the Hong Kong Institute of Directors and are continuously improving their Directors' skill and keeping up to date with all issues affecting their ability to fulfill their roles.

All Directors understand the importance of continuous professional development and are committed to participating in any suitable training or reading relevant materials in order to develop and refresh their knowledge and skills.

#### Directors' Insurance

The Company has arranged appropriate insurance cover in respect of any legal action against the Directors for the year ended 31 December 2022 and onwards.

#### CHAIRMAN AND CHIEF EXECUTIVE OFFICER

Code Provision A.2.1 stipulates that the role of chairman and chief executive officer should be separate and should not be performed by the same individual to ensure a balance of power and authority. The roles of chairman and chief executive officer are undertaken by Mr. Yuen Kin Pheng and Mr. Choy Choong Yew, respectively.

The executive Directors, including the chief executive officer, undertake the day-to-day management of the Company's business, whereas the Chairman is responsible for management of the Board and strategic planning for the Group and ensures that all Directors are properly briefed on issues arising at board meetings. The Board believes that the balance of power and authority is adequately ensured under the existing arrangement and the operations of the Board which comprises experienced and high caliber individuals with a substantial number thereof being independent non-executive Directors.

#### NON-EXECUTIVE DIRECTOR

Code Provision A.4.1 stipulates that non-executive directors shall be appointed for a specific term, subject to re-election, whereas Code Provision A.4.2 states that all directors appointed to fill a casual vacancy shall be subject to election by shareholders at the first general meeting after appointment and that every director, including those appointed for a specific term, shall be subject to retirement by rotation at least once every three years.

During the year ended 31 December 2022, Mr. Lin Ju Zheng was a non-executive Director. He was appointed for a specific term of three years and is subject to retirement by rotation every three years.



#### INDEPENDENT NON-EXECUTIVE DIRECTORS

In compliance with Rules 5.05A, 5.05 (1) and (2) of the GEM Listing Rules, the Company has appointed three independent non-executive Directors, i.e. Mr. Yuen Kin Pheng, Ms. Guan Xin and Mr. Zhou Ming, representing at least one-third of the Board and at least one of whom has appropriate professional qualifications, or accounting or related financial management expertise. Confirmation of independence has been received from each of the independent non-executive Directors of the Company and the Company considers all existing independent non-executive Directors to be independent according to the independence guidelines as set out in Rule 5.09 of the GEM Listing Rules.

Under Code Provision A.4.1, independent non-executive directors should be appointed for a specific term, subject to reelection. All three independent non-executive Directors, Mr. Yuen Kin Pheng, Ms. Guan Xin and Mr. Zhou Ming entered into appointment letters with the Company for a term of three years commencing from 23 March 2023, 26 July 2022 and 16 November 2021 respectively.

#### **BOARD COMMITTEES**

The Board is supported by a number of committees, including the Audit Committee, Nomination Committee and Remuneration Committee. Each Board Committee has its defined and written terms of reference approved by the Board covering its duties, powers and functions. Their terms of reference are available on the websites of the Company and the Stock Exchange.

All Board Committees are provided with sufficient resources to discharge their duties, including access to management or professional advice if considered necessary.

The Board Committees have all adopted the applicable practices and procedures used in board meetings for all committee meetings.

#### Nomination Committee

The Nomination Committee of the Company was formed on 29 September 2006. As at 31 December 2022, the Nomination Committee comprised of Mr. Yuen Kin Pheng, Ms. Guan Xin and Mr. Zhou Ming, who are all independent non-executive Directors and Mr. Yuen Kin Pheng is the chairman of the Nomination Committee.

The principal duties of the Nomination Committee include reviewing the Board composition, including its structure, size and diversity, developing and formulating relevant procedures for nomination and appointment of Directors and senior management, making recommendations to the Board on the appointment and succession planning of Directors and senior management, and assessment of the independence of the independent non-executive Directors. The Nomination Committee carries out the process of selecting and recommending candidates for directorships by making reference to the balance of, including but not limited to, their expertise, skills, experience, professional knowledge and personal integrity of such individuals, the requirements of the Group and other relevant statutory requirements and regulations. Further details on the terms of reference of the Nomination Committee are available on the website of the Company and the website of the Stock Exchange.



During the year ended 31 December 2022 the Nomination Committee had held meeting once for making recommendation to the Board on annual review on the appointment of Directors, and review on assessment of the independence of the independent non-executive Directors during the year.

#### Remuneration Committee

The Remuneration Committee was formed on 27 September 2005. As at 31 December 2022, the Remuneration Committee comprised of namely Mr. Zhou Ming, Mr. Yuen Kin Pheng and Ms. Guan Xin, who are all independent non-executive Directors. Mr. Zhou Ming is the chairman of the Remuneration Committee.

The Remuneration Committee is principally responsible for making recommendations to the Board on policies and structure for remuneration of Directors and senior management and on the establishment for a formal and transparent procedure for developing policy on such remuneration. The Remuneration Committee reviews the remuneration policy and structure and determination of the annual remuneration packages of the executive Directors and the senior management and other related matters as and when appropriate. The Remuneration Committee shall consult the Chairman and/or the Managing Director of the Company about its recommendations on remuneration policy and structure and remuneration packages. Further details on the terms of reference of the Remuneration Committee are available on the website of the Company and the website of the Stock Exchange.

During the year ended 31 December 2022, the Remuneration Committee held one meeting to discuss and review the remuneration policy and structure of the Company and remuneration packages of the independent non-executive Directors and the senior management under review for the year.

#### **Audit Committee**

The Audit Committee was formed on 5 June 2002. As at 31 December 2022, the Audit Committee comprised of Mr. Yuen Kin Pheng, Ms. Guan Xin and Mr. Zhou Ming, who are all independent non-executive Directors and Mr. Yuen Kin Pheng is the chairman of the Audit Committee.

The primary duties of the Audit Committee are: (a) to review the Group's annual reports, consolidated financial statements, interim reports and quarterly reports, (b) to review and supervise the financial reporting process, risk management and internal control system of the Group, and (c) to liaise with the external auditor at least twice a year and provide advices and comments thereon to the Board. Further details on the terms of reference of the Audit Committee are available on the website of the Company and the website of the Stock Exchange.

During the year ended 31 December 2022, the Audit Committee held five meetings. The Audit Committee has carefully reviewed the Company's quarterly, half-yearly and annual results and its risk management and internal control system and has made suggestions to improve them. The Audit Committee has also carried out and discharged its duties set out in the relevant Code Provisions. In the course of doing so, the Audit Committee has met with the Company's management, risk management and internal audit teams and external auditor during 2022. The audited financial results of the Group for the year ended 31 December 2022 have been reviewed by the Audit Committee.



The attendance records of each committee members in each of the committee meetings are set out below:

	Nomination Committee	Remuneration Committee	Audit Committee
Independent non-executive Directors			
Zhou Ming	1/1	1/1	5/5
Yuen Kin Pheng	1/1	1/1	5/5
Guan Xin	1/1	1/1	5/5

#### **AUDITOR'S REMUNERATION**

For the year ended 31 December 2022, the remuneration paid or payable to the external auditor, Grant Thornton Hong Kong Limited or their affiliated firms is as follows:

	2022
	HK\$'000
Statutory audit	1,300
Review of interim results	240
	1,540

There was no disagreement between the Board and the Audit Committee on the selection and appointment of the external auditor during the year under review.

#### **COMPANY SECRETARY**

Mr. Ma Hang Kon, Louis ("Mr. Ma") was appointed as the Company Secretary and the Authorised Representative of the Company with effect from 16 November 2015. Mr. Ma possesses day-to-day knowledge on the Company's affairs and is responsible for advising the Board through the Chairman on all governance matters and facilitating the induction and professional development of all Directors. Mr. Ma has confirmed that he has taken no less than 15 hours of relevant professional training during the year ended 31 December 2022.



#### **DIVERSITY POLICY**

The Company recognises and embraces the benefits of having a diverse Board, and sees diversity at Board level as an essential element in maintaining a competitive advantage. The Company has therefore adopted a board diversity policy which sets out the approach to achieve and maintain diversity on the Board.

Pursuant to the policy, the Nomination Committee seeks to achieve Board diversity through the consideration of a number of factors, including but not limited to the talents, skills, regional and industry experience, background, gender and other qualities of the members of the Board. These differences will be considered in determining the optimum composition of the Board and when possible should be balanced appropriately. All appointments of the members of the Board are made on merit, in the context of the talents, skills and experience the Board as a whole requires to be effective.

#### RISK MANAGEMENT AND INTERNAL CONTROL

The Board is responsible for overseeing the Company's risk management and internal control systems and reviewing their effectiveness on an ongoing basis. Such systems are designed to manage rather than eliminate the risk of failure to achieve business objectives, and can only provide reasonable and not absolute assurance against material misstatement or loss.

Senior management is responsible for administering the Company's risk management and is accountable for ensuring that the Company's business operations are conducted in compliance with relevant laws and regulations, taking into consideration changes in the environment and the Company's risk tolerance.

The Group has set up an internal audit team to perform ongoing internal audit and conduct risk assessment review. Such review included one-on-one interviews with key executives on behalf of the Audit Committee and the Company to understand the Company's risk management process. Relevant risks were identified and rated; with mitigating factors evaluated and documented. The review also made an assessment of the adequacy of internal controls through inquires and discussion with the management, observations and review of documents and performance of the internal control system. The risk assessment and internal control review reports were reviewed and commented in detail by the Company's chief financial officer and the chairman of the Audit Committee; and was distributed and presented to the Audit Committee, including a discussion of the risks relevant to the Company; room for improvement in the internal control system; and resolution of material internal control defects identified, if any. The Audit Committee concluded that the Company had in place effective and adequate risk management and internal control system.



#### Risk management process

Key process and components of risk management and internal control of the Group are set out below:

Risk identification – a review on the current operation of the Group to identify relevant strategic risk, operating risk, financial risk and information risk. Key risk indicators are taken into consideration including economic data, industry trends, competitors' behavior, the Company's and its subsidiaries' management capabilities and financial information.

**Risk estimation** – an assessment of the management on the likelihood of occurrence of the risks identified and their qualitative and quantitative significance to the Group.

**Risk evaluation** – a process to make an overall judgment on the acceptability of each risk identified based on its estimated probability of occurrence and potential impact.

Taking measures - applying different strategies (e.g. risk elimination, risk mitigation or risk retention) and measures to respond to the risks identified, including but not limited to developing appropriate audit plan.

Monitoring - regular reviews by the management on key operating and financial performance of each business segment.

#### Significant risks relevant to the Company

The Company's 2022 risk management process identified the most significant risks relevant to the Company as follows:

#### Political and regulatory risk in the PRC

The majority of the Group's business is conducted in the PRC, where laws and regulations are continuously evolving in response to changing economic and other conditions. The automobile industry is highly regulated and has been undergoing reforms in policies and measures to improve transparency and enable fair competition which greatly affect all stakeholders in the industry. To mitigate the risks associated with recent changes and challenges, the Company's senior management closely monitor the changing laws and regulations, and carry out regular discussion with outside counsel and research into applicable laws to ensure compliance.

#### Downturn in the PRC economy

The Group's revenue is substantially dependent on the supply of automobiles by the manufacturers of relevant premium brands and the purchasing power of the customers. A sustained economic downturn could curtail consumer spending especially on automobiles, auto parts, and after sales services that the Group is selling. To mitigate this risk, senior management continues to evaluate the impact of the Chinese economy on its operations and to investigate alternatives as the need arises.



#### Information technology

The Company's internal work processes and communication with automobile manufacturers are highly dependent on the support of its information system. A major deficiency in the Company's information technology infrastructure systems, including hardware, software, networks, people and processes, will make it difficult for the Company to cope with the everchanging business, resulting in lower operating efficiency and increased operating costs and may even disrupt the business. As the Company is essentially providing services to customers for the selection, purchase and maintenance of automobiles with a service-centric strategy, low efficiency can greatly reduce customer satisfaction which may result in a serious threat to the Company's competitiveness and profitability. In mitigating the risk, the Company ensures the investment of adequate resources and manpower to monitor the systems and closely communicate with the automobile manufacturers.

#### Inside information

The Directors, with the assistance of outside legal counsels and professionals as and when necessary, assess the likely impact of any unexpected and significant event that may impact the price of the Shares or their trading volume and decide whether the relevant information constitutes inside information which needs to be disclosed as soon as reasonably practicable pursuant to Rules 17.10 and 17.11 of the GEM Listing Rules and the inside information provisions under Part XIVA of the SFO.

#### Internal control

During the year ended 31 December 2022, the appropriate internal controls including the ones set out below were in place.

- 1. Defined organisational structure, with specified limits of authority and lines of responsibility, has been established.
- 2. Appropriate operating policies and procedure have been established.
- 3. Delegation of authority The Directors and/or management are delegated with appropriate level of authority relating to certain businesses or operational objectives. Appropriate Board Committees of which their decision-making authority has been delegated by the Board, are established to review, approve and monitor relevant aspects of the affairs of the Group.
- 4. Budgetary system (i) Business plans and forecasts are prepared annually and subject to monthly review and approval by the management. With an annual budget and monthly rolling forecasts, the management is able to identify and evaluate the likelihood of the financial impact of significant business risks in the coming year and achieve the business objectives; and (ii) A budgetary system in relation to monthly recurrent and major capital expenditure is in place. Any material variances against budgets are investigated, explained and approved by the respective financial controller.
- 5. Internal Audit Review The internal auditor has unrestricted access to review all aspects of the Group's activities and internal controls and risk management. Any serious internal control and risk management deficiencies or fraud identified would be reported immediately to the Directors or directly to the Audit Committee.
- 6. Review by Audit Committee and the Board The Directors review major business and operational activities and financial performance of the Group.



- 7. Comprehensive accounting system A reliable and comprehensive accounting system is in place for the recording of financial information of the Group.
- 8. Monthly review by the management Key operating and financial performance of each business segment are reviewed by the management on monthly basis. Regular meetings are held to review the business and financial performance against forecasts and business strategies to be taken.

Based on the findings and recommendations from the external professional party and the Company's internal audit department, and the representations made by the management, the Board is satisfied with the effectiveness and adequacy of the existing internal control and risk management systems of the Group.

#### ENVIRONMENTAL, SOCIAL AND GOVERNANCE POLICIES AND PERFORMANCE

Throughout 2022, the Group has complied with "comply or explain" provisions set out in the ESG Reporting Guideline. Information about the Group's ESG policies and performance in 2022 as set out in the Environmental, Social and Governance Report on pages 33 to 50 of this annual report.

#### **INVESTOR RELATIONS**

The Board considers that maintaining regular and effective communication with shareholders is the key to establish shareholders' confidence and attract new investors. This includes (i) the publication of quarterly, interim and annual reports; (ii) holding the annual general meeting and other general meetings, thereby providing a forum for shareholders of the Company to raise comments and exchange views with the Board; (iii) making latest updates and key information of the Company available on the website of the Company. In addition, the Company's share registrar in Hong Kong serves the shareholders regarding all share registration matters.

A summary of the principal provision of the Articles of Association is available on the website of the Company and the website of Stock Exchange. There has been no change to the Company's constitutional documents during the year.

#### COMMUNICATIONS WITH SHAREHOLDERS

The general meetings of the Company provide an opportunity for direct communication between the Board and the shareholders. The Company encourages the participation of the shareholders through annual general meetings and other general meetings where the shareholders meet and exchange views with the Board and exercise their right to vote.

The Company held its annual general meeting on 10 May 2022 where the Chairman of the Board as well as chairman of each of the Audit Committee, the Nomination Committee and the Remuneration Committee were available to answer shareholders' questions on the Group's affairs. The Company also invited representatives of the external auditor of the Company to be present to answer shareholders' questions about the conduct of the audit, the preparation and content of the auditor's report and auditor independence.

The Company maintains a website at www.ga-holdings.com.hk, where updates on the Company's business developments and operations, financial information and news may be found. Shareholders may also contact the Company Secretary to direct their written enquires.



#### Procedures for shareholders to convene an extraordinary general meeting

The Company has adopted a shareholders' communication policy and procedures with effect from 22 March 2012. The policy and procedures are available on the website of the Company. Apart from proposing a person for election as director of the Company, pursuant to Article 58 of the Article of Association of the Company, an extraordinary general meeting ("EGM") may be convened at the request of the Shareholders under the following conditions:

- 1. On the written requisition of any one or more members holding not less than one-tenth of the paid-up capital of the Company as at the date of deposit of the requisition;
- 2. The requisition must:
  - (a) Specify the object of the business to be transacted at the meeting; and
  - (b) Be signed by the requisitionist(s); and
  - (c) State the name(s) of the requisitionist(s); and the contact details and number of ordinary shares of the Company held by the requisitionist(s); and
  - (d) Be deposited at the company's place of business at Unit 1007, Level 10, Tower I, Grand Century Place, 193 Prince Edward Road West, Mongkok, Kowloon, Hong Kong and for the attention of the Company Secretary.

The Directors must proceed to convene an EGM within 21 days from the date of deposit of the requisition. If the Directors fail to convene the EGM within 21 days from the date of deposit, the requisitionist(s) himself (themselves) may convene the general meeting in the same manner, provided that the meeting so convened shall not be held after the expiration of two months from the date of deposit of the requisition. Any reasonable expenses incurred by the requisitionist(s) by reason of the failure of the directors duly to convene a meeting shall be reimbursed to the requisitionist(s) by the Company.

3. If the Board fails to give Shareholders sufficient notice (i.e. not less than 21 days for the annual general meeting and/or passing special resolution(s) at the EGM, or not less than 14 days for passing an ordinary resolution(s) at the EGM), the meeting is deemed not to have been duly convened.

#### LOOKING FORWARD

The Board will review its corporate governance standards on a regular and timely basis and endeavors to take necessary actions to ensure compliance with the required practices and standards including the provisions of the Corporate Governance Code introduced by the Stock Exchange.



# Environmental, Social and Governance Report

#### ABOUT THIS REPORT

G.A. Holdings Limited (the "Company") is pleased to present its Environmental, Social and Governance (hereinafter called "ESG") Report of the Company and its subsidiaries (the "Group") for the year ended 31 December 2022 (the "Year 2022"), with an aim to provide details of the system establishment and performance of the Group in respect of sustainable development to both the internal and external stakeholders.

This report was prepared in accordance with the ESG Reporting Guide set out in Appendix 20 to the Rules Governing the Listing of Securities on the GEM made by of The Stock Exchange of Hong Kong Limited, highlighted the environmental and social measures and activities of the Group during the Year 2022. Corporate governance is addressed separately in the Corporate Governance Report.

The Company is embracing the challenge of integrating its business objective – to become one of the top service providers and dealers in the People's Republic of China (the "PRC") premium automobile industry – with its responsibilities to stakeholders, business partners, staff, and the communities in which it operates.

It sees these two goals as being complementary ones, and believes that by fulfilling its social responsibilities it will indeed move more powerfully towards establishing itself at the head of its industry. One way the Group is doing this is by helping to build stronger relationships between the countries and jurisdictions in which it operates, namely China (Mainland), China (Hong Kong) and Singapore.

#### **GOVERNANCE STRUCTURE**

#### Board's oversight of ESG issues

The Board has a primary role in overseeing the Group's ESG issues. During the Year 2022, the Board, the management and the ESG responsible staff ("ESG Working Team") evaluated the impacts of ESG-related risks towards the operation and formulated ESG-related policies in dealing with relevant risks. The oversight of the Board ensures that the management and the ESG Working Team can have all the right tools and resources to oversee the ESG issues.

To demonstrate the Group's commitment on transparency and accountability, the Group has established an ESG Working Team which has clear terms of reference that set out the powers delegated to it by the Board. The Group highly values the opinions of each stakeholder which are regarded as the cornerstone for the development of the Group.

#### Board's ESG management approach and strategy for material ESG-related issues

To better understand the opinions and expectations of different stakeholders on the ESG issues, materiality assessment is conducted annually. The Group ensures various platforms, and channels of communication are used to reach, listen and respond to its key stakeholders. Through communication with the stakeholders, the Group is able to understand the expectations and concerns from its stakeholders. The feedbacks obtained allow the Group to make more informed decisions, and to better assess and manage the resulting impacts of the business decisions.

The Group has evaluated the materiality in ESG aspects through the following steps: (i) identification of ESG issues by the Group; (ii) key ESG areas prioritisation with stakeholder engagement; and (iii) validation and determining material ESG issues based on the results of communication with the stakeholders.



# Environmental, Social and Governance Report

Taking these steps enhances the understanding of the expectations and concerns of the Group's stakeholders on various ESG issues, which enable the Board to plan the sustainable development direction to address material ESG-related issues in the future.

#### Board reviews progress made against ESG-related goals and targets

The Group will closely review from time to time for the performance and implementation progress of the goals and targets. If the progress falls short of expectation or changes of business operations, it may be necessary to make changes and communicate about the goals and targets with key stakeholders such as employees, customers and suppliers.

The Board has set strategic goals to enable the Group to develop a realistic path and focus on the development direction for achieving its visions. The Board will carefully examine the attainability of the targets which should be weighed against the Group's philosophy and goals.

#### REPORTING PRINCIPLES

The report is centred on four principles:

Materiality: Stakeholder engagement and materiality assessment were conducted regularly to identify material ESG issues, and to ensure that these issues are addressed in the report.

Quantitative: Data presented in this report have been collected prudently. Please refer to the environmental and social performance data for standards and methodologies used for calculation of key performance indicators.

Balance: Both positive and negative sides of the performance have been presented in a transparent manner.

Consistency: Unless otherwise stated, the disclosures, data collection and calculation methods have remained consistent throughout the years to facilitate comparability over time.

#### REPORTING BOUNDARIES

This report focus on reporting of ESG matters of ten companies, namely German Automobiles Limited ("GAL"), German Automobiles Pte Ltd ("GAPL"), Xiamen BMW Automobiles Service Co., Ltd ("XMBMW"), Fujian Xingbao Automobiles Sales and Service Co., Ltd. ("FJXB"), RUF China Automobiles Trading Ltd. ("RUFCN"), Fuzhou Euro Motors Sales and Service Co. Ltd. ("FZ EURO"), Quanzhou Fubao Automobiles Sales and Service Co Ltd ("QZ"), Longyan Zhongbao Automobiles Co., Ltd. ("LY"), Fujian Xingdebao Automobiles Sales and Service Co., Ltd. ("FJXDB") and Shanghai Qianyou Trading Co., Ltd. ("QY").

GAL is engaged in trading of motor vehicles, provision of car rental services and investment holding in China (Hong Kong). XMBMW and FJXB are engaged in performing repair and maintenance services of high-end automobiles in China (Mainland). FZ EURO, QZ, LY and FJXDB are engaged in performing automobile dealership, exhibitions of high-end motor vehicles, provision of auto parts and after-sales services. QY is engaged in trading of auto accessories. GAPL is engaged in investment holding in Singapore. RUFCN is inactive.

This report has primarily highlighted the major performance and disclosure in Year 2022 for the four environmental aspects and eight social aspects.



# Environmental, Social and Governance Report

#### STAKEHOLDER ENGAGEMENT

Stakeholder engagement is a key success factor in formulating environmental and social strategy, defining the Group's objectives, assessing materiality, and establishing policy. The Group's key stakeholders include government and regulatory bodies, shareholders, customers, employees, suppliers and community. The Group has conducted a survey, discussed or communicated with stakeholders to understand their views and respond to their needs and expectations, evaluated and prioritised their inputs to improve the Group's performance, and finally strived to provide value to the stakeholders.

Stakeholders	Expectations	Communication and feedback
Government and regulatory bodies	<ul> <li>Compliance with laws and regulations</li> <li>Tax payment in accordance with the laws</li> </ul>	<ul><li>Compliance operation</li><li>Tax payment on time and in full</li></ul>
Shareholders	<ul><li>Implementation of corporate governance and create value</li><li>Corporate transparency</li></ul>	<ul> <li>Optimising internal control and risk management</li> <li>Regular information disclosure</li> </ul>
Customers	<ul> <li>Customer information security</li> <li>Customer rights and interests protection</li> </ul>	<ul><li>Customer privacy protection</li><li>Compliance marketing</li></ul>
Employees	<ul><li>Career development platform</li><li>Remuneration and benefits</li><li>Safe working environment</li></ul>	<ul> <li>Transparent promotion channel</li> <li>Competitive remuneration package</li> <li>To provide trainings for employees and strengthen their safety awareness</li> </ul>
Suppliers	<ul><li>Integrity cooperation</li><li>Business ethics and credit standing</li></ul>	<ul> <li>To build a responsible supply chain</li> <li>To perform the contract according to law</li> </ul>
Community	<ul><li>Environmental protection</li><li>Employment opportunities</li></ul>	<ul> <li>To use environmental protection and energy saving equipment</li> <li>To provide employment opportunities</li> </ul>

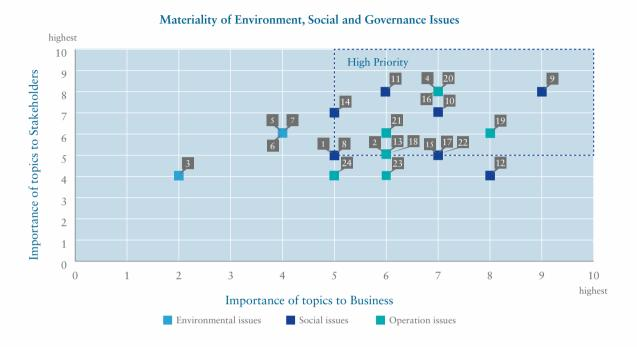
Based on the stakeholder engagement and materiality matrix, the Group has identified issues with significant environmental and social impacts as well as significant issues concerned by the stakeholders.

#### **MATERIALITY ASSESSMENT**

In Year 2022, the Group carried out materiality assessment on a number of ESG issues in order to identify which issues were crucial to the Group's business and were of the utmost concerned by stakeholders. It helps the Group to ensure its business development meeting the expectations and requirements of stakeholders. The Group has identified 24 ESG issues covering environmental, social and operation, and has invited both internal and external stakeholders to assess the materiality of the ESG issues through a scoring tool and interviews. The Group's management has reviewed the ranking of materiality of the ESG issues and then disclosed the result in this report. The results of materiality assessment prioritised stakeholder inputs and made the Group focused on the material aspects for actions, achievements and reporting.



The Group's materiality matrix of ESG issues in the Year 2022:



Environmental issues		Social issues	Operation issues
1.	Greenhouse gas emissions	8. Community contribution	16. Anti-corruption
2.	Energy consumption and resource	9. Occupational health and safety	17. Supply chain management
	management	10. Child labour	18. Supplier evaluation and selection
3.	Water resources management	11. Forced and compulsory labour	19. Customer service and satisfaction
4.	Waste management	12. Training and development	20. Customer privacy
5.	Use of packaging materials	13. Salaries and employee benefits	21. Feedback and complaint handling
6.	Impact on the environment	14. Diversity and equal opportunity	22. Product safety and quality
7.	Climate change	15. Talent attraction and retention	23. Intellectual property protection
			24. Marketing and labelling

### **EMISSIONS**

The Group believes that increased environmental awareness is the key to environmental protection and wellness to the general community. It is the Group's policy to ensure compliance with all applicable laws and regulations relating to the protection of environment and to minimise the Group environmental footprint through efficient use of resources. The Group endeavours to promote environmental conscientiousness not just to employees but to its car tenants as well. Given the nature of the Group's business, the Company believes that its operations have minimal adverse impact on the environment. The Group dealer shops are all located in specific areas designated for the use of the automobile industry as authorised by the PRC government. These areas are equipped with high technological facilities that could facilitate the efficient use of natural resources and protection of local environment. The Company is not aware of any material non-compliance with the relevant laws and regulations in relation to emissions of excessive greenhouse gas, discharge of hazardous gas or wastage in the Year 2022.



During the Year 2022, air emission for nitrogen oxides ("NO<sub>X</sub>"), sulphur oxides ("SO<sub>X</sub>") and particulate matter ("PM") were mainly generated from the combustion sources of motor vehicles of the Group. The table below shows the key environmental performance indicators of different types of air emissions emitted by the Group's operation during the Year 2022.

Air emissions (Note 1)	Unit	Year 2022	Year 2021
NO <sub>x</sub> emissions	Kg	597	741
SO <sub>x</sub> emissions	Kg	2.9	3.4
PM emission	Kg	52	54

Note 1: The emission factors used to calculate the NO<sub>x</sub>, SO<sub>x</sub> and PM are sourced from: (i) the Hong Kong Environmental Protection Department's ("EPD") EMFAC-HK Vehicle Emission Calculation model; and (ii) the United States Environmental Protection Agency's Vehicle Emission Modeling Software – MOBILE6.1. The assumption of 80% relative humidity, a temperature of 25 degrees Celsius, an average speed of 30kmh, and include running exhaust emissions only.

### Reduction target of air emissions

Air emissions	Reduction target	Baseline year	Status
NO <sub>x</sub> emissions intensity	Reduce 2% by Year 2026	Year 2021	In progress
SO <sub>x</sub> emissions intensity	Reduce 2% by Year 2026	Year 2021	In progress
PM emission intensity	Reduce 2% by Year 2026	Year 2021	In progress

Greenhouse gas ("GHG") emissions refer to the sum of carbon dioxide ("CO<sub>2</sub>") emission and the CO<sub>2</sub> equivalent emissions of methane ("CH<sub>4</sub>") and nitrous oxide ("N<sub>2</sub>O"). GHG emissions are categorised into direct emissions and indirect emissions.

The main sources of direct GHG emission from operations are the use of motor vehicles owned or controlled by the Group. The main sources of indirect GHG emission from operations are the use of purchased electricity, paper waste disposed at landfills, electricity used for processing fresh water and sewage water by government departments. The Group promotes conscious use of electricity cars to reduce direct GHG emission.

The table below shows the key environmental performance indicators of GHG emission emitted by the Group's operation during the Year 2022.



GHG emissions	Unit	Year 2022	Year 2021
Total GHG emissions	kg CO2e	5,200,451	4,417,295
Total area of operations	$M^2$	46,490	44,867
GHG emissions intensity (per total area of operations)	kg CO2e/M <sup>2</sup>	112	99
Direct emissions due to combustion of fuels in mobile sources (Scope 1)	kg CO2e	547,832	514,335
Indirect emissions due to consumption of purchased electricity (Scope 2)	kg CO2e	4,457,569 (Note 1)	3,774,242
Other indirect emissions due to paper waste disposed at landfills, electricity			
used for processing fresh water and sewage water and air travelling (Scope 3)	kg CO2e	195,050	128,718

- Scope 1: It represents the gasoline and diesel oil consumed by motor vehicles.
- Scope 2: It represents the electricity purchased from power suppliers.
- Scope 3: It represents the paper waste disposed at landfills, water used and other indirect emission.
- Note 1: The emission factor is sourced from the CLP Power Hong Kong Limited sustainability report for 2022, HK Electric Investments sustainability report for 2021 and China Eastern Power Grid in 2019. The figures are calculated in accordance with the "Reporting Guidance on Environmental KPIs".

### Reduction target of GHG emissions

GHG emissions	Reduction target	Baseline year	Status
GHG emission intensity (Scope 1)	Reduce 2% by Year 2026	Year 2021	In progress
GHG emission intensity (Scope 2)	Reduce 2% by Year 2026	Year 2021	In progress
GHG emission intensity (Scope 3)	Reduce 2% by Year 2026	Year 2021	In progress

Waste	Unit	Year 2022	Year 2021
Total non-hazardous waste produced	Kg	28,502	44,601
Non-hazardous waste produced intensity (per total area of operations)	Kg/M <sup>2</sup>	0.61	0.99
Total hazardous waste produced	Kg	154,272	150,573
Hazardous waste produced intensity (per total area of operations)	Kg/M <sup>2</sup>	3.31	3.36



### Reduction target of hazardous and non-hazardous waste produced

Waste	Reduction target	Baseline year	Status
Non-hazardous waste produced intensity	Reduce 2% by Year 2026	Year 2021	In progress
Hazardous waste produced intensity	Reduce 2% by Year 2026	Year 2021	In progress

The Group's car selling and servicing businesses are carried out to very high levels of cleanliness and attention to the environment. For instance, waste products such as used car parts and used motor oil are disposed of according to all relevant local regulations, and with scrupulous attention to avoiding pollution and minimising any impact on the environment. Very high standards are also maintained in areas such as the drainage of waste water from car cleaning operations, and the use of organic solvents in car painting activities.

#### Compliance with relevant laws and regulations

The Group is not aware of any material non-compliance with the Waste Disposal Ordinance, Regulation on Urban Drainage and Sewage Treatment of the PRC (《中華人民共和國城鎮排水與污水處理條例》) and other applicable laws and regulations that have a significant impact relating to air and greenhouse gas emissions, discharging into water and land, generation of hazardous and non-hazardous waste of the Group during the Year 2022.

In addition, no significant fines or non-monetary sanction for non-compliance with relevant laws and regulations has been reported in the Year 2022.

### **USE OF RESOURCES**

### Gasoline

The automobile industry as a whole, by its underlying nature, is implicated in global emissions. However, the Group, as a car-dealer, distributes high-end and high-quality mass-market vehicles manufactured by the very best European manufacturers, most of which are at the cutting edge of advances in reducing emissions and developing clean engine technology. By distributing these types of vehicles and providing excellent and efficient services, and genuine replacement parts to keep its cars running at optimum efficiency, the Group is in a small way contributing to improving the environment in China, which has long been plagued by inefficient and highly polluting vehicles. The Group is proud that the high-end vehicles it distributes are some of the most efficient and technically advanced in terms of minimizing environmental impact in the world.

The Group owns approximately 289 motor vehicles as at 31 December 2022 and most of them are run by unleaded petrol while only few are unavoidably run by diesel oil. During the Year 2022, a total of approximately 180,072 litres of unleaded petrol and approximately 14,554 litres of diesel oil were consumed.



### Electricity

The Group endeavors to conserve energy by utilising energy efficient equipment and light fixtures. All the Group dealer shops and offices are required to keep in-door temperature at 25 Degree Celsius to ensure efficient use of air conditioning while employees are encouraged to save energy by turning off lights and equipment when not in use.

Electricity consumed by the Group for normal business operations was mainly supplied by CLP Power Hong Kong Limited, The Hongkong Electric Co. Ltd and other governmental electricity suppliers in Fujian Province.

#### Water

The Group's business operations do not require significant water usage and has not experienced any other difficulty in sourcing water that as fit for usage of the Group. The water consumption involved mainly bottled drinking water and servicing of motor vehicles at its dealer shops and office premises.

#### Paper

The Group encourages employees to go paperless as much as possible by limiting printouts and communicating through e-mail or other telecommunication systems. While the Group has not developed any dedicated recycling program for paper use, employees are encouraged to re-use papers for internal record and documentation. During the Year 2022, the Group used a total of approximately 33,803 kg (2021: 14,597 kg) of paper in the course of normal business operations. Since 2015, the Group has been using FSC-certified papers in bulk-printing its annual report to further support environmental protection.

The below table shows the key environmental performance indicators of the Group's use of resources during the Year 2022.

Total use of resources consumed	Unit	Year 2022	Year 2021
Purchased electricity consumed	kWh	5,636,564	4,771,367
Non-renewable fuel consumed (Note 1)	kWh	1,900,919	2,212,115
Total energy consumption	kWh	7,537,483	6,983,482
Total energy consumption intensity (per total area of operations)	kWh/M <sup>2</sup>	162	156
Amount of water consumption	$m^3$	37,653	39,957
Water consumption intensity (per total area of operations)	$m^3/M^2$	0.81	0.89
Total packaging material used for finished products (Note 2)	kg	_	40
Packaging material consumption intensity (per total area of operations)	Kg/M <sup>2</sup>	-	0.001

Note 1: The conversion factors used to calculate the units to kWh are sourced from the Energy Statistics Manual issued by the International Energy Agency.

Note 2: No packing material is used for product or service provided by the Group during Year 2022.



### Reduction target of energy use

Environmental KPI	Reduction target	Baseline year	Status
Total energy consumption intensity	Reduce 2% by Year 2026	Year 2021	In progress
Water consumption intensity	Reduce 2% by Year 2026	Year 2021	In progress
Packaging material consumption intensity	Reduce 2% by Year 2026	Year 2021	In progress

Regarding measures to mitigate emissions, the Group closely monitors the level of energy consumption, GHG emissions, wastes disposal and sewage water drainage. The Group has set its respective energy and carbon reduction targets and come up with feasible measures to achieve them. The details and results achieved are listed as follows:

Projects	Details and results achieved
Light-emitting diode (LED)	Part of lightings in the office in Hong Kong has been installed with LED, instead of compact fluorescent lamps, to reduce electricity consumption.
Air-conditioners	More energy efficient air conditioners were selected in Year 2022 thus reducing the relevant consumption of electricity.
Water conservation	All staff was encouraged to save water at pantry. As a result, relevant consumption of water has been reduced.
Motor vehicles	The Group has a plan to replace the petrol motor vehicles to electric motor vehicles to reduce air emission for $NO_X$ , $SO_X$ , $PM$ and $GHG$ .
Non-hazardous waste	Non-hazardous waste from the office in Hong Kong and PRC subsidiaries include consumables, household wastes, paper and paper boxes. The office in Hong Kong and PRC subsidiaries have made their best effort to minimise their impact on the environment by using recyclable paper and paper boxes.
Hazardous waste	By replacing petrol motor vehicles to electric motor vehicles, lesser lubricating oil which is used in engine, gear box will be discharged.

### THE ENVIRONMENT AND NATURAL RESOURCES

The Group understands that its performance in respect of emissions, waste produced, and use of resources impacts the environment, the Group endeavours to minimise such impacts, and communicate the Group's environmental policy, measures, performance, and achievements to the stakeholders. The Group is committed to reducing the operation impacts on environment and natural resources.



### **CLIMATE CHANGE**

Awareness over climate change continues to grow and is one of the most discussed topics among companies. The Group is no exception, having increasing concerns over the potential impact from climate change on the Group's business and operation. The Group regularly reviews global and local government policies, regulatory updates and market trends to identify potential climate-related risks which may have impact on the Group's business operation.

In accordance with the reporting framework developed by the Task Force on Climate-related Financial Disclosures, there are two major categories of climate-related risks, physical and transition risks. The Group will immediately develop a response plan such as changing the business strategy and modifying the development plan in order to reduce the negative impacts of such climate-related risks.

The Group will continuously incorporate sustainable practices in its business operations and prepare and maintain sufficient resources for managing identified climate-related risks and studying the potential remediation measures.

During the Year 2022, there is no climate-related risk, including physical and transitional risks, which have significant impact to the Group.

#### EMPLOYMENT AND LABOUR PRACTICES

The quality of its employees is a major asset for the Group, especially for the industry in which quality and prestige is what differentiates itself from its competitors. The Group values their staff and take all possible measures to retain them, in particular by offering them good career advancement opportunities and an attractive, employee-friendly working environment. As at 31 December 2022, the Group employed a total of 799 (2021: 786) staff, made up of 773 in China (Mainland), 22 in China (Hong Kong) and 4 in Singapore. Of which, 614 staff provide sales, technical and customer services, with the remaining being involved in management, administration, finance and other supporting roles.

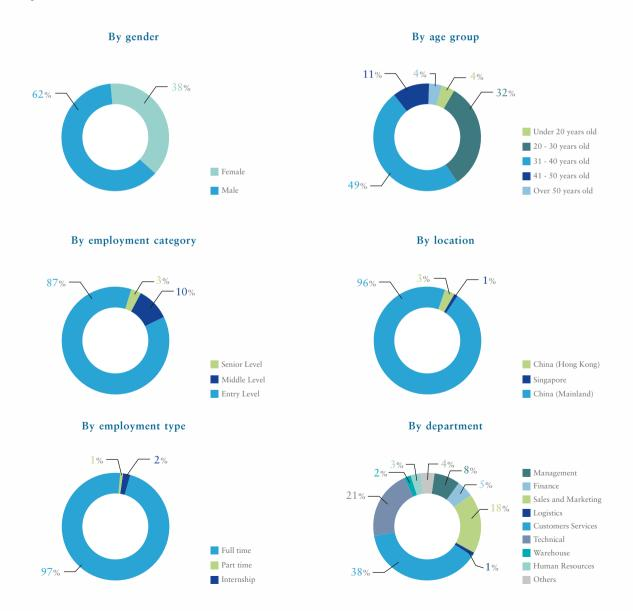
The Group employed 493 men and 306 women as at 31 December 2022. Currently the ratio of men to women employed by the Group is around 1.6:1 (2021: 1.3:1) which reveals the fact that most qualified mechanics and auto technician professionals in China are still dominated by male. However, the Group comply with all equal opportunity laws and regulations in the areas where the Group operate, and are committed to offering equal pay for men and women doing equivalent jobs.

The Group, as a conscientious and responsible employer, has a strong sense to nurture the next generation so as to contribute to the society. The Group, therefore, have developed an internship program aiming at equipping young adults with the skills and knowledge that are required in the commercial enterprises and locating the outstanding and talented interns to join the Group as full-time employees. Selected interns are assigned to work in one or two departments according to their interests and strengths for three to six months. Performance evaluations are conducted by the head of each user department before the internship ends. Outstanding interns graduated with good results and meeting the Group's qualification requirements will be first invited to join the Group on a permanent basis. In Year 2022, 16 interns are hired within the Group (2021: 22).



Apart from offering employees competitive salary packages, the Group also provides generous annual performance bonuses and on occasions provides operational staff with group tours. The Company has adopted a share option scheme; aimed at providing incentives to existing staff and helping the Group attract new high-calibre candidates. The Group is a family friendly employer, and in general operates according to a basic five-day working week. It also lays on regular gatherings such as sports days, staff birthday parties and an annual dinner etc. for its staff, and offers flexible leave arrangements to enable staff to pursue professional examinations and other career advancement avenues. The benefits of making the Group an excellent working environment for employees can be seen in its very stable staff turnover rates, and the high proportion of long-term employees.

The compositions of the Group's workforce categorised by gender, age, categories of employment, location, type of employment and department as of 31 December 2022 are stated as follows:





During the Year 2022, the Group's annually employee turnover rate is as follows:

Employee turnover rate	Year 2022	Year 2021
By gender (Note 1)		
Male	24%	30%
Female	28%	27%
By employment type (Note 1)		
Full time	24%	29%
Part time	100%	_
Internship	125%	27%
By age group (Note 1)		
Under 20 years old	107%	41%
Aged between 20 to 30 years old	35%	40%
Aged between 31 to 40 years old	19%	24%
Aged between 41 to 50 years old	12%	14%
Over 50 years old	3%	15%
By geographical region (Note 1)		
China (Hong Kong)	5%	4%
China (Mainland)	27%	30%
Singapore	50%	_

Note 1: The employee turnover rate is calculated based on the number of employees who left employment in such category during the Reporting Period divided by total number of employees as at 31 December 2022 in such category.

### Compliance with relevant laws and regulations

The Group is not aware of any material non-compliance with the Employment Ordinance of Hong Kong, Employees' Compensation Ordinance of Hong Kong, Labour Law of the PRC (《中華人民共和國勞動法》), Labour Contract Law of the PRC (《中華人民共和國勞動合同法》), Employment Act of Singapore and other applicable laws and regulations that have a significant impact relating to compensation and dismissal, recruitment and promotion, working hours, rest periods, equal opportunity, diversity, anti-discrimination and other benefits and welfare on the Group in the Year 2022.

No non-compliance with law that resulted in significant fines or sanctions had been reported in the Year 2022.



### **HEALTH AND SAFETY**

The health and safety of its employees are of a very high priority. To this end, the Group has looked closely at the safety rules and procedures most appropriate for the industry, and adopted them to the context of the operations. The Group operates in more than one jurisdiction (China (Hong Kong), Singapore and China (Mainland)), the Group has also looked closely at the different regulations for each area to ensure the Group abide by all local legal requirements. In respect of the communities where the Group operates, the Group encourages volunteerism and encourages the employees to serve the communities in their leisure time.

The below table shows the work-related fatalities and recordable injury for the three years ended 31 December 2020, 2021 and 2022.

Notification of accident	Year 2022	Year 2021	Year 2020
Number of work-related fatalities	-	-	-
Rate of work-related fatalities	_	_	_
Lost days due to work injury	62 days	153 days	260 days

During the outbreak of coronavirus disease 2019, the Group strictly adopts various prevention policies such as: (i) measuring the body temperature of staff and guest when entering into office area; (ii) registering entries and exits of personal's health condition; (iii) frequent cleaning of office area; and (iv) wearing masks by all staff before entering in to office area.

#### Compliance with relevant laws and regulations

The Group is not aware of any material non-compliance with the Occupational Safety and Health Ordinance, Prevention and Control of Occupational Diseases of the PRC (《中華人民共和國職業病防治法》) and other applicable laws and regulations that have a significant impact on providing a safe working environment and protecting employees from occupational hazards of the Group in Year 2022.

The local fire department has charged a fine amounting to RMB9,800 for a subsidiary of the Company, which is due to the blockage of fire escape route during the Year 2022.

#### DEVELOPMENT AND TRAINING

As vehicle designs change and their technical specifications become more proprietary and increasingly complex, the Group utilise the skills of the senior technical staff by commissioning them to provide on-the-job training and guidance for less experienced staff. In addition, visiting BMW representatives provided regular theoretical training. Continuous training on repair and maintenance procedures, monitored by engineers of BMW Germany on site, is given to the technicians. These are regularly assessed to ensure they master the standards of the premium automobile manufacturers whose vehicles the Group distributes. Customer service and sales personnel are also provided with specialist training in the automobiles and parts that the Group sell. The result is a win-win situation: the Group ensures the Group services are leading the field, while at the same time the employees are stimulated and challenged to perform to their best potential.



Below is the list of training topics provided by the Group in the Year 2022:

- Business ethics
- Anti-corruption issues
- Dealing with fraud
- Conflict of interest
- Cross-boundary bribery
- Insider dealing

During the Year 2022, the Group's employee training rate is as follows:

	Year 2022	Year 2021
Percentage of employees trained (Note 1)	25%	29%
Percentage of employees trained by gender (Note 2)		
Male	62%	70%
Female	38%	30%
Percentage of employees trained by employment category (Note 2)		
Senior level	8%	7%
Middle level	10%	13%
Entry level	82%	80%

Note 1: It is calculated by dividing the number of employees who took part in training by the number of employee as at 31 December 2022.

Note 2: It is calculated by dividing the number of employees trained in such category by the total number of employees trained.



The average training hours per employee grouped by gender and employee category in the Year 2022 are as follows:

	Year 2022	Year 2021
Total number of training hours	673	1,946
Average training hours per employee (Note 1)	0.8	2.5
Average training hours per employee by gender (Note 2)		
Male	0.8	3.1
Female	0.9	1.7
Average training hours per employee by employment category (Note 2)		
Senior level	3.9	3.0
Middle level	3.3	4.9
Entry level	0.5	2.2

Note 1: It is calculated by dividing the total number of training hours by the total number of employees as at 31 December 2022.

Note 2: It is calculated by dividing the total number of training hours for such category by the number of employees as at 31 December 2022 in such category.

### LABOUR STANDARDS

The Group strictly complies with the relevant labour regulations relating to working hours, rest days and holidays to ensure the physical and mental health of all employees. Employees are not forced to work beyond working hours and are entitled to overtime pay in accordance with local regulations. The Group has a "No Child Labour" policy and does not employ persons under the age of 16.

To prevent the exploitation of child, human resources department staff checks the identity card of all permanent employees.

Employment by the Group is based on the principle of fairness, openness and willingness. All individuals enter into employment contracts without acts of forced labour.

In case of child labour and forced labour, the Group will immediately terminate the labour contract with the relevant employee and hold the person-in-charge accountable.

### Compliance with relevant laws and regulations

The Group is not aware of any material non-compliance with the Employment Ordinance of Hong Kong, Employment of Children Regulations of Hong Kong, Labour Law of the People's Republic of China (《中華人民共和國勞動法》), the Provisions on the Prohibition of Using Child Labour (《禁止使用童工規定》), Employment Act of Singapore and other applicable laws and regulations that preventing from employment of child or forced labour on the Group in Year 2022.

No non-compliance with law that resulted in significant fines or sanctions had been reported in Year 2022.



### SUPPLY CHAIN MANAGEMENT

The Group has set up a strict supply chain management system to ensure that high quality products and services are provided to the customers. All the major suppliers are qualified, reputable and reliable suppliers. The Group operates with the suppliers' specified standardised stock replenishment and management systems which strongly strengthened the sustainability and reliability of the quality of the products and services the Group provides to the customers.

The Group complies with various PRC regulations and suppliers' international standards relevant to the operation of its business in areas such as health and safety relating to its products and services. With regular trainings and updates delivered by the suppliers as well as in house training, the technicians, customer service representatives and sales personnel are well trained and the quality of the products and services are guaranteed.

In situations where several companies can meet its project requirements, the Group will select those with a good reputation for being environmentally and socially responsible and/or that hold environmental certification. The Group supports in its efforts to further improve their environmental protection which has the greatest respect for the laws and regulations that govern its business. The Group always adheres to good practices and conducts fair and unbiased procurement processes when dealing with suppliers.

During the Year 2022, the number of suppliers categorised by geographical regions are as follows:

Suppliers by geographical region	Year 2022	Year 2021
China (Mainland)	Over 40	Over 40
China (Hong Kong)	-	_
Singapore	_	_

### PRODUCT RESPONSIBILITY

The Group strives to maintain a high level of customer satisfaction. Collecting feedback from the customers is critical for monitoring customer satisfaction. The Group has conducted customer satisfaction survey, follow-up procedures and improvement measures are maintained and implemented. Customers are encouraged to provide the Group with comments and ideas for improvements. The Group provides a variety of communication channels like, social media, phone hotline, emails and websites. Meanwhile, strict confidential system and guidelines have been established and imposed by the Group to secure these customers information collected.

During the Year 2022, the numbers of complaint and recall case are as follows:

Complaint and product recalling case	Year 2022	Year 2021
Number of complaint	_	1
Number of product recalls for health and safety reasons	-	_



The Group consolidated and comprehensively analysed the customers' feedback and monitor the level of customer satisfaction in its business. Follow-up actions, including internal evaluation and modification of training programs for employees, formulation of improvement plan and refining the existing management procedures will be taken to address the identified issues. Feedback will be provided to the customers in a timely manner.

The Group acknowledges the stakeholders' concern of data privacy, therefore puts great effort to protect data privacy to safeguard the corporate interest and comply with the relevant laws and regulations. The Group outlines data privacy requirements and confidentiality obligations in its internal control policy that employees should strictly follow and carefully manage the corporate confidential information, including but not limited to, customer business information and personal data, trade secrets and price-sensitive information.

The Group is committed to compliance with relevant laws and regulations in relation to intellectual property right ("IP rights") by valuing and protecting its intellectual properties through renewals of patent and trademark. In order to ensure that the customer's IP rights of products are properly protected during the outsourcing processes to suppliers, a confidentiality agreement regarding IP rights must be signed before engagement. The Group enters standard employment contracts with its employees who contain provisions on IP rights and confidentiality.

The Group is not aware of any material non-compliance with the Personal Data (Privacy) Ordinance, Trade Descriptions Ordinance, Copyright Ordinance, Prevention of Copyright Piracy Ordinance, Personal Information Protection Law of the PRC (《中華人民共和國個人信息保護法》), Regulation on the Implementation of the Copyright Law of the PRC (《中華人民共和國著作權法實施條例》) and other applicable laws and regulations that have a significant impact relating to health and safety, advertising, labelling and privacy matters relating to products and services provided and methods of redress on the Group in Year 2022.

In addition, no significant fines had been reported in Year 2022.

### **ANTI-CORRUPTION**

The Group maintains a high standard of business integrity throughout its operations. The Group has established a whistleblowing policy and communicated to its employees. At the same time, the Group strictly adheres to the rules and regulations relating to anti-corruption and fraudulent behaviors as set out by the relevant authorities.

In Year 2022, the Group provided anti-corruption education and training (through webcast and circulation of e-training materials) to its directors and staff on a regular basis to raise their awareness towards ethical and corruption issues.

### Compliance with relevant laws and regulations

The Group is not aware of any material non-compliance with the Prevention of Bribery Ordinance, Criminal Law of the PRC 《中華人民共和國刑法》,Anti-Money Laundering Law of the PRC 《中華人民共和國反洗錢法》,Anti-Unfair Competition Law of the PRC 《中華人民共和國反不正當競爭法》,Interim Provisions on Banning Commercial Bribery 《關於禁止商業賄賂行為的暫行規定》and other applicable laws and regulations that has a significant impact on the issuer relating to bribery, extortion, fraud and money laundering in Year 2022.

There was no legal case concerning corruption brought against the Group or its employees in Year 2022.



### **COMMUNITY INVESTMENT**

The Group aims to help creating a harmonious, dynamic and liveable environment for the communities in which the Group operates by developing and managing properties that take into account of the local culture, environment and community's priorities. The Group maintains an appropriate level of community involvement and provides support to community activities and encourages employees to take part into work-life balance activities and community services.

Although the Group has not established and documented a specific community policy, social care is deeply seeded in the Group's corporate culture. Employees are encouraged to participate in various charitable events and community services.





To the members of G.A. Holdings Limited (incorporated in the Cayman Islands with limited liability)

### **OPINION**

We have audited the consolidated financial statements of G.A. Holdings Limited (the "Company") and its subsidiaries (together, the "Group") set out on pages 57 to 145, which comprise the consolidated statement of financial position as at 31 December 2022, and the consolidated statement of profit or loss and other comprehensive income, the consolidated statement of changes in equity and the consolidated statement of cash flows for the year then ended, and notes to the consolidated financial statements, including a summary of significant accounting policies.

In our opinion, the consolidated financial statements give a true and fair view of the consolidated financial position of the Group as at 31 December 2022, and of its consolidated financial performance and its consolidated cash flows for the year then ended in accordance with Hong Kong Financial Reporting Standards ("HKFRSs") issued by the Hong Kong Institute of Certified Public Accountants ("HKICPA") and have been properly prepared in compliance with the disclosure requirements of the Hong Kong Companies Ordinance.

#### **BASIS FOR OPINION**

We conducted our audit in accordance with Hong Kong Standards on Auditing ("HKSAs") issued by the HKICPA. Our responsibilities under those standards are further described in the Auditor's Responsibilities for the Audit of the Consolidated Financial Statements section of our report. We are independent of the Group in accordance with the HKICPA's Code of Ethics for Professional Accountants (the "Code"), and we have fulfilled our other ethical responsibilities in accordance with the Code. We believe that the audit evidence we have obtained is sufficient and appropriate to provide a basis for our opinion.

### **KEY AUDIT MATTERS**

Key audit matters are those matters that, in our professional judgment, were of most significance in our audit of the consolidated financial statements of the current period. These matters were addressed in the context of our audit of the consolidated financial statements as a whole, and in forming our opinion thereon, and we do not provide a separate opinion on these matters.



### Recoverability of amounts due from Zhong Bao Group

Refer to significant accounting policies in note 4.8, critical accounting estimates and judgments in note 5 and the disclosure of the amounts due from Zhong Bao Group in notes 21 and 22 to the consolidated financial statements.

#### Key audit matter

The Group has net carrying amounts due from Zhong Bao Group of approximately HK\$738,766,000 as at 31 December 2022.

Management has determined that the ECL allowance in respect of the amounts due from Zhong Bao Group for the year ended 31 December 2022 of HK\$2,919,000 has been reversed to profit or loss and approximately HK\$12,122,000 has been recognised as at 31 December 2022.

Management assesses the recoverability of the amounts due on a regular basis and apply an impairment model to calculate their expected credit losses ("ECL") assessing the provision of ECL. Management exercises significant judgment on the selection of unobservable inputs to this impairment model including probability of default, exposure at default and loss given default.

We identified the recoverability of the amounts due from Zhong Bao Group as a key audit matter because of its significance to the consolidated financial statements and critical judgments required in assessing the ultimate realisation of the receivables, including the creditworthiness and the past collection history of Zhong Bao Group.

#### How the matter was addressed in our audit

Our audit procedures in relation to the management's recoverability assessment included:

- obtaining an understanding of the key data and assumptions of the ECL model adopted by management, including the basis of the segmentation of trade receivables and advances based on credit risk characteristics, the historical default data, and the assumptions involved in management's estimated loss rate;
- engaging an independent and qualified valuation specialist to assist us in evaluating the appropriateness of the valuation model and key inputs used in determining ECL allowances for amounts due from Zhong Bao Group and check the mathematical accuracy of the valuation model;
- reviewing the historical settlement record of Zhong Bao Group;
- obtaining the pledge agreement signed between the Group and Zhong Bao Group and assessing the sufficiency of the collateral in place; and
- assessing the reasonableness of management's lifetime
   ECL allowance estimates on trade receivables due from
   Zhong Bao Group and management's 12-month ECL
   allowance estimates on advances due from Zhong Bao
   Group, by examining the information used by management
   to form such judgments including testing the accuracy of
   the historical default data.



### Recognition of vendor rebates

Refer to significant accounting policies in note 4.18, critical accounting estimates and judgments in note 5 and the disclosure of the rebate receivables in note 22 to the consolidated financial statements.

#### Key audit matter

The Group receives vendor rebates under various and different arrangements from automobile manufacturers. Rebate arrangements, which can vary in different fiscal years and between automobile manufacturers, include volume based purchase rebates, sales rebates for certain specific car models and other specific rebates.

The Group recognises vendor rebates with reference to the entitlement conditions set by the automobile manufacturers. As at 31 December 2022, the rebate receivables recognised in the consolidated statement of financial position amounted to HK\$75,182,000.

We identified recognition of vendor rebates as a key audit matter because of its significance to the consolidated financial statements and because there are many different kinds of rebate arrangements in place and critical judgments are required in estimating the rebate receivables with reference to the entitlement conditions.

#### How the matter was addressed in our audit

Our audit procedures included:

- obtaining an understanding of the design and implementation of management's key internal controls in relation to the recognition of vendor rebates;
- assessing on a sample basis, the rebate policies in respect
  of the recognition of vendor rebates by inspecting the
  terms and conditions set out in each type of rebate
  arrangement communicated by the respective automobile
  manufacturers with reference to the prevailing accounting
  standards; and
- checking the mathematical accuracy of the calculation of the rebate receivables based on the rebate policies.



### OTHER INFORMATION

The directors are responsible for the other information. The other information comprises all the information in the 2022 annual report of the Company, but does not include the consolidated financial statements and our auditor's report thereon.

Our opinion on the consolidated financial statements does not cover the other information and we do not express any form of assurance conclusion thereon.

In connection with our audit of the consolidated financial statements, our responsibility is to read the other information and, in doing so, consider whether the other information is materially inconsistent with the consolidated financial statements or our knowledge obtained in the audit or otherwise appears to be materially misstated. If, based on the work we have performed, we conclude that there is a material misstatement of this other information, we are required to report that fact. We have nothing to report in this regard.

## RESPONSIBILITIES OF DIRECTORS FOR THE CONSOLIDATED FINANCIAL STATEMENTS

The directors are responsible for the preparation of the consolidated financial statements that give a true and fair view in accordance with HKFRSs issued by the HKICPA and the disclosure requirements of the Hong Kong Companies Ordinance, and for such internal control as the directors determine is necessary to enable the preparation of consolidated financial statements that are free from material misstatement, whether due to fraud or error.

In preparing the consolidated financial statements, the directors are responsible for assessing the Group's ability to continue as a going concern, disclosing, as applicable, matters related to going concern and using the going concern basis of accounting unless the directors either intend to liquidate the Group or to cease operations, or have no realistic alternative but to do so.

The directors assisted by the Audit Committee are responsible for overseeing the Group's financial reporting process.

## AUDITOR'S RESPONSIBILITIES FOR THE AUDIT OF THE CONSOLIDATED FINANCIAL STATEMENTS

Our objectives are to obtain reasonable assurance about whether the consolidated financial statements as a whole are free from material misstatement, whether due to fraud or error, and to issue an auditor's report that includes our opinion. We report our opinion solely to you, as a body, and for no other purpose. We do not assume responsibility towards or accept liability to any other person for the contents of this report.

Reasonable assurance is a high level of assurance, but is not a guarantee that an audit conducted in accordance with HKSAs will always detect a material misstatement when it exists. Misstatements can arise from fraud or error and are considered material if, individually or in the aggregate, they could reasonably be expected to influence the economic decisions of users taken on the basis of these consolidated financial statements.



As part of an audit in accordance with HKSAs, we exercise professional judgment and maintain professional skepticism throughout the audit. We also:

- identify and assess the risks of material misstatement of the consolidated financial statements, whether due to fraud or error, design and perform audit procedures responsive to those risks, and obtain audit evidence that is sufficient and appropriate to provide a basis for our opinion. The risk of not detecting a material misstatement resulting from fraud is higher than for one resulting from error, as fraud may involve collusion, forgery, intentional omissions, misrepresentations, or the override of internal control.
- obtain an understanding of internal control relevant to the audit in order to design audit procedures that are appropriate in the circumstances, but not for the purpose of expressing an opinion on the effectiveness of the Group's internal control.
- evaluate the appropriateness of accounting policies used and the reasonableness of accounting estimates and related disclosures made by the directors.
- conclude on the appropriateness of the directors' use of the going concern basis of accounting and, based on the audit evidence obtained, whether a material uncertainty exists related to events or conditions that may cast significant doubt on the Group's ability to continue as a going concern. If we conclude that a material uncertainty exists, we are required to draw attention in our auditor's report to the related disclosures in the consolidated financial statements or, if such disclosures are inadequate, to modify our opinion. Our conclusions are based on the audit evidence obtained up to the date of our auditor's report. However, future events or conditions may cause the Group to cease to continue as a going concern.
- evaluate the overall presentation, structure and content of the consolidated financial statements, including the disclosures, and whether the consolidated financial statements represent the underlying transactions and events in a manner that achieves fair presentation.
- obtain sufficient appropriate audit evidence regarding the financial information of the entities or business activities within the Group to express an opinion on the consolidated financial statements. We are responsible for the direction, supervision and performance of the group audit. We remain solely responsible for our audit opinion.

We communicate with the Audit Committee regarding, among other matters, the planned scope and timing of the audit and significant audit findings, including any significant deficiencies in internal control that we identify during our audit.

We also provide the Audit Committee with a statement that we have complied with relevant ethical requirements regarding independence, and to communicate with them all relationships and other matters that may reasonably be thought to bear on our independence, and where applicable, actions taken to eliminate threats or safeguards applied.



From the matters communicated with the Audit Committee, we determine those matters that were of most significance in the audit of the consolidated financial statements of the current period and are therefore the key audit matters. We describe these matters in our auditor's report unless law or regulation precludes public disclosure about the matter or when, in extremely rare circumstances, we determine that a matter should not be communicated in our report because the adverse consequences of doing so would reasonably be expected to outweigh the public interest benefits of such communication.

### Grant Thornton Hong Kong Limited

Certified Public Accountants

11th Floor
Lee Garden Two
28 Yun Ping Road
Causeway Bay
Hong Kong

23 March 2023

### Han Pui Yu

Practising Certificate No.: P07101



# Consolidated Statement of Profit or Loss and Other Comprehensive Income

for the year ended 31 December 2022

	Notes	2022	2021
	Notes	HK\$'000	HK\$'000
		11K\$ 000	1110000
Revenue	6	2,362,390	2,588,968
Other income	8	59,891	50,736
		2,422,281	2,639,704
Changes in inventories	10.1	(929)	21,177
Auto parts and accessories, and motor vehicles purchased	10.1	(2,079,650)	(2,248,990)
Employee benefit expenses	13	(135,364)	(132,365)
Depreciation and amortisation		(59,226)	(61,062)
Lease charges		(5,493)	(6,075)
Exchange differences, net		(4,018)	(1,518)
Reversal/(Provision) of ECL allowance on trade and other			
receivables, net		3,390	(3,860)
Other expenses	9	(69,494)	(82,013)
Profit from operations		71,497	124,998
Finance costs	10.2	(33,156)	(34,665)
Profit before income tax	10	38,341	90,333
Income tax expense	11	(12,237)	(24,900)
Profit for the year		26,104	65,433
Tront for the year		20,104	03,433
Other comprehensive (expenses)/income			
Items that will not be reclassified subsequently to profit or loss:			
Unlisted equity investment at FVOCI - net movement in fair value			
reserve (non-recycling)	37	(4,212)	2,008
Items that will be reclassified subsequently to profit or loss:			
Exchange (loss)/gain on translation of financial statements of			
foreign operations		(67,716)	23,739
Other comprehensive (expenses)/income for the year, net of tax		(71,928)	25,747
Total comprehensive (expenses)/income for the year		(45,824)	91,180
Total complehensive (expenses)/ income for the year		(43,024)	91,180



## Consolidated Statement of Profit or Loss and Other Comprehensive Income (Continued)

for the year ended 31 December 2022

	Notes	2022	2021
		HK\$'000	HK\$'000
Profit for the year attributable to:			
Owners of the Company		26,104	65,433
Total comprehensive (expenses)/income for the year attributable to:			
Owners of the Company		(45,824)	91,180
		HK cents	HK cents
Earnings per share			
Basic and diluted	12	5.48	13.74

The notes on pages 64 to 145 are an integral part of these consolidated financial statements.



## **Consolidated Statement of Financial Position**

as at 31 December 2022

	Notes	2022	2021
		HK\$'000	HK\$'000
ACCETC AND HADHITIEC			
ASSETS AND LIABILITIES			
Non-current assets			
Property, plant and equipment	14	249,471	209,647
Intangible asset	15	8,952	12,230
Prepaid expenses	16	12,323	12,844
Right-of-use assets	17	181,391	225,899
Goodwill	18	6,315	6,902
Financial asset at fair value through other comprehensive income	19	8,218	13,418
Deposits for acquisition of property, plant and equipment		13,707	17,059
		480,377	497,999
		100,000	,
Current assets			
Inventories	20	166,050	166,979
Trade receivables	21	135,501	118,702
Prepayments, deposits and other receivables	22	760,617	940,787
Tax recoverable		-	590
Pledged deposits	23	114,609	135,066
Cash and bank balances	23	80,695	102,804
		1,257,472	1,464,928
Current liabilities			
Trade payables	24	51,686	53,452
Lease liabilities	25	10,612	12,782
Contract liabilities	26	56,913	117,832
Accruals and other payables	27	48,592	56,832
Bills payables	24	132,815	170,083
Borrowings	28	536,442	569,153
Advance from a director	29	-	2,750
Tax payable		5,022	12,810
		842,082	995,694
Not current assets		415,390	469,234
Net current assets		413,370	407,234
Total assets less current liabilities		895,767	967,233



## Consolidated Statement of Financial Position (Continued)

as at 31 December 2022

	Notes	2022	2021
	TVOICS	HK\$'000	HK\$'000
-		1110	Πιφ σσσ
Non-current liabilities			
Borrowings	28	2,378	4,815
Lease liabilities	25	110,720	131,355
Deferred tax liabilities	30	12,681	15,251
		125,779	151,421
Net assets		769,988	815,812
EQUITY			
Equity attributable to owners of the Company			
Share capital	31	47,630	47,630
Reserves	32	722,358	768,182
Total equity		769,988	815,812

Yuen Kin Pheng
Director

Choy Choong Yew
Director

The notes on pages 64 to 145 are an integral part of these consolidated financial statements.



## Consolidated Statement of Changes in Equity

for the year ended 31 December 2022

				Attributable	to owners of	the Company			
				Attributable	to owners or	the Company	Fair value reserve -		
	Share capital HK\$'000	Share premium* HK\$'000 (note 32)	Capital reserve* HK\$'000 (note 32)	Statutory reserve* HK\$'000 (note 32)	Other reserve* HK\$'000 (note 32)	Translation reserve* HK\$'000 (note 32)	non- recycling* HK\$'000	Retained profits* HK\$'000	Total equity HK\$'000
At 1 January 2021 Profit for the year Other comprehensive income:	47,630 -	29,522	8,623	56,310	(10,735)	13,666	2,502	577,114 65,433	724,632 65,433
Unlisted equity investment at FVOCI – net movement in fair value reserve (non-recycling) Exchange gain on translation of financial statements	-	-	-	-	-	-	2,008	-	2,008
of foreign operations	-	_	_	_	_	23,739	_	_	23,739
Total comprehensive income for the year	-	_	_	_	_	23,739	2,008	65,433	91,180
Transaction with owners: Appropriation to statutory reserve	_	_	-	8,754	_	_		(8,754)	
Total transactions with owners	-	_	_	8,754	_	_	_	(8,754)	
At 31 December 2021	47,630	29,522	8,623	65,064	(10,735)	37,405	4,510	633,793	815,812
At 1 January 2022 Profit for the year	47,630 -	29,522	8,623	65,064 -	(10,735)	37,405 -	4,510	633,793 26,104	815,812 26,104
Other comprehensive expenses: Unlisted equity investment at FVOCI – net movement in fair value reserve (non-recycling) Exchange loss on translation of financial statements	-	-	-	-	-	-	(4,212)	-	(4,212)
of foreign operations	-	_	_		_	(67,716)	_	_	(67,716)
Total comprehensive expenses for the year	_	_	_	_	_	(67,716)	(4,212)	26,104	(45,824)
Transaction with owners: Appropriation to statutory reserve	-		_	4,163		-		(4,163)	
Total transactions with owners	-	-	_	4,163	_	-	_	(4,163)	_
At 31 December 2022	47,630	29,522	8,623	69,227	(10,735)	(30,311)	298	655,734	769,988

<sup>\*</sup> These equity accounts comprise the reserves of HK\$722,358,000 (2021: HK\$768,182,000) in the consolidated statement of financial position as at 31 December 2022.

The notes on pages 64 to 145 are an integral part of these consolidated financial statements.



# Consolidated Statement of Cash Flows

for the year ended 31 December 2022

	Notes	2022	2021
		HK\$'000	HK\$'000
Cash flows from operating activities			
Profit before income tax		38,341	90,333
Adjustments for:			
Finance costs	10.2	33,156	34,665
Bank interest income	8	(1,375)	(1,589)
Gain on disposal of property, plant and equipment	8	(4,366)	(5,335)
Gain on disposal of right-of-use assets	8	(3,476)	(1,841)
Written-off of property, plant and equipment	9	_	6,617
Loss allowance from financial guarantee contracts	9	1,606	3,868
Depreciation of property, plant and equipment	10.3	31,597	30,103
Depreciation of right-of-use assets	10.3	25,307	28,547
Amortisation of intangible asset	10.3	2,322	2,412
Reversal of ECL allowance on trade receivables	10.3	(2,595)	(266)
(Reversal of)/ECL allowance on other receivables	10.3	(795)	4,126
Operating profit before working capital changes		119,722	191,640
Decrease/(Increase) in inventories		13,153	(16,953)
(Increase)/Decrease in trade receivables		(13,777)	51,667
Decrease/(Increase) in prepayments, deposits and other receivable	les	9,193	(132,136)
Increase/(Decrease) in trade payables		1,766	(8,051)
(Decrease)/Increase in bills payables		(23,664)	27,804
(Decrease)/Increase in contract liabilities		(52,863)	14,280
Increase in accruals and other payables		12,320	1,748
Cash generated from operations		65,850	129,999
Interest received		1,375	1,589
Interest paid for borrowings		(25,779)	(26,585)
Income tax paid		(19,458)	(31,574)
Net cash from operating activities		21,988	73,429



## Consolidated Statement of Cash Flows (Continued)

for the year ended 31 December 2022

	Notes	2022	2021
		HK\$'000	HK\$'000
Cash flows from investing activities			
Purchase of property, plant and equipment		(110,334)	(43,077)
Decrease in pledged deposits		31,965	3,148
Proceeds from disposal of property, plant and equipment		20,085	19,681
Proceeds from disposal of right-of-use assets		6,529	3,645
Deposits for acquisition of property, plant and equipment		(13,707)	(17,059)
Net cash used in investing activities		(65,462)	(33,662)
Cash flows from financing activities			
New borrowings raised	42.2	1,045,802	1,336,800
Repayment of borrowings	42.2	(989,667)	(1,292,945)
Advance from a director	42.2	_	539
Payment of lease liabilities	42.2	(26,464)	(22,746)
Net cash from financing activities		29,671	21,648
Net (decrease)/increase in cash and cash equivalents		(13,803)	61,415
Translation adjustments		(8,306)	984
Cash and cash equivalents at the beginning of the year		102,804	40,405
Cash and cash equivalents at the end of the year, represented b	ov		
cash and bank balances	,	80,695	102,804

The notes on pages 64 to 145 are an integral part of these consolidated financial statements.



for the year ended 31 December 2022

### 1. GENERAL INFORMATION

G.A. Holdings Limited (the "Company") was incorporated in the Cayman Islands under the Companies Law of the Cayman Islands as an exempted company with limited liability on 5 July 2001. The registered office of the Company is located at Cricket Square, Hutchins Drive, P.O. Box 2681, Grand Cayman KY1-1111, Cayman Islands and its principal place of business is Unit 1007, Level 10, Tower I, Grand Century Place, 193 Prince Edward Road West, Mongkok, Kowloon, Hong Kong. The Company's shares are listed on the GEM of The Stock Exchange of Hong Kong Limited (the "Stock Exchange").

The Company and its subsidiaries (the "Group") are principally engaged in the sales of motor vehicles and provision of car-related technical services, servicing of motor vehicles, sales of auto parts and provision of car rental services.

The consolidated financial statements for the year ended 31 December 2022 were approved and authorised for issue by the Board of Directors on 23 March 2023.

# 2. ADOPTION OF NEW AND AMENDED HONG KONG FINANCIAL REPORTING STANDARDS ("HKFRSs")

### 2.1 Amended HKFRSs that are effective for annual periods beginning on or after 1 January 2022

In the current year, the Group has applied for the first time the following amended HKFRSs issued by the Hong Kong Institute of Certified Public Accountants ("HKICPA"), which are relevant to the Group's operations and effective for the Group's consolidated financial statements for the annual period beginning on or after 1 January 2022:

Amendments to HKFRS 3	Reference to the Conceptual Framework
Amendments to HKAS 16	Property, Plant and Equipment - Proceeds before Intended Use
Amendments to HKAS 37	Onerous Contracts - Cost of Fulfilling a Contract
Amendments to HKFRSs	Annual Improvements to HKFRS Standards 2018-2020
Accounting Guideline 5	Merger Accounting for Common Control Combination
(Revised)	

The adoption of the amended HKFRSs had no material impact on how the results and financial position of the Group for the current and prior periods have been prepared and presented.

### Amendments to HKFRS 3 "Reference to the Conceptual Framework" ("HKFRS 3")

The amendments update the reference in HKFRS 3 to the latest version of "Conceptual Framework for Financial Reporting" issued in March 2018, and add an exception to the requirement for an entity to refer to "Conceptual Framework for Financial Reporting" to determine what constitutes an asset or liability.

Besides, the exception also specifies that, for liabilities and contingent liabilities that would be within the scope of HKAS 37 "Provisions, Contingent Liabilities and Contingent Assets" ("HKAS 37") or HK(IFRIC)-Int 21 "Levies" ("HK(IFRIC)-Int 21") if they were incurred separately rather than assumed in a business combination, an entity applying HKFRS 3 should apply the criteria in HKAS 37 or HK(IFRIC)-Int 21 respectively (instead of the "Conceptual Framework for Financial Reporting") to determine whether a present obligation exists at the acquisition date.

Furthermore, the amendments also explicitly state that contingent assets do not qualify for recognition at the acquisition date.



for the year ended 31 December 2022

# 2. ADOPTION OF NEW AND AMENDED HONG KONG FINANCIAL REPORTING STANDARDS ("HKFRSs") (Continued)

## 2.1 Amended HKFRSs that are effective for annual periods beginning on or after 1 January 2022 (Continued)

#### Amendments to HKFRS 3 "Reference to the Conceptual Framework" ("HKFRS 3") (Continued)

Amendments to HKFRS 3 are effective for business combinations for which the acquisition date is on or after 1 January 2022 and apply prospectively. The amendments have no impact on the consolidated financial statements because there are no contingent assets, liabilities and contingent liabilities within the scope of these amendments arisen during the year ended 31 December 2022.

#### Amendments to HKAS 16 "Property, Plant and Equipment - Proceeds before Intended Use" ("HKAS 16")

The amendments prohibit an entity from deducting from the cost of property, plant and equipment any proceeds received from selling items produced before that asset is available for use (i.e. any proceeds from selling items produced while bringing the asset to the location and condition necessary for it to be capable of operating in manner intended by management). Instead, an entity should recognise such sales proceeds and related costs in profit or loss. The entity should measure the cost of those items in accordance with HKAS 2 "Inventories".

Besides, the amendments also clarify the meaning of "testing whether an asset is functioning properly" and require additional disclosures for the amounts of proceeds and cost included in profit or loss that relate to items produced that are not an output of the entity's ordinary activities.

In accordance with the transitional provisions, the Group has applied the amendments to HKAS 16 apply retrospectively to property, plant and equipment made available for use on or after the beginning of 1 January 2021.

The amendments have no impact on the consolidated financial statements as there are no sales of such items produced by property, plant and equipment made available for use on or after 1 January 2021.

### Amendments to HKAS 37 "Onerous Contracts - Cost of Fulfilling a Contract"

The amendments clarify that for the purpose of assessing whether a contract is onerous under HKAS 37, the cost of fulfilling the contract comprises the costs that relate directly to the contract. Costs that relate directly to a contract include both the incremental costs of fulfilling that contract (e.g. direct labour and materials) and an allocation of other costs that relate directly to fulfilling contracts (e.g. an allocation of the depreciation charge for an item of property, plant and equipment used in fulfilling the contract). General and administrative costs do not relate directly to a contract and are excluded unless they are explicitly chargeable to the counterparty under the contract.

In accordance with the transitional provisions, the Group applied the amendments to contracts for which it has not yet fulfilled all its obligations at 1 January 2022 (i.e. date of initial application). The amendments have no impact on the consolidated financial statements as there are no onerous contracts during the year ended 31 December 2022.

### Annual Improvements to HKFRS Standards 2018-2020

The Annual Improvements to HKFRS Standards 2018-2020 include a number of amendments to various HKFRSs, which are summarised below.



for the year ended 31 December 2022

# 2. ADOPTION OF NEW AND AMENDED HONG KONG FINANCIAL REPORTING STANDARDS ("HKFRSs") (Continued)

2.1 Amended HKFRSs that are effective for annual periods beginning on or after 1 January 2022 (Continued)

Annual Improvements to HKFRS Standards 2018-2020 (Continued)

Amendments to HKFRS 1 "First-time Adoption of International Financial Reporting Standards" ("HKFRS 1") provide an option for a subsidiary to measure cumulative translation differences for all foreign operations at amounts included in the consolidated financial statements of its parent company (based on the parent company's date of transitions to HKFRSs) if a subsidiary adopts HKFRSs later than its parent company and applies paragraph D16(a) of HKFRS 1.

Amendments to HKFRS 9 "Financial Instruments" ("HKFRS 9") clarify that, for the purpose of applying the "10 per cent" test for derecognition of financial liability, the borrower includes only fees paid or received between the borrower and the lender, including fees paid or received by either the entity or the lender on the other's behalf, in the assessment.

Amendments to HKFRS 16 "Leases" remove the illustration of the reimbursement of leasehold improvements by the lessor from the illustrative example 13 as the example is not clear as to why such payments are not a lease incentive, which in turn remove any potential confusion regarding the treatment of lease incentives that might arise.

Amendments to HKAS 41 "Agriculture" ("HKAS 41") remove a requirement to exclude cash flows from taxation when measuring fair value of a biological asset, thereby aligning the fair value measurement requirements in HKAS 41 with those in HKFRS 13.

Amendments to HKFRS 1, HKFRS 9 and HKAS 41 are effective for annual period beginning on or after 1 January 2022. The amendments to HKFRS 16 only regard an illustrative example, so no effective date is stated. The annual improvements have no impact on the consolidated financial statements.

Accounting Guideline 5 (Revised) "Merger Accounting for Common Control Combination" ("Accounting Guideline 5")

Accounting Guideline 5 was revised to clarify why a common control transaction involving inserting a shell company between a parent entity and a single subsidiary or between a parent entity and a group of subsidiaries is not common control combination in the Accounting Guideline 5 and why, in practice, a principle similar to that for a reverse acquisition is applied to those transactions.

Besides, Accounting Guideline 5 was also revised to:

- clarify the accounting for change in non-controlling interests as a result of common control by providing more guidance in the illustrative example;
- include additional disclosure requirements for the common control transactions; and
- update the terminologies and references in Accounting Guideline 5 to align with existing HKFRSs.

Accounting Guideline 5 (Revised) is effective for common control combinations that occur on or after the beginning of the first annual reporting period beginning on or after 1 January 2022. The revision has no impact on the consolidated financial statements.



for the year ended 31 December 2022

# 2. ADOPTION OF NEW AND AMENDED HONG KONG FINANCIAL REPORTING STANDARDS ("HKFRSs") (Continued)

### 2.2 Issued but not yet effective HKFRSs

At the date of authorisation of these consolidated financial statements, certain new and amended HKFRSs have been published but are not yet effective, and have not been adopted early by the Group.

HKFRS 17 Insurance Contracts and related amendments<sup>1</sup>

Amendments to HKFRS 10 and Sale or Contribution of Assets between an Investor and its Associate or

HKAS 28 Joint Venture<sup>3</sup>

Amendments to HKFRS 16 Lease Liability in a Sale and Leaseback<sup>2</sup>

Amendments to HKAS 1 Classification of Liabilities as Current or Non-current and related

amendments to Hong Kong Interpretation 52

Amendments to HKAS 1 Non-current Liabilities with Covenants<sup>2</sup>

Amendments to HKAS 1 and Disclosure of Accounting Policies<sup>1</sup>

HKFRS Practice Statement 2

Amendments to HKAS 8 Definition of Accounting Estimates<sup>1</sup>

Amendments to HKAS 12 Deferred Tax related to Assets and Liabilities arising from a Single

Transaction<sup>1</sup>

1 Effective for annual periods beginning on or after 1 January 2023

2 Effective for annual periods beginning on or after 1 January 2024

3 Effective date not yet determined

The directors anticipate that all of the pronouncements will be adopted in the Group's accounting policy for the first period beginning on or after the effective date of the pronouncement. Information on new and amended HKFRSs is provided below, which are not expected to have a material impact on the Group's consolidated financial statements.

Amendments to HKAS 1 "Classification of Liabilities as Current or Non-current" ("2020 Amendments") and related amendments to Hong Kong Interpretation 5 and Amendments to HKAS 1 "Non-current Liabilities with Covenants" ("2022 Amendments")

The amendments provide further guidance to clarify how to classify debt and other liabilities as current or non-current which are summarised as follows:

- It clarifies that a liability is non-current if an entity has a right (instead of unconditional right as stated before the amendments) to defer settlement of the liability for at least twelve months from the end of the reporting period. This right has to be existed at the end of the reporting period, regardless of whether the lender tests for compliance at that date or at a later date;
- Any expectations about events after the end of the reporting period do not impact the assessment made at the end of the reporting period as to the classification of the liability; and



for the year ended 31 December 2022

# 2. ADOPTION OF NEW AND AMENDED HONG KONG FINANCIAL REPORTING STANDARDS ("HKFRSs") (Continued)

2.2 Issued but not yet effective HKFRSs (Continued)

Amendments to HKAS 1 "Classification of Liabilities as Current or Non-current" ("2020 Amendments") and related amendments to Hong Kong Interpretation 5 and Amendments to HKAS 1 "Non-current Liabilities with Covenants" ("2022 Amendments") (Continued)

• "Settlements" are newly defined as a transfer to the counterparty that results in the extinguishment of the liability. The transfer could be of cash, other economic resources (e.g. goods or services), or entity's own equity instruments. Thus, if the counterparty conversion option is classified as liability under HKAS 32 "Financial Instruments: Presentation" ("HKAS 32"), the transfer of equity instruments by exercising the conversion option constitute settlement of liability for the purpose of current or non-current classification of liabilities. One exception to the definition is that if the counterparty conversion option is classified as equity in accordance with HKAS 32, the transfer of equity instruments by exercising the conversion option does not constitute settlement of liability and would be disregarded when determining whether the liabilities is current or non-current.

2022 Amendments issued in 2022 clarified that only covenants of a liability arising from a loan arrangement, which an entity must comply with on or before the end of the reporting period (even if the covenant is only assessed after the end of the reporting period) affect the classification of that liability as current or non-current. Those covenants to be complied with after the end of the reporting period do not affect the classification of loan arrangements as current or non-current at the end of the reporting period.

Besides, the 2022 Amendments required an entity to provide additional disclosure when a liability arising from a loan agreement is classified as non-current and the entity's right to defer settlement is contingent on compliance with future covenants within twelve months. The information provided should enable users of financial statements to understand the risk that the liability could become repayable within twelve months of the end of the reporting period, including:

- the carrying amount of the related liabilities;
- information about the covenants (including the nature of the covenants and when the entity is required to comply with them); and
- facts and circumstances, if any, that indicate that an entity may have difficulty complying with covenants. Such facts and circumstances could also include the fact that the entity would not have complied with the covenants based on its circumstances at the end of the reporting period.

The 2022 Amendments also deferred the effective date of the 2020 Amendments to the annual reporting periods beginning on or after 1 January 2024, in which both amendments are to be applied as a package and apply retrospectively. Earlier application is permitted. The directors of the Group expect that the amendments have no material impact on the consolidated financial statements.

### Amendments to HKAS 1 and HKFRS Practice Statement 2 "Disclosure of Accounting Policies"

The amendments to HKAS 1 require entities to disclose material accounting policy information instead of significant accounting policies in its financial statements. The amendments also provide some guidance on how material policy information are being identified and provide some examples of when accounting policy information is likely to be material.



for the year ended 31 December 2022

# 2. ADOPTION OF NEW AND AMENDED HONG KONG FINANCIAL REPORTING STANDARDS ("HKFRSs") (Continued)

### 2.2 Issued but not yet effective HKFRSs (Continued)

Amendments to HKAS 1 and HKFRS Practice Statement 2 "Disclosure of Accounting Policies" (Continued) In March 2021, the HKICPA issued HKFRS Practice Statement 2 "Making Materiality Judgements" to provide entities with non-mandatory guidance on how to make materiality judgements when preparing their general purpose financial statements in accordance with HKFRS. HKFRS Practice Statement 2 was subsequently revised to provide guidance and examples on how to apply the concept of materiality to accounting policy disclosures.

The amendments to HKAS 1 are effective for annual reporting period beginning on or after 1 January 2023 and are applied prospectively. Earlier application is permitted. Except for the disclosures of accounting policies in note 4 to consolidated financial statements may need to be revised to cope with the above changes, the directors expect that the amendments have no other material impact on the consolidated financial statements.

#### Amendments to HKAS 12 "Deferred Tax related to Assets and Liabilities arising from a Single Transaction"

The amendments clarify that the initial recognition exemption of deferred tax in HKAS 12 "Income Taxes" does not apply to transactions that give rise to equal taxable and deductible temporary differences, such as lease contracts that give rise to the recognition of a lease liability and the corresponding right-of-use assets and contracts that give rise to the recognition of decommissioning obligations and corresponding amounts recognised as assets. Instead, entities are required to recognise the related deferred tax asset and liability on initial recognition, with the recognition of any deferred tax asset being subject to the recoverability criteria in HKAS 12.

The amendments are effective for annual reporting period beginning on or after 1 January 2023. Earlier application is permitted. The directors expect that the amendments have no other material impact on the consolidated financial statements.

### Amendments to HKAS 8 "Definition of Accounting Estimates"

The amendments clarify how entities should distinguish changes in accounting policies from changes in accounting estimates by introducing a definition for accounting estimates, which is now defined as "monetary amounts in the financial statements that are subject to measurement uncertainty".

Besides, the amendments also clarify the relationship between accounting policies and accounting estimates by specifying that an entity develops an accounting estimate to achieve the objective set out by an accounting policy. Accounting estimates typically involve the use of judgements or assumptions based on latest available reliable information. A change in accounting estimate that results from new information or new development is not correction of an error. Therefore, the effects of a change in an input or a measurement technique used to develop an accounting estimate are changes in accounting estimates if they do not result from the correction of prior period errors. In addition, two illustrative examples are added to illustrate how to apply the new definition of accounting estimates.

The amendments are effective for annual reporting period beginning on or after 1 January 2023 and are applied prospectively. Earlier application is permitted. The directors expect that the amendments have no material impact on the consolidated financial statements.



for the year ended 31 December 2022

### 3. BASIS OF PREPARATION

These annual consolidated financial statements have been prepared in accordance with HKFRSs which collective term includes all applicable individual Hong Kong Financial Reporting Standards, Hong Kong Accounting Standards and Interpretations issued by the HKICPA and the accounting principles generally accepted in Hong Kong.

The consolidated financial statements also comply with the applicable disclosure requirements of the Hong Kong Companies Ordinance and include the applicable disclosure requirements of the Rules Governing the Listing of Securities on the GEM of The Stock Exchange of Hong Kong Limited (the "GEM Listing Rules").

The consolidated financial statements have been prepared under the historical cost basis except for financial asset at fair value through other comprehensive income ("FVOCI") which is stated at fair value.

The significant accounting policies that have been used in the preparation of these consolidated financial statements are summarised in note 4. These policies have been consistently applied to all the years presented unless otherwise stated. The adoption of new and amended HKFRSs and the impacts on the Group's consolidated financial statements, if any, are disclosed in note 2.

It should be noted that accounting estimates and assumptions are used in preparation of the consolidated financial statements. Although these estimates are based on management's best knowledge of current events and actions, actual results may ultimately differ from those estimates. The areas involving a higher degree of judgment or complexity, or areas where assumptions and estimates are significant to the consolidated financial statements, are disclosed in note 5.

### 4. SIGNIFICANT ACCOUNTING POLICIES

### 4.1 Basis of consolidation

The consolidated financial statements comprise the financial statements of the Company and its subsidiaries made up to 31 December each year.

Subsidiaries are entities controlled by the Group. The Group controls an entity when the Group is exposed, or has rights, to variable returns from its involvement with the entity and has the ability to affect those returns through its power over the entity. When assessing whether the Group has power over the entity, only substantive rights relating to the entity (held by the Group and others) are considered.

The Group includes the income and expenses of a subsidiary in the consolidated financial statements from the date it gains control until the date when the Group ceases to control the subsidiary.

Intra-group transactions, balances and unrealised gains and losses on transactions between group companies are eliminated in preparing the consolidated financial statements. Where unrealised losses on intra-group asset sales are reversed on consolidation, the underlying asset is also tested for impairment from the Group's perspective. Amounts reported in the financial statements of subsidiaries have been adjusted where necessary to ensure consistency with the accounting policies adopted by the Group.



for the year ended 31 December 2022

### 4. SIGNIFICANT ACCOUNTING POLICIES

### 4.1 Basis of consolidation (Continued)

Changes in the Group's interests in subsidiaries that do not result in a loss of control are accounted for as equity transactions, whereby adjustments are made to the amounts of controlling interests within consolidated equity to reflect the change in relative interests, but no adjustments are made to goodwill and no gain or loss is recognised.

When the Group loses control of a subsidiary, the profit or loss on disposal is calculated as the difference between (i) the aggregate of the fair value of the consideration received and the fair value of any retained interest and (ii) the previous carrying amount of the assets (including goodwill) and liabilities of the subsidiary and any non-controlling interests.

In the Company's statement of financial position, interests in subsidiaries are carried at cost less any impairment loss. Cost also includes direct attributable costs of investment.

The results of subsidiaries are accounted for by the Company on the basis of dividends received and receivable at the end of the reporting period. All dividends whether received out of the investee's pre or post-acquisition profits are recognised in the Company's profit or loss.

#### 4.2 Business combinations

Business combinations are accounted for using the acquisition method. The consideration transferred in a business combination is measured at fair value, which is calculated as the sum of the acquisition-date fair values of the assets transferred by the Group, liabilities incurred by the Group to the former owners of the acquiree and the equity interests issued by the Group in exchange for control of the acquiree. Acquisition-related costs are recognised in profit or loss as incurred.

The Group determines that it has acquired a business when the acquired set of activities and assets include an input and a substantive process that together significantly contribute to the ability to create outputs. The acquired process is considered substantive if it is critical to the ability to continue producing outputs, and the inputs acquired include an organised workforce with necessary skills, knowledge, or experience to perform that process or it significantly contributes to the ability to continue producing outputs and is considered unique or scarce or cannot be replaced without significant cost, effort, or delay in the ability to continue producing outputs.

Identifiable assets acquired and liabilities and contingent liabilities assumed in a business combination are, with limited exceptions, measured initially at their fair values at the acquisition date.

Goodwill is measured as the excess of the sum of the consideration transferred, the amount of any non-controlling interests in the acquiree, and the fair value of the acquirer's previously held equity in the acquiree (if any) over the net of the acquisition-date amounts of the identifiable assets acquired and liabilities assumed. If, after reassessment, the net of the acquisition-date amounts of the identifiable assets acquired and liabilities assumed exceeds the sum of the consideration transferred, the amount of any non-controlling interests in the acquiree and the fair value on the acquirer's previously held interest in the acquiree (if any), the excess is recognised immediately in profit or loss as bargain purchase gain.



for the year ended 31 December 2022

# 4. SIGNIFICANT ACCOUNTING POLICIES (Continued)

#### 4.3 Foreign currency translation

The consolidated financial statements are presented in Hong Kong dollars ("HK\$"), which is also the functional currency of the Company.

In the individual financial statements of the consolidated entities, foreign currency transactions are translated into the functional currency of the individual entity using the exchange rates prevailing at the dates of the transactions. At the end of the reporting period, monetary assets and liabilities denominated in foreign currencies are translated at the foreign exchange rates ruling at that date. Foreign exchange gains and losses resulting from the settlement of such transactions and from the end of the reporting period retranslation of monetary assets and liabilities are recognised in profit or loss.

Non-monetary items carried at fair value that are denominated in foreign currencies are retranslated at the rates prevailing on the date when the fair value was determined. Non-monetary items that are measured in terms of historical cost in a foreign currency are not retranslated (i.e. only translated using the exchange rates at the transaction date). When a fair value gain or loss on a non-monetary item is recognised in profit or loss, any exchange component of that gain or loss is also recognised in profit or loss. When a fair value gain or loss on a non-monetary item is recognised in other comprehensive income, any exchange component of that gain or loss is also recognised in other comprehensive income.

In the consolidated financial statements, all individual financial statements of foreign operations, originally presented in a currency different from the Group's presentation currency, have been converted into Hong Kong dollars. Assets and liabilities have been translated into Hong Kong dollars at the closing rates at the end of the reporting period. Income and expenses have been converted into Hong Kong dollars at the exchange rates ruling at the transaction dates, or at the average rates over the reporting period provided that the exchange rates do not fluctuate significantly. Any differences arising from this procedure have been recognised in other comprehensive income and accumulated separately in the translation reserve in equity.

Goodwill and fair value adjustments arising on the acquisition of a foreign operation have been treated as assets and liabilities of the foreign operation and translated into Hong Kong dollars at the closing rates.



for the year ended 31 December 2022

# 4. SIGNIFICANT ACCOUNTING POLICIES (Continued)

#### 4.4 Property, plant and equipment

Property, plant and equipment (other than cost of right-of-use assets as described in note 4.13) are stated at acquisition cost less accumulated depreciation and accumulated impairment losses (note 4.19), if any. Cost includes expenditures that are directly attributable to the acquisition of the asset.

Depreciation is recognised so as to write off the cost of assets less their residual values over their estimated useful lives, using the straight-line method, at the following rates per annum:

Buildings 1.5% to 5%

Leasehold improvements 4.5% to 50% or over the lease term, whichever is shorter

Plant and machinery 5% to 33.3% Motor vehicles 20% to 33.3% Furniture and equipment 10% to 33.3%

Motor vehicles which meet the definition of right-of-use assets are classified as right-of-use assets. Accounting policy for depreciation of right-of-use assets is set out in note 4.13.

The assets' residual values, depreciation method and useful lives are reviewed, and adjusted if appropriate, at the end of each reporting period.

The gain or loss arising on retirement or disposal is determined as the difference between the sales proceeds and the carrying amount of the asset and is recognised in profit or loss.

Subsequent costs are included in the asset's carrying amount or recognised as a separate asset, as appropriate, only when it is probable that future economic benefits associated with the item will flow to the Group and the cost of the item can be measured reliably. The carrying amount of the replaced part is derecognised. All other costs, such as repairs and maintenance, are charged to profit or loss during the financial period in which they are incurred.

#### 4.5 Goodwill

Goodwill arising in a business combination is recognised as an asset at the date that control is acquired (the acquisition date). Goodwill is measured as the excess of the aggregate of the fair value of the consideration transferred, the amount of any non-controlling interests in the acquiree, and the fair value of the acquirer's previously held equity interest in the acquiree (if any) over the Group's interest in the net fair value of the acquiree's identifiable assets and liabilities measured as at the acquisition date.



for the year ended 31 December 2022

# 4. SIGNIFICANT ACCOUNTING POLICIES (Continued)

### 4.5 Goodwill (Continued)

If, after reassessment, the Group's interest in the fair value of the acquiree's identifiable net assets exceeds the sum of the consideration transferred, the amount of any non-controlling interests in the acquiree and the fair value of the acquirer's previously held equity interest in the acquiree (if any), the excess is recognised immediately in profit or loss as a bargain purchase gain.

Goodwill is stated at cost less accumulated impairment losses. Goodwill is allocated to cash-generating units ("CGU") and is tested annually for impairment (see note 4.19).

#### 4.6 Intangible assets (other than goodwill)

Acquired intangible assets are recognised initially at cost. After initial recognition, intangible assets with finite useful lives are carried at cost less accumulated amortisation and any accumulated impairment losses (see note 4.19).

Amortisation for intangible assets with finite useful lives is charged to profit or loss on a straight-line basis over the assets' estimated useful lives. Amortisation commences when the intangible assets are available for use. Car dealership is amortised from the date of acquisition over its estimated useful lives of 10 years.

The assets' amortisation methods and useful lives are reviewed, and adjusted if appropriate, at the end of each reporting period.

#### 4.7 Financial instruments

#### Recognition and derecognition

Financial assets and financial liabilities are recognised when the Group becomes a party to the contractual provisions of the financial instrument.

Financial assets are derecognised when the contractual rights to the cash flows from the financial asset expire, or when the financial asset and substantially all the risks and rewards are transferred. A financial liability is derecognised when it is extinguished, discharged, cancelled or expires.

#### Financial assets

Classification and initial measurement of financial assets

Except for those trade receivables that do not contain a significant financing component and are measured at the transaction price in accordance with HKFRS 15 "Revenue from Contracts with Customers" ("HKFRS 15"), all financial assets are initially measured at fair value, in case of a financial asset not at fair value through profit or loss ("FVTPL"), plus transaction costs that are directly attributable to the acquisition of the financial asset. Transaction costs of financial assets carried at FVTPL are expensed in profit or loss.



for the year ended 31 December 2022

## 4. SIGNIFICANT ACCOUNTING POLICIES (Continued)

4.7 Financial instruments (Continued)

Financial assets (Continued)

Classification and initial measurement of financial assets (Continued)

Financial assets are classified into the following categories:

- amortised cost:
- FVTPL; or
- FVOCI.

The classification is determined by both:

- the entity's business model for managing the financial asset; and
- the contractual cash flow characteristics of the financial asset.

For investments in equity instruments that are not held for trading, this will depend on whether the Group has made an irrevocable election at the time of initial recognition to account for the equity investment at FVOCI.

All income and expenses relating to financial assets that are recognised in profit or loss are presented within finance costs or other income, except for expected credit losses ("ECL") allowance on trade and other receivables, which is presented as a separate item in profit or loss.

Subsequent measurement of financial assets

Debt investments

Financial assets at amortised cost

Financial assets are measured at amortised cost if the assets meet the following conditions (and are not designated as FVTPL):

- they are held within a business model whose objective is to hold the financial assets and collect its contractual cash flows; and
- the contractual terms of the financial assets give rise to cash flows that are solely payments of principal and interest on the principal amount outstanding.

After initial recognition, these are measured at amortised cost using the effective interest method. Interest income from these financial assets is included in other income in profit or loss. Discounting is omitted where the effect of discounting is immaterial. The Group's trade receivables, deposits and other receivables, pledged deposits and cash and bank balances fall into this category of financial instruments.



for the year ended 31 December 2022

### 4. SIGNIFICANT ACCOUNTING POLICIES (Continued)

#### 4.7 Financial instruments (Continued)

Financial assets (Continued)

Equity investments

An investment in equity securities is classified as FVTPL unless the equity investment is not held for trading purposes and on initial recognition of the investment, the Group elects to designate the investment at FVOCI (non-recycling) such that subsequent changes in fair value are recognised in other comprehensive income and accumulated in "Fair value reserve – non-recycling" in equity. Such elections are made on an instrument-by-instrument basis, but only be made if the investment meets the definition of equity from the issuer's perspective.

The equity instruments at FVOCI are not subject to impairment assessment. The cumulative gain or loss in "Fair value reserve – non-recycling" will not be reclassified to profit or loss upon disposal of the equity investments, and will be transferred to retained profits.

Dividends from these investments in equity instruments are recognised in profit or loss when the Group's right to receive the dividends is established. Dividends are included in the "Other income" in profit or loss.

#### Financial liabilities

Classification and measurement of financial liabilities

The Group's financial liabilities include trade and bills payables, lease liabilities, accruals and other payables, borrowings and advance from a director.

Financial liabilities (other than lease liabilities) are initially measured at fair value, and, where applicable, adjusted for transaction costs unless the Group designated a financial liability at FVTPL.

Subsequently, financial liabilities (other than lease liabilities) are measured at amortised cost using the effective interest method except for derivatives which are not designated and effective as hedging instruments and financial liabilities designated at FVTPL, which are carried subsequently at fair value with gains or losses recognised in profit or loss.

All interest-related charges and, if applicable, changes in an instrument's fair value that are reported in profit or loss are included within finance costs or other income.

Accounting policies of lease liabilities are set out in note 4.13.



for the year ended 31 December 2022

### 4. SIGNIFICANT ACCOUNTING POLICIES (Continued)

#### 4.7 Financial instruments (Continued)

Financial liabilities (Continued)

Borrowings

Borrowings are recognised initially at fair value, net of transaction costs incurred. Borrowings are subsequently stated at amortised cost; any difference between the proceeds (net of transaction costs) and the redemption value is recognised in profit or loss over the period of the borrowings using the effective interest method.

Borrowings are classified as current liabilities unless the Group has an unconditional right to defer settlement of the liability for at least twelve months after the end of the reporting period.

Trade and bills payables, accruals and other payables and advance from a director

These are recognised initially at their fair value and subsequently measured at amortised cost, using the effective interest method.

#### 4.8 Impairment of financial assets

HKFRS 9's new impairment requirements use forward-looking information to recognise ECL – the "ECL model". Instruments within the scope included loans and other debt-type financial assets measured at amortised cost, trade receivables and some financial guarantee contracts (for the issuer) that are not measured at FVTPL.

The Group considers a broader range of information when assessing credit risk and measuring ECL, including past events, current conditions, reasonable and supportable forecasts that affect the expected collectability of the future cash flows of the instrument.

In applying this forward-looking approach, a distinction is made between:

- financial instruments that have not deteriorated significantly in credit quality since initial recognition or that have low credit risk ("Stage 1") and
- financial instruments that have deteriorated significantly in credit quality since initial recognition and whose credit risk is not low ("Stage 2").

"Stage 3" would cover financial assets that have objective evidence of impairment at the end of the reporting period.

"12-month ECL" are recognised for the Stage 1 category while "lifetime ECL" are recognised for the Stage 2 category.

Measurement of the ECL is determined by a probability-weighted estimate of credit losses over the expected life of the financial instrument.



for the year ended 31 December 2022

## 4. SIGNIFICANT ACCOUNTING POLICIES (Continued)

### 4.8 Impairment of financial assets (Continued)

#### Trade receivables

For trade receivables, the Group applies a simplified approach in calculating ECL and recognises a loss allowance based on lifetime ECL at the end of each reporting period. These are the expected shortfalls in contractual cash flows, considering the potential for default at any point during the life of the financial assets. In calculating the ECL, the Group has established a provision matrix that is based on its historical credit loss experience and external indicators, adjusted for forward-looking factors specific to the debtors and the economic environment.

To measure ECL, trade receivables have been grouped based on share credit risk, characteristics and the days past due. For trade receivables, the Group allows 0.4% (2021: 1.6%) for amounts that are neither past due nor impaired, 23.6% (2021: 33.4%) for amounts that are 1 to 90 days past due, 62.0% (2021: 60.4%) for amounts that are between 91 and 180 days past due and 100% (2021: 100%) for amounts that are more than 180 days past due.

#### Other financial assets measured at amortised cost

The Group measures the loss allowance for other receivables equal to 12-month ECL, unless when there has been a significant increase in credit risk since initial recognition, the Group recognises lifetime ECL. The assessment of whether lifetime ECL should be recognised is based on significant increase in the likelihood of risk of default occurring since initial recognition.

In assessing whether the credit risk has increased significantly since initial recognition, the Group compares the risk of a default occurring on the financial assets at the end of the reporting period with the risk of default occurring on the financial assets at the date of initial recognition. In making this assessment, the Group considers both quantitative and qualitative information that is reasonable and supportable, including historical experience and forward-looking information that is available without undue cost or effort.

In particular, the following information is taken into account when assessing whether credit risk has increased significantly:

- an actual or expected significant deterioration in the financial instrument's external (if available) or internal credit rating;
- significant deterioration in external market indicators of credit risk, e.g. a significant increase in the credit spread, the credit default swap prices for the debtor;
- existing or forecast adverse changes in regulatory, business, financial, economic conditions, or technological environment that are expected to cause a significant decrease in the debtor's ability to meet its debt obligations; and
- an actual or expected significant deterioration in the operating results of the debtor.



for the year ended 31 December 2022

### 4. SIGNIFICANT ACCOUNTING POLICIES (Continued)

### 4.8 Impairment of financial assets (Continued)

#### Other financial assets measured at amortised cost (Continued)

Irrespective of the outcome of the above assessment, the Group presumes that the credit risk has increased significantly since initial recognition when contractual payments are more than 30 days past due, unless the Group has reasonable and supportable information that demonstrates otherwise.

Despite the foregoing, the Group assumes that the credit risk on a debt instrument has not increased significantly since initial recognition if the debt instrument is determined to have low credit risk at the end of each reporting period. A debt instrument is determined to have low credit risk if it has a low risk of default, the borrower has strong capacity to meet its contractual cash flow obligations in the near term and adverse changes in economic and business conditions in the longer term may, but will not necessarily, reduce the ability of the borrower to fulfill its contractual cash flow obligations.

For internal credit risk management, the Group considers an event of default occurs when (i) information developed internally or obtained from external sources indicates that the debtor is unlikely to pay its creditors, including the Group, in full (without taking into account any collateral held by the Group); or (ii) the financial asset is 90 days past due.

Detailed analysis of the ECL assessment of trade receivables and other financial assets measured at amortised cost are set out in note 37.

#### Financial guarantee contracts

For a financial guarantee contract, the Group is required to make payments only in the event of a default by the debtor in accordance with the terms of the instrument that is guaranteed. Accordingly, the ECL is the present value of the expected payments to the holder for a credit loss that it incurs less any amounts that the Group expects to receive from the holder, the debtor or any other party.

### 4.9 Inventories

Inventories are carried at the lower of cost and net realisable value. Inventories comprise fully-assembled motor vehicles and auto parts. Cost includes purchase and other costs incurred in bringing the inventories to their present location and condition using weighted-average method and specific basis as appropriate.

Net realisable value is the estimated selling price in the ordinary course of business less any applicable selling expenses.

The Group reviews the condition and the ageing analysis of inventories at the end of the reporting period and makes allowance for obsolete and slow-moving inventory items identified that are no longer suitable for use in providing repairing and maintaenance service or sale.

#### 4.10 Cash and cash equivalents

Cash and cash equivalents include cash at banks and on hand, demand deposits with banks and short term highly liquid investments with original maturities of three months or less that are readily convertible into known amounts of cash and which are subject to an insignificant risk of changes in value.



for the year ended 31 December 2022

### 4. SIGNIFICANT ACCOUNTING POLICIES (Continued)

#### 4.11 Contract assets and contract liabilities

A contract asset is recognised when the Group recognises revenue (see note 4.16) before being unconditionally entitled to the consideration under the payment terms set out in the contract. Contract assets are assessed for ECL and are reclassified to receivables when the right to the consideration has become unconditional (see note 4.7).

A contract liability is recognised when the customer pays consideration before the Group recognises the related revenue (see note 4.16). A contract liability would also be recognised if the Group has an unconditional right to receive consideration before the Group recognises the related revenue. In such cases, a corresponding receivable would also be recognised (see note 4.7).

For a single contract with the customer, either a net contract asset or a net contract liability is presented. For multiple contracts, contract assets and contract liabilities of unrelated contracts are not presented on a net basis.

#### 4.12 Financial guarantees issued

A financial guarantee contract is a contract that requires the issuer (or guarantor) to make specified payments to reimburse the holder for a loss it incurs because a specified debtor fails to make payments when due in accordance with the terms of a debt instrument.

Where the Group issues a financial guarantee, the fair value of the guarantee is initially recognised as deferred income within other payables. The fair value of financial guarantees is determined based on the present value of the difference in cash flows between the contractual payments required under the debt instruments and the payments that would be required without the guarantee, or the estimated amount that would be payable to a third party for assessing the obligations. Where consideration is received or receivable for the issuance of the guarantee, the consideration is recognised in accordance with the Group's policies applicable to that category of asset. Where no such consideration is received or receivable, an immediate expense is recognised in profit or loss on initial recognition of any deferred income.

Subsequently, financial guarantees are measured at the higher of the amount determined in accordance with ECL under HKFRS 9 as set out in note 4.8 and the amount initially recognised less, where appropriate, the cumulative amount of income recognised over the guarantee period in accordance with the principles of HKFRS 15.



for the year ended 31 December 2022

### 4. SIGNIFICANT ACCOUNTING POLICIES (Continued)

#### 4.13 Leases

#### (a) Definition of a lease and the Group as a lessee

At inception of a contract, the Group considers whether a contract is, or contains a lease. A lease is defined as "a contract, or part of a contract, that conveys the right to use an identified asset (the underlying asset) for a period of time in exchange for consideration". To apply this definition, the Group assesses whether the contract meets three key evaluations which are whether:

- the contract contains an identified asset, which is either explicitly identified in the contract or implicitly specified by being identified at the time the asset is made available to the Group;
- the Group has the right to obtain substantially all of the economic benefits from use of the identified asset throughout the period of use, considering its rights within the defined scope of the contract; and
- the Group has the right to direct the use of the identified asset throughout the period of use.

  The Group assesses whether it has the right to direct "how and for what purpose" the asset is used throughout the period of use.

For contracts that contains a lease component and one or more additional lease or non-lease components, the Group allocates the consideration in the contract to each lease and non-lease component on the basis of their relative stand-alone prices.

### Measurement and recognition of leases as a lessee

At lease commencement date, the Group recognises a right-of-use asset and a lease liability on the consolidated statement of financial position. The right-of-use asset is measured at cost, which is made up of the initial measurement of the lease liability, any initial direct costs incurred by the Group, an estimate of any costs to dismantle and remove the underlying asset at the end of the lease, and any lease payments made in advance of the lease commencement date (net of any lease incentives received).

The Group depreciates the right-of-use assets on a straight-line basis from the lease commencement date to the earlier of the end of the useful life of the right-of-use asset or the end of the lease term unless the Group is reasonably certain to obtain ownership at the end of the lease term. The Group also assesses the right-of-use asset for impairment when such indicator exists.

At the commencement date, the Group measures the lease liability at the present value of the lease payments unpaid at that date, discounted using the interest rate implicit in the lease or, if that rate cannot be readily determined, the Group's incremental borrowing rate.



for the year ended 31 December 2022

### 4. SIGNIFICANT ACCOUNTING POLICIES (Continued)

#### 4.13 Leases (Continued)

(a) Definition of a lease and the Group as a lessee (Continued)

Measurement and recognition of leases as a lessee (Continued)

Lease payments included in the measurement of the lease liability are made up of fixed payments (including in-substance fixed payments) less any lease incentives receivable, variable payments based on an index or rate, and amounts expected to be payable under a residual value guarantee. The lease payments also include the exercise price of a purchase option reasonably certain to be exercised by the Group and payment of penalties for terminating a lease, if the lease term reflects the Group exercising the option to terminate.

Subsequent to initial measurement, the liability will be reduced for lease payments made and increased for interest cost on the lease liability. It is remeasured to reflect any reassessment or lease modification, or if there are changes in in-substance fixed payments. The variable lease payments that do not depend on an index or a rate are recognised as expense in the period on which the event or condition that triggers the payment occurs.

When the lease is remeasured, the corresponding adjustment is reflected in the right-of-use asset, or profit or loss if the right-of-use asset is already reduced to zero.

The Group has elected to account for short-term leases and leases of low-value assets using the practical expedients. Instead of recognising a right-of-use asset and lease liability, the payments in relation to these leases are recognised as an expense in profit or loss on a straight-line basis over the lease term. Short-term leases are leases with a lease term of 12 months or less. Low-value assets comprise small items of office equipment.

Cost of leasehold land held by a lessee have been included in "right-of-use assets". The prepayments for lease of leasehold land in which the lease period not yet commenced during the reporting period are presented as "Prepaid expenses" under non-current assets.



for the year ended 31 December 2022

# 4. SIGNIFICANT ACCOUNTING POLICIES (Continued)

#### 4.13 Leases (Continued)

#### (b) The Group as a lessor

As a lessor, the Group classifies its leases as either operating or finance leases.

A lease is classified as a finance lease if it transfers substantially all the risks and rewards incidental to ownership of the underlying asset, and classified as an operating lease if it does not.

Rental income receivable from operating leases is recognised in profit or loss on a straight-line basis over the periods covered by the lease term, except where an alternative basis is more representative of the time pattern of benefits to be derived from the use of the leased asset.

#### 4.14 Provisions and contingent liabilities

Provisions are recognised when the Group has a present obligation (legal or constructive) as a result of a past event, and it is probable that an outflow of economic benefits will be required to settle the obligation and a reliable estimate of the amount of the obligation can be made. Where the time value of money is material, provisions are stated at the present value of the expenditure expected to settle the obligation.

All provision are reviewed at the end of each reporting period and adjusted to reflect the current best estimate.

Where it is not probable that an outflow of economic benefits will be required, or the amount cannot be estimated reliably, the obligation is disclosed as a contingent liability, unless the probability of outflow of economic benefits is remote. Possible obligations, whose existence will only be confirmed by the occurrence or non-occurrence of one or more future uncertain events not wholly within the control of the Group are also disclosed as contingent liabilities unless the probability of outflow of economic benefits is remote.



for the year ended 31 December 2022

### 4. SIGNIFICANT ACCOUNTING POLICIES (Continued)

#### 4.15 Share capital

Ordinary shares are classified as equity. Share capital is determined using the nominal value of shares that have been issued. All transaction costs associated with the issuing of shares are deducted from share premium (net of any related income tax benefit) to the extent they are incremental costs directly attributable to the equity transaction.

#### 4.16 Revenue recognition

Revenue arises mainly from the sales of motor vehicles, servicing of motor vehicles and sales of auto parts, provision of car-related technical services and car rental services.

To determine whether to recognise revenue, the Group follows a 5-step process:

- 1. Identifying the contract with a customer.
- 2. Identifying the performance obligations.
- 3. Determining the transaction price.
- 4. Allocating the transaction price to the performance obligations.
- 5. Recognising revenue when/as performance obligation(s) are satisfied.

In all cases, the total transaction price for a contract is allocated amongst the various performance obligations based on their relative stand-alone selling prices. The transaction price for a contract excludes any amounts collected on behalf of third parties.

Revenue is recognised either at a point in time or over time, when (or as) the Group satisfies performance obligations by transferring the promised goods or services to its customers.

Further details of the Group's revenue and other income recognition policies are as follows:

### Sales of motor vehicles

Revenue from the sale of motor vehicles for a fixed fee is recognised when the Group transfers control of the assets to the customer. Invoices for goods are due upon receipt by the customer.



for the year ended 31 December 2022

### 4. SIGNIFICANT ACCOUNTING POLICIES (Continued)

#### 4.16 Revenue recognition (Continued)

#### Sales of motor vehicles (Continued)

For stand-alone sales of motor vehicles that are neither customised by the Group nor subject to significant integration services, control transfers at the point in time the customer takes undisputed delivery of the goods.

The Group does not provide any sales-related warranties. There is no right of return by customers under the Group's standard contract terms.

#### Servicing of motor vehicles and sales of auto parts

The Group offers servicing of motor vehicles, including maintenance, repairing and other support services. Revenue from servicing of motor vehicles is recognised when the relevant services have been provided and the Group received the payment or the right to receive payment has been established. For the contract which the Group grants a customer the option to acquire additional services, the Group assesses whether the option provides a material right to the customer. If the option provides a material right, the Group recognises the option as a performance obligation.

#### Technical service fee income

The Group received technical service fee income from Xiamen Zhong Bao Automobiles Co., Ltd. ("Xiamen Zhong Bao") for providing management consulting and technical assistance in relation to the People's Republic of China (the "PRC") locally assembled BMW motor vehicles sold by Xiamen Zhong Bao. Revenue is recognised when the relevant services have been provided.

#### Car rental income

Car rental income arising from car rental activities is recognised as the relevant services have been rendered.

### Commission income and consultancy service income

Commission income and consultancy service income are recognised as the relevant services have been rendered.

#### Interest income

Interest income is recognised on a time proportion basis using the effective interest method.

#### Financial guarantee income

Income from the financial guarantee contracts is recognised over the term of the guarantee periods (note 4.12).

#### 4.17 Government grants

Grants from the government are recognised at their fair value where there is a reasonable assurance that the grant will be received and the Group will comply with all attached conditions. Government grants are deferred and recognised in profit or loss over the period necessary to match them with the costs that the grants are intended to compensate.

Government grants relating to income is presented in gross under "Other income" in the consolidated statement of profit or loss and other comprehensive income.



for the year ended 31 December 2022

# 4. SIGNIFICANT ACCOUNTING POLICIES (Continued)

#### 4.18 Vendor rebates

Volume-related vendor rebates are recognised as a deduction from cost of sales on an accrual basis according to the expected entitlement earned up to the end of the reporting period for each relevant supplier contract.

Rebates relating to items purchased but still held at the end of the reporting period are deducted from carrying value of these items so that the cost of inventories is recorded net of applicable rebates.

#### 4.19 Impairment of non-financial assets

The following assets are subject to impairment testing:

- Goodwill arising on acquisition of a subsidiary;
- Intangible asset;
- Property, plant and equipment;
- Right-of-use assets;
- Prepaid expenses; and
- Interests in subsidiaries in the Company's statement of financial position.

Goodwill is tested for impairment at least annually, irrespective of whether there is any indication that they are impaired. All other assets are tested for impairment whenever there are indications that the asset's carrying amount may not be recoverable.

An impairment loss is recognised as an expense immediately for the amount by which the asset's carrying amount exceeds its recoverable amount. Recoverable amount is the higher of fair value, reflecting market conditions less costs of disposal, and value in use. In assessing value in use, the estimated future cash flows are discounted to their present value using a pre-tax discount rate that reflects current market assessment of time value of money and the risk specific to the asset.

For the purposes of assessing impairment, where an asset does not generate cash inflows largely independent from those from other assets, the recoverable amount is determined for the smallest group of assets that generate cash inflows independently (i.e. a cash-generating unit). As a result, some assets are tested individually for impairment and some are tested at cash-generating unit level. Corporate assets are allocated to individual cash-generating units, when a reasonable and consistent basis of allocation can be identified, or otherwise they are allocated to the smallest group of cash-generating units for which a reasonable and consistent allocation basis can be identified. Goodwill in particular is allocated to those cash-generating units that are expected to benefit from synergies of the related business combination and represent the lowest level within the Group at which the goodwill is monitored for internal management purpose and not be larger than an operating segment.



for the year ended 31 December 2022

# 4. SIGNIFICANT ACCOUNTING POLICIES (Continued)

#### 4.19 Impairment of non-financial assets (Continued)

Impairment losses recognised for cash-generating units, to which goodwill has been allocated, are credited initially to the carrying amount of goodwill. Any remaining impairment loss is charged pro rata to the other assets in the cash-generating unit, except that the carrying value of an asset will not be reduced below its individual fair value less cost of disposal, or value in use, if determinable.

An impairment loss on goodwill is not reversed in subsequent periods. In respect of other assets, an impairment loss is reversed if there has been a favourable change in the estimates used to determine the asset's recoverable amount and only to the extent that the asset's carrying amount does not exceed the carrying amount that would have been determined, net of depreciation or amortisation, if no impairment loss had been recognised.

Impairment losses recognised in an interim period in respect of goodwill are not reversed in a subsequent period. This is the case even if no loss, or a smaller loss, would have been recognised had the impairment been assessed only at the end of the financial year to which the interim period relates.

#### 4.20 Employee benefits

#### Retirement benefits

Retirement benefits to employees are provided through defined contribution plans.

The Group operates a defined contribution retirement benefits plan (the "MPF Scheme") under the Mandatory Provident Fund Schemes Ordinance, for all of its employees who are eligible to participate in the MPF Scheme. Contributions are made based on a percentage of the employees' basic salaries.

The employees of the Group's subsidiaries which operate in the PRC and Singapore are required to participate in a central pension scheme operated by the local municipal government. These subsidiaries are required to contribute certain percentage of its payroll costs to the central pension scheme.

Contributions are recognised as an expense in profit or loss as employees render services during the year. The Group's obligations under these plans are limited to the fixed percentage contributions payable.



for the year ended 31 December 2022

### 4. SIGNIFICANT ACCOUNTING POLICIES (Continued)

### 4.20 Employee benefits (Continued)

#### Short-term employee benefits

Employee entitlements to annual leave are recognised when they accrue to employees. A provision is made for the estimated liability for annual leave as a result of services rendered by employees up to the end of the reporting period.

Non-accumulating compensated absences such as sick leave and maternity leave are not recognised until the time of leave.

### 4.21 Borrowing costs

Borrowing costs are expensed when incurred.

#### 4.22 Accounting for income taxes

Income tax comprises current and deferred tax.

Current income tax assets and/or liabilities comprise those obligations to, or claims from, fiscal authorities relating to the current or prior reporting period, that are unpaid at the end of the reporting period. They are calculated according to the tax rates and tax laws applicable to the fiscal periods to which they relate, based on the taxable profit for the year. All changes to current tax assets or liabilities are recognised as a component of tax expense in profit or loss.

Deferred tax is calculated using the liability method on temporary differences at the end of the reporting period between the carrying amounts of assets and liabilities in the financial statements and their respective tax bases. Deferred tax liabilities are generally recognised for all taxable temporary differences. Deferred tax assets are recognised for all deductible temporary differences, tax losses available to be carried forward as well as other unused tax credits, to the extent that it is probable that taxable profit, including existing taxable temporary differences, will be available against which the deductible temporary differences, unused tax losses and unused tax credits can be utilised.

Deferred tax assets and liabilities are not recognised if the temporary difference arises from goodwill or from initial recognition (other than in a business combination) of assets and liabilities in a transaction that affects neither taxable nor accounting profit or loss.

Deferred tax liabilities are recognised for taxable temporary differences arising on investments in subsidiaries, except where the Group is able to control the reversal of the temporary differences and it is probable that the temporary differences will not reverse in the foreseeable future.

Deferred tax is calculated, without discounting, at tax rates that are expected to apply in the period the liability is settled or the asset realised, provided they are enacted or substantively enacted at the end of the reporting period.



for the year ended 31 December 2022

### 4. SIGNIFICANT ACCOUNTING POLICIES (Continued)

#### 4.22 Accounting for income taxes (Continued)

Changes in deferred tax assets or liabilities are recognised in the profit or loss, or in other comprehensive income or directly in equity if they relate to items that are charged or credited to other comprehensive income or directly to equity.

When different tax rates apply to different levels of taxable income, deferred tax assets and liabilities are measured using the average tax rates that are expected to apply to the taxable income of the periods in which the temporary differences are expected to reverse.

The determination of the average tax rates requires an estimation of (i) when the existing temporary differences will reverse and (ii) the amount of future taxable profit in those years. The estimate of future taxable profit includes:

- income or loss excluding reversals of temporary differences; and
- reversals of existing temporary differences.

Current tax assets and current tax liabilities are presented in net if, and only if:

- (a) the Group has the legally enforceable right to set off the recognised amounts; and
- (b) intends either to settle on a net basis, or to realise the asset and settle the liability simultaneously.

The Group presents deferred tax assets and deferred tax liabilities in net if, and only if:

- (a) the entity has a legally enforceable right to set off current tax assets against current tax liabilities; and
- (b) the deferred tax assets and the deferred tax liabilities relate to income taxes levied by the same taxation authority on either:
  - (i) the same taxable entity; or
  - (ii) different taxable entities which intend either to settle current tax liabilities and assets on a net basis, or to realise the assets and settle the liabilities simultaneously, in each future period in which significant amounts of deferred tax liabilities or assets are expected to be settled or recovered.

#### 4.23 Segment reporting

The Group identifies reportable segments and prepares segment information based on the regular internal financial information reported to the executive directors for their decisions about resources allocation to the Group's business components and for their review of the performance of those components. The business components in the internal financial information reported to the executive directors are determined based on the Group's major product and service lines.



for the year ended 31 December 2022

### 4. SIGNIFICANT ACCOUNTING POLICIES (Continued)

#### 4.23 Segment reporting (Continued)

The Group has identified the following reportable segments:

- Motor vehicle sales and services business primarily consists of the operations of (i) motor vehicle distribution and dealership business, which includes sales of motor vehicles and provision of aftersales services; and (ii) other motor vehicle related business, which includes operations of motor vehicle service shops, sales of auto parts, provision of car-related technical services and other value-added motor vehicle services; and
- Car rental business

Each of these reportable segments is managed separately as each of the product and service line requires different resources as well as marketing approaches.

The measurement policies the Group uses for reporting segment results under HKFRS 8 "Operating Segments" are the same as those used in its consolidated financial statements prepared under HKFRSs, except for the income tax and corporate income and expenses including certain finance costs which are not directly attributable to the business activities of any reportable segment and they are not included in arriving at the operating results of the reportable segment.

Segment assets exclude corporate assets that are not directly attributable to business activities of any reportable segment, which primarily applies to the Group's headquarters.

Segment liabilities exclude corporate liabilities which are not directly attributable to the business activities of any reportable segment and are not allocated to a segment.

No asymmetrical allocations have been applied to reportable segments.



for the year ended 31 December 2022

### 4. SIGNIFICANT ACCOUNTING POLICIES (Continued)

#### 4.24 Related parties

For the purposes of these consolidated financial statements, a party is considered to be related to the Group if:

- (a) the party is a person or a close member of that person's family and if that person:
  - (i) has control or joint control over the Group;
  - (ii) has significant influence over the Group; or
  - (iii) is a member of the key management personnel of the Group or a parent of the Group.
- (b) the party is an entity and if any of the following conditions applies:
  - (i) the entity and the Group are members of the same group.
  - (ii) one entity is an associate or joint venture of the other entity (or an associate or joint venture of a member of a group of which the other entity is a member).
  - (iii) the entity and the Group are joint ventures of the same third party.
  - (iv) one entity is a joint venture of a third entity and the other entity is an associate of the third entity.
  - (v) the entity is a post-employment benefit plan for the benefit of employees of either the Group or an entity related to the Group.
  - (vi) the entity is controlled or jointly controlled by a person identified in (a).
  - (vii) a person identified in (a)(i) has significant influence over the entity or is a member of the key management personnel of the entity (or of a parent of the entity).
  - (viii) the entity, or any member of a group of which it is a part, provides key management personnel services to the Group or to the parent of the Group.

Close members of the family of a person are those family members who may be expected to influence, or be influenced by, that person in their dealings with the entity.



for the year ended 31 December 2022

### 5. CRITICAL ACCOUNTING ESTIMATES AND JUDGMENTS

Estimates and judgments are continually evaluated and are based on historical experiences and other factors, including expectations of future events that are believed to be reasonable under the circumstances.

#### Estimation uncertainties

The Group makes estimates and assumptions concerning the future. The resulting accounting estimates will, by definition, seldom equal the related actual results. The estimates and assumptions that have a significant risk of causing a material adjustment to the carrying amounts of assets and liabilities within the next financial year are discussed below:

#### Estimation of impairment of trade receivables and other financial assets within the scope of ECL upon HKFRS 9

The Group makes allowances on items subjects to ECL (including trade receivables and other financial assets measured at amortised cost) based on assumptions about risk of default and expected loss rates. The Group uses judgment in making these assumptions and selecting the inputs to the impairment calculation, based on the Group's past history, existing market conditions as well as forward-looking estimates at the end of each reporting period as set out in note 4.8. As at 31 December 2022, the aggregate carrying amounts of trade receivables and other financial assets measured at amortised cost amounted to HK\$135,501,000 (net of ECL allowance of HK\$2,711,000) and HK\$944,479,000 (net of ECL allowance of HK\$9,911,000) (2021: HK\$118,702,000 (net of ECL allowance of HK\$5,306,000) and HK\$1,015,335,000 (net of ECL allowance of HK\$1,0706,000)) respectively.

When the actual future cash flows are different from expected, such difference will impact the carrying amount of trade receivables and other financial assets within the scope of ECL under HKFRS 9 and credit losses in the periods in which such estimate has been changed.



for the year ended 31 December 2022

### 5. CRITICAL ACCOUNTING ESTIMATES AND JUDGMENTS (Continued)

Estimation uncertainties (Continued)

#### Determination of the discount rate for calculating lease liabilities

In determining the discount rate, the Group is required to exercise considerable judgment in relation to determining the discount rate taking into account the nature of the underlying assets and the terms and conditions of the leases, at both the commencement date and effective date of the modification.

Depreciation, amortisation and impairment assessment of property, plant and equipment, intangible asset, rightof-use assets, prepaid expenses and interests in subsidiaries in the Company's statement of financial position

Property, plant and equipment, intangible asset and right-of-use assets with finite useful lives are depreciated or amortised on a straight-line basis over the estimated useful lives of the assets, after taking into account the estimated residual value, if any. The Group reviews the estimated useful lives of the assets regularly in order to determine the amount of depreciation and amortisation expense to be recorded during any reporting period. The useful lives are based on the Group's historical experience with similar assets and taking into account anticipated technological changes. The depreciation and amortisation expense for future periods is adjusted if there are significant changes from previous estimates.

Property, plant and equipment, intangible asset, right-of-use assets with finite useful lives, prepaid expenses and interests in subsidiaries in the Company's statement of financial position are reviewed for impairment whenever events or changes in circumstances indicate that the carrying amount may not be recoverable. The recoverable amounts of the assets have been determined based on the higher of fair value less costs of disposal and value-in-use calculations. Such estimation was based on certain assumptions, which are subject to uncertainty and might materially differ from the actual results. No impairment is required for the years ended 31 December 2022 and 2021. As at 31 December 2022, the carrying amounts of property, plant and equipment, intangible asset, right-of-use assets, prepaid expenses and interests in subsidiaries in the Company's statement of financial position were HK\$249,471,000, HK\$8,952,000, HK\$181,391,000, HK\$12,323,000 and HK\$80,978,000 respectively (2021: HK\$209,647,000, HK\$12,230,000, HK\$225,899,000, HK\$12,844,000 and HK\$80,978,000 respectively).

#### Provision for inventories

The management of the Group reviews the condition and the ageing analysis of inventories at the end of the reporting period and makes allowance for obsolete and slow-moving inventory items identified that are no longer suitable for use in providing repairing and maintenance service or sale. The management estimates the net realisable value for motor vehicles, auto parts and accessories based primarily on the latest selling and purchase prices and on current market conditions. The Group carries out an inventory review on an item-by-item basis at the end of the reporting period and makes allowance for slow-moving inventories. If the market condition was to deteriorate, resulting in a lower net realisable value for such inventories, additional allowances may be required. As at 31 December 2022, the carrying amount of inventories was HK\$166,050,000 (2021: HK\$166,979,000).



for the year ended 31 December 2022

### 5. CRITICAL ACCOUNTING ESTIMATES AND JUDGMENTS (Continued)

#### Estimation uncertainties (Continued)

#### Estimated rebate receivables

The Group receives incentive rebates from suppliers from time to time depending on the policies of the manufacturers. The amount of incentive rebates given by a manufacturer for a given period is generally determined with reference to the Group's purchase volume, sales volume, customer satisfaction and other performance indicators set by the manufacturer with respect to that period. The Group accrues incentive rebates based on management's best estimates and judgments as of the relevant reporting date while the actual amount of the incentive rebates is determined by the manufacturers after the end of the reporting period. These estimates and judgments involve, among other factors, the estimated results of assessment by the manufacturers for the Group's performance in various aspects during the reporting period. When the actual rebates received by the Group differ from the estimated amount, adjustment will be made and recognised in the period in which such event takes place. As at 31 December 2022, the carrying amount of rebate receivables was HK\$75,182,000 (2021: HK\$69,496,000).

#### Income taxes and deferred taxation

The Group is subject to income taxes in Hong Kong, the PRC and Singapore. Significant judgment is required in determining the provision for income taxes. There are many transactions and calculations for which the ultimate tax determination is uncertain during the ordinary course of business. The Group recognises liabilities for anticipated tax based on estimates of whether additional taxes will be due. Where the final tax outcome of these matters is different from the amounts that were initially recorded, such differences will impact the income tax and deferred tax provision in the period in which such determination is made. Deferred income tax assets relating to certain temporary differences and tax losses are recognised when management considers it is probable that future taxable profits will be available against which the temporary differences or tax losses can be utilised.

Deferred tax liabilities relating to undistributed profit of those subsidiaries in the PRC are recognised based on the undistributed profit of those subsidiaries generated since 1 January 2008 which is expected to be distributed in the foreseeable future. When the expectation is different from the original estimate, such differences will impact the recognition of deferred income tax assets and liabilities and taxation charges in the period in which such estimate is changed.

#### Impairment of goodwill

Determining whether goodwill is impaired requires an estimation of the value in use of the CGUs to which goodwill has been allocated. The value in use calculation requires the directors to estimate the future cash flows expected to arise from the CGU and a suitable discount rate in order to calculate the present value. In process of estimating expected future cash flows, management makes assumptions about future revenue and results. These assumptions relate to future events and circumstances. Determining the appropriate discount rate involves estimating the appropriate adjustment for risk-free rate, market return and CGU specific risk factors. The actual results may vary and may cause a material adjustment to the carrying amount of goodwill within the next financial year. As at 31 December 2022, the carrying amount of goodwill was HK\$6,315,000 (2021: HK\$6,902,000).



for the year ended 31 December 2022

### 5. CRITICAL ACCOUNTING ESTIMATES AND JUDGMENTS (Continued)

### Estimation uncertainties (Continued)

#### Fair value of financial asset at FVOCI

The fair value of financial asset at FVOCI that are not traded in an active market is determined by using valuation techniques. The Group uses its judgement to select a variety of methods and determine the fair values primarily based on the purchase price paid by the Group, net asset value and taking into account of the analysis of the investees' financial trends and results, risk profile, prospects, industry trends and other factors. Independent external valuer has been involved in determining fair value of certain unlisted investments. The key assumptions adopted on projected cash flow are based on management's best estimates. As at 31 December 2022, the carrying amount of financial asset at FVOCI was HK\$8,218,000 (2021: HK\$13,418,000).

#### Financial guarantees valuation

The valuation of the financial guarantees requires the use of the management judgement in selecting an appropriate valuation technique for the financial guarantee contracts, and assumptions included the probability of default by the specified counterparty and an analysis of the counterparty's current and future financial position. Further details of the financial guarantee contracts are set out in note 36.

#### 6. REVENUE

The amount of each significant category of revenue recognised during the year is as follows:

	2022	2021
	HK\$'000	HK\$'000
Sales of motor vehicles	1,752,680	1,891,045
Servicing of motor vehicles and sales of auto parts	577,473	659,705
Technical service fee income	10,010	10,222
Car rental income	22,227	27,996
Revenue from contracts with customers	2,362,390	2,588,968



for the year ended 31 December 2022

## 6. REVENUE (Continued)

### Disaggregation of revenue from contracts with customers

The Group derives revenue from the transfer of goods and services over time and at a point in time in the following major types of goods and services provided and geographical market:

	2022	2021
	HK\$'000	HK\$'000
Types of goods and services		
Sales of motor vehicles	1,752,680	1,891,045
Servicing of motor vehicles and sales of auto parts	577,473	659,705
Technical service	10,010	10,222
Car rental service	22,227	27,996
Total	2,362,390	2,588,968
Timing of revenue recognition		
At a point in time	2,340,163	2,560,972
Over time	22,227	27,996
Total	2,362,390	2,588,968
Geographical markets		
China (Mainland)	2,340,163	2,560,972
China (Hong Kong)	22,227	27,996
Total	2,362,390	2,588,968
Type of customers		
Corporate	438,871	461,822
Individuals	1,923,519	2,127,146
Total	2,362,390	2,588,968



for the year ended 31 December 2022

## 7. SEGMENT INFORMATION

The executive directors of the Company, being the chief operating decision makers, have identified two reportable segments as further described in note 4.23.

These reportable segments are monitored and strategic decisions are made on the basis of adjusted segment operating results.

### (a) Segment revenue, segment results and other segment information

	2022		
	Motor vehicle sales		
	and services business	Car rental business	Total
	HK\$'000	HK\$'000	HK\$'000
Reportable segment revenue	2,340,163	22,227	2,362,390
Reportable segment profit	47,161	1,458	48,619
Other information:			
Depreciation and amortisation of non-			
current assets	(42,955)	(13,806)	(56,761)
Gain on disposal of property, plant and			
equipment	2,112	2,254	4,366
Gain on disposal of right-of-use assets	-	3,476	3,476
Reversal of ECL allowance on trade			
receivables	2,595	-	2,595
Reversal of ECL allowance on other			
receivables	795	-	795
Additions to non-current assets (other			
than financial instruments) during the			
year	111,060	14,309	125,369
Finance costs	30,948	365	31,313



for the year ended 31 December 2022

## 7. **SEGMENT INFORMATION** (Continued)

(a) Segment revenue, segment results and other segment information (Continued)

	2021		
	Motor vehicle sales and services business HK\$'000	Car rental business HK\$'000	Total HK\$'000
Reportable segment revenue	2,560,972	27,996	2,588,968
Reportable segment profit	92,680	3,681	96,361
Other information:			
Depreciation and amortisation of non-			
current assets	(42,874)	(15,145)	(58,019)
Gain on disposal of property, plant and			
equipment	3,849	1,486	5,335
Gain on disposal of right-of-use assets	_	1,841	1,841
Reversal of ECL allowance on trade			
receivables	266	_	266
ECL allowance on other receivables	(4,126)	_	(4,126)
Additions to non-current assets (other			
than financial instruments) during the			
year	61,831	6,130	67,961
Finance costs	32,843	257	33,100



for the year ended 31 December 2022

# 7. SEGMENT INFORMATION (Continued)

(b) Segment assets and liabilities

		2022	
	Motor vehicle sales		
	and services business	Car rental business	Total
	HK\$'000	HK\$'000	HK\$'000
Reportable segment assets	1,499,704	32,725	1,532,429
	004404		
Reportable segment liabilities	886,131	13,905	900,036
		2021	
	Motor vehicle sales		
	and services business	Car rental business	Total
	HK\$'000	HK\$'000	HK\$'000
Reportable segment assets	1,671,027	35,056	1,706,083
Reportable segment liabilities	1,055,584	9,437	1,065,021



for the year ended 31 December 2022

## 7. **SEGMENT INFORMATION** (Continued)

(c) Reconciliation of segment information to the Group's key financial figures as presented in the consolidated financial statements:

	2022	2021
	HK\$'000	HK\$'000
	11Κψ 000	ΤΙΚΨ ΟΟΟ
Reportable segment revenue	2,362,390	2,588,968
Reportable segment profit	48,619	96,361
Unallocated corporate income	6,868	9,814
Unallocated corporate expenses		
Depreciation and amortisation of non-current assets	(2,465)	(3,043)
Employee benefit expenses	(5,660)	(5,933)
Others	(7,178)	(5,301)
Unallocated finance costs	(1,843)	(1,565)
Profit before income tax	38,341	90,333
Reportable segment assets	1,532,429	1,706,083
Non-current corporate assets (note (i))	9,384	15,388
Current corporate assets (note (ii))	196,036	241,456
Consolidated total assets	1,737,849	1,962,927
Reportable segment liabilities	900,036	1,065,021
Non-current corporate liabilities (note (iii))	13,293	16,706
Current corporate liabilities (note (iv))	54,532	65,388
Consolidated total liabilities	967,861	1,147,115



for the year ended 31 December 2022

### 7. SEGMENT INFORMATION (Continued)

(c) Reconciliation of segment information to the Group's key financial figures as presented in the consolidated financial statements (Continued):

Notes:

- (i) Non-current corporate assets mainly include certain property, plant and equipment, certain right-of-use assets, and financial asset at FVOCI that are not directly attributable to the business activities of the reportable segments.
- (ii) Current corporate assets mainly include certain prepayments, deposits and other receivables, tax recoverable, cash and bank balances and pledged deposits that are not directly attributable to the business activities of the reportable segments or that are managed on group basis.
- (iii) Non-current corporate liabilities include deferred tax liabilities and certain lease liabilities that are not directly attributable to the business activities of the reportable segments.
- (iv) Current corporate liabilities include certain accruals and other payables, certain borrowings, certain lease liabilities, advance from a director, and tax payables that are not directly attributable to the business activities of the reportable segments or that are managed on group basis.

#### (d) Geographical segments

The Group's revenue from external customers and non-current assets (other than financial instruments) are divided into the following geographical areas:

	Revenu	ie from	Non-curr	ent assets
	external	customers	(other than finan	icial instruments)
	2022	2021	2022	2021
	HK\$'000	HK\$'000	HK\$'000	HK\$'000
Singapore	_	_	514	1,336
China (Mainland)	2,340,163	2,560,972	441,648	448,727
China (Hong Kong)	22,227	27,996	29,997	34,518
	2,362,390	2,588,968	472,159	484,581

The geographical location of customers is based on the location at which the services were provided or the goods were delivered. The geographical location of the non-current assets is based on the physical location of the assets or the location of operations.

For the years ended 31 December 2022 and 2021, no revenue from a single customer accounted for 10% or more of the Group's revenue.



for the year ended 31 December 2022

# 8. OTHER INCOME

	2022	2021
	HK\$'000	HK\$'000
Bank interest income	1,375	1,589
Commission income	2,219	4,118
Consultancy service income	38,328	30,055
Financial guarantee income	2,348	1,865
Gain on disposal of property, plant and equipment	4,366	5,335
Gain on disposal of right-of-use assets	3,476	1,841
Government grants	1,331	1,194
Sundry income	6,448	4,739
	59,891	50,736

## 9. OTHER EXPENSES

	2022	2021
	HK\$'000	HK\$'000
Advertising and promotion expenses	11,365	8,083
Auditor's remuneration	1,594	1,485
Bank charges	3,066	2,713
Entertainment expenses	3,907	4,868
Insurance expenses	2,307	1,904
IT service fees	2,444	3,389
Legal and professional fees	1,869	3,658
Loss allowance from financial guarantee contracts	1,606	3,868
Miscellaneous expenses	4,606	5,521
Motor vehicles expenses	7,833	8,582
Office expenses	9,873	9,208
Repairs and maintenance expenses	1,681	3,491
Taxes and levies*	9,074	11,019
Transportation and travelling expenses	3,213	3,214
Utilities	5,056	4,393
Written-off of property, plant and equipment	-	6,617
	69,494	82,013

<sup>\*</sup> Taxes and levies mainly represents the indirect taxes arising from sales and other operating activity of the Group.



for the year ended 31 December 2022

## 10. PROFIT BEFORE INCOME TAX

Profit before income tax is arrived at after charging/(crediting):

### 10.1 Cost of inventories

	2022	2021
	HK\$'000	HK\$'000
Changes in inventories		
Motor vehicles	15,719	(21,285)
Auto parts and accessories	(14,790)	108
	929	(21,177)
Auto parts and accessories, and motor vehicles purchased		
Motor vehicles	1,712,559	1,881,089
Auto parts and accessories	367,091	367,901
	2,079,650	2,248,990
	2,080,579	2,227,813
Finance costs		
	2022	2021
	1117.62000	111743000

### 10.2

	2022	2021
	HK\$'000	HK\$'000
Interest charges on bank and other borrowings	25,779	26,585
Finance charges on lease liabilities	7,377	8,080
	33,156	34,665



for the year ended 31 December 2022

## 10. PROFIT BEFORE INCOME TAX (Continued)

Profit before income tax is arrived at after charging/(crediting): (Continued)

### 10.3 Other items

	2022	2021
	HK\$'000	HK\$'000
Auditor's remuneration	1,594	1,485
Lease charges:		
Short term leases	5,412	6,037
Leases of low value items	81	38
Total lease charges	5,493	6,075
Depreciation:		
Owned assets (note 14)	31,597	30,103
Right-of-use assets (note 17)	25,307	28,547
Total depreciation	56,904	58,650
Gain on disposal of property, plant and equipment (note 8)	(4,366)	(5,335)
Gain on disposal of right-of-use assets (note 8)	(3,476)	(1,841)
Amortisation of an intangible asset (note 15)	2,322	2,412
Written-off of property, plant and equipment	_	6,617
Loss allowance from financial guarantee contract	1,606	3,868
Reversal of ECL allowance on trade receivables (note 21)	(2,595)	(266)
(Reversal of)/ECL allowance on other receivables (note 22)	(795)	4,126
Net foreign exchange loss	4,018	1,518



for the year ended 31 December 2022

#### 11. INCOME TAX EXPENSE

The provision for Hong Kong Profits Tax for the year ended 31 December 2022 is calculated at 16.5% (2021: 16.5%) of the estimated assessable profits for the year. For the years ended 31 December 2022 and 2021, a subsidiary of the Group is a qualifying corporation under the two-tiered profits tax rates regime. Under the two-tiered profits tax rates regime, the first HK\$2 million of profits of qualifying entities are taxed at 8.25%, and the profits above HK\$2 million are taxed at 16.5%.

Hong Kong Profits Tax has not been provided for the year ended 31 December 2022 as the Company's Hong Kong subsidiaries have no assessable profits for the year (2021: The assessable profits were wholly absorbed by unrelieved tax losses bought forward from previous year).

The Company is incorporated as an exempted company with limited liability under the Companies Law of the Cayman Islands and is not subject to tax on income or capital gains. Additionally, the Cayman Islands do not impose a withholding tax on payments of dividends to shareholders. The Cayman Islands are not party to any double tax treaties that are applicable to any payments made by or to the Company.

The income tax provision in respect of operations in the PRC is calculated at the applicable rates on the estimated assessable profits for the year based on the unification of the income tax rates for domestic-invested and foreign-invested enterprises at 25% (2021: 25%).

Dividend distribution out of the retained profits of foreign-invested enterprises in the PRC earned after 1 January 2008 is subject to withholding income tax at a tax rate of 10% (2021: 10%) unless reduced by treaty. Under the tax treaty between Singapore and the Mainland China, the withholding income tax rate applicable to the Group is 5% (2021: 5%).

Income tax in respect of operations in Singapore has not been provided for the years ended 31 December 2022 and 2021 as the Company's Singapore subsidiary has no assessable profits for the years.

	2022	2021
	HK\$'000	HK\$'000
Current tax - PRC		
Charge for the year	13,959	26,505
Current tax - total	13,959	26,505
Deferred tax (note 30)	(1,722	(1,605)
Total income tax expense	12,237	24,900



for the year ended 31 December 2022

## 11. INCOME TAX EXPENSE (Continued)

Reconciliation between tax expense and accounting profit at applicable tax rates:

	2022 HK\$'000	2021 HK\$'000
	11000	11K\$ 000
Profit before income tax	38,341	90,333
Tax on profit before income tax, calculated at the rates applicable to		
profits in the tax jurisdictions concerned	9,715	25,745
Tax effect of non-deductible expenses	3,944	1,226
Tax effect of non-taxable revenue	(2,566)	(768)
Tax effect of tax losses not recognised	1,666	644
Utilisation of tax losses previously not recognised	_	(2,066)
Others	(522)	119
Income tax expense	12,237	24,900

### 12. EARNINGS PER SHARE

The calculation of basic earnings per share is based on profit attributable to the owners of the Company for the year of approximately HK\$26,104,000 (2021: HK\$65,433,000) and on the weighted average number of 476,300,000 (2021: 476,300,000) ordinary shares in issue during the year.

Diluted earnings per share for the years ended 31 December 2022 and 2021 are the same as the basic earnings per share as there was no dilutive potential ordinary share for the years ended 31 December 2022 and 2021.

### 13. EMPLOYEE BENEFIT EXPENSES (INCLUDING DIRECTORS' EMOLUMENTS)

	2022	2021
	HK\$'000	HK\$'000
Wages and salaries	117,872	115,575
Other benefits	5,301	5,720
Contributions to defined contribution plan	12,191	11,070
	135,364	132,365

Note:

At 31 December 2022, the Group had no forfeited contributions available to reduce its contributions to the pension schemes in future years (2021: nil).



for the year ended 31 December 2022

# 13. EMPLOYEE BENEFIT EXPENSES (INCLUDING DIRECTORS' EMOLUMENTS) (Continued)

#### 13.1 Directors' emoluments

Directors' and chief executive's emoluments, disclosed pursuant to the GEM Listing Rules, section 383(1) of the Hong Kong Companies Ordinance and Part 2 of the Companies (Disclosure of Information about Benefits of Directors) Regulation, is as follows:

	Fees HK\$'000	Salaries and other benefits HK\$'000	Discretionary bonus HK\$'000 (note)	Contributions to defined contribution plan HK\$'000	Total HK\$'000
2022					
Executive Directors					
Mr. Luo Wan Ju (Resigned on					
18 February 2022)	_	91	_	5	96
Mr. Choy Choong Yew#	_	1,586	_	_	1,586
Mr. Ma Hang Kon, Louis	_	2,098	509	18	2,625
Mr. Zhang Xi	_	362	-	_	362
Mr. Xue Guo Qiang (Resigned on					
31 January 2023)	-	230	-	-	230
Non-Executive Director					
Mr. Lin Ju Zheng	216	-	-	-	216
Independent Non-Executive Directors					
Mr. Yuen Kin Pheng##	309	_	_	_	309
Mr. Zhou Ming	204	_	_	_	204
Ms. Guan Xin	144	_	_	_	144
	873	4,367	509	23	5,772



for the year ended 31 December 2022

# 13. EMPLOYEE BENEFIT EXPENSES (INCLUDING DIRECTORS' EMOLUMENTS) (Continued)

#### 13.1 Directors' emoluments (Continued)

				Contributions	
		Salaries		to defined	
		and other	Discretionary	contribution	
	Fees	benefits	bonus	plan	Tota
	HK\$'000	HK\$'000	HK\$'000	HK\$'000	HK\$'000
			(note)		
2021					
Executive Directors					
Mr. Luo Wan Ju (Resigned on					
18 February 2022)	_	556	_	31	587
Mr. Choy Choong Yew#	_	1,647	_	_	1,647
Mr. Ma Hang Kon, Louis	_	2,037	499	18	2,554
Mr. Zhang Xi	_	351	_	_	351
Mr. Xue Guo Qiang (Resigned on					
31 January 2023)	_	230	-	-	230
Non-Executive Director					
Mr. Lin Ju Zheng	216	-	-	-	216
Independent Non-Executive Directors					
Mr. Yuen Kin Pheng##	314	_	_	_	314
Mr. Zhou Ming	204	_	_	_	204
Ms. Guan Xin	144	_	_	_	144
	878	4,821	499	49	6,247

<sup>#</sup> As a managing director taking Chief Executive Officer's role.

#### Note:

Discretionary bonus for the year was determined by the remuneration committee having regard to the performance and duties of directors.

There was no arrangement under which a director waived or agreed to waive any remuneration during the years. No incentive payment for joining the Group or compensation for loss of office was paid or payable to any director for the years.

<sup>##</sup> Appointed as chairman of the Board on 18 February 2022.



for the year ended 31 December 2022

# 13. EMPLOYEE BENEFIT EXPENSES (INCLUDING DIRECTORS' EMOLUMENTS) (Continued)

#### 13.2 Five highest paid individuals

The five individuals whose emoluments were the highest in the Group for the year included two (2021: two) directors whose emoluments are included in the analysis presented above. The emoluments payable to the remaining three (2021: three) individuals during the year are as follows:

	2022	2021
	HK\$'000	HK\$'000
Wages, salaries and other benefits	3,053	3,089
Contributions to defined contribution plan	106	107
	3,159	3,196

The emoluments fell within the following bands:

Number of individu	als	S

	2022	2021
Emolument bands		
Nil to HK\$1,000,000	1	2
HK\$1,000,001 to HK\$1,500,000	2	1

#### 13.3 Key management personnel compensation

	2022	2021
	HK\$'000	HK\$'000
Wages, salaries and other benefits	8,802	9,287
Contributions to defined contribution plan	129	156
	8,931	9,443



for the year ended 31 December 2022

### 14. PROPERTY, PLANT AND EQUIPMENT

	Buildings HK\$'000	Leasehold improvements HK\$'000	Plant and machinery HK\$'000	Motor vehicles HK\$'000	Furniture and equipment HK\$'000	Total HK\$'000
At 1 January 2021						
Cost	156,225	68,569	39,309	77,780	40,987	382,870
Accumulated depreciation and impairment	(35,659)	(26,266)	(30,438)	(42,131)	(36,435)	(170,929)
Net carrying amount	120,566	42,303	8,871	35,649	4,552	211,941
Year ended 31 December 2021						
Opening net carrying amount	120,566	42,303	8,871	35,649	4,552	211,941
Exchange differences	3,487	1,181	232	665	130	5,695
Additions	-	646	4,309	36,108	2,014	43,077
Disposals	(143)	-	_	(14,183)	(20)	(14,346)
Written-off	(6,421)	-	(34)	_	(162)	(6,617)
Depreciation	(8,186)	(4,622)	(2,101)	(13,391)	(1,803)	(30,103)
Closing net carrying amount	109,303	39,508	11,277	44,848	4,711	209,647
At 31 December 2021						
Cost	159,712	70,396	43,850	83,283	42,789	400,030
Accumulated depreciation and impairment	(50,409)	(30,888)	(32,573)	(38,435)	(38,078)	(190,383)
Net carrying amount	109,303	39,508	11,277	44,848	4,711	209,647
Year ended 31 December 2022						
Opening net carrying amount	109,303	39,508	11,277	44,848	4,711	209,647
Exchange differences	(8,890)	(3,142)	(2,961)	(8,631)	(3,257)	(26,881)
Additions	17,772	46,447	3,589	34,296	8,230	110,334
Disposals	(497)	-	-	(11,535)	-	(12,032)
Depreciation	(8,311)	(5,897)	(2,361)	(13,070)	(1,958)	(31,597)
Closing net carrying amount	109,377	76,916	9,544	45,908	7,726	249,471
At 31 December 2022						
Cost	168,487	113,701	42,469	77,043	42,296	443,996
Accumulated depreciation and impairment	(59,110)	(36,785)	(32,925)	(31,135)	(34,570)	(194,525)
Net carrying amount	109,377	76,916	9,544	45,908	7,726	249,471

As at 31 December 2022, certain motor vehicles and plant and machinery with net carrying amount of approximately HK\$16,798,000 (2021: HK\$10,778,000) was pledged as collateral for the other borrowings of the Group (note 28.1).

As at 31 December 2022, building with net carrying amount of approximately HK\$20,265,000 (2021: HK\$25,097,000) was pledged as collateral for the bank borrowings of the Group (note 28.1).



for the year ended 31 December 2022

### 15. INTANGIBLE ASSET

	Car dealership HK\$'000
At 1 January 2021	
Cost	23,760
Accumulated amortisation	(9,504)
Net carrying amount	14,256
Year ended 31 December 2021	
Opening net carrying amount	14,256
Amortisation	(2,412)
Exchange differences	386
Closing net carrying amount	12,230
At 31 December 2021	
Cost	24,460
Accumulated amortisation	(12,230)
Net carrying amount	12,230
Year ended 31 December 2022	
Opening net carrying amount	12,230
Amortisation	(2,322)
Exchange differences	(956)
Closing net carrying amount	8,952
At 31 December 2022	
Cost	22,380
Accumulated amortisation	(13,428)
Net carrying amount	8,952

The Group's identifiable intangible asset represents car dealership in the PRC, arising from the relationship with the automobile manufacturer, with an estimated useful lives of 10 years.

### 16. PREPAID EXPENSES

	2022 HK\$'000	2021 HK\$'000
Opening net carrying amount at 1 January Exchange differences	12,844 (521)	13,041 (197)
Closing net carrying amount at 31 December	12,323	12,844

As at 31 December 2022 and 2021, the carrying amount represents prepayments for lease of leasehold land located in Beijing using as certain motor vehicle showroom, service centres and related facilities.



for the year ended 31 December 2022

## 17. RIGHT-OF-USE ASSETS

	Properties HK\$'000	Leasehold land HK\$'000	Prepaid rental expenses HK\$'000	Motor vehicles HK\$'000	Total HK\$'000
At 1 January 2021 Cost	148,124	85,555	2,359	60,921	296,959
Accumulated depreciation and impairment	(21,540)	(5,513)	(926)	(27,165)	(55,144)
Net carrying amount	126,584	80,042	1,433	33,756	241,815
Year ended 31 December 2021					
Opening net book amount	126,584	80,042	1,433	33,756	241,815
Exchange differences	3,522	2,298	595	195	6,610
Additions	2,514	-	-	4,849	7,363
Depreciation	(12,298)	(2,904)	(481)	(12,864)	(28,547)
Disposal	-	-	-	(1,804)	(1,804)
Modification of lease	462				462
Closing net carrying amount	120,784	79,436	1,547	24,132	225,899
At 31 December 2021 Cost Accumulated depreciation and impairment	154,622 (33,838)	87,853 (8,417)	2,954	58,663	304,092 (78,193)
Net carrying amount	120,784	79,436	1,547	24,132	225,899
Year ended 31 December 2022					
Opening net book amount	120,784	79,436	1,547	24,132	225,899
Exchange differences	(9,676)	(6,617)	(642)	(363)	(17,298)
Additions	1,328	-	_	_	1,328
Depreciation	(11,508)	(2,790)	(456)	(10,553)	(25,307)
Disposal	_			(3,231)	(3,231)
Closing net carrying amount	100,928	70,029	449	9,985	181,391
At 31 December 2022 Cost Accumulated depreciation and	140,276	81,236	2,312	42,975	266,799
impairmentimpairment	(39,348)	(11,207)	(1,863)	(32,990)	(85,408)
Net carrying amount	100,928	70,029	449	9,985	181,391



for the year ended 31 December 2022

#### 17. RIGHT-OF-USE ASSETS (Continued)

As at 31 December 2022, certain motor vehicles with net carrying amount of approximately HK\$4,457,000 (2021: HK\$9,019,000) was pledged as collateral for the lease liabilities of the Group. Details of the lease contracts are set out in note 25.

As at 31 December 2022, leasehold land with net carrying amounts of approximately HK\$67,575,000 (2021: HK\$76,690,000) and HK\$2,454,000 (2021: HK\$2,746,000) were pledged as collateral for the bank borrowings of the Group (note 28.1) and Xiamen Zhong Bao, respectively.

#### 18. GOODWILL

	2022	2021
	HK\$'000	HK\$'000
Opening net carrying amount	6,902	6,705
Exchange adjustment	(587)	197
Closing net carrying amount	6,315	6,902

Determining whether goodwill is impaired requires an estimation of the recoverable amount of the respective CGU to which goodwill has been allocated. The recoverable amount of the CGU is determined based on the value in use calculation which requires the directors to estimate the future cash flows expected to be arised from the CGU and a suitable discount rate in order to calculate the present value.

The recoverable amount of the CGU to which goodwill is allocated, being the car dealership business conducted by a subsidiary, Quanzhou Fubao Automobiles Sales and Service Co., Ltd. ("QZ Fubao"), which was acquired in 2016. The recoverable amount of the CGU has been determined based on cash flow projections from formally approved budgets covering a three-year (2021: three-year) period. Cash flow beyond the three-year (2021: three-year) period are extrapolated using a growth rate of 2.0% (2021: 2.0%), which does not exceed the long-term growth rate for the automobile industry in the PRC. Discount rate is 17.0% (2021: 17.4%) which is pre-tax and reflect specific risks relating to the relevant CGU. Gross profit margin is 7.9% (2021: 7.9%) which has been determined with reference to actual performance during the period and the expected market development. The directors believe that any reasonably possible change in the key assumptions on which the recoverable amount is based would not cause the carrying amount of the CGU to exceed the aggregate recoverable amount.



for the year ended 31 December 2022

### 19. FINANCIAL ASSET AT FVOCI

	2022	2021
	HK\$'000	HK\$'000
Financial asset at FVOCI (non-recycling)		
Unlisted equity investment	8,218	13,418

The Group designated its unlisted equity investment as financial asset measured at FVOCI (non-recycling), as this investment is held for the strategic purpose.

The fair value of the Group's unlisted equity investment has been measured as described in note 37.

### 20. INVENTORIES

	2022	2021
	HK\$'000	HK\$'000
Motor vehicles	123,607	139,326
Auto parts and accessories	42,443	27,653
	166,050	166,979



for the year ended 31 December 2022

#### 21. TRADE RECEIVABLES

At the end of the reporting period, the ageing analysis of trade receivables, based on invoice date, is as follows:

	2022	2021
	HK\$'000	HK\$'000
0 – 90 days	123,227	90,264
91 – 180 days	12,447	16,753
181 – 365 days	2,011	14,827
Over 1 year	527	2,164
	138,212	124,008
Less: ECL allowance	(2,711)	(5,306)
	135,501	118,702

In addition to the advances to Zhong Bao Group as disclosed in note 22, the Group's trade receivables included trade debts of HK\$112,709,000 due from Zhong Bao Group as at 31 December 2022 (2021: HK\$101,309,000). During the year ended 31 December 2022, reversal of ECL allowance on trade receivable from Zhong Bao Group of HK\$2,124,000 was recognised (2021: HK\$266,000). Further details are disclosed in note 22.

The Group requires individual customers to pay cash for any service rendered and goods sold while it generally allows a credit period of 3 to 9 months to its major customers with long business relationship.

The movement in the ECL allowance of trade receivables is as follows:

	2022	2021
	HK\$'000	HK\$'000
Balance at the beginning of the year	5,306	5,572
Reversal of ECL allowance recognised	(2,595)	(266)
Balance at the end of the year	2,711	5,306

Details of the credit risk and provision of ECL allowance are set out in note 37.

Except for the collateral as stated in note 22, none of the Group's trade receivables are secured by collateral or other credit enhancements.



for the year ended 31 December 2022

#### 22. PREPAYMENTS, DEPOSITS AND OTHER RECEIVABLES

	2022	2021
	HK\$'000	HK\$'000
Advances to Zhong Bao Group (note)	638,179	724,552
Rebate receivables	75,182	69,496
Other receivables, prepayments and deposits paid		
- Prepayments for acquisition of inventories	29,521	114,136
- Others prepaid expenses	5,827	14,645
- Others	21,819	28,664
	770,528	951,493
Less: ECL allowance	(9,911)	(10,706)
	760,617	940,787

#### Note:

The Group has maintained long term business relationship with Xiamen Zhong Bao and its related companies (collectively, "Zhong Bao Group"). Pursuant to the technical and management service agreements entered into between the Group and Zhong Bao Group, the Group would provide technical expertise, management service and financial assistance to Zhong Bao Group including making advances for the operations of the distribution of locally manufactured BMW motor vehicles in the PRC by Zhong Bao Group. The technical service fee charged by the Group is based on agreed terms with reference to the monthly actual sales quantity of specified car model of Zhong Bao Group.

Other than as stated above, the Group sells motor vehicles, auto parts and provides motor vehicles services to the customers of Zhong Bao Group. Total receivables arising from the above transactions including advances made to Zhong Bao Group and trade receivables from Zhong Bao Group outstanding as at 31 December 2022 amounted to HK\$750,888,000 (2021: HK\$825,861,000) after netting off the trade and other payables balances due by the Group to Zhong Bao Group. The amount is interest-free and repayable on demand.



for the year ended 31 December 2022

#### 22. PREPAYMENTS, DEPOSITS AND OTHER RECEIVABLES (Continued)

Note: (Continued)

On 14 January 2022, the Group entered into an agreement ("Agreement") with Zhong Bao Group, pursuant to which Zhong Bao Group agreed to pledge their motor vehicles inventories to the Group together with a personal guarantee provided by Zhong Bao Group's shareholder until full settlement of all the outstanding amount due by Zhong Bao Group. As at 31 December 2022, the market value of the pledged motor vehicles inventories amounted to approximately HK\$380,396,000 (2021: HK\$555,589,000). The directors of the Company consider that the market value of the pledged motor vehicles inventories and personal guarantee provided by Zhong Bao Group's shareholder under the Agreement provide safeguard for the advances to the Zhong Bao Group. The collateral remains effective as long as there are outstanding balances due by Zhong Bao Group.

The Group assesses ECL under HKFRS 9 on trade receivables due from Zhong Bao Group based on provision matrix, the expected loss rates are based on the payment profile for sales in the past 3 years (2021: 3 years) as well as the corresponding historical credit losses during that period. The historical rates are adjusted to reflect current and forward-looking macroeconomic factors affecting Zhong Bao Group's ability to settle the amount outstanding. At the end of each reporting period, the historical default rates are updated and changes in the forward-looking estimates are analysed. In applying the forward-looking information, the Group has taken into account the possible impacts associated with the overall change in the economic environment arising from COVID-19. During the year ended 31 December 2022, reversal of ECL allowance on trade receivables due from Zhong Bao Group of HK\$2,124,000 was provided (2021: HK\$266,000).

By considering settlement record in the past and the collateral in place as mentioned above, the directors are of the opinion that the credit risk of advances due from Zhong Bao Group is low. During the year ended 31 December 2022, reversal of ECL allowance on other receivables of HK\$795,000 was recognised (2021: ECL allowance on other receivables of HK\$4,126,000 was provided).

The movement of gross balance of other receivables is as follows:

	Stage 1
	HK\$'000
Balance at 1 January 2021	634,442
Net changes on the gross amount	153,729
Balance at 31 December 2021 and 1 January 2022	788,171
Net changes on the gross amount	(29,085)
Balance at 31 December 2022	759,086



for the year ended 31 December 2022

#### 22. PREPAYMENTS, DEPOSITS AND OTHER RECEIVABLES (Continued)

The movement in the ECL allowance of other receivables is as follows:

	Stage 1
	HK\$'000
Balance at 1 January 2021	(6,580)
ECL allowance recognised during the year	(4,126)
Balance at 31 December 2021 and 1 January 2022	(10,706)
Reversal of ECL allowance recognised during the year	795
Balance at 31 December 2022	(9,911)

#### 23. CASH AND BANK BALANCES AND PLEDGED DEPOSITS

	2022	2021
	HK\$'000	HK\$'000
Cash and bank balances	80,695	102,804
Pledged deposits:		
Guarantee money in respect of security of suppliers	9,423	12,524
For bills facilities granted to the Group	39,855	66,964
For borrowings facilities granted to the Group (note 28.1)	65,331	55,578
	114,609	135,066
	195,304	237,870

Cash at banks earns interest at floating rates based on daily bank deposit rates. Pledged deposits are made for various periods of six months to one year (2021: six months to one year).

At the end of the reporting period, the cash and bank balances and pledged deposits of the Group denominated in Renminbi ("RMB") amounted to approximately HK\$184,969,000 (2021: HK\$232,700,000). RMB is not freely convertible into other currencies, however, under the PRC's Foreign Exchange Control Regulations and Administration of Settlement, Sale and Payment of Foreign Exchange Regulations, the Group is permitted to exchange RMB for other currencies through banks authorised to conduct foreign exchange business.



for the year ended 31 December 2022

### 24. TRADE AND BILLS PAYABLES

	2022	2021
	HK\$'000	HK\$'000
Trade payables	51,686	53,452
Bills payables	132,815	170,083
	184,501	223,535

The credit period of the Group is usually 3 to 6 months. The ageing analysis of trade and bills payables, based on invoice date and issuance date of bill, is as follows:

	2022	2021
	HK\$'000	HK\$'000
0 – 30 days	90,639	51,518
31 – 180 days	92,024	141,561
181 – 365 days	47	25,533
1 – 2 years	55	2,369
Over 2 years	1,736	2,554
	184,501	223,535

The carrying amounts of trade and bills payables as at 31 December 2022 and 2021 were considered to be a reasonable approximation of their fair values.



for the year ended 31 December 2022

### 25. LEASE LIABILITIES

The following table shows the remaining contractual maturities of the Group's lease liabilities:

	2022	2021
	HK\$'000	HK\$'000
Total minimum lease payments:		
Due within 1 year	17,102	20,473
Due within 2 to 5 years	56,055	62,935
Due more than 5 years	89,214	113,202
	162,371	196,610
Less: future lease liabilities finance charges	(41,039)	(52,473)
Present value of lease liabilities	121,332	144,137
Present value of minimum lease payments:		
Due within 1 year	10,612	12,782
Due within 2 to 5 years	34,997	37,843
Due more than 5 years	75,723	93,512
	121,332	144,137
Less: payment due within 1 year (presented under current liabilities)	(10,612)	(12,782)
Payment due after 1 year (presented under non-current liabilities)	110,720	131,355

As at 31 December 2022, lease liabilities amounting to HK\$2,670,000 (2021: HK\$6,248,000) are effectively secured by the related underlying assets (note 17) as the rights to the leased asset would be reverted to the lessor in the event of default by repayment by the Group.

During the year ended 31 December 2022, the total cash outflow for the leases are HK\$26,464,000 (2021: HK\$22,746,000).



for the year ended 31 December 2022

### 25. LEASE LIABILITIES (Continued)

#### Details of the lease activities

As at 31 December 2022, the Group has entered into leases for the items listed as follows:

Types of		Range of remaining		
right-of-use assets	Number of leases	lease term	Particulars	
Properties	7 leases (2021: 9 leases)	0.3-12 years (2021: 0.3-13 years)	Subject to monthly fixed rental payment	
Leasehold land	7 leases (2021: 7 leases)	2-41 years (2021: 2-42 years)	All lease payments were prepaid upon obtained the leasehold land certificate	
Motor vehicles	55 leases (2021: 94 leases)	1-4 years (2021: 1-4 years)	Subject to monthly fixed payment	

The Group considered that no extension option or termination option would be exercised at the lease commencement date.

#### 26. CONTRACT LIABILITIES

	2022 HK\$'000	2021 HK\$'000
Contract liabilities arising from deposits received from sales of motor		
vehicles	26,937	88,315
Contract liabilities arising from deposits received from servicing of		
motor vehicles and sales of auto parts	29,976	29,517
	56,913	117,832

Note: The significant decrease of contract liabilities as at 31 December 2022 is mainly due to the decrease in the deposits received as a result of less sales and servicing of motor vehicles and sales of auto parts during the reporting period.



for the year ended 31 December 2022

#### 26. CONTRACT LIABILITIES (Continued)

The contract liabilities represented part of the transaction price allocated to the performance obligations that are unsatisfied as of the end of the reporting period. The Group expects the transaction price allocated to the unsatisfied performance obligations will be recognised as revenue when the Group transfers good or service to the customers. For all contracts with an original expected duration of one year or less or are billed based on time incurred, as a practical expedient as permitted under HKFRS 15, the transaction price allocated to these unsatisfied contracts is not disclosed.

	2022	2021
	HK\$'000	HK\$'000
Contract liabilities as a result of recognising revenue during the year		
that was included in the contract liabilities at the beginning of the		
year	85,114	99,875

### 27. ACCRUALS AND OTHER PAYABLES

	2022	2021
	HK\$'000	HK\$'000
Accruals	12,406	13,007
Deposits received	3,672	6,202
Financial guarantee liabilities (note 36)	7,989	9,327
Other payables	24,503	27,403
Pension and other employee obligations	22	893
	48,592	56,832



for the year ended 31 December 2022

### 28. BORROWINGS

			T . 1 1			Total
	0 1	** 1	Total secured		** 1	guaranteed and
	Secured	Unsecured	and unsecured	Guaranteed	Unguaranteed	unguaranteed
	HK\$'000	HK\$'000	HK\$'000	HK\$'000	HK\$'000	HK\$'000
2022						
Non-current						
Other borrowings	2,378	_	2,378	2,378	_	2,378
other borrowings	2,370		2,370	2,370		2,370
Current						
Bank borrowings	281,095	120,077	401,172	308,406	92,766	401,172
Other borrowings	135,270	_	135,270	135,270	-	135,270
	416,365	120,077	536,442	443,676	92,766	536,442
	·	,		· · · · · · · · · · · · · · · · · · ·	,	· · · · · · · · · · · · · · · · · · ·
Total	418,743	120,077	538,820	446,054	92,766	538,820
						Total
			Total secured			guaranteed and
	Secured	Unsecured	and unsecured	Guaranteed	Unguaranteed	unguaranteed
	HK\$'000	HK\$'000	HK\$'000	HK\$'000	HK\$'000	HK\$'000
2021						
Non-current						
Other borrowings	4,815	_	4,815	4,815	_	4,815
Other borrowings	7,013		7,013	7,013		7,013
Current						
Current Bank borrowings	302,114	92,337	394,451	343,240	51,211	394,451
	302,114 174,702	92,337	394,451 174,702	343,240 174,702	51,211 -	
Bank borrowings		92,337			51,211 -	394,451 174,702
Bank borrowings		92,337			51,211 - 51,211	



for the year ended 31 December 2022

### 28. BORROWINGS (Continued)

#### 28.1 Bank and other borrowings

	2022	2021
	HK\$'000	HK\$'000
Analysed into:		
Bank and other borrowings		
Within one year	536,442	569,153
In the second year	2,378	4,815
	538,820	573,968

As at 31 December 2022 and 2021, certain of the Group's bank and other borrowings are secured/guaranteed by:

- (i) the Group's bank deposits amounting to HK\$65,331,000 (2021: HK\$55,578,000) (note 23);
- (ii) certain of the Group's right-of-use assets with net carrying amount of approximately HK\$67,575,000 (2021: HK\$76,690,000) (note 17);
- (iii) certain of the Group's buildings with net carrying amount of approximately HK\$20,265,000 (2021: HK\$25,097,000) (note 14);
- (iv) certain assets of Zhong Bao Group;
- (v) properties owned by a related company of a substantial shareholder of the Company;
- (vi) certain of the Group's motor vehicles and plant and machinery with net carrying amount of approximately HK\$16,798,000 (2021: HK\$10,778,000) (note 14);
- (vii) guarantee provided by certain group companies of Zhong Bao Group;
- (viii) personal guarantee provided by Loh Nee Peng, a substantial shareholder of the Company (note 35(c)); and
- (ix) personal guarantee provided by Zhong Bao Group's shareholder.

At 31 December 2022 and 2021, no bank and other borrowings containing a repayment on demand clause with repayment dates over 1 year.



for the year ended 31 December 2022

### 28. BORROWINGS (Continued)

#### 28.2 Other information about the borrowings

Effective interest rate (%) per annum

	Original	2022		2021	
	currency	Fixed	Floating	Fixed	Floating
Bank borrowings	RMB	4.10%-6.91%	_	4.35%-6.80%	_
Bank borrowings	USD	_	5.42%-7.50%	_	2.50%-3.25%
Other borrowings	RMB	7.57%-8.50%	_	4.00%-8.50%	_

#### 29. ADVANCE FROM A DIRECTOR

As at 31 December 2021, the advance from a director was unsecured, interest-free and repayable on demand.



for the year ended 31 December 2022

#### 30. DEFERRED TAX

The following are the major deferred tax balances recognised and movements thereon during the current and prior years:

#### Deferred tax liabilities

The movement on the deferred tax liabilities is as follows:

	Fair value		Withholding tax		
	adjustments		on undistributed		
	on business	Accelerated tax	profits of PRC		
	combination	depreciation	subsidiaries	Total	
	HK\$'000	HK\$'000	HK\$'000	HK\$'000	
At 1 January 2021	9,264	5,707	1,578	16,549	
Credit to profit or loss (note 11)	(834)	(771)	_	(1,605)	
Exchange difference	261	_	46	307	
At 31 December 2021 and 1 January					
2022	8,691	4,936	1,624	15,251	
Credit to profit or loss (note 11)	(803)	(919)	_	(1,722)	
Exchange difference	(711)	_	(137)	(848)	
At 31 December 2022	7,177	4,017	1,487	12,681	

Deferred tax liabilities of HK\$23,252,000 (2021: HK\$19,713,000) have not been established for the withholding tax that would be payable on the certain of the unremitted earnings the Group's subsidiaries established in the PRC. In the opinion of the directors, the Company controls the dividend policy of these subsidiaries and it is not probable that the temporary difference will be reversed in the foreseeable future. Such unremitted earnings for interests in subsidiaries totalled HK\$465,043,000 (2021: HK\$394,251,000).

At 31 December 2022, the Group had unused tax losses of approximately HK\$158,425,000 (2021: HK\$148,976,000) available to offset against future profits of which approximately HK\$89,891,000 (2021: HK\$89,854,000) will expire at various dates up to 2027 (2021: 2026). No deferred tax assets had been recognised in respect of such tax losses due to unpredictability of future profit streams.



for the year ended 31 December 2022

#### 31. SHARE CAPITAL

	2022		2021		
	Number of shares		Number of shares		
	'000	HK\$'000	'000	HK\$'000	
Authorised:					
Ordinary shares of					
HK\$0.1 each	2,000,000	200,000	2,000,000	200,000	
Issued and fully paid:					
Ordinary shares of					
HK\$0.1 each at					
beginning and end of					
year	476,300	47,630	476,300	47,630	

#### 32. RESERVES

- (a) The amounts of the Group's reserves and the movements therein for the current and prior years are presented in the consolidated statement of changes in equity.
- (b) The amounts of the Company's reserves and the movements therein for the current and prior years are presented as follows:

		Com	pany	
	Share premium	Capital reserve	Accumulated losses	Total
	HK\$'000	HK\$'000	HK\$'000	HK\$'000
At 1 January 2021	29,522	2,854	(67,677)	(35,301)
Loss for the year	_	_	(7,577)	(7,577)
At 31 December 2021 and				
1 January 2022	29,522	2,854	(75,254)	(42,878)
Profit for the year	_	_	707	707
At 31 December 2022	29,522	2,854	(74,547)	(42,171)

#### Share premium

The share premium account represents the premium arising from the issue of shares, net of placing expenses.

In accordance with the Companies Law (Revised) of the Cayman Islands, the share premium is distributable to the shareholders of the Company provided that immediately following the date on which the dividend is proposed to be distributed, the Company will be in a position to pay off its debts as they fall due in the ordinary course of business.



for the year ended 31 December 2022

#### 32. RESERVES (Continued)

#### Capital reserve

The capital reserve of the Company represents the difference between the then combined net asset value of the subsidiaries acquired pursuant to the group reorganisation over the nominal value of the shares of the Company issued in exchange therefore.

The capital reserve of the Group represents the difference between the nominal value of the share capital of the subsidiaries acquired pursuant to the group reorganisation over the nominal value of the shares of the Company issued in exchange therefore.

#### Statutory reserve

According to the relevant PRC laws, the subsidiaries are required to transfer at least 10% of its net profit after tax, as determined under the PRC accounting regulation, to a statutory reserve until the reserve balance reaches 50% of the subsidiaries' registered capital. The transfer of this reserve must be made before the distribution of dividend to the subsidiaries' equity owners. The statutory reserve is non-distributable other than upon the liquidation of the subsidiaries.

#### Other reserve

The other reserve represents the difference between the consideration paid for the acquisition of the additional interests from non-controlling interests of a subsidiary of the Group and the amount of non-controlling interests acquired.

#### Translation reserve

The translation reserve has been set up and is dealt with in accordance with the accounting policy for foreign currencies as stated in note 4.3.

#### 33. TRANSACTIONS WITH ZHONG BAO GROUP

Save for those disclosed as set out in notes 17, 21, 22, 28, and 36, the Group generated income from sales of motor vehicles, car servicing and sale of auto parts of HK\$158,145,000 (2021: HK\$142,916,000), earned technical service fee income of HK\$10,010,000 (2021: HK\$10,222,000) and generated operating lease income of HK\$153,000 (2021: HK\$159,000) from Zhong Bao Group during the year ended 31 December 2022.

The Group purchased motor vehicles and auto parts and car servicing of HK\$86,570,000 (2021: HK\$87,820,000) from Zhong Bao Group and was charged rental of HK\$4,645,000 (2021: HK\$4,808,000) by Zhong Bao Group during the year ended 31 December 2022.

In the opinion of the directors of the Company, all of the above transactions were entered into in the ordinary course of the Group's business.



for the year ended 31 December 2022

#### 34. COMMITMENTS

#### 34.1 Lease commitments as lessee

At the end of the reporting period, the lease commitments for short-term leases and low-value assets are as follows:

	2022	2021
	HK\$'000	HK\$'000
Within one year	27	33
After one year but within five years	_	10
	27	43

#### 34.2 Capital commitments

	2022	2021
	HK\$'000	HK\$'000
Contracted but not provided for property, plant and equipment	_	31,593

#### 35. RELATED PARTY TRANSACTIONS

- (a) The terms and conditions of advance from a director are disclosed in note 29.
- (b) The compensations of key management personnel for the year are set out in note 13.3.
- (c) As stated in note 28.1, as at 31 December 2022, bank and other borrowings of approximately HK\$428,861,000 (2021: HK\$398,216,000) were guaranteed by Loh Nee Peng, a substantial shareholder of the Company.

#### 36. CONTINGENT LIABILITIES

At the end of the reporting period, the Group has given guarantees as follows:

	2022	2021
	HK\$'000	HK\$'000
Guarantees for banking facilities provided to Zhong Bao Group	158,450	173,177

As stated in note 27, the Group has recognised financial guarantee liabilities in respect of guarantees provided to Zhong Bao Group amounted to HK\$7,989,000 (2021: HK\$9,327,000) as at 31 December 2022.



for the year ended 31 December 2022

### 37. FINANCIAL RISK MANAGEMENT OBJECTIVES AND POLICIES

The Group is exposed to a variety of financial risks through its use of financial instruments and specifically to credit risk, liquidity risk, foreign exchange risk and interest rate risk, which result from both its operating and investing activities. The Group's risk management is coordinated at its headquarters, in close co-operation with the board of directors, and focuses on actively securing the Group's short to medium term cash flows by minimising the exposure to financial markets.

The Group does not engage in the trading of financial assets for speculative purposes nor does it write options. The most significant financial risks to which the Group is exposed to are described below.

#### Summary of financial assets and liabilities by category

The carrying amounts of the Group's financial assets and liabilities as recognised at 31 December 2022 and 2021 are categorised as follows:

	2022	2021
	HK\$'000	HK\$'000
Financial assets		
Financial assets at amortised cost:		
Trade receivables	135,501	118,702
Other receivables	749,175	777,465
Pledged deposits	114,609	135,066
Cash and bank balances	80,695	102,804
Financial asset at FVOCI (non-recycling):		
Unlisted equity investment	8,218	13,418
		,
	1,088,198	1,147,455
Financial liabilities		
Financial liabilities at amortised cost:		
Trade payables	51,686	53,452
Lease liabilities	121,332	144,137
Accruals and other payables	37,570	39,206
Bills payables	132,815	170,083
Borrowings	538,820	573,968
Advance from a director	-	2,750
	882,223	983,596



for the year ended 31 December 2022

# 37. FINANCIAL RISK MANAGEMENT OBJECTIVES AND POLICIES (Continued)

#### Credit risk

Credit risk refers to the risk the debtors will default on their obligations to repay the amounts due to the Group, resulting in a loss to the Group. The Group has adopted procedures in granting credit terms to customers and in monitoring its credit risk. The Group's credit risk exposures also extend to financial guarantees provided to Zhong Bao Group as disclosed in note 36.

As disclosed in note 22, the Group made advances to a key business partner, Zhong Bao Group. To reduce credit risk exposure arising from Zhong Bao Group, the Group has been actively monitoring the financial position of Zhong Bao Group and the status of its repayments. In addition, collaterals have been requested from Zhong Bao Group. The Group has adopted a no-business policy with customers lacking an appropriate credit history where credit records are unavailable.

#### (i) Trade receivables

As set out in note 4.8, the Group assesses ECL under HKFRS 9 on trade receivables based on provision matrix, the expected loss rates are based on the payment profile for sales in the past 3 years (2021: 3 years) as well as the corresponding historical credit losses during that period. The historical rates are adjusted to reflect current and forward-looking macroeconomic factors affecting the customer's ability to settle the amount outstanding. At the end of each reporting period, the historical default rates are updated and changes in the forward-looking estimates are analysed. In applying the forward-looking information, the Group has taken into account the possible impacts associated with the overall change in the economic environment arising from COVID-19.

Trade receivables are written off (i.e. derecognised) when there is no reasonable expectation of recovery. Failure to make payments within credit terms and failure to engage with the Group on alternative payment arrangement amongst other is considered as indicators of no reasonable expectation of recovery.

The Group's concentration of credit risk by geographical locations is mainly in China (Mainland), which accounted for 98% (2021: 99%) of the total receivables as at 31 December 2022.

On the above basis, the ECL for trade receivables as at 31 December 2022 and 2021 was determined as follows:

		1-90	91-180	Over 180	
	Current	days past due	days past due	days past due	Total
	HK\$'000	HK\$'000	HK\$'000	HK\$'000	HK\$'000
31 December 2022					
ECL rate	0.4%	23.6%	62.0%	100%	
Gross carrying amount - trade					
receivables	134,115	1,559	2,011	527	138,212
Lifetime ECL	568	369	1,247	527	2,711



for the year ended 31 December 2022

#### 37. FINANCIAL RISK MANAGEMENT OBJECTIVES AND POLICIES (Continued)

Credit risk (Continued)

#### (i) Trade receivables (Continued)

		1-90	91-180	Over 180	
	Current	days past due	days past due	days past due	Total
	HK\$'000	HK\$'000	HK\$'000	HK\$'000	HK\$'000
31 December 2021					
ECL rate	1.6%	33.4%	60.4%	100%	
Gross carrying amount - trade					
receivables	119,496	892	1,456	2,164	124,008
Lifetime ECL	1,964	298	880	2,164	5,306

#### (ii) Other financial assets at amortised cost

Other financial assets at amortised cost include deposits and other receivables, pledged deposits and cash and bank balances. In order to minimise the credit risk of deposits and other receivables, the management would make periodic collective and individual assessment on the recoverability of deposits and other receivables based on historical settlement records and past experience and current external information and adjusted to reflect probability-weighted forward-looking information, including the default rate where the relevant debtors operates. Other monitoring procedures are in place to ensure that follow-up action is taken to recover overdue debts.

Besides, the management is of opinion that there is no significant increase in credit risk on these deposits and other receivables since initial recognition as the risk of default is low after considering the factors as set out in note 4.8 and, thus, ECL recognised is based on 12-month ECL. Details of the ECL allowance of other receivables are disclosed in note 22.

The credit risks on pledged deposits and cash and bank balances are considered to be insignificant because the counterparties are banks/financial institutions with high credit ratings assigned by international credit-rating agencies.



for the year ended 31 December 2022

# 37. FINANCIAL RISK MANAGEMENT OBJECTIVES AND POLICIES (Continued) Liquidity risk

Liquidity risk refers to the risk in which the Group is unable to meet its short-term obligations. The Group manages its liquidity needs by carefully monitoring scheduled debt servicing payments for short-term and long-term financial liabilities as well as cash-outflows due in day-to-day operation, and maintaining adequate reserves and banking facilities.

Liquidity needs are monitored on a day-to-day basis. Long-term liquidity needs are monitored by forecast and actual cash flows and matching the maturity profiles of financial assets and liabilities. The Group's operations are financed mainly through internal resources, bank and other borrowings and lease liabilities.

	Carrying amount HK\$'000	Total contractual undiscounted cash flows HK\$'000	Within one year or on demand HK\$'000	More than one year but less than five years HK\$'000	More than five years HK\$'000
At 31 December 2022					
Trade payables	51,686	51,686	51,686		
Lease liabilities	121,332	162,371	17,102	56,055	89,214
Accruals and other payables	37,570	37,570	37,570	50,033	02,214
Bills payables	132,815	132,815	132,815	_	_
Borrowings (note)	538,820	547,641	545,230	2,411	_
3 ( 33)					
Total	882,223	932,083	784,403	58,466	89,214
Financial guarantees issued:					
Maximum amount guaranteed	7,989	158,450	158,450		_
At 31 December 2021					
Trade payables	53,452	53,452	53,452	_	_
Lease liabilities	144,137	196,610	20,473	62,935	113,202
Accruals and other payables	39,206	39,206	39,206	_	_
Bills payables	170,083	170,083	170,083	_	_
Borrowings (note)	573,968	586,621	581,638	4,983	_
Advance from a director	2,750	2,750	2,750		
Total	983,596	1,048,722	867,602	67,918	113,202
Financial guarantees issued:  Maximum amount guaranteed	9,327	173,177	173,177		

Note: As at 31 December 2022 and 2021, there was no bank and other borrowings containing a repayment on demand clause.



for the year ended 31 December 2022

### 37. FINANCIAL RISK MANAGEMENT OBJECTIVES AND POLICIES (Continued)

#### Foreign exchange risk

The Group is exposed to foreign exchange risk arising from various currency exposures, primarily with respect to United States dollars ("US\$") and Euro ("EUR"). Foreign exchange risk arises from commercial transactions and recognised assets and liabilities. As HK\$ is pegged to US\$, the foreign exchange exposure of US\$ is considered minimal.

The Group is exposed to currency risks primarily through interest-bearing borrowings and bank balances that are denominated in a foreign currency, i.e. a currency other than the functional currency of the operations to which the transactions relate. The foreign currencies giving rise to this risk are primarily US\$ and EUR. The Group currently does not have a foreign currency hedging policy.

The following table illustrates the sensitivity of the net results for the year with regards to the Group's financial assets and financial liabilities at the end of the reporting period and the reasonable possible changes in the foreign exchange rates in the next 12 months to which the Group has significant exposure at the end of the reporting period, based on the assumption that other variables are held constant.

The carrying amounts of the Group's foreign currency denominated monetary assets and monetary liabilities as at 31 December 2022 and 2021 are as follows:

	Denominated in US\$ HK\$'000	Denominated in EUR HK\$'000
2022		
Monetary assets  Cash and bank balances	1,395	65
Total monetary assets	1,395	65
Monetary liabilities	,,,,,	
Borrowings	(91,320)	
Total monetary liabilities	(91,320)	
Net monetary (liabilities)/assets	(89,925)	65
Foreign currency strengthen/(weaken) by:	1%/(1%)	7%/(7%)
(Decrease)/Increase in profit after tax and retained profits	(899)/899	5/(5)



for the year ended 31 December 2022

### 37. FINANCIAL RISK MANAGEMENT OBJECTIVES AND POLICIES (Continued)

Foreign exchange risk (Continued)

	Denominated	Denominated
	in US\$	in EUR
	HK\$'000	HK\$'000
2021		
Monetary assets		
Deposits and other receivables	_	2,159
Cash and bank balances	2,821	70
Total monetary assets	2,821	2,229
Monetary liabilities		
Borrowings	(93,205)	
Total monetary liabilities	(93,205)	_
Net monetary (liabilities)/assets	(90,384)	2,229
Foreign currency strengthen/(weaken) by:	1%/(1%)	7%/(7%)
(Decrease)/Increase in profit after tax and retained profits	(904)/904	156/(156)

#### Interest rate risk

Interest rate risk relates to the risk that the fair value or cash flows of a financial instrument will fluctuate because of changes in market interest rates.

The Group's exposure to the risk of changes in market interest rates relates primarily to the Group's short-term bank deposits, certain variable-rate bank borrowings and lease liabilities. The interest rates and terms of repayment of the Group's borrowings are disclosed in note 28 to the consolidated financial statements. The Group's policy is to obtain the most favourable interest rates available for its borrowings. Management monitors interest rate exposure and will consider hedging significant interest rate exposure should the need arise. The exposure to interest rate risk for the Group's short-term bank deposits is considered immaterial.

As at 31 December 2022, if interest rates had been 100 basis point higher/lower and all other variables were held constant, the Group's profit after tax and retained profits for the year would be decreased/increased by HK\$725,000 (2021: HK\$739,000). This is mainly attributable to the Group's exposure to interest rates on its variable-rate borrowings.



for the year ended 31 December 2022

#### 37. FINANCIAL RISK MANAGEMENT OBJECTIVES AND POLICIES (Continued)

#### Fair values measurement

The directors consider that the carrying amount of each class of the financial assets and financial liabilities approximate to their fair values.

Financial assets and liabilities measured at fair value in the consolidated statement of financial position are grouped into three levels of a fair value hierarchy. The three levels are defined based on the observability and significance of inputs to the measurements, as follows:

- Level 1: quoted prices (unadjusted) in active markets for identical assets and liabilities.
- Level 2: inputs other than quoted prices included within Level 1 that are observable for the asset or liability, either directly or indirectly and not using significant unobservable inputs.
- Level 3: significant unobservable inputs for the asset or liability.

The level in the fair value hierarchy within which the financial asset or liability is categorised in its entirety is based on the lowest level of input that is significant to the fair value measurement.

	Level 3 HK\$'000
At 31 December 2022	
Asset	
Financial asset at FVOCI (non-recycling)	8,218
At 31 December 2021	
Asset	
Financial asset at FVOCI (non-recycling)	13 418

If one or more of the significant inputs is not based on observable market data, the instrument is included in Level 3. This is the case for the Group's unlisted equity investment.



for the year ended 31 December 2022

### 37. FINANCIAL RISK MANAGEMENT OBJECTIVES AND POLICIES (Continued)

Fair values measurement (Continued)

Details of the particulars of the financial asset at FVOCI (non-recycling) are as follows:

			Percentage of equity	
	Place of establishment	Particulars of	interest directly held	
Name of financial asset	and operation	registered capital	by the Group	Principal activities
廈門歐利行汽車銷售服	PRC	RMB80,000,000	9%	Sales of high-end
務有限公司 (Xiamen			(2021: 9%)	motor vehicles and
EURO Automobiles				provision of repair
Sales and Service Co.,				and maintenance
Ltd.)				services of high-end
				automobiles

The fair value of financial asset at FVOCI (non-recycling) is determined using discounted cash flow method which requires the directors to estimate the future cash flows expected to arise from the financial asset and a suitable discount rate in order to calculate the present value.

#### Fair value measurement using significant unobservable inputs (Level 3)

The reconciliation of the carrying amount of the Group's financial instrument classified within Level 3 of the fair value hierarchy is as follows:

	Unlisted equity
	investment
	(Level 3)
	HK\$'000
At 1 January 2021	11,056
Fair value gain recognised in other comprehensive income	2,008
Translation adjustment	354
At 31 December 2021 and 1 January 2022	13,418
Fair value loss recognised in other comprehensive income	(4,212)
Translation adjustment	(988)
At 31 December 2022	8.218



for the year ended 31 December 2022

### 37. FINANCIAL RISK MANAGEMENT OBJECTIVES AND POLICIES (Continued)

Fair values measurement (Continued)

Fair value measurement using significant unobservable inputs (Level 3) (Continued)

Valuation processes

Information about Level 3 fair value measurements as at 31 December 2022

The fair value of unlisted equity investment as at 31 December 2022 was determined by an independent qualified valuer based on discounted cash flow. The directors reviewed the valuation performed by the independent valuer for financial reporting purposes:

- Discount rates of 14.6% (2021: 15.3%) for financial assets were determined using a capital asset pricing
  model to calculate a pre-tax rate that reflected current market assessments of the time value of money and
  the risk specific to the asset.
- A discount for lack of marketability (DLOM) of 15.7% (2021: 15.8%) is adopted by reference to "2022 Stout Restricted Stock Study Companion Guide" published by Stout Risius Ross, LLC., as its ownership interest is not readily marketable compared to similar interest in public companies.
- Terminal growth rate of 2.0% (2021: 2.0%) were estimated by reference to the publicly available market benchmark of China's average inflation rate.

There have been no transfers into or out of Level 3 during the year ended 31 December 2022 and 2021.



for the year ended 31 December 2022

#### 38. CAPITAL MANAGEMENT POLICIES AND PROCEDURES

#### Capital management

The Group's objectives when managing capital are to safeguard its ability to continue as a going concern in order to provide an adequate return to shareholders.

The Group manages its capital structure and makes adjustments to it, in light of changes in economic conditions. To maintain or adjust the capital structure, the Group may adjust the dividend payment to shareholders, return capital to shareholders or issue new shares. No changes were made in the objectives, policies or processes during the current and previous years.

The Group monitors capital on the basis of the gearing ratio. This ratio is calculated as net debt divided by total capital. Net debt is calculated as total borrowings (including bills payables, lease liabilities and borrowings as shown in the consolidated statement of financial position) less cash and bank balances. Total capital is calculated as equity as shown in the consolidated statement of financial position, plus net debt.

The gearing ratios at 31 December 2022 and 2021 were as follows:

	2022	2021
	HK\$'000	HK\$'000
Total borrowings	792,967	888,188
Less: Cash and bank balances	(80,695)	(102,804)
Net debt	712,272	785,384
Total equity	769,988	815,812
Total capital	1,482,260	1,601,196
Gearing ratio	48%	49%



for the year ended 31 December 2022

#### 39. SHARE OPTION SCHEME

Pursuant to an ordinary resolution passed at the extraordinary general meeting of the Company held on 10 October 2014, the Company adopted a share option scheme (the "Share Option Scheme") to provide incentives to participants for their contribution to the Group and to enable the Group to recruit and retain high-calibre employees and attract human resources that are valuable to the Group.

All directors (including executive directors, non-executive directors and independent non-executive directors), full-time employees and any other person who, in the sole discretion of the Board, including any advisors, consultants, business partners, joint venture business partners, promoters, service providers of any member of the Group have contributed or will contribute to the Group are eligible to participate in the Share Option Scheme. Each grant of options to any director of the Company, the chief executive officer or substantial shareholder of the Company must first be approved by the independent non-executive directors of the Company.

The Share Option Scheme shall be valid and effective for a period of 10 years commencing from the adoption date, after which period no further options will be granted but the provisions of the Share Option Scheme shall remain in full force and effect in all other respects.

Subject to the terms of the Share Option Scheme and the GEM Listing Rules, the board shall be entitled at any time and from time to time within the period of 10 years after the adoption date to offer to grant to any participant as the board may in its absolute discretion select, and subject to such conditions as the board may think fit, an option to subscribe for such number of shares as the board may determine at the subscription price.



for the year ended 31 December 2022

#### 39. SHARE OPTION SCHEME (Continued)

An offer shall be made to a participant by letter in such form as the board may from time to time determine requiring the participant to undertake to hold the option on the terms on which it is to be granted and to be bound by the provisions of the Share Option Scheme and shall remain open for acceptance by the participant concerned for a period of 28 days from the date on which the option was offered, provided that no such offer shall be open for acceptance after the expiry of the option period or termination of the Share Option Scheme or after the participant for whom the offer is made has ceased to be a participant.

An option shall be deemed to have been granted and accepted when the duplicate letter comprising acceptance of the option duly signed by the grantee with the number of shares in respect of which the offer is accepted clearly stated therein, together with a remittance in favour of the Company of HK\$1 by way of consideration for the grant thereof is received by the Company.

The subscription price in respect of any particular option shall be such price as determined by the board in its absolute discretion at the time of the grant of the relevant option but in any case the subscription price shall not be less than the higher of (i) the closing price of the shares as stated in the daily quotations sheets issued by the Stock Exchange on the date of grant which must be a business day; (ii) the average closing price of the shares as stated in the daily quotations sheets issued by the Stock Exchange for the five business days immediately preceding the date of grant; or (iii) the nominal value of a share.

The maximum number of shares in respect of which options may be granted under the Share Option Scheme where applicable and any other share option scheme of the Company may not exceed 10% of issued share capital of the Company, or may not exceed a maximum of 30%, should the shareholders renew the 10% limit, from time to time which have been duly allotted and issued. The maximum number of shares issuable under share options to each eligible participant in the Share Option Scheme and where applicable within any 12-month period is limited to 1% of the shares of the Company in issue at any time. Any further grant of share options in excess of this limit is subject to shareholders' approval in a general meeting.

No share option has been granted, exercised, lapsed or cancelled under the Share Option Scheme during the current year or in prior year.



for the year ended 31 December 2022

### 40. STATEMENT OF FINANCIAL POSITION OF THE COMPANY

	2022 HK\$'000	2021 HK\$'000
ASSETS AND LIABILITIES		
Non-current asset		
Interests in subsidiaries	80,978	80,978
Current assets Other receivables	210	22.5
Amounts due from subsidiaries	210 36,898	325 35,294
Cash and bank balances	1,515	2,738
Cash and bank balances	1,313	2,/38
	38,623	38,357
	00,020	20,007
Current liabilities		
Accruals and other payables	1,160	1,300
Amount due to subsidiaries	66,206	66,807
Bank borrowings	46,776	46,476
	114,142	114,583
Net current liabilities	(75,519)	(76,226)
Net assets	5,459	4,752
EQUITY		
24011		
Share capital	47,630	47,630
Reserves (note 32(b))	(42,171)	(42,878)
Total equity	5,459	4,752

Approved and authorised for issue by the board of directors on 23 March 2023.

Yuen Kin Pheng
Director

Choy Choong Yew
Director



for the year ended 31 December 2022

### 41. PARTICULARS OF SUBSIDIARIES

Details of the principal subsidiaries at 31 December 2022 and 2021 are as follows:

Name of subsidiary	Place of incorporation/ registration and operations	Particulars of issued and paid-in capital	Percentage capital he		Principal activities	
		una para in capital	Directly	Indirectly		
German Automobiles Pte Ltd. <sup>3</sup>	Singapore	7,876,996 shares of Singapore dollars 1 each	100%	-	Investment holding	
German Automobiles Limited ("GAL") <sup>3</sup>	Hong Kong Special Administrative Region	20,000 ordinary shares of HK\$20,000	100%	-	Trading of motor vehicles, provision of car rental services and investment holding	
Xiamen BMW Automobiles Service Co., Ltd. <sup>1</sup>	PRC	Registered capital of US\$11,200,000	-	100%	Provision of repair and maintenance services of high- end automobiles	
Fujian Xingbao Automobiles Sales and Service Co., Ltd. <sup>1</sup>	PRC	Registered capital of US\$5,100,000	-	100%	Provision of repair and maintenance services of high- end automobiles	
RUF Automobiles Ltd. <sup>3</sup>	Hong Kong Special Administrative Region	20,000 shares of HK\$20,000	-	100%	Investment holding	
RUF China Automobiles Trading Ltd. <sup>1</sup>	PRC	Registered capital of US\$7,600,000	-	100%	Inactive	
Fuzhou Euro <sup>2</sup>	PRC	Registered capital of RMB70,000,000	-	100%	Automobile dealership, exhibitions of high-end motor vehicles, provision of auto parts and after-sales services	
QZ Fubao <sup>2</sup>	PRC	Registered capital of RMB50,000,000	-	100%	Automobile dealership, exhibitions of high-end motor vehicles, provision of auto parts and after-sales services	



for the year ended 31 December 2022

#### 41. PARTICULARS OF SUBSIDIARIES (Continued)

Name of subsidiary	Place of incorporation/ registration and Particulars of issued operations and paid-in capital		Percentage of issued capital held by the Company		Principal activities	
			Directly	Indirectly		
Longyan Zhongbao Automobiles Co., Ltd. <sup>2</sup>	PRC	Registered capital of RMB30,000,000	-	100%	Automobile dealership, exhibitions of high-end motor vehicles, provision of auto parts and after-sales services	
Fujian Xingdebao Automobiles Sales and Service Co., Ltd. <sup>2</sup>	PRC	Registered capital of RMB40,000,000	-	100%	Automobile dealership, exhibitions of high-end motor vehicles, provision of auto parts and after-sales services	
Shanghai Qianyou Trading Co., Ltd. ("Qianyou") <sup>2&amp;4</sup>	PRC	Registered capital of US\$1,000,000	-	100%	Trading of auto accessories	

- 1 Registered as a wholly foreign-owned enterprise under the PRC law
- 2 Registered as a limited liability company under the PRC law
- 3 Incorporated as a limited liability company under local jurisdiction
- As at 31 December 2022 and 2021, GAL subscribed for US\$1,000,000 registered capital of Qianyou, representing 100% of its total registered capital.

In accordance with PRC corporation laws, the subscriber has to pay the amounts of subscribed capital in prescribed schedule or when those amounts fall due. The subscriber is liable to any liabilities of the underlying entity up to the respective amounts subscribed. As at 31 December 2022 and 2021, the registered capital of Qianyou has not been paid up in full.

The English name of certain companies referred herein represent management's best effort at translating the Chinese names of these companies as no English name has been registered.

The above table lists the subsidiaries of the Company which in the opinion of the directors, principally affected the results for the year or formed a substantial portion of the net assets of the Group. To give details of other subsidiaries would, in the opinion of the directors, result in particulars of excessive length.

None of the above subsidiaries had any debt securities in issue at the end of the reporting period.



for the year ended 31 December 2022

#### 42. NOTES TO THE CONSOLIDATED STATEMENT OF CASH FLOWS

#### 42.1 Major non-cash transactions

In addition to the transactions/information disclosed elsewhere in these consolidated financial statements, during the year ended 31 December 2022, the Group entered into lease arrangements in respect of the acquisition of right-of-use assets with a total capital value at the inception of the leases of HK\$1,328,000 (2021: HK\$7,825,000).

#### 42.2 Reconciliation of liabilities arising from financing activities

The table below set out the reconciliation of liabilities arising from financing activities for the years ended 31 December 2022 and 2021.

Advance

	Advance			
	from		Lease	
	a director	Borrowings	liabilities	Total
	HK\$'000	HK\$'000	HK\$'000	HK\$'000
	(note 29)	(note 28)	(note 25)	
At 1 January 2021	2,140	515,160	148,201	665,501
Cash flows:				
- Inflow from financing activities	539	1,336,800	_	1,337,339
- Outflow from financing activities	_	(1,292,945)	_	(1,292,945
- Capital element of lease rentals paid	_	_	(14,666)	(14,666
- Interest element of lease rentals paid	_	_	(8,080)	(8,080
Non-cash transactions:				
- Acquisition and lease modification of right-of-use				
assets	_	_	7,825	7,825
- Interest expenses on lease liabilities	_	_	8,080	8,080
Exchange differences	71	14,953	2,777	17,801
At 31 December 2021 and 1 January 2022	2,750	573,968	144,137	720,855
Cash flows:				
- Inflow from financing activities	_	1,045,802	_	1,045,802
- Outflow from financing activities	_	(989,667)	_	(989,667
- Capital element of lease rentals paid	_	_	(19,087)	(19,087
- Interest element of lease rentals paid	_	_	(7,377)	(7,377
Non-cash transactions:				
- Acquisition of right-of-use assets	_	_	1,328	1,328
- Interest expenses on lease liabilities	_	_	7,377	7,377
- Amount reallocated to other payables				
due to director's resignation	(2,750)	_	_	(2,750
Exchange differences	_	(91,823)	(5,046)	(96,869
At 31 December 2022	_	538,280	121,332	659,612

#### 43. EVENTS AFTER THE REPORTING PERIOD

The Group had no material events for disclosure subsequent to 31 December 2022 and up to the date of approval of these consolidated financial statements.



# Financial Summary

# **RESULTS**

	2022	2021	2020	2019	2018
	HK\$'000	HK\$'000	HK\$'000	HK\$'000	HK\$'000
D.	2 2 (2 200	2.500.070	2 264 206	2 225 222	2 225 005
Revenue	2,362,390	2,588,968	2,264,306	2,235,333	2,225,095
Other income	59,891	50,736	45,323	44,232	42,399
Cost of inventories	(2,080,579)	(2,227,813)	(1,958,595)	(1,901,767)	(1,900,968)
Employee benefits expenses	(135,364)	(132,365)	(105,709)	(130,666)	(143,300)
Depreciation and amortisation	(59,226)	(61,062)	(59,625)	(61,891)	(50,838)
Lease charges	(5,493)	(6,075)	(4,795)	(6,792)	(16,682)
Exchange differences, net	(4,018)	(1,518)	896	(1,262)	(309)
Reversal/(Provision) of ECL					
allowance on trade and					
other receivables, net	3,390	(3,860)	(8,367)	(3,300)	-
Other expenses	(69,494)	(82,013)	(59,373)	(79,345)	(78,009)
Profit from operations	71,497	124,998	114,061	94,542	77,388
Finance costs	(33,156)	(34,665)	(34,508)	(37,045)	(39,492)
Profit before income tax	38,341	90,333	79,553	57,497	37,896
Income tax expense	(12,237)	(24,900)	(26,742)	(30,618)	(15,909)
Profit for the year	26,104	65,433	52,811	26,879	21,987
	HK cents				
Earnings per share					
Basic and diluted	5.48	13.74	11.09	5.64	4.62
ASSETS AND LIABILITIES					
	2022	2021	2020	2019	2018
	HK\$'000	HK\$'000	HK\$'000	HK\$'000	HK\$'000
Total assets	1,737,849	1,962,927	1,766,815	1,598,098	1,558,317
Total liabilities	(967,861)	(1,147,115)	(1,042,183)	(976,892)	(956,105)
Equity attributable to owners					
of the Company	769,988	815,812	724,632	621,206	602,212