

遠航港口發展有限公司 OCEAN LINE PORT DEVELOPMENT LIMITED

(Incorporated in the Cayman Islands with limited liability)

Stock Code: 8502



CHARACTERISTICS OF GEM OF THE STOCK EXCHANGE OF HONG KONG LIMITED (THE "STOCK EXCHANGE")

GEM has been positioned as a market designed to accommodate small and mid-sized companies to which a higher investment risk may be attached than other companies listed on the Stock Exchange. Prospective investors should be aware of the potential risks of investing in such companies and should make the decision to invest only after due and careful consideration.

Given that the companies listed on GEM are generally small and mid-sized companies, there is a risk that securities traded on GEM may be more susceptible to high market volatility than securities traded on the Main Board and no assurance is given that there will be a liquid market in the securities traded on GEM.

Hong Kong Exchanges and Clearing Limited and the Stock Exchange take no responsibility for the contents of this report, make no representation as to its accuracy or completeness and expressly disclaim any liability whatsoever for any loss howsoever arising from or in reliance upon the whole or any part of the contents of this report.

This report for which the directors (the "Directors") of Ocean Line Port Development Limited (the "Company") collectively and individually accept full responsibility, includes particulars given in compliance with the Rules Governing the Listing of Securities on GEM of the Stock Exchange (the "GEM Listing Rules") for the purpose of giving information with regard to the Company. The Directors, having made all reasonable enquiries, confirm that to the best of their knowledge and belief, the information contained in this report is accurate and complete in all material respects and not misleading or deceptive, and there are no other matters the omission of which would make any statement herein or this report misleading.

CONTENTS

	Pages
CORPORATE INFORMATION	2
CHAIRMAN'S STATEMENT	4
MANAGEMENT DISCUSSION AND ANALYSIS	6
BIOGRAPHIES OF DIRECTORS AND SENIOR MANAGEMENT	13
DIRECTORS' REPORT	17
CORPORATE GOVERNANCE REPORT	28
ENVIRONMENTAL, SOCIAL AND GOVERNANCE REPORT	41
INDEPENDENT AUDITOR'S REPORT	69
CONSOLIDATED STATEMENT OF COMPREHENSIVE INCOME	73
CONSOLIDATED STATEMENT OF FINANCIAL POSITION	74
CONSOLIDATED STATEMENT OF CHANGES IN EQUITY	76
CONSOLIDATED STATEMENT OF CASH FLOWS	78
NOTES TO THE CONSOLIDATED FINANCIAL STATEMENTS	80
FINANCIAL SUMMARY	150



CORPORATE INFORMATION

DIRECTORS

Executive Directors:

Mr. Kwai Sze Hoi *(Chairman)* Mr. Huang Xueliang

Non-executive Director:

Ms. Cheung Wai Fung

Independent non-executive Directors:

Mr. Nie Rui

Mr. Cheung Sze Ming

Dr. Li Weidong

AUTHORISED REPRESENTATIVES

Mr. Kwai Sze Hoi Mr. Lee Chun Hin

AUDIT COMMITTEE

Mr. Cheung Sze Ming (Chairman)

Mr. Nie Rui Dr. Li Weidong

REMUNERATION COMMITTEE

Mr. Nie Rui (Chairman)

Mr. Cheung Sze Ming

Dr. Li Weidong

NOMINATION COMMITTEE

Dr. Li Weidong (Chairman)

Mr. Nie Rui

Mr. Cheung Sze Ming

COMPANY SECRETARY

Mr. Lee Chun Hin

AUDITOR

BDO Limited

PRINCIPAL BANKERS

Agricultural Bank of China

Chizhou Jiuhua Rural Commercial Bank

Huishang Bank

Industrial and Commercial Bank of China

(Asia) Limited

BNP Paribas

PRINCIPAL SHARE REGISTRAR AND TRANSFER OFFICE IN THE CAYMAN ISLANDS

Conyers Trust Company (Cayman) Limited

Cricket Square

Hutchins Drive

P.O. Box 2681

Grand Cayman KY1-1111

Cayman Islands

HONG KONG BRANCH SHARE REGISTRAR AND TRANSFER OFFICE

Tricor Investor Services Limited

17/F, Far East Finance Centre

16 Harcourt Road

Hong Kong

REGISTERED OFFICE

Cricket Square

Hutchins Drive

P.O. Box 2681

Grand Cayman KY1-1111

Cayman Islands

CORPORATE INFORMATION

HEADQUARTER, HEAD OFFICE AND PRINCIPAL PLACE OF BUSINESS IN THE PRC

No. 8 Yanjiang Avenue Chizhou Economic Development Zone Chizhou, Anhui PRC

PRINCIPAL PLACE OF BUSINESS IN HONG KONG REGISTERED UNDER PART 16 OF THE COMPANIES ORDINANCE

Room 2715–16, 27/F. Hong Kong Plaza 188 Connaught Road West Hong Kong

COMPANY WEBSITE

www.oceanlineport.com

STOCK CODE

8502

CHAIRMAN'S STATEMENT

Since 2007, we have established Chizhou Port Ocean Line Holdings Limited ("Chizhou Port Holdings") in Chizhou City, Anhui Province, the People's Republic of China (the "PRC"). We have been operating at the Jiangkou Terminal and the Niutoushan Terminal since 2008 and 2013, respectively. The subsidiaries of Ocean Line Port Development Limited (the "Company", together with its subsidiaries, the "Group") were granted honour such as the National Outstanding Foreign Investment Enterprise as well as the Outstanding Foreign Investment Enterprise in Anhui Province and in Chizhou City (全國、安徽省、池州市優秀外資企業), Credible Enterprise of Yangtze River Transportation System (長江航運系統誠信企業), Outstanding Transportation Enterprise in Anhui Province (安徽省聯合運輸優秀企業) and Grade A Tax Credit Enterprise in Anhui Province (安徽省A級納税信用企業) and became the only terminal classified as national Category-1 port in Chizhou City and the largest public terminal. In 2021, the Jiangkou Terminal was awarded the honour as a Multi-mode Transport Demonstration Project under the "14th Five-Year Plan" ("十四五"多式聯運示範項目).

In 2023, under the complex and volatile environment at home and abroad, the recovery of the market and the economy fell short of expectations, the prices of non-metallic mineral products had remained at low levels for a long time, and some mining companies in the hinterland of Chizhou temporarily suspended or reduced production, which brought challenges to our production and operations. Over the past year, we have been grasping the nettle, forging ahead, taking proactive actions, focusing on internal management, expanding markets, and solidly launching the "Cost Reduction and Efficiency Enhancement Campaign" ("降本增效活動"), and pushing forward all the tasks in an orderly manner.

Operations remained relatively stable this year. Against the backdrop of an unfavorable market environment for port production, the Group's port cargo throughput volume, operating revenue and profits remained relatively stable, with all per capita indicators remaining at an advanced level of the industry, and the Group has basically completed various tasks of the year.

New progress was made in project construction this year. As an important part of the Multi-mode Transport Demonstration Project, the long-planned Dedicated Port-entering Railway Line Project (進港鐵路專用線項目) was officially launched. During the year, the establishment of Chizhou Railway Construction and Operation Company Limited (池州市鐵路建設營運有限公司), Chizhou City Huida Port Transportation Company Limited (池州市滙達港口運輸有限公司) and Chizhou Port Guohai Port Services Company Limited (池州港國海港口服務有限公司) was finalized, which will promote the construction of ports and port-entering railway respectively, forming a "One Dedicated Line and Two Ports" ("一專線兩碼頭") structure. Chizhou Niutoushan warehouse No. 1 was completed and put into operation, providing considerable source of cargo support for the Niutoushan Port Terminal; the complex building in Niutoushan Port was completed and put into operation, which greatly improved the working and living environment of port employees.

CHAIRMAN'S STATEMENT

The brand image of the corporate was "newly" improved this year. Chizhou Port Holdings was honored as one of the Top Ten "Efficiency Per Mu" Leaders of Logistics Enterprises in Anhui Province (安徽省物流企業"畝均效益"領跑者十强單位), the 2023 Advanced Collective of the Provincial Port and Shipping Group (省港航集團2023年度先進集體), the Provincial Specialized, Special and New SMEs (省專精特新中小企業), and the Provincial Innovative SMEs (省創新型中小企業). The Jiangkou Terminal Logistics Park was approved as the Demonstration Logistics Park of Anhui Province (安徽省示範物流園). In terms of corporate management, Chizhou Port Holdings was awarded the Third Prize of Anhui Province's 19th (2023) Enterprise Management Modernization Innovation Achievement (安徽省第十九屆(2023年)企業管理現代化創新成果三等獎). In terms of corporate culture management, Chizhou Port Holdings won the Second Class Award for Outstanding Achievements in National Corporate Culture for the Years 2022–2023 (2022–2023年度全國企業文化優秀成果二等獎).

The safety and environmental protection situation was stable this year. There were no general or serious safety and environmental accidents throughout the year. All indicators were within the control range set at the beginning of the year. The corporate's safety and environmental protection situation was basically stable.

The year 2024 is the year of the full-scale construction of the Dedicated Port-entering Railway Line. It is the year for the improvement of our corporate culture, and also a very important year for the transformation and development of the corporation. The Group will strive for innovation and top performance, and will implement all tasks with stronger commitment, more practical measures and tougher style, in order to realize the Group's sustainable development.

Ocean Line Port Development Limited Kwai Sze Hoi Chairman and Executive Director

Hong Kong, 26 March 2024

BUSINESS REVIEW

The Group is an inland terminal operator in the PRC and is principally engaged in the provision of port logistic services (including uploading and unloading of cargoes, bulk cargo handling services, container handling, storage and other services). The Group operates two port terminals, namely, Jiangkou Terminal and Niutoushan Terminal, both situated in Chizhou City, Anhui Province, the PRC. Chizhou City, located in the upper reach of the downstream section of the Yangtze River, is an important port city in the southwestern region of Anhui Province. It is also a crucial component of the integrated development of the Yangtze River Delta. With abundant mining resources as its biggest strengths, Chizhou City is an integral non-metallic mineral base in Eastern China. There are eleven multi-purpose/bulk cargo berths in the two major terminals of the Group, including the four multi-purpose/bulk cargo berths of the new phase (Phase III) of Jiangkou Terminal, making the Group the largest public port operator in Chizhou City, as well as an important driver of the opening-up and promoting of investment and business in Chizhou City.

For 2023, the Group's throughput volume of bulk cargo and container were 27.8 million tonnes (2022: 29.1 million tonnes) and 19,199 TEUs (2022: 12,446 TEUs), respectively, representing a decrease of 4.4% and an increase of 54.3%, respectively as compared to last year. The Group's revenue and profit were RMB173.6 million (2022: RMB187.4 million) and RMB81.1 million (2022: RMB87.5 million), representing a decrease of 7.4% and 7.3%, respectively as compared to last year.

The throughput volume was mainly influenced by the following factors:

Firstly, the economic recovery fell short of expectations. In 2023, under the complex and volatile environment at home and abroad, the recovery of the market economy fell short of expectations, the prices of non-mineral products had remained at low levels for a long time, and some mining companies in the hinterland of Chizhou temporarily suspended or reduced production, which brought challenges to our production and operations.

Secondly, we adopted wolf marketing (狼性行銷) to seize the source of cargo. In light of the severe production and operation situation, we did not hesitate nor deploy a passive strategy correspondingly. Instead, we took every initiative possible by maintaining immense vigor and energetic attitude aiming to improve our market share. Also, we have strived to explore and retain customer base, including actively led the "Land to Water" ("陸改水") (water transportation in lieu of land transportation), and made every effort to promote the shipping volume of marginal customers. By achieving the above, we have successfully ensured the smooth and orderly development of port production.

Thirdly, we vigorously developed the container business. Our operating staffs actively liaised with and successfully introduced foreign trading shipping companies, and opened a container return point at Chizhou Port, adding momentum to the development of our container business. In addition, we actively promoted the "Bulk Cargoes to Containers" ("散改集") (the change in transportation form from bulk cargo to container). Container volume hit a record high for the year.

Fourthly, we have launched the "Cost Reduction and Efficiency Enhancement Campaign", whereby we had refined the "five objectives and ten measures" ("五項目標和十項措施") for cost reduction and efficiency improvement. Starting from key indicators such as budget execution, labor efficiency per capita, and energy consumption per RMB10,000 turnover (萬元產值能耗), we had utilized the reverse approach (倒逼方式) by unit consumption costs indicators to refine every step and every policy of our management. Hence, a "Cost Reduction and Efficiency Enhancement Culture" had gradually been formed.

OUTLOOK

Year 2024 marks the 75th anniversary of the founding of the People's Republic of China. It is a critical year for realizing the objectives and tasks of the PRC government's "14th Five-Year" Plan ("十四五"規劃). Since our listing five years ago, we have strengthened our abilities and have gotten well prepared (厚積薄發). Year 2024 shall be a promising and critical period for us. We shall deeply analyze the risks and challenges facing us, grasp development opportunities accurately, and strive to reach new heights in all performance indicators.

Risks and Challenges

From the perspective of changes of the external environment, global economic slowdown is simmering due to external factors such as the conflict between China and the United States, the Russo-Ukrainian war, the Gaza and Red Sea crises, which have resulted in sluggish shipping demand and severe constraints on the growth of international investment and trading. The requirements to "reduce carbon emissions" in shipping have increased the industry's costs, asserting pressure on the profit margins of shipping enterprises and increasing risks and uncertainties facing the shipping market as a whole.

Development Opportunities

From the perspective of economic development, the PRC's long-term positive trend has not changed. The government's macro policies tend to be proactive, and fiscal policies continue to support infrastructure investment. The government supports rigid improvement demands and the construction of three major projects (the planning and construction of affordable housing (規劃建設保障性住房), urban village renovation (城中村改造) and the construction of public infrastructure construction for both "normal and emergency use" ("平急兩用"公共基礎設施建設)) will continue to boost demand for water transportation. The government's monetary policies are expected to exert forces, unleash the liquidity and vitality of the market, help to revive consumption and stabilize investment.

From the perspective of industry development opportunities, government at all levels has attached great importance to the development of water transportation, and the scale of policies support is unprecedented. The development of Anhui Province's water transportation industry has ushered in new major opportunities. The time has come to build a province with strong inland river transportation. The momentum has been established and the future is brilliant.

As an important part of the Multi-mode Transport Demonstration Project, the long-planned Dedicated Port-entering Railway Line Project (進港鐵路專用線項目) was officially launched. During the year, the establishment of Chizhou Railway Construction and Operation Company Limited (池州市鐵路建設營運有限公司), Chizhou City Huida Port Transportation Company Limited (池州市滙達港口運輸有限公司) and Chizhou Port Guohai Port Services Company Limited (池州港國海港口服務有限公司) was finalized, which will promote the construction of ports and port-entering railway respectively, forming a "One Dedicated Line and Two Ports" ("一專線兩碼頭") structure, and Year 2024 is the year when the construction of the Dedicated Port-entering Railway Line project is expected to be fully launched. The Group will adhere to the strategy of "relying on ports for logistics and developing logistics for strengthening the ports" ("依托港口做物流,發展物流強港口"), and to promote the rational layout of the industry, accelerate the improvement of port service and logistics service systems, make up for shortcomings, improve quality and efficiency, prevent risks, and make adequate preparations for achieving better results in 2024.

FINANCIAL REVIEW

Revenue

	Year en 31 Decei			
	2023	2022	Increase/(dec	rease)
	RMB'000	RMB'000	RMB'000	%
Revenue from provision of uploading and unloading services				
Bulk cargo and break bulk cargo	145,839	162,431	(16,592)	(10.2)
Containers	3,516	2,204	1,312	59.5
Subtotal	149,355	164,635	(15,280)	(9.3)
Revenue from provision of ancillary port services	24,228	22,742	1,486	6.5
Total revenue	173,583	187,377	(13,794)	(7.4)
	Year en 31 Decei			
	2023	2022	Increase/(dec	rease) %
Total cargo throughput (thousand tonnes)	27,778.9	29,057.3	(1,278.4)	(4.4)
Container throughput (TEUs)	19,199	12,446	6,753.0	54.3

Our revenue which is principally generated from the provision of uploading and unloading services was approximately RMB149.4 million for the year ended 31 December 2023 and RMB164.6 million for the year ended 31 December 2022. The decrease in revenue was mainly due to the decrease in cargo handling revenue since the throughput of cargo decreased by approximately 1.3 million tonnes as compared to 2022. As a result of the general economic slowdown in the PRC and the slowdown in the progress of major infrastructure projects, the demand for and prices of non-metallic minerals and building materials products fell, some customers temporarily suspended work and reduced production, and there was a shortage of commodities, resulting in a decrease in the throughput volume of cargo.

Cost of services

Our cost of services primarily consists of depreciation of property, plant and equipment, staff cost, subcontracting fee, fuel and oil, consumables, electricity, repairs and maintenance expenses and others.

For the year ended 31 December 2023, our cost of services was approximately RMB62.5 million (2022: RMB72.2 million), representing a decrease of RMB9.7 million or approximately 13.4% as compared to the last year. The decrease in cost of services was mainly attributable to the decrease in repairs and maintenance expenses of approximately RMB8.8 million due to less large-scale repair and maintenance activities being carried out during the year.

Gross profit and gross profit margin

		Year ended 31 December		
	2023	2022	Increase/(decrease)
				%
Gross profit (RMB'000)	111,109	115,133	(4,024)	(3.5)
Gross profit margin (%)	64.0	61.4	2.6	N/A

For the year ended 31 December 2023, our gross profit decreased to approximately RMB111.1 million. The decrease in gross profit was primarily due to the decreased throughput volume of cargo by 4.4% in terms of tonnes for the year ended 31 December 2023. As we utilized our operating capacity more efficiently, our gross profit margin increased to 64.0%.

Administrative expenses

For the year ended 31 December 2023, our administrative expenses increased by approximately RMB6.8 million or 34.6% which was primarily due to increase in administrative staff costs and research and development related costs for the improvement and development of port equipment, computer system and technique to be used in our port operations of approximately RMB5.3 million.

Income tax expenses

For the year ended 30 December 2023, the Group's income tax expense amounted to approximately RMB17.0 million (2022: RMB20.2 million), representing an decrease of RMB3.2 million or approximately 15.8% as compared to last year. The profit generated from one of the Qualifying Project of Chizhou Port Holdings for the year 2023 and 2022 enjoyed 50% tax reduction (the "3-Year 50% Tax Reduction Entitlement"). Save for the mentioned better tax preferential policy being enjoyed by the Qualifying Project, as High and New Technology Enterprises, Chizhou Port Holdings and Chizhou Ocean Line Niutoushan Limited ("Chizhou Niutoushan"), subsidiaries of the Company will pay the enterprise income tax at the rate of 15% for three consecutive financial years from 2022 to 2024 and from 2023 to 2025, respectively ("3-Year High and New Technology Enterprises Tax Entitlements"). For the year ended 31 December 2023, the effective tax rate is approximately 17.4% (2022: 18.8%). Should the deferred tax income for the year ended 31 December 2023 of approximately RMB0.7 million be excluded, the adjusted effective tax rate would have been approximately 16.6%. Our adjusted effective tax rate for the year ended 31 December 2023 was lower than that of the PRC EIT standard rate of 25% mainly because of the 3-Year 50% Tax Reduction Entitlement for the Qualifying Project and the 3-Year High and New Technology Enterprises Tax Entitlements for Chizhou Port Holdings from 2022 to 2024 and Chizhou Niutoushan from 2023 to 2025.

Profit for the year

As a result of the foregoing, we recorded profit for the year of approximately RMB81.1 million (2022: RMB87.5 million). Our net profit margin was approximately 46.7% (2022: 46.7%).

Property, plant and equipment

As at 31 December 2023, net carrying amount property, plant and equipment amounted to approximately RMB400.3 million (31 December 2022: RMB417.4 million). It mainly represented (i) terminal facilities of approximately RMB256.3 million (31 December 2022: RMB270.0 million); (ii) port machinery and equipment of approximately RMB46.2 million (31 December 2022: RMB51.6 million), and (iii) right-of-use assets of approximately RMB60.3 million (31 December 2022: RMB60.7 million). The decrease of the balance was mainly due to the net effect of (i) addition of property, plant and equipment (including construction in progress and right-of-use assets) of approximately RMB5.0 million and (ii) depreciation charges of RMB23.4 million for the year.

Financing and credit facilities

As at 31 December 2023, the Group had no outstanding bank borrowings (31 December 2022: no outstanding bank borrowings). Including time deposits over three months, the Group had bank and cash balances amounted to approximately RMB301.6 million (31 December 2022: RMB288.8 million). Available but unused banking facilities amounted to approximately RMB115.8 million (31 December 2022: RMB115.8 million).

BORROWINGS AND GEARING RATIO

As at 31 December 2023, the Group had no outstanding debts (31 December 2022: no outstanding debts). The Group's bank borrowings, if any, are primarily used in financing the working capital requirement of its operations.

DIVIDEND

The board of Directors of the Company (the "Board") does not recommend the payment of dividend for the year.

BUSINESS UPDATE

- 1. On 16 June 2023, Chizhou Port Holdings entered into a project cooperation agreement with five independent third parties, pursuant to which the parties thereto agreed to establish a joint venture company, namely Chizhou Railway Construction and Operation Company Limited* (池州鐵路建設營運有限公司) ("Chizhou Railway") in Chizhou City, the PRC. Chizhou Railway was incorporated on 16 June 2023 and is engaged principally in railway construction and operation, advertising, consultancy, inspection, repair, storage and logistics etc in the PRC. The above transaction was exempt from the requirements of Chapter 19 of the GEM Listing Rules.
- 2. On 30 June 2023, Chizhou Port Holdings entered into a joint venture agreement with two independent third parties, pursuant to which the parties thereto agreed to establish a joint venture company, namely Chizhou City Huida Port Transportation Company Limited* (池州市滙達港口運輸有限公司) ("Chizhou Huida") in Chizhou City, the PRC. Chizhou Huida was incorporated on 6 July 2023 and is principally engaged in port operations and waterway general cargo transportation, specifically including port tallying, domestic freight forwarding, general cargo warehousing services and port cargo loading and unloading activities in the PRC. Chizhou Huida is owned beneficially as to 40% and 34%, respectively by the two independent third parties, and the remaining 26% by Chizhou Port Holdings. Pursuant to the terms of the agreement, the proposed registered capital of Chizhou Huida is RMB100,000,000 and investment by Chizhou Port Holdings is expected to be RMB26,000,000. On 10 October 2023, Chizhou Port Holdings injected RMB2,600,000 into Chizhou Huida. For details of the formation of Chizhou Huida, please refer to the announcement of the Company dated 30 June 2023.
- 3. On 14 July 2023, Chizhou Niutoushan entered into an agreement ("Construction Contract") with an independent constructor, pursuant to which the constructor would undertake the construction works of a warehouse of approximately 12,041 square meters situated at Niutoushan Qianjiang Industrial Park, Guichi District, Chizhou City, Anhui Province, the PRC at the consideration of approximately RMB15,117,000. For details of the Construction Contract, please refer to the announcement of the Company dated 14 July 2023.

4. Pursuant to the "Announcement of Filing of the Third Batch of 2023 Recognized and Reported High and New Technology Enterprises by the Accreditation Authorities in Anhui Province" (對安徽省認定機構2023年認定報備的第三批高新技術企業進行備案的公告) issued by the National High and New Technology Enterprise Accreditation and Administration Leading Group Office (全國高新技術企業認定管理工作領導小組辦公室) on 27 December 2023, Chizhou Niutoushan has been recognized as a High and New Technology Enterprise. The qualification is valid for three years.

According to the relevant national regulations, upon being recognized as a High and New Technology Enterprise, Chizhou Niutoushan will be entitled to tax preferential policies of the state in relation to High and New Technology Enterprises for three consecutive financial years. Chizhou Niutoushan will pay the enterprise income tax at the rate of 15% for three consecutive financial years from 2023 to 2025. For further details, please refer to the announcement of the Company dated 29 December 2023.

5. On 29 December 2023, Chizhou Port Holdings entered into a joint venture agreement with two independent third parties, pursuant to which the parties thereto agreed to establish a joint venture company, namely Chizhou Port Guohai Port Services Company Limited* (池州港國海港口服務有限公司) ("Chizhou Guohai") in Chizhou City, the PRC. Chizhou Guohai will be principally engaged in (i) cargo handling (including barging), storage, custody, transit and surface transport, surface intermodal transport, water-rail intermodal transport; (ii) international and domestic freight forwarding services, including cargo collection, booking, chartering, customs clearance, inspection, agency transport, ship agency and supply services; and (iii) mineral products trade, port machinery and equipment maintenance. Chizhou Guohai will be owned beneficially as to 60% by Chizhou Port Holdings, 30% and 10%, respectively by the two independent third parties. Pursuant to the terms of the agreement, the proposed registered capital of Chizhou Guohai is RMB100,000,000 and investment by Chizhou Port Holdings is expected to be RMB60,000,000. For details of the formation of Chizhou Guohai, please refer to the announcement of the Company dated 29 December 2023 and the circular of the Company dated 25 January 2024.

* For identification purpose only

MANAGEMENT EXECUTIVE DIRECTOR AND CHAIRMAN

KWAI Sze Hoi (桂四海), aged 74, is the chairman of our Board and an executive director of the Company. He was appointed as a director on 30 October 2017 and was re-designated as an executive Director on 1 June 2018.

As one of our founders and a member of controlling shareholders of the Company, he is mainly responsible for the overall management and development of the Group as well as the formulation and implementation of our business strategies. Mr. Kwai has over 40 years of experience in international shipping and port operation business. In the early 1990s, Mr. Kwai established Ocean Line Holdings Limited ("Ocean Line Holdings") in Hong Kong and has been serving as the chairman of its board and chief executive officer since then. After over three decades of development, Ocean Line Holdings has become a diversified, sizable and integrated enterprise which primarily engages in international shipping business with port, logistic and mining as its ancillary businesses and financial investment as its supporting business. Currently, Ocean Line Holdings wholly-owns, operates and manages a fleet of seagoing vessels with a total carrying capacity of more than 4.0 million deadweight tonnage.

He also invests in and operates bulk cargo (such as ores) terminal business in Tianjin Port through joint ventures established by Ocean Line Holdings and Tianjin Port Development Holdings Limited.

In 2007, Mr. Kwai established Ocean Line Group (Chizhou) Port Development Inc. and is responsible for the formulation and development of business strategies. He has also served as the chairman of the board as well as a non-executive director of Brockman Mining Limited, a company listed on the Main Board of the Stock Exchange (stock code: 0159) and the Australian Securities Exchange (stock code: BCK) since 2012.

Mr. Kwai graduated from Anhui University with a Bachelor degree in Foreign Language Studies in English in 1975. Mr. Kwai is the husband of Ms. Cheung Wai Fung.

EXECUTIVE DIRECTOR AND CHIEF EXECUTIVE OFFICER

HUANG Xueliang (黃學良), aged 61, is the executive Director and chief executive officer of the Company. He was appointed as a Director on 7 December 2017 and re-designated as an executive Director on 1 June 2018. He is responsible for the overall management and supervision of the operation of our PRC operating subsidiaries.

Mr. Huang has over 16 years of experience in the port logistic services industry in Chizhou City, Anhui Province. Mr. Huang joined our Group in June 2008. Mr. Huang has also served as the Assistant President of Ocean Line Holdings and has become the Vice President of Ocean Line Holdings since February 2019. Since June 2008, Mr. Huang has acted as the managing director of Ocean Line Group Chizhou Company Limited (遠航集團池州有限公司), an investment holding company, and has been responsible for overseeing its investment projects and operations management.

Mr. Huang obtained a Professional diploma in Economic Management from Anhui Institute of Finance and Trade in 1994. He further obtained a Professional diploma in Business Administration from Anhui University in 1998 and a Professional postgraduate diploma in World Economics from Fudan University in 2002. Mr. Huang has extensive experience in corporate management. Prior to joining our Group, he worked at various companies in the PRC in textile engineering, tourism, asset management and chemical engineering at senior management level. Mr. Huang served as a member of the People's Congress Standing Committee of Chizhou City, Anhui Province for 11 years (two terms) and the vice president of the Anhui Entrepreneurs Association* (安徽省企業家聯合會) for 10 years (two terms). He is currently the vice president of Anhui Port Association* (安徽省港口協會) and the vice president of Chizhou Entrepreneur Association* (池州市企業家聯合會).

Mr. Huang has been granted 28 utility models patents (實用新型專利) and 4 accepted invention patents (已受理發明專利), on numerous occasions, received awards from port logistic industry organisations and provincial and municipal government authorities after joining our Group. For instance, in December 2017, Mr. Huang was named one of the Top Ten Most Outstanding People at the sixth Yangtze River Shipping industry awards ceremony held by Changjiang River Administration of Navigational Affairs (長江航務管理局); in March 2019, he was honoured with the title of Outstanding Professional Manager of Anhui Province at the 40th Anniversary of Reform and Opening Up in the sixth award ceremony (紀念改革開放40周年暨第六屆安徽省傑出職業經理人); in December 2020, he was awarded the honorable title of National Labor Model in the Logistics Industry (全國物流行業勞動模範).

NON-EXECUTIVE DIRECTOR

CHEUNG Wai Fung (張惠峰), aged 71, is one of our founders and a member of controlling shareholders and a non-executive Director of the Company. She was appointed as a Director on 7 December 2017 and re-designated as a non-executive Director on 1 June 2018. Ms. Cheung is primarily responsible for providing advice to the Board on business strategy of our Group.

Ms. Cheung founded Ocean Line Holdings together with Mr. Kwai in 1994 and was appointed as a director responsible for overseeing finance and human resources. In addition, Ms. Cheung has over 17 years of experience in hotel management industry. Since 2005, Ms. Cheung was appointed as the chairman of Anhui Jinjiuhua International Hotel Company Limited (安徽金九華國際大酒店有限公司), a PRC company conducting hotel businesses in Anhui Province, the PRC and she is responsible for the design and construction of the hotel as well as overseeing the management decisions of the company.

Ms. Cheung obtained a bachelor's degree in Chinese Medicine from the Guangzhou University of Chinese Medicine in 1978.

Ms. Cheung is the spouse of Mr. Kwai.

INDEPENDENT NON-EXECUTIVE DIRECTOR

NIE Rui (聶睿), aged 47, was appointed as independent non-executive Director ("INED") on 1 June 2018. He is the chairman of the remuneration committee (the "Remuneration Committee") and a member of each of the audit committee (the "Audit Committee") and the nomination committee (the "Nomination Committee") of the Company. Mr. Nie is responsible for supervising and providing independent judgement to our Board, the Audit Committee, the Remuneration Committee and the Nomination Committee.

* For identification only

Mr. Nie has over 23 years of experience in investment banking and corporate finance. Between July 2000 and December 2001, Mr. Nie worked as an investment banking analyst at Morgan Stanley. From January 2002 to May 2005, Mr. Nie worked at the Deutsche Bank Group and his last position held with the Deutsche Bank Group was an investment banking associate. In June 2005, he joined HSBC and his last position held with HSBC was the Managing Director and Head of China Equity Capital Markets. Since September 2015, Mr. Nie joined Rainbow Capital Management Limited, where he is currently serving as the Chief Executive Officer. Mr. Nie has been acting as a managing partner of Welight Capital HK Limited since December 2019.

Mr. Nie obtained a Bachelor of Arts in Philosophy, Politics and Economics from Oxford University in 2000.

CHEUNG Sze Ming (張詩敏), aged 54, was appointed as INED on 6 November 2020. He is the chairman of the Audit Committee and a member of each of the Remuneration Committee and the Nomination Committee. Mr. Cheung is responsible for supervising and providing independent judgement to our Board, the Audit Committee, the Remuneration Committee and the Nomination Committee.

Mr. Cheung served as an executive director, the company secretary and the chief financial officer of Affluent Partners Holdings Limited (stock code: 1466), the issued shares of which are listed on the Main Board of the Stock Exchange, from April 2018; an independent non-executive director of Great Wall Terroir Holdings Limited, formerly known as Great Wall Belt & Road Holdings Limited, (stock code: 524), the issued shares of which are listed on the Main Board of the Stock Exchange, from March 2021; an executive director, the company secretary and the chief financial officer of Far East Holdings International Limited, (stock code: 36), the issued shares of which are listed on the Main Board of the Stock Exchange, from February 2023; and an independent non-executive director of Yuk Wing Group Holdings Limited, (stock code: 1536), the issued shares of which are listed on the Main Board of the Stock Exchange, from January 2024. He holds a bachelor's degree in Accountancy from the Hong Kong Polytechnic University. He is also a fellow member of the Association of Chartered Certified Accountants and a member of the Hong Kong Institute of Certified Public Accountants. Mr. Cheung has accumulated over 30 years of working experience from an international audit firm and public listed companies. He had spent about 8 years in the international audit firm and was an audit manager before he left the firm. Thereafter, Mr. Cheung has held different senior positions in various public listed companies. He was an executive director and chief financial officer of Dingyi Group Investment Limited (stock code: 508), the issued shares of which are listed on the Main Board of the Stock Exchange, from October 2011 to March 2018.

LI Weidong (李偉東), aged 55, was appointed as INED on 1 June 2018. He is the chairman of the Nomination Committee and a member of each of the Audit Committee and Remuneration Committee. Dr. Li is responsible for supervising and providing independent judgement to our Board, the Audit Committee, the Remuneration Committee and the Nomination Committee.

Dr. Li has over 30 years of experience in the legal industry. He joined Nanjing Zhongshan Law Firm as a lawyer in September 1992. Dr. Li was admitted as a PRC lawyer in September 1993. Dr. Li also practices as a foreign lawyer in Hong Kong since May 2014. From February 1994 to April 1997, he worked as a lawyer at Jiangsu Jingwei Law Firm. He became a partner of Guangdong Haipei Law Firm in November 2003 and has served as supervisor of the firm since July 2013.

Dr. Li graduated from Nanjing University with a Bachelor of Science degree in Geochemistry in 1990, before completing his Bachelor of Law degree at the same university in 1992. He further obtained a Doctor of Philosophy with the City University of Hong Kong in July 2004. Dr. Li has been acting as an independent director of following companies: (i) LUfax Holding Ltd, a company listed on the New York Stock Exchange (stock code: LU) in October 2020 and listed on the Main Board of the Stock Exchange (stock code: 06623) in April 2023, from April 2018; (ii) China Traditional Chinese Medicine Holdings Co. Limited (中國中藥控股有限公司), a company listed on the Main Board of the Stock Exchange (stock code: 00570), since February 2019; and (iii) Shenzhen Yantian Port Holdings Co., Ltd. (深圳市鹽田港股份有限公司), a company listed on the Main Board of the Shenzhen Stock Exchange (stock code: 000088. SZ), since June 2022.

Dr. Li served as an independent director of the following companies: (i) Netac Technology Company Limited (深圳市 朗科科技股份有限公司), a company listed on the Shenzhen Stock Exchange (stock code: 300042.SZ), from February 2014 to February 2017; (ii) Shenzhen MYS Environmental Protection & Technology Company Limited (深圳市美盈森環保科技股份有限公司), currently referred to as MYS GROUP CO., LTD. (美盈森集團股份有限公司) and a company listed on the Shenzhen Stock Exchange (stock code: 002303.SZ), from September 2013 to November 2019; (iii) Shenzhen Liantronic Co., Ltd (深圳市聯建光電股份有限公司), a company listed on the Shenzhen Stock Exchange (stock code: 300269.SZ), from September 2018 to December 2019; and (iv) Avic Sanxin Co., Ltd (中航三鑫股份有限公司), currently referred to as Hainan Development Holdings Nanhai Co., Ltd. (海控南海發展股份有限公司) and a company listed on the Shenzhen Stock Exchange (stock code: 002163.SZ), from June 2018 to June 2020.

SENIOR MANAGEMENT

Mr. LEE Chun Hin (李俊軒), aged 36, joined our Group on 10 July 2019 and is our financial controller and company secretary. He is primarily responsible for financial reporting, financial planning, treasury and financial control and corporate secretaries practices and procedures of our Group.

Mr. Lee has over 14 years of experience in providing accounting and auditing services. He worked in BDO Limited from June 2015 to July 2019 with his last position as an audit manager. He has extensive experience in auditing and financial reporting, particularly with respect of companies listed on the Stock Exchange.

Mr. Lee graduated from Edinburgh Napier University and further obtained a Master's degree in Corporate Governance from the Hong Kong Polytechnic University in September 2022. He is a member of the Hong Kong Institute of Certified Public Accountants, the Association of Chartered Certified Accountants and the Hong Kong Chartered Governance Institute.

Mr. GUI Siqing (桂四清), aged 59, is the deputy general manager of Chizhou Port Holdings. He has over 30 years of experience in accounting and financial management. He also has over ten years of experience in the port logistic services industry. Mr. Gui joined our Group on 3 June 2016 and is responsible for overseeing the day-to-day port operation and financial reporting of Chizhou Port Holdings. Prior to joining our Group, Mr. Gui worked at the Accounting Department and the small commodity branch of Anqing Department Store Company (安慶百貨公司) from July 1984 to December 2007 with his last position as a deputy manager, where he was responsible for overseeing the company's financial and accounting operations. From December 2007 to May 2016, he worked in the financial department of Anqing Port Ocean Line Holdings Limited with his last position as the company general manager, where he was wholly responsible for the production and operation of the company.

Mr. Gui obtained a Professional diploma in Financial Accounting from Anhui College of Finance and Commerce in July 1991.

The Directors are pleased to present this annual report and the audited consolidated financial statements of the Group for the year ended 31 December 2023.

PRINCIPAL ACTIVITIES

The Company is an investment holding company. The principal activities of its subsidiaries are set out in note 40 to the consolidated financial statements.

RESULTS AND DIVIDENDS

The results of the Group for the year ended 31 December 2023 are set out in the consolidated statement of comprehensive income on page 73 of this annual report.

The Directors did not recommend the payment of a final dividend for the year.

CLOSURE OF REGISTER OF MEMBERS FOR ANNUAL GENERAL MEETING

The register of members of the Company will be closed from 24 May 2024 (Friday) to 29 May 2024 (Wednesday) (both days inclusive, 4 business days in total) during which period no transfer of Shares will be registered. In order to be eligible to attend and vote at the annual general meeting, unregistered holders of Shares of the Company shall ensure that all transfer documents accompanied by the relevant share certificates must be lodged with the Company's branch share registrar in Hong Kong, Tricor Investor Services Limited, at 17/F, Far East Finance Centre, 16 Harcourt Road, Hong Kong for registration not later than 4:30 p.m. on 23 May 2024 (Thursday).

BUSINESS REVIEW AND PERFORMANCE

A fair review of the Group's business, a discussion and analysis of the Group's performance during the year and an analysis of the likely future development of the Group's business are set out in the Management Discussion and Analysis from pages 6 to 12. Description of the principal risks and uncertainties facing the Group are set out in the Corporate Governance Report from pages 28 to 40 of this annual report and note 35 to the consolidated financial statements.

Except as disclosed elsewhere in consolidated financial statement, there is no important event affecting the Group that had occurred since the end of the year up to the date of this report. In addition, further discussion on the key relationships with the Company's key stakeholders, the Group's environmental policies and performance as well as compliance with relevant laws and regulations which have a significant impact on the Group are provided throughout the section "Environmental, Social and Governance Report".

PROPERTY, PLANT AND EQUIPMENT

Details of changes in the property, plant and equipment of the Group are set out in note 14 to the consolidated financial statements.

SHARE CAPITAL

There were no movements in the Company's share capital during the year.

PRE-EMPTIVE RIGHTS

There are no provisions for pre-emptive rights under the Company's articles of association (the "Articles") or the laws of Cayman Islands which would oblige the Company to offer new shares on a pro rata basis to existing shareholders.

RESERVES

Details of movements in the reserves of the Group and of the Company during the year are set out in the Consolidated Statement of Changes in Equity on from pages 76 to 77 and note 39 to the consolidated financial statements respectively.

DISTRIBUTABLE RESERVES OF THE COMPANY

As at 31 December 2023, the Company's reserves, including the share premium account and retained profits, available for distribution Company ("Shareholders"), amounted to RMB37,824,000 (2022: RMB84,778,000).

FINANCIAL SUMMARY

A summary of the published results and assets and liabilities of the Group for the last five financial years is set out on page 150 of this annual report.

EQUITY-LINKED AGREEMENTS

Other than the share option scheme as disclosed in note 37 to the consolidated financial statements, no equity-linked agreements were entered into by the Company during the year or subsisted at the end of the year.

PURCHASE, SALE OR REDEMPTION OF THE COMPANY'S LISTED SECURITIES

During the year, neither the Company nor any of its subsidiaries purchased, sold or redeemed any of the Company's listed securities.

MAJOR CUSTOMERS AND SUPPLIERS

During the year, the revenue attributable from the Group's five largest customers accounted for approximately 37.3% (2022: 30.0%) of the Group's total revenue for the year and the revenue attributable from to the Group's largest customer amounted to approximately 14.1% (2022: 11.0%). Purchases from the Group's five largest suppliers accounted for approximately 79.1% (2022: 69.4%) to the Group's total purchases for the year and purchases from the Group's largest supplier amounted to approximately 68.1% (2022: 43.0%).

None of the Directors or any of their close associates or any shareholders (which, to the best knowledge of the Directors, own more than 5% of the issue share capital of the Company as at the date of this annual report) had any interest in any of the Group's five largest customers and five largest suppliers.

DIRECTORS

The Directors during the year and up to the date of this annual report were:

Executive Directors:

Mr. Kwai Sze Hoi (Chairman)

Mr. Huang Xueliang

Non-executive Director:

Ms. Cheung Wai Fung

Independent Non-executive Directors:

Mr. Nie Rui

Mr. Cheung Sze Ming

Dr. Li Weidong

Biographical details of the Directors and senior management as at the date of this report are set out from pages 13 to 16 of this annual report. Details of Directors' remuneration are set out in note 10 to the consolidated financial statements.

In accordance with the Articles, any Director appointed by the Board as an addition to the existing Board shall hold office only until the next following annual general meeting of the Company and shall then be eligible for re-election.

In accordance with the Articles, at each annual general meeting one-third of the Directors for the time being (or, if their number is not a multiple of three (3), the number nearest to but not less than one-third) shall retire from office by rotation provided that every Director shall be subject to retirement at an annual general meeting at least once every three years and a retiring Director shall be eligible for re-election and shall continue to act as a Director throughout the meeting at which he retires. In accordance with the Articles, each of Mr. Nie Rui and Dr. Li Weidong will retire at the forthcoming annual general meeting of the Company ("AGM") and, being eligible, will offer themselves for re-election thereat.

Each of Mr. Kwai Sze Hoi and Mr. Huang Xueliang, the executive Directors, has entered into a service agreement with the Company for an initial term of three years commencing from the listing date of the Company. On 21 June 2021, such service agreements were renewed on similar terms and effective from 10 July 2021 for another term of three years until terminated by not less than three months' notice in writing served by either party on the other.

The non-executive Director and each of the INEDs has entered into a letter of appointment with the Company. The terms and conditions of each of such letters of appointment are similar in all material respects. Mr. Cheung Sze Ming, one of the INEDs has entered into a letter of appointment with the Company for an initial term of three years from the date of his appointment. On 1 October 2023, such letter of appointment was renewed on similar terms and effective from 6 November 2023 for another term of three years subject to termination in certain circumstances as stipulated in the letter of appointment. The non-executive Director and each of the other INEDs (i.e. Mr. Nie Rui and Dr. Li Weidong) was appointed with an initial term of three years commencing from the listing date of the Company. On 21 June 2021, such letters of appointment were renewed on similar terms and effective from 10 July 2021 for another term of three years subject to termination in certain circumstances as stipulated in the letters of appointment.

Save as aforesaid, none of our Directors has or is proposed to have a service contract with the Company or any of our subsidiaries (other than contracts expiring or determinable by the employer within one year without payment of compensation (other than statutory compensation)).

DIRECTORS' SERVICE CONTRACTS

No contracts, other than the service agreement, concerning the management and administration of the whole or any substantial part of the Group's business were entered into or existed during the year.

PERMITTED INDEMNITY PROVISIONS

During the year and up to the date of this report, the Company has in force permitted indemnity provisions which are provided for in the Articles and in the directors and officers liability insurance maintained for the Group in respect of potential liability and costs associated with legal proceedings that may be brought against the Directors and the directors of the Group respectively.

DIRECTORS' AND CHIEF EXECUTIVE'S INTERESTS AND SHORT POSITIONS IN SHARES, UNDERLYING SHARES AND DEBENTURES

As at 31 December 2023, the interests or short positions of the Directors and chief executives of the Company in the shares (the "Shares"), underlying Shares and debentures of the Company or its associated corporations (within the meaning of Part XV of the SFO) which will be required to be notified to the Company and the Stock Exchange pursuant to Divisions 7 and 8 of Part XV of the Securities and Futures Ordinance (Chapter 571 of the Laws of Hong Kong) (the "SFO") (including interests or short positions which they were taken or deemed to have under such provisions of the SFO) or which will be required, pursuant to section 352 of the SFO, to be entered in the register referred to therein, or which will be required, pursuant to Rules 5.46 to 5.67 of GEM Listing Rules to be notified to the Company and the Stock Exchange, will be as follows:

(A) Long position interests in the Shares

Name of Director	Capacity/Nature of interests	Number of issued ordinary shares held/ interested	Percentage of shareholding
Kwai Sze Hoi	Interest of a controlled corporation (Note)	600,000,000	75%
Cheung Wai Fung	Interest of a controlled corporation (Note)	600,000,000	75%

Note: Vital Force Developments Limited ("Vital Force") is legally and beneficially owned as to 58.4% by Kwai Sze Hoi, 38.9% by Cheung Wai Fung and 2.7% by Hongkong Shun Yi Industrial Co. Limited, which is a company incorporated in Hong Kong with limited liability and owned as to 60% by Mr. Huang Xueliang. Kwai Sze Hoi and Cheung Wai Fung are deemed to be interested in all the Shares held by Vital Force under Part XV of the SFO. Mr. Kwai Sze Hoi is the chairman and an executive Director of the Company and a director of Vital Force. Ms. Cheung Wai Fung is a non-executive Director of the Company, a director of Vital Force and the spouse of Mr. Kwai Sze Hoi. Mr. Huang Xueliang is an executive Director of the Company.

(B) Long position interests in ordinary shares of associated corporation

Name of associated corporation	Name of Director	Capacity/Nature of interests	Number of issued ordinary shares held	Percentage of the Company's share capital
Vital Force	Kwai Sze Hoi	Beneficial owner (Note 1)	29,200	58.4%
Vital Force	Cheung Wai Fung (Note 2)	Beneficial owner (Note 1)	19,466	38.9%
Vital Force	Huang Xueliang	Interest of a controlled corporation (Note 1)	1,334	2.7%

Notes.

- Vital Force is legally and beneficially owned as to 58.4% by Kwai Sze Hoi, 38.9% by Cheung Wai Fung and 2.7% by Hongkong Shun Yi Industrial Co. Limited, which is a company incorporated in Hong Kong with limited liability and owned as to 60% by Mr. Huang Xueliang.
- 2. Cheung Wai Fung is the spouse of Kwai Sze Hoi.

Save as disclosed above, as at 31 December 2023, none of the Directors nor chief executives of the Company had any interests or short positions in the shares, underlying shares and debentures of the Company or any of its associated corporations (within the meaning of Part XV of the SFO) which would be required to be notified to the Company and the Stock Exchange pursuant to Divisions 7 and 8 of Part XV of the SFO or would be required, pursuant to section 352 of the SFO, to be entered in the register referred to therein, or, pursuant to Rules 5.46 to 5.67 of the GEM Listing Rules relating to securities transactions by the Directors, notified to the Company and the Stock Exchange.

SHARE OPTION SCHEME

The Company has adopted a share option scheme ("Share Option Scheme") on 10 July 2018 to provide incentive or rewards to participants including the Directors and eligible employees of the Group. Particulars of the Share Option Scheme are set out in note 37 to the consolidated financial statements. No share options were granted under the Share Option Scheme since its adoption.

ARRANGEMENTS TO PURCHASE SHARES OR DEBENTURES

Other than the share options as stated above, at the end of the year and at no time during the year was the Company, any of its holding companies, subsidiaries or fellow subsidiaries a party to any arrangements to enable the Directors or chief executives of the Company or their spouse or children under 18 years of age to acquire benefits by means of the acquisition of shares in, or debentures of the Company or any other body corporate.

DIRECTORS' INTERESTS IN COMPETING BUSINESS

As at 31 December 2023, none of the Directors nor their respective close associates was interested in any business which was considered to compete or is likely to compete, either directly or indirectly, with the business of the Group as required to be disclosed pursuant to the GEM Listing Rules.

CHANGES TO INFORMATION IN RESPECT OF DIRECTORS

In accordance with 17.50A(1) of the GEM Listing Rules, the changes to information required to be disclosed pursuant to paragraphs (a) to (e) and (g) of 17.50(2) of the GEM Listing Rules during the course of the Directors' terms of office for the period from date of publication of the Company's latest annual report up to the date of this annual report are set out below:

On 1 October 2023, the letter of appointment of Mr. Cheung Sze Ming became renewed and effective from 6 November 2023 for another term of three years.

SUBSTANTIAL SHAREHOLDER'S AND OTHER PERSONS' INTERESTS AND SHORT POSITIONS IN SHARES, UNDERLYING SHARES AND DEBENTURES

So far as is known to the Directors, as at 31 December 2023, the following shareholders and persons (not being a Director or chief executive of the Company) had interests or short positions in the shares or underlying shares of the Company which would fall to be disclosed to the Company and the Stock Exchange under the provisions of Divisions 2 and 3 of Part XV of the SFO, or who were, directly or indirectly, interested in 10% or more of the nominal value of any class of share capital carrying rights to vote in all circumstances at general meetings of any other member of the Group:

Long position in the Shares

Name	Capacity/Nature of interests	Number of issued ordinary shares held	Percentage of the Company's share capital
Vital Force	Beneficial owner	600,000,000	75%

Note: Vital Force is legally and beneficially owned as to 58.4% by Kwai Sze Hoi, 38.9% by Cheung Wai Fung and 2.7% by Hongkong Shun Yi Industrial Co. Limited, which is a company incorporated in Hong Kong with limited liability and owned as to 60% by Mr. Huang Xueliang. Kwai Sze Hoi and Cheung Wai Fung are deemed to be interested in all the Shares held by Vital Force under Part XV of the SFO.

DIRECTORS' INTERESTS IN TRANSACTIONS, ARRANGEMENTS OR CONTRACTS AND CONNECTED TRANSACTIONS

Continuing connected transaction

During the year, the Group had the following transactions with connected person (as defined in the GEM Listing Rules) of the Company:

Tenancy Agreement

Name of counterparty	Location	(i) Date of agreement (ii) Term (D/M/Y)	Amount of the year HK\$'000
Ocean Longevity Company Limited ("Ocean Longevity")	Room 2715–16, 27/F., Hong Kong Plaza 188 Connaught Road West, Hong Kong	(i) 30/11/2020 (the "1st Tenancy Agreement") (ii) 1/1/2021 – 31/12/2023	570
		(i) 30/11/2023 (Effective from 1/12/2023) (the "2nd Tenancy Agreement") (ii) 1/1/2024 – 31/12/2026	634

The total annual rent payable under the 1st Tenancy Agreement and the 2nd Tenancy Agreement (including the estimated utilities and telephone charges) by Ocean Line Port Development (Hong Kong) Limited to Ocean Longevity would be approximately HK\$600,000 and HK\$665,000, respectively. The value of the right-of-use assets under the 1st Tenancy Agreement and the 2nd Tenancy Agreement in aggregate to be recognised by the Group according to HKFRS 16 amounts to approximately HK\$1,561,000 and HK\$1,744,000, respectively, representing the present value of the lease payments payable under the fixed terms of the 1st Tenancy Agreement and the 2nd Tenancy Agreement in aggregate. Each of the total annual rent payable and each of the value of the right-of-use assets under the 1st Tenancy Agreement and the 2nd Tenancy Agreement is less than HK\$3,000,000 per annum and less than the 5% percentage ratios (other than the profits ratio) mentioned in Rule 19.07 of the GEM Listing Rules, the amounts would fall below the de minimis threshold under Rule 20.74(1)(c) of the GEM Listing Rules and thus would not be subject to any reporting, announcement or independent Shareholders' approval requirements under Chapter 20 of the GEM Listing Rules.

Related party transactions

Save for the exempt continuing connected transaction disclosed above, the Group also entered into certain related party transactions during the year which are contained in note 33 to the consolidated financial statements.

Save as disclosed above, there was no transaction, arrangement or contract which is significant in relation to the business of the Company to which the Company, or any of its holding companies, subsidiaries or fellow subsidiaries was a party and in which a Director or his/her connected entity had a material interest, whether directly or indirectly, subsisted at the end of the year or at any time during the year.

CONFIRMATION OF INDEPENDENCE OF INDEPENDENT NON-EXECUTIVE DIRECTORS

The Company has received, from each of the INEDs, an annual confirmation of independence pursuant to Rule 5.09 of the GEM Listing Rules. The Company considers that all of the INEDs are independent.

REMUNERATION POLICY

A written remuneration policy (which ensures a clear link to business strategy and a close alignment with the Shareholders' interest and current market best practice) is in place and the remunerations of Executive Directors will take into account the Group's operating results, individual performance and comparable market statistics. The INEDs are paid fees in line with market practice. No individual should determine his or her own remuneration.

Employee's remuneration was determined in accordance with individual's responsibility, competence and skills, experience and performance as well as market pay level. Remuneration package includes, as the case may be, basic salary, Directors' fee, contribution to pension schemes, discretionary bonus relating to financial performance of the Group and individual performance, and other competitive fringe benefits such as medical and life insurances. Details of the remunerations of the Directors and the five highest paid employees of the Group are set out in note 10 to the consolidated financial statements.

DIVIDEND POLICY

The Board has adopted the policy that, in recommending or declaring dividends, the Company shall maintain adequate cash reserves for meeting its working capital requirements and future growth as well as its shareholder value. The Company do not have any pre-determined dividend payout ratio. The Board has the discretion to declare and distribute dividends to the shareholders of the Company, subject to the Articles and all applicable laws and regulations and the factors set out below:

- (a) financial results;
- (b) cash flow situation;
- (c) business conditions and strategies;

- (d) future operations and earnings;
- (e) capital requirements and expenditure plan;
- (f) interest of shareholders;
- (g) any restrictions on payment of dividends; and
- (h) any other factors that the Board may consider relevant.

Depending on the financial conditions of the Company and the Group and the conditions and factors as set out above, dividends may be proposed and/or declared by the Board for a financial year or period:

- (a) interim dividend
- (b) final dividend
- (c) special dividend
- (d) any distribution of net profits that the Board may deem appropriate.

Any final dividend for a financial year will be subject to shareholders' approval. The Company may declare and pay dividends by way of cash or scrip or by other means that the Board considers appropriate. Any dividend unclaimed shall be forfeited and shall revert to the Company in accordance with the Articles.

COMPLIANCE WITH THE RELEVANT LAWS AND REGULATIONS

The Group has complied with the relevant laws and regulations. For the year ended 31 December 2023, there was no incident of non-compliance with relevant laws and regulations which have a significant impact on the Group.

TAX RELIEF

The Company is not aware of any relief from taxation available to Shareholders by reason of their holdings of the Shares.

CORPORATE GOVERNANCE IN RESPECT OF NON-COMPETITION DEED

Pursuant to a deed of non-competition undertaking dated 1 June 2018 ("Deed") provided by Vital Force, Mr. Kwai Sze Hoi and Ms. Cheung Wai Fung ("Covenantors") in favour of the Company, the Covenantors had given undertakings to the Company not to carry on, or be interested or involved or engaged in or acquire or hold any rights or interest, whether directly or indirectly, in any of the Restricted Business (as defined in the Deed).

- Covenantors had confirmed that they had fully complied with the undertakings in the Deed and that the Company had not received nor was aware of any New Business Opportunities (as defined in the Deed) that required the Covenantors to offer to the Company by the Deed; and
- 2. the INEDs had made an annual review on the compliance of the terms of the Deed by the Covenantors and the enforcement of the non-competition undertakings in the Deed and formed the view that the Covenantors had fully complied with the undertakings in the Deed.

RETIREMENT BENEFIT SCHEME

Details of the retirement benefit scheme of the Group are set out in note 4.11(b) to the consolidated financial statements.

CORPORATE GOVERNANCE

Principal corporate governance practices adopted by the Company are set out in the Corporate Governance Report from pages 28 to 40 of this annual report.

SUFFICIENCY OF PUBLIC FLOAT

Based on the information publicly available to the Company and within the knowledge of the Directors, as at the latest practicable date prior to the issue of this annual report, there was sufficient public float of at least 25% of the Company's issued Shares as required under the GEM Listing Rules.

AUDITORS

BDO Limited will retire at the forthcoming AGM and a resolution for their reappointment as auditors of the Company will be proposed thereat.

On behalf of the Board

Kwai Sze Hoi Chairman Hong Kong 26 March 2024

The Corporate Governance Report is presented for the year ended 31 December 2023. The Company places high value on the corporate governance practice and the Board firmly believes that a good corporate governance practice can improve accountability and transparency for the benefit of the shareholders of the Company. The Board is committed to maintaining a high standard of corporate governance for the Company within a sensible framework. The Company has applied the principles as set out in the Corporate Governance Code (the "CG Code") as set out in Appendix C1 of the GEM Listing Rules during the year. The CG Code sets out the principles of good corporate governance, code provisions and recommended best practices. Issuers are expected to comply with the code provisions or devise their own code on corporate governance on the terms they consider appropriate provided that considered reasons are given. Throughout the reporting period, the Company had complied with the applicable code provisions of the CG Code and there had been no deviation by the Company.

The Company will continue to enhance its corporate governance practices appropriate to the conduct and growth of its business and to review its corporate governance practices from time to time to ensure they comply with the statutory requirements and regulations and the CG Code and align with the latest developments.

THE BOARD

Board Composition

As at 31 December 2023, the Board comprised six Directors, with two Executive Directors, one Non-Executive Director and three INEDs who possess the skills, experience and expertise either in the same industry or relevant to the management of the business of the Group. The biographies of the Directors are set out on pages 13 to 16 of this annual report under the "Biographies of Directors and Senior Management" section. The Board includes at least three INEDs with at least one INED possessing appropriate professional qualifications, or accounting or related financial management expertise at all times during the year.

Chairman and Chief Executive Officer

Code provision C.2.1 requires that the roles of the chairman and chief executive officer should be separate and not be performed by the same individual. Mr. Kwai Sze Hoi has been appointed as the Chairman of the Board who provides the Board with strong and consistent leadership. With the support of the company secretary of the Company ("Company Secretary"), he ensures that all Directors receive, in a timely manner, adequate information and are properly briefed on issues arising at the board meetings. He is responsible for ensuring that the Board works effectively.

Mr. Huang Xueliang is the chief executive officer of the Group who is responsible for the Group's strategic planning, business growth and development as well as overseeing different functions. The Board considers that the current segregation of duties make the Board and the operation of the Group function effectively.

Non-executive Directors

The INEDs are all professionals with valuable experience and expertise in legal, accounting or auditing in business areas who contribute impartial view and make independent judgment on issues to be discussed at Board meetings. Mr. Nie Rui and Dr. Li Weidong have been appointed for an initial term of three years commencing from 10 July 2018. On 21 June 2021, the letters of appointment of Mr. Nie Rui and Dr. Li Weidong were renewed and effective from 10 July 2021 for another term of three years. Mr. Cheung Sze Ming has been appointed for a term of three years commencing from 6 November 2020. On 1 October 2023, the letter of appointment of Mr. Cheung Sze Ming was renewed and effective from 6 November 2023 for another term of three years. The terms of the INEDs are subject to retirement by rotation and re-election provision under the Articles.

The Company had received confirmation of independence from each of the INEDs. The Board considered each of them to be independent by reference to the factors as set out in Rule 5.09 of the GEM Listing Rules. The INEDs had been expressly identified as such in all corporate communications of the Company that disclose the names of Directors.

Roles and Responsibilities of the Board

The Company is headed by the Board which is responsible for the leadership, control and promotion of the success of the Group in the interests of the Shareholders by directing and supervising its affairs and by formulating strategic directions and monitoring the financial and management performance of the Group.

Delegation to the Management

The management is led by the Executive Committee of the Company (which comprises all the Executive Directors of the Board) and has delegated powers and authorities to carry out the day-to-day management and operation of the Group, formulate business policies and make decision on key business issues. The Executive Committee shall have all powers and authorities of the Board except the following matters as set out in a formal schedule of matters specifically reserved by the Board:

- Publication of final, interim and quarterly results (if any) of the Company
- Dividend distribution or other distributions
- Major issues of treasury policy, accounting policy and remuneration policy
- Changes to group corporate structure or Board composition requiring notification by announcements
- Publication of the announcement for notifiable transactions and non-exempted connected transaction/ continuing connected transactions
- Non-exempted connected transactions/continuing connected transactions
- Notifiable transactions requiring Shareholders' approval
- Capital restructuring and issue of new securities of the Company
- Financial assistance to Directors

Board independence

To ensure independent views and input are available to the Board, the effectiveness of certain mechanisms and features of the Board's structure are reviewed annually. For instance, the efficiency and quality of Board meeting discussions and the time commitment and proper discharge of duties of Directors are evaluated and assessed annually. Further, since the listing of the Company, at least half of the Board has comprised of non-executive Directors, and members of all board committees have been independent non-executive Directors.

Board diversity policy

The Company has adopted a board diversity policy which sets out the approach to achieve and maintain diversity on the Board in order to enhance the effectiveness of the Board.

The Company seeks to achieve Board diversity through the consideration of a number of factors, including but not limited to gender, age, cultural and educational background, ethnicity, professional experience, skills, knowledge and length of service.

All Board appointments will be based on meritocracy, and candidates will be considered against objective criteria, having due regard for the benefits of diversity on the Board.

Selection of candidates will be based on a range of diversity perspectives, including but not limited to gender, age, cultural and educational background, professional experience, skills and knowledge. The ultimate decision will be made upon the merits and contribution that the selected candidates will bring to the Board.

The Nomination Committee will review the board diversity policy on an annual basis to ensure its continued effectiveness

For the purpose of implementation of the board diversity policy, the following measurable objectives were adopted:

- 1. at least one-third of the members of the Board shall be INEDs;
- 2. at least one of the members of the Board shall have obtained accounting or other professional qualifications; and
- 3. the Board shall have at least one member of a different gender.

The Board has achieved the measurable objectives in the board diversity policy.

DIRECTOR NOMINATION POLICY

The Board has adopted the policy which sets out (1) the principles which guide the Nomination Committee to identify and evaluate a candidate for nomination to (i) the Board for appointment or (ii) the shareholders of the Company for election, as a director of the Company; (2) the nomination procedures; and (3) the requirement to ensure that the Board has a balance of skills, experience and diversity of perspectives appropriate to the Company.

The Nomination Committee shall consider a number of factors in making nominations, including but not limited to the following:

- (a) Skills and Experience: The candidate should possess the skills, knowledge and experience which are relevant to the operations of the Company and its subsidiaries.
- (b) Diversity: Candidates should be considered on merit and against objective criteria, with due regard to the diversity perspectives set out in the Board Diversity Policy of the Company including but not limited to gender, age, cultural and educational background, ethnicity and the balance of skills and experience in board composition.
- (c) Commitment: The candidate should be able to devote sufficient time to attend Board meetings and participate in induction, trainings and other Board associated activities. In particular, if the proposed candidate will be nominated as an INED and will be holding his/her seventh (or more) listed company directorship, the Nomination Committee should consider the reason given by the candidate for being able to devote sufficient time to the Board.
- (d) Standing: The candidate must satisfy the Board and The Stock Exchange that he/she has the character, experience and integrity, and is able to demonstrate a standard of competence commensurate with the relevant position as a director of the Company.
- (e) Independence: The candidate to be nominated as an INED must satisfy the independence criteria set out in Rule 5.09 of the GEM Listing Rules.
- (f) Others: Such other perspectives that are appropriate to the Company's business plan and where applicable, may be adopted and/or amended by the Board and/or the Nomination Committee from time to time for nomination of directors.

If the Nomination Committee determines that an additional or replacement director is required, the Committee may take such measures that it considers appropriate in connection with its identification and evaluation of a candidate based on the criteria as set out above. The Nomination Committee may propose to the Board a candidate recommended or offered for nomination by a shareholder of the Company as a nominee for election to the Board. On making recommendation, the Nomination Committee may submit the candidate's personal profile to the Board for consideration. The Board may appoint the candidate as director to fill a casual vacancy or as an addition to the Board or recommend such candidate to shareholders for election or re-election (where appropriate) at the general meeting.

The Nomination Committee and/or the Board should review the overall contribution and service to the Company of the retiring director and the level of participation and performance on the Board. The Nomination Committee and/or the Board should also review and determine whether the retiring director continues to meet the criteria as set out above. The Nomination Committee and/or the Board should then make recommendation to shareholders in respect of the proposed re-election of director at the general meeting. Where the board proposes a resolution to elect or reelect a candidate as director at the general meeting, the relevant information of the candidate will be disclosed in the circular to shareholders and/or explanatory statement accompanying the notice of the relevant general meeting in accordance with the listing rules and/or applicable laws and regulations.

The Nomination Committee will conduct regular review on the structure, size and composition of the Board and this policy and where appropriate, make recommendations on changes to the Board to complement the Company's corporate strategy and business needs.

Induction, Support and Professional Development of Directors

All Directors have been given relevant guideline materials regarding the duties and responsibilities of being a Director, the relevant laws and regulations applicable to the Directors, duty of disclosure of interest and business of the Group and such induction materials will also be provided to newly appointed Directors shortly upon their appointment as Directors. All Directors have been updated on the latest developments of the Listing Rules and other applicable regulatory requirement to ensure compliance and enhance their awareness of good corporate governance practices. There is a procedure agreed by the Board to enable Directors, upon reasonable request, to seek independent professional advice in appropriate circumstances, at the Company's expenses in order to assist them to perform their duties to the Company.

The Directors confirmed that they had complied with the Code Provision C.1.4 of the Code on Directors' training. During the year, each Director had participated in continuous professional development by attending seminars/ workshops/reading materials (where appropriate) on the following topics to develop and refresh their knowledge and skills and has provided a record of training to the Company.

Name of Directors	Topics of training covered for all Directors
Mr. Kwai Sze Hoi	(1) corporate governance
Mr. Huang Xueliang	(2) finance
Ms. Cheung Wai Fung	(3) industry specific
Mr. Nie Rui	(4) regulatory
Dr. Li Weidong	(5) anti-corruption
Mr. Cheung Sze Ming	

Directors' Insurance

The Company has arranged appropriate insurance cover in respect of any legal action against the Directors in compliance with the requirements under the CG Code.

Directors' Attendance

The attendance of Directors at the meetings during the year:

	No. of meeting attended/eligible to attend				
		Audit	Remuneration	Nomination	Annual General
Name of Directors	Board	Committee	Committee	Committee	Meeting (Note)
Executive Directors					
Kwai Sze Hoi	4/4	N/A	N/A	N/A	1/1
Huang Xueliang	4/4	N/A	N/A	N/A	1/1
Non-executive Director					
Cheung Wai Fung	4/4	N/A	N/A	N/A	1/1
Independent Non-executive Directors					
Nie Rui	4/4	4/4	1/1	1/1	1/1
Li Weidong	4/4	4/4	1/1	1/1	1/1
Cheung Sze Ming	4/4	4/4	1/1	1/1	1/1
Total number of meetings held:	4	4	1	1	1

Note:

AGM for 2022 was held on 24 May 2023.

Upon reviewing (a) the confirmation of the time commitment given by each Director; (b) the directorships and major commitments of each Director; and (c) the attendance rate of each Director on the meeting(s), the Board is satisfied that all Directors have spent sufficient time in performing their responsibilities during the year.

Board Meetings and Proceedings

Regular Board meetings will be held at approximately quarterly intervals. The Directors have access to the advice and services of the Company Secretary and key officers of the company secretarial team for ensuring that the Board procedures as well as all applicable rules and regulations are followed.

With the assistance of the Company Secretary, the meeting agenda is set by the Chairman of the Board in consultation with other Board members. Board meeting notice was sent to the Directors at least 14 days prior to each regular Board meeting. Relevant meeting materials together with all appropriate, complete and reliable information are generally sent to all Directors and relevant committee members at least 3 days before each meeting to enable them to make informed decisions.

Minutes of Board meetings and Board committee meetings are drafted by the secretary of the meetings and recorded in sufficient details the matters considered and decisions reached, with draft and final versions being circulated to the Directors for their comment and records respectively. Originals of such minutes, being kept by the Company Secretary, are open for inspection at any reasonable time with reasonable notice by any Director.

If a Director has conflict of interest in a matter to be considered by the Board which the Board has determined to be material, the matter will be dealt with by a physical Board meeting rather than a written resolution. That Director will abstain from voting on the relevant Board resolution in which he/she or any of his/her associates has a material interest and he/she shall not be counted in the quorum present at the Board meeting. INEDs who, and whose close associates, have no material interest in the transaction are present at that Board meeting.

Board Committees

To assist the Board in execution of its duties and facilitate effective management, certain functions of the Board have been delegated by the Board to the Audit Committee, Remuneration Committee and Nomination Committee.

All of the members of the Audit Committee, Remuneration Committee and Nomination Committee are INEDs. Clear written terms of reference of all the Board Committees are given to the respective members of these Committees. Details of the Board Committees are set out below:

1. Audit Committee

The Audit Committee currently consists of three INEDs, namely Mr. Cheung Sze Ming (*Chairperson of the Committee*), Mr. Nie Rui and Dr. Li Weidong.

The specific written terms of reference of the Audit Committee is available on the websites of the Stock Exchange and the Company. The Audit Committee is primarily responsible for, among other matters, (a) making recommendations to the Board on the appointment, reappointment and removal of the external auditor; (b) reviewing and monitoring the external auditor's independence and objectivity and effectiveness of the audit process; (c) approving the remuneration and terms of engagement of external auditor; and (d) reviewing financial information and overseeing the financial reporting system, risk management and internal control procedures. The Audit Committee held four meetings during the year for, inter alia, reviewing the Group's annual results, the first quarterly results, interim results, the third quarterly results, the financial reporting and compliance procedures, the effectiveness of the risk management and internal control systems and discussing with the auditors about the audit plan.

2. Remuneration Committee

The Remuneration Committee currently consists of three members, namely Mr. Nie Rui (*Chairman of the Committee*), Mr. Cheung Sze Ming and Dr. Li Weidong.

The specific written terms of reference of the Remuneration Committee is available on the websites of the Stock Exchange and the Company. The Remuneration Committee is primarily responsible for making recommendation to the Board on (a) the Company's policy and structure of the remuneration of Directors and senior management; (b) the remuneration of INEDs; and (c) the specific remuneration packages of individual Executive Directors and senior management. Details of the remuneration of each of the Directors for the year are set out in note 10 to the consolidated financial statements. The Remuneration Committee has adopted the operation model where it performs an advisory role to the Board, with the Board retaining the final authority to approve the remuneration packages of individual Directors and senior management. The Remuneration Committee held one meeting during the year and performed the following:

- 1. Reviewed and approved the remuneration packages of all Directors and senior management of the Group to ensure that such remuneration is reasonable and not excessive.
- 2. Reviewed the staff policy and emolument policy of the Group.
- 3. Approved the revised terms of reference of the Remuneration Committee.

3. Nomination Committee

The Nomination Committee currently consists of three members, namely Dr. Li Weidong (*Chairman of the Committee*), Mr. Nie Rui and Mr. Cheung Sze Ming.

The specific written terms of reference of the Nomination Committee is available on the websites of the Stock Exchange and the Company. The Nomination Committee is primarily responsible for (a) reviewing the structure, size and diversity of the Board; (b) reviewing the Board Diversity Policy; (c) determining the policy for the nomination of Directors and identifying potential candidates for directorship; (d) making recommendations to the Board on the appointment, re-appointment, re-election or re-designation of Directors and succession planning for Directors; (e) assessing the independence of INEDs; and (f) reviewing the time commitment of each Director. When selecting and recommending candidates for directorship during the year, the Nomination Committee considered the candidates based on merit having regard to the experience, skills and expertise as well as the overall board diversity and made recommendations to the Board as appropriate for its consideration. The Nomination Committee held one meeting during the year and performed the following:

- 1. Reviewed the Board Diversity Policy of the Company.
- 2. Approved the re-election of Directors of the Company.
- 3. Reviewed the structure, size and composition including the skills knowledge and experience of the Board.

As adopted by the Board, the Board Diversity Policy aims to achieve diversity on the Board in the broadest sense in order to have a balance of skills, experience and diversity of perspectives to the business nature of the Company. Selection of candidates on the Board is based on a range of diversity perspectives, including gender, age, cultural and educational background, ethnicity, professional qualification and experience, skill, knowledge and length of service. The Nomination Committee will also assess the merits and contribution of any Director proposed for re-election or any candidate nominated to be appointed as Director against the objective criteria, with due regard for the benefits of diversity on the Board that would complement the Company's corporate strategy.

SECURITIES TRANSACTION OF DIRECTORS

The Company adopted the required standard of dealings set out in Rules 5.48 to 5.67 of the GEM Listing Rules as the code of conduct regarding directors' securities transactions of the Company. Upon the Company's specific enquiry, each Director had confirmed that during the year, they had fully complied with the required standard of dealings and there was no event of non-compliance.

ACCOUNTABILITY AND AUDIT

The Directors acknowledged their responsibilities to prepare the consolidated financial statements of the Group and other financial disclosures required under the GEM Listing Rules and the management has provided such explanation and information to the Board to enable it to make an informed assessment of the financial and other Board decisions. The Directors believe that they have selected suitable accounting policies and applied them consistently, made judgments and estimates that are prudent and reasonable and ensured the consolidated financial statements are prepared on a "going concern" basis. The auditor of the Company has made a statement about their reporting responsibilities in the Independent Auditor's Report.

The management has provided all members of the Board with monthly updates on internal financial statements so as to give the Directors a balanced and understandable assessment of the Group's performance, position and prospects.

RISK MANAGEMENT AND INTERNAL CONTROL

The Board has overall responsibility for the design, implementation, monitor and review of the Group's internal control system including the internal control and risk management for the Company to ensure their effectiveness and efficiency. The objective of internal control is to safeguard the Company's assets and ensure its accounting records are properly maintained, so that all the financial information is accurate and reliable. The Group has adopted a series of internal control policies and procedures designed to provide reasonable assurance for achieving the objectives including effective and efficient operations, reliable financial reporting and compliance with applicable laws and regulations, including those relating to the Company's environmental, social and governance performance and reporting. All employees are committed to continually enhancing the risk management measures to ensure that these measures work in line with the growth of our business strategies and integrated into day-to-day operation of the business. The Board shall at least annually review its risk management and internal control system.

Internal Controls

The Group has maintained internal control policies to provide sufficient guidelines for the management staff and employees of the Company to work efficiently under a standardised work procedure. The internal control policies cover various operating processes from risk assessment, financial reporting, cost management and staff recruitment. The internal control system is generally overseen by the executive Directors and senior management and is reviewed at least once a year. For cost effectiveness, the Group did not divert resources to establish a separate internal audit department. Nevertheless, the Board will continue to review at least annually the need for an internal audit department. During the year, the Group engaged an independent internal control consultant to perform the review on internal control of the Group, including financial, operational and compliance controls and risk management functions. The Board concluded that the Group has maintained effective internal control measures to ensure that the operations of the Group would be in full compliance with the CG Code and the applicable laws and regulations. The Board is committed to implementing an effective and sound internal control system to safeguard the interest of Shareholders and the Group's assets and the internal control systems would be reviewed annually.

Risk Management

In the course of conducting the business of the Group, the Company is exposed to various types of risks, including business risks, financial risks, environmental, social and governance risks, operation and other risks. The Board is ultimately responsible for the risk management of the Group and the risk management system is reviewed at least once a year. At operational level, a risk management team is in place to carry out risk identification and monitoring procedures. The risk management team consists of the operation staff, the Company Secretary and Mr. Kwai Sze Hoi. The objectives of the risk management process are to ensure that the operations of the Group would be in full compliance with the CG Code and the applicable laws and regulations enhance the governance and corporate management processes as well as to safeguard the Group against unacceptable levels of risks and losses. The risk management process of the Group would involve, among others, (i) risk identification and analysis exercise which involves assessment of the consequence and likelihood of risks and the development of risk management plans for mitigating such risks; and (ii) review of the implementation of the risk management plans and fine tune when necessary. During the year, the risk management process of the Group has been reviewed, and the Board considered that process was effective and adequate for the year.

Procedures and Internal Controls for Handling and Dissemination of Inside Information In handling and dissemination of inside information, the Group:

- (i) will conduct immediate dissemination once inside information is available and/or respective decision is made, except the inside information falling into the Safe Harbours of Securities and Futures Commission that allow non-disclosure:
- (ii) complies with applicable laws, rules and guidelines on disclosure of inside information issued by Securities and Futures Commission;
- (iii) decides and implements monitoring procedures regarding dissemination of inside information; and
- (iv) communicates with relevant persons about corporate information disclosure practices with respective training.

Anti-corruption and whistle-blowing

The Company takes a zero-tolerance approach to corruption or malpractice of any form throughout our operations. We strictly prohibit the acceptance of money or any other gifts from external entities such as customers, suppliers, contractors, authorities or other business partners. All employees are required to follow our Employee Handbook which details a set of guiding principles for responsible business conduct.

In support of our policies on ethical behaviours, the Group's whistle-blowing policy and grievance mechanism are in place to allow employees at all levels and those who deal with the Group (e.g. customers and suppliers) to raise concerns regarding any misconduct. To ensure whistleblowers have the freedom to report grievances without fear of reprisal, all cases are treated in strict confidence and submitted to designated personnel for further investigation. During the reporting year, there were zero cases of non-compliance with the relevant laws and regulations, including but not limited to the Prevention of Bribery Ordinance (Chapter 201 of laws of Hong Kong) relating to corrupt practices.

COMMUNICATION WITH SHAREHOLDERS

The Company had established a shareholders' communication policy and the Board reviews it on an annual basis. The Board is satisfied with the implementation and effectiveness of the Company's activities in communicating with Shareholders and investors during the reporting period. The Company communicates with the Shareholders mainly in the following ways: (i) the holding of AGMs and extraordinary general meetings, if any, which may be convened for specific purposes which provide opportunities for the Shareholders to communicate directly to the Board; (ii) the publication of announcements, annual reports, interim reports, quarterly reports (if any) and/or circulars as required under the GEM Listing Rules and press releases providing updated information of the Group; and (iii) the availability of latest information of the Group in the Company's website at http://www.oceanlineport.com.

There is regular dialogue with institutional Shareholders and general presentations are made when financial results are announced. Shareholders and investors are welcome to visit the Company's website to raise enquiries and/or communicate their views on various matters affecting the Company. The relevant contact details are available on the Company's website. The Directors, Company Secretary or other appropriate members of senior management of the Company respond to enquiries from Shareholders promptly. All Shareholders are also welcomed to attend general meetings of the Company to discuss matters relating to the Group.

Separate resolutions will be proposed at the general meetings for substantial separate issues, including re-election of retiring Directors. The Company's notice to the Shareholders for the AGM will be sent to Shareholders at least 20 clear business days before the meeting and notices of all other general meetings will be sent to the Shareholders at least 10 clear business days before the meetings.

All the Directors of the Company attended the AGM of the Company held on 24 May 2023 (the "2022 AGM") and the Chairman of the Board as well Chairman of each of the Board Committees made themselves available to answer questions at the 2022 AGM. External auditor was invited and attended the AGM to address shareholders' enquiries.

The forthcoming AGM will be held on 29 May 2024 which will be conducted by way of poll. The Chairman of the AGM and the chairman/members of the Board Committees will be available at the AGM to answer questions from the Shareholders. With the assistance of the Company Secretary, the Chairman of the meeting will explain the procedures for conducting a poll during the meeting.

SHAREHOLDERS' RIGHTS

Set out below is a summary of certain rights of the Shareholders as required to be disclosed pursuant to the CG Code.

Convening an Extraordinary General Meeting/Right to call Extraordinary General Meeting

Shareholder(s) representing at least 5% of the total voting rights of all the Shareholders having a right to vote at general meetings may send a request to the Company pursuant to Section 566 of the Companies Ordinance (Chapter 622 of the Laws of Hong Kong) ("CO"). The request must state the general nature of the business to be dealt with at the meeting, and may include the text of resolution that may properly be moved and is intended to be moved at the meeting. Requests may consist of several documents in like form. A request may be sent to the Company for the attention of the Company Secretary in hard copy form or in electronic form and must be authenticated by the relevant Shareholder(s). Such request will be verified with the Company's share registrar and the Company Secretary will request the Board to convene a general meeting within 21 days upon its confirmation that the request is in order. Such meeting must be held on a date not more than 28 days after the date of the notice convening the meeting and such notice must include notice of the resolution.

Section 568 of the CO provides that if the Directors do not within 21 days as stated above to call a general meeting, the Shareholders representing more than one half of the total voting rights of all of them, may themselves call a general meeting, but the meeting so convened must be called for a date not more than 3 months after the Directors become subject to the requirement to call a meeting. The meeting must be called in the same matter, as nearly as possible, as that in which that meeting is required to be called by the Directors. The business that may be dealt with at the meeting includes a resolution to be dealt with at the meeting. All reasonable expenses incurred by the Shareholders of this purpose must be reimbursed by the Company.

Putting forward Proposals at General Meetings/Right to Circulate Resolution at AGM

Section 615 of the CO provides that (i) shareholder(s) representing at least 2.5% of the total voting rights of all Shareholders; or (ii) at least 50 Shareholders having a right to vote on the resolution at the AGM may request the Company to circulate a notice of a resolution may properly moved or is intended to be moved at that meeting. Such request must identify the resolution to be moved at the AGM, must be authenticated by the relevant Shareholder(s) and sent to the registered office of the Company for the attention of the Company Secretary in hard copy form or in electronic form not later than 6 weeks before the relevant AGM or if later, the time when the notice of AGM is despatched.

Proposing a Person for Election as a Director

The procedures for Shareholders to propose a person for election as a Director are available for viewing on the Company's website.

Enquires from Shareholders

Shareholders should direct their enquiries about their shareholdings to the Company's share registrar, Tricor Investor Services Limited. Other Shareholders' enquiries can be directed to the Company Secretary of the Company whose contact details are shown on the Company's website.

CONSTITUTIONAL DOCUMENTS

During the year, there were several changes and updates on the Articles of Association of the Company being proposed in order to comply with the latest requirements of the GEM Listing Rules and other laws and regulations. Such proposed amendments were duly passed by way of special resolution at the annual general meeting of the Company held on 24 May 2023.

For the details of the proposed amendments, please refer to the announcement and circular of the Company dated 23 and 30 March 2023 respectively.

The amended and restated Articles of Association of the Company are available on the websites of the GEM of the Stock Exchange and of the Company

AUDITOR'S INDEPENDENCE AND REMUNERATION

The Audit Committee is mandated to review and monitor the independence of the auditor to ensure objectivity and the effectiveness of the audit process of the financial statements in accordance with applicable standard. Members of the Audit Committee was of the view that the Company's auditor, Messrs. BDO Limited ("BDO") is independent and had recommended the Board to re-appoint it as the Company's auditor at the 2023 AGM. The fee paid/payable to BDO for the year in respect of the audit services provided to the Company and its subsidiary amounted to RMB730,000.

ABOUT THE REPORT

Introduction of the Report

This report is the Environmental, Social and Governance ("ESG") Report (the "Report") of Ocean Line Port Development Limited (the "Company") and its subsidiaries (collectively, the "Group" or "We") for the current financial year. This Report summarises the Group's strategies, practices and vision regarding the ESG issues for the year of 2023.

Reporting Scope and Reporting Period

Unless otherwise stated, this Report covers the achievements to environmental protection and social development of two terminals that generate our major revenue and are operated by the Group, namely the Jiangkou Terminal and Niutoushan Terminal. This Report explains the work performance with respect to the environment and social of the Group from 1 January 2023 to 31 December 2023 (the "Year" or the "2023") in details.

Basis for Preparation

This Report is prepared in accordance with the Environmental, Social and Governance Reporting Guide (the "ESG Reporting Guide") set out in Appendix C2 of the Rules Governing the Listing of Securities (the "Listing Rules") on the GEM of The Stock Exchange of Hong Kong Limited (the "Stock Exchange"). This Report also complies with the "Comply or Explain" provision of the ESG Reporting Guide and the reporting principles of materiality, quantitative, balance and consistency. When preparing this Report, the Group adopted emission factors and international standards listed in the ESG Reporting Guide issued by the Stock Exchange using the same preparation method as the previous year. For details on applying materiality reporting principle, please refer to the section headed "Materiality Assessment" in this Report.

Contact of the Group

For details of the financial performance and corporate governance of the Group during the Year, please refer to the website (www.oceanlineport.com) of the Group and the Annual Report.

Your opinion is of great value to the Group. If you have any suggestion and feedback on this Report and the performance of the Group in respect of sustainable development, please post them to the principal place of business of the Company in Hong Kong, which is located at Room 2715–16, 27th Floor, Hong Kong Plaza, 188 Connaught Road West, Hong Kong.

Data Sources and Reliability Statement

The information disclosed in this Report comes from the Group's internal documents, statistical reports and relevant public materials. The Group confirms that the Report does not contain any false statement, misleading representation or material omission and take responsibilities for its contents as to the authenticity, accuracy and completeness.

Confirmation and Approval

The management team of the Group has confirmed to the board of directors (the "Board") of the Group that the ESG risk management and internal monitoring systems for the Year are effective.

This Report received approval at the meeting of the Board held on 26 March 2024 at Suite 2101, 21/F, Two International Finance Centre, 8 Finance Street, Central, Hong Kong. This Report is released in both English and Chinese versions. Should there be any discrepancies between the two versions, the English version shall prevail. The electronic version of this Report can be viewed on the website of the Stock Exchange and website of the Company.

MANAGEMENT OF ESG

Statement of the Board

As a responsible corporate citizen, the Group adheres to the concept of sustainable development, actively fulfils its corporate social responsibilities and incorporates ESG management into its business development decisions. In addition, the Group has been focusing on maintaining closer connections with different stakeholders.

The Group has established governance structure to strengthen the ESG management. The Board assumes full responsibility for the ESG issues of the Group and fully monitors related risks and opportunities. The Board is responsible for formulating management approach, strategies and goals in relation to the Group's ESG, regularly reviews the goals set by the Group and performance of the goals and review the strategies pursuant to the actual condition. To integrate the concept of sustainability and manage ESG issues effectively, the Group has established the ESG Working Group ("ESG Working Group") to help the Board to monitor and promote the implementation of various ESG strategies. The ESG Working Group is also responsible for assisting the Board to identify important issues and rank their priorities in order of importance, regularly report to the Board on the effectiveness of the ESG system and performance of the Group and prepare the annual ESG report.

In the future, the Board will continue to monitor and improve the Group's measures and performance on sustainability and commit to create long-term values for all stakeholders and the communities where the business is located.

Management structure

The Board

• The E

 The Board is responsible for monitoring ESG issues, including formulating related approach and strategies.

ESG Working Group

The ESG Working Group is responsible for assisting the Board to execute various daily management works for ESG issues.

Functional Departments

• Each functional department is responsible for enforcing various measures for ESG issues formulated by the Group.

Identification and Communication with Stakeholders

In the course of its operations, the Group continues to pay attention to major issues of interest of the stakeholders. The Group understands the expectations and needs of its stakeholders through comprehensive and transparent communication, and continues to improve the Group's sustainable development strategies and plans based on the opinions of its stakeholders, so as to consolidate mutual trust and cooperative relations and jointly achieve its sustainable development plan, create a future with the coexistence of sustainable economic growth, environmental friendliness and social development.

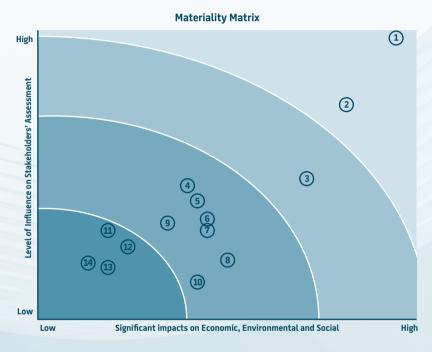
Information of Stakeholders

Stakeholders	Possible matters involved	Communication and response
Stock Exchange	Compliance with the Listing Rules and timely and accurate publication of announcements	Meeting, training, seminar, programme, website update and announcement
The government	Compliance with laws and regulations, attention to social welfare and prevention of tax evasion	Interaction and inspection, governmental inspection, tax return and other information
Suppliers	Payment schedule and stable demand	On-site investigation
Investors	Corporate governance system, business strategies and performance and investment returns	Company's website, general meeting, provision of financial report or business report for investors, media and analysts
Media	Corporate governance, environmental protection and human rights	Notice published on the Company's website
Customers	Product/service quality, reasonable price, service value, labour protection and work safety	On-site inspection and after-sales service
Employees	Rights, interests and welfare, employee remuneration, training and development, working hours and work environment	Holding of team activity, training and interview, distribution of staff manual and internal memorandum
Community	Community environment, employment and community development and social welfare	Development of social welfare sponsorship and donation

Materiality Assessment

In order to ensure that this Report has fully covered and responded to the major concerns of stakeholders, in addition to regular communication with stakeholders, the Group has also referred to various resources of internal policies, industry trends and Material Map by Sustainability Accounting Standards Board to identify issues with potential and actual impact to the Group's sustainable development.

The Group analysed and prioritised the ESG issues identified based on certain factors such as its strategy, development and objectives, and the results are as follows:



	ESG issues				
1.	Health and safety	8.	Anti-corruption		
2.	Product responsibility	9.	Water consumption		
3.	Labour standards	10.	Community investment		
4.	Climate change	11.	Supply chain management		
5.	Energy consumption	12.	Waste generation		
6.	The environment and natural resources	13.	Employment		
7.	Development and training	14.	Emissions		

ENVIRONMENT

Summary of Environment

The Group is an inland terminal operator in the People's Republic of China (the "PRC"), and mainly operates two port terminals, namely, Jiangkou Terminal and Niutoushan Terminal, both of which are situated in Chizhou City, Anhui Province, the PRC. Our services principally consist of the uploading and unloading services of bulk cargo, the uploading and unloading services of containers, storage services and other relevant ancillary port services.

The Group has established a safety and environment department, led by a senior management member, for supervising and managing issues relating to environmental protection and emission of hazardous dust and materials, in order to ensure the Group's compliance with existing requirements on environmental protection during its business operations.

The Group strictly adheres to a series of national and local municipal government's laws on environmental protection by the state and local governments in the course of all business activities and production processes. During the Year, we obtained all necessary local and national permits as well as various emissions approvals and licenses, including but not limited to Port Operation License (港口經營許可證), Statement of Compliance of a Port Facility (港口設施保安符合證書), Road Transportation Operation License (道路運輸經營許可證), Affiliate Permit for Handling Hazardous Goods at Ports (港口危險貨物作業附證).

During the Year, the Group complied with all environment-related laws, including but not limited to the Water Pollution and Prevention Law of the PRC (《中華人民共和國水污染防治法》), the Law of the PRC on the Prevention and Control of Atmospheric Pollution (《中華人民共和國大氣污染防治法》), the Solid Pollution and Prevention Law of the PRC (《中華人民共和國固體廢物污染環境防治法》), Cleaner Production Promotion Law of the PRC (《中華人民共和國環境保護法》). 民共和國清潔生產促進法》) and the Environmental Protection Law of the PRC (《中華人民共和國環境保護法》). Meanwhile, we were not involved in any confirmed non-compliance relating to environmental protection that would have a material impact on the Group.

The Group and Environment

Intensive transportation and cargo handling activities at our terminals generate limited noise and cause water and dust pollution. In regard to this, the Group has established internal environmental policies and engaged a third-party agency with professional qualifications for conducting environment assessment of the Group. We hope to ensure observance of legal obligations and requirements for normal operation through regular monitoring and inspection.

In order to effectively control dust and water pollution, we have implemented the following environmental protection measures:

- Setting up dust screens, dust-prevention walls and nets;
- Setting up water spraying equipment and improving the sprinkling system; and
- Setting up dust inspection system.

Emissions

This Report is prepared in accordance with the ESG Reporting Guide of the Stock Exchange with a focus on direct greenhouse gas ("GHG") emissions (Scope 1) and energy indirect GHG emissions (Scope 2), whereas other indirect GHG emissions (Scope 3) are excluded from the Report. The Group's main source of direct GHG emissions is the use of gas cooking appliances and vehicles, and the main source of indirect GHG emissions is the consumption of purchased electricity.

To support our port logistic services, in addition to private vehicles for customers pick up, we are also equipped with loaders, tractors, sprinkler trucks and shuttle buses. We regularly conduct routine inspection to keep the vehicles at their optimal condition, thereby improving fuel consumption efficiency and ensuring road safety.

The Group is aware of the increasingly stringent laws and regulations in relation to environmental protection. Therefore, we are gradually using electric machines to replace the traditional diesel-powered horizontal transport machines at our ports with high emissions. The Group has prepared a Survey on Horizontal Transport Machine at Port and the Implementation of 'Replacing Diesel with Electricity' to record the progress of "replacing diesel with electricity".

During the Year, we generated a total of 1,523.96 kg of nitrogen oxides (NO_x), 112.82 kg of particulate matter (PM), 2.62 kg of sulphur oxides (SOx) and 8,789,957.17 kg of CO_2 e in GHG emissions, with details of the emission data set out below:

KPI — Emissions ¹	Emissions ¹ Unit				Da	nta
KPI A1.1	Source	2023	2022	Type of emissions	2023	2022
Emissions — Vehicle emission	s data					
	Kilometres travelled by vehicles	362,044.36 km	230,354.13 km	Nitrogen oxides (NO _x)	1,523.96 kg	658.83 kg
				Particulate Matter (PM)	112.82 kg	48.27 kg
	Units of fuel cor	nsumed by vehicles				lea.
	Diesel	158,016.22 litre	107,116.41 litre	Sulphur oxides (SO _x)	2.62 kg	1.82 kg
	Petrol	5,393.32 litre	6,374.69 litre			

The calculation of emissions is based on "How to prepare an ESG Report — Appendix 2: Reporting Guidance on Environmental KPIs" issued by the Stock Exchange.

KPI — GHG emissions ²		Uni	Data		ata	
KPI A1.2	Source	2023	2022		2023	2022
GHG emissions in total						
Scope: Direct GHG emissions fr	om operations that	are owned or controlled	by the Company			
Scope 1 – Direct GHG	Fuel consumptio	n		Amount of	emissions	
Emissions from combustion of fuels in mobile sources	Diesel	158,016.22 litre	107,116.41 litre			
controlled by the Group	Petrol	5,393.32 litre	6,374.69 litre		437,514.89	309,064.11
, ,	Liquefied petroleum gas ³	1,575.00 litre	N/A	kg CO ₂ e	kg CO ₂ e	kg CO₂e
Scope 2 — Energy indirect GHG emissions	Purchased electricity	14,648,482.00 kWh	12,906,374.00 kWh		8,354,029.28 kg CO ₂ e	7,360,505.09 kg CO ₂ e
GHG emissions removals	Newly planted trees	69 trees	N/A		(1,587.00) kg CO ₂ e	N/A
Total GHG emissions		'			8,789,957.17 kg CO ₂ e	7,669,569.20 kg CO ₂ e
Intensity of total GHG emission	is				41,074.57 kg CO ₂ e/ employee ⁴	35,507.26 kg CO ₂ e/ employee

During the Year, the intensity of total GHG emissions increased by 15.68% as compared to the previous year. The increase was mainly due to the recession of the pandemic, leading to the resumption of normal business operations, which in turn has caused an overall rise in emissions. The Group is committed to achieving the GHG emissions targets, but due to the actual business conditions, the targets set in the previous year could not be achieved successfully. Looking forward, the Group will spare no effort in controlling the GHG emissions of the Group. We aim to achieve the goal of maintaining or reducing the intensity of total GHG emissions in the next year, using 2023 as the baseline year, through measures such as vehicle management, energy-saving policies, and green initiatives.

GHG emissions are presented on a CO₂-equivalent basis with reference to, but not limited to, "Greenhouse Gas Protocol: Corporate Accounting and Reporting Standards" published by the World Resources Institute and the World Business Council for Sustainable Development, "Notice on Improving the Reporting and Verification of GHG Emissions of Enterprises of Certain Key Industries in the Period of 2023-2025 (《關於做好2023-2025年部分重點行業企業溫室氣體排放報告與核查工作的通知》)" published by the Ministry of Ecology and Environment of the PRC, "Global Warming Potential Values" from the "Sixth Assessment Report" provided by the Intergovernmental Panel on Climate Change (IPCC), "How to prepare an ESG Report — Appendix 2: Reporting Guidance on Environmental KPIs" issued by the Stock Exchange.

Relevant data is disclosed from 2023.

⁴ At 31 December 2023, the total number of employees of the Group was 214 (2022: 216). This data will also be used for the calculation of other intensity-related figures.

Waste Generation

The Group adheres to the principles of waste management and is committed to the rational management and disposal of waste generated from its business activities. The Group maintains high standards of waste reduction, educates its employees on the importance of sustainable development and provides them with relevant support to enhance their skills and knowledge in sustainable development. Due to the nature of its business, the Group does not generate significant amounts of hazardous waste in its day-to-day operations and therefore no related goals have been established. Nevertheless, we endeavour to reduce waste. If any hazardous waste is generated, the Group will engage qualified chemical waste collectors to handle such waste in order to comply with the relevant environmental laws and regulations.

The main non-hazardous waste generated from our operations is paper. To reduce waste generation, we actively promote a "paperless" work environment and have implemented relevant measures, including but not limited to:

- Adopting an electronic mode of operation to centralise the processing of documents and files; and
- Regularly communicating environmental messages to employees, such as requiring employees to print on both sides and reuse paper printed on only one side in order to minimise paper consumption.

During the Year, we generated a total of 17.90 tonnes of non-hazardous waste and details of the emission data are set out below:

KPI — Non-hazardous waste	Unit and Data	
KPI A1.4	Source	2023⁵
Non-hazardous waste emissions		
	Paper	17.90 tonnes
Total emissions of non-hazardous waste		17.90 tonnes
Intensity of total non-hazardous waste emissions		0.08 tonnes/employee

The Group is committed to reducing emissions of non-hazardous waste. We aim to achieve the goal of maintaining or reducing the intensity of total non-hazardous waste emissions in the next year, using 2023 as the baseline year.

⁵ Relevant data is disclosed from 2023.

Use of Resources

Energy Consumption

In its daily operation, the Group's direct energy consumption is diesel and petrol consumed by vehicles and liquefied petroleum gas (LPG) for gas cooking appliances, while indirect energy consumption includes purchased electricity. Our electricity consumption is mainly for the purpose of daily operation of the Group's office and the machines and equipment at the terminals. With respect to the office operation, electricity is required for maintaining the operation of air conditioners, computers and other office equipment. Meanwhile, our machines and delivery equipment at the terminals, including conveyors belts and cranes, also need electricity to drive.

To effectively use the Group's resources, we have taken the following measures to save electricity in the Group's office:

- Switch off the lightings and electrical appliances when not in use to reduce energy consumption;
- Maintain the indoor temperature at an optimal level and switch off the air conditioner when it is not needed;
- Switch off the air conditioner and lightings after office hours and in idle rooms; and
- Our staffs are required to switch their computers and other equipment into hibernation mode or turn them off when they leave the office, including when paying visits to clients and during lunch hour.

Besides, we will strictly control the consumption of electricity by each machine and equipment item in order to reduce the electricity consumption of the machines and equipment items at our terminals. Each and every production unit will, on a regular basis, inspect and control the electricity consumption of each machine and equipment. They will actively look into the reason when a certain machine and equipment item in a certain month consume more electricity than it does in other months and implement corresponding measures to reduce electricity consumption of the equipment.

In addition, our equipment department will carry out regular maintenance of the machines and equipment. We have put in place a set of maintenance specification, e.g. 1,000 hours of maintenance specification. Our equipment department will carry out a set of maintenance procedures according to our maintenance specification when our equipment items have been operated beyond a stipulated number of hours to ensure our equipment items are in effective operation and reduce unnecessary consumption of resources.

Details of the Group's energy consumption emission data are set out below:

KPI — Energy consumption ⁶	Unit and Data		
KPI 2.1	Source	2023	2022
Direct energy consumption emission	ons ⁷		
	Diesel	1,691,284.72 kWh	
	Petrol	52,268.60 kWh	N/A
	Liquefied petroleum gas	11,441.25 kWh	
Indirect energy consumption emiss	sions		
	Purchased electricity	14,648,482.00 kWh	12,906,374.00 kWh
Total emissions from energy consumption		16,403,476.57 kWh	12,906,374.00 kWh
Intensity of total energy consumption emissions		76,651.76 kWh/employee	59,751.73 kWh/employee

During the Year, the Group has expanded its energy consumption emissions data to better align with the disclosure regulations of the Stock Exchange. As such, the target regarding electricity consumption intensity established in the previous year will be adjusted accordingly. The Group aims to achieve the goal of maintaining or reducing the intensity of total energy consumption emissions in the next year, using 2023 as the baseline year.

The unit conversion method for energy consumption data is customized with reference to the "Energy Statistics Manual" published by the International Energy Agency.

Relevant data is disclosed from 2023.

Water Consumption

Due to the nature of the Group's business, water consumption is minimal, primarily arising from the daily use of water by employees in the office during working hours, and does not include hazardous wastewater. The domestic sewage is discharged directly into the municipal sewage network. Due to the geographical location of the Group's operations, there are no issues in sourcing water that is fit for the purpose.

To reduce the incidence of water pipes freezing and leaking due to the severe cold weather in winter, the Group regularly uses antifreeze materials to insulate the pipes, protecting them from low temperatures and further preventing the waste of water resources. Although the Group's water consumption is minimal, it remains committed to reducing its environmental impact by fostering and enhancing a water-saving culture among its employees.

Details of the Group's water consumption emission data are set out below:

KPI — Water consumption		Unit and Data	
KPI A2.2	Source	2023	2022
Emissions from water consumption			
	domestic water	27,587.00 m ³	27,252.33 m ³
Total emissions from water consumption		27,587.00 m ³	27,252.33 m ³
Intensity of total water consumption emissions		128.91 m³/ employee	126.17 m³/ employee

During the Year, the intensity of total water consumption emissions increased by 2.17% as compared to the previous year, indicating a stable level of emissions and achieving the target established in the previous year. The Group aims to achieve the goal of maintaining or reducing the intensity of total water consumption emissions in the next year, using 2023 as the baseline year.

The Environment and Natural Resources

The offices of the Group in their daily operations do not have significant impacts on environment or natural resources. The Group has always adhered to the principle of environment and natural resources protection in the course of its operations, and strives to avoid causing significant impacts on the environment or over-consumption of natural resources.

Climate Change

In response to the international community's concern on climate change, the Group has included climate changerelated risks as one of the ESG issues, and made relevant disclosures based on the recommendations of the Task Force on Climate-related Financial Disclosures.

The Group's analysis of potential financial risks brought by climate change and response strategies are as follows:

Risk type	Possible financial effects Low Medium High	Short-term (during the Year)	Medium-term (1 to 3 years)	Long-term (4 to 10 years)	Response strategy
Physical risks	Acute Extreme weather conditions such as intensified floods leading to asset loss or supply chain interruption Chronic				Develop safety rules and contingency plans in response to extreme weather conditions Adopt energy saving policies and
	Continuous high temperature and extreme hot weather leading to increased electricity consumption, consequently affecting operation cost				green measures to avoid excessive consumption of natural resources
Transitional risks	Policies and regulations More stringent climate policies and regulations, such as stricter power constraints, may increase compliance cost and operating cost				Strictly implement emissions reduction measures, such as vehicle management measures, to maintain a low emissions level
	Market Consumers turned to be more active in environmental protection, resulting in a decrease in income				Adhere to the Group's sustainable development philosophy, strictly control services and operation processes to meet consumer and market expectations

Although the climate change risks identified by the Group do not have a significant impact on its business, the Group will also review the potential impact of climate change on its business annually and adopt corresponding measures to reduce any potential risks.

SOCIETY

Employment and Labour Standards

Overview of Human Resources

We strongly believe that employees are the crucial cornerstone of corporate growth and an indispensable part of sustainable development. Therefore, we wish to attract and retain talents through competitive compensation and welfare mechanism and quality promotion opportunities. The Group strives to safeguard the statutory benefits of all of our employees, and strictly adheres to various labour laws and regulations in the PRC, including but not limited to the PRC Labour Law (《中華人民共和國勞動法》), the PRC Labour Contract Law (《中華人民共和國勞動合同法》), and the PRC Social Insurance Law (《中華人民共和國社會保險法》).

Furthermore, we hope to continuously enhance our service quality and increase the development opportunities for employees. Therefore, we provide a series of training to employees to improve their knowledge regarding business operation and safety quidelines.

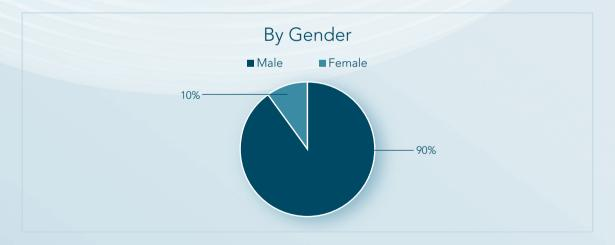
During the Year, the Group strictly complied with the labour laws and relevant regulations in the PRC and was not involved in any confirmed non-compliance relating to employment that would have a material impact on the Group.

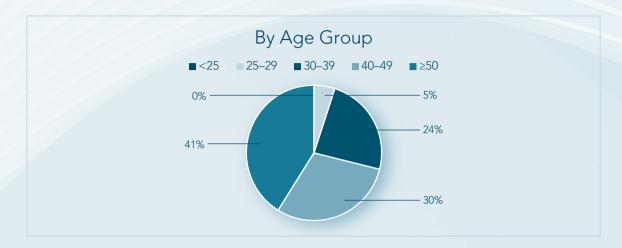
Employment

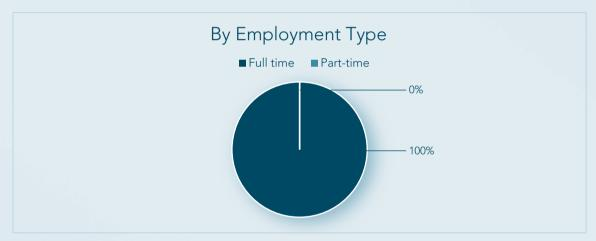
The Group has prepared the Staff Handbook (《員工手冊》) in accordance with applicable labour laws and regulations, covering various policies on human resources, including but not limited to, recruitment and promotion procedures, training, performance assessment management, salary and benefits, working hours, leave and other vacations (including marriage leave, bereavement leave, work-related injury leave and maternity leave).

At 31 December 2023, the Group has in total 214 (2022: 216) employees. Details of the employees are as follows:

Total number of employees		
	2023	2022
Total number of employees	214	216
By gender		
Male	193	195
Female	21	21
By age group		
< 25	1	3
25–29	10	9
30–39	51	54
40–49	64	70
≥ 50	88	80
By employment type		
Full time	214	216
Part time	0	0
By geographical region		
Mainland China	213	215
Hong Kong	1	1







During the Year, a total of 23 (2022: 28) employees of the Group resigned. The following sets out the statistics of employee turnover:

Employee turnover rate	5 ₈	
	2023	2022
Total turnover rate	11%	13%
By gender		
Male	11%	12%
Female	5%	19%
By age group		
< 25	100%	0%
25–29	30%	0%
30–39	10%	26%
40–49	3%	7%
≥ 50	14%	11%
By geographical region		
Mainland China	11%	13%
Hong Kong	0%	0%

Recruiting and Retaining Talents

We believe that the Group's business success and development depend on the contribution and devotion from our employees. Hence, we actively make resource investments and provide favourable compensation and benefit packages to attract and motivate talents. We have in place a clear incentive policy, and, based on the competence and performance of staff, grant rewards to them accordingly, so as to enhance employees' motivation.

In addition, we determine fair compensation based on employee contribution and market standards. We have established a comprehensive staff performance assessment mechanism to unify evaluation criteria regarding performance of each employee during the year, with the evaluation results linked to staff salary and annual performance bonus.

Overall employee turnover rate = (number of employees who left during the year/number of employees at the end of the year) x 100%; employee turnover rate by category = (number of employees by category who left during the year/number of employees by category at the end of the year) x 100%.

Welfare and Leave

The Group has adopted a standardised working hour system, pursuant to which, the daily working time of employee is kept within eight hours and the weekly working time is limited to within 40 hours. The Group ensures that the staffs are entitled to all statutory holidays, as well as marriage, bereavement, maternity leave and paid annual leave, in strict compliance with the national requirements. Meanwhile, we make social security contributions for all our staffs, including unemployment, medical, maternity, work-related injury, pension and housing provident funds. In order to ensure the personal health of employees and maintain a safe work environment, all employees are required to go through the health check organised by the Group before induction. We genuinely care about the physical and mental health of employees, and encourage them to participate in the sport, cultural and leisure activities organised by the Group to stay healthy both physically and mentally.

Tolerance

The Group strives to provide an all-embracing and harmonious work environment with zero harassment or discrimination being tolerated. All recruitment, promotion and termination decisions are solely based on performance and carried out through fair and transparent procedures, regardless of race, skin colour, nationality, religion, gender, age and disability. In the course of operation, we will not use illegal means of violence, threatening or activity restriction etc. to force employees to work.

Diversity Policy

We attach great importance to the non-discrimination principle of management and strive to create a diversified working environment. In terms of Board composition, the Group has established a Director nomination procedure which enables the Group's shareholders to recommend any eligible person to stand for the election of Director.

Pursuant to our board diversity policy, recommendation for Board candidates will be based on different backgrounds and expertise, criteria of recommendation include but not limited to gender, age, cultural and educational background, professional knowledge, skills and relevant experience. Elected Directors should have certain advantages in the above criteria and are able to bring contribution to the Board. At least one male Director and one female Director should be included in the elected Directors in order to achieve board diversity. The Board comprises Directors with sufficient relevant experience and from various professional backgrounds, including financial accounting, as well as male and female members, as a result, we consider the current composition of the Board of the Group satisfies the requirements of diversity policy. The nomination committee is responsible for conducting continuous review on the Board composition to ensure the requirements of diversity policy are satisfied.

Save for the Board, we also implement non-discrimination and diversity policy in the working environment of general employees. The current employee structure of the Group comprises both male and female employees, both of which are entitled to similar career development opportunities and welfare. We will continue to refine our diversity policy in the future, including increasing the proportion of female in the employee structure.

Health and Safety

We attach great importance to occupational health and are committed to create a safe and healthy working environment for our staffs.

The Group is in strict compliance with all applicable national and local laws and regulations in relation to health and safety, including the Work Safety Law of the PRC (《中華人民共和國安全生產法》), the Law of the PRC on the Prevention and Treatment of Infectious Diseases (《中華人民共和國傳染病防治法》) and the Law of the PRC on the Prevention and Control of Occupational Diseases (《中華人民共和國職業病防治法》), etc.

The Group did not have any fatalities in the past three years, including the Year. However, the Group had one case of work injury during the Year (2022: 3 cases) and the number of working days lost was 65 days (2022: 703 days). The Group reported the case to the local department of work injury of the Ministry of Human Resources and Social Security immediately after the incident and gathered an understanding through on-site video, witnesses and testimonies. During the period of the employee's injury, the Group also arranged for management to offer consolation, and provided corresponding work arrangements in accordance with the relevant provisions of the Civil Code of the PRC (《中華人民共和國民法典》). The Group will periodically update our Staff Manual for Safety Production (《員工安全生產手冊》) to clarify the requirements for internal safety operation procedures, committing to provide a safe and healthy working environment.

The Group has placed social insurance for all staffs in compliance with the law to ensure that those who experienced work-related incidents can obtain adequate medical coverage. We have held a special meeting concerning the incident to enhance education and reinforce the awareness of our staffs regarding protection and safety.

In order to enhance our staffs' safety awareness and ability to prevent accident, we have developed the Operation Procedures for Safety Production (《安全生產操作流程》), which primarily comprise the details and key points for safety operation in each high-risk work, including operations of uploading and unloading packaged goods, clearing up vessels and importing bulk cargoes. In addition, our Staff Manual for Safety Production (《員工安全生產手冊》) has set out safety working procedures, proper wearing of labour protection items and safety operation rules for each production unit.

Meanwhile, we have set up a safety committee which is responsible for organising safety training programmes and activities. Our safety committee will also update the Staff Manual for Safety Production (《員工安全生產手冊》) from time to time in accordance with applicable safety laws and regulations to ensure our operation procedures are executed in strict compliance with national requirement.

Moreover, we have implemented a series of measures, so as to create a favourably comfortable and healthy work environment:

- Timely maintain our machines and equipment to ensure their proper operation;
- Ensure that all staffs are equipped with adequate labour protection items; and
- Carry out fire prevention and fire safety training and drills on a regular basis.

Development and Training

We firmly believe that employees' skills and experience are crucial cornerstones for the long-term development of the Group, and continuing education enables our employees to remain competitive in the industry. Therefore, we prepare Annual Training Plan every year and strive to enhance our employees' performance by providing on-the-job training and mentoring.

We expect to raise employees' awareness on safety by providing a series of safe operation training. The training includes but is not limited to delivering important tips for machine operations and safe operation procedures for respective positions. We also hold training sessions on safety regulations for employees above the middle level to keep them informed of major national safety laws and regulations and ensure our stringent compliance with the related national laws and regulations in our daily operations.

In addition, we provide orientation training to newcomers and assist them to fit themselves in the new work environment. The training includes but is not limited to the Group's management system, corporate culture and safe production and skill training. Pre-employment training also equips our employees with adequate work knowledge, which further enhances our efficiency and work quality.

During the Year, the total training hours we provided to our employees amounted to 2,315 hours (2022: 2,147 hours). Statistics in respect of development and training are set out below:

Percentage of employees trained ⁹	2023	2022
Total employees trained	79%	68%
By gender		
Male	90%	91%
Female	10%	9%
By employee category		
Entry-level employees	91%	85%
Middle-level employees	7%	9%
Senior-level employees	2%	6%

Percentage of total employees trained = (number of employees trained during the year/number of employees at the end of the year) x 100%; percentage of employees trained by category = (number of employees by category trained during the year/total number of employees trained during the year) x 100%.

Average training hours ¹⁰	2023	2022
Average training hours of total employees trained	10.82	9.94
By gender	10.02	7.74
Male	10.18	10.06
Female	16.71	8.79
By employee category		
Entry-level employees	10.81	4.19
Middle-level employees	12.54	60.45
Senior-level employees	7.71	21.40

Labour Standards

The Group is committed to the protection of human rights and complies with all laws and regulations relating to labour standards, including but not limited to the Labour Law of the PRC (《中華人民共和國勞動法》).

To prevent the hiring of child labour, we have strict requirements for screening employees. During recruitment, the Group requires applicants provide information such as identity cards, proof of highest academic qualifications, professional certificates (e.g. work certificates for technical positions) and certificates of termination of employment from their previous organisations for verification of identity. To prevent forced labour, the Group has outlined rights related to working hours and rest periods in the Staff Handbook (《員工手冊》).

If any non-compliance with child labour or forced labour regulations is discovered, the Group will initiate an immediate investigation and, if the allegations are found to be true, will impose appropriate penalties on the non-compliant employees. The Group may also terminate the employment contracts with the relevant employees and take legal action accordingly.

During the Year, the Group was not aware of any material non-compliance with laws and regulations relating to the employment of child labour and compulsory labour.

Average training hours= (number of training hours by category during the year/number of employees by category at the end of the year).

Operating Practice

Supply Chain Management

As an inland terminal operator, good supply chain management is paramount to our success.

Terminal operation mainly requires machines, equipment components and consumables (such as fuel, electricity and water). As such, during the Year, our main suppliers comprised fuel suppliers, conveyor belt and equipment components suppliers. During the Year, we had a total of 59 suppliers (2022: 60 suppliers), all of which were from the PRC. All suppliers have been carefully assessed and are subject to regular monitoring by relevant personnel.

To ensure quality, we have set up a range of standards for selecting suppliers and internal policies on supply chain management, including but not limited to (1) product quality; (2) capacity and reputation; (3) pricing of products; (4) timely supply of goods. Our purchasing staffs will assess suppliers regularly based on the above standards and to phase out the unqualified suppliers. Considering the potential environmental and social impacts of the supply chain, the Group prioritises potential suppliers who promote the use of environmentally friendly products and services, as well as those who are committed to occupational health and safety, labour rights, and compliance with laws and regulations, aiming to bring a positive impact to the entire supply chain.

Product Responsibility

As an inland terminal operator in the PRC, we focus on the provision of port logistic services (including the uploading and unloading of cargo, temporary storage services prior to/or after shipments and short distance land transport services. We place great emphasis on service quality and strive to improve and enhance service quality. All the businesses operated by the Group are in compliance with the state and regional laws and regulations in relation to product liability, including but not limited to Law of the PRC on the Protection of Consumer Rights and Interests (《中華人民共和國消費者權益保護法》) and Tort Law of the PRC (《中華人民共和國侵權責任法》).

During the Year, the Group had no non-compliance with relevant laws and regulations in relation to health and safety, advertising, labeling and privacy issues.

Quality Control

The Group has set up a comprehensive quality control system, which includes the quality control policy and standard operating procedures during our course of business to ensure the consistent quality of our services.

To ensure effective quality control, we only procure equipment components, machines and other supplies required in our operation from recognised suppliers. The procurement department is responsible for the management of our equipment. We select qualified suppliers with caution based on internal assessment standards (such as product quality and pricing). Meanwhile, all the equipment will be inspected by the procurement department upon receipt to ensure that the material and equipment purchased by the Group satisfy quality standards.

The equipment items used in port logistic services include portal cranes, belt conveyors, loaders, forklifts and container trucks. As the aging or damage of equipment affects our quality consistency, our procurement department performs full-dimensional inspection and maintenance on all equipment every two years and the findings of inspection will be recorded in regular inspection reports to ensure quality standard.

The Group has set up a complaint and feedback system. Customers may provide feedbacks through calls, email or SMS in the event that they are unsatisfied with our service quality. Upon receiving the opinion or complaint of customers, the management will timely understand the case and take measures according to the actual situation. In addition, the sales department will perform a customer satisfaction survey at the end of each year, to receive customers' feedback on the service quality of the Group. Based on the results of questionnaires, we will analyse and review our service quality and provide corresponding trainings to employees where appropriate.

During the Year, the Group did not receive any complaint in relation to our product and services (2022: 0 cases).

Intellectual Property Rights

In 2017, the Group registered the trademark and domain name for its brand "Ocean Line Port Development Limited" and domain name "www.oceanlineport.com", and the brand and domain name has thereby been under the legal protection of intellectual property ("IP") rights.

We believe that brand and IP are crucial to the success of the Group. The Group takes multiple measures to protect its IP rights to prevent the misuse or leakage of such rights. Employees are also prohibited from disclosing or exploiting any patents and trademarks to any third party. In the event of any infringement of our IP rights, we will deter infringers from continuing such behaviour and will take further action if the infringement persists.

During the Year, the Group did not encounter any incidents of controversies, disputes and claims relating to the IP rights against any third parties.

Privacy Policies

We endeavour to establish long-term and trusting relationships with customers. In order to enhance the customers' confidence in our Group, we are committed to avoid the disclosure of confidential information of customers to third parties and to maintain and process the confidential information of customers prudently.

The Group requires employees to use the computers provided by the Company only to save customer information. Our information management department is responsible for monitoring and ensuring the proper operation of the company's network and servers to prevent and detect any unauthorised access.

The Group required employees to sign the Employee Service Commitment (《員工服務承諾書》) to undertake to abide by the confidentiality duties and strictly observe the Company's confidentiality to safeguard the interests of the Group. In addition, the Group's Staff Handbook (《員工手冊》) set out the content and scope of confidentiality of employees, confidentiality obligations and liabilities for default. According to the Staff Handbook (《員工手冊》), all employees are strictly prohibited from leakage, illegal usage or improper utilisation of the company's confidential information obtained from business or other ways. If any of the Group's business confidential information is disclosed or copied without the consent of the Group, the Group will take disciplinary actions against the staff involved in accordance with the disciplinary provisions detailed in the Staff Handbook (《員工手冊》) and reserve the right to legal proceedings.

During the Year, the Group was not aware of any cases in relation to leakage of customer information (2022: 0 cases).

Anti-corruption

All the businesses operated by the Group are in compliance with the national and local laws and regulations regarding the prevention of bribery, extortion, fraud and money laundering, including but not limited to the Criminal Law of the PRC (《中華人民共和國刑法》) and the Anti-Money Laundering Law of the PRC (《中華人民共和國反洗錢法》). The Group requires its employees to strictly follow the requirements of the aforesaid ordinances in order to prevent behaviors such as bribery, extortion, fraud and money laundering.

In addition, we strictly prohibit all employees from using their powers for personal interests through the violations of laws and regulations or illegal activities such as bribery, extortion, fraud and money laundering in order to promote anti-corruption resolutely. The Group has set up a reporting and complaint channel. If any suspected case is observed, employees are able to report by telephone, email and SMS. Upon receiving any suspected cases, the Group will promptly initiate an investigation and take the necessary and appropriate actions. We also commit to protecting the identity of whistleblowers, to eliminate all conflicts of interest and behaviours that could potentially harm the Group and its stakeholders. The Group will regularly monitor the effectiveness of its reporting mechanisms.

To protect the Group's interest, the Group requires employees to strictly follow the code of conduct listed in the Staff Handbook (《真工手冊》). In addition, the Group provides relevant training to employees on a regular basis. During the Year, a total of 12 employees of the Group participated in approximately 36 hours of training on the Party conduct, integrity building and clean business practices.

During the Year, there were no concluded corruption lawsuits involving the Group or its employees (2022: 0 cases).

COMMUNITY

Community Investment

We deeply understand the importance of giving back to the community and spare no effort in providing assistance. Therefore, establishing community investment-related policies to govern the Group's corporate social responsibility (CSR) approach and priorities is a core responsibility of our management team. These policies ensure that CSR measures are integrated into all business operations and that relevant CSR measures and programs are adapted to local conditions. During the Year, a total of 453 employees of the Group dedicated approximately 96 hours to volunteer for plastic waste and snow removal activities on Binjiang Road without compensation. The Group will actively pursue collaborations with various public welfare and charitable organisations, always attentive to the difficulties and needs of society and vulnerable groups. We are committed to proactively giving back to the community with the goal of promoting social harmony.

GENERAL DISCLOSURES AND KEY PERFORMANCE INDICATORS OF ESG REPORTING GUIDE OF THE STOCK EXCHANGE:

ltem	Descr	iption	Reference Section		
A. ENVIRONM	A. ENVIRONMENTAL				
A.1 Emissions					
General Disclosure		Information on: (A) the policies; and (B) compliance with relevant laws and regulations that have a significant impact on the issuer relating to air and greenhouse gas emissions discharges into water and land, and generation of hazardous and non-hazardous waste.	Emissions		
Key	A1.1	The types of emissions and respective emissions data.	Emissions		
Performance Indicators	A1.2	Direct (scope 1) and energy indirect (scope 2) greenhouse gas emissions and intensity.	Emissions		
	A1.3	Total amount and in intensity of hazardous waste produced.	N/A		
	A1.4	Total amount and in intensity of non-hazardous waste produced.	Waste Generation		
	A1.5	Description of emission target(s) set and the steps taken to achieve them.	Emissions		
	A1.6	Description of how hazardous and non-hazardous wastes are handled, and description of reduction target(s) set and steps taken to achieve them.	Waste Generation		

ltem	Descr	iption	Reference Section
A2: Use of Res	ources		
General Disclosure		Policies on the efficient use of resources, including energy, water and other raw materials.	
Key Performance Indicators	A2.1	Direct and/or indirect energy consumption by type in total and intensity.	Energy Consumption
	A2.2	Water consumption in total and intensity.	Water Consumption
	A2.3	Description of energy use efficiency target(s) set and steps taken to achieve them.	Energy Consumption
	A2.4	Description of whether there is any issue in sourcing water that is fit for purpose, water efficiency target(s) set and steps taken to achieve them.	Water Consumption
	A2.5	Total packaging material used for finished products and with reference to per unit produced.	N/A
A3: The Enviro	nment a	and Natural Resources	
General Disclosure		Policies on minimising the issuer's significant impact on the environment and natural resources.	The Environment and Natural Resources
Key Performance Indicators	A3.1	Description of the significant impacts of activities on the environment and natural resources and the actions taken to manage them.	The Environment and Natural Resources
A4: Climate Ch	nange		
General Disclosure		Policies on identification and mitigation of significant climate- related issues which have impacted, and those which may impact, the issuer.	Climate Change
Key Performance Indicators	A4.1	Description of the significant climate-related issues which have impacted, and those which may impact, the issuer, and responding actions.	Climate Change

ltem	Descri	ption	Reference Section
B. SOCIAL			
B1: Employmer	nt		
General Disclosure		Information on: (a) the policies; and (b) compliance with relevant laws and regulations that have a significant impact on the issuer relating to compensation and dismissal, recruitment and promotion, working hours, rest periods, equal opportunity, diversity, antidiscrimination, and other benefits and welfare.	
Key Performance Indicators	B1.1	Total workforce by gender, employment type (e.g. full or part time), age group and geographical region.	Employment
	B1.2	Employee turnover rate by gender, age group and geographical region.	Employment
B2: Health and	Safety		
General Disclosure		Information on: (a) the policies; and (b) compliance with relevant laws and regulations that have a significant impact on the issuer relating to providing a safe work environment and protecting employees from occupational hazards.	Health and Safety
Key Performance	B2.1	Number and rate of work-related fatalities in the past three years including the reporting year.	Health and Safety
Indicators	B2.2	Lost days due to work-related injury.	Health and Safety
	B2.3	Description of occupational health and safety measures adopted, how they are implemented and monitored.	Health and Safety
B3: Developme	ent and	Training	
General Disclosure		Policies on improving employees' knowledge and skills for discharging duties at work. Description of training activities.	Development and Training
Key Performance Indicators	B3.1	The percentage of employees trained by gender and employee category (e.g. senior management, middle management).	Development and Training
	B3.2	The average training hours completed per employee by gender and employee category.	Development and Training

Item	Descr	iption	Reference Section
B4: Labour Sta	ndards		
General Disclosure		Information on: (a) the policies; and (b) compliance with relevant laws and regulations that have a significant impact on the issuer relating to preventing child and forced labour.	Labour Standards
Key Performance	B4.1	Description of measures to review employment practices to avoid child and forced labour.	Labour Standards
Indicators	B4.2	Description of steps taken to eliminate such practices when discovered.	Labour Standards
B5: Supply Cha	ain Mana	agement	
General Disclosure		Policies on managing environmental and social risks of the supply chain.	Supply Chain Management
Key Performance Indicators	B5.1	Number of suppliers by geographical region.	Supply Chain Management
	B5.2	Description of practices relating to engaging suppliers, number of suppliers where the practices are being implemented, how they are implemented and monitored.	Supply Chain Management
	B5.3	Description of practices used to identify environmental and social risks along the supply chain, and how they are implemented and monitored.	Supply Chain Management
	B5.4	Description of practices used to promote environmentally preferable products and services when selecting suppliers, and how they are implemented and monitored.	Supply Chain Management
B6: Product Re	sponsib	ility	
General Disclosure		Information on: (a) the policies; and (b) compliance with relevant laws and regulations that have a significant impact on the issuer relating to health and safety, advertising, labelling and privacy matters relating to products and services provided and methods of redress.	Product Responsibility
Key Performance Indicators	B6.1	Percentage of total products sold or shipped subject to recalls for safety and health reasons.	N/A
	B6.2	Number of products and service related complaints received and how they are dealt with.	Quality Control
	B6.3	Description of practices relating to observing and protecting intellectual property rights.	Intellectual Property Rights
	B6.4	Description of quality assurance process and recall procedures.	Quality Control
	B6.5	Description of consumer data protection and privacy policies, how they are implemented and monitored.	Privacy Policies

ltem	Descri	ption	Reference Section
B7: Anti-corrup	otion		
General Disclosure		Information on: (a) the policies; and (b) compliance with relevant laws that have a significant impact on the issuer relating to bribery, extortion, fraud and money laundering.	Anti-corruption
Key Performance Indicators	B7.1	Number of concluded legal cases regarding corrupt practices brought against the issuer or its employees during the reporting period and the outcomes of the cases.	Anti-corruption
	B7.2	Description of preventive measures and whistleblowing procedures, how they are implemented and monitored.	Anti-corruption
	B7.3	Description of anti-corruption training provided to directors and staffs.	Anti-corruption
B8: Community	/ Investr	nent	
General Disclosure		Policies on community engagement to understand the needs of the communities where the issuer operates and to ensure its activities take into consideration the communities' interests.	Community Investment
Key Performance Indicators	B8.1	Focus areas of contribution (e.g. education, environmental concerns, labour needs, health, culture, sport).	Community Investment
	B8.2	Resources contributed (e.g. money or time) to the focus area.	Community Investment

INDEPENDENT AUDITOR'S REPORT



Tel: +852 2218 8288 Fax: +852 2815 2239 www.bdo.com.hk

電話: +852 2218 8288 傳真: +852 2815 2239 www.bdo.com.hk 25th Floor Wing On Centre 111 Connaught Road Central Hong Kong

香港干諾道中111號 永安中心25樓

TO THE MEMBERS OF OCEAN LINE PORT DEVELOPMENT LIMITED

(incorporated in the Cayman Islands with limited liability)

OPINION

We have audited the consolidated financial statements of Ocean Line Port Development Limited ("the Company") and its subsidiaries (together "the Group") set out on pages 73 to 149, which comprise the consolidated statement of financial position as at 31 December 2023, and the consolidated statement of comprehensive income, the consolidated statement of changes in equity and the consolidated statement of cash flows for the year then ended, and notes to the consolidated financial statements, including material accounting policy information.

In our opinion, the consolidated financial statements give a true and fair view of the consolidated financial position of the Group as at 31 December 2023, and of its consolidated financial performance and its consolidated cash flows for the year then ended in accordance with Hong Kong Financial Reporting Standards ("HKFRSs") issued by the Hong Kong Institute of Certified Public Accountants ("HKICPA") and have been properly prepared in compliance with the disclosure requirements of the Hong Kong Companies Ordinance.

BASIS FOR OPINION

We conducted our audit in accordance with Hong Kong Standards on Auditing ("HKSAs") issued by the HKICPA. Our responsibilities under those standards are further described in the "Auditor's Responsibilities for the Audit of the Consolidated Financial Statements" section of our report. We are independent of the Group in accordance with the HKICPA's "Code of Ethics for Professional Accountants" (the "Code"), and we have fulfilled our other ethical responsibilities in accordance with the Code. We believe that the audit evidence we have obtained is sufficient and appropriate to provide a basis for our opinion.

KEY AUDIT MATTERS

Key audit matters are those matters that, in our professional judgement, were of most significance in our audit of the consolidated financial statements of the current period. These matters were addressed in the context of our audit of the consolidated financial statements as a whole, and in forming our opinion thereon, and we do not provide a separate opinion on these matters.

Valuation of investment properties

Refer to notes 4.4, 5(c) and 15 to the consolidated financial statements.

Management estimated the fair value of the Group's investment properties to be approximately RMB90,700,000 as at 31 December 2023, with a fair value gain of approximately RMB822,000 recognised in the consolidated statement of comprehensive income for the year then ended.

INDEPENDENT AUDITOR'S REPORT

KEY AUDIT MATTERS (continued)

Valuation of investment properties (continued)

Management has engaged an independent professional valuer (the "Management Expert") to assist in performing the fair value measurement of the investment properties. In determining the fair value, the Management Expert have based on a method of valuation which involves certain estimates of market condition. The valuation of the Group's investment properties are dependent on certain key assumptions and estimations that require significant management judgement.

We identified valuation of the investment properties as a key audit matter because the valuation was inherently subjective and requires significant management judgement and estimation and significant changes in these estimates could result in material changes to the valuation of the investment properties.

Our responses:

Our procedures in relation to this key audit matter included:

- Evaluating the appropriateness of the valuation methodologies and the reasonableness of the key assumptions
 used in the valuation of the fair value of the investment properties;
- Evaluating the reliability of the inputs used in the valuation;
- Involving an auditor's expert to assist our assessment on the reasonableness and appropriateness of the
 valuation methodologies and the key assumptions used in the valuation of the fair value of the major investment
 properties; and
- Evaluating the competence, capabilities and objectivity of the Management Expert and auditor's expert.

OTHER INFORMATION IN THE ANNUAL REPORT

The directors are responsible for the other information. The other information comprises the information included in the Company's annual report, but does not include the consolidated financial statements and our auditor's report thereon.

Our opinion on the consolidated financial statements does not cover the other information and we do not express any form of assurance conclusion thereon.

In connection with our audit of the consolidated financial statements, our responsibility is to read the other information and, in doing so, consider whether the other information is materially inconsistent with the consolidated financial statements or our knowledge obtained in the audit or otherwise appears to be materially misstated. If, based on the work we have performed, we conclude that there is a material misstatement of this other information, we are required to report that fact. We have nothing to report in this regard.

INDEPENDENT AUDITOR'S REPORT

DIRECTORS' RESPONSIBILITIES FOR THE CONSOLIDATED FINANCIAL STATEMENTS

The directors are responsible for the preparation of consolidated financial statements that give a true and fair view in accordance with HKFRSs issued by the HKICPA and the disclosure requirements of the Hong Kong Companies Ordinance, and for such internal control as the directors determine is necessary to enable the preparation of consolidated financial statements that are free from material misstatement, whether due to fraud or error.

In preparing the consolidated financial statements, the directors are responsible for assessing the Group's ability to continue as a going concern, disclosing, as applicable, matters related to going concern and using the going concern basis of accounting unless the directors either intend to liquidate the Group or to cease operations, or have no realistic alternative but to do so.

The directors are also responsible for overseeing the Group's financial reporting process. The Audit Committee assists the directors in discharging their responsibility in this regard.

AUDITOR'S RESPONSIBILITIES FOR THE AUDIT OF THE CONSOLIDATED FINANCIAL STATEMENTS

Our objectives are to obtain reasonable assurance about whether the consolidated financial statements as a whole are free from material misstatement, whether due to fraud or error, and to issue an auditor's report that includes our opinion. This report is made solely to you, as a body, in accordance with the terms of our engagement, and for no other purpose. We do not assume responsibility towards or accept liability to any other person for the contents of this report.

Reasonable assurance is a high level of assurance, but is not a guarantee that an audit conducted in accordance with HKSAs will always detect a material misstatement when it exists. Misstatements can arise from fraud or error and are considered material if, individually or in the aggregate, they could reasonably be expected to influence the economic decisions of users taken on the basis of these consolidated financial statements.

As part of an audit in accordance with HKSAs, we exercise professional judgement and maintain professional skepticism throughout the audit. We also:

- identify and assess the risks of material misstatement of the consolidated financial statements, whether due to fraud or error, design and perform audit procedures responsive to those risks, and obtain audit evidence that is sufficient and appropriate to provide a basis for our opinion. The risk of not detecting a material misstatement resulting from fraud is higher than for one resulting from error, as fraud may involve collusion, forgery, intentional omissions, misrepresentations, or the override of internal control.
- obtain an understanding of internal control relevant to the audit in order to design audit procedures that are appropriate in the circumstances, but not for the purpose of expressing an opinion on the effectiveness of the Group's internal control.
- evaluate the appropriateness of accounting policies used and the reasonableness of accounting estimates and related disclosures made by the directors.

INDEPENDENT AUDITOR'S REPORT

AUDITOR'S RESPONSIBILITIES FOR THE AUDIT OF THE CONSOLIDATED FINANCIAL STATEMENTS (continued)

- conclude on the appropriateness of the directors' use of the going concern basis of accounting and, based on the audit evidence obtained, whether a material uncertainty exists related to events or conditions that may cast significant doubt on the Group's ability to continue as a going concern. If we conclude that a material uncertainty exists, we are required to draw attention in our auditor's report to the related disclosures in the consolidated financial statements or, if such disclosures are inadequate, to modify our opinion. Our conclusions are based on the audit evidence obtained up to the date of our auditor's report. However, future events or conditions may cause the Group to cease to continue as a going concern.
- evaluate the overall presentation, structure and content of the consolidated financial statements, including the disclosures, and whether the consolidated financial statements represent the underlying transactions and events in a manner that achieves fair presentation.
- obtain sufficient appropriate audit evidence regarding the financial information of the entities or business activities within the Group to express an opinion on the consolidated financial statements. We are responsible for the direction, supervision and performance of the group audit. We remain solely responsible for our audit opinion.

We communicate with the Audit Committee regarding, among other matters, the planned scope and timing of the audit and significant audit findings, including any significant deficiencies in internal control that we identify during our audit.

We also provide the Audit Committee with a statement that we have complied with relevant ethical requirements regarding independence, and to communicate with them all relationships and other matters that may reasonably be thought to bear on our independence, and where applicable, actions taken to eliminate threats or safeguards applied.

From the matters communicated with the directors, we determine those matters that were of most significance in the audit of the consolidated financial statements of the current period and are therefore the key audit matters. We describe these matters in our auditor's report unless law or regulation precludes public disclosure about the matter or when, in extremely rare circumstances, we determine that a matter should not be communicated in our report because the adverse consequences of doing so would reasonably be expected to outweigh the public interest benefits of such communication.

BDO Limited
Certified Public Accountants
Cheung Wing Yin
Practising Certificate Number P06946

Hong Kong, 26 March 2024

CONSOLIDATED STATEMENT OF COMPREHENSIVE INCOME

	N	2023	2022
	Notes	RMB'000	RMB'000
Revenue	7(a)	173,583	187,377
Cost of services rendered	. (27	(62,474)	(72,244)
Gross profit		111,109	115,133
Other income and gains, net	7(b)	13,600	12,392
Change in fair value of investment properties	15	822	780
Selling and distribution expenses		(1,068)	(1,014)
Administrative expenses		(26,340)	(19,563)
Finance costs	8	(14)	(41)
D (1) ()		00.400	407.407
Profit before income tax	9	98,109	107,687
Income tax expense	11	(17,026)	(20,234)
Profit for the year		81,083	87,453
Tront for the year		01,003	07,433
Other comprehensive income:			
Items that will not be reclassified subsequently to profit or loss:			
Change in fair value of equity investment at fair value through			
other comprehensive income		(961)	(1,730)
Other comprehensive income for the year		(961)	(1,730)
		00.400	05.700
Total comprehensive income for the year		80,122	85,723
Profit for the year attributable to:			
Profit for the year attributable to: Owners of the Company		59,140	64,092
Non-controlling interests		21,943	23,361
		21,743	23,301
		81,083	87,453
Total comprehensive income for the year attribute by			
Total comprehensive income for the year attributable to:		58,448	62,846
Owners of the Company			
Non-controlling interests		21,674	22,877
		80,122	85,723
		RMB cents	RMB cents
Earnings per share attributable to owners of the Company	12	7.20	0.01
— Basic and diluted earnings per share	13	7.39	8.01

CONSOLIDATED STATEMENT OF FINANCIAL POSITION

As at 31 December 2023

		2023	2022
	Notes	RMB'000	RMB'000
ASSETS AND LIABILITIES			
Non-current assets			
Property, plant and equipment	14	400,307	417,373
Investment properties	15	90,700	75,000
Investment properties	28	2,600	73,000
Equity investment at fair value through other comprehensive income	16	17,377	17,838
Deposits and prepayments	20	2,450	1,709
Deposits and prepayments	20	2,430	1,707
		513,434	511,920
Current assets			
Inventories	17	2,638	2,062
Trade receivables	18	4,564	5,157
Debt instruments at fair value through other comprehensive income	19	4,624	1,185
Deposits, prepayments and other receivables	20	5,482	4,039
Time deposit	21	2,293	35,328
Cash and cash equivalents	21	299,267	253,465
Cash and cash equivalents	21	277,207	200,100
		318,868	301,236
Current liabilities			
Trade payables	22	6,641	9,245
Contract liabilities	23	40,640	41,712
Other payables, accruals and receipt in advance	24	97,421	89,458
Lease liabilities	25	499	497
Deferred government grant	29	890	890
Income tax payable		2,855	9,193
		148,946	150,995
Net current assets		169,922	150,241
Total assets less current liabilities		683,356	662,161

CONSOLIDATED STATEMENT OF FINANCIAL POSITION

As at 31 December 2023

		2023	2022
	Notes	RMB'000	RMB'000
	Notes	KIVID 000	KIVID 000
Non-current liabilities			
Deferred government grant	29	30,754	31,644
Lease liabilities	25	1,092	-
Deferred tax liabilities	11(b)	5,275	4,546
		37,121	36,190
Net assets		646,235	625,971
- Net assets	<u> </u>	040,233	023,771
EQUITY			
Share capital	30	6,758	6,758
Reserves	31	479,901	465,266
Equity attributable to owners of the Company		486,659	472,024
Non-controlling interests		159,576	153,947
Total equity		646,235	625,971

On behalf of the directors

Kwai Sze Hoi Huang Xueliang
Director Director

CONSOLIDATED STATEMENT OF CHANGES IN EQUITY

	Attributable to owners of the Company											
	Share capital RMB'000 (Note 30)	Share premium RMB'000 (Note 31(a))	Capital reserve RMB'000 (Note 31(e))	Special reserve RMB'000 (Note 31(b))	Statutory reserve RMB'000 (Note 31(c))	Other reserve RMB'000 (Note 31(d))	Assets revaluation reserve RMB'000 (Note 31(f))	Fair value reserve RMB'000 (Note 31(g))	Retained earnings RMB'000	Subtotal RMB'000	Non- controlling interests RMB'000	Total RMB'000
At 1 January 2022	6,758	50,277	369	7,591	83,583	176,540	376	(311)	83,995	409,178	146,899	556,077
Profit for the year		-	-	-	-	-	-	-	64,092	64,092	23,361	87,453
Other comprehensive income: Change in fair value of equity investment at fair value through other comprehensive income	-	-	-	-	<u>-</u>	-		(1,246)		(1,246)	(484)	(1,730)
Total other comprehensive income	- 1 - 1 - 1 - 1	_	-	-	-	-	-	(1,246)	_	(1,246)	(484)	(1,730)
Total comprehensive income	-	-	_	- -	<u> </u>	-	-	(1,246)	64,092	62,846	22,877	85,723
Transfer to statutory reserve Appropriations to reserve Dividends declared to	-	-	-	- 1,420	17,388	-	-	-	(17,388) (1,420)	-	-	-
non-controlling interests (note 38) Capital injection by non-controlling interests	-	-	-	-	_	-	-	-	-	-	(15,879) 50	(15,879)
At 31 December 2022	6,758	50,277	369	9,011	100,971	176,540	376	(1,557)	129,279	472,024	153,947	625,971

CONSOLIDATED STATEMENT OF CHANGES IN EQUITY

Attributable to owners of the Company												
	Share capital RMB'000 (Note 30)	Share premium RMB'000 (Note 31(a))	Capital reserve RMB'000 (Note 31(e))	Special reserve RMB'000 (Note 31(b))	Statutory reserve RMB'000 (Note 31(c))	Other reserve RMB'000 (Note 31(d))	Assets revaluation reserve RMB'000 (Note 31(f))	Fair value reserve RMB'000 (Note 31(g))	Retained earnings RMB'000	Subtotal RMB'000	Non- controlling interests RMB'000	Total RMB'000
At 1 January 2023	6,758	50,277	369	9,011	100,971	176,540	376	(1,557)	129,279	472,024	153,947	625,971
Profit for the year	-	-	-	-	-	_	_	- -	59,140	59,140	21,943	81,083
Other comprehensive income: Change in fair value of equity investment at fair value through												
other comprehensive income	-			-		-	-	(692)	-	(692)	(269)	(961
Total other comprehensive income	-	_	_	_	_	_	_	(692)	-	(692)	(269)	(961
Total comprehensive income	-	_	_	_	_	-	_	(692)	59,140	58,448	21,674	80,122
Transfer to statutory reserve	-	-	-	-	19,018	-	-	-	(19,018)	-	-	-
Appropriations to reserve Dividends declared to	-	-	-	1,749	-	-	-	-	(1,749)	-	-	
non-controlling interests Dividends paid	-	(43,813)	-	-	-	-	-	-	-	(43,813)	(16,045)	(16,045 (43,813
At 31 December 2023	6,758	6,464	369	10,760	119,989	176,540	376	(2,249)	167,652	486,659	159,576	646,235

CONSOLIDATED STATEMENT OF CASH FLOWS

		2023	2022
	Notes	RMB'000	RMB'000
Cash flows from operating activities			
Profit before income tax		98,109	107,687
Adjustments for:			
Interest income	7(b)	(6,103)	(4,788)
Interest expense	8	14	41
Depreciation of property, plant and equipment	9	23,360	23,403
Gain on disposal of property, plant and equipment	9	(179)	(16)
Change in fair value of investment properties	15	(822)	(780)
Amortisation of deferred government grant	9	(890)	(890)
Net cash inflow generated from operating activities before			
movements in working capital		113,489	124,657
Increase in inventories		(576)	(384)
Decrease/(increase) in trade receivables		593	(731)
Increase in debt instruments at fair value through			
other comprehensive income		(3,439)	(1,185)
(Decrease)/increase in trade payables		(2,604)	634
(Increase)/decrease in deposits, prepayments and other receivables	5	(2,184)	844
Decrease in contract liabilities		(1,072)	(6,085)
Increase in other payables, accruals and receipt in advance		7,963	1,469
Cash generated from operations		112,170	119,219
Income tax paid		(22,635)	(19,161)
Net cash generated from operating activities		89,535	100,058

CONSOLIDATED STATEMENT OF CASH FLOWS

	2023	2022
	RMB'000	RMB'000
Cash flows from investing activities		
Payments for additions of property, plant and equipment	(5,045)	(14,371
Payment incurred for investment properties	(14,878)	(543
Proceeds from disposal of property, plant and equipment	501	44
Investment made in associate	(2,600)	
Investment made in associate	(2,000)	
other comprehensive income	(500)	(15,000
Placement of time deposit	(2,293)	(35,328
Release of time deposit	35,328	(33,320
Interest received		1 700
interest received	6,103	4,788
Not each gonorated from/(used in) investing activities	16,616	(60,410
Net cash generated from/(used in) investing activities	10,010	(00,410
Cash flows from financing activities		
Repayment of principal portion of the lease liabilities	(477)	(447
Repayment of interest portion of the lease liabilities	(14)	(41
Capital injection by non-controlling interests	_	50
Dividends paid to shareholders of the Company	(43,813)	-
Dividends paid to non-controlling interests	(16,045)	(16,896
Net cash used in financing activities	(60,349)	(17,334
Net increase in cash and cash equivalents	45,802	22,314
Cash and cash equivalents at beginning of the year	253,465	231,151
Cash and cash equivalents at end of the year	299,267	253,465
Analysis of balances of cash and cash equivalents		
Cash and cash equivalents with an original maturity of		
three months or less:		
— Cash deposits at banks and on hand	253,060	236,462
— Short-term deposit	46,207	17,003
Short term deposit	70,207	17,000
	299,267	253,465

For the year ended 31 December 2023

1. GENERAL INFORMATION AND BASIS OF PRESENTATION

Ocean Line Port Development Limited (the "Company") was incorporated as an exempted company with limited liability in the Cayman Islands on 30 October 2017. The address of the Company's registered office is Cricket Square, Hutchins Drive, P.O. Box 2681. Grand Cayman KY1-1111, Cayman Islands. The principal place of business of the Company is located at Room 2715-16, 27th Floor, Hong Kong Plaza, 188 Connaught Road West, Hong Kong.

The principal activity of the Company is investment holding. The Group is principally engaged in port operation in Chizhou City, Anhui Province, the People's Republic of China (the "PRC"). Details of the principal activities of the Company's subsidiaries are set out in note 40 to the consolidated financial statements. The Company and its subsidiaries are collectively referred to as the "Group" hereafter.

In the opinion of the directors, the Company's immediate and ultimate parent is Vital Force Development Limited ("Vital Force"), a company incorporated in the British Virgin Islands (the "BVI") and its ultimate controlling parties are Mr. Kwai Sze Hoi ("Mr. Kwai") and his spouse Ms. Cheung Wai Fung ("Ms. Cheung").

The consolidated financial statements for the year ended 31 December 2023 were approved and authorised for issue by the board of directors on 26 March 2024.

ADOPTION OF HONG KONG FINANCIAL REPORTING STANDARDS ("HKFRSs")

(a) Adoption of new and amendments to HKFRSs — effective 1 January 2023

The Hong Kong Institute of Certified Public Accountants ("HKICPA") has issued a new and a number of amended HKFRSs that are first effective for the current accounting period of the Group:

HKFRS 17 (including the October 2020 and February 2022 Amendments to HKFRS 17)

Insurance Contracts

Amendments to HKAS 1

and HKFRS Practice Statement 2

Amendments to HKAS 8
Amendments to HKAS 12

Amendments to HKAS 12

Disclosure of Accounting Policies

Definition of Accounting Estimates

International Tax Reform — Pillar Two Model Rules
Deferred Tax related to Assets and Liabilities arising

from a Single Transaction

For the year ended 31 December 2023

2. ADOPTION OF HONG KONG FINANCIAL REPORTING STANDARDS ("HKFRSs") (continued)

(a) Adoption of new and amendments to HKFRSs — effective 1 January 2023 (continued) Impacts on application of HKFRS 17 — Insurance Contracts

The Group has applied the new standard and the relevant amendments for the first time in the current period.

HKFRS 17 defines an insurance contract as a contract under which the Group accepts significant insurance risk from another party (the policyholder) by agreeing to compensate the policyholder if a specified uncertain future event (the insured event) adversely affects the policyholder.

In October 2020, the HKICPA issued Amendments to HKFRS 17 to address concerns and implementation challenges that were identified after HKFRS 17 was published. The amendments defer the date of initial application of HKFRS 17 (incorporating the amendments) to annual reporting periods beginning on or after 1 January 2023. At the same time, the HKICPA issued Amendments to HKFRS 4 Extension of the Temporary Exemption from HKFRS 9 that extends the fixed expiry date of the temporary exemption from applying HKFRS 9 in HKFRS 4 to annual reporting periods beginning on or after 1 January 2023. In February 2022, the HKICPA issued Amendment to HKFRS 17 Initial Application of HKFRS 17 and HKFRS 9 — Comparative Information to address implementation challenges that were identified after HKFRS 17 was published. The amendment addresses challenges in the presentation of comparative information.

Certain contracts entered into by the Group and contingent consideration payable in a business combination, meet the definition of insurance contracts under HKFRS 17. However, these contracts are specifically scoped out from HKFRS 17 and the Group continues to account for these contracts under relevant accounting standards. Therefore, the application of HKFRS 17 in the current period had no material impact on the consolidated financial statements.

Amendments to HKAS 1 and HKFRS Practice Statement 2 — Disclosure of Accounting Policies

The amendments to HKAS 1 require companies to disclose their material accounting policy information rather than their significant accounting policies. The amendments to HKFRS Practice Statement 2 provide guidance on how to apply the concept of materiality to accounting policy disclosures.

The amendments have had an impact on the Group's disclosures of accounting policies, but not on the measurement, recognition or presentation of any items in the Group's consolidated financial statements.

For the year ended 31 December 2023

ADOPTION OF HONG KONG FINANCIAL REPORTING STANDARDS ("HKFRSs") (continued)

(a) Adoption of new and amendments to HKFRSs — effective 1 January 2023 (continued) Amendments to HKAS 8 — Definition of Accounting Estimates

The amendments clarifies how companies should distinguish changes in accounting policies from changes in accounting estimates. The distinction is important, because changes in accounting estimates are applied prospectively to future transactions and other future events, but changes in accounting policies are generally applied retrospectively to past transactions and other past events as well as the current period.

The amendments had no impact on the Group's consolidated financial statements.

Amendments to HKAS 12 — International Tax Reform — Pillar Two Model Rules

The amendments introduce a mandatory temporary exception from the recognition and disclosure of deferred taxes arising from the implementation of the Pillar Two model rules published by the Organisation for Economic Co-operation and Development. The amendments also introduce disclosure requirements for the affected entities to help users of the financial statements better understand the entities' exposure to Pillar Two income taxes, including the disclosure of current tax related to Pillar Two income taxes separately in the periods when Pillar Two legislation is effective and the disclosure of known or reasonably estimable information of their exposure to Pillar Two income taxes in periods in which the legislation is enacted or substantively enacted but not yet in effect. Entities are required to disclose the information relating to their exposure to Pillar Two income taxes in annual periods.

The amendments had no impact on the Group's consolidated financial statements as the Group is not in scope of the Pillar Two model rules as its revenue is less that EUR750 million/year and not operate multinationally.

Amendments to HKAS 12 — Deferred Tax related to Assets and Liabilities arising from a Single Transaction

The amendments require companies to recognise deferred tax on transactions that, on initial recognition, give rise to equal amounts of taxable and deductible temporary differences. They will typically apply to transactions such as leases of lessees and decommissioning obligations and will require the recognition of additional deferred tax assets and liabilities.

The amendment should be applied to transactions that occurs on or after the beginning of the earliest comparative period presented. In addition, entities should recognise deferred tax assets (to the extent that it is probable that they can be utilised) and deferred tax liabilities at the beginning of the earliest comparative period for all deductible and taxable temporary differences associated with:

- right-of-use assets and lease liabilities; and
- decommissioning, restoration and similar liabilities, and the corresponding amounts recognised as part of the cost of the related assets.

For the year ended 31 December 2023

ADOPTION OF HONG KONG FINANCIAL REPORTING STANDARDS ("HKFRSs") (continued)

(a) Adoption of new and amendments to HKFRSs — effective 1 January 2023 (continued) Amendments to HKAS 12 — Deferred Tax related to Assets and Liabilities arising from a Single Transaction (continued)

The cumulative effect of recognising these adjustments is recognised in retained earnings, or another component of equity, as appropriate.

The application of the amendments has had no material impact on the Group's consolidated financial statements but has affected the disclosure of the Group's accounting policies.

(b) Amendments to HKFRSs that have been issued but are not yet effective

The following revised HKFRSs have been issued, but are not yet effective and have not been early adopted by the Group. The Group's current intention is to apply these changes on the date they become effective.

Amendments to HKAS 1 Classification of Liabilities as Current or Non-current and HK

Interpretation 5 (Revised), Presentation of Financial Statements

— Classification by the Borrower of a Term Loan that Contains

a Repayment on Demand Clause¹

Amendments to HKAS 1 Non-current Liabilities with Covenants¹

Amendments to HKFRS 10 Sale or Contribution of Assets between an Investor

and HKAS 28 and its Associate or Joint Venture³

Amendments to HKFRS 16 Lease Liability in a Sale and Leaseback¹

Amendments to HKAS 7

Amendments to HKAS 7 Supplier Finance Arrangements¹

and HKFRS 7

Amendments to HKAS 21 Lack of Exchangeability²

- Effective for annual periods beginning on or after 1 January 2024.
- ² Effective for annual periods beginning on or after 1 January 2025.
- The amendments shall be applied prospectively to the sale or contribution of assets occurring in annual periods beginning on or after a date to be determined.

Amendments to HKAS 1 — Classification of Liabilities as Current or Non-current and HK Interpretation 5 (Revised), Presentation of Financial Statements — Classification by the Borrower of a Term Loan that Contains a Repayment on Demand Clause

The amendments clarify that the classification of liabilities as current or non-current is based on rights that are in existence at the end of the reporting period, specify that classification is unaffected by expectations about whether an entity will exercise its right to defer settlement of a liability and explain that rights are in existence if covenants are complied with at the end of the reporting period. The amendments also introduce a definition of 'settlement' to make clear that settlement refers to the transfer to the counterparty of cash, equity instruments, other assets or services.

HK Int 5 (Revised) was revised October 2020 as a consequence of the Amendments to HKAS 1 issued in August 2020. The revision to HK Int 5 (Revised) updates the wordings in the interpretation to align with the Amendments to HKAS 1 with no change in conclusion and do not change the existing requirements.

For the year ended 31 December 2023

2. ADOPTION OF HONG KONG FINANCIAL REPORTING STANDARDS ("HKFRSs") (continued)

(b) Amendments to HKFRSs that have been issued but are not yet effective (continued) Amendments to HKAS 1 — Non-current Liabilities with Covenants

The amendments further clarify that among covenants of a liability arising from a loan agreement, only those with which an entity must comply on or before the reporting date affect the classification of that liability as current or non-current. In addition, the 2022 Amendments require additional disclosures by an entity that classifies liabilities arising from loan arrangements as non-current when it has a right to defer settlement of those liabilities that are subject to the entity complying with future covenants within 12 months after the reporting period.

Amendments to HKFRS 10 and HKAS 28 — Sale or Contribution of Assets between an Investor and its Associate or Joint Venture

The amendments clarify with situations where there is a sale or contribution of assets between an investor and its associate or joint venture. When the transaction with an associate or joint venture that is accounted for using the equity method, any gains or losses resulting from the loss of control of a subsidiary that does not contain a business are recognised in the profit or loss only to the extent of the unrelated investors' interests in that associate or joint venture. Similarly, any gains or losses resulting from the remeasurement of retained interest in any former subsidiary (that has become an associate or a joint venture) to fair value are recognised in the profit or loss only to the extent of the unrelated investors' interests in the new associate or joint venture.

Amendments to HKFRS 16 — Lease Liability in a Sale and Leaseback

The amendments add subsequent measurement requirements for sale and leaseback transactions that satisfy the requirements of HKFRS 15 to be accounted for as a sale. The amendments require a seller-lessee to determine "lease payments" or "revised lease payments" such that the seller-lessee would not recognize a gain or loss that relates to the right of use retained by the seller-lessee. The amendments also clarify that applying the requirements does not prevent the seller-lessee from recognising in profit or loss any gain or loss relating to subsequent partial or full termination of a lease.

Amendments to HKAS 7 and HKFRS 7 — Supplier Finance Arrangements

Amendments to HKAS 7 and HKFRS 7 clarify the characteristics of supplier finance arrangements and require additional disclosure of such arrangements. The disclosure requirements in the amendments are intended to assist users of financial statements in understanding the effects of supplier finance arrangements on an entity's liabilities, cash flows and exposure.

The amendments will be effective for annual reporting periods beginning on or after 1 January 2024. Early adoption is permitted, but will need to be disclosed.

For the year ended 31 December 2023

ADOPTION OF HONG KONG FINANCIAL REPORTING STANDARDS ("HKFRSs") (continued)

(b) Amendments to HKFRSs that have been issued but are not yet effective (continued) Amendments to HKAS 21 — Lack of Exchangeability

The Amendments introduce requirements to assess when a currency is exchangeable into another currency and when it is not. The Amendments require an entity to estimate the spot exchange rate when it concludes that a currency is not exchangeable into another currency.

The Amendments primarily include the following:

- Requirements to assess when a currency is exchangeable into another currency and when it is not
- Requirements to estimate the spot exchange rate when a currency is not exchangeable into another currency
- Additional disclosure requirements when an entity estimates the spot exchange rate because a currency is not exchangeable into another currency
- Application guidance to help entities assess whether a currency is exchangeable into another currency and to estimate the spot exchange rate when a currency is not exchangeable
- Illustrative examples
- Amendments to HKFRS 1 First-time Adoption of International Financial Reporting Standards to align the requirements related to severe hyperinflation to the amended HKAS 21.

The directors anticipate that all of the relevant pronouncements will be adopted in the Group's accounting policy for the first period beginning after the effective date of the pronouncement. The directors are currently assessing the possible effect of these revised standards on the Group's results and financial position in the first year of application. The directors consider that the revised HKFRSs that have been issued but are not yet effective are unlikely to have material impact on the Group's results and financial position upon application.

For the year ended 31 December 2023

3. BASIS OF PREPARATION

(a) Basis of compliance

The consolidated financial statements on pages 73 to 149 have been prepared in accordance with all applicable HKFRSs, Hong Kong Accounting standards ("HKASs") and Interpretations and the disclosure requirements of the Hong Kong Companies Ordinance. In addition, the consolidated financial statements include applicable disclosures required by the Rules Governing the Listing of Securities on GEM of the Stock Exchange.

(b) Basis of measurement

The consolidated financial statements have been prepared under the historical cost convention, except for investment properties, debt instruments and equity investment at fair value through other comprehensive income ("FVOCI") which are measured at fair value. The measurement bases are fully described in the accounting policies below.

Historical cost is generally based on the fair value of the consideration given in exchange for goods and services.

Fair value is the price that would be received to sell an asset or paid to transfer a liability in an orderly transaction between market participants at the measurement date, regardless of whether that price is directly observable or estimated using another valuation technique. In estimating the fair value of an asset or a liability, the Group takes into account the characteristics of the asset or liability if market participants would take those characteristics into account when pricing the asset or liability at the measurement date. Fair value for measurement and/or disclosure purposes in these consolidated financial statements is determined on such a basis, except for share-based payment transactions that are within the scope of HKFRS 2 Share-based Payment, leasing transactions that are accounted for in accordance with HKFRS 16, and measurements that have some similarities to fair value but are not fair value, such as net realisable value in HKAS 2 Inventories or value in use in HKAS 36 Impairment of Assets.

It should be noted that accounting estimates and assumptions are used in preparation of the consolidated financial statements. Although these estimates are based on management's best knowledge and judgement of current events and actions, actual results may ultimately differ from those estimates. The areas involving a higher degree of judgement or complexity, or areas where assumptions and estimates are significant to the consolidated financial statements are disclosed in note 5.

(c) Functional and presentation currency

The functional currency of the Company is Hong Kong Dollars, while the consolidated financial statements are presented in Renminbi ("RMB"). As the functional currency of the major subsidiaries of the Company is RMB, the directors consider that it will be more appropriate to adopt RMB as the Group's and the Company's presentation currency. All values are rounded to the nearest thousand except when otherwise indicated.

For the year ended 31 December 2023

4. MATERIAL ACCOUNTING POLICY INFORMATION

4.1 Basis of consolidation

The consolidated financial statements comprise the financial statements of the Company and its subsidiaries. Inter-company transactions and balances between group companies together with unrealised profits are eliminated in full in preparing the consolidated financial statements.

Non-controlling interests are presented in the consolidated statement of financial position within equity, separately from equity attributable to owners of the Company. Profit or loss and each component of other comprehensive income are attributed to the owners of the Company and to the non-controlling interests. Total comprehensive income is attributed to such non-controlling interests even if this results in those non-controlling interests having a deficit balance.

4.2 Subsidiaries

A subsidiary is an investee over which the Company is able to exercise control. The Company controls an investee if all three of the following elements are present: power over the investee, exposure, or rights, to variable returns from the investee, and the ability to use its power to affect those variable returns. Control is reassessed whenever facts and circumstances indicate that there may be a change in any of these elements of control.

4.3 Property, plant and equipment

Property, plant and equipment are stated at cost less accumulated depreciation and accumulated impairment losses. The cost of an asset comprises its purchase price and any directly attributable costs of bringing the asset to the working condition and location for its intended use. Subsequent costs are included in the asset's carrying amount or recognised as a separate asset, as appropriate, only when it is probable that future economic benefits associated with the item will flow to the Group and the cost of the item can be measured reliably. All other costs, such as repairs and maintenance costs, are charged to profit or loss during the financial period in which they are incurred.

For the year ended 31 December 2023

4. MATERIAL ACCOUNTING POLICY INFORMATION (continued)

4.3 Property, plant and equipment (continued)

Property, plant and equipment are depreciated so as to write off their cost, other than construction in progress, net of expected residual value, over their estimated useful lives on a straight-line basis. The useful lives, residual value and depreciation method are reviewed, and adjusted if appropriate, at the end of each reporting period. The useful lives are as follows:

Terminal facilities The shorter of the lease term and 25-30 years
Buildings The shorter of the lease term and 10-40 years

Port machinery and equipment 8-12 years

Vessels 25 years

Motor vehicles 5-8 years

Furniture and office equipment 5 years

Leasehold improvements The shorter of the lease terms and 5-30 years
Right-of-use assets The shorter of assets' useful life and the lease terms

The gain or loss arising on retirement or disposal is determined as the difference between the sales proceeds and the carrying amount of the asset and is recognised in the consolidated statement of comprehensive income.

Construction in progress is stated at cost less impairment losses. Cost comprises direct costs of construction as well as borrowing costs capitalised during the periods of construction and installation. Capitalisation of these costs ceases and the construction in progress is transferred to the appropriate class of property, plant and equipment when substantially all the activities necessary to prepare the assets for their intended use are completed. No depreciation is provided for in respect of construction in progress until it is completed and ready for its intended use.

An asset is written down immediately to its recoverable amount if its carrying amount is higher than the asset's estimated recoverable amount.

4.4 Investment property

Investment property is held either to earn rentals or for capital appreciation or for both, but not held for sale in the ordinary course of business, use in the production or supply of goods or services or for administrative purposes. Investment property is measured at cost on initial recognition and subsequently at fair value with any change therein recognised in profit or loss.

For the year ended 31 December 2023

4. MATERIAL ACCOUNTING POLICY INFORMATION (continued)

4.5 Leasing

All leases (irrespective of they are operating leases or finance leases) are capitalised in the consolidated statement of financial position as right-of-use assets and lease liabilities.

(i) Right-of-use asset

The right-of-use asset is recognised at cost, which comprise: (i) the amount of the initial measurement of the lease liability (see below for the accounting policy to account for lease liability); (ii) any lease payments made at or before the commencement date, less any lease incentives received; (iii) any initial direct costs incurred by the lessee and (iv) an estimate of costs to be incurred by the lessee in dismantling and removing the underlying asset to the condition required by the terms and conditions of the lease, unless those costs are incurred to produce inventories. The Group measures the right-of-use assets applying a cost model. Under the cost model, the Group measures the right to use assets at cost, less any accumulated depreciation and any impairment losses, and adjusted for any remeasurement of lease liability. For right-of-use asset that meets the definition of an investment property, they are carried at fair value.

The Group accounts for certain leasehold land and buildings that are held for rental or capital appreciation purpose under HKAS 40 and are carried at fair value at subsequent reporting dates.

Right-of-use assets in which the Group is reasonably certain to obtain ownership of the underlying leased assets at the end of the lease term are depreciated from commencement date to the end of the useful life. Otherwise, right-of-use assets are depreciated on a straight-line basis over the shorter of its estimated useful life and the lease term.

The Group presents right-of-use assets in "property, plant and equipment", the same line item within which the corresponding underlying assets would be presented if they were owned.

(ii) Lease liability

The lease liability is recognised at the present value of the lease payments that are not paid at the date of commencement of the lease. The lease payments are discounted using the interest rate implicit in the lease, if that rate can be readily determined. If that rate cannot be readily determined, the Group uses the incremental borrowing rate of the particular lessee.

For the year ended 31 December 2023

4. MATERIAL ACCOUNTING POLICY INFORMATION (continued)

4.5 Leasing (continued)

(ii) Lease liability (continued)

The following payments for the right to use the underlying asset during the lease term that are not paid at the commencement date of the lease are considered to be lease payments: (i) fixed payments less any lease incentives receivable; (ii) variable lease payments that depend on an index or a rate, initially measured using the index or rate as at commencement date; (iii) amounts expected to be payable by the lessee under residual value guarantees; (iv) the exercise price of a purchase option if the lessee is reasonably certain to exercise that option and (v) payments of penalties for terminating the lease, if the lease term reflects the lessee exercising an option to terminate the lease.

Subsequent to the commencement date, the Group measures the lease liability by: (i) increasing the carrying amount to reflect interest on the lease liability; (ii) reducing the carrying amount to reflect the lease payments made; and (iii) remeasuring the carrying amount to reflect any reassessment or lease modifications, e.g., a change in future lease payments arising from change in an index or rate, a change in the lease term, a change in the in substance fixed lease payments or a change in assessment to purchase the underlying asset.

The Group presents lease liabilities as a separate line item on the consolidated statement of financial position.

Lease modification

The Group accounts for a lease modification as a separate lease if: (i) the modification increases the scope of the lease by adding the right to use one or more underlying assets; and (ii) the consideration for the leases increases by an amount commensurate with the stand-alone price for the increase in scope and any appropriate adjustments to that stand-alone price to reflect the circumstances of the particular contract.

For a lease modification that is not accounted for as a separate lease, the Group remeasures the lease liability based on the lease term of the modified lease by discounting the revised lease payments using a revised discount rate at the effective date of the modification.

(iii) Accounting as a lessor

The Group has leased out its investment properties to a number of tenants. Rental income from operating leases is recognised in profit or loss on a straight-line basis over the term of the relevant lease. Initial direct costs incurred in negotiating and arranging an operating lease are added to the carrying amount of the leased asset and recognised as an expense on the straight-line basis over the lease term.

For the year ended 31 December 2023

4. MATERIAL ACCOUNTING POLICY INFORMATION (continued)

4.6 Revenue recognition

Revenue from contracts with customers is recognised when control of goods or services is transferred to the customers at an amount that reflects the consideration to which the Group expects to be entitled in exchange for those goods or services, excluding those amounts collected on behalf of third parties. Revenue excludes value added tax or other sales taxes and is after deduction of any trade discounts.

Depending on the terms of the contract and the laws that apply to the contract, control of the goods or service may be transferred over time or at a point in time. Control of the goods or service is transferred over time if the Group's performance:

- provides all of the benefits received and consumed simultaneously by the customer;
- creates or enhances an asset that the customer controls as the Group performs; or
- does not create an asset with an alternative use to the Group and the Group has an enforceable right to payment for performance completed to date.

If control of the goods or services transfers over time, revenue is recognised over the period of the contract by reference to the progress towards complete satisfaction of that performance obligation. Otherwise, revenue is recognised at a point in time when the customer obtains control of the goods or service.

Where the contract contains a financing component which provides a significant financing benefit to the Group, revenue recognised under that contract includes the interest expense accreted on the contract liability under the effective interest method. For contracts where the period between the payment and the transfer of the promised goods or services is one year or less, the transaction price is not adjusted for the effects of a significant financing component, using the practical expedient in HKFRS 15.

(a) Provision of port services

i. Container and cargo handling services Revenue is recognised at a point in time when handling services are delivered to the customers. Storage service included in general port service contracts is provided to customers to store their goods temporarily prior to/or after shipments, and it is supplementary service for assisting the handling service of container, general and bulk cargos. Considering the customer cannot benefit from storage service by standalone, it is not considered a performance obligation to be separately accounted for.

For the year ended 31 December 2023

4. MATERIAL ACCOUNTING POLICY INFORMATION (continued)

4.6 Revenue recognition (continued)

(a) Provision of port services (continued)

ii. Ancillary port services

Included in ancillary port services, revenue from transportation service is recognised over time in the accounting period in which the service are rendered. Revenue is recognised over time when the Group transfers the control of the services over time, based on actual service provided to the end of the reporting period as a proportion of the total services to be provided, because the customer receives and uses the benefits simultaneously. Revenue from provision of other ancillary port services is recognised at a point in time when the services are rendered.

Invoices for port services are issued on a monthly basis upon completion of service. Customers are usually offered with a credit period ranging from 10 days to 55 days from the date of issue of the invoice. For certain customers, they are required to pay the port services fee before rendering of port services by the Group. A contract liability represents the Group's obligation to transfer services to a customer for which the Group has received consideration (or an amount of consideration is due) from the customer.

A contract liability represents the Group's obligation to transfer services to a customer for which the Group has received consideration (or an amount of consideration is due) from the customer.

(b) Interest income

Interest income is recognised using the effective interest method, which is the rate that exactly discounts the estimated future cash receipts through the expected life of the financial instrument or a shorter period, where appropriate, to the net carrying amount of the financial asset.

(c) Rental income

Rental income under operating leases is recognised on a straight-line basis over the term of the relevant lease.

For the year ended 31 December 2023

4. MATERIAL ACCOUNTING POLICY INFORMATION (continued)

4.7 Financial Instruments

(i) Financial assets

A financial asset (unless it is a trade receivable without a significant financing component) is initially measured at fair value plus, for an item not at fair value through profit or loss ("FVTPL"), transaction costs that are directly attributable to its acquisition or issue. A trade receivable without a significant financing component is initially measured at the transaction price.

All regular way purchases and sales of financial assets are recognised on the trade date, that is, the date that the Group commits to purchase or sell the asset. Regular way purchases or sales are purchases or sales of financial assets that require delivery of assets within the period generally established by regulation or convention in the market place.

Debt instruments

Subsequent measurement of debt instruments depends on the Group's business model for managing the asset and the cash flow characteristics of the asset. There are two measurement categories into which the Group classifies its debt instruments:

Amortised cost: Assets that are held for collection of contractual cash flows where those cash flows represent solely payments of principal and interest are measured at amortised cost. Financial assets at amortised cost are subsequently measured using the effective interest rate method. Interest income, foreign exchange gains and losses and impairment are recognised in profit or loss. Any gain or loss on derecognition is recognised in profit or loss.

FVOCI: Assets that are held for collection of contractual cash flows and for selling the financial assets, where the assets' cash flows represent solely payments of principal and interest, are measured at FVOCI. Debt investments at FVOCI are subsequently measured at fair value. Interest income calculated using the effective interest rate method, foreign exchange gains and losses and impairment are recognised in profit or loss. Other net gains and losses are recognised in other comprehensive income. On derecognition, gains and losses accumulated in other comprehensive income are reclassified to profit or loss.

Equity instruments

On initial recognition of an equity investment that is not held for trading, the Group could irrevocably elect to present subsequent changes in the investment's fair value in other comprehensive income. This election is made on an investment-by-investment basis. Equity instruments at FVOCI are measured at fair value. Dividend income are recognised in profit or loss unless the dividend income clearly represents a recovery of part of the cost of the investments. Other net gains and losses are recognised in other comprehensive income and are not reclassified to profit or loss. All other equity instruments are classified as FVTPL, whereby changes in fair value, dividends and interest income are recognised in profit or loss.

For the year ended 31 December 2023

4. MATERIAL ACCOUNTING POLICY INFORMATION (continued)

4.7 Financial Instruments (continued)

(ii) Impairment loss on financial assets

The Group recognises loss allowances for expected credit losses ("ECLs") for trade receivables, financial assets measured at amortised cost and debt investments measured at FVOCI. The ECLs are measured on either of the following bases: (1) 12-month ECLs: these are the ECLs that result from possible default events within the 12 months after the reporting date; and (2) lifetime ECLs: these are ECLs that result from all possible default events over the expected life of a financial instrument. The maximum period considered when estimating ECLs is the maximum contractual period over which the Group is exposed to credit risk.

ECLs are a probability-weighted estimate of credit losses. Credit losses are measured as the difference between all contractual cash flows that are due to the Group in accordance with the contract and all the cash flows that the Group expects to receive. The shortfall is then discounted at an approximation to the assets' original effective interest rate.

The Group has elected to measure loss allowances for trade receivables using HKFRS 9 simplified approach and has calculated ECLs based on lifetime ECLs. The Group has established a provision matrix that is based on the Group's historical credit loss experience, adjusted for forward-looking factors specific to the debtors and the economic environment.

For other debt financial assets, the ECLs are based on the 12-month ECLs. However, when there has been a significant increase in credit risk since origination, the allowance will be based on the lifetime ECLs.

When determining whether the credit risk of a financial asset has increased significantly since initial recognition and when estimating ECLs, the Group considers reasonable and supportable information that is relevant and available without undue cost or effort. This includes both quantitative and qualitative information analysis, based on the Group's historical experience and informed credit assessment and including forward-looking information.

The Group assumes that the credit risk on a financial asset has increased significantly if it is more than 30 days past due, unless the Group has reasonable and supportable information that demonstrates otherwise.

The Group considers a financial asset to be credit-impaired when: (1) the borrower is unlikely to pay its credit obligations to the Group in full, without recourse by the Group to actions such as realising security (if any is held); or (2) the financial asset is more than 90 days past due unless the Group has reasonable and supportable information to demonstrate that a more lagging default criterion is more appropriate.

For the year ended 31 December 2023

4. MATERIAL ACCOUNTING POLICY INFORMATION (continued)

4.7 Financial Instruments (continued)

(ii) Impairment loss on financial assets (continued)

Depending on the nature of the financial instruments, the assessment of a significant increase in credit risk is performed on an individual basis. When the assessment is performed on a collective basis, the financial instruments are grouped based on shared credit risk characteristics, such as past due status and credit risk ratings.

The Group recognises an impairment gain or loss in profit or loss for all financial instruments with a corresponding adjustment to their carrying amount through a loss allowance account, except for investments in debt instruments that are measured at FVOCI, for which the loss allowance is recognised in other comprehensive income and accumulated in "Fair value reserve (recycling)".

The Group writes off a financial asset when there is information indicating that the debtor is in severe financial difficulty and there is no realistic prospect of recovery. Financial assets written off may still be subject to enforcement activities under the Group's recovery procedures, taking into account legal advice where appropriate. Any recoveries made are recognised in profit or loss.

Interest income on credit-impaired financial assets is calculated based on the amortised cost (i.e. the gross carrying amount less loss allowance) of the financial asset. For non credit-impaired financial assets interest income is calculated based on the gross carrying amount.

(iii) Financial liabilities

The Group classifies its financial liabilities, depending on the purpose for which the liabilities were incurred. Financial liabilities at amortised costs are initially measured at fair value, net of directly attributable costs incurred.

Financial liabilities at amortised cost

Financial liabilities at amortised cost including trade payables and other payables and accruals are subsequently measured at amortised cost, using the effective interest method. The related interest expense is recognised in profit or loss.

Gains or losses are recognised in profit or loss when the liabilities are derecognised as well as through the amortisation process.

(iv) Derecognition

The Group derecognises a financial asset when the contractual rights to the future cash flows in relation to the financial asset expire or when the financial asset has been transferred and the transfer meets the criteria for derecognition in accordance with HKFRS 9.

Financial liabilities are derecognised when the obligation specified in the relevant contract is discharged, cancelled or expires.

For the year ended 31 December 2023

4. MATERIAL ACCOUNTING POLICY INFORMATION (continued)

4.8 Accounting for income tax

Income taxes for the year comprise current tax and deferred tax.

Current tax is based on the profit or loss from ordinary activities adjusted for items that are non-assessable or disallowable for income tax purposes and is calculated using tax rates that have been enacted or substantively enacted at the end of reporting period. The amount of current tax payable or receivable is the best estimate of the tax amount expected to be paid or received that reflects any uncertainty related to income tax.

Deferred tax is recognised in respect of temporary differences between the carrying amounts of assets and liabilities for financial reporting purposes and the corresponding amounts used for tax purposes. Deferred tax assets are recognised to the extent that it is probable that taxable profits will be available against which deductible temporary differences can be utilised. Deferred tax is measured at the tax rates expected to apply in the period when the liability is settled or the asset is realised based on tax rates that have been enacted or substantively enacted at the end of reporting period.

An exception to the general requirement in determining the appropriate tax rate used in measuring deferred tax amount is when an investment property is carried at fair value under HKAS 40 "Investment Property". Unless the presumption is rebutted, the deferred tax amounts on these investment properties are measured using the tax rates that would apply on sale of these investment properties at their carrying amounts at the reporting date. The presumption is rebutted when the investment property is depreciable and is held within a business model whose objective is to consume substantially all of the economic benefits embodied in the property over time, rather than through sale.

Income taxes are recognised in profit or loss except when they relate to items recognised in other comprehensive income in which case the taxes are also recognised in other comprehensive income or when they relate to items recognised directly in equity in which case the taxes are also recognised directly in equity.

4.9 Government grants

Government grants are recognised when there is reasonable assurance that they will be received and that the Group will comply with the conditions attaching to them. Grants that compensate the Group for expenses incurred are recognised as revenue in profit or loss on a systematic basis in the same periods in which the expenses are incurred. Government grants relating to costs are deferred and recognised in profit or loss over the period necessary to match them with the costs that they are intended to compensate.

Government grants that are receivable as compensation for expenses or losses already incurred or for the purpose of giving immediate financial support to the Group with no future related costs are recognised in profit or loss in the period in which they become receivable and are recognised as other income and gains, net, rather than reducing the related expense.

For the year ended 31 December 2023

4. MATERIAL ACCOUNTING POLICY INFORMATION (continued)

4.10 Foreign currency

Transactions entered into by the Group entities in currencies other than the currency of the primary economic environment in which they operate (the "functional currency") are recorded at the rates ruling when the transactions occur. Foreign currency monetary assets and liabilities are translated at the rates ruling at the end of the reporting period. Non-monetary items carried at fair value that are denominated in foreign currencies are retranslated at the rates prevailing on the date when the fair value was determined. Non-monetary items that are measured in terms of historical cost in a foreign currency are not retranslated.

Exchange differences arising on the settlement of monetary items, and on the translation of monetary items, are recognised in profit or loss in the period in which they arise. Exchange differences arising on the retranslation of non-monetary items carried at fair value are included in profit or loss for the period except for differences arising on the retranslation of non-monetary items in respect of which gains and losses are recognised in other comprehensive income, in which case, the exchange differences are also recognised in other comprehensive income.

4.11 Employee benefits

(a) Short term employee benefits

Short term employee benefits are employee benefits (other than termination benefits) that are expected to be settled wholly before twelve months after the end of the annual reporting period in which the employees render the related service. Short term employee benefits are recognised in the year when the employees render the related service.

(b) Defined contribution retirement plan

Salaries, annual bonuses, paid annual leave, contributions to defined contribution retirement plans and the cost of non-monetary benefits are accrued in the year in which the associated services are rendered by employees. Where payment or settlement is deferred and the effect would be material, these amounts are stated at their present values.

The Group operates the Mandatory Provident Fund Scheme (the "MPF Scheme") under the Mandatory Provident Fund Schemes Ordinance for those employees who are eligible to participate in the MPF Scheme. The MPF Scheme is a defined contribution retirement benefit plan and contributions to the scheme are made based on a percentage of the employees' relevant income.

The employees of the Company's subsidiaries which operate in the PRC are required to participate in a central pension scheme operated by the local municipal government. The subsidiaries are required to contribute certain percentage of their payroll costs to the central pension scheme.

(c) Termination benefits

Termination benefits are recognised on the earlier of when the Group can no longer withdraw the offer of those benefits and when the Group recognises restructuring costs involving the payment of termination benefits.

For the year ended 31 December 2023

4. MATERIAL ACCOUNTING POLICY INFORMATION (continued)

4.12 Impairment of non-financial assets

At the end of each reporting period, the Group reviews the carrying amounts of property, plant and equipment and investment in an associate to determine whether there is any indication that those assets have suffered an impairment loss or an impairment loss previously recognised no longer exists or may have decreased.

If the recoverable amount (i.e. the greater of the fair value less costs to disposal and value in use) of an asset is estimated to be less than its carrying amount, the carrying amount of the asset is reduced to its recoverable amount. An impairment loss is recognised as an expense immediately.

Where an impairment loss subsequently reverses, the carrying amount of the asset is increased to the revised estimate of its recoverable amount, to the extent that the increased carrying amount does not exceed the carrying amount that would have been determined had no impairment loss been recognised for the asset in prior years. A reversal of an impairment loss is recognised as income immediately.

4.13 Research and development expenses

Research expenditure is recognised as an expense as incurred.

Costs incurred on development projects are capitalised as intangible assets when recognition criteria are fulfilled and tests for impairment are performed annually. Other development expenditures that do not meet those criteria are recognised as expenses as incurred. Development costs previously recognised as expenses are not recognised as assets in subsequent periods.

4.14 Cash and cash equivalents

Cash and cash equivalents include cash at bank and in hand, and short-term highly liquid investments with original maturities of three months or less that are readily convertible into know amounts of cash which are subject to an insignificant risk of changes in value.

4.15 Provisions and contingent liabilities

Provisions are recognised for liabilities of uncertainty timing or amount when the Group has a legal or constructive obligation arising as a result of a past event, which will probably result in an outflow of economic benefits that can be reasonably estimated.

Where it is not probable that an outflow of economic benefits will be required, or the amount cannot be estimated reliably, the obligation is disclosure as a contingent liability, unless the probability of outflow of economic benefits is remote. Possible obligations, the existence of which will only be confirmed by the occurrence or non-occurrence of one or more future events, are also disclosed as contingent liabilities unless the probabilities of outflow of economic benefits is remote.

For the year ended 31 December 2023

5. CRITICAL ACCOUNTING ESTIMATES AND ASSUMPTIONS

In the application of the Group's accounting policies, the directors of the Company are required to make judgements, estimates and assumptions about the carrying amounts of assets and liabilities that are not readily apparent from other sources. The estimates and associated assumptions are based on historical experience and other factors that are considered to be relevant. Actual results differ from these estimates.

The estimates and underlying assumptions are reviewed on an ongoing basis. Revisions to accounting estimates are recognised in the period in which the estimate is revised if the revision affects only that period, or in the period of the revision and future periods if the revision affects both current and future periods.

(a) Impairment of financial assets

The Group's management assesses the credit risk of financial assets on a regular basis to determine if any provision for impairment is necessary. The implementation of HKFRS 9 resulted in a change to the assessment of the critical accounting estimates and judgements related to impairment of financial instruments. In determining ECLs, management is required to exercise judgement in defining what is considered to be a significant increase in credit risk and in making assumptions and estimates to incorporate relevant information about past events, current conditions and forecasts of economic conditions. The information about the ECLs and the Group's trade receivables and other financial assets at amortised cost are disclosed in note 35(c) to the consolidated financial statements.

(b) Estimated useful lives of property, plant and equipment

In determining the useful lives of property, plant and equipment, the Group has to consider various factors, such as expected usage of the asset, expected physical wear and tear, the care and maintenance of the asset, and legal or similar limits on the use of the asset. The estimation of the useful life of the asset is made based on the experience of the Group with similar assets that are used in a similar way. Depreciation charge is revised if the estimated useful lives of items of property, plant and equipment are different from the previous estimation. Estimated useful lives are reviewed, at the end of each of the reporting period, based on changes in circumstances. The carrying amount of property, plant and equipment is disclosed in note 14.

For the year ended 31 December 2023

CRITICAL ACCOUNTING ESTIMATES AND ASSUMPTIONS (continued)

(c) Fair values of investment properties

Investment properties are stated at fair value based on the valuation with the existence of independent professional valuer. In determining the fair value, the valuer have based on a method of valuation which involves certain estimates of market condition. The valuation of the Group's investment properties are dependent on certain key assumptions and estimations that require significant management judgement. Changes to these assumptions would result in changes in the fair values of the Group's investment properties and the corresponding adjustments to the amount of gain or loss reported in the consolidated statement of comprehensive income.

(d) Income taxes

The Group is subject to income taxes in the PRC. Significant judgement is required in determining the provision for income taxes. There are many transactions and calculations for which the ultimate tax determination is uncertain during the ordinary course of business. Where the final tax outcome of these matters is different from the amounts that were initially recorded, such differences will impact the income tax provision in the year in which such determination is made.

Judgements on the cost and completion date of construction-in-progress

The construction of terminal facilities involves various points in time and different parts of the construction projects. The Group transfers the construction-in-progress to relevant categories of property, plant and equipment in batches upon the completion of respective parts of the terminal facilities. The cost of terminal facilities may not be paid in full when the construction is completed and ready for its intended use. The Group estimates the completion progress, time to reach its intended use and the cost of the construction-in-progress to be transferred to property, plant and equipment where necessary. If the estimation differs significantly from the final settlement of the completed construction projects, the difference will impact the cost of property, plant and equipment and the depreciation charge.

Government grants

Government grants should be recognised in the profit or loss to match them with the expenditure towards which they are intended to compensate. Management will recognise the grants as grants to asset or income according to terms. Sometimes there will be some conditions attached to the grants, management will carefully assess whether the Group will comply with the conditions and grants will be only recognised when the Group is certain to comply with the conditions even if the grants has already been received.

For the year ended 31 December 2023

CRITICAL ACCOUNTING ESTIMATES AND ASSUMPTIONS (continued)

(g) Lease

As explained in note 4.5, the lease liability is initially recognised at the present value of the lease payments payable over the lease term. In determining the lease term at the commencement date for leases that include renewal options exercisable by the Group, the Group evaluates the likelihood of exercising the renewal options by assessing the reasonable certainty on all relevant facts and circumstances that create an economic incentive for the Group to exercise the option, including favourable terms, leasehold improvements undertaken and the importance of that underlying asset to the Group's operation. The lease term is reassessed if the Group becomes obliged to exercise (or not exercise) it. The assessment of reasonable certainty is only revised if a significant change in circumstances occurs, which affects this assessment, and that is within the control of the Group. During the current financial year, the Group is reasonably certain not to exercise the renewal options of which the periods covered are already included in the lease term.

(h) Fair value measurement and valuation processes

A number of assets and liabilities included in the Group's consolidated financial statements require measurement at, and/or disclosure of, fair value.

The fair value measurement of the Group's financial and non-financial assets and liabilities utilises market observable inputs and data as far as possible. Inputs used in determining fair value measurements are categorised into different levels based on how observable the inputs used in the valuation technique utilised are (the "fair value hierarchy"):

- Level 1: Quoted prices in active markets for identical items (unadjusted);
- Level 2: Observable direct or indirect inputs other than Level 1 inputs;
- Level 3: Unobservable inputs (i.e. not derived from market data).

The classification of an item into the above levels is based on the lowest level of the inputs used that has a significant effect on the fair value measurement of the item. Transfers of items between levels are recognised in the period they occur.

For the year ended 31 December 2023

CRITICAL ACCOUNTING ESTIMATES AND ASSUMPTIONS (continued)

(h) Fair value measurement and valuation processes (continued)

Some of the Group's assets and liabilities are measured at fair value for financial reporting purposes. The directors of the Company are responsible for determining the appropriate valuation techniques and inputs for fair value measurements. In estimating the fair value of an asset or a liability, the Group uses market-observable data to the extent it is available. Where Level 1 inputs are not available, the Group engages third party qualified valuers to perform the valuation. The directors of the Company work closely with the independent qualified professional valuers to establish the appropriate valuation techniques and inputs to the model. The directors of the Company regularly assess the impact and the cause of fluctuations in the fair value of the assets and liabilities. The Group uses valuation techniques that include inputs that are not based on observable market data to estimate the fair value of certain types of financial instruments and investment properties.

The Group measures investment properties (note 15), equity investment at FVOCI (note 16) and debt instruments at FVOCI (note 19) at fair value.

The fair value of unlisted equity investment that is not traded in an active market is determined by using valuation technique. The Group uses its judgement with the aid of an independent valuer, to select a variety of methods and make assumptions that are based on market condition and other circumstances, this might involve developing estimates and assumptions consistent with how market participants would price the instrument. Estimated fair values may vary from the actual prices that would be achieved in an arm's length transaction at the reporting date. Details of the valuation assumption and its carrying amount are set out in note 16.

For more detailed information in relation to the fair value measurement of the item above, please refer to the applicable notes.

(i) Deferred taxation on investment properties

For the purposes of measuring deferred tax liabilities or deferred tax assets arising from investment properties that are using the fair value model, the directors of the Company have reviewed the Group's investment property portfolios situated in the PRC are held under a business model whose objective is to consume substantially all of the economic benefits embodied in the investment properties over time rather than through sale. As a result, the presumption that the carrying amount of the Group's investment properties in the PRC is to recover through sale rather than through use has been rebutted and deferred tax on the changes in fair value is recognised according to the relevant tax rules.

For the year ended 31 December 2023

SEGMENT INFORMATION

(a) Operating segment information

The Group identifies its operating segments and prepares segment information based on the regular internal financial information reported to the Company's executive directors, who are the chief operating decision makers of the Group, for their decisions about resources allocation to the Group's business components and review of these components' performance. There is only one business component in the internal reporting to the Company's executive directors, which is the provision of port services. Accordingly, no segment information analysed by operating segment is presented in the consolidated financial statements.

(b) Geographical information

The geographical location of revenue allocated is based on the location at which services are provided. The Group renders port services in the PRC and all its revenue for the years ended 31 December 2023 and 2022 were derived in the PRC. The geographical location of the Group's non-current assets is based on the physical location of the assets. The Group's non-current assets are located or based in the PRC.

(c) Information about major customers

Revenue attributed from customers that accounted for 10% or more of the Group's total revenue during the year is as follows:

	2023 RMB'000	2022 RMB'000
Customer A	24,456	21,012

For the year ended 31 December 2023

6. SEGMENT INFORMATION (continued)

(d) Disaggregation of revenue

	2023 RMB'000	2022 RMB'000
Revenue from contracts with customers within the scope of HKFRS 15		
Provision of uploading and unloading handling services		
— Bulk cargo and Break bulk cargo	145,839	162,431
— Containers	3,516	2,204
	149,355	164,635
Provision of ancillary port services	24,228	22,742
	173,583	187,377
Timing of revenue recognition		
At a point in time	169,373	183,955
Transferred over time	4,210	3,422
		407.077
	173,583	187,377

For the year ended 31 December 2023

REVENUE, OTHER INCOME AND GAINS, NET

Revenue represents the income from provision of port services excluding value-added tax, where applicable.

Revenue recognised during the year is as follows:

	2023	2022
	RMB'000	RMB'000
		70.0
Port service income	173,583	187,377

The Group has applied the practical expedient to its port service contracts and therefore it does not disclose about revenue that the Group will be entitled to when it satisfies the remaining performance obligations under the contracts for provision of port services that have an original expected duration of one year or less and that are unsatisfied or partially unsatisfied as of the end of the reporting periods.

(b) An analysis of the Group's other income and gains, net during the year is as follows:

	2023 RMB'000	2022 RMB'000
Bank interest income	6,103	4,788
Rental income from investment properties	4,214	4,022
Government grants		
— relating to investment properties and right-of-use assets (note 29)	890	890
— other rewards#	1,060	1,540
Gain on disposal of property, plant and equipment	179	16
Exchange gain, net	566	43
Others	588	1,093
	13,600	12,392

Government grants of other rewards represent unconditional cash subsidies from government.

For the year ended 31 December 2023

8. FINANCE COSTS

	2023 RMB'000	2022 RMB'000
Interest on lease liabilities	14	41

9. PROFIT BEFORE INCOME TAX

Profit before income tax is arrived at after charging/(crediting):

	2023 RMB'000	2022 RMB'000
	KIVID 000	- KIVID 000
Auditor's remuneration	730	663
Costs of inventories recognised as an expense		
(included under cost of services rendered)	3,110	5,067
Employee benefit expenses (note) (including directors' emoluments (note 10))		
— Wages, salaries and other benefits	21,098	18,914
— Discretionary bonuses	7,950	7,605
— Defined contributions	3,628	3,453
	32,676	29,972
Direct operating expenses arising from investment properties that		
generated rental income	218	364
Depreciation of property, plant and equipment	23,360	23,403
Repairs and maintenance expenses		
(included under cost of services rendered)	2,007	10,804
Subcontracting fee (included under cost of services rendered)	11,298	12,513
Short-term lease	23	258
Amortisation of deferred government grant	(890)	(890)
Gain on disposal of property, plant and equipment	(179)	(16)

Note:

During the year ended 31 December 2023, the Group incurred expenses for the purpose of research and development of approximately RMB8,678,000 (2022: RMB3,770,000), which comprised employee benefits expenses of approximately RMB4,235,000 (2022: RMB3,142,000) and were included in administrative expenses on the consolidated statement of comprehensive income.

For the year ended 31 December 2023

10. DIRECTORS' REMUNERATION AND FIVE HIGHEST PAID EMPLOYEES

(a) Directors' remuneration

The emolument of each of the directors for the year is set out below:

		Salaries, allowances and benefits	Discretionary	Defined	
	Fees RMB'000	in kind RMB'000	bonuses RMB'000	contributions RMB'000	Total RMB'000
Year ended 31 December 2023					
Executive directors:					
Mr. Kwai	303	_	_		303
Mr. Huang Xueliang ("Mr. Huang")	240	640	_		880
	543	640	_	_	1,183
Al C P					
Non-executive director:	217				217
Ms. Cheung	217			-	217
Independent non-executive directors:					
Mr. Nie Rui	162	_	_	_	162
Dr. Li Weidong	162	-	-	-	162
Mr. Cheung Sze Ming	162	_			162
	486	-			486
Year ended 31 December 2022					
Executive directors:					
Mr. Kwai	289	_	_	_	289
Mr. Huang	240	640	_	65	945
	529	640	_	65	1,234
			_		· ·
Non-executive director:					
Ms. Cheung	206	<u>-</u>	<u> </u>		206
Independent non-executive directors:					
Mr. Nie Rui	155	_		_	155
Dr. Li Weidong	155			_	155
Mr. Cheung Sze Ming	155	-	-	_	155
	465	_	-	- -	465

For the year ended 31 December 2023

DIRECTORS' REMUNERATION AND FIVE HIGHEST PAID EMPLOYEES (continued)

(b) Five highest paid individuals

The five highest paid individuals of the Group included one director (2022: one director) during the year, whose emoluments are reflected in note (a).

The analysis of the emolument of the four (2022: four) highest paid non-director individuals during the year, are set out below:

	2023 RMB'000	2022 RMB'000
Salaries, allowances and benefits in kind	1,116	1,067
Discretionary bonuses	472	466
Pension scheme contributions	174	119
	1,762	1,652

The emolument paid or payables to each of the above non-director individuals during the year fell within the following band:

	2023	2022
	Number of	Number of
	individuals	individuals
Nil to HK\$1,000,000	4	4

During the year, no director or any of the highest paid individuals waived or agreed to waive any emoluments (2022: Nil). No emoluments were paid by the Group to the directors or any of the highest paid individuals of the Group as an inducement to join or upon joining the Group or as compensation for loss of office as a director of any member of the Group or of any other office in connection with the management of the affairs of any member of the Group (2022: Nil).

The executive directors' emoluments shown above were mainly for their services in connection with the management of the affairs of the Company and the Group. The non-executive directors' emoluments shown above were mainly for their services as directors of the Company or its subsidiaries. The independent non-executive directors' emoluments shown above were mainly for their services as directors of the Company.

(c) Pensions — defined contribution plans

No forfeited contribution is available to reduce the contribution payable in future year.

For the year ended 31 December 2023

11. INCOME TAX EXPENSE

(a) Income tax

The amount of taxation in the consolidated statement of comprehensive income during the year represents:

	2023 RMB'000	2022 RMB'000
Current tax expenses		
— PRC enterprise income tax	16,858	22,030
— Over-provision in respective of prior years	(561)	_
Deferred tax expense/(income) (Note (b))	729	(1,796)
	17,026	20,234

No provision for Hong Kong profits tax has been made as the Group has no estimated assessable profits arising in or derived from Hong Kong for the year (2022: nil).

The Group's subsidiaries in the PRC are subject to the PRC enterprise income tax ("EIT") at the standard rate of 25% on the estimated assessable profits, except for the following subsidiaries which enjoyed certain tax exemption and relief.

Pursuant to the PRC tax law, its rules and regulations, enterprises that invest in qualifying public infrastructure projects are eligible for certain tax benefits.

One of the infrastructure projects (the "Qualifying Project") of Chizhou Port Ocean Line Holdings Limited ("Chizhou Port Holdings"), a subsidiary of the Company, is engaging in qualifying public infrastructures. It is entitled to a 50% reduction from the financial year beginning on 1 January 2022 to 31 December 2024. Therefore, the relevant profit generated from the Qualifying Project is computed at a reduced rate of 50% as taxable amount for the year ended 31 December 2022 and 2023. Apart from the Qualifying Project, Chizhou Port Holdings has been recognised as a high and new technology enterprise under the applicable PRC tax law. Other infrastructure projects of Chizhou Port Holdings is subject to a reduced rate of 15% EIT for three consecutive financial years from 2022 to 2024.

For the year ended 31 December 2023

11. INCOME TAX EXPENSE (continued)

(a) Income tax (continued)

Chizhou Ocean Line Niutoushan Limited ("Chizhou Niutoushan"), a subsidiary of the Company, has been recognised as a high and new technology enterprise under the applicable PRC tax law. Chizhou Niutoushan is subject to a reduced rate of 15% EIT for three consecutive financial years from 2023 to 2025.

Chizhou Port Ocean Line Logistic Company Limited ("Chizhou Logistic"), a subsidiary of the Company, has met the criteria of a small low-profit enterprise under the applicable PRC tax law. As the annual taxable income of Chizhou Logistic does not exceed RMB1 million, the relevant EIT is computed at a reduced rate of 12.5% as taxable income amount and subject to EIT at 20%.

Withholding tax is calculated at 10% of the dividends declared in respect of profits earned by PRC entities distribute to a non-PRC holding company, except for the following non-PRC subsidiary of the Group which enjoyed certain tax reduction.

Pursuant to the double tax arrangement between the PRC and Hong Kong effective on 1 January 2007, a qualified Hong Kong Tax resident will be liable for withholding income at the rate of 5% ("Tax Reduction") for dividend income derived from the PRC in the case where the holding company is a Hong Kong resident enterprise holding 25% or more equity interests in such PRC resident enterprise pursuant to the Arrangement between Mainland China and Hong Kong for the Avoidance of Double Taxation and the Prevention of Fiscal Evasion with Respect to Taxes on Income. Ocean Line Port Development (Hong Kong) Limited ("Ocean Line Hong Kong") and Ocean Line Group (Chizhou) Port Development Inc. ("Ocean Line Chizhou"), subsidiaries of the Company, are entitled to the Tax Reduction, hence the applicable withholding tax rate for Ocean Line Hong Kong and Ocean Line Chizhou were 5% for the years ended 31 December 2023 and 2022

The income tax expense for the year can be reconciled to the profit before income tax per the consolidated statement of comprehensive income as follows:

	2023	2022
	RMB'000	RMB'000
Profit before income tax	98,109	107,687
Taxation calculated at PRC EIT rate of 25%	24,527	26,922
Non-taxable income	(632)	(948)
Expenses not deductible for tax	1,990	3,485
Tax effect of preferential tax rates for subsidiaries	(8,682)	(6,989)
Withholding tax on dividend	384	(2,236)
Over-provision in respect of prior years	(561)	_
Income tax expense	17,026	20,234

For the year ended 31 December 2023

11. INCOME TAX EXPENSE (continued)

(b) Deferred tax

Details of the deferred tax assets and liabilities recognised and movements in the year:

	Deferred government grant RMB'000	Fair value adjustment of investment properties RMB'000	Interests capitalised as qualifying assets RMB'000	Withholding tax on undistributed dividends RMB'000	Total RMB'000
As at 1 January 2022	4,535	(5,182)	(160)	(5,535)	(6,342)
(Charged)/credit to profit or loss	(116)	(324)	_	2,236	1,796
As at 31 December 2022 and 1 January 2023	4,419	(5,506)	(160)	(3,299)	(4,546)
Charged to profit or loss	(116)	(229)	_	(384)	(729)
As at 31 December 2023	4,303	(5,735)	(160)	(3,683)	(5,275)

As at 31 December 2023, the Group recognised deferred tax liabilities of approximately RMB3,683,000 (2022: RMB3,299,000), for withholding tax that would be payable on the retained profits of the Company's subsidiaries established in the PRC. There are no income tax consequences attaching to the payment of dividends by the Company to its shareholders.

For the purpose of presentation in consolidated statement of financial position, certain deferred tax assets and liabilities have been offset. The following is the analysis of the deferred tax balances for financial reporting purposes:

	2023	2022
	RMB'000	RMB'000
Deferred tax liabilities	(5,275)	(4,546)

For the year ended 31 December 2023

12. DIVIDENDS

During the year ended 31 December 2023, the Board has proposed a final dividend of HK3.0 cents per share and a special dividend of HK3.0 cents per share in an aggregate amount of HK\$48,000,000 (appropriately RMB43,813,000) for the year ended 31 December 2022 out of the share premium account within the equity section of the statement of financial position of the Company. The proposed final dividend and the proposed special final dividend were approved by the shareholders of the Company on 24 May 2023, and were paid on 21 June 2023.

No dividend has been paid or declared by the Company during the year ended 31 December 2022.

The Board does not recommend the payment of a final dividend for the year.

13. EARNINGS PER SHARE

	2023 RMB'000	2022 RMB'000
Profit for the year attributable to owners of the Company	59,140	64,092
	2023	2022
Weighted average number of ordinary shares in issue	800,000,000	800,000,000

Diluted earnings per share is the same as the basic earnings per share because the Company has no dilutive potential ordinary shares in issue during the years ended 31 December 2023 and 2022.

For the year ended 31 December 2023

14. PROPERTY, PLANT AND EQUIPMENT

	Terminal facilities RMB'000	Buildings RMB'000	Port machinery and equipment RMB'000	Vessels RMB'000	Motor vehicles RMB'000	Furniture and office equipment RMB'000	Leasehold improvements RMB'000	Construction- in-progress RMB'000	Right-of-use assets RMB'000 (note)	Total RMB'000
A+1 I 2022										
At 1 January 2022 Cost	396,874	17,594	110,585	14,026	5,630	3,196	4,142	2,232	76,202	630,481
Accumulated depreciation	(112,383)	(5,276)	(61,751)	(4,012)	(3,114)	(2,500)	(1,457)	- 2,232	(13,619)	(204,112)
Net carrying amount	284,491	12,318	48,834	10,014	2,516	696	2,685	2,232	62,583	426,369
Year ended 31 December 2022										
Opening net carrying amount	284,491	12,318	48,834	10,014	2,516	696	2,685	2,232	62,583	426,369
Additions	336	_	7,550	_	87	775	_	5,623		14,371
Transfers in/(from)	89	_	-	-	_	_	-	(89)	-	_
Disposals	_	_	_	_	(549)	_	_			(549)
Depreciation	(14,872)	(481)	(4,782)	(357)	(470)	(316)	(158)	_	(1,967)	(23,403)
Eliminated on disposals	-		-	_	521	_	_	1	_	521
Exchange realignment	-	-	-	-	-	-	-	-	64	64
Closing net carrying amount	270,044	11,837	51,602	9,657	2,105	1,155	2,527	7,766	60,680	417,373
At 31 December 2022 and 1 January 2023 Cost Accumulated depreciation	397,299 (127,255)	17,594 (5,757)	118,135 (66,533)	14,026 (4,369)	5,168 (3,063)	3,971 (2,816)	4,142 (1,615)	7,766 -	76,202 (15,522)	644,303 (226,930)
Net carrying amount	270,044	11,837	51,602	9,657	2,105	1,155	2,527	7,766	60,680	417,373
Year ended 31 December 2023										
Opening net carrying amount	270,044	11,837	51,602	9,657	2,105	1,155	2,527	7,766	60,680	417,373
Additions	265	- 11,007	87	-	446	134		4,113	-	5,045
Lease modification	_	_	-	_	-	-	_	-	1,591	1,591
Disposals	_	_	(2,338)	_	(938)	_	_	_	-	(3,276)
Depreciation	(14,022)	(575)	(5,226)	(552)	(483)	(339)	(196)	_	(1,967)	(23,360)
Eliminated on disposals	(11/022)	(0,0)	2,063	-	891	-	(170)	_	-	2,954
Exchange realignment	-		-		-	-	_	-	(20)	(20)
Closing net carrying amount	256,287	11,262	46,188	9,105	2,021	950	2,331	11,879	60,284	400,307
At 31 December 2023										
Cost	397,564	17,594	115,884	14,026	4,676	4,105	4,142	11,879	77,793	647,663
Accumulated depreciation	(141,277)	(6,332)	(69,696)	(4,921)	(2,655)	(3,155)	(1,811)	-	(17,509)	(247,356)
Net carrying amount	256,287	11,262	46,188	9,105	2,021	950	2,331	11,879	60,284	400,307

For the year ended 31 December 2023

14. PROPERTY, PLANT AND EQUIPMENT (continued)

Right-of-use assets

	Office properties RMB'000	Leasehold land RMB'000	Total RMB'000
As at 1 January 2022	868	61,715	62,583
Depreciation	(456)	(1,511)	(1,967)
Exchange realignment	64	<u> </u>	64
As at 31 December 2022 and 1 January 2023	476	60,204	60,680
Lease modification	1,591	<u>-</u>	1,591
Depreciation	(456)	(1,511)	(1,967)
Exchange realignment	(20)	<u> </u>	(20)
As at 31 December 2023	1,591	58,693	60,284

The Group leases office properties and holds land use rights for use of land for port operation. Lease terms for office properties are negotiated on an individual basis and contain a wide range of different terms and conditions. The lease agreements do not impose any covenants other than the security interests in the leased assets that are held by the lessor. The leasehold land under right-of-use assets represents land use rights in the PRC whereby prepayments were made by the Group for the use of land in the PRC which are held on leases with lease terms between 40 and 50 years.

As at 31 December 2023, the Group's property, plant and equipment with net carrying amount of approximately RMB137,536,000 (2022: RMB142,671,000) were pledged to secure banking facilities as set out in note 27.

Details of the maturity analysis of lease liabilities and total cash outflow for leases are set out in notes 25 and 34 respectively.

For the year ended 31 December 2023

15. INVESTMENT PROPERTIES

	Completed RMB'000	Under construction RMB'000	Total RMB'000
Fair value			
At 1 January 2022	67,790	5,730	73,520
Additions	394	306	700
Transfer	6,243	(6,243)	_
Changes in fair value	573	207	780
At 31 December 2022 and 1 January 2023	75,000	_	75,000
Additions	946	13,932	14,878
Transfer	13,932	(13,932)	
Changes in fair value	822		822
At 31 December 2023	90,700	-	90,700

The fair value of the Group's investment properties, which are warehouses for port operation including the land use rights for the land upon which the warehouses are situated, at 31 December 2023 and 2022 have been arrived at based on market value basis carried out by Kroll (HK) Limited (2022: Kroll (HK) Limited), an independent valuer who holds a recognised and relevant professional qualification and has recent experience in the location and category of the investment property being valued. The land use rights are held on leases with lease terms between 40 and 50 years.

For the year ended 31 December 2023

15. INVESTMENT PROPERTIES (continued)

Information about level 3 fair value measurements:

	Valuation techniques	Unobservable input	Ranges	Relationship of unobservable input(s) to fair value
Land in the PRC	Direct comparison method	Adjustment rate to unit sales taking into account of individual factors such as location, usage and size etc.	10% to 15% (2022: 10% to 20%)	The higher adjustment rate, the higher the fair value measurement, and vice versa.
Buildings (completed) in the PRC	Direct comparison method	Adjustment rate to unit sales taking into account of individual factors such as transaction status, location, property condition, economic environment, usage, size and time etc.	40% to 25% (2022: (28%) to (22%))	The higher adjustment rate, the higher the fair value measurement, and vice versa.

The valuations of investment properties were determined based on direct comparison method, by reference to recent market transaction prices of comparable properties and land in the similar locations with adjustments for other individual factors. The construction cost incurred and estimated construction cost to complete the development as at the date of valuation are also taken into account.

As at the date of the issuance of these consolidated financial statements, the Group are in the process of applying for the title certificates of certain of their buildings with an aggregate net carrying amount of RMB22,000,000 as at 31 December 2023. The directors of the Company are of the opinion that the aforesaid matters will not have any significant impact on the Group's financial position.

There were no changes to the valuation techniques during the year.

A reconciliation of the opening and closing fair value balance of the Group's investment properties is provided below.

	2023 RMB'000	2022 RMB'000
	RIVID 000	NIVID 000
Opening balance (level 3 recurring fair value)	75,000	73,520
Additions	14,878	700
Gains on change in fair value included in profit or loss	822	780
Closing balance (level 3 recurring fair value)	90,700	75,000
Change in fair value (unrealised gains) for the year included in profit or loss	822	780

For the year ended 31 December 2023

15. INVESTMENT PROPERTIES (continued)

There were no transfers between Level 1, Level 2 and Level 3 valuation during the year.

As at 31 December 2023, the Group's investment properties of approximately RMB15,200,000 (2022: RMB15,400,000) were pledged to banking facilities as set out in note 27.

16. EQUITY INVESTMENT AT FAIR VALUE THROUGH OTHER COMPREHENSIVE INCOME

	2023	2022
	RMB'000	RMB'000
Non-current assets		
Unlisted equity investment	17,377	17,838

The equity investments were irrevocably designated at FVOCI as the Group considers the investments to be long-term strategic capital investment in nature. Changes in fair value of the above equity investments are recognised in other comprehensive income and accumulated within the fair value reserve within equity. The Group transfers amounts from fair value reserve (non-recycling) to retained earnings when the relevant equity investment is derecognised.

Particulars of material investment in unlisted equity securities held by the Group as at 31 December 2023 and 2022 are as follows:

Name of investee company	Place of incorporation	Percentage o		Carrying	ı value
		2023	2022	2023 RMB'000	2022 RMB'000
Chizhou Wusha Port Transportation Company Limited ("Chizhou Wusha")	The PRC	7.2%	7.2%	16,890	17,838

For the year ended 31 December 2023

16. EQUITY INVESTMENT AT FAIR VALUE THROUGH OTHER COMPREHENSIVE INCOME (continued)

The fair value of the Group's material equity investment at 31 December 2023 and 2022 has been arrived at based on market approach and asset approach, respectively carried out by Peak Vision Appraisals Limited, an independent valuer who holds a recognised and relevant professional qualification. Under the asset approach, the share of the net asset value has been used to capture the present value of the expected future economic benefits to be derived from the ownership of the equity investment. In applying market approach, the Group has selected comparable discount rate in the same or a similar industry and applying an appropriate ratio that is a relevant performance measure for its investments.

The level in the fair value hierarchy within which the financial asset is categorised in its entirety is based on the lowest level of input that is significant to the fair value measurement.

	2023	2022
	Level 3	Level 3
	RMB'000	RMB'000
Unlisted equity investment	17,377	17,838

Particular material information about level 3 fair value measurements:

		William to do to the	Unobservable	D	Relationship of
	Investment	Valuation techniques	input	Range	unobservable inputs to fair value
Chizhou Wusha	Unlisted equity investment in the PRC	Market approach (2022: Asset approach)	Discount for lack of control and discount for lack of marketability	5.2% (2022: 11.4%) 15.7% (2022: N/A)	The discount rate is negatively correlated to the fair value measurement of the unlisted equity investment. A slight increase in the discount for lack of control and lack of marketability would result in a slight decrease in fair value measurement of the equity investment, and vice versa.

During the year, the valuation technique for the investment in Chizhou Wusha is changed from using assets approach to market approach since there are reasonably available information of market comparable with similar nature of business to the investment at the measurement date and asset approach is unable to reflect the current situation of Chizhou Wusha.

For the year ended 31 December 2023

16. EQUITY INVESTMENT AT FAIR VALUE THROUGH OTHER COMPREHENSIVE INCOME (continued)

A reconciliation of the opening and closing fair value balance of the Group's equity investment at fair value through other comprehensive income is provided below.

	2023 RMB'000	2022 RMB'000
Opening balance (level 3 recurring fair value)	17,838	4,568
Addition (note)	500	15,000
Change in fair value included in other comprehensive income	(961)	(1,730)
Closing balance (level 3 recurring fair value)	17,377	17,838

Note:

During the year ended 31 December 2022, a cash injection of RMB15,000,000 was further made by the Group into the capital of Chizhou Wusha in proportionate to the equity interest held of Chizhou Wusha.

There were no transfers between Level 1, Level 2 and Level 3 valuation during the year.

17. INVENTORIES

	2023 RMB'000	2022 RMB'000
Consumables	2,638	2,062

For the year ended 31 December 2023

18. TRADE RECEIVABLES

	2023 RMB'000	2022 RMB'000
Trade receivables	4,564	6,163
Less: Provision for impairment	_	(1,006)
Trade receivables, net	4,564	5,157

The credit period for trade receivables is generally ranging from 10 to 55 days. The directors of the Company consider that the fair value of the trade receivables which are expected to be recovered within one year is not materially different from their carrying amounts because the balance has short maturity periods on their inception.

Based on invoice dates, ageing analysis of the Group's trade receivables, net of impairment provision, is as

	2023 RMB'000	2022 RMB'000
0 to 30 days	4,564	5,128
31 to 90 days	-	_
91 to 120 days	-	29
121 to 365 days	-	— —
Over 1 year		-
	4,564	5,157

The below table reconciled the provision of impairment loss on trade receivables during the year:

	2023 RMB'000	2022 RMB'000
Balance at 1 January	1,006	1,006
Written off	(1,006)	
Expected credit losses recognised during the year	-	-
Balance at 31 December	-	1,006

For the year ended 31 December 2023

19. DEBT INSTRUMENTS AT FAIR VALUE THROUGH OTHER **COMPREHENSIVE INCOME**

	2023	2022
	RMB'000	RMB'000
	124-14-14-1	
Current assets		
Bills receivables	4,624	1,185

As at 31 December 2023, the maturity period for bills receivables is ranging from 3 to 6 months.

The level in the fair value hierarchy within which the financial asset is categorised in its entirety is based on the lowest level of input that is significant to the fair value measurement.

	2023	2022
	Level 3	Level 3
	RMB'000	RMB'000
Bills receivables	4,624	1,185

Information about level 3 fair value measurements:

	Valuation techniques	Unobservable input	Range	Relationship of unobservable inputs to fair value
Bills receivables	Income approach — in this approach, the discounted cash flow method was used to capture the present value of the cash flows to be derived	Discount rate	2023: 2.9%–3.1% (2022: 2.4%–2.5%)	The discount rate is negatively correlated to the fair value measurement of bills receivables.
	from the receivables			

For the year ended 31 December 2023

19. DEBT INSTRUMENTS AT FAIR VALUE THROUGH OTHER COMPREHENSIVE INCOME (continued)

There were no changes to the valuation techniques during the year.

A reconciliation of the opening and closing fair value balance of the Group's debt instruments at fair value through other comprehensive income is provided below.

	2023	2022
	RMB'000	RMB'000
Opening balance (level 3 recurring fair value)	1,185	// /// <u>-</u> //
Additions	16,903	10,840
Disposals	(13,464)	(9,655)
Closing balance (level 3 recurring fair value)	4,624	1,185

There were no transfers between Level 1, Level 2 and Level 3 valuation during the year.

As at 31 December 2023, the Group discounted certain bank acceptance bills to banks for cash proceeds and endorsed certain bank acceptance bills to suppliers on a full recourse basis for settling trade payables of the same amount. The Group has derecognised these bills receivable and the payables to suppliers in their entirety. These derecognised bank acceptance bills had a maturity date less than six months from the end of the reporting period. In accordance with the Law of Negotiable Instruments in the PRC, the holders of the Derecognised Bills have a right of recourse against the Group if the PRC banks default (the "Continuing Involvement"). In the opinion of the directors, the Group has transferred substantially all the risks and rewards of ownership of these bills to its suppliers, and the Group has limited exposure in respect of the settlement obligation of these bills receivable under the relevant PRC rules and regulations should the issuing banks fail to settle the bills on maturity date. The Group considered the issuing banks of the bills are of good credit rating and the non-settlement of these bills by the issuing banks on maturity is not probable.

As at 31 December 2023, the Group's maximum exposure to loss and undiscounted cash outflow, which is the same as the amounts payable by the Group to banks or suppliers in respect of the discounted bills and endorsed bills, should the issuing banks fail to settle the bills on maturity date, amounted to RMB1,507,000 and RMB3,003,000 respectively.

As at 31 December 2022, no bills receivables are endorsed by the Group to settle the payables to its suppliers.

No gains or losses were recognised from the Continuing Involvement, both during the year or cumulatively.

For the year ended 31 December 2023

20. DEPOSITS, PREPAYMENTS AND OTHER RECEIVABLES

		2023	2022
	Notes	RMB'000	RMB'000
Deposits	(i)	2,467	1,857
Prepayments		1,926	807
Other receivables	(ii)	3,539	3,084
		7,932	5,748
Classified as:			
Non-current assets		2,450	1,709
Current assets		5,482	4,039
		7,932	5,748

The Group does not hold any collateral over these balances.

Notes:

As at 31 December 2023, included in deposits, approximately RMB96,000 (2022: RMB84,000) represents rental deposit paid to a related company, of which Mr. Kwai and Ms. Cheung are the beneficial owners.

As at 31 December 2023, the value-added tax for future deduction was approximately RMB716,000 (2022: RMB863,000) which are expected to be recovered or utilised within one year.

For the year ended 31 December 2023

21. CASH AND CASH EQUIVALENTS

	2023 RMB'000	2022 RMB'000
Cash deposits at banks and on hand	253,060	236,462
Short-term deposits in a bank	46,207	17,003
Cash and cash equivalents	299,267	253,465
Time deposits classified as current assets	2,293	35,328

Cash deposits at banks earn interest at floating rates based on daily bank deposit rates. Short-term deposits in a bank are made for 1 to 3 months (2022: 1 to 3 months) and earn interests at 5.14% to 5.48% per annum (2022: 1.7% to 5.01% per annum).

As at 31 December 2023, time deposits of RMB2,293,000 (2022: RMB35,328,000) represent fixed deposits with maturity more than three months but within 1 year from the deposit date, which carried interest at rate of 5.51% (2022: 5.57%) per annum.

As at 31 December 2023, the Group has cash and bank balances denominated in RMB amounted to approximately RMB252,795,000 (2022: RMB236,296,000), of which the remittance of cash out of the PRC is subject to the exchange control restrictions imposed by the PRC government.

22. TRADE PAYABLES

The credit period is generally 30 days.

Based on invoice dates, ageing analysis of the Group's trade payables is as follows:

	2023 RMB′000	2022 RMB'000
0 to 30 days	2,966	7,461
31 to 90 days	494	80
91 to 120 days	30	12
121 to 365 days	1,669	439
Over 1 year	1,482	1,253
	6,641	9,245

For the year ended 31 December 2023

23. CONTRACT LIABILITIES

	2023	2022
	RMB'000	RMB'000
Contract liabilities arising from:		
Provision of port services	40,640	41,712

Typical payment terms which impact on the amount of contract liabilities recognised

Contract liabilities mainly relate to the deposits received from customers for port services based on the billing schedules as established in the contracts. The deposits that the Group receives on port services remain as contract liabilities until such time as the port services are provided to the customers.

Movement in contract liabilities

	2023 RMB'000	2022 RMB'000
Balance at 1 January	41,712	47,797
Decrease in contract liabilities as a result of recognising revenue		
during the year that was included in the contract		
liabilities at the beginning of the year	(41,712)	(47,797)
Increase in contract liabilities as a result of billings in		
advance of port services being provided	40,640	41,712
Balance at 31 December	40,640	41,712

For the year ended 31 December 2023

24. OTHER PAYABLES, ACCRUALS AND RECEIPT IN ADVANCE

	2023 RMB'000	2022 RMB'000
Other payables	33,546	35,172
Accruals	28,232	23,098
Receipt in advance	35,643	31,188
	97,421	89,458

Other payables mainly represented construction cost payables of investment properties, cost of fixed assets acquisition payable which are expected to be settled within one year. Receipt in advance mainly represented rental paid by tenants of the Group prior to their recognition as rental income.

25. LEASE LIABILITIES

The amounts included in the consolidated statement of financial position in respect of the carrying amounts of lease liabilities and the movements during the year is as follows:

	Office properties RMB'000
As at 1 January 2022	880
Interest expense	41
Lease payments	(488)
Foreign exchange movements	64
As at 31 December 2022 and 1 January 2023	497
Lease modification	1,591
Interest expense	14
Lease payments	(491)
Foreign exchange movements	(20)
As at 31 December 2023	1,591

For the year ended 31 December 2023

25. LEASE LIABILITIES (continued)

Future lease payments are due as follows:

	31 December 2023		
	Minimum lease payments RMB'000	Present value RMB'000	
Not later than one year	578	(79)	499
Later than one year and not later than five years	1,156	(64)	1,092
	1,734	(143)	1,591

		31 December 2022		
	Minimum lease payments RMB'000	payments Interest Present		
Not later than one year	511	(14)	497	

The present value of future lease payments are analysed as:

	2023 RMB'000	2022 RMB'000
Current liabilities	499	497
Non-current liabilities	1,092	
	1,591	497

For the year ended 31 December 2023

26. OPERATING LEASING ARRANGEMENTS

The Group as lessor

At the reporting date, the minimum rent receivables under non-cancellable operating leases are as follows:

	2023 RMB'000	2022 RMB'000
	2	
Not later than one year	1,830	3,208
Later than one year and not later than two years	1,701	1,266
Later than two years and not later than three years	949	1,136
Later than three years and not later than four years	803	992
Later than four years and not later than five years	555	803
Later than five years	7,111	7,148
	12,949	14,553

The Group leased its investment properties to tenants under operating leases. The leases run for an initial period of 1 to 20 years, with options to renew the lease terms upon expiry when all terms are re-negotiated. Certain leases include contingent rentals which are refundable if certain annual transportation volume targets from the tenants are met. No contingent rent in respect of these leases was recognised in profit or loss during the reporting periods.

27. BANKING FACILITIES

- (a) As at 31 December 2023, the Group's banking facilities were secured by:
 - the pledge of certain property, plant and equipment of the Group with net carrying amount of approximately RMB137,536,000 (2022: RMB142,671,000)(note 14) as at 31 December 2023; and
 - the pledge of investment properties of the Group of approximately RMB15,200,000 (2022: RMB15,400,000) (note 15) as at 31 December 2023.
- (b) None of the Group's aggregate available banking facilities amounted to approximately RMB115,812,000 (2022: RMB115,812,000) has been utilised (2022: Nil) as at 31 December 2023.

For the year ended 31 December 2023

28. INVESTMENT IN AN ASSOCIATE

	2023	2022
	RMB'000	RMB'000
Share of net assets of the associate	2,600	_

	Place of incorporation, Operation and	Percentage of
Name	principal activity	owner's interests
Chizhou City Huida Port	Port operation in PRC	26% (Note)
Transportation Company Limited		(2022: –)
("Chizhou Huida")		
(池州市滙達港口運輸有限公司)		

Summarised financial information of the associate, adjusted for any difference in accounting policies, is as follows:

	2023 RMB'000
As at 31 December	
Current asset	10,000
Non-current assets	-
Current liabilities	-
NI .	40.000
Net assets	10,000
Group's share of net assets of the associate	2,600
Year ended 31 December	
Revenue	_
Loss for the year	_
Total and other comprehensive income for year	-
Dividend received from the associate	_
Group's share of the results of the associate	_

On 30 June 2023, the Group entered into a joint venture agreement with two investors which are PRC state-owned enterprises pursuant to which the Group agreed to make a cash injection of RMB26,000,000 in total to Chizhou Huida, in return for 26% equity interest of Chizhou Huida. In the opinion of the directors of the Company, the Group is able to exercise significant influence over Chizhou Huida through its representation in the board of directors and its participation in policy-making processes because it has the power to appoint one out of five directors of Chizhou Huida under the articles of association of Chizhou Huida. As at 31 December 2023, the Group has not yet paid up the subscribed registered capital of Chizhou Huida of RMB23,400,000.

For the year ended 31 December 2023

29. DEFERRED GOVERNMENT GRANT

	2023 RMB′000	2022 RMB'000
At beginning of the year	32,534	33,424
Amortisation	(890)	(890)
At end of the year	31,644	32,534
Classified as:		
Non-current liabilities	30,754	31,644
Current liabilities	890	890
	31,644	32,534

The Group's deferred government grants mainly related to the Group's acquisition payments for investment properties and leasehold land recognised as right-of-use assets. The Group does not have any unfulfilled conditions and other contingencies attaching to government assistance in regard to the government grants at the reporting dates.

30. SHARE CAPITAL

	Number of ordinary shares	HK\$'000	RMB'000 equivalent
Authorised:			
Ordinary shares of HK\$0.01 each as at 1 January 2022,			
31 December 2022 and 31 December 2023	5,000,000,000	50,000	40,929
Issued and fully paid:			
Ordinary shares of HK\$0.01 each as at 1 January 2022,			
31 December 2022 and 31 December 2023	800,000,000	8,000	6,758

For the year ended 31 December 2023

31. RESERVES

(a) Share premium

The share premium represents the excess of the proceeds received over the nominal value of the Company's shares issued.

(b) Special reserve

In accordance with the regulations of the State Administration of Work Safety, the PRC subsidiaries have commitment to appropriate 1% of corresponding turnover to a special reserve which will be used for enhancement of safety production environment and improvement of facilities.

(c) Statutory reserve

In accordance with the relevant laws and regulations in the PRC and Articles of Association of the PRC subsidiaries, they are required to appropriate 10% of the annual net profits of the PRC subsidiaries after offsetting any prior years' losses as determined under the PRC accounting standards, to the statutory reserve before distributing any net profit. Such appropriation is applicable to Chizhou Niutoushan, Yuan Hang Port Development (Chizhou) Limited and Chizhou Qianjiang Port Logistic Company Limited ("Qianjiang Logistic"), subsidiaries of the Company.

In accordance with the relevant laws and regulations in the PRC and Articles of Association of Chizhou Port Holdings, as a Sino-foreign equity joint venture, it is required to appropriate 20% of its annual net profit, determined by the board of directors, to the statutory reserve fund before distributing any net profit.

When the balance of the statutory reserve reaches 50% of the registered capital of the PRC subsidiaries, any further appropriation is at the discretion of shareholders. The statutory reserve can be used to offset prior years' losses, if any, and may be capitalised as capital, provided that the remaining balance of the statutory reserve after such issue is no less than 25% of registered capital.

(d) Other reserve

Other reserves represent the difference between the investment costs in subsidiaries and the nominal value of the issued share capital, capital reserve (if any) of the Company's subsidiaries and reserve resulting from recognition of equity-settled share-based payments to the directors of the Company over the vesting period.

(e) Capital reserve

Capital reserve represents capital contribution from the controlling shareholder to the Group.

(f) Assets revaluation reserve

Assets revaluation reserve represents the revaluation surplus arising from transfer of payments for certain leasehold land held for own use under operating leases to investment properties upon change in use.

(q) Fair value reserve

The balance represents the cumulative net change in the fair value of equity investment designated at FVOCI that are held at the end of the reporting period.

For the year ended 31 December 2023

32. CAPITAL COMMITMENTS

At the reporting date, the Group had the following capital commitments:

	2023 RMB'000	2022 RMB'000
Contracted, but not provided for		
— Construction in progress	3,604	5,275

33. RELATED PARTY TRANSACTIONS

(a) Save as disclosed elsewhere in these consolidated financial statements, the Group had the following related party transactions during the year:

	2023 RMB'000	2022 RMB'000
Lease payment paid to a related company (note)	491	488

Note: Ocean Line Hong Kong, a subsidiary of the Company and a related company entered into a tenancy agreement pursuant to which the related party as the landlord agreed to lease certain premises to Ocean Line Hong Kong as the tenant. The annual rental under the tenancy agreement amounted to approximately HK\$570,000 from 1 January 2021 and expiring on 31 December 2023. The tenancy agreement is renewed with annual rental amount of approximately HK\$634,000 from 1 January 2024 and expiring on 31 December 2026. Mr. Kwai and Ms. Cheung are the beneficial owners of the related company.

The above transaction with a related company was negotiated and carried out in the ordinary course of business and at terms agreed between the Group and the related company.

(b) Key management personnel compensation

The directors of the Company consider that the key management personnel compensation comprises only the emoluments of the directors as disclosed in note 10.

For the year ended 31 December 2023

34. NOTES TO THE CONSOLIDATED STATEMENT OF CASH FLOWS

Reconciliation of liabilities arising from financing activities:

			Non-cash changes				
	As at 1 January 2023 RMB'000	Financing cash flow RMB'000	Interest expense recognised RMB'000	Lease Modification RMB'000	Dividend declared RMB'000	Exchange Movements RMB'000	At 31 December 2023 RMB'000
Year ended 31 December 2023							
Due to a non-controlling interest Lease liabilities	- 497	(16,045) (491)	- 14	- 1,591	16,045 -	- (20)	- 1,591

		_	Non-cash changes			
	As at 1 January 2022 RMB'000	Financing cash flow RMB'000	Interest expense recognised RMB'000	Dividend declared* RMB'000	Exchange Movements RMB'000	At 31 December 2022 RMB'000
Year ended 31 December 2022						
Due to a non-controlling interest	1,017	(16,896)	_	15,879	-	-
Lease liabilities	880	(488)	41	_	64	497

It represented the dividend declared by a non-wholly owned subsidiary as set out in note 38.

Note: The total cash outflow for leases are RMB514,000 (2022: RMB746,000).

For the year ended 31 December 2023

35. FINANCIAL RISK MANAGEMENT OBJECTIVES AND POLICIES

These risks are limited by the Group's financial management policies and practices described below.

(a) Interest rate risk

As the Group has no significant interest-bearing assets and liabilities, the Group's income and operating cash flows are substantially independent of changes in market interest rate.

(b) Foreign currency risk

Currency risk refers to the risk that the fair value or future cash flows of a financial instrument will fluctuate because of changes in foreign exchange rates. The Group has foreign currency exposures. Such exposures arise from the balance of assets and liabilities in currencies other than the functional currency of the Group's entities. The carrying amounts of the Group's foreign currency denominated monetary assets and monetary liabilities at the reporting date that are considered significant by the directors of the Company are stated as follows:

	2023 RMB'000	2022 RMB'000
Assets:		
HK dollar ("HK\$")	47,970	39,556
Liabilities		
HK\$	(2,696)	(1,360)
Net exposure to foreign currency risk	45,274	38,196

The Group's policy requires the management monitors foreign exchange exposure by closely monitoring the movement of foreign currency rate and may enter into foreign currency options or forward contracts, when and where appropriate.

The following table illustrates the sensitivity of the Group's profit for the year and retained earnings at end of the year in regard to a 5% depreciation in the functional currency of the Group's entities against the foreign currency. These rates are the rates used when reporting foreign currency risk internally to key management personnel and represents management's best assessment of the possible change in foreign exchange rates.

The sensitivity analysis of the Group's exposure to foreign currency risk at the end of the year has been determined based on the assumed percentage changes in foreign currency exchange rates taking place at the beginning of the year and held constant throughout the year.

For the year ended 31 December 2023

35. FINANCIAL RISK MANAGEMENT OBJECTIVES AND POLICIES (continued)

(b) Foreign currency risk (continued)

	Increase on	Increase on profit	
	for the year/retair	ned earnings	
	2023	2022	
	RMB'000	RMB'000	
HK\$	2,264	1,910	

The same percentage appreciation in the functional currencies of the Group's entities against the respective foreign currency would have the same magnitude on the Group's profit or loss and equity but of opposite effect.

(c) Credit risk

As at 31 December 2023 and 2022, the Group's maximum exposure to credit risk which will cause a financial loss to the Group due to failure to discharge an obligation by the counterparties is primarily attributable to trade and other receivables, debt instruments at FVOCI, and bank deposits. The Group has a credit policy in place and exposures to these credit risks are monitored on an ongoing basis.

The Group applies simplified approach to measure ECL on trade receivables; and general approach to measure ECL on other receivables, debt instruments at FVOCI and cash and cash equivalent. Under the simplified approach, the Group measures the loss allowance at an amount equal to lifetime ECL. Under the general approach, financial assets migrate through the following three stages based on the change in credit risk since initial recognition: Stage 1: 12-month ECL, Stage 2: Lifetime ECL — not credit-impaired and Stage 3: Lifetime ECL — credit-impaired.

Financial assets with credit risk exposure

Debt instruments at FVOCI

The Group has concentration of credit risk with bills receivables from trade issued by bank. The credit risk on the bills receivables is limited because the counterparties are mainly banks with high credit-rating or with good reputation.

(ii) Other receivables

The directors have made individual assessment on the recoverability of other receivables based on historical settlement records, past experience, and also forward-looking information, as appropriate. The Group has considered the consistently low historical default rate in connection with payments, and concluded that credit risk inherent in the Group's outstanding other receivables is insignificant.

For the year ended 31 December 2023

35. FINANCIAL RISK MANAGEMENT OBJECTIVES AND POLICIES (continued)

(c) Credit risk (continued)

Financial assets with credit risk exposure (continued)

(iii) Cash and cash equivalent

Cash is deposited with financial institutions with sound credit ratings and the Group has exposure limit to any single financial institution. Given their high credit ratings, management does not expect any of these financial institutions and counterparties will fail to meet their obligations.

(iv) Trade receivables

The Group has concentration of credit risk from various customers. In view of their good payment record and long established relationships with the Group, management does not consider the Group's credit risk to be significant. At 31 December 2023, the Group's largest trade receivables balance and the five largest trade receivables accounted for 22% (2022: 27%) and 73% (2022: 62%) of the total trade receivables, respectively.

The Group measures loss allowances for trade receivables at an amount equal to lifetime ECLs, which is calculated using a provision matrix. As the Group's historical credit loss experience does not indicate significantly different loss patterns for different customer segments, the loss allowance based on past due status is not further distinguished between the Group's different customer bases.

The following table provides information about the Group's exposure to credit risk and ECLs for trade receivables:

	Expected loss rate %	Gross carrying amount RMB'000	Loss allowance RMB'000
As at 31 December 2023			
Neither past due nor impaired	0.2%	4,564	_
1-30 days past due	0.4%		_
31-90 days past due	1.2%		_
91-120 days past due	3.7%	<u> </u>	_
Over 120 days past due	6.6%	_	_
	10.2		
		4,564	<u>-</u>

For the year ended 31 December 2023

35. FINANCIAL RISK MANAGEMENT OBJECTIVES AND POLICIES (continued)

(c) Credit risk (continued)

	Expected loss rate %	Gross carrying amount RMB'000	Loss allowance RMB'000
As at 31 December 2022			
Neither past due nor impaired	0.2%	5,128	#100 H
1-30 days past due	0.3%	_	_
31-90 days past due	1.1%	29	_
91-120 days past due	3.4%	_	_
Over 120 days past due	12.1%	1,006	1,006
		6,163	1,006

Expected loss rates are based on actual loss experience over the past 5 years. These rates are adjusted to reflect differences between economic conditions during the year over which the historic data has been collected, current conditions and the Group's view of economic conditions over the expected lives of the receivables.

The Group's management considers that trade receivables that were past due but not impaired under review are of good credit quality. The maximum exposure to credit risk at the reporting date is the fair value of trade receivables. The Group does not hold any collateral in respect of trade receivables past due but not impaired.

Receivables that were neither past due nor impaired related to a wide range of customers for whom there was no recent history of default.

Receivables that were past due but not impaired related to a number of independent customers that had a good track record with the Group. Based on past experience, management believed that no impairment allowance was necessary in respect of these balances as there had been no significant change in credit quality and the balances were still considered fully recoverable.

For the year ended 31 December 2023

35. FINANCIAL RISK MANAGEMENT OBJECTIVES AND POLICIES (continued)

(c) Credit risk (continued)

Movement in the loss allowance account in respect of trade receivables during the year is as follows:

	2023 RMB'000	2022 RMB'000
Balance at 1 January	1,006	1,006
Written off	(1,006)	<u> </u>
Balance at 31 December	<u>-</u>	1,006

There are no significant changes in the gross carrying amount of trade receivables contributed to the increase in the loss allowance during the year.

(d) Liquidity risk

Liquidity risk relates to the risk that the Group will not be able to meet its obligations associated with its financial liabilities. The Group is exposed to liquidity risk in respect of settlement of trade and other payables and its financing obligations, and also in respect of its cash flow management. The Group's objective is to maintain an appropriate level of liquid assets and committed lines of funding to meet its liquidity requirements in the short and longer term.

The Group's policy is to regularly monitor current and expected liquidity requirements to ensure that it maintains sufficient reserves of cash and adequate committed lines of funding from major banks and financial institutions to meet its liquidity requirements in the short and longer terms. The Group also monitors the utilisation of borrowings and ensures compliance with loan covenants.

The liquidity policies have been followed by the Group since prior years and are considered to have been effective in managing liquidity risks.

For the year ended 31 December 2023

35. FINANCIAL RISK MANAGEMENT OBJECTIVES AND POLICIES (continued)

(d) Liquidity risk (continued)

The maturity profile of the Group's financial liabilities as at the reporting dates, based on the contractual undiscounted payments, are as follows:

	Carrying amount RMB'000	Total contractual undiscounted cash flow RMB'000	On demand or within one year RMB'000	More than one year but not exceeding two years RMB'000	More than two years but not more than five years RMB'000	More than five years RMB'000
At 31 December 2023						
Trade payables	6,641	6,641	6,641	_		_
Other payables and accruals	61,051	61,051	61,051	_	_	_
Lease liabilities	1,591	1,734	578	578	578	- A Thirtie
	69,283	69,426	68,270	578	578	-

	Carrying amount RMB'000	Total contractual undiscounted cash flow RMB'000	On demand or within one year RMB'000	More than one year but not exceeding two years RMB'000	More than two years but not more than five years RMB'000	More than five years RMB'000
At 31 December 2022						
Trade payables	9,245	9,245	9,245	_	-	_
Other payables and accruals	56,591	56,591	56,591	-	-	_
Lease liabilities	497	511	511		_	
	66,333	66,347	66,347	_	_	

(e) Fair value

Financial instruments measured at fair value and disclosed in Notes 16 and 19.

Financial instruments not measured at fair value include cash and cash equivalents, trade receivables, deposits and other receivables, trade payables, other payables and accruals and lease liabilities.

The fair values of the Group's financial assets and liabilities were not materially different from their carrying amounts because of the immediate or short term maturity of these financial instruments.

For the year ended 31 December 2023

35. FINANCIAL RISK MANAGEMENT OBJECTIVES AND POLICIES (continued)

Summary of financial assets and financial liabilities by category

The carrying amounts of each of the categories of financial instruments as at the reporting dates are as follows:

Financial assets

	2023	2022
	RMB'000	RMB'000
At amortised costs		
— Trade receivables	4,564	5,157
— Deposits and other receivables	2,840	2,351
— Time deposit	2,293	35,328
— Cash and cash equivalents	299,267	253,465
	308,964	296,301
Debt instruments at FVOCI	4,624	1,185
Equity investment at FVOCI	17,377	17,838
	330,965	315,324

Financial liabilities

	2023	2022
	RMB'000	RMB'000
At amortised costs		
— Trade payables	6,641	9,245
— Other payables and accruals	61,051	56,591
	67,692	65,836

For the year ended 31 December 2023

36. CAPITAL MANAGEMENT

The Group's capital management objectives include:

- (i) to safeguard the Group's ability to continue as a going concern, so that it continues to provide returns for owners and benefits for other stakeholders;
- (ii) to support the Group's stability and growth; and
- to provide capital for the purpose of strengthening the Group's risk management capability. (iii)

The capital structure of the Group consists of net debt, which includes bank borrowings, net of cash and cash equivalents and equity attributable to the owners of the Company.

The directors of the Company review the capital structure on a continuous basis. As part of this review, the directors of the Company consider the cost of capital and the risks associated with each class of capital. Based on recommendations of the directors, the Group will balance its overall capital structure through payment of dividends, issue of new shares as well as issue of new debts. The Group monitors capital on the basis of gross gearing ratio. Gearing ratio is calculated based on the total debts which include payable incurred not in the ordinary course of business, divided by total equity.

The Group's total debts and total equity and gross gearing ratio at 31 December 2023 and 2022 were as follows:

	2023	2022
	RMB'000	RMB'000
Total debts	-	_
Total equity	646,235	625,971
Gross gearing ratio (%)	N/A	N/A

For the year ended 31 December 2023

37. SHARE-BASED PAYMENT TRANSACTIONS

The share option scheme of the Company (the "Share Option Scheme") has been conditionally adopted by way of shareholder's written resolution passed on 1 June 2018. The Share Option scheme has become unconditional on the 10 July 2018 (i.e. the listing date of the Company) and, unless otherwise cancelled or amended, will remain in force for 10 years from that date.

Summary of the terms of the Share Option Scheme are set out below:

Purpose of the Share Option Scheme

The purpose of the Share Option Scheme is to enable the Company to grant options to the eligible participants who, has contributed or may contribute to the Group as incentive or reward for their contribution to the Group to subscribe for the Company's shares ("the Shares") thereby linking their interest with that of the Group.

Eligibility of the Share Option Scheme

The "Eligible participants" of the Share Option Scheme include any employee, adviser, consultant, service provider, agent, customer, partner or joint-venture partner of the Company or any subsidiary (including any director of the Company or any subsidiary) who is in full-time or part-time employment with or otherwise engaged by the Company or any subsidiary at the time when an option is granted to such employee, adviser, consultant, service provider, agent, customer, partner or joint-venture partner who, in the absolute discretion of the Company's Board, has contributed or may contribute to the Group as incentive or reward for their contribution to the Group to subscribe for the Shares thereby linking their interest with that of the Group.

(iii) Maximum number of Shares in respect of which options may be granted

As at 31 December 2023 and 2022 and the date of this annual report, the maximum number of Shares in respect of which options may be granted under the Share Option Scheme of the Group must not in aggregate exceed 10% of the total number of Shares in issue (i.e. 80,000,000 Shares).

(iv) Maximum entitlement of each participant

No Participants shall be granted an option if total number of the Shares issued and to be issued upon exercise of the options granted and to be granted to each grantee (including both exercised, cancelled and outstanding options) in any 12-month period up to and including the date of grant to such participant would exceed in aggregate 1% of the Shares for the time being in issue unless the proposed grant has been approved by the shareholder of the Company in general meeting with proposed grantee and its associates (as defined in the GEM Listing Rules) abstaining from voting.

(v) Period within which the Shares must be taken up under an option

An option may be exercised in accordance at any time during the period to be determined and identified by the Company's Board ("the Board") to each grantee at the time of making an offer for the grant of an option, but in any event no later than 10 years from the date of grant but subject to the early termination of the Share Option Scheme.

For the year ended 31 December 2023

37. SHARE-BASED PAYMENT TRANSACTIONS (continued)

- (vi) Minimum period, if any, for which an option must be held before it can be exercised At the time of granting an option, the Company's directors ("the Directors") may, at their discretion, specify the minimum period(s), if any, for which an option must be held before it can be exercised.
- (vii) Amount payable upon acceptance of the option and the period within which the payment must be made

HK\$1.00 shall be paid within 21 days from, and inclusive of the date of offer of the option.

(viii) Basis of determining the exercise price of the option

The exercise price for Shares under the Share Option Scheme shall be a price determined at the discretion of the Directors, but in any case will not be less than the highest of:

- the closing price of the Shares as stated in the Stock Exchange's daily quotations sheet on the date (i) of the offer, which must be a business date;
- the average closing price of the Shares as stated in the Stock Exchange's daily quotations sheets for the five business days immediately preceding the date of the offer; or
- (iii) the nominal value of a Share on the offer date of the particular option.

(ix) Remaining life of the Share Option Scheme

Subject to early termination of the Scheme pursuant to the terms thereof, the Share Option Scheme shall be valid and effective for a period of 10 years commencing from the date on which the Share Option Scheme becomes effective, i.e. 1 June 2018 and ending on 31 May 2028.

On 23 December 2019, the controlling shareholders of the Company granted 1,334 shares of Vital Force to an executive director of the Company under the sales and purchase agreement as a reward for employee services to the Group without vesting conditions and without recharging arrangement. The estimated fair value of the share-based payments recognised on 23 December 2019 of RMB3,680,000 (equivalent to approximately HK\$4,000,000) was expensed to the consolidated statement of comprehensive income as directors' remuneration and was capitalised in other reserves.

During the years ended 31 December 2023 and 2022, there is no option outstanding, granted, exercised, cancelled and lapsed under the Share Option scheme.

For the year ended 31 December 2023

38. NON-CONTROLLING INTERESTS

Chizhou Port Holdings, a 72% owned subsidiary of the Company and Chizhou Niutoushan, a 77.7% owned subsidiary of the Company, have material non-controlling interests ("NCI"). Summarised financial information in relation to Chizhou Port Holdings and Chizhou Niutoushan, before intra-group eliminations, is presented below:

(a) Chizhou Port Holdings

	2023 RMB'000	2022 RMB'000
Revenue	134,213	129,738
Profit for the year	65,536	70,267
Total comprehensive income	64,575	68,537
Profit allocated to NCI	13,469	15,536
Total comprehensive income allocated to NCI	13,200	15,052
Dividends declared to NCI (note)	(14,665)	(14,698)
Cash flows generated from operating activities	66,655	71,109
Cash flows generated from/(used in) investing activities	1,290	(14,581)
Cash flows used in financing activities	(52,376)	(53,109)
Net cash inflows	15,569	3,419
Current assets	176,871	158,673
Non-current assets	453,678	466,423
Current liabilities	(103,478)	(109,334)
Non-current liabilities	(31,862)	(32,752)
Net assets	495,209	483,010
Proportion of the ownership interest and voting rights held by NCI	28%	28%
Accumulated non-controlling interests	116,278	117,743
	The State of the S	

Note:

On 5 May 2023, Chizhou Port Holdings declared dividend of approximately RMB52,376,000 (the "2023 Declared Dividend") to its shareholders. The 2023 Declared Dividends were distributed in accordance with the respective individual equity interests of the shareholders, out of the 2023 Declared Dividend, the Group was entitled to dividend of approximately RMB37,711,000 in respect of its equity interest of 72% and of approximately RMB14,665,000 to the party with equity interests of 28% in Chizhou Port Holdings, respectively.

On 30 November 2022, Chizhou Port Holdings declared dividend of approximately RMB52,492,000 (the "2022 Declared Dividend") to its shareholders. The 2022 Declared Dividends were distributed in accordance with the respective individual equity interests of the shareholders, out of the 2022 Declared Dividend, the Group was entitled to dividend of approximately RMB37,794,000 in respect of its equity interest of 72% and of approximately RMB14,698,000 to the party with equity interests of 28% in Chizhou Port Holdings, respectively.

For the year ended 31 December 2023

38. NON-CONTROLLING INTERESTS (continued)

(b) Chizhou Niutoushan

	2023	2022
	RMB'000	RMB'000
Revenue	53,236	55,154
Profit for the year	31,033	28,994
Total comprehensive income	31,033	28,994
Profit and total comprehensive income allocated to NCI	6,911	6,456
Dividends declared to NCI (note)	(1,104)	(1,181)
Cash flows generated from operating activities	50,787	24,472
Cash flows used in investing activities	(17,256)	(11,760)
Cash flows used in financing activities	(22,078)	(24,644)
Net cash inflows/(outflows)	11,453	(11,932)
Current assets	44,839	35,649
Non-current assets	121,530	108,828
Current liabilities	(39,587)	(26,650)
	407.700	447.007
Net assets	126,782	117,827
Proportion of the ownership interest and voting rights held by NCI	22.27%	22.27%
Accumulated non-controlling interests	34,917	29,110

On 12 April 2023, Chizhou Niutoushan declared dividend of approximately RMB22,078,000 (the "2023 Declared Dividend") to its shareholders. The 2023 Declared Dividends were distributed in accordance with the respective individual equity interests of the shareholders, out of the 2023 Declared Dividend, the Group was entitled to dividend of approximately RMB13,615,000 in respect of its equity interest of 61.67%, approximately RMB7,359,000 to the party with equity interests of 33.33%, and of approximately RMB1,104,000 to the party with equity interests of 5% in Chizhou Niutoushan, respectively.

On 6 April 2022, Chizhou Niutoushan declared dividend of approximately RMB23,627,000 (the "2022 Declared Dividend") to its shareholders. The 2022 Declared Dividends were distributed in accordance with the respective individual equity interests of the shareholders, out of the 2022 Declared Dividend, the Group was entitled to dividend of approximately RMB14,572,000 in respect of its equity interest of 61.67%, approximately RMB7,874,000 to the party with equity interests of 33.33%, and of approximately RMB1,181,000 to the party with equity interests of 5% in Chizhou Niutoushan, respectively.

As at 31 December 2023, individually immaterial subsidiaries have non-controlling interests of RMB8,381,000 (2022: RMB7,094,000).

For the year ended 31 December 2023

39. STATEMENT OF FINANCIAL POSITION AND RESERVES OF THE **COMPANY**

	Note	2023 RMB'000	2022 RMB'000
ACCETC AND LIABILITIES			
ASSETS AND LIABILITIES			
Non-current assets Property, plant and equipment			
Investment in subsidiaries		144,000	144,000
The strict in substatutes		144,000	111,000
		144,000	144,000
Comment			
Current asset		21	21
Prepayments and other receivables		31	31
Due from subsidiaries		55,003	103,962
Cash and cash equivalents		126	60
		55,160	104,053
		33,100	104,033
Current liabilities			
Accruals		1,064	852
Due to a subsidiary		5,465	7,616
			.,,,,,
		6,529	8,468
Net current assets		48,631	95,585
Net assets		192,631	239,585
- Teet assets		172,001	207,000
EQUITY			
Share capital	30	6,758	6,758
Reserve		154,513	198,326
Retained earnings	<u> </u>	31,360	34,501
Total equity (note)		192,631	239,585

Kwai Sze Hoi **Huang Xueliang** Director Director

For the year ended 31 December 2023

39. STATEMENT OF FINANCIAL POSITION AND RESERVES OF THE COMPANY (continued)

Note:

	Share capital RMB'000	Share premium RMB'000	Capital reserve RMB'000	Other reserve RMB'000	(Accumulated losses)/ retained earnings RMB'000	Total RMB'000
At 1 January 2022	6,758	50,277	144,369	3,680	(28,903)	176,181
Profit and total comprehensive income for the year	-	-	-	-	63,404	63,404
At 31 December 2022 and 1 January 2023	6,758	50,277	144,369	3,680	34,501	239,585
Loss and total comprehensive income for the year Dividend paid	- -	– (43,813)	- -	- -	(3,141) -	(3,141) (43,813)
At 31 December 2023	6,758	6,464	144,369	3,680	31,360	192,631

40. PARTICULAR OF SUBSIDIARIES

Company name	Place and date of incorporation	Particulars o fully paid capital/regist		Effective percentage of equity held by the Company				
		As at 31 December 2023	As at 31 December 2022	As at 31 December 2023		As at 31 December 2022		
				Directly	Indirectly	Directly	Indirectly	
Ocean Line Chizhou	BVI 9 October 2007	US\$2	US\$2	100.00%	-	100.00%	-	Investment holding
Noble Century Ventures Limited	BVI 26 April 2017	US\$10	US\$10	100.00%	-	100.00%	-	Investment holding
Chizhou Port Holdings (notes 1 and 4)	The PRC 18 December 2007	RMB342,177,063	RMB342,177,063	-	72.00%	-	72.00%	Port operation
Yuan Hang Port Development (Chizhou) Limited (note 2)	The PRC 28 November 2017	RMB100,000	RMB100,000	-	100.00%		100.00%	Investment holding

For the year ended 31 December 2023

40. PARTICULAR OF SUBSIDIARIES (continued)

Company name	date of incorporation ca	Particulars of issued and fully paid up share capital/registered capital		Effective percentage of equity held by the Company				Principal activities
		As at 31 December 2023	As at 31 December 2022	As at 31 December 2023		As at 31 December 2022		
				Directly	Indirectly	Directly	Indirectly	
Chizhou Logistic (note 3)	The PRC 27 April 2021	RMB500,000	RMB500,000		72.00%		72.00%	Logistic services
Chizhou Niutoushan (notes 3 and 4)	The PRC 11 April 2012	RMB80,000,000	RMB80,000,000	-	77.73%	-	77.73%	Port operation
Chizhou Port Meilong Port Affairs Company Limited ("Chizhou Meilong") (Notes 3, 4 and 5)	The PRC 3 December 2020	RMB20,000,000	RMB20,000,000		51.84%		51.84%	Inactive
Ocean Line Hong Kong	Hong Kong 30 October 2017	HK\$1	HK\$1	-	100.00%	-	100.00%	Investment holdin
Qianjiang Logistic (note 3)	The PRC 12 April 2022	RMB1,000,000	RMB1,000,000	-	77.73%	-	77.73%	Logistic services

Notes:

- a Sino-foreign equity joint venture operating in the PRC.
- a wholly foreign owned enterprise operating in the PRC.
- a limited liability company operating in the PRC.
- The business operations of the Group for the provision of port services in the PRC are carried out by Chizhou Port Holdings and its subsidiaries. Chizhou Port Holdings is a Sino-foreign equity joint venture in which the PRC government own and hold, indirectly, 28% of its equity interests and hence have significant influence over Chizhou Port Holdings. Chizhou Port Holdings and its subsidiaries operate in the PRC, an economic environment currently predominated by entities directly or indirectly controlled by the PRC government through its government authorities, agencies, affiliations and other organisations (collectively referred to as "state-controlled entities"). Chizhou Port Holdings and its subsidiaries have entered into transactions with other PRC state-controlled entities during their ordinary course of businesses including but not limited to the purchases of inventories, construction works, rendering and receiving services and use of public utilities, among others.
- During the year ended 31 December 2020, Chizhou Port Holdings,non-wholly owned subsidiary of the Company, entered into an agreement with two investors which are PRC state-controlled entities pursuant to which Chizhou Port Holdings agreed to make a cash injection of RMB36,000,000 in total by installment into the capital of the Chizhou Meilong, the Company's subsidiary, in return for 72% equity interest of Chizhou Meilong. In addition, the other investors agreed to make cash injections proportionate to their holdings. The fund injected by Chizhou Port Holdings and two investors will be utilised for the construction of a new port terminal. During the year ended 31 December 2021, the shareholders of Chizhou Meilong entered into a supplemental agreement, pursuant to which the parties thereto agreed that the timing of the remaining 60% of their total capital contribution to Chizhou Meilong will be determined by the shareholders of Chizhou Meilong based on the project progress of Chizhou Meilong. As at 31 December 2021, Chizhou Port Holdings has injected RMB14,400,000. As at 31 December 2022 and 2023, the outstanding commitment by the Group is RMB21,600,000.

For the year ended 31 December 2023

41. EVENT AFTER THE REPORTING PERIOD

On 29 December 2023, the Group entered into an agreement ("Agreement") with two other independent parties ("JV Partner I and JV Partner II"), pursuant to which the parties agreed to establish a JV Company, namely Chizhou Port Guohai Port Service Company Limited* (池州國海港口服務有限公司) ("Chizhou Guohai"), with a registered capital of RMB100,000,000. Upon the establishment of Chizhou Guohai, Chizhou Guohai will be owned as to 60% by the Group, 30% by the JV Partner I and 10% by JV Partner II, respectively. According to the Agreement, the Group has committed to dispose and transfer the land use right with carrying amount of RMB10,902,000 owned by the Group to Chizhou Guohai within two months after the establishment of Chizhou Guohai. In the opinion of the directors of the Company, the land use right was not classified as held-for-sale as at 31 December 2023 because the held-for-sale classification criteria have not been met and the Company will retain a controlling interest in the non-wholly owned subsidiary of the Company to be established in the future.

Up to the date of issue of these consolidated financial statements, the establishment of Chizhou Guohai has not been completed. Further details are set out in the circular of the Company dated 25 January 2024.

FINANCIAL SUMMARY

The following table summarises the results, assets and liabilities of the Group for the years ended 31 December 2019, 2020, 2021, 2022 and 2023:

	For the year ended 31 December						
	2019	2020	2021	2022	2023		
	RMB'000	RMB'000	RMB'000	RMB'000	RMB'000		
RESULTS							
REVENUE	146,225	150,502	165,837	187,377	173,583		
PROFIT BEFORE TAX	78,582	75,250	94,249	107,687	98,109		
INCOME TAX EXPENSE	(18,485)	(11,066)	(14,749)	(20,234)	(17,026)		
PROFIT ATTRIBUTABLE TO							
OWNERS OF THE COMPANY	41,432	44,579	57,206	64,092	59,140		

	As at 31 December						
	2019 RMB'000	2020 RMB'000	2021 RMB'000	2022 RMB'000	2023 RMB'000		
ASSETS AND LIABILITIES							
TOTAL ASSETS	616,011	650,180	748,461	813,156	832,302		
TOTAL LIABILITIES	(206,796)	(172,650)	(192,384)	(187,185)	(186,067)		
NET ASSETS	409,215	477,530	556,077	625,971	646,235		
EQUITY ATTRIBUTABLE TO							
OWNERS OF THE COMPANY	307,704	351,926	409,178	472,024	486,659		