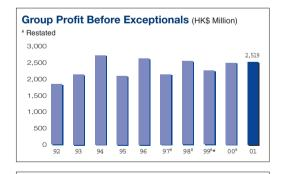
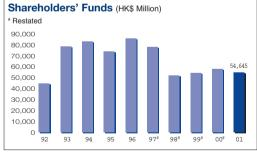
FINANCIAL HIGHLIGHTS

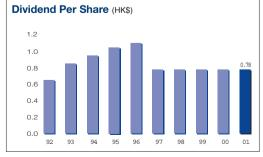
Results	2001 HK\$ Million	2000 Restated HK\$ Million
Turnover	11,725	12,023
Operating profit before depreciation, amortisation, interest and tax	6,138	6,575
Profit attributable to shareholders	2,519	2,494
Earnings per share	HK\$1.03	HK\$1.02
Dividend per share	HK\$0.78	HK\$0.78

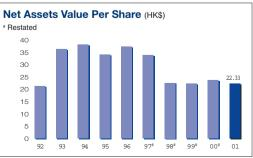
Financial Position

Total assets	88,464	92,503
Net debts	19,771	19,504
Shareholders' funds	54,645	57,950
Net assets per share	HK\$22.33	HK\$23.69
Net debts to total assets (excluding cash)	23.4%	21.8%









^{*} Exceptionals for 1999 included deemed profit on partial disposal of a subsidiary, provisions for properties and litigation.

