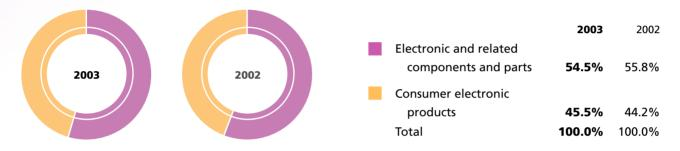
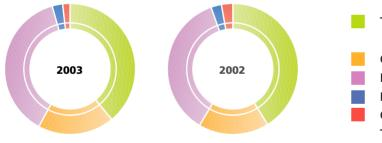
Financial Highlights

	2003	2002
Turnover	HK\$271.8 million	HK\$200.7 million
Net profit attributable to shareholders	HK\$3.5 million	HK\$1.1 million
Basic earnings per share	HK1.42 cents	HK0.42 cent
Tangible fixed assets	HK\$80.5 million	HK\$86.3 million
Shareholders' funds	HK\$104.7 million	HK\$101.3 million

Turnover by Business Segment

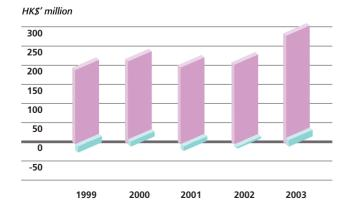


Turnover by Geographical Segment



	2003	2002
The People's Republic		
of China	39.0%	41.1%
Other countries in Asia	18.9%	17.4%
Europe	37.7%	36.1%
North America	2.6%	2.6%
Others	1.8%	2.8%
Total	100.0%	100.0%

Turnover/Net Profit/(Loss) Attributable to Shareholders



Turnover

Net profit/(loss) attributable to shareholders