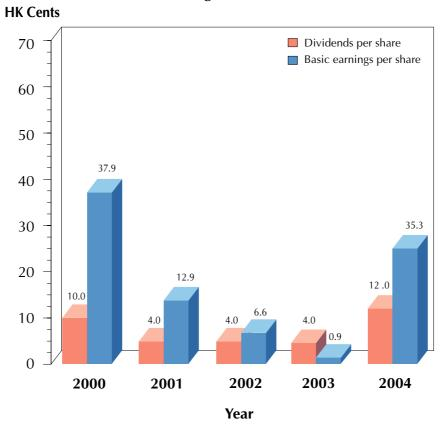
# **GROUP FINANCIAL SUMMARY**

	2000 HK\$ (As restated)	2001 HK\$ (As restated)	2002 HK\$ (As restated)	2003 HK\$ (As restated)	2004 HK\$
Turnover	2,069,869,289	1,489,814,712	2,713,424,196	4,183,474,770	4,230,240,789
Net profit attributable to shareholders	1,345,172,662	481,820,062	254,132,831	35,038,150	1,408,826,625
Basic earnings per share (cents)	37.9	12.9	6.6	0.9	35.3
Dividends per share (cents)	10.0	4.0	4.0	4.0	12.0

# **Basic Earnings & Dividends Per Share**



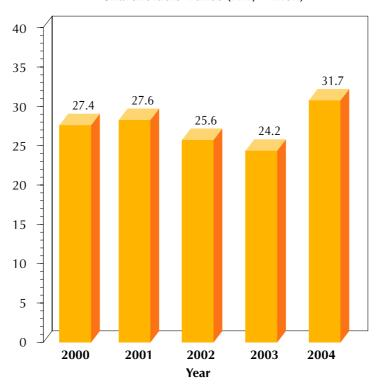
# GROUP FINANCIAL SUMMARY (Continued)

	2000 HK\$ (As restated)		2002 HK\$ (As restated)	2003 HK\$ (As restated)	2004 HK\$
BALANCE SHEET					
Non-current assets Current assets Current liabilities	13,064,200,201	8,636,974,512	12,367,681,343	27,192,143,505 13,499,211,561 (5,607,314,069)	
	33,906,001,988	34,667,974,908	35,469,551,499	35,084,040,997	38,951,240,528
Share capital Reserves	3,629,901,942 23,745,935,049	3,860,583,211 23,690,353,439			4,306,022,975 27,387,755,066
Shareholders' funds Minority interests Non-current liabilities	27,375,836,991 24,639,681 6,505,525,316	22,158,205	2,408,637	24,233,081,592 (1,011,765) 10,851,971,170	232,222
	33,906,001,988	34,667,974,908	35,469,551,499	35,084,040,997	38,951,240,528
Shareholders' funds at book value per share	7.54	7.14	6.62	6.24	7.36

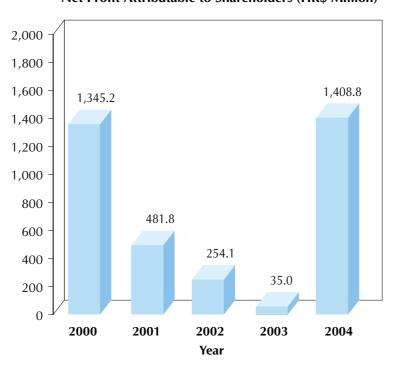
The information for the four years ended 30th June, 2003 have been adjusted to reflect the change in accounting policy arising from the adoption of Statement of Standard Accounting Practice 12 (Revised) "Income taxes" issued by The Hong Kong Institute of Certified Public Accountants as described in note 2 to the financial statements.

# GROUP FINANCIAL SUMMARY (Continued)

#### Shareholders' Funds (HK\$ Billion)

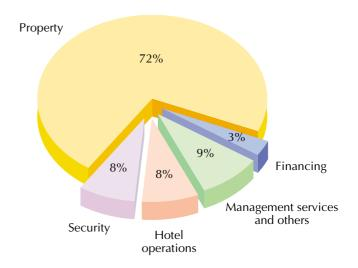


#### **Net Profit Attributable to Shareholders (HK\$ Million)**



# GROUP FINANCIAL SUMMARY (Continued)

Breakdown of segment result for the year ended 30th June, 2004



# Breakdown of Turnover for the year ended 30th June, 2004

