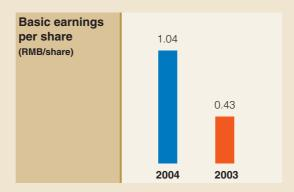
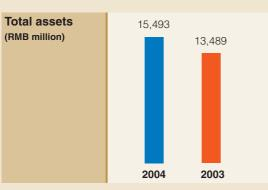
## 4

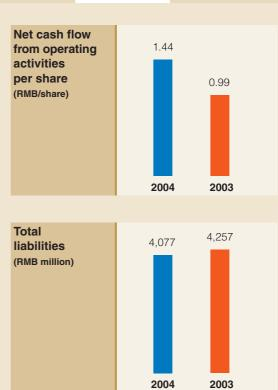
# Results Highlights



	2004	2003
Net sales (RMB'000)	40,337,982	27,908,978
EBITDA (RMB'000)	4,862,070	2,528,144
EBIT (RMB'000)	3,828,095	1,682,696
Profit from ordinary activities before taxation (RMB'000)	3,765,434	1,609,594
Profit attributable to shareholders (RMB'000)	2,613,288	1,087,987
ROCE (%)	26.49	11.53
Return on net assets (%)	25.32	12.31

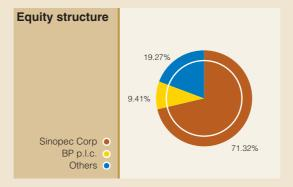




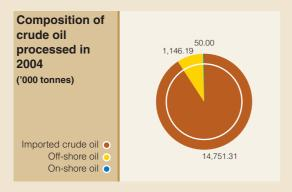


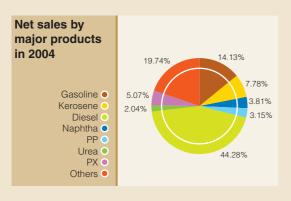
## 5

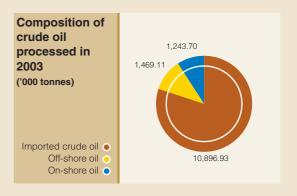
#### **Results Highlights**

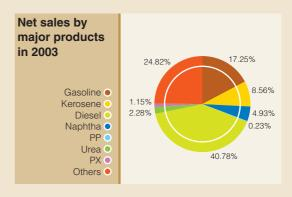


	2004	2003
Throughput of feedstock (including third-party processing business)		
('000 tonnes)	16,140.85	13,631.04
Total sales of products ('000 tonnes)	13,914.99	12,087.61
Average selling price of all products (excluding consumption tax)		
(RMB/tonne)	2,817.51	2,283.42
Average cost of processed feedstock (RMB/tonne)	2,241.56	1,791.80
Refining margin (US\$/barrel)	5.84	4.88
Unit complete expense (RMB/tonne)	138.56	148.30
Unit net profit (including third-party processing business) (RMB/tonne)	161.90	79.82



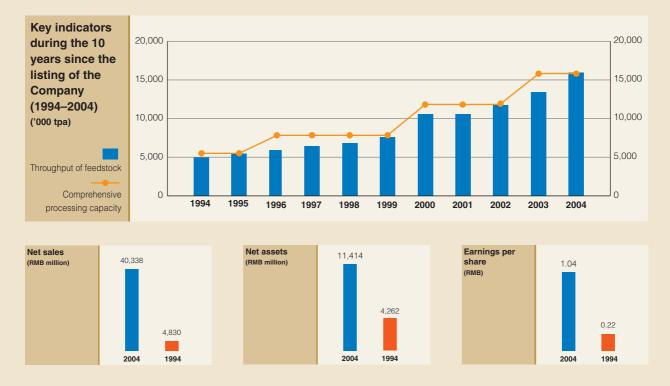






# 6

#### **Results Highlights**



# Financial highlights for the last five financial years For the year ended 31 December

2004	2003	2002	2001	2000
RMB'000	RMB'000	RMB'000	RMB'000	RMB'000
40,337,982	27,908,978	21,494,497	19,827,660	21,689,964
4,369,395	2,280,319	2,010,113	1,305,021	1,585,949
3,765,434	1,609,594	1,393,066	622,029	575,604
2,613,288	1,087,987	973,257	463,999	420,777
1.04	0.43	0.39	0.18	0.17
11,413,760	9,229,145	8,447,306	7,651,836	7,450,762
4,076,668	4,257,090	3,230,292	2,417,527	4,146,057
26.31	31.56	27.66	24.01	35.75
	RMB'000 40,337,982 4,369,395  3,765,434  2,613,288  1.04  11,413,760 4,076,668	RMB'000       RMB'000         40,337,982       27,908,978         4,369,395       2,280,319         3,765,434       1,609,594         2,613,288       1,087,987         1.04       0.43         11,413,760       9,229,145         4,076,668       4,257,090	RMB'000         RMB'000         RMB'000           40,337,982         27,908,978         21,494,497           4,369,395         2,280,319         2,010,113           3,765,434         1,609,594         1,393,066           2,613,288         1,087,987         973,257           1.04         0.43         0.39           11,413,760         9,229,145         8,447,306           4,076,668         4,257,090         3,230,292	RMB'000         RMB'000         RMB'000         RMB'000           40,337,982         27,908,978         21,494,497         19,827,660           4,369,395         2,280,319         2,010,113         1,305,021           3,765,434         1,609,594         1,393,066         622,029           2,613,288         1,087,987         973,257         463,999           1.04         0.43         0.39         0.18           11,413,760         9,229,145         8,447,306         7,651,836           4,076,668         4,257,090         3,230,292         2,417,527