
## Operational


**Accumulated Number of Piped Gas** Residential Households




Units of Piped Gas Sold to Residential Households



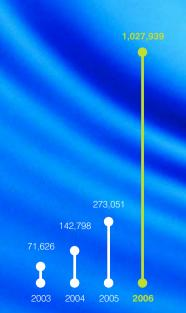
Length of Existing Intermediate Pipelines and **Main Pipelines** 



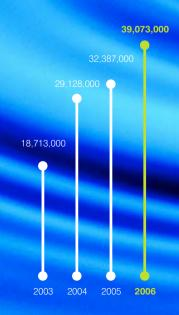
Accumulated Installed **Designed Daily Capacity for** Commercial/Industrial **Customers** 



Units of Piped Gas Sold to Commercial/Industrial Customers



**Coverage of Connectable Urban Population** 





## Financial

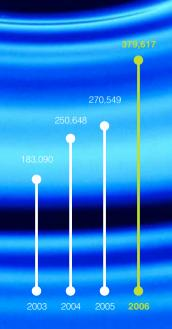


2006

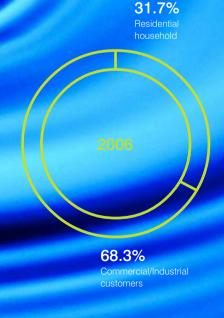
75.3% Residential households

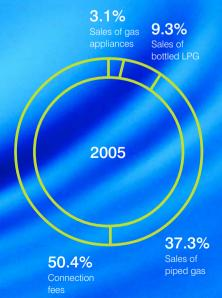


2003 2004 2005 **2006** 



## Sales of Piped Gas





2006

39.9%

47.8%