

SAM WOO HOLDINGS LIMITED

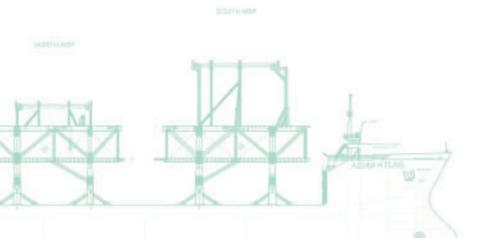
三和集團有限公司*

(Incorporated in Bermuda with limited liability) (Stock Code: 2322)



CONTENTS

	Page
Management Discussion and Analysis	2
Disclosure of Interests of Directors	5
Disclosure of Interests of Substantial Shareholders	7
Purchase, Sale or Redemption of the Company's Shares	8
Corporate Governance	8
Model Code for Securities Transactions by Directors	8
Review by Audit Committee	8
Condensed Consolidated Income Statement	9
Condensed Consolidated Balance Sheet	10
Condensed Consolidated Statement of Changes in Equity	12
Condensed Consolidated Cash Flow Statement	13
Notes to the Condensed Financial Statements	14




The board (the "Board") of directors of Sam Woo Holdings Limited (the "Company") is pleased to present the unaudited financial statements of the Company and its subsidiaries (collectively the "Group") for the six months ended 30 September 2008 (the "Period") together with comparative figures for the corresponding period in 2007 ("Previous Period").

MANAGEMENT DISCUSSION AND ANALYSIS BUSINESS REVIEW AND OUTLOOK

The Group's turnover and gross profit for the Period both dropped by approximately 14% from the Previous Period to HK\$51.1 million and HK\$12.6 million respectively as construction operations remained stagnant. Gross profit margin remained steady at approximately 25%.

Business activities in foundation works and machinery trading had been strategically restrained to preserve our financial and construction resources in anticipation of various major government infrastructure projects, the launch of which was speeded up to combat the economic downturn brought on by the credit crisis. Consequently, only selected few pieces of non-essential construction machinery had been sold during the Period and other income of only HK\$3.2 million was recorded, a reduction of HK\$14.2 million from the Previous Period. As a result of aforesaid conservation strategy, operating profit and after tax profit for the Period decreased to HK\$3.5 million and HK\$5.7 million respectively; nonetheless, the strategy also successfully sheltered the Group from committing to loss-making projects and enhanced its construction capacity at the time of paramount resource prices and erratic market conditions.

Looking ahead, the Group's business model with diversified income streams will benefit in the forefront from the worldwide expansionary fiscal policy and lowering commodity prices. We are financially sound and liquid with stable cash flow from the vessel chartering operation and have the necessary facilities readily deployable to take on highly capital intensive engineering and construction projects. However, for the second half of the current financial year, the Group will continue with it cautious approach to keep itself afloat in the worldwide financial turmoil and prepare for the immense opportunities that lie ahead of the trough.



Vessel Chartering

Vessel chartering was the Group's sole revenue contributor during the Period with a turnover of HK\$51.1 million, a level equivalent to that for the Previous Period and exactly half of vessel chartering turnover for the whole financial year of 2007/08. Nonetheless, the rise in fuel prices, maintenance material costs and crewing costs all had an adverse impact on profit margin, which dropped to 36% for the Period from 38% for the Previous Period. Vessel Asian Atlas attained a utilization rate of 37% during the Period, as compared to 45% in the financial year 2007/08, owing to the acute surge in oil and other raw material prices since the third quarter of 2007 which hampered market sentiment and delayed shipments. During the Period, vessel Asian Atlas undertook a benchmark assignment and provided transportation solution for a prominent Korean heavy industry conglomerate's offshore facilities used in a state-owned oil exploration project. It was the largest engagement so far for our heavy marine transportation division, both in terms of contract sum and cargo scale.

Subsequent to the end of the Period, the worldwide financial market and commodity prices underwent drastic adjustment; at the same time, backlog shipments were being put back on track as fuel prices decreased. Voyages for Asian Atlas are now scheduled past financial year 2008/09 into the second quarter of 2009. Utilization of vessel and profit margin is expected to improve for the remaining time of the current financial year. The Group is closely monitoring adjustment in the shipping market to identity attractive acquisition opportunities to enhance its shipping capacity in order to intensify its presence in the industry.

Construction Projects and Machinery Trading

The Group's construction operation did not record any revenue for the Period. Private real estate sector in Hong Kong and Macau demonstrated encouraging development during the Period, but it was short-lived and severely battered by the recent credit crisis. The Group actively participated in tendering for a number of major private development projects during the Period, but soaring material costs rendered them unlucrative. The recent radical market adjustment proved our conservation strategy correct in preserving the Group's financial strength and construction capacity. The foundation works division recorded an operating loss of HK\$9.3 million for the Period as a result of depreciation charge on and maintenance costs of construction machinery and fixed overheads.

The Group has on hand a considerable reserve of construction machinery and sees itself as key contender to various government projects, including the Hong Kong-Zhuhai-Macau Bridge and Kaitak cruise terminal, the launch of which have been hastened as a stimulus to the economic downturn. For the remaining part of financial year 2008/09, it is unlikely that our construction business can conclude on any major projects, but it holds great prospects for the ensuing financial year and beyond.

Liquidity, Financial Resources, Capital Structure and Gearing

As at 30 September 2008, the Group had cash and bank balances of HK\$44.7 million (31 March 2008: HK\$52.6 million) and total borrowings of HK\$126.7 million (31 March 2008: HK\$110.1 million). Current portion of long term borrowings, short term borrowings and bank overdrafts as at 30 September 2008 amounted to HK\$110.0 million (31 March 2008: HK\$100.7 million). The Group's gearing ratio, calculated by dividing net borrowings by total equity, was 45% as at end of the Period (31 March 2008: 32%). The deterioration in gearing was mainly due to the rise in trade receivable coinciding with a minor delay in vessel chartering operation, which was of temporary nature, and the acquisition of construction plant and equipment. The gearing ratio improved to below 30% subsequent to the end of the Period with the collection of trade receivable and security deposit held in court for vessel Asian Atlas's arrest.

Interest on the Group's borrowings was mainly on floating rate basis.

Operations of the Group are mainly conducted in Hong Kong Dollars ("HK\$") and United States Dollars ("US\$") and its revenue, expenses, assets, liabilities and borrowings are principally denominated in HK\$ and US\$, which do not pose significant foreign currency risk at present.

Charges on Assets

The net book value of plant and equipment held under finance leases and pledged for long-term bank loans amounted to HK\$34.7 million and HK\$1.2 million respectively. Certain banking facilities are secured by bank deposits of HK\$39.3 million.

Employees and Remuneration Policies

The Group has about 39 staff members (excluding directors) as at 30 September 2008 and provides competitive remuneration packages to employees which commensurate with individual job nature and performance.

Pending Litigation and Contingent Liabilities

Favourable progress was achieved in legal case on the arrest of our vessel Asian Atlas and the whole amount of security money in the sum of US\$4.5 million (equivalent to HK\$35.1 million) together with interest was recouped subsequent to the end of the Period. We are pursuing to recover damages caused by the arrest from the counter party.

Subsequent to the end of the Period, we have lodged an action again a contractor to claim for HK\$28.9 million in relation to prolongation and disruption costs incurred on a completed constructions project. Up to the date of this report, no submission has been made by the defendant in respect of our claim.

There has been no material change in the Group's contingent liabilities since its last published annual report.

DISCLOSURE OF INTERESTS OF DIRECTORS

As at the date of this report, the interest and short positions of directors in the shares, underlying shares and debentures of the Company or any of its associated corporation (within the meaning of Part XV of the Securities and Futures Ordinance), as notified to the Company and the Stock Exchange pursuant to Divisions 7 and 8 of Part XV of the Securities and Futures Ordinance, or as recorded in the register required to be kept under section 352 of the Securities and Futures Ordinance, or as notified to the Company and the Stock Exchange pursuant to the Model Code for Securities Transactions by Directors of Listed Companies, are as follows:

(a) Directors' interest in the Company:

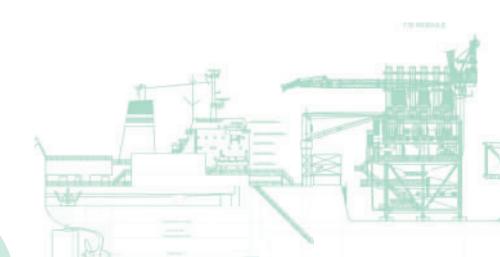
		Approximate percentage of	
Name of director	Number of shares	shareholding	Capacity
Mr. Lau Chun Ming	Long position 1,700,000,000 shares (Note 1)	56.29%	Interest of his spouse
Mr. Lau Chun Kwok	Long position 225,000,000 shares (Note 2)	7.45%	Beneficial owner and interest of a controlled company
Mr. Lau Chun Ka	Long position 225,000,000 shares (Note 3)	7.45%	Beneficial owner and interest of a controlled company
Ms. Leung Lai So	Long position 1,700,000,000 shares (<i>Note 1</i>)	56.29%	Beneficial owner and beneficiary of a discretionary trust
Mr. Chan Sun Kwong	Long position 5,000,000 share	s 0.16%	Beneficial owner
Mr. Chiu Kam Kun, Eric	Long position 680,000 shares	0.02%	Beneficial owner
Dr. Lee Peng Fei, Allen	Long position 4,320,000 share	s 0.14%	Beneficial owner
Professor Wong Sue Cheun, Roderick	Long position 5,000,000 share	s0.16%	Beneficial owner

(b) Directors' interest in the associated corporations:

Name of director	Name of company	Number of shares	Approximate percentage of shareholding	Capacity
Ms. Leung Lai So	Actiease Assets Limited	Long position 61 shares	100%	Beneficiary of a discretionary trust
Ms. Leung Lai So	Silver Bright Holdings Limited	Long position 10,000 shares	100%	Beneficiary of a discretionary trust

Notes:

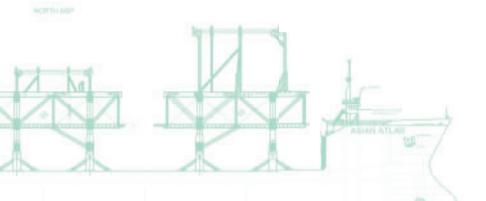
- 1 1,700,000,000 shares were held by Actiease Assets Limited, a company wholly-owned by Silver Bright Holdings Limited which is indirectly owned by a discretionary trust of which Ms. Leung Lai So is a beneficiary.
- 2 225,000,000 shares were held by CKL Development Limited, a corporation which is controlled by Mr. Lau Chun Kwok.
- 3 225,000,000 shares were held by Nice Fair Group Limited, a corporation which is controlled by Mr. Lau Chun Ka.



DISCLOSURE OF INTERESTS OF SUBSTANTIAL SHAREHOLDERS

So far as the directors are aware, the interest and short positions of the persons, other than a director or chief executive of the Company, in the shares and underlying shares of the Company as recorded in the register required to be kept under section 336 of the Securities and Futures Ordinance as at the date of this report are as follows:

Name of substantial shareholder	Number of shares	Approximate percentage of shareholding	Capacity
Actiease Assets Limited	Long position 1,700,000,000 shares	56.29%	Beneficial owner
Silver Bright Holdings Limited	Long position 1,700,000,000 shares	56.29%	Interest of a controlled company
ManageCorp Limited	Long position 1,700,000,000 shares	56.29%	Trustee
Dao Heng Trustee (Jersey) Limited as trustee of The LCM 2002 Trust	Long position 1,700,000,000 shares	56.29%	Trustee
CKL Development Limited	Long position 225,000,000 shares	7.45%	Beneficial owner
Nice Fair Group Limited	Long position 225,000,000 shares	7.45%	Beneficial owner
Ms.Tang Lin Ngor	Long position 225,000,000 shares	7.45%	Interest of her spouse
Ms. Ip Fung Sheung	Long position 225,000,000 shares	7.45%	Interest of her spouse



PURCHASE, SALE OR REDEMPTION OF THE COMPANY'S SHARES

Neither the Company nor any of its subsidiaries purchases, sold or redeemed any of the Company's listed shares during the Period.

CORPORATE GOVERNANCE

The Company has complied with the code provisions as set out in the Code on Corporate Governance Practices ("CG Codes") contained in Appendix 14 to the Listing Rules throughout the Period except there is no written terms on division of responsibilities between the Chairman and the Chief Executive Officer. Further particulars on the Company corporate governance practices are set out in the corporate governance report contained in the Company's annual report for the year ended 31 March 2008.

MODEL CODE FOR SECURITIES TRANSACTIONS BY DIRECTORS

The Company has adopted the Model Code for Securities Transactions by Directors set out in Appendix 10 of the Listing Rules as its own codes regarding securities transactions by directors of the Company and its subsidiaries and employees of the Group who are likely to be in possession of price-sensitive information. All directors have confirmed, upon specific enquiry made, their compliance with the codes throughout the Period.

REVIEW BY AUDIT COMMITTEE

The audit committee, comprising three independent non-executive directors, has reviewed the unaudited consolidated financial statements of the Group for the Period.

By order of the Board
Sam Woo Holdings Limited
LAU Chun Ming
Chairman



CONDENSED CONSOLIDATED INCOME STATEMENT

FOR THE SIX MONTHS ENDED 30 SEPTEMBER 2008

		Unaudited		
	Six months ended			
		30 September		
		2008	2007	
	Notes	HK\$'000	HK\$'000	
Turnover	3	51,079	59,448	
Cost of sales	5	(38,498)	(44,737)	
Gross profit		12,581	14,711	
Other income	4	3,227	17,430	
Administrative expenses	5	(12,263)	(10,261)	
Operating profit		3,545	21,880	
Finance income	6	333	874	
Finance costs	6	(2,330)	(2,983)	
Profit before taxation		1,548	19,771	
Taxation	7	4,162	1,452	
Profit for the period		5,710	21,223	
Earnings per share				
Basic	9	HK0.189 cents	HK0.703 cents	
Diluted	9	HK0.189 cents	HK0.702 cents	

CONDENSED CONSOLIDATED BALANCE SHEET

AS AT 30 SEPTEMBER 2008

	Notes	Unaudited 30 September 2008 <i>HK\$'000</i>	Audited 31 March 2008 HK\$'000
ASSETS Non-current assets			
Plant and equipment Deferred taxation assets	10 15	203,141	196,983 161
		204,178	197,144
Current assets			
Trade receivables Deposits, prepayments and other receivables Inventories Amounts due from customers for contract work Tax recoverable Cash and bank balances Unrestricted Restricted	11	24,699 38,899 22,420 9,765 2,061 5,438 39,287 142,569	6,977 39,851 18,721 9,765 1,744 13,459 39,112 129,629
EQUITY Capital and reserves			hamman
Share capital Reserves Proposed final dividend Total equity	13	30,200 150,814 - - 181,014	30,200 145,104 3,926 179,230

CONDENSED CONSOLIDATED BALANCE SHEET (CONTINUED)

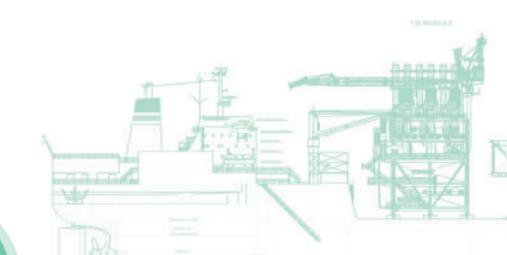
AS AT 30 SEPTEMBER 2008

	Notes	Unaudited 30 September 2008 <i>HK\$'000</i>	Audited 31 March 2008 HK\$'000
LIABILITIES Non-current liabilities			
Long-term liabilities	14	16,680	9,375
Deferred taxation liabilities	15	18,212	21,498
		34,892	30,873
Current liabilities			
Trade payables	16	15,585	11,378
Accruals and other payables		5,051	4,395
Amounts due to related companies	17	158	158
Amounts due to directors	18	30,778	12,659
Short-term borrowings	19	23,617	36,390
Current portion of long-term liabilities	14	9,229	5,779
Bank overdrafts	19	46,423	45,911
		130,841	116,670
Total liabilities		165,733	147,543
Total equity and liabilities		346,747	326,773
Net current assets		11,728	12,959
Total assets less current liabilities	1	215,906	210,103

CONDENSED CONSOLIDATED STATEMENT OF CHANGES IN EQUITY

FOR THE SIX MONTHS ENDED 30 SEPTEMBER 2008


	Unaudited			
	Share	Other	Retained	
	capital	reserves	earnings	Total
	HK\$'000	HK\$'000	HK\$'000	HK\$'000
At 1 April 2007	30,000	14,939	116,979	161,918
Issue of shares upon exercise of				
share options	200	1,180	_	1,380
Dividend paid	_	_	(6,040)	(6,040)
Profit for the period			21,223	21,223
At 30 September 2007	30,200	16,119	132,162	178,481
At 1 April 2008	30,200	16,119	132,911	179,230
Dividend paid	_	_	(3,926)	(3,926)
Profit for the period			5,710	5,710
At 30 September 2008	30,200	16,119	134,695	181,014



CONDENSED CONSOLIDATED CASH FLOW STATEMENT

FOR THE SIX MONTHS ENDED 30 SEPTEMBER 2008

	Unaudited		
	Six months ended		
	30 September		
		2008	2007
	Notes	HK\$'000	HK\$'000
Net cash from/(used in) operating activities		6,752	(23,150)
Net cash (used in)/from investing activities		(9,166)	27,475
Net cash used in financing activities		(6,119)	(12,345)
Decrease in cash and cash equivalents		(8,533)	(8,020)
Cash and cash equivalents at beginning of the period		(32,452)	(35,059)
Cash and cash equivalents at end of the period	12	(40,985)	(43,079)



NOTES TO THE CONDENSED FINANCIAL STATEMENTS

1 General information

Sam Woo Holdings Limited (the "Company") and its subsidiaries (together the "Group") are principally engaged in foundation works, leasing and trading of machinery and equipment for foundation works and vessel chartering. The Company is a limited liability company incorporated in Bermuda and has its primary listing on the Main Board of The Stock Exchange of Hong Kong Limited. The Company's registered office is Clarendon House, 2 Church Street, Hamilton HM11, Bermuda.

The condensed financial statements have been approved for issue by the board of directors of the Company on 22 December 2008.

2 Summary of significant accounting policies

These unaudited condensed consolidated financial statements have been prepared under the historical cost convention and in accordance with Hong Kong Accounting Standard ("HKAS") 34 "Interim Financial Reporting" issued by the Hong Kong Institute of Certified Public Accountants ("HKICPA") and the disclosure requirements of the Rules Governing the Listing of Securities (the "Listing Rules") on The Stock Exchange of Hong Kong Limited.

These condensed consolidated financial statements should be read in conjunction with the 2008 annual financial statements.

The Group had not appointed the auditors to carry out any review of the interim financial statements for the six months ended 30 September 2008 in accordance with HKSRE 2410.

The accounting policies and methods of computation used in the preparation of these condensed consolidated financial information are consistent with those used in the annual financial statements for the year ended 31 March 2008 except as described below.

In the current period, the Group has applied for the first time, a number of new interpretations issued by the HKICPA that are effective for accounting periods beginning on or after 1 April 2008. The application of these new interpretations did not have any material impact on the results of operations and financial position of the Group.

Certain new standards, amendments and interpretations to existing standards have been published that are mandatory for accounting periods beginning on or after 1 April 2009 or later periods. The Group has not early adopted these new standards, amendments and interpretations for the period ended 30 September 2008. The Group has already commenced an assessment of their impact but not yet in a position to state whether these changes would have a significant impact on its results of operations and financial position.

3 Segment information

Total liabilities

(a) Business segments – primary reporting format

Unaudited Six months ended 30 September 2008

	- Cin	Trading of machinery	- Сортоння -	
	Foundation works <i>HK\$'000</i>	and equipment <i>HK\$'000</i>	Vessel chartering HK\$'000	Total <i>HK\$'000</i>
Turnover	3	_	51,076	51,079
Segment results	(9,273)		18,427	9,154
Unallocated expenses				(5,609)
Operating profit Finance income Finance costs				3,545 333 (2,330)
Profit before taxation Taxation				1,548 4,162
Profit for period				5,710
Capital expenditure Depreciation	13,117 4,487		- 1,388	13,117 5,875
As at 30 September	2008, unaudite	d		
Segment assets Unallocated assets	144,103	7,780	111,457	263,340 83,407
Total assets				346,747
Segment liabilities Unallocated liabilities	3,426	1	16,214	19,640 146,093

165,733

3 Segment information (Continued)

(a) Business segments – primary reporting format (Continued)

Unaudited				
Six months ended 30 September 2007				

Trading of machinery

	Foundation works <i>HK\$</i> ′000	machinery and equipment <i>HK\$'000</i>	Vessel chartering HK\$'000	Total <i>HK\$'000</i>
Turnover	9,049	_	50,399	59,448
Segment results	8,105	_	19,244	27,349
Unallocated expenses				(5,469)
Operating profit Finance income Finance costs				21,880 874 (2,983)
Profit before taxation Taxation				19,771 1,452
Profit for the period				21,223
Capital expenditure Depreciation	34 7,607	- -	- 1,907	34 9,514
As at 31 March 2008, a	audited			
Segment assets Unallocated assets	140,972	7,305	88,573	236,850 89,923
Total assets				326,773
Segment liabilities Unallocated liabilities	3,161	_	11,105	14,266 133,277
Total liabilities				147,543

(b) Geographical segments – secondary reporting format

All assets and operations related to the construction business of the Group are located in Hong Kong. The vessel chartering business is carried out worldwide and cannot be allocated into any meaningful geographical segments. Accordingly, geographical segment information is not presented.

4 Other income

	Unaudited Six months ended 30 September	
	2008	2007
	HK\$'000	HK\$'000
Gain on disposal of fixed assets	2,742	16,749
Rebate on purchases	156	_
Technical service income	_	681
Write-back of provision for impairment of receivables	329	
	3,227	17,430

5 Expenses by nature

	Unaudited Six months ended 30 September	
	2008	2007
	HK\$'000	HK\$'000
Fuel cost	21,212	21,575
Staff costs, including directors' emoluments		
 wages and salaries 	4,166	4,533
- contributions to retirement scheme	125	150
Depreciation		
 Owned plant and equipment 	5,350	8,485
 Leased plant and equipment 	525	1,029
Operating lease rentals in respect of		
 office and storage premises 	827	811
- directors' quarters	948	948
Professional fees	2,997	1,781
Provision for impairment of deposits	573	-
Repair and maintenance	3,585	1,744
Construction contracts costs	48	4,363
Vessel management fee	2,293	2,484
Others	8,112	7,095
Total cost of sales and administrative expenses	50,761	54,998

ASIAN ATLAS

6 Finance income and costs

	Unaudited Six months ended 30 September 2008 200 HK\$'000 HK\$'00	
Finance income		
Interest income:		
- bank deposits	333	874
Finance costs Interest expense on borrowings wholly repayable within five years:		
 bank loans and overdrafts 	1,901	2,730
 loan from a director 	-	60
- other loan	-	52
- finance leases	429	141
	2,330	2,983
Finance costs, net	1,997	2,109

7 Taxation

Hong Kong profits tax has been provided at the rate of 16.5% (2007: 17.5%) on the estimated assessable profit for the period. The amount of taxation credited to the condensed consolidated income statement represents:

consolidated income statement represents:		
	Unaudi	ted
	Six months ended	
	30 September	
	2008	2007
	HK\$'000	HK\$'000
Hong Kong profits tax Current taxation		2,340
	(4.162)	
Deferred taxation (note 15)	(4,162)	(3,792)
100	(4,162)	(1,452)

8 Dividends

The Directors do not recommend the payment of dividend in respect of the six months ended 30 September 2008 (2007: nil).

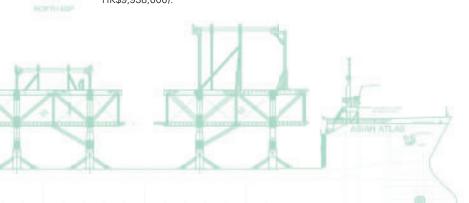
9 Earnings per share

The calculation of basic and diluted earnings per share are based on the following information.

	Unaudited Six months ended 30 September	
	2008 HK\$'000	2007 HK\$'000
Profit attributable to shareholders	5,710	21,223
Number of shares Weighted average number of ordinary shares for calculation of basic earnings per share Effect of dilutive potential ordinary shares – share options	3,020,000,000	3,016,775,960
Weighted average number of ordinary shares for calculation of diluted earnings per share	3,020,000,000	3,021,402,400
Basic earnings per share	HK0.189 cents	HK0.703 cents
Diluted earnings per share	HK0.189 cents	HK0.702 cents

10 Capital expenditure

During the six months ended 30 September 2008, the Group acquired plant and equipment totaling HK\$13,117,000 (six months ended 30 September 2007: HK\$34,000) and disposed plant and equipment of net book value HK\$877,000 (six months ended 30 September 2007: HK\$9,938,000).

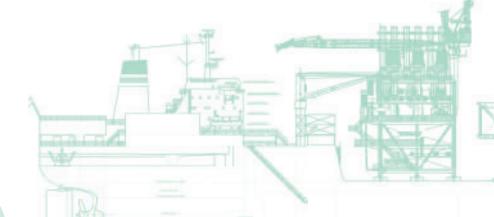


11 Trade receivables

	Unaudited 30 September 2008 HK\$'000	Audited 31 March 2008 HK\$'000
Trade receivables		
– Third parties	33,592	15,195
 A related party 	40	1,044
Retention receivables	1,570	1,570
	35,202	17,809
Less: Provision for impairment	(10,503)	(10,832)
	24,699	6,977

The Group's credit terms for its vessel chartering and contracting business are individually negotiated with its trade customers. For voyage chartering, freight is usually paid prior to discharging of cargoes. Trade and retention receivables in respect of contracting business are settled in accordance with the terms of respective contracts. The aging analysis of the trade receivables was as follows:

	Unaudited	Audited
	30 September	31 March
	2008	2008
	HK\$'000	HK\$'000
0 to 90 days	21,058	2,661
91 to 180 days	-	_
181 to 365 days	_	1,861
More than one year	14,144	13,287
	35,202	17,809



12

13

Cash and cash equivalents		
	Unaudited 3	0 September
	2008	2007
	HK\$'000	HK\$'000
Cash at bank and in hand	4,810	3,954
Short-term bank deposits	39,915	38,943
	44,725	42,897
Less: Cash at bank and in hand - restricted	(39,287)	(38,805)
	5,438	4,092
Cash and cash equivalents include the following for the	purpose of the cash	flow statement:
	Unaudited 3	0 September
	2008	2007
	HK\$'000	HK\$'000
Cash and bank balances – unrestricted	5,438	4,092
Bank overdrafts	(46,423)	(47,171)
	(40,985)	(43,079)
Share capital		
	Unaudited	Audited
	30 September	31 March
	2008	2008
	HK\$'000	HK\$'000
Authorised:		
Ordinary shares of HK\$0.01 each	100,000	100,000
Number of shares	10,000,000,000	10,000,000,000
Issued:		
Ordinary shares of HK\$0.01 each	30,200	30,200
Number of shares	3,020,000,000	3,020,000,000

ASIAN ATLAS

14 Long-term liabilities

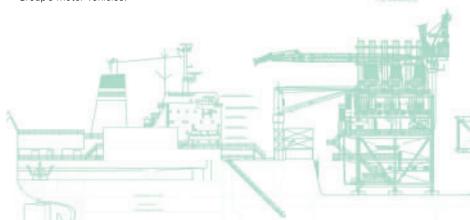
Unaudited	Audited
30 September	31 March
2008	2008
HK\$'000	HK\$'000
1,163	1,393
24,746	13,761
25,909	15,154
(9,229)	(5,779)
16,680	9,375
	30 September 2008 <i>HK\$'000</i> 1,163 24,746 25,909 (9,229)

Notes:

(a) The Group's bank loans are repayable as follows:

	Unaudited	Audited
	30 September	31 March
	2008	2008
	HK\$'000	HK\$'000
Within one year	480	466
In the second year	508	494
In the third to fifth years	175	433
	1,163	1,393

Interest is charged on the balances at 5.76% and was secured by the certain of the Group's motor vehicles.



14 Long-term liabilities (Continued)

(b) Obligations under finance leases are payable within the following periods:

	Present value		Present value Mini		Minimum _I	Minimum payment	
U	naudited	Audited	Unaudited	Audited			
30 Se	eptember	31 March	30 September	31 March			
	2008	2008	2008	2008			
	HK\$'000	HK\$'000	HK\$'000	HK\$'000			
Within one year	8,749	5,313	9,725	5,827			
In the second year	8,396	4,607	8,981	4,890			
In the third to fifth years	7,601	3,841	7,864	3,921			
	24,746	13,761	26,570	14,638			
Finance charges			(1,824)	(877)			
			24,746	13,761			

Interest is charged on the outstanding balances of finance leases at rates ranging from 6.8% to 1 month HIBOR plus 2.2%. The finance leases are secured by certain of the Group's machinery and equipment.

15 Deferred taxation

Deferred taxation is calculated in full on temporary differences under the liability method using a taxation rate of 16.5% (2007: 17.5%). The movement of the net deferred tax liabilities is as follows:

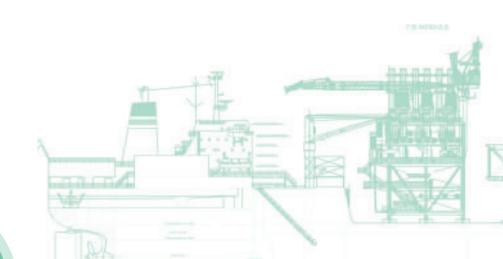
	Unaudited	Audited
	30 September	31 March
	2008	2008
	HK\$'000	HK\$'000
At beginning of the period/year	(21,337)	(24,175)
Recognised in the income statement (note 7)	4,162	2,838
At end of the period/year	(17,175)	(21,337)

15 Deferred taxation (Continued)

The movements in deferred tax liabilities and assets (prior to offsetting of balances within the same taxation jurisdiction) during the period/year are as follows:

Deferred tax liabilities

Deferred tax liabilities		
	Accelerated	
	Depreciation allowances	
	Unaudited	Audited
	30 September	31 March
	2008	2008
	HK\$'000	HK\$'000
At beginning of the period/year	(21,498)	(25,125)
Recognised in the income statement	3,286	3,627
At end of the period/year	(18,212)	(21,498)
Deferred tax assets		
	Tax losses	
	Unaudited	Audited
	30 September	31 March
	2008	2008
	HK\$'000	HK\$'000
At beginning of the period/year	161	950
Recognised in the income statement	876	(789)
At end of the period/year	1,037	161



16 Trade payables

Retention payable included in trade payables as at 30 September 2008 amounted to HK\$41,000 (31 March 2008: HK\$113,000). The ageing analysis of the remaining trade payables is as follows:

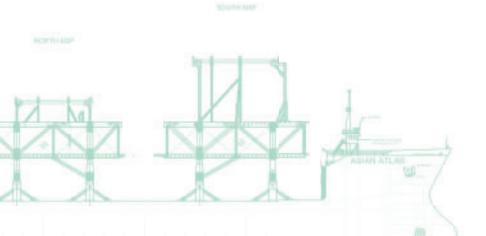
	Unaudited	Audited
	30 September	31 March
	2008	2008
	HK\$'000	HK\$'000
0 to 90 days	14,099	9,873
91 to 180 days	53	_
181 to 365 days	_	809
More than one year	1,392	583
	15,544	11,265

17 Amounts due from/to related companies

Amounts due from/to related companies are unsecured, interest free and have no fixed terms of repayment.

18 Amounts due to directors

The amounts payable to directors are unsecured, interest free and have no fixed terms of repayment.



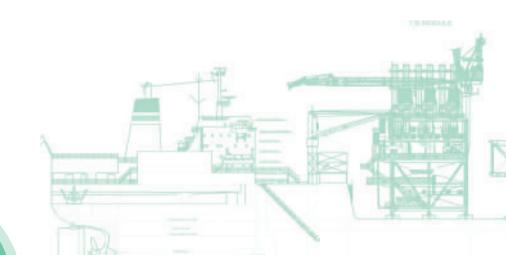
19 Short-term borrowings

	Unaudited	Audited
	30 September	31 March
	2008	2008
	HK\$'000	HK\$'000
Bank overdrafts, secured	46,423	45,911
Short-term bank loans, secured	23,617	36,390
Short-term bank borrowings, secured	70,040	82,301

20 Operating lease commitments

The future aggregate minimum lease rental expenses in respect of land and buildings under non-cancellable operating leases are payable in the following periods:

	Unaudited	Audited
	30 September	31 March
	2008	2008
	HK\$'000	HK\$'000
Within one year	2,594	3,205
In the second to fifth years inclusive	701	360
	3,295	3,565



21 Related party transactions

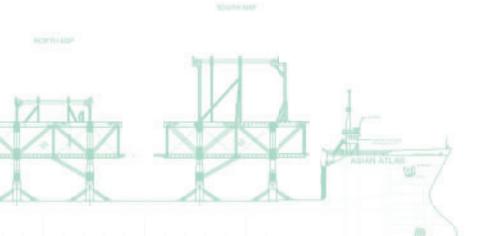
 Significant related party transactions, which were carried out in the normal course of the Group's business are as follows:

	Unaudited Six months ended 30 September	
	2008	2007
	HK\$'000	HK\$'000
Rental expense to related companies (note (a))	1,488	1,488
Consultancy fee paid to various		
companies (note (b))	840	840
Interest expense to a director	-	60

Notes:

- (a) Rental expenses are paid to companies beneficially owned by certain directors of the Company based on agreements entered into between the parties involved with reference to market rates of similar properties.
- (b) Consultancy fees were paid to companies in which the directors, Mr. Chan Sun Kwong and Mr. Chiu Kam Kun, Eric have beneficial interests in respect of their services provided to the Group, and were charged at monthly fees agreed by the parties involved.

In the opinion of the directors of the Company, the above related party transactions were carried out in the normal course of business and at fair market terms mutually agreed between the Group and the respective related parties.



21 Related party transactions (Continued)

(ii) Key management compensation

	Unaudited Six months ended 30 September	
	2008	2007
	HK\$'000	HK\$'000
Salaries and other short-term employee benefits	3,060	3,035
Retirement benefit scheme contribution	50	54

(iii) Period/year end balance arising from above mentioned transactions are as follows:

	Unaudited	Audited
	30 September	31 March
	2008	2008
	HK\$'000	HK\$'000
Rental payable to related companies	158	158
Contracting income receivables from		
a related company	40	1,044
Salaries payable to directors	292	292
Advance from directors	30,778	12,659

22 Comparative figures

Certain comparative figures have been reclassified in order to conform with current period's presentation.

