達 DECCA藝

DECCA HOLDINGS LIMITED 達 藝 控 股 有 限 公 司

STOCK CODE: 997



Contents

| Corporate Information & Financial Calendar | 2 |
|--|----|
| Chairman's Statement | 3 |
| Financial Summary | 5 |
| Management Discussion and Analysis | 7 |
| Corporate Governance Report | 13 |
| Directors and Senior Management | 17 |
| Directors' Report | 20 |
| Independent Auditor's Report | 28 |
| Consolidated Income Statement | 30 |
| Consolidated Balance Sheet | 31 |
| Consolidated Statement of Changes in Equity | 33 |
| Consolidated Cash Flow Statement | 34 |
| Notes to the Consolidated Financial Statements | 36 |

Corporate Information & Financial Calendar

Corporate Information

Executive Directors Mr. Tsang Chi Hung, Chairman and Managing Director

Mr. Liu Hoo Kuen, *Vice Chairman* Mr. Richard Warren Herbst Ms. Kwan Yau Choi

Ms. Fung Sau Mui Mr. Tai Wing Wah Mr. Wong Kam Hong

Independent Non-executive Directors Mr. Chu Kwok Man

Mr. Cheng Woon Kam Mr. Pak Wai Tun, Wallace

Company Secretary Mr. Kwan Kam Ming

Registered Office Clarendon House

2 Church Street Hamilton HM 11 Bermuda

Head Office and

Principal Place of Business in

Hong Kong

2/F, Decca Industrial Centre 21 Cheung Lee Street

Chai Wan Hong Kong

Principal Bankers Wing Hang Bank, Limited

Standard Chartered Bank (Hong Kong) Limited

DBS Bank (Hong Kong) Limited

Principal Share Registrar and

Transfer Office

The Bank of Bermuda Limited Bank of Bermuda Building

6 Front Street Hamilton HM 11 Bermuda

Hong Kong Branch Share Registrar and Transfer Office

Tricor Standard Limited 26/F, Tesbury Centre 28 Queen's Road East

Wanchai Hong Kong

Auditor Deloitte Touche Tohmatsu

Certified Public Accountants

Legal Advisers

Dibb Lupton Alsop, Solicitors

Guangzhou Guang Xin Lawyers

Financial Calendar

Interim Results Announced on Monday, 15 December 2008

Interim Dividend HK3.5 cents per share — paid on Thursday, 15 January 2009

Final Results Announced on Monday, 13 July 2009

Annual Report Sent to Shareholders on Friday, 24 July 2009
Register of Members To be closed from Thursday, 27 August 2009 to
Tuesday, 1 September 2009, both days inclusive

Annual General Meeting ("AGM") To be held on Tuesday, 1 September 2009

Chairman's Statement

Results

During the year under review, the consolidated revenue increased to a record level of HK\$927.2 million, a 13.9% increase over the previous year's of HK\$813.7M. Net profit decreased 38.6% from HK\$64.1 million to HK\$39.4 million. The gross margin decreased from 36.6% to 33.4%. The decline in profitability was mainly due to the increased competition in the hospitality and contract markets in the US.

There was a significant increase of 19.6% in the Group's cost of sales, the total for this year was HK\$617.1 million (66.6% of the revenue) compared to last year's HK\$516.1 million (63.4% of the revenue). The allowance/write-back of bad and doubtful debts, net also rose from the previous year's HK\$2.6 million to HK\$21.2 million. Such increase was mainly attributed to the increased difficulty in collecting receivables, in particular in the United States of America ("US"). Notwithstanding to the provisions made, the Group will seek to recover the receivables in question.

Business Review

The US market continued to be the principal market of the Group accounted for 51.7% of the Group's revenue. Revenue in the China market grew significantly by 53.9% from HK\$107.9 million to HK\$166.1 million, whereas revenue in the Hong Kong & Macau markets grew steadily by 25.5% from HK\$111.4 million to HK\$139.8 million. Revenue in the US markets decreased by 4.8% to HK\$479.2 million compared with the previous year's of HK\$503.3 million as the economic recession in the US started to affect business in this geographical sector. Since the expansion of the luxury brand requirements for store fixtures, the Group had experienced an increase of 53.0% in revenue in this sector of business from HK\$113.0 million to HK\$173.0 million.

The Group's top five customers for the year ended 31 March 2009 were LVMH Group for several stores in Hong Kong, China, the US, Macau and Japan accounted for HK\$63.0 million in revenue which represented 6.8% of the Group's revenue, the Hilton Supply Management Limited -4.7% of revenue, Hermes Asia Pacific Limited -3.1% of revenue, Four Seasons Group -3.0% of revenue and Ritz Carlton Group -2.0% of revenue.

Projects currently in progress include furniture supply contracts for Atlantis Coral Tower — Bahamas, Four Seasons Hotel — Beverly Hills, Seagate Hotel — Miami, interior fitting out project for a residence at Black's Link in Hong Kong and retail fixtures supply contract for several Jaeger-Le Coultre stores around the globe.

Chairman's Statement

Prospects

The global recession has affected the company in two ways: -

- The orders on hand of the Group as at 31 March 2009 were approximately HK\$314 million. Furthermore, the Group's order book has declined to the lowest level in more than four years. In particular, the Group's US business is off more than 30% and is not expected to improve before the fourth quarter of this fiscal year.
- 2. The Group's allowance for bad debts has increased substantially this year. Both specific and general provisions have been increased. While the Group feels it now has adequate provision, should the current recession last longer than expected, the Group finds it necessary to further increase its general provisions.

The Group continues to concentrate more marketing efforts in developing more business in Asia (particularly China), India and the Middle East. These areas have been affected less by the world recession and the problems in the global financial sector. While increased orders in these areas will help the Group through the next nine months, they will not completely offset the decline in business from the United States.

The Group will continue to emphasize maintaining liquidity. Group finances continue to be strong. Earnings before interest, taxes, depreciation expenses and amortization expenses (EBITDA) was HK\$95.6 million. This was down from the previous year's of HK\$120.6 million but is still more than adequate to service the Group's debt obligations. As long as there is no substantial increase in the Group's provisions in 2009/2010, the directors of the Company hope to improve the EBITDA in the coming year.

Appreciation

The Board would like to extend its gratitude to all the Group's customers for their continued support. It would like to extend its appreciation to its bankers and financial advisors for maintaining their belief in the Group over the past years. And, the Board would like to thank all of the employees of the Group around the world for their tireless effort and contributions to the Group.

By Order of the Board

Tsang Chi Hung

Chairman

Hong Kong, 13 July 2009

Financial Summary

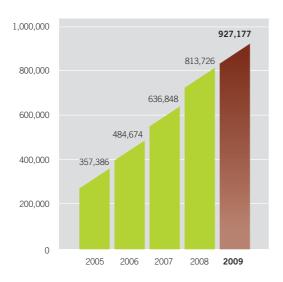
| For the financial year (in HK\$'000) | 2009 | 2008 | 2007 | 2006 | 2005 |
|--------------------------------------|---------------|---------------|---------------|---------------|-----------------------------|
| Revenue | 927,177 | 813,726 | 636,848 | 484,674 | 357,386 |
| Gross profit | 310,077 | 297,591 | 261,935 | 185,049 | 133,161 |
| Profit before taxation | 48,313 | 82,909 | 96,405 | 46,739 | 18,379 |
| Taxation charge | (8,945) | (18,801) | (18,074) | (7,941) | (3,603) |
| Profit before minority interest | 39,724 | 64,388 | 78,331 | 38,798 | 14,776 |
| Minority interest | (356) | (280) | - | - | _ |
| Net profit for the year | 39,368 | 64,108 | 78,331 | 38,798 | 14,776 |
| Dividends paid | 21,400 | 21,000 | 15,100 | 6,800 | 1,600 |
| Basic earnings per share (HK\$) | 0.20 | 0.32 | 0.39 | 0.19 | 0.07 |
| At (in HK\$'000) | 31 March 2009 | 31 March 2008 | 31 March 2007 | 31 March 2006 | 31 March 2005 (restated) |
| Non-current Assets | 366,888 | 324,843 | 162,355 | 129,318 | 100,025 |
| Current Assets | 380,672 | 430,661 | 327,076 | 270,487 | 218,590 |
| Bank Balances and Cash | 42,735 | 64,514 | 68,338 | 55,092 | 28,524 |
| Current Liabilities | 298,623 | 345,763 | 165,958 | 139,840 | 115,577 |
| Net Current Assets | 82,049 | 84,898 | 161,118 | 130,647 | 103,013 |
| Non-current Liabilities | 61,179 | 47,175 | 26,950 | 33,897 | 9,721 |
| Net Assets | 387,758 | 362,566 | 296,523 | 226,068 | 193,317 |

Note: Certain figures set out above are restated due to the adoption of a number of new and revised accounting policies.

Financial Summary

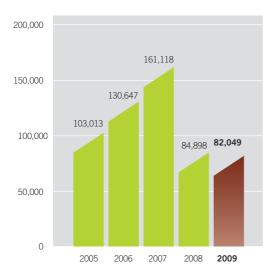
Revenue

HK\$'000



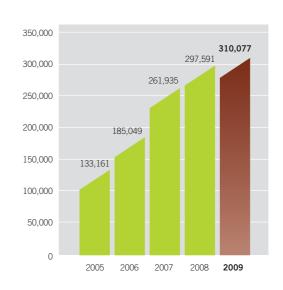
Net Current Assets

HK\$'000



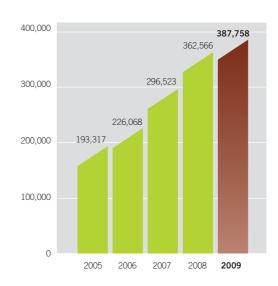
Gross Profit

HK\$'000



Net Assets

HK\$'000





The following comments should be read in conjunction with the condensed consolidated financial statements of Decca Holdings Limited and related notes to the condensed consolidated financial statements.

Review of Results

During the year under review, the consolidated revenue increased to a record level of HK\$927.2 million, a 13.9% increase over the previous year's of HK\$813.7M. Net profit decreased 38.6% from HK\$64.1 million to HK\$39.4 million. The gross margin decreased from 36.6% to 33.4%. The decline in profitability was mainly due to the increased competition in the hospitality and contract markets in the US.

There was a significant increase of 19.6% in the Group's cost of sales, the total for this year was HK\$617.1 million (66.6% of the revenue) compared to last year's HK\$516.1 million (63.4% of the revenue). The allowance of bad and doubtful debts also rose from the previous year's HK\$2.6 million to HK\$21.2 million. Such increase was mainly attributed to the increased difficulty in collecting receivables, in particular in the United States of America ("US"). Notwithstanding to the provisions made, the Group will seek to recover the receivables in question.

The US market continued to be the principal market of the Group accounted for 51.7% of the Group's revenue. Revenue in the China market grew significantly by 53.9% from HK\$107.9 million to HK\$166.1 million, whereas revenue in the Hong Kong & Macau markets grew steadily by 25.5% from HK\$111.4 million to HK\$139.8 million. Revenue in the US markets decreased by 4.8% to HK\$479.2 million compared with the previous year's of HK\$503.3 million as the economic recession in the US started to affect business in this geographical sector. Since the expansion of the luxury brand requirements for store fixtures, the Group had experienced an increase of 53.0% in revenue in this sector of business from HK\$113.0 million to HK\$173.0 million.

The Group's top five customers for the year ended 31 March 2009 were LVMH Group for several stores in Hong Kong, China, the US, Macau and Japan accounted for HK\$63.0 million in revenue which represented 6.8% of the Group's revenue, the Hilton Supply Management Limited -4.7% of revenue, Hermes Asia Pacific Limited -3.1% of revenue, Four Seasons Group -3.0% of revenue and Ritz Carlton Group -2.0% of revenue.

Projects currently in progress include furniture supply contracts for Atlantis Coral Tower — Bahamas, Four Seasons Hotel — Beverly Hills, Seagate Hotel — Miami, interior fitting out project for a residence at Black's Link in Hong Kong and retail fixtures supply contract for several Jaeger-Le Coultre stores around the globe.

Liquidity, Financial Resources and Capital Structure

The Group continued to maintain a conservative financial structure during the year. There is no seasonal borrowing requirements. The Group's funding requirements to a certain extent depend on the value of the contracts awarded to the Group by its customers. As at 31 March 2009, the total bank borrowing amounting to HK\$171.4 million (2008: HK\$143.6 million), out of which HK\$110.2 million (2008: HK\$96.9 million) would mature in one year or on demand. The borrowings include bank loans and overdrafts are mainly in Hong Kong dollars which will be matched by the inflow of funds from the Group's projects in Hong Kong. Having taken into account of the Group's net worth of HK\$387.8 million (2008: HK\$362.6 million), such borrowing level is acceptable. Finance costs were maintained at an acceptable level of HK\$7.7 million (2008: HK\$6.7 million) representing 0.8% (2008: 0.8%) of the Group's revenue. Net current assets stood at HK\$82.0 million (2008: HK\$84.9 million).

The Group's cash holding is mainly denominated in Hong Kong dollars. The interest rates of the Group's borrowings are usually floating in nature. The Group generally finances with internally generated resources and credit facilities by banks in Hong Kong

Gearing Ratio and Foreign Exchange Exposure

As at 31 March 2009, the gearing ratio (total borrowings divided by net assets) was 0.44 (2008: 0.40). As the Group's revenue and expenses are mainly in Hong Kong dollars. Renminbi and United States dollars and its cash holding was mainly denominated in Hong Kong dollars, foreign exposure of the Group was minimal as long as the policy of the Government of the HKSAR to link the Hong Kong dollars to the United States dollars remained in effect, Renminbi's exchange rate remained stable as Mainland China would also like to maintain a stable exchange rate between Hong Kong dollars and Renminbi which would be beneficial to the Hong Kong economy.

Employees

As at 31 March 2009, the Group employed 154, 1930, 3, 85, 217 and 12 staff in Hong Kong, Mainland China, Singapore, US, Thailand and Europe respectively (2008: 150, 3213, 3, 98, 204 and 9 respectively). The Group remunerated its employees based on their performance, working experience and the prevailing market conditions. Bonus may be given to staff of outstanding performance on a discretionary basis. For the primary purpose of retaining high caliber executives and employees, share options may be granted to eligible employees. Other employee benefits include mandatory provident fund and training programs.

Corporate Governance

Saved for disclosed in the Corporate Governance Report, the Company has complied throughout the year ended 31 March 2009 with the Code of Corporate Governance Practice as set out in Appendix 14 of the Rules Governing the Listing of Securities on The Stock Exchange of Hong Kong Limited.

Closure of Register of Members

The Register of Members of the Company will be closed from Thursday, 27 August 2009 to Tuesday, 1 September 2009, both days inclusive. During this period, no transfer of shares will be effected. In order to qualify for the attendance and voting at the forthcoming Annual General Meeting, all transfer documents accompanied by the relevant share certificates must be lodged with the Company's Branch Share Registrar, Tricor Standard Limited on 26/F, Tesbury Centre, 28 Queen's Road East, Wanchai, Hong Kong by 4:00 p.m. on Wednesday, 26 August 2009.

Prospects

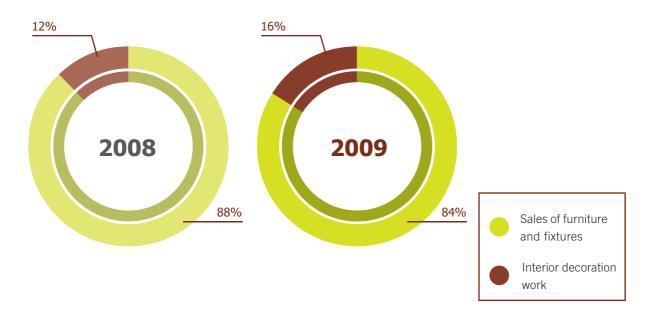
The global recession has affected the company in two ways: —

- The orders on hand of the Group as at 31 March 2009 were approximately HK\$314 million. Furthermore, the Group's order book has declined to the lowest level in more than four years. In particular, the Group's US business is off more than 30% and is not expected to improve before the fourth quarter of this fiscal year.
- 2. The Group's allowance for bad debts has increased substantially this year. Both specific and general provisions have been increased. While the Group feels it now has adequate provision, should the current recession last longer than expected, the Group finds it necessary to further increase its general provisions.

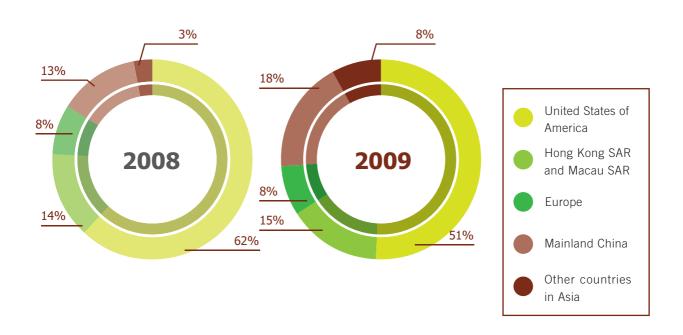
The Group continues to concentrate more marketing efforts in developing more business in Asia (particularly China), India and the Middle East. These areas have been affected less by the world recession and the problems in the global financial sector. While increased orders in these areas will help the Group through the next nine months, they will not completely offset the decline in business from the United States.

The Group will continue to emphasize maintaining liquidity. Group finances continue to be strong. Earnings before interest, taxes, depreciation expenses and amortization expenses (EBITDA) was HK\$95.6 million. This was down from the previous year's of HK\$120.6 million but is still more than adequate to service the Group's debt obligations. As long as there is no substantial increase in the Group's provisions in 2009/2010, the directors of the Company hope to improve the EBITDA in the coming year.

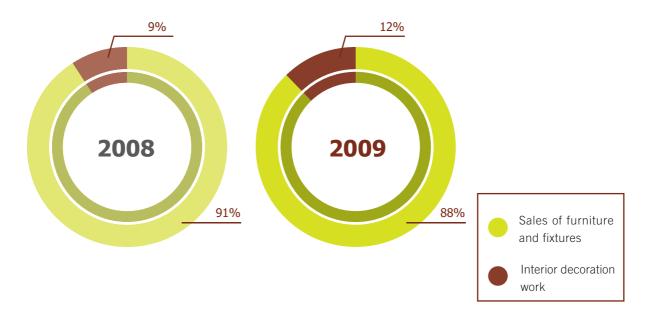
Turnover by Business Segments



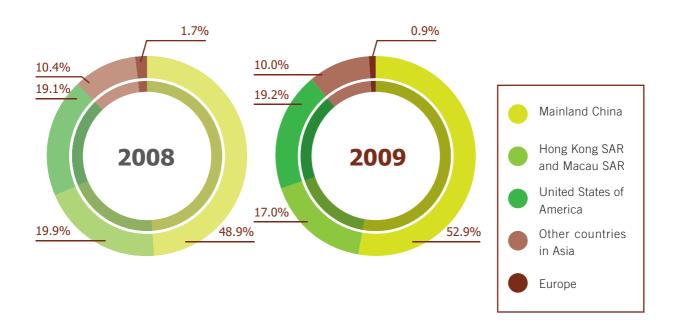
Turnover by Geographical Segments



Segment Assets by Business Segments



Carrying Amount of Segment Assets by Geographical Segments



In the opinion of the Directors, the Company has complied with all code provisions set out in the Code on Corporate Governance Practices (CG Code) contained in Appendix 14 of the Rules Governing the Listing of Securities on The Stock Exchange of Hong Kong Limited (Listing Rules) for the year ended 31 March 2009, save for the code provisions on the following:

1) Code Provision A.2.1 stipulates that the roles of chairman and chief executive officer should be separate and should not be performed by the same individual. The roles of chairman and managing director of the Company have been performed by Mr. Tsang Chi Hung. The Board considered that the non-segregation would not result in considerable concentration of power in one person and has the advantage of a strong and consistent leadership which is conducive to making and implementing decisions quickly and consistently.

Model Code for Securities Transactions

The Company has adopted the Model Code for Securities Transactions by Directors of Listed Issuers ("Model Code") set out in Appendix 10 of the Listing Rules as its own code of conduct regarding directors' securities transactions.

Confirmation has been sought from all Directors and they have complied with the required standard set out in the Model Code for the year ended 31 March 2009.

Board Meetings

The Board meets regularly four times a year, ie. at approximately quarterly intervals. During the year ended 31 March 2009, the Board convened a total of four times and the attendance of the Directors are as follows:

| | Number of meetings held while being | Number of meetings |
|-------------------------------------|--|--------------------|
| Name | a director | attended |
| Chairman and Managing Director | | |
| Mr Tsang Chi Hung | 4 | 4 |
| Executive Directors | | |
| Mr Liu Hoo Kuen | 4 | 4 |
| Mr Richard Warren Herbst | 4 | 4 |
| Ms Kwan Yau Choi | 4 | 4 |
| Ms Fung Sau Mui | 4 | 3 |
| Mr Tai Wing Wah | 4 | 4 |
| Mr Wong Kam Hong | 4 | 4 |
| Independent Non-executive Directors | | |
| Mr Chu Kwok Man | 4 | 4 |
| Mr Cheng Woon Kam | 4 | 4 |
| Mr. Pak Wai Tun, Wallace | 4 | 4 |

Board of Directors

The Company is led and controlled through the Board of Directors, which is constituted by 7 Executive Directors, including the Chairman of the Board, and 3 Independent Non-executive Directors. The 3 Independent Non-executive Directors have all confirmed in writing to the Company that they meet all the guidelines for assessing independence set out in rule 3.13 of the Listing Rules.

The Board oversees the overall management and operations of the Company. Major responsibilities include approving the Company's overall business, financial and technical strategies, setting key performance targets, approving budgets and overseeing the performance of management.

All the independent non-executive directors have service contracts with the Company for a specified period of two years subject to retirement and rotation at the Annual General Meeting of the Company in accordance with the Company's Bye laws.

The Board has adopted the Model Code set out in Appendix 10 of the Listing Rules and the Directors have fully complied with it.

The emolument payable to Directors is determined by the Board with reference to the Directors' duties and responsibilities.

Committees of the Board

The Board has established the following two committees: the Audit Committee and the Remuneration Committee.

Audit Committee

The Audit Committee consists of 3 independent non-executive directors. During the year ended 31 March 2009, the Committee convened two meetings and the attendance of members are as follows:

| Name | Number of meetings while being a member | Number of meetings attended |
|------------------------------|---|-----------------------------------|
| Mr Cheng Woon Kam (Chairman) | 2 | 2 |
| Mr Chu Kwok Man | 2 | 2 |
| Mr. Pak Wai Tun, Wallace | 2 | 2 |

The Audit Committee oversees the overall financial reporting process as well as the adequacy and effectiveness of the Company's internal control. It also reviews and monitors the external auditor's independence and objectivity as well as the effectiveness of the audit process to make sure that it is in full compliance with applicable standards.

Report of Audit Committee

For the year ended 31 March 2009, the Audit Committee convened two times. It has reviewed the interim and annual reports of the Company.

Auditors' Remuneration

During the year ended 31 March 2009, the audit and non-audit fees payable/paid to external auditors was made up of an audit fee of approximately HK\$2,645,000 and a non-audit related service fee of approximately HK\$971,000. The latter included taxation service and professional service.

Remuneration Committee

The Remuneration Committee consists of 2 executive directors and 3 independent non-executive directors. During the year ended 31 March 2009, the Committee convened one meeting and the attendance of members are as follows:

| | Number | Number of | |
|----------------------------|------------------|-----------|--|
| | of meeting while | meeting | |
| Name | being a member | attended | |
| | | | |
| Mr Liu Hoo Kuen (Chairman) | 1 | 1 | |
| Mr Tsang Chi Hung | 1 | 1 | |
| Mr Chu Kwok Man | 1 | 1 | |
| Mr Cheng Woon Kam | 1 | 1 | |
| Mr Pak Wai Tun, Wallace | 1 | 1 | |

The Remuneration Committee is responsible for making recommendations to the Board on the Company's policy and structure for all remuneration of directors and senior management.

The remuneration of Directors is determined by the Board based on the advice of the Remuneration Committee with reference to their responsibilities with the Company.

Nomination of Directors

There is no Nomination Committee. The Board will regularly review its structure, size and composition and to select suitable Board member when necessary.

The selection of individual to become directors is based on assessment of their professional qualifications and experience.

Internal Control

The Board has overall responsibilities for maintaining sound and effective internal control system of the Group. The Board has conducted annual review of the effectiveness of the system of internal control of the Group including the relevant financial, operational and compliance controls and risk management procedures and has delegated to the management the implementation of such systems of internal controls. The management throughout the Group maintains and monitors the internal control system on an ongoing basis.

The Board also reviewed and was satisfied with the adequacy of resources, qualifications and experience of the employees of the Group's accounting and financial reporting function.

Directors' Responsibility on the Accounts

The Directors acknowledge their responsibilities for preparing the financial statements of the Group for the year ended 31 March 2009, which were prepared in accordance with statutory requirements and applicable accounting standards.

Directors and Senior Management

Executive Directors

Mr. Tsang Chi Hung

Mr. Tsang Chi Hung, aged 69, is one of the founders of the Group and the chairman and managing director of the Company. He is primarily responsible for corporate policy formulation, strategic planning, business development and overall management of the Group. He has over 35 years' experience in the marketing and manufacture of furniture and considerable expertise in the application of automation in woodworking, product development and the interior fitting out and woodworking industries. He was named an Honorary Citizen of Dongguan City, Guangdong in 2001. Mr. Tsang is the husband of Ms. Kwan Yau Choi, another executive director of the Company.

Mr. Liu Hoo Kuen

Mr. Liu Hoo Kuen, aged 57, is one of the founders of the Group and vice chairman and deputy managing director of the Company. He is primarily responsible for overseeing all technical related aspects of fit-out projects, furniture manufacturing and product development. Mr. Liu has over 35 years' experience in product design, project management and quality assurance.

Mr. Richard Warren Herbst

Mr. Richard Warren Herbst, aged 60, joined the Group in 1994 and is an executive director and a deputy managing director of the Company. He is primarily responsible for overseeing sales and marketing of the international operations and new product sourcing and development. Mr. Herbst holds a bachelor's of science degree from Georgia Institute of Technology in the United States. He has over 23 years' experience in furniture manufacturing and sales, and 12 years' experience in corporate banking in Hong Kong, London and the United States.

Ms. Kwan Yau Choi

Ms. Kwan Yau Choi, aged 63, joined the Group in 1973 and is an executive director of the Company and director of domestic marketing operations. She is primarily responsible for overseeing the operation of the design and build division, public relations and quality assurance. Ms. Kwan has over 35 years' experience in sales and marketing of furniture and fit-out project management. She is the wife of Mr. Tsang Chi Hung.

Ms. Fung Sau Mui

Ms. Fung Sau Mui, aged 54, joined the Group in 1976 and is an executive director of the Company, director of finance and administration as well as chief financial officer. She is primarily responsible for overseeing the finance and administration function of the Group. Ms. Fung has over 31 years' experience in financial management, accounting, costing, material sourcing and purchasing, and personnel management.

Directors and Senior Management

Mr. Tai Wing Wah

Mr. Tai Wing Wah, aged 50, joined the Group in 1989 and is an executive director of the Company and director of China operations. He is primarily responsible for overseeing the China operations including factory management, government relationship and local sales. Mr. Tai holds a diploma in business management from The Hong Kong Polytechnic University and a diploma in interior design from Lee Wai Lee Technical Institute in Hong Kong. He is one of the executives involved in the planning and establishment of the Group's operations in China.

Mr. Wong Kam Hong

Mr. Wong Kam Hong, aged 51, joined the Group in 1993 and is an executive director of the Company. He is primarily responsible for institutional furniture sales. Mr. Wong holds a higher diploma in mechanical engineering from The Hong Kong Polytechnic University and an ordinary diploma in mechanical engineering from Kwun Tong Technical Institute in Hong Kong. He has over 24 years' experience in institutional furniture sales and contract management.

Independent Non-executive Directors

Mr. Chu Kwok Man

Mr. Chu Kwok Man, aged 53, is a solicitor practising in the Hong Kong SAR. Mr. Chu holds a bachelor degree in laws from the University of London and a master degree from the City University of Hong Kong. Mr. Chu became an independent non-executive director of the Company in 2000 and a member of the Audit Committee and Remuneration Committee.

Mr. Cheng Woon Kam

Mr. Cheng Woon Kam, aged 56, became an independent non-executive director of the Company in 2004 and a member of the Audit Committee and Remuneration Committee. Mr. Cheng has over 32 years of experience in accounting and finance. Mr. Cheng is a fellow member of the Association of Chartered Certified Accountants and an associate member of the Hong Kong Institute of Certified Public Accountants. Mr. Cheng is currently a Certified Public Accountant ("CPA") in Hong Kong and practices as CPA in his own name.

Mr. Pak Wai Tun, Wallace

Mr. Pak Wai Tun, Wallace, aged 66, is an independent non-executive director and a member of the audit committee and the remuneration committee of the Company. He has 20 years of working experience in the computer field in systems development and information technology operations. Mr. Pak also has 10 years of working experience in marketing and sales of plastics and chemicals in Great China Region of Dow Chemical Company. He is currently doing consulting work for PMMS Consultants in training and organization.

Directors and Senior Management

Senior Management

Mr. Kwan Kam Ming

Mr. Kwan Kam Ming, aged 54, joined the Group in 1993 and is a senior accounting manager and company secretary of the Company. He is primarily responsible for overseeing the Group's accounting and company secretarial matters. Mr. Kwan has over 21 years' experience in accounting, financial management and company secretarial matters. He holds a bachelor degree in social sciences from the University of Hong Kong and is a fellow member of the Association of Chartered Certified Accountants and a fellow member of the Hong Kong Institute of Certified Public Accountants.

Mr. Tam Shu Pui

Mr. Tam Shu Pui, aged 72, joined the Group in 1977, is a senior technical manager of the Group. He is primarily responsible for technical related aspects of production and fit-out projects. He has over 55 years' experience in wooden furniture production, fit-out project works and technical training.

Mr. Chiu Chi Ming

Mr. Chiu Chi Ming, aged 46, joined the Group in 1998 and is a senior manager in information technology of the Group. He is primarily responsible for overseeing the information technology operations of the Group including system design and analysis, programming and system management. Mr. Chiu holds a bachelor degree in computer science from the University of Saskatchewan, Canada and has over 16 years' experience in system management, analysis and programming.

The directors submit herewith their annual report together with the audited consolidated financial statements for the year ended 31 March 2009.

Principal Activities

The principal activity of the Company is investment holding. The principal activities and other particulars of the subsidiaries and an associate are set out in notes 37 and 19 to the consolidated financial statements respectively.

The analysis of the principal activities and geographical locations of the operations of the Company and its subsidiaries during the financial year are set out in note 8 to the consolidated financial statements.

Results and Appropriations

The results of the Group for the year ended 31 March 2009 are set out in the consolidated income statement on page 30.

An interim dividend of HK3.5 cents per share was paid to shareholders during the year. The directors do not recommend the payment of a final dividend.

Major Customers and Suppliers

Sales and purchases attributable to the Group's five largest customers and suppliers accounted for less than 30% of the total sales and purchases for the year.

Property, Plant and Equipment

Details of movements during the year in the property, plant and equipment of the Group are set out in note 17 to the consolidated financial statements.

Share Capital

Details of movements during the year in the Company's share capital are set out in note 29 to the consolidated financial statements.

Distributable Reserves of the Company

The Company's reserves available for distribution to shareholders as at 31 March 2009 were as follows:

| | HK\$7000 |
|--------------------------------------|----------------|
| Contributed surplus Retained profits | 145,867 472 |
| <u>'</u> | 146,339 |

Under the Companies Act 1981 of Bermuda (as amended), the contributed surplus account of the Company is available for distribution. However, the Company cannot declare or pay a dividend, or make a distribution out of contributed surplus if:

- (a) it is, or would after the payment be, unable to pay its liabilities as they become due; or
- (b) the realisable value of its assets would thereby be less than the aggregate of its liabilities and its issued share capital and share premium accounts.

Directors

The directors of the Company during the financial year and up to the date of this report were:

Executive directors:

Mr. Tsang Chi Hung

Mr. Liu Hoo Kuen

Mr. Richard Warren Herbst

Ms. Kwan Yau Choi

Ms. Fung Sau Mui

Mr. Tai Wing Wah

Mr. Wong Kam Hong

Independent non-executive directors:

Mr. Chu Kwok Man

Mr. Cheng Woon Kam

Mr. Pak Wai Tun, Wallace

In accordance with Bye-Law 87, Mr. Richard Warren Herbst, Mr. Chu Kwok Man, Mr. Tsang Chi Hung and Mr. Liu Hoo Kuen retire from the board by rotation and, being eligible, offer themselves for re-election.

Directors' Service Contracts

Each of the executive directors, Mr. Tsang Chi Hung, Mr. Liu Hoo Kuen, Ms. Kwan Yau Choi, Ms. Fung Sau Mui, Mr. Tai Wing Wah, has entered into a service contract with the Company for an initial term of 3 years commencing from 1 February 2000. No new service contracts were signed upon expiration on 31 January 2003 and each service contract will continue thereafter unless terminated by either party thereto giving to the other at least three months' notice in writing. Two executive directors, Mr. Richard Warren Herbst, and Mr. Wong Kam Hong have entered into service contracts with the Company for an initial term of 3 years commencing on 1 April 2005 and 1 April 2006 respectively. No new service contracts were signed upon expiration on 31 March 2008 and 31 March 2009 respectively and each service contract will continue thereafter unless terminated by either party thereto giving to the other at least 3 months' notice in writing.

For the three independent non-executive directors, Mr. Chu Kwok Man, Mr. Cheng Woon Kam and Mr. Pak Wai Tun, Wallace have entered into service contracts with the Company for a term of 2 years commencing on 1 February 2008, 1 September 2008 and 1 September 2007 respectively.

No director being proposed for re-election at the forthcoming annual general meeting has an unexpired service contract which is not determinable by the Company or any of its subsidiaries within one year without payment of compensation, other than normal statutory obligations.

Directors' Interests in Shares and Underlying Shares

As at 31 March 2009, the interests of the directors and of their associates in the issued share capital and underlying shares of the Company and its associated corporations, as recorded in the register kept by the Company pursuant to Section 352 of the Securities and Futures Ordinance, or as otherwise notified to the Company and The Stock Exchange of Hong Kong Limited pursuant to the Model Code of Securities Transactions by Directors of Listed Companies were as follows:

Long position

(a) Interests in the Company's shares

| | Nu | umber of share | s of HK\$0.10 ead | ch | the issued |
|---------------------------|-----------|----------------|-------------------------|-------------|--------------------|
| | Personal | Family | Corporate | : | share capital of |
| Name of director | interests | interests | interests | Total | the Company |
| Mr. Toong Chi Hung | 0 000 007 | | 110 511 670 | 100 400 407 | 61 000/ |
| Mr. Tsang Chi Hung | 9,920,827 | _ | 112,511,670 (note 1) | 122,432,497 | 61.22% (note 1) |
| Ms. Kwan Yau Choi | 9,920,827 | _ | 112,511,670 | 122,432,497 | 61.22% |
| | | | (note 1) | | (note 1) |
| Mr. Liu Hoo Kuen | 8,707,481 | _ | 112,511,670 | 121,219,151 | 60.61% |
| | | | (note 2) | | (note 2) |
| Mr. Richard Warren Herbst | 589,995 | _ | _ | 589,995 | 0.29% |
| Ms. Fung Sau Mui | 750,000 | _ | _ | 750,000 | 0.38% |
| Mr. Tai Wing Wah | 750,000 | _ | _ | 750,000 | 0.38% |
| Mr. Wong Kam Hong | 589,995 | _ | _ | 589,995 | 0.29% |

Davaantaga of

Notes:

- 1. Mr. Tsang Chi Hung and his wife Ms. Kwan Yau Choi own 348 shares and 347 shares of US\$1 each respectively of Peasedow Enterprises Limited, representing 35% each of the issued share capital of that company, which in turn owns 112,511,670 shares of the Company. Mr. Tsang Chi Hung, Ms. Kwan Yau Choi and Mr. Liu Hoo Kuen in their names and through Peasedow Enterprises Limited own 141,060,805 shares of the Company in aggregate, representing 70.53% of the issued share capital of the Company.
- 2. Mr. Liu Hoo Kuen own 305 shares of US\$1 each of Peasedow Enterprises Limited, representing 30% of the issued share capital of that company, which in turn owns 112,511,670 shares of the Company. Mr. Tsang Chi Hung, Ms. Kwan Yau Choi and Mr. Liu Hoo Kuen in their names and through Peasedow Enterprises Limited own 141,060,805 shares of the Company in aggregate, representing 70.53% of the issued share capital of the Company.

Non-voting

Directors' Interests in Shares and Underlying Shares (continued)

Long position (continued)

(b) Personal interests in shares of Decca (Mgt) Limited ("DML"), a subsidiary of the Company

| | Non-voting |
|--------------------|-----------------|
| | deferred shares |
| Name of director | of HK\$100 each |
| Mr. Tsang Chi Hung | 48,650 |
| Mr. Liu Hoo Kuen | 42,700 |
| Ms. Kwan Yau Choi | 48,650 |

Notes:

- 1. As at 31 March 2009, the issued and fully paid share capital in DML comprised of 145,600 non-voting deferred shares and 10 ordinary shares of HK\$100 each.
- 2. The rights and restrictions attached to the ordinary and non-voting deferred shares of HK\$100 each in DML are as follows:
 - (a) The profits which DML may determine to distribute in respect of any financial year shall be distributed as regards the first HK\$1 trillion thereof of among the holders of ordinary shares of DML according to the amounts paid up on the ordinary shares of DML held by them respectively and one half of the balance of such profits shall be distributed among the holders of the non-voting deferred shares of DML and the other half among the holders of ordinary shares of DML according to the amounts paid up on the shares held by them respectively.
 - (b) On a return of assets on winding up, the assets of DML to be returned shall be distributed as regards the first HK\$5 billion thereof among the holders of ordinary shares of DML in proportion to the nominal amounts of ordinary shares of DML held by them respectively and one half of the balance of such assets shall belong to and be distributed among the holders of the non-voting deferred shares of DML and the other half among the holders of ordinary shares of DML in proportion to the nominal amounts of the shares held by them respectively.
 - (c) Every holder of ordinary shares of DML shall have one vote for every fully paid up ordinary share of DML held by him but the non-voting deferred shares of DML shall not entitle the holders thereof to vote at any general meeting of DML.

Save for disclosed above, none of the directors nor their associates held office at 31 March 2009 had any interests or short positions in any shares, underlying shares or debentures of the Company or any of its associated corporations as at that date.

Share Option Scheme

The Company had adopted a share option scheme but the share options granted expired on 31 August 2007. During the year, the Company did not adopt any new share option scheme.

Arrangements to Purchase Shares or Debentures

Save for disclosed above in "Directors' interests in shares and underlying shares", at no time during the year was the Company, its holding company or any of its subsidiaries a party to any arrangements to enable the directors of the Company to acquire benefits by means of the acquisition of shares in, or debentures of, the Company or any other body corporate.

Substantial Shareholders

As at 31 March 2009, the register of substantial shareholders maintained by the Company pursuant to Section 336 of the Securities and Futures Ordinance shows that the following shareholders had notified the Company of relevant interests and short positions in the issued share capital of the Company:

Long positions in ordinary shares of the Company

Ordinary shares of HK\$0.10 each of the Company

| Name of | | Number of ordinary | Percentage of the issued |
|---|------------------|-----------------------|--------------------------|
| substantial shareholder | Capacity | shares | share capital |
| Peasedow Enterprises Limited | Beneficial owner | 112,511,670 | 56.26% |
| The Anglo Chinese Investment Company, Limited | Beneficial owner | 11,492,000 | 5.75% |

Other than as disclosed above and those holding more than 5% interest in the Company as set out on page 22, the Company has not been notified of any other relevant interests or short positions in the issued share capital of the Company as at 31 March 2009.

Connected Transactions

The Group entered into tenancy agreements (the "Agreements") with Golden Life Investment Limited ("Golden Life") on 30 November 2005 and 30 November 2008. The transactions pursuant to the Agreements constituted connected transactions under the Rules Governing the Listing of Securities on The Stock Exchange of Hong Kong Limited (the "Listing Rules") as Mr. Tsang Chi Hung, Mr. Liu Hoo Kuen, Ms. Kwan Yau Choi and Ms. Fung Sau Mui, directors of the Company, are also directors of Golden Life; and Mr. Tsang Chi Hung, Mr. Liu Hoo Kuen and Ms. Kwan Yau Choi are also shareholders of Golden Life.

Pursuant to the Agreements dated 30 November 2005, the Company leases (1) workshop nos. 1-8, 15-21 on the 2nd floor, together with the rear portion of the flat roof on the 3rd floor and 7 car parking spaces on the ground floor of Decca Industrial Centre, 12 Kut Shing Street, Chai Wan, Hong Kong with an aggregate gross floor area of about 15,958 square feet (excluding the car park and flat roof areas) ("Premises 1") as its head office, showroom and warehouse at a monthly rental of HK\$155,704 and monthly building management fee of HK\$21,032; and (2) remaining portion of lot nos. 511 and 512 in Demarcation District No. 109, Kam Tin, Yuen Long, New Territories with an aggregate site area of about 24,237 square feet ("Premises 2") for warehousing at a monthly rental of HK\$20,000 for a period of 3 years from 1 December 2005 to 30 November 2008.

Pursuant to the Agreements dated 30 November 2008, the Company leases Premises 1 as its head office, showroom and warehouse at a monthly rental of HK\$169,722 and monthly building management fee of HK\$21,032; and Premises 2 for warehousing at a monthly rental of HK\$25,000 for a period of 3 years from 1 December 2008 to 30 November 2011.

During the year, the Group paid rental and building management fees of approximately HK\$2,437,000 to Golden Life pursuant to the Agreements.

The independent non-executive directors have reviewed the transactions pursuant to the Agreements and confirm that these transactions have been entered into:

- (i) by the Group in the usual and ordinary course of business;
- (ii) on normal commercial terms or on terms that are fair and reasonable so far as the independent shareholders of the Company are concerned; and
- (iii) in accordance with the terms of the Agreements.

Directors' Interests in Contracts of Significance

Save for disclosed above in "Connected transactions", no contracts of significance to which the Company, its holding company or any of its subsidiaries was a party and in which a director of the Company had a material interest, whether directly or indirectly, subsisted at the end of the year or at any time during the year.

Purchase, Sale or Redemption of the Company's Shares

During the year ended 31 March 2009, neither the Company nor any of its subsidiaries has purchased, sold or redeemed any of the Company's shares.

Corporate Governance

Save for disclosed in the Corporate Governance Report, the Company has complied throughout the year ended 31 March 2009 with the Code on Corporate Governance Practice as set out in Appendix 14 of the Rules Governing the Listing of Securities on The Stock Exchange of Hong Kong Limited except for the following:

Code Provision A.2.1 stipulates that the roles of chairman and chief executive officer should be separate and should not be performed by the same individual.

The roles of chairman and managing director of the Company have been performed by Mr. Tsang Chi Hung. The Board considered that the non-segregation would not result in considerable concentration of power in one person and has the advantage of a strong and consistent leadership which is conducive to making and implementing decisions quickly and consistently.

Emoluments Policy

The emoluments policy of senior management of the Group is set up by the Remuneration Committee on the basis of their merit, qualifications and competence.

The emoluments of the directors of the Company are decided by the Remuneration Committee, having regard to the Company's operating results, individual performance and comparable market statistics.

The Company had adopted a share option scheme as an incentive to directors and eligible employees. Details of the scheme are set out in "share option scheme" disclosed above.

Independent Non-executive Directors

The Company has received, from each of the independent non-executive directors, an annual confirmation of his independence pursuant to Rule 3.13 of the Listing Rules. The Company considers all of the independent non-executive directors are independent.

Pre-emptive Rights

There are no provisions for pre-emptive rights under the Company's Bye-Laws, or the laws of Bermuda, which would oblige the Company to offer new shares on a pro-rata basis to existing shareholders.

Donations

During the year, the Group made donations amounting to approximately HK\$315,000.

Sufficiency of Public Float

The Company has maintained a sufficient public float throughout the year ended 31 March 2009.

Auditor

A resolution will be submitted to the annual general meeting to re-appoint Messrs. Deloitte Touche Tohmatsu as auditor of the Company.

On behalf of the Board

Tsang Chi Hung

Chairman

Hong Kong, 13 July 2009

Independent Auditor's Report

Deloitte. 德勤

TO THE MEMBERS OF DECCA HOLDINGS LIMITED

達藝控股有限公司

(incorporated in Bermuda with limited liability)

We have audited the consolidated financial statements of Decca Holdings Limited (the "Company") and its subsidiaries (collectively referred to as the "Group") set out on pages 30 to 80, which comprise the consolidated balance sheet as at 31 March 2009, and the consolidated income statement, the consolidated statement of changes in equity and the consolidated cash flow statement for the year then ended, and a summary of significant accounting policies and other explanatory notes.

Directors' responsibility for the consolidated financial statements

The directors of the Company are responsible for the preparation and the true and fair presentation of these consolidated financial statements in accordance with Hong Kong Financial Reporting Standards issued by the Hong Kong Institute of Certified Public Accountants and the disclosure requirements of the Hong Kong Companies Ordinance. This responsibility includes designing, implementing and maintaining internal control relevant to the preparation and the true and fair presentation of the consolidated financial statements that are free from material misstatement, whether due to fraud or error; selecting and applying appropriate accounting policies; and making accounting estimates that are reasonable in the circumstances.

Auditor's responsibility

Our responsibility is to express an opinion on these consolidated financial statements based on our audit and to report our opinion solely to you, as a body, in accordance with section 90 of the Bermuda Companies Act and for no other purpose. We do not assume responsibility towards or accept liability to any other person for the contents of this report. We conducted our audit in accordance with Hong Kong Standards on Auditing issued by the Hong Kong Institute of Certified Public Accountants. Those standards require that we comply with ethical requirements and plan and perform the audit to obtain reasonable assurance as to whether the consolidated financial statements are free from material misstatement.

Independent Auditor's Report

Auditor's responsibility (continued)

An audit involves performing procedures to obtain audit evidence about the amounts and disclosures in the consolidated financial statements. The procedures selected depend on the auditor's judgment, including the assessment of the risks of material misstatement of the consolidated financial statements, whether due to fraud or error. In making those risk assessments, the auditor considers internal control relevant to the entity's preparation and true and fair presentation of the consolidated financial statements in order to design audit procedures that are appropriate in the circumstances, but not for the purpose of expressing an opinion on the effectiveness of the entity's internal control. An audit also includes evaluating the appropriateness of accounting policies used and the reasonableness of accounting estimates made by the directors, as well as evaluating the overall presentation of the consolidated financial statements.

We believe that the audit evidence we have obtained is sufficient and appropriate to provide a basis for our audit opinion.

Opinion

In our opinion, the consolidated financial statements give a true and fair view of the state of affairs of the Group as at 31 March 2009 and of the Group's profit and cash flows for the year then ended in accordance with Hong Kong Financial Reporting Standards and have been properly prepared in accordance with the disclosure requirements of the Hong Kong Companies Ordinance.

Deloitte Touche Tohmatsu

Certified Public Accountants
Hong Kong

13 July 2009

Consolidated Income Statement

| | NOTES | 2009 HK\$'000 | 2008 HK\$'000 |
|---|-------|------------------|------------------|
| Revenue | 7 | 927,177 | 813,726 |
| Cost of sales | | (617,100) | (516,135) |
| Gross profit | | 310,077 | 297,591 |
| Other income | 9 | 3,838 | 4,479 |
| Selling and distribution costs | | (76,944) | (66,586) |
| Administrative expenses | | (159,386) | (143,962) |
| Allowance/write-back of bad and doubtful debts, net | | (21,186) | (2,645) |
| Share of result of an associate | | (340) | 723 |
| Finance costs | 10 | (7,746) | (6,691) |
| Profit before taxation | | 48,313 | 82,909 |
| Income tax expense | 13 | (8,945) | (18,801) |
| Profit for the year | 14 | 39,368 | 64,108 |
| Attributable to: | | | |
| Equity holders of the Company | | 39,724 | 64,388 |
| Minority interests | | (356) | (280) |
| | | 39,368 | 64,108 |
| Dividends paid | 15 | 21,400 | 21,000 |
| Earnings per share | 16 | | |
| Basic | | HK19.86 cents | HK32.19 cents |
| Diluted | | N/A | HK31.97 cents |

| | | 2009 | 2008 |
|--|-------|----------|----------|
| | NOTES | HK\$'000 | HK\$'000 |
| Non-current assets | | | |
| Property, plant and equipment | 17 | 337,585 | 301,955 |
| Prepaid lease payments | 18 | 7,806 | 7,559 |
| Investment in an associate | 19 | 11,313 | 6,219 |
| Amount due from an associate | 22 | _ | 5,000 |
| Deferred taxation | 28 | 7,721 | _ |
| Deposits paid for acquisition of property, | | , | |
| plant and equipment | | 2,463 | 4,110 |
| | | 366,888 | 324,843 |
| | | , | |
| Current assets | 0.0 | | 450 446 |
| Inventories | 20 | 165,541 | 156,110 |
| Accrued revenue | | 22,084 | 21,799 |
| Trade receivables | 21 | 125,453 | 149,317 |
| Other deposits and prepayments | | 19,269 | 34,306 |
| Amount due from an associate | 22 | 352 | 375 |
| Prepaid lease payments | 18 | 404 | 387 |
| Tax recoverable | | 4,834 | 3,853 |
| Bank balances and cash | 22 | 42,735 | 64,514 |
| | | 380,672 | 430,661 |
| Current liabilities | | | |
| Deferred revenue | | 3,073 | 6,273 |
| Trade payables | 23 | 67,177 | 101,451 |
| Receipts in advance | 24 | 40,092 | 79,738 |
| Other payables and accruals | | 47,491 | 36,470 |
| Provision for warranty | 25 | 9,942 | 12,022 |
| Obligations under finance leases — due within one year | 26 | 394 | 742 |
| Taxation | | 20,259 | 12,190 |
| Borrowings | 27 | 107,234 | 81,738 |
| Bank overdrafts | 27 | 2,961 | 15,139 |
| | | 298,623 | 345,763 |
| Net current assets | | 82,049 | 84,898 |
| Total assets less current liabilities | | 448,937 | 409,741 |

| | | 2009 | 2008 |
|---|-------|----------|----------|
| | NOTES | HK\$'000 | HK\$'000 |
| Non-current liabilities | | | |
| Obligations under finance leases — due after one year | 26 | _ | 394 |
| Borrowings | 27 | 61,179 | 46,677 |
| Deferred taxation | 28 | _ | 104 |
| | | 61,179 | 47,175 |
| | | 387,758 | 362,566 |
| Capital and reserves | | | |
| Share capital | 29 | 20,000 | 20,000 |
| Reserves | | 367,758 | 339,846 |
| Equity attributable to equity holders of the Company | | 387,758 | 359,846 |
| Minority interests | | | 2,720 |
| | | 387,758 | 362,566 |

The consolidated financial statements on pages 30 to 80 were approved and authorised for issue by the Board of Directors on 13 July 2009 and are signed on its behalf by:

Tsang Chi Hung
CHAIRMAN

Liu Hoo Kuen
VICE CHAIRMAN

Consolidated Statement Of Changes in Equity

| | Share capital HK\$'000 | Share premium HK\$'000 | Contributed surplus HK\$'000 | Capital reserve HK\$'000 | Translation reserve HK\$'000 | Retained profits HK\$'000 | Total HK\$'000 | Minority interests HK\$'000 | Total equity HK\$'000 |
|---|------------------------------|------------------------------|------------------------------------|--------------------------------|------------------------------------|---------------------------------|--------------------------|-----------------------------------|-----------------------------|
| At 1 April 2007 | 20,000 | 47,640 | 18,865 | 8,662 | 8,126 | 193,230 | 296,523 | _ | 296,523 |
| Exchange difference arising on translation of foreign operation and to presentation | | · · · | | · · | · · · | , | · · · | | · |
| currency Share of changes in equity | _ | - | - | _ | 18,891 | - | 18,891 | - | 18,891 |
| of an associate | _ | _ | _ | _ | 1,044 | _ | 1,044 | _ | 1,044 |
| Net income recognised directly in equity | _ | _ | _ | _ | 19,935 | _ | 19,935 | _ | 19,935 |
| Profit for the year | _ | _ | _ | _ | _ | 64,388 | 64,388 | (280) | 64,108 |
| Total recognised income | | | | | | | | | |
| for the year Capital contribution | - | - | _ | - | 19,935 | 64,388 | 84,323 | (280) | 84,043 |
| from minority shareholders | _ | _ | _ | _ | _ | - | _ | 3,000 | 3,000 |
| Final dividend paid Interim dividend paid | - | - | _ | _ | - | (16,000) (5,000) | (16,000) (5,000) | - - | (16,000) (5,000) |
| Theorem arraona para | | | | | | (0,000) | (0,000) | | (0,000) |
| At 31 March 2008 Exchange difference arising | 20,000 | 47,640 | 18,865 | 8,662 | 28,061 | 236,618 | 359,846 | 2,720 | 362,566 |
| on translation of foreign operation | | | | | | | | | |
| and to presentation currency | _ | _ | - | _ | 9,154 | - | 9,154 | _ | 9,154 |
| Share of changes in equity of an associate | _ | _ | _ | _ | 434 | _ | 434 | _ | 434 |
| Net income recognised directly in equity | _ | | | _ | 9,588 | _ | 9,588 | _ | 9,588 |
| Profit for the year | _ | _ | - | - | - | 39,724 | 39,724 | (356) | 39,368 |
| Total recognised income | | | | | | | | | |
| for the year Acquisition of additional interest | _ | _ | _ | _ | 9,588 | 39,724 | 49,312 | (356) | 48,956 |
| in a subsidiary | _ | - | _ | - | _ | _ | _ | (2,364) | (2,364) |
| Final dividend paid Interim dividend paid | _ | _ | _ | _ | _ | (14,400) (7,000) | (14,400) (7,000) | _ | (14,400) (7,000) |
| At 31 March 2009 | 20,000 | 47,640 | 18,865 | 8,662 | 37,649 | 254,942 | 387,758 | _ | 387,758 |

The contributed surplus represents the difference between the nominal value of the shares of the subsidiaries and the nominal amount of the Company's shares issued for the acquisition at the time of the reorganisation.

The capital reserve represents the statutory reserve required by The People's Republic of China (the "PRC") government for the Company's PRC subsidiaries.

Consolidated Cash Flow Statement

| | 2009 | 2008 |
|--|----------|----------|
| NOTE | HK\$'000 | HK\$'000 |
| OPERATING ACTIVITIES | | |
| Profit before taxation | 48,313 | 82,909 |
| Adjustments for: | , | , |
| Interest income | (254) | (535) |
| Interest expense | 7,746 | 6,691 |
| Depreciation | 39,551 | 30,982 |
| Amortisation of prepaid lease payments | 404 | 386 |
| Share of result of an associate | 340 | (723) |
| Allowance/write back of bad and doubtful debts, net | 21,186 | 2,645 |
| Allowance for slow moving inventories | 3,820 | 1,089 |
| Loss (gain) on disposals of property, | • | , |
| plant and equipment | 935 | (386) |
| Discount on acquisition of additional interest | | , |
| in a subsidiary | (614) | _ |
| Provision for warranty recognised | 11,152 | 13,491 |
| Operating cash flows before movements in working capital | 132,579 | 136,549 |
| Increase in inventories | (11,238) | (45,213) |
| Increase in accrued revenue | (285) | (11,191) |
| Decrease (increase) in trade receivables | 3,028 | (37,935) |
| Decrease (increase) in other deposits and prepayments | 15,576 | (13,830) |
| (Decrease) increase in deferred revenue | (3,200) | 1,260 |
| (Decrease) increase in trade payables | (36,218) | 50,759 |
| (Decrease) increase in receipts in advance | (39,646) | 46,843 |
| Increase in other payables and accruals | 10,452 | 7,813 |
| Utilisation of provision for warranty | (13,232) | (10,086) |
| Net cash from operations | 57,816 | 124,969 |
| Hong Kong Profits Tax paid | (4,478) | (15,930) |
| Overseas Profits Tax paid | (5,538) | (9,547) |
| NET CASH FROM OPERATING ACTIVITIES | 47,800 | 99,492 |

Consolidated Cash Flow Statement

| | NOTE | 2009 HK\$'000 | 2008 HK\$'000 |
|---|--------|------------------|------------------|
| | | · | · |
| INVESTING ACTIVITIES | | | |
| Purchase of property, plant and equipment | | (68,671) | (166,894 |
| Prepaid lease payments paid | | (460) | (5,263 |
| Deposits paid for acquisition of property, | | | |
| plant and equipment | | (2,463) | (4,110 |
| Interest received | | 254 | 535 |
| Proceeds from disposals of property, | | | |
| plant and equipment | | 2,395 | 487 |
| Repayment from an associate | | 23 | 93 |
| Purchase of additional interest in a subsidiary | 30 | (1,750) | _ |
| NET CASH USED IN INVESTING ACTIVITIES | | (70,672) | (175,152) |
| FINANCING ACTIVITIES | | | |
| Repayment of borrowings | | (80,864) | (23,080 |
| Dividends paid | | (21,400) | (21,000 |
| Interest on borrowings | | (7,724) | (6,654 |
| Repayment of finance leases | | (742) | (1,963 |
| Interest on obligations under finance leases | | (22) | (37 |
| New borrowings raised | | 120,862 | 99,730 |
| Contribution by minority shareholders | | - | 3,000 |
| NET CASH FROM FINANCING ACTIVITIES | | 10,110 | 49,996 |
| NET DECREASE IN CASH AND CASH EQUIVALEN | re | (12,762) | (25,664) |
| HET DEGREAGE IN GAGII AND GAGII EQUIVALEN | 10 | (12,102) | (20,004) |
| CASH AND CASH EQUIVALENTS AT 1 APRIL | | 49,375 | 67,691 |
| EFFECT OF FOREIGN EXCHANGE RATE CHANGES | S, NET | 3,161 | 7,348 |
| CASH AND CASH EQUIVALENTS AT 31 MARCH | | 39,774 | 49,375 |
| ANALYSIS OF THE BALANCES OF CASH | | | |
| AND CASH EQUIVALENTS | | | |
| Bank balances and cash | | 42,735 | 64,514 |
| Bank overdrafts | | (2,961) | (15,139) |
| | | , , , | , |
| | | 39,774 | 49,375 |
| | | | |

1. General

The Company is incorporated in Bermuda as an exempted limited liability and its shares are listed on The Stock Exchange of Hong Kong Limited. Its immediate and ultimate holding company is Peasedow Enterprises Limited, incorporated in the British Virgin Islands. The address of the registered office and principal place of business of the Company are disclosed in the "Corporate Information" to the annual report.

The functional currency of the Company is Renminbi ("RMB"), the currency of the primary economic environment in which the Company operates. The presentation currency of the consolidated financial statements is Hong Kong dollars ("HK\$"). For the convenience of the financial statement users, the results and financial position of the Group are presented in HK\$ as the Company's shares are listed on The Stock Exchange of Hong Kong Limited (the "Stock Exchange").

The principal activities of the Group are manufacturing and trading of furniture and decoration materials, and interior decoration works.

2. Application Of New And Revised Hong Kong Financial Reporting Standards ("HKFRSs")

In the current year, the Group has applied the following amendments and interpretations ("New HKFRSs") issued by the Hong Kong Institute of Certified Public Accountants ("HKICPA") which are or have become effective.

HKAS 39 & HKFRS 7

(Amendments)

HK(IFRIC) — INT 12

Service concession arrangements

HK(IFRIC) — INT 14

HKAS 19 — The limit on a defined benefit asset,

minimum funding requirements and their interaction

The adoption of the New HKFRSs had no material effect on how the results and financial position for the current or prior accounting periods have been prepared and presented. Accordingly, no prior period adjustment has been required.

2. Application Of New And Revised Hong Kong Financial Reporting Standards ("HKFRSs") (continued)

The Group has not early applied the following new and revised standards, amendments or interpretations that have been issued but are not yet effective.

HKFRSs (Amendments) Improvements to HKFRSs ¹

HKFRSs (Amendments) Improvements to HKFRSs 2009 ²
HKAS 1 (Revised) Presentation of financial statements ³

HKAS 23 (Revised) Borrowing costs ³

HKAS 27 (Revised) Consolidated and separate financial statements ⁴

HKAS 32 & 1 (Amendments) Puttable financial instruments and obligations arising on liquidation ³

HKAS 39 (Amendment) Eligible hedged items ⁴

HKFRS 1 & HKAS 27 Cost of an investment in a subsidiary, jointly controlled entity

(Amendments) or associate ³

HKFRS 2 (Amendment) Vesting conditions and cancellations ³

HKFRS 3 (Revised) Business combinations ⁴

HKFRS 7 (Amendments) Improving disclosure about financial instruments ³

HKFRS 8 Operating segments ³ HK(IFRIC) — INT 9 Embedded Derivatives ⁵

& HKAS 39 (Amendments)

HK(IFRIC) — INT 13 Customer loyalty programmes ⁶

 $\begin{array}{ll} \text{HK(IFRIC)} - \text{INT 15} & \text{Agreements for the construction of real estate 3} \\ \text{HK(IFRIC)} - \text{INT 16} & \text{Hedges of a net investment in a foreign operation 7} \\ \end{array}$

HK(IFRIC) — INT 17 Distribution of non-cash assets to owners ⁴

HK(IFRIC) — INT 18 Transfer of assets from customers ⁸

- Effective for accounting periods beginning on or after 1 January 2009 except the amendments to HKFRS 5, effective for accounting periods beginning on or after 1 July 2009.
- ² Effective for accounting periods beginning on or after 1 January 2009, 1 July 2009 and 1 January 2010, as appropriate.
- Effective for accounting periods beginning on or after 1 January 2009.
- Effective for accounting periods beginning on or after 1 July 2009.
- Effective for accounting periods ending on or after 30 June 2009
- ⁶ Effective for accounting periods beginning on or after 1 July 2008.
- ⁷ Effective for accounting periods beginning on or after 1 October 2008.
- Effective for transfer on or after 1 July 2009.

The adoption of HKFRS 3 (Revised) may affect the Group's accounting for business combination for which the acquisition date is on or after the beginning of the first annual reporting period beginning on or after 1 April 2010. HKAS 27 (Revised) will affect the Group's accounting treatment for changes in a parent's ownership interest in a subsidiary. The directors of the Company anticipate that the application of the other new and revised standards, amendments or interpretations will have no material impact on the results and the financial position of the Group.

3. Significant Accounting Policies

The consolidated financial statements have been prepared on the historical cost basis and in accordance with Hong Kong Financial Reporting Standards issued by the HKICPA. In addition, the consolidated financial statements include applicable disclosures required by the Rules Governing the Listing of Securities on the Stock Exchange and by the Hong Kong Companies Ordinance.

Basis of consolidation

The consolidated financial statements incorporate the financial statements of the Company and entities controlled by the Company (its subsidiaries). Control is achieved where the Company has the power to govern the financial and operating policies of an entity so as to obtain benefit from its activities.

The results of subsidiaries acquired or disposed of during the year are included in the consolidated income statement from the effective date of acquisition or up to the effective date of disposal, as appropriate.

Where necessary, adjustments are made to the financial statements of subsidiaries to bring their accounting policies into line with those used by other members of the Group.

All intra-group transactions, balances, income and expenses are eliminated on consolidation.

Minority interests in the net assets of consolidated subsidiaries are presented separately from the Group's equity therein. Minority interests in the net assets consist of the amount of those interests at the date of the original business combination and the minority's share of changes in equity since the date of the combination. Losses applicable to the minority in excess of the minority's interest in the subsidiary's equity are allocated against the interests of the Group except to the extent that the minority has a binding obligation and is able to make an additional investment to cover the losses.

Acquisition of additional interest in a subsidiary

Acquisition of an additional interest in a subsidiary is calculated as the difference between the consideration paid for the additional interest and the net book value of the net assets of the subsidiary attributable to the additional interest acquired. Any excess of the net book values of the net assets of the subsidiary attributable to the additional interest acquired over consideration paid is recognised in profit or loss as discount on acquisition.

3. Significant Accounting Policies (continued)

Investment in an associate

An associate is an entity over which the investor has significant influence and that is neither a subsidiary nor an interest in a joint venture.

The results and assets and liabilities of associates are incorporated in these consolidated financial statements using the equity method of accounting. Under the equity method, investments in associates are carried in the consolidated balance sheet at cost as adjusted for post-acquisition changes in the Group's share of net assets of the associate, less any identified impairment loss. When the Group's share of losses of an associate equals or exceeds its interest in that associate (which includes any long-term interests that, in substance, form part of the Group's net investment in the associate), the Group discontinues recognising its share of further losses. An additional share of losses is provided for and a liability is recognised only to the extent that the Group has incurred legal or constructive obligations or made payments on behalf of that associate.

Where a group entity transacts with an associate of the Group, profits and losses are eliminated to the extent of the Group's interest in the relevant associate.

Revenue recognition

Revenue is measured at the fair value of the consideration received or receivable and represents amounts receivable for goods sold and services provided in the normal course of business, net of discounts and sales related tax.

Revenue from contract that includes both interior decoration services as well as sales of furniture is recognised based on the substance of each separately identifiable component. Revenue from sale of furniture is recognised when goods are delivered. Revenue from interior decoration services is recognised on the percentage of completion method by reference to the value of work certified during the year. Variations in contract work, claims and incentive payments are included to the extent that they have been agreed with the customers.

Revenue from sales of goods is recognised when goods are delivered and title has passed.

Interest income from a financial asset is accrued on a time basis, by reference to the principal outstanding and at the effective interest rate applicable, which is the rate that exactly discounts the estimated future cash receipts through the expected life of the financial asset to that asset's net carrying amount.

3. Significant Accounting Policies (continued)

Decoration contracts

When the revenue recognised exceeds progress billing based on milestones as set out in the services agreement, the costs incurred but not yet billed, plus recognised profit, is recognised and shown as accrued revenue in the consolidated balance sheet. For contracts where progress billings exceed revenue recognised, the amount is shown as deferred revenue.

Property, plant and equipment

Property, plant and equipment, including buildings held for use in production or supply of goods and services, or for administration purposes, other than construction in progress, are stated at cost less subsequent accumulated depreciation and accumulated impairment losses.

Depreciation is provided to write off the cost of items of property, plant and equipment, other than construction in progress, over their estimated useful lives and taking into account their estimated residual value, using the straight-line method.

Assets held under finance leases are depreciated over their expected useful lives on the same basis as owned assets.

An item of property, plant and equipment is derecognised upon disposal or when no future economic benefits are expected to arise from the continued use of the asset. Any gain or loss arising on derecognition of the asset (calculated as the difference between the net disposal proceeds and the carrying amount of the item) is included in the consolidated income statement in the year in which the item is derecognised.

Construction in progress represents property, plant and equipment in the course of construction for production or for its own use purposes. Construction in progress is carried at cost less any recognised impairment loss. Construction in progress is classified to the appropriate category of property, plant and equipment when completed and ready for intended use. Depreciation of these assets, on the same basis as other property assets, commences when the assets are ready for their intended use.

Leasehold land and buildings under development for future owner-occupied purpose

When the leasehold land and buildings are in the course of development for production or for administrative purposes, the leasehold land component is classified as a prepaid lease payment and amortised over a straight-line basis over the lease term. During the construction period, the amortisation charge provided for the leasehold land is included as part of cost of buildings under construction. Buildings under construction are carried at cost, less any identified impairment losses. Depreciation of buildings commences when they are available for use (i.e. when they are in the location and condition necessary for them to be capable of operating in the manner intended by management).

3. Significant Accounting Policies (continued)

Leasing

Leases are classified as finance leases whenever the terms of the lease transfer substantially all the risks and rewards of ownership to the lessee. All other leases are classified as operating leases.

The Group as lessee

Assets held under finance leases are recognised as assets of the Group at their fair value at the inception of the lease or, if lower, at the present value of the minimum lease payments. The corresponding liability to the lessor is included in the balance sheet as a finance lease obligation. Lease payments are apportioned between finance charges and reduction of the lease obligation so as to achieve a constant rate of interest on the remaining balance of the liability. Finance charges are charged directly to profit or loss.

Rentals payable under operating leases are charged to profit or loss on a straight-line basis over the term of the relevant lease. Benefits received and receivable as an incentive to enter into an operating lease are recognised as a reduction of rental expense over the lease term on a straight-line basis.

Leasehold land and building

The land and building elements of a lease of land and building are considered separately for the purpose of lease classification, unless the lease payments cannot be allocated reliably between the land and building elements, in which case, the entire lease is generally treated as a finance lease and accounted for as property, plant and equipment. To the extent the allocation of the lease payments can be made reliably, leasehold interests in land are accounted for as operating leases.

Borrowing cost

All borrowing costs are recognised as and included in finance costs in the consolidated income statement in the period in which they are incurred.

Foreign currencies

In preparing the financial statements of each individual group entity, transactions in currencies other than the functional currency of that entity (foreign currencies) are recorded in the respective functional currency (i.e. the currency of the primary economic environment in which the entity operates) at the rates of exchanges prevailing on the dates of the transactions. At each balance sheet date, monetary items denominated in foreign currencies are retranslated at the rates prevailing on the balance sheet date. Non-monetary items that are measured in terms of historical cost in a foreign currency are not retranslated.

3. Significant Accounting Policies (continued)

Foreign currencies (continued)

Exchange differences arising on the settlement of monetary items, and on the retranslation of monetary items, are recognised in profit or loss in the period in which they arise, except for exchange differences arising on a monetary item that forms part of the Group's net investment in a foreign operation, in which case, such exchange differences are recognised in equity in the consolidated financial statements.

For the purposes of presenting the consolidated financial statements, the assets and liabilities of the Group's operations are translated into the presentation currency of the Group (i.e. HK\$) at the rate of exchange prevailing at the balance sheet date, and their income and expenses are translated at the average exchange rates for the year, unless exchange rates fluctuate significantly during the year, in which case, the exchange rates prevailing at the dates of transactions are used. Exchange differences arising are recognised as a separate component of equity (the translation reserve). Such exchange differences are recognised in profit or loss in the year in which the foreign operation is disposed of.

Taxation

Income tax expense represents the sum of the tax currently payable and deferred tax.

The tax currently payable is based on taxable profit for the year. Taxable profit differs from profit as reported in the consolidated income statement because it excludes items of income or expense that are taxable or deductible in other years and it further excludes items of income and expenses that are never taxable or deductible. The Group's liability for current tax is calculated using tax rates that have been enacted or substantially enacted at the balance sheet date.

Deferred tax is recognised on differences between the carrying amount of assets and liabilities in the consolidated financial statements and the corresponding tax bases used in the computation of taxable profit, and is accounted for using the balance sheet liability method. Deferred tax liabilities are generally recognised for all taxable temporary differences and deferred tax assets are recognised to the extent that it is probable that taxable profits will be available against which deductible temporary differences can be utilised. Such assets and liabilities are not recognised if the temporary difference arises from goodwill or from the initial recognition (other than in a business combination) of other assets and liabilities in a transaction that affects neither the taxable profit nor the accounting profit.

Deferred tax liabilities are recognised for taxable temporary differences arising on investments in subsidiaries and associates, except where the Group is able to control the reversal of the temporary difference and it is probable that the temporary differences will not reverse in the foreseeable future.

3. Significant Accounting Policies (continued)

Taxation (continued)

The carrying amount of deferred tax asset is reviewed at each balance sheet date and reduced to the extent that it is no longer probable that sufficient taxable profit will be available to allow all or part of the asset to be recovered.

Deferred tax is calculated at the tax rates that are expected to apply in the period when the liability is settled or the asset is realised. Deferred tax is charged or credited to profit and loss, except when it relates to items charged or credited directly to equity, in which case the deferred tax is also dealt with in equity.

Inventories

Inventories are stated at the lower of cost and net realisable value. Cost comprises direct materials and, where applicable, direct labour costs and those overheads that have been incurred in bringing the inventories to their present location and condition. Cost is calculated using the weighted average cost method. Net realisable value represents the estimated selling price less all estimated costs to completion and costs to be incurred in marketing, selling and distribution.

Receipts in advance

Receipts in advance are amounts received from customers prior to delivery of goods and will be recognised as revenue upon delivery of goods.

Retirement benefits costs

Payments to Mandatory Provident Fund Scheme and state-managed retirement benefit scheme are charged as expenses when employees have rendered service entitling them to the contributions.

Financial instruments

Financial assets and financial liabilities are recognised on the balance sheet when a group entity becomes a party to the contractual provisions of the instruments. Financial assets and financial liabilities are initially measured at fair value. Transaction costs that are directly attributable to the acquisition or issue of financial assets and financial liabilities (other than financial assets and financial liabilities at fair value through profit or loss) are added to or deducted from the fair value of the financial assets or financial liabilities, as appropriate, on initial recognition.

3. Significant Accounting Policies (continued)

Financial instruments (continued)

Financial assets

The Group's financial assets are mainly loans and receivables. The accounting policies adopted are set out below.

Effective interest method

The effective interest method is a method of calculating the amortised cost of a financial asset and of allocating interest income over the relevant period. The effective interest rate is the rate that exactly discounts estimated future cash receipts (including all fees paid or received that form an integral part of the effective interest rate, transaction costs and other premiums or discounts) through the expected life of the financial asset, or, where appropriate, a shorter period.

Interest income is recognised on an effective interest basis for debt instruments.

Loans and receivables

Loans and receivables are non-derivative financial assets with fixed or determinable payments that are not quoted in an active market. At each balance sheet date subsequent to initial recognition, loans and receivables (including trade receivables, other deposits, amount due from an associate and bank balances and cash) are carried at amortised cost using the effective interest method, less any identified impairment losses (see accounting policy on impairment loss on financial assets below).

Impairment of loans and receivables

Loans and receivables are assessed for indicators of impairment at each balance sheet date. Loans and receivables are impaired where there is objective evidence that, as a result of one or more events that occurred after the initial recognition, the estimated future cash flows have been affected.

For all loans and receivables, objective evidence of impairment could include:

- significant financial difficulty of the issuer or counterparty; or
- default or delinquency in interest or principal payments; or
- it becoming probable that the borrower will enter bankruptcy or financial re-organisation.

3. Significant Accounting Policies (continued)

Financial instruments (continued)

Impairment of loans and receivables (continued)

An impairment loss is recognised in profit or loss when there is objective evidence that the asset is impaired, and is measured as the difference between the asset's carrying amount and the present value of the estimated future cash flows discounted at the original effective interest rate.

The carrying amount is reduced by the impairment loss directly with the exception of trade and other receivables and amount due from an associate, where the carrying amount is reduced through the use of an allowance account. Changes in the carrying amount of the allowance account are recognised in profit or loss. When trade receivables and amount due from an associate are considered uncollectible, it is written off against the allowance account. Subsequent recoveries of amounts previously written off are credited to profit or loss.

If, in a subsequent period, the amount of impairment loss decreases and the decrease can be related objectively to an event occurring after the impairment loss was recognised, the previously recognised impairment loss is reversed through profit or loss to the extent that the carrying amount of the asset at the date the impairment is reversed does not exceed what the amortised cost would have been had the impairment not been recognised.

Financial liabilities and equity

Financial liabilities and equity instruments issued by a group entity are classified according to the substance of the contractual arrangements entered into and the definitions of a financial liability and an equity instrument.

An equity instrument is any contract that evidences a residual interest in the assets of the Group after deducting all of its liabilities. The Group's financial liabilities are mainly other financial liabilities.

Effective interest method

The effective interest method is a method of calculating the amortised cost of a financial liability and of allocating interest expense over the relevant period. The effective interest rate is the rate that exactly discounts estimated future cash payments through the expected life of the financial liability, or, where appropriate, a shorter period.

Interest expense is recognised on an effective interest basis.

3. Significant Accounting Policies (continued)

Financial instruments (continued)

Financial liabilities and equity (continued)

Financial liabilities

Financial liabilities including trade payables, other payables, obligations under finance leases, bank overdrafts and borrowings are subsequently measured at amortised cost, using the effective interest method.

Equity instruments

Equity instruments issued by the Company are recorded at the proceeds received, net of direct issue costs.

Derecognition

Financial assets are derecognised when the rights to receive cash flows from the assets expire or, the financial assets are transferred and the Group has transferred substantially all the risks and rewards of ownership of the financial assets. On derecognition of a financial asset, the difference between the asset's carrying amount and the sum of the consideration received and receivable and the cumulative gain or loss that had been recognised directly in equity is recognised in profit or loss.

Financial liabilities are derecognised when the obligation specified in the relevant contract is discharged, cancelled or expires. The difference between the carrying amount of the financial liability derecognised and the consideration paid and payable is recognised in profit or loss.

Provisions

Provisions are recognised when the Group has a present obligation as a result of a past event, and it is probable that the Group will be required to settle that obligation. Provisions are measured at the directors' best estimate of the expenditure required to settle the obligation at the balance sheet date and are discounted to present value where the effect is material.

Share-based payment transactions

Share options granted to employees on or before 7 November 2002

The financial impact of share options granted before 7 November 2002 is not recorded in the consolidated financial statements until such time as the options are exercised, and no charge is recognised in the consolidated financial statements in respect of the value of options granted. Options which lapse or are cancelled prior to their exercise date are deleted from the register of outstanding options.

3. Significant Accounting Policies (continued)

Impairment losses on tangible assets

At each balance sheet date, the Group reviews the carrying amounts of its tangible assets to determine whether there is any indication that those assets have suffered an impairment loss. If the recoverable amount of an asset is estimated to be less than its carrying amount, the carrying amount of the asset is reduced to its recoverable amount. An impairment loss is recognised as an expense immediately.

Where an impairment loss subsequently reverses, the carrying amount of the asset is increased to the revised estimate of its recoverable amount, such that the increased carrying amount does not exceed the carrying amount that would have been determined had no impairment loss been recognised for the asset in prior years. A reversal of an impairment loss is recognised as income immediately.

4. Key Sources of Estimation Uncertainty

In the application of the Group's accounting policies, which are described in note 3, management has made the following estimations that have significant effect on the amounts recognised in the consolidated financial statements. The key assumptions concerning the future, and other key sources of estimation uncertainty at the balance sheet date, that have a significant risk of causing a material adjustment to the carrying amounts of assets and liabilities within the next financial year, are also discussed below.

Allowances for bad and doubtful debts

When there is objective evidence of an impairment loss, the Group takes into consideration the estimation of future cash flows to determine the impairment loss. The amount of the impairment loss is measured as the difference between the asset's carrying amount and the present value of estimated future cash flows (excluding future credit losses that have not been incurred) discounted at the financial asset's original effective interest rate (i.e. the effective interest rate computed at initial recognition). Where the actual future cash flows are less than expected, a material impairment loss may arise.

Allowances for inventories

The management of the Group estimates the net realisable value for finished goods, work in progress and raw materials based primarily on the latest invoice prices and current market conditions. The Group carries out an inventory review on a product-by-product basis at each balance sheet date and makes allowance for obsolete items. Where the actual net realisable value are less than expected, a material allowance may arise.

5. Capital Risk Management

The Group manages its capital to ensure that entities in the Group will be able to continue as a going concern while maximising the return to shareholders through the optimisation of the equity balance. The Group's overall strategy remains unchanged from prior year.

The capital structure of the Group consists of the borrowings disclosed in note 27 and equity attributable to equity holders of the Company, comprising issued share capital and reserves, net of cash and cash equivalents. The directors of the Company review the capital structure on a continuous basis. As part of this review, the directors consider the cost of capital and the risks associated with capital. Based on recommendations of the directors, the Group will balance its overall capital structure through the payment of dividends and issuance of new shares as well as the addition to new borrowings and the repayment of existing borrowings.

6. Financial Instruments

Financial risk management objectives and policies

The Group's major financial instruments include trade receivables, other deposits, amount due from an associate, bank balances and cash, trade payables, other payables, bank overdrafts and borrowings. Details of these financial instruments are disclosed in the respective notes. The risks associated with these financial instruments and the policies on how to mitigate these risks are set out below. The management manages and monitors these exposures to ensure appropriate measures are implemented on a timely and effective manner.

Categories of financial instruments

| | 2009 HK\$'000 | 2008 HK\$'000 |
|---|------------------|------------------|
| Financial assets | | |
| Loans and receivables (including cash and cash equivalents) | 169,775 | 221,491 |
| Financial liabilities | | |
| Amortised cost | 261,415 | 268,371 |

6. Financial Instruments (continued)

Financial risk management objectives and policies (continued)

Market risk

Currency risk

Several subsidiaries of the Group have foreign currency sales, which expose the Group to foreign currency risk. In addition, certain trade receivables, bank balances, trade payables and bank overdrafts are denominated in foreign currencies other than the functional currency of the respective group entities.

The Group currently does not have a foreign currency hedging policy. However, the management monitors foreign exchange exposure and will consider hedging significant foreign currency exposure should the need arise.

The carrying amounts of the Group's foreign currency denominated monetary assets and monetary liabilities at the reporting date are as follows:

| | Assets | | Assets Liab | | Liabilit | abilities | |
|--------------------------------|----------|----------|-------------|----------|----------|-----------|--|
| | 2009 | 2008 | 2009 | 2008 | | | |
| | HK\$'000 | HK\$'000 | HK\$'000 | HK\$'000 | | | |
| | | | | | | | |
| United States dollars ("US\$") | 9,023 | 254 | 5,495 | 1,818 | | | |
| HK\$ | 9,655 | 4,300 | 33,835 | 26,583 | | | |
| Euro | 2,533 | 12,208 | 736 | 1,726 | | | |
| Pound Sterling ("GBP") | 5,311 | 16,300 | 402 | 1,847 | | | |
| RMB | 12 | 82 | 1,342 | 1,907 | | | |
| | 26,534 | 33,144 | 41,810 | 33,881 | | | |

Financial risk management objectives and policies (continued)

Market risk (continued)

Currency risk (continued)

Sensitivity analysis

For certain group entities whose functional currency is either HK\$ or US\$, the change in exchange rate of its functional currency against US\$ or HK\$ respectively has not been considered in the sensitivity analysis below as HK\$ is pegged to US\$. In the opinion of the directors, the Group does not expect any significant movements between the exchange rate of US\$ against HK\$.

The following table details the Group's sensitivity to a 5% increase and decrease in the functional currency of each group entity against relevant foreign currencies and all other variables were held constant. 5% is the sensitivity rate used which represents management's assessment of the reasonably possible change in foreign exchange rates. The sensitivity analysis includes only outstanding denominated monetary items and adjusts their translation at the year end for a 5% change in foreign currency exchange rates. A positive number below indicates an increase in profit for the year where the relevant foreign currencies strengthen 5% against the functional currency of each group entity. For a 5% weakening of the relevant foreign currencies against the functional currency of each group entity, there would be an equal and opposite impact on the profit for the year and the balances below would be negative.

| | 2009 | 2008 |
|--|----------|----------|
| | HK\$'000 | HK\$'000 |
| Increase (decrease) in profit for the year | | |
| US\$ impact | 303 | |
| HK\$ impact | 300 | 55 |
| Euro impact | 90 | 524 |
| GBP impact | 246 | 723 |
| RMB impact | (67) | (91) |

6. Financial Instruments (continued)

Financial risk management objectives and policies (continued)

Market risk (continued)

Interest rate risk

The Group's fair value interest rate risk relates primarily to fixed rate bank loans. The Group is also exposed to cash flow interest rate risk through the impact of rate changes on interest bearing financial assets and financial liabilities at variable rate. Interest bearing financial assets are mainly deposits with banks. Interest bearing financial liabilities are mainly variable rate bank overdraft and bank loans. It is the Group's policy to keep most of its borrowings at floating rate of interest so as to minimise the fair value interest rate risk. The Group has not used any interest rate swaps to mitigate its exposure associated with fluctuations relating to interest cash flows.

The Group currently does not have interest rate hedging policy. However, the management monitors interest rate exposure and will consider hedging significant interest rate exposure should the need arise.

Sensitivity analysis

The sensitivity analyses below were determined based on the exposure to interest rates for the variable rate financial instruments including bank deposits, bank overdraft and loans at the balance sheet date, the analysis is prepared assuming the amount of asset and liability outstanding at the balance sheet date was outstanding for the whole year. A 25 basis points (2008: 50 basis points) increase or decrease represents management's assessment of the reasonably possible change in interest rates.

After considering the financial market conditions and the interest rates prevailing as at 31 March 2009, the management adjusted the sensitivity rate from 50 basis points to 25 basis points for assessing interest rate risk as at 31 March 2009.

If interest rates had been 25 basis points (2008: 50 basis points) higher/lower and all other variables were held constant, the Group's profit for the year would decrease/increase by approximately HK\$426,000 (2008: HK\$484,000). This is mainly attributable to the Group's exposure to interest rates on its variable rate bank deposits, bank overdrafts and bank loans.

Financial risk management objectives and policies (continued)

Market risk (continued)

Credit risk

The Group's maximum exposure to credit risk which will cause a financial loss to the Group due to failure to discharge an obligation by the counterparties is arising from the carrying amount of those assets as stated in the consolidated balance sheet at 31 March 2009 and 2008. In order to minimise the credit risk, the management of the Group has delegated a team responsible for determination of credit limits, credit approvals and other monitoring procedures to ensure that follow-up action is taken to recover overdue debts. In addition, the Group reviews the recoverable amount of each individual trade debt at each balance sheet date to ensure that adequate impairment losses are made for irrecoverable amounts. In this regard, the directors of the Company consider that the Group's credit risk is significantly reduced.

The Group's bank balances are deposited with banks of high credit rating and the Group has limited exposure to any single financial institution.

The Group concentration of credit risk by geographical location is mainly in United States of America, which accounted for 69% (2008: 63%) of the total trade receivables as at 31 March 2009. Other than that, the Group has no significant concentration of credit risk, with exposure spread over a number of counterparties and customers.

Liquidity risk

In the management of the liquidity risk, the Group monitors and maintains a level of cash and cash equivalents deemed adequate by the management to finance the Group's operations and mitigate the effects of fluctuations in cash flows.

The Group relies on bank loans as a significant source of liquidity. As at 31 March 2009, the Group has available unutilised short-term bank loan facilities of approximately HK\$100,360,000 (2008: HK\$93,514,000). Details of the Group's borrowings at 31 March 2009 are set out in note 27.

The following table details the Group's remaining contractual maturity for its financial liabilities. For non-derivative financial liabilities, the table has been drawn up based on the undiscounted cash flows of financial liabilities based on the earliest date on which the Group can be required to pay. The table includes both interest and principal cash flows.

Financial risk management objectives and policies (continued)

Liquidity risk (continued)

Liquidity tables

| | Weighted average effective interest rate % per annum | Less than 3 months HK\$'000 | 3 months to 1 year HK\$'000 | 1-2 years HK\$'000 | 2-5 years HK\$'000 | Over 5 years HK\$'000 | Total undiscounted cash flows HK\$'000 | Total carrying amounts at 31.3.2009 HK\$'000 |
|--------------------------------------|--|-----------------------------------|--------------------------------------|--------------------------|--------------------------|-----------------------------|---|--|
| 2009 | | | | | | | | |
| Non-derivative financial liabilities | | | | | | | | |
| Trade payables | _ | 51,864 | 15,313 | _ | _ | _ | 67,177 | 67,177 |
| Other payables | _ | 22,470 | - | - | _ | _ | 22,470 | 22,470 |
| Obligations under | | | | | | | | |
| financial leases | 7.38% | 110 | 330 | - | _ | _ | 440 | 394 |
| Borrowings | 5.25% | 82,242 | 29,829 | 30,432 | 37,184 | 1,356 | 181,043 | 168,413 |
| Bank overdrafts | 4.25% | 2,961 | _ | - | - | _ | 2,961 | 2,961 |
| | | 159,647 | 45,472 | 30,432 | 37,184 | 1,356 | 274,091 | 261,415 |
| | Weighted | | | | | | | Total |
| | average | | 3 months | | | | Total | carrying |
| | effective | Less than | to | 1-2 | 2-5 | Over | undiscounted | amounts at |
| | interest rate | 3 months | 1 year | years | years | 5 years | cash flows | 31.3.2008 |
| | % per annum | HK\$'000 | HK\$'000 | HK\$'000 | HK\$'000 | HK\$'000 | HK\$'000 | HK\$'000 |
| 2008 | | | | | | | | |
| Non-derivative financial liabilities | | | | | | | | |
| Trade payables | _ | 100,734 | 717 | _ | _ | _ | 101,451 | 101,451 |
| Other payables | _ | 22,158 | 72 | _ | _ | _ | 22,230 | 22,230 |
| Obligations under | | | | | | | | |
| financial leases | 6.40% | 234 | 538 | 438 | _ | _ | 1,210 | 1,136 |
| Borrowings | 5.95% | 13,002 | 81,495 | 20,180 | 24,872 | 8,739 | 148,288 | 128,415 |
| Bank overdrafts | 6.29% | 15,218 | _ | _ | _ | _ | 15,218 | 15,139 |
| | | 151,346 | 82,822 | 20,618 | 24,872 | 8,739 | 288,397 | 268,371 |

Fair values

The fair values of financial assets and financial liabilities are determined in accordance with generally accepted pricing models based on discounted cash flow analysis or using prices from observable current market transactions.

The directors consider that the carrying amounts of financial assets and financial liabilities recorded at amortised cost in the consolidated financial statements approximate their fair values.

7. Revenue

Revenue, which is also the turnover of the Group, represents the sales value of goods supplied to customers and service revenue from interior building works, and is analysed as follows:

| | 2009 HK\$'000 | 2008 HK\$'000 |
|---|------------------|------------------|
| | | |
| Sales of furniture and fixtures | 777,656 | 712,718 |
| Service revenue from interior decoration work | 149,521 | 101,008 |
| | 927,177 | 813,726 |

8. Business and Geographical Segments

The Group is mainly engaged in the sales of furniture and fixtures and interior decoration work. This is the basis on which the Group reports its primary segment information.

Business segments

Consolidated income statements

| | Year ended 31 March 2009 | | Year er 31 March | |
|---------------------------------|-----------------------------|--------------|---------------------|--------------|
| | | Contribution | | Contribution |
| | Consolidated | to profit | Consolidated | to profit |
| | revenue | for the year | revenue | for the year |
| | HK\$'000 | HK\$'000 | HK\$'000 | HK\$'000 |
| Sales of furniture and fixtures | 777,656 | 118,076 | 712,718 | 153,047 |
| Interior decoration work | 149,521 | 32,835 | 101,008 | 21,720 |
| Total | 927,177 | 150,911 | 813,726 | 174,767 |
| Other income | | 3,838 | | 4,479 |
| Unallocated corporate expenses | | (98,350) | | (90,369) |
| Share of result of an associate | | (340) | | 723 |
| Finance costs | | (7,746) | | (6,691) |
| Profit before taxation | | 48,313 | | 82,909 |
| Taxation | | (8,945) | | (18,801) |
| Profit for the year | | 39,368 | | 64,108 |

8. Business and Geographical Segments (continued)

Business segments (continued)

Consolidated balance sheets

| | | 2009 | | | 2008 | |
|-----------------------------------|--------------|------------|--------------|--------------|------------|--------------|
| | Sales of | Interior | | Sales of | Interior | |
| | furniture | decoration | | furniture | decoration | |
| | and fixtures | work | Consolidated | and fixtures | works | Consolidated |
| | HK\$'000 | HK\$'000 | HK\$'000 | HK\$'000 | HK\$'000 | HK\$'000 |
| ASSETS | | | | | | |
| Segment assets | 599,049 | 81,556 | 680,605 | 614,238 | 61,305 | 675,543 |
| Investment in an associate | | | 11,313 | | | 6,219 |
| Amount due from an associate | | | 352 | | | 5,375 |
| Unallocated corporate assets | | | 55,290 | | | 68,367 |
| Consolidated total assets | | | 747,560 | | | 755,504 |
| LIABILITIES | | | | | | |
| Segment liabilities | 133,922 | 33,853 | 167,775 | 195,595 | 40,360 | 235,955 |
| Unallocated corporate liabilities | | | 192,027 | | | 156,983 |
| Consolidated total liabilities | | | 359,802 | | | 392,938 |

Other information

| | 2009 | | 200 |)8 |
|-------------------------------|--------------|------------|--------------|------------|
| | Sales of | Interior | Sales of | Interior |
| | furniture | decoration | furniture | decoration |
| | and fixtures | work | and fixtures | work |
| | HK\$'000 | HK\$'000 | HK\$'000 | HK\$'000 |
| | | | | |
| Capital additions | 64,460 | 8,321 | 157,696 | 9,949 |
| Depreciation | 35,018 | 4,533 | 27,660 | 3,322 |
| Allowance (write-back) of bad | | | | |
| and doubtful debts, net | 22,809 | (1,623) | 2,779 | (134) |

8. Business and Geographical Segments (continued)

Geographical segments

The following table provides an analysis of the Group's sales by location of customers, irrespective of the origin of the goods/services:

| | Sales revenue by | | | |
|-----------------------------|------------------|---------------------|--|--|
| | geographic | geographical market | | |
| | 2009 | 2008 | | |
| | HK\$'000 | HK\$'000 | | |
| United States of America | 470 162 | E02 207 | | |
| | 479,163 | 503,297 | | |
| Hong Kong SAR and Macau SAR | 139,814 | 111,433 | | |
| Europe | 70,300 | 65,832 | | |
| Mainland China | 166,064 | 107,870 | | |
| other countries in Asia | 71,836 | 25,294 | | |
| | 927,177 | 813,726 | | |

The following is an analysis of the carrying amount of segment assets, and additions to property, plant and equipment, analysed by the geographical area in which the assets are located:

| | Carrying amount of segment assets | | • | |
|-----------------------------|--|----------|------------------|------------------|
| | 2009 2008 HK\$'000 HK\$'000 | | 2009 HK\$'000 | 2008 HK\$'000 |
| | ΤΙΚΦ 000 | ΤΙΚΦ ΟΟΟ | ΤΙΚΦ 000 | 11/4 000 |
| Mainland China | 360,008 | 330,037 | 60,127 | 83,210 |
| Hong Kong SAR and Macau SAR | 115,419 | 134,720 | 472 | 1,383 |
| United States of America | 130,592 | 128,877 | 4,183 | 25,941 |
| Other countries in Asia | 68,492 | 70,586 | 7,999 | 57,111 |
| Europe | 6,094 | 11,323 | _ | |
| | 680,605 | 675,543 | 72,781 | 167,645 |

9. Other Income

| | 2009 HK\$'000 | 2008 HK\$'000 |
|--|------------------|------------------|
| Discount on acquisition of additional interest in a subsidiary | 614 | _ |
| Interest income | 254 | 535 |
| Net foreign exchange gain | 779 | 2,691 |
| Sundry income | 2,191 | 1,253 |
| | 3,838 | 4,479 |

10. Finance Costs

| | 2009 | 2008 |
|---|----------|----------|
| | HK\$'000 | HK\$'000 |
| | | |
| Interest on: | | |
| Bank loans and other loans wholly repayable within five years | 6,961 | 5,127 |
| Bank loans not wholly repayable within five years | 763 | 1,527 |
| Finance leases | 22 | 37 |
| | | |
| | 7,746 | 6,691 |

11. Directors' Emoluments

The emoluments paid or payable to each of the ten (2008: eleven) directors were as follows:

Year ended 31 March 2009

| | Directors' fees HK\$'000 | Salaries and other benefits HK\$'000 | Retirement benefits scheme contributions HK\$'000 | Performance related incentive payments HK\$'000 (Note) | Total 2009 HK\$'000 |
|---------------------------|--------------------------------|---|---|---|---------------------------|
| Executive directors | | | | | |
| Tsang Chi Hung | _ | 2,443 | 83 | _ | 2,526 |
| Liu Hoo Kuen | _ | 2,668 | 83 | _ | 2,751 |
| Richard Warren Herbst | _ | 2,363 | 56 | 1,633 | 4,052 |
| Kwan Yan Choi | _ | 1,870 | 66 | _ | 1,936 |
| Fung Sau Mui | _ | 1,775 | 63 | _ | 1,838 |
| Tai Wing Wah | _ | 1,601 | 57 | _ | 1,658 |
| Wong Kam Hong | - | 1,615 | 57 | - | 1,672 |
| Independent non-executive | | | | | |
| directors | | | | | |
| Chu Kwok Man | 60 | - | _ | _ | 60 |
| Cheng Woon Kam | 60 | - | _ | _ | 60 |
| Pak Wai Tun, Wallace | 60 | _ | _ | _ | 60 |
| Total | 180 | 14,335 | 465 | 1,633 | 16,613 |

11. Directors' Emoluments (continued)

Year ended 31 March 2008

| | Directors' fees HK\$'000 | Salaries and other benefits HK\$'000 | Retirement benefits scheme contributions HK\$'000 | Performance related incentive payments HK\$'000 (Note) | Total 2008 HK\$'000 |
|---------------------------|--------------------------------|---|---|---|---------------------------|
| Executive directors | | | | | |
| Tsang Chi Hung | _ | 2,185 | 73 | _ | 2,258 |
| Liu Hoo Kuen | _ | 2,325 | 73 | _ | 2,398 |
| Richard Warren Herbst | _ | 2,057 | 43 | 1,680 | 3,780 |
| Kwan Yan Choi | _ | 1,785 | 63 | _ | 1,848 |
| Fung Sau Mui | _ | 1,479 | 52 | _ | 1,531 |
| Tai Wing Wah | _ | 1,328 | 47 | _ | 1,375 |
| Wong Kam Hong | _ | 1,346 | 47 | _ | 1,393 |
| Independent non-executive | | | | | |
| directors | | | | | |
| Chu Kwok Man | 55 | _ | _ | _ | 55 |
| Lok Wai Kiang, Paul* | 23 | _ | _ | _ | 23 |
| Cheng Woon Kam | 55 | _ | _ | _ | 55 |
| Pak Wai Tun, Wallace** | 32 | _ | _ | _ | 32 |
| Total | 165 | 12,505 | 398 | 1,680 | 14,748 |

^{*} Mr. Lok resigned from independent non-executive director on 31 August 2007

Note: The performance related incentive payments are determined having regard to the performance of individuals and market trend.

During both years, no emoluments were paid by the Group to the directors as compensation for loss of office or an inducement to join or upon joining the Group. None of the directors has waived any emoluments in both years.

^{**} Mr. Pak was appointed as independent non-executive director on 1 September 2007

12. Employee's Emoluments

In 2009, of the five individuals with the highest emoluments in the Group, four (2008: four) were directors of the Company whose emoluments are included in the disclosures in note 11 above. The salary and other benefits of the remaining one individual amounted to HK\$1,872,000 (2008: HK\$1,872,000).

13. Income Tax Expense

| | 2009 | 2008 |
|-------------------------------------|----------|----------|
| | HK\$'000 | HK\$'000 |
| Current tax: | | |
| Hong Kong Profits Tax | (5,163) | (8,825) |
| Other regions in the PRC | (7,251) | (8,659) |
| Other jurisdictions | (4,261) | (3,371) |
| | (16,675) | (20,855) |
| (Under)overprovision in prior years | | |
| Hong Kong Profit Tax | (95) | (55) |
| Other jurisdictions | _ | 109 |
| | (16,770) | (20,801) |
| Deferred taxation (note 28) | | |
| Current year | 7,825 | 2,000 |
| | (8,945) | (18,801) |

On 26 June 2008, the Hong Kong Legislative Council passed the Revenue Bill 2008 which includes the reduction in the corporate profits tax rate by 1% to 16.5% effective from the year of assessment 2008/2009. Hong Kong Profits Tax is calculated at 16.5% (2008: 17.5%) of the estimated assessable profit for the year.

On 16 March 2007, The People's Republic of China (the "PRC") promulgated the Law of the PRC on Enterprise Income Tax (the "New Law") by Order No. 63 of the President of the PRC. On 6 December 2007, the State Council of the PRC issued Implementation Regulation of the New Law. The New Law and the Implementation Regulation have changed the tax rate from 33% to 25% for the Company's PRC subsidiaries from 1 January 2008.

Taxation arising in the PRC and other jurisdictions are calculated at the rates prevailing in the respective PRC regions and the relevant jurisdictions respectively.

13. Income Tax Expense (continued)

The taxation for the year can be reconciled to the profit before taxation per the consolidated income statement as follows:

| | 2009 | 2008 |
|---|----------|----------|
| | HK\$'000 | HK\$'000 |
| Profit before taxation | 48,313 | 82,909 |
| Taxation at the PRC Enterprise Income Tax rate of 25% | | |
| (2008: Hong Kong Profits Tax rate of 17.5%) | 12,078 | 14,509 |
| Tax effect of expenses not deductible for tax purposes | 3,376 | 572 |
| Tax effect of income not taxable for tax purposes | (1,775) | (358) |
| Under(over) provision in respect of prior years | 95 | (54) |
| Tax effect of tax losses not recognised | 1,503 | 1,310 |
| Utilisation of tax losses previously not recognised | (4,083) | (308) |
| Tax effect of share of result of an associate | 85 | (127) |
| Effect of different tax rates of subsidiaries operating | | |
| in other jurisdictions | (2,057) | 3,879 |
| Others | (277) | (622) |
| Taxation | 8,945 | 18,801 |

The domestic tax rate applied for the presentation of the tax reconciliation has been changed from Hong Kong Profits Tax rate to the PRC Enterprise Income Tax rate in the current year as a result of the Group's continuing expansion of operations in the PRC.

14. Profit for the Year

| Profit for the year has been arrived at after charging (crediting): Allowance for slow moving inventories Auditor's remuneration: — underprovision in prior years — current year Amortisation of prepaid lease payments (included in administrative expenses) Depreciation Owned assets 3,820 735 1,935 404 Depreciation Owned assets 39,101 | 1,089 |
|---|----------|
| Auditor's remuneration: - underprovision in prior years - current year Amortisation of prepaid lease payments (included in administrative expenses) Depreciation Owned assets 735 1,935 404 39,101 | 1,089 |
| underprovision in prior years current year Amortisation of prepaid lease payments (included in administrative expenses) Depreciation Owned assets 735 1,935 404 39,101 | |
| current year Amortisation of prepaid lease payments (included in administrative expenses) Depreciation Owned assets 1,935 404 39,101 | |
| Amortisation of prepaid lease payments (included in administrative expenses) Depreciation Owned assets 39,101 | _ |
| (included in administrative expenses) Depreciation Owned assets 404 39,101 | 1,543 |
| Depreciation Owned assets 39,101 | |
| Owned assets 39,101 | 386 |
| • | |
| Accepte held under finance leader | 30,181 |
| Assets held under finance leases 450 | 801 |
| Provision for warranty 11,152 | 13,491 |
| Staff costs: | |
| Directors' emoluments (note 11) | 14,748 |
| Salaries and allowances 158,341 | 144,864 |
| Retirement benefits scheme contributions 7,096 | 4,728 |
| 182,050 | 164,340 |
| Cost of inventories recognised as expenses 578,944 | 480,730 |
| Loss (gain) on disposals of property, plant and equipment 935 | (386) |
| Operating lease rentals paid in respect of rented properties 7,470 | 4,332 |
| Dividends | |
| 2009 | 2008 |
| HK\$'000 | HK\$'000 |
| Prior year final dividend paid — HK7.2 cents in respect of year 2008 | |
| (2008: HK8 cents in respect of year 2007) per share 14,400 | 16,000 |
| Current year interim dividend paid | 10,000 |
| HK3.5 cents in respect of year 2009 | |
| (2008: HK2.5 cent in respect of year 2008) per share 7,000 | 5,000 |
| 2500. Fin 2.0 doi: in respect of your 2000/ per share | 0,000 |
| 21,400 | |

The directors of the Company do not recommend the payment of a final dividend for the year ended 31 March 2009.

15.

16. Earnings per Share

The calculation of the basic and diluted earnings per share for the year ended 31 March 2009 attributable to the ordinary equity holders of the Company together with the comparative figures for 2008 is based on the following data:

Earnings

| | 2009 HK\$'000 | 2008 HK\$'000 |
|--|------------------|------------------|
| Earnings for the purposes of basic and diluted earnings per share | 39,724 | 64,388 |
| Zarringo tor the purposed or sales and analog carringe per origin | | |
| Number of shares | | |
| | '000 | '000 |
| Weighted a second as well as of auditors and all as of a self- | | |
| Weighted average number of ordinary shares for the purpose of basic earnings per share | 200,000 | 200,000 |
| Effect of dilutive potential ordinary shares assuming | | |
| exercise of share options (Note) | | 1,406 |
| Weighted average number of ordinary shares for the | | |
| purpose of diluted earnings per share | | 201,406 |

Note: All the share options expired on 31 August 2007.

17. Property, Plant and Equipment

| | | | | | | Furniture, | | | |
|-------------------------|------------------|-----------|--------------------------|-----------------------|-----------------------|-----------------------|-------------------------|----------------------|-------------------|
| | Forebold | | Landald | Diantand | 0 | fixtures | Matau | O | |
| | Freehold | Duildings | Leasehold | Plant and | Computer | and office | Motor | Construction | Tetal |
| | land HK\$'000 | HK\$'000 | improvements HK\$'000 | machinery HK\$'000 | equipment HK\$'000 | equipment HK\$'000 | in vehicles HK\$'000 | progress HK\$'000 | Total HK\$'000 |
| COST | | | | | | | | | |
| At 1 April 2007 | _ | 73,171 | 69,359 | 156,275 | 7,712 | 21,305 | 7,070 | 3,044 | 337,936 |
| Additions | 7,096 | 38,750 | 5,951 | 50,984 | 2,113 | 10,510 | 1,877 | 50,364 | 167,645 |
| Disposals | _ | _ | (553) | _ | (122) | (39) | (417) | _ | (1,131) |
| Exchange realignment | _ | 6,424 | 2,742 | 5,671 | 488 | 571 | 286 | 267 | 16,449 |
| Reclassification | _ | 10,874 | 2,177 | 2,667 | _ | _ | _ | (15,718) | |
| At 31 March 2008 | 7,096 | 129,219 | 79,676 | 215,597 | 10,191 | 32,347 | 8,816 | 37,957 | 520,899 |
| Additions | _ | 4,350 | 3,088 | 20,437 | 1,550 | 4,604 | 229 | 38,523 | 72,781 |
| Disposals | _ | (288) | | (5,232) | (88) | (3,089) | _ | _ | (9,959) |
| Exchange realignment | _ | 2,670 | 1,047 | 3,480 | 176 | 139 | 115 | 769 | 8,396 |
| Reclassification | _ | 45,083 | 6,041 | 17,155 | _ | 497 | _ | (68,776) | |
| At 31 March 2009 | 7,096 | 181,034 | 88,590 | 251,437 | 11,829 | 34,498 | 9,160 | 8,473 | 592,117 |
| DEPRECIATION | | | | | | | | | |
| At 1 April 2007 | _ | 16,923 | 48,762 | 94,677 | 5,058 | 12,879 | 4,459 | _ | 182,758 |
| Charge for the year | _ | 3,485 | 5,436 | 17,149 | 1,340 | 2,595 | 977 | _ | 30,982 |
| Eliminated on disposals | _ | _ | (479) | _ | (112) | (22) | (417) | _ | (1,030) |
| Exchange realignment | _ | 1,299 | 1,774 | 2,325 | 277 | 379 | 180 | _ | 6,234 |
| At 31 March 2008 | _ | 21,707 | 55,493 | 114,151 | 6,563 | 15,831 | 5,199 | _ | 218,944 |
| Charge for the year | _ | 5,462 | 6,810 | 21,308 | 1,669 | 3,220 | 1,082 | _ | 39,551 |
| Eliminated on disposals | _ | (5) | (1,252) | (4,672) | (66) | (634) | _ | _ | (6,629) |
| Exchange realignment | _ | 535 | 681 | 1,105 | 116 | 152 | 77 | _ | 2,666 |
| At 31 March 2009 | _ | 27,699 | 61,732 | 131,892 | 8,282 | 18,569 | 6,358 | _ | 254,532 |
| CARRYING VALUES | | | | | | | | | |
| At 31 March 2009 | 7,096 | 153,335 | 26,858 | 119,545 | 3,547 | 15,929 | 2,802 | 8,473 | 337,585 |
| At 31 March 2008 | 7,096 | 107,512 | 24,183 | 101,446 | 3,628 | 16,516 | 3,617 | 37,957 | 301,955 |

17. Property, Plant and Equipment (continued)

The above items of property, plant and equipment, other than construction in progress, are depreciated on a straight-line basis at the following rates per annum:

Freehold land Nil

Buildings Over the unexpired lease terms of the land use rights

on which the buildings are located

Leasehold improvements10%Plant and machinery10%Computer equipment20%Furniture, fixtures and office equipment10%Motor vehicles20%

At 31 March 2009, the freehold land of HK\$7,096,000 (2008: HK\$7,096,000) is situated outside Hong Kong.

Buildings of the Group located in Thailand and the United States of America of approximately HK\$43,900,000 (2008: HK\$41,234,000) are all under medium-term leases. For those buildings located in the PRC, the carrying value of buildings under medium-term lease as at 31 March 2009 is approximately HK\$96,332,000 (2008: HK\$52,184,000). For the remaining buildings located in the PRC of approximately HK\$13,103,000 (2008: HK\$14,094,000), the Group has been granted the right to use the land until 2018 and they are therefore under short lease.

The carrying values of motor vehicles of the Group include amounts of approximately HK\$582,000 (2008: plant and machinery of HK\$2,778,000, motor vehicles of HK\$1,271,000 and construction in progress of HK\$150,000), in respect of assets held under finance leases.

At 31 March 2009, buildings, plant and machinery, motor vehicles and furniture, fixtures and office equipment of the Group with carrying values of approximately HK\$55,676,000, HK\$19,039,000, HK\$276,000 and HK\$8,985,000 (2008: HK\$55,154,000, HK\$20,910,000, HK\$400,000 and HK\$7,862,000), respectively, were pledged with banks to secure loans granted to the Group.

11,313

6,219

18. Prepaid Lease Payments

| | 2009 HK\$'000 | 2008 HK\$'000 |
|--|------------------|------------------|
| The Group's prepaid lease payments comprise: | | |
| Leasehold land outside Hong Kong | | |
| - Medium-term lease | 5,718 | 5,232 |
| - Short lease | 2,492 | 2,714 |
| | 8,210 | 7,946 |
| Analysed for reporting purposes as: | | |
| Non-current asset | 7,806 | 7,559 |
| Current asset | 404 | 387 |
| | 8,210 | 7,946 |
| Investment in an Associate | | |
| | 2009 | 2008 |
| | HK\$'000 | HK\$'000 |
| Cost of investment in an associate, unlisted | 10,000 | 5,000 |
| Share of post-acquisition losses | (911) | (571) |
| Share of exchange reserve | 2,224 | 1,790 |

At 31 March 2009 and 2008, the Group had an interest in the following associate:

| Name of entity | Form of business structure | Place of incorporation | Class of share held | nominal value of issued capital held by the Group % | Nature of business |
|----------------------------|----------------------------------|------------------------|---------------------|--|----------------------------------|
| Vielie Flooring Limited | Incorporated | Hong Kong SAR | Ordinary | 50 | Manufacturing of wooden flooring |

19.

19. Investment in an Associate (continued)

The summarised financial information in respect of the Group's associate is set out below:

| | 2009 | 2008 |
|---|----------|----------|
| | HK\$'000 | HK\$'000 |
| | | |
| Total assets | 41,328 | 42,254 |
| Total liabilities | (18,702) | (29,817) |
| Net assets | 22,626 | 12,437 |
| Group's share of net assets of associates | 11,313 | 6,219 |
| Revenue | 45,354 | 40,910 |
| (Loss) profit for the year | (680) | 1,447 |
| Group's share of result for the year | (340) | 723 |

20. Inventories

| | 2009 | 2008 |
|------------------|----------|----------|
| | HK\$'000 | HK\$'000 |
| | | |
| Raw materials | 69,303 | 52,414 |
| Work in progress | 76,182 | 84,939 |
| Finished goods | 20,056 | 18,757 |
| | 165,541 | 156,110 |

Included in inventories are raw materials of HK\$9,021,000 (2008: HK\$5,197,000) which are carried at net realisable value.

21. Trade Receivables

| | 2009 HK\$'000 | 2008 HK\$'000 |
|---|------------------|------------------|
| | | |
| Trade receivables | 155,117 | 167,712 |
| Less: Allowances for bad and doubtful debts | (29,664) | (18,395) |
| | 125,453 | 149,317 |

The following is an aged analysis of trade receivables (net of allowance for bad and doubtful debts) at the reporting date:

| | 2009 | 2008 |
|--------------|----------|----------|
| | HK\$'000 | HK\$'000 |
| | | |
| 0-30 days | 47,938 | 62,973 |
| 31 — 90 days | 44,413 | 51,976 |
| > 90 days | 33,102 | 34,368 |
| | 125,453 | 149,317 |

The Group's credit terms for its contracting business are negotiated with its customers and are usually 6 months to 1 year. The credit terms granted by the Group to other trade debtors are normally 30 days.

Before accepting any new customers, the Group assesses the potential customer's credit quality by investigating their historical credit record and defines credit limits by customers on geographical basis. Recoverability and credit limit of the existing customers are reviewed by the Group regularly. Included in the Group's trade receivable balances are receivables with aggregate carrying amount of HK\$59,232,000 and HK\$70,902,000 as at 31 March 2009 and 2008 respectively, which are neither past due nor impaired. At 31 March 2009, the directors considered that trade receivables which are neither past nor impaired are of good credit quality and there are continuous subsequent settlements from these customers.

Included in the Group's trade receivable balance are debtors with aggregate carrying amount of HK\$66,221,000 (2008: HK\$78,415,000) which are past due at the reporting date for which the Group has not provided for impairment loss. The Group does not hold any collateral over these balances. The average age of the receivables is 113 days (2008: 125 days).

21. Trade Receivables (continued)

Ageing of trade receivables which are past due but not impaired

| | 2009 | 2008 |
|---------------|----------|----------|
| | HK\$'000 | HK\$'000 |
| | | |
| 31 — 90 days | 39,235 | 51,940 |
| 91 — 365 days | 25,400 | 23,813 |
| >365 days | 1,586 | 2,662 |
| Total | 66,221 | 78,415 |

In the opinion of the directors, the Group has maintained long term relationships with existing customers who have a strong financial position with continuous subsequent settlements and there have been no historical default of payments by the respective customers. The Group has assessed the recoverability of these customers and consider that there has not been a significant change in their credit quality. The directors believes that the amounts are still recoverable.

Movement in the allowance for bad and doubtful debts

| | 2009 | 2008 |
|---|----------|----------|
| | HK\$'000 | HK\$'000 |
| Balance at beginning of the year | 18,395 | 16,921 |
| | • | , |
| Impairment losses recognised on trade debtors | 27,008 | 5,817 |
| Amounts recovered during the year | (5,822) | (3,172) |
| Written off against trade debtors | (9,917) | (1,171) |
| Balance at end of the year | 29,664 | 18,395 |

At 31 March 2009, allowance for bad and doubtful debts included individually impaired trade receivables with an aggregate balance of HK\$29,664,000 (2008: HK\$18,395,000) which had been in severe financial difficulties. Due to the financial crisis, some customers went bankrupt. The directors make impairment losses with reference to the present value of the estimated future cash flows that are expected to be recovered from these customers and consider adequate impairment losses has been made at the balance sheet date. The Group does not hold any collateral over these balances.

At 31 March 2009, the carrying amount of the trade receivables, which have been pledged as security for the borrowings, is HK\$72,846,000 (2008: HK\$72,304,000).

22. Other Financial Assets

Amount due from an associate was unsecured, non-interest bearing and was repayable on demand. In July 2008, the Group and the associate agreed to settle part of the balance amounting to HK\$5,000,000 as an additional capital injection to the associate in the next twelve months. Accordingly, such balance was classified as a non-current asset as at 31 March 2008. The additional capital injection to the associate was completed on 27 February 2009.

Bank balances held by the Group comprised of bank deposits which carry interest at an average rate of 0.48% (2008: 3.0%) per annum.

Bank balances and cash of approximately HK\$955,000 (2008: HK\$1,773,000) was denominated in US\$ (the foreign currency of the relevant group entities), approximately HK\$4,879,000 (2008: HK\$2,000) was denominated in HK\$ (the foreign currency of the relevant group entities) and approximately HK\$613,000 (2008: HK\$2,279,000) was denominated in Euro (the foreign currency of the relevant group entities). An amount of approximately HK\$10,869,000 (2008: HK\$24,115,000) was denominated in RMB (functional currency of the relevant group entities) which may not be freely convertible into other currencies.

23. Trade Payables

The following is an aged analysis of trade payables at the reporting date:

| | 2009 | 2008 |
|--------------|----------|----------|
| | HK\$'000 | HK\$'000 |
| | | |
| 0 — 30 days | 28,586 | 40,997 |
| 31 — 90 days | 14,970 | 28,067 |
| > 90 days | 23,621 | 32,387 |
| | 67,177 | 101,451 |

The credit periods on purchases of goods are usually from 1 month to 3 months. The Group has financial risk management policies in place to ensure that all payables within the credit timeframe.

24. Receipts in Advance

Receipts in advance represent prepayments received from customers for sales of furniture prior to delivery.

25. Provision for Warranty

| | 2009 HK\$'000 | 2008 HK\$'000 |
|----------------------------------|------------------|------------------|
| | 1114 000 | Τ ΙΙ (Φ 000 |
| Balance at beginning of the year | 12,022 | 8,617 |
| Additional provision in the year | 11,152 | 13,491 |
| Utilisation of provision | (13,232) | (10,086) |
| Balance at end of the year | 9,942 | 12,022 |

The warranty provision represents management's best estimate of the Group's liability under warranty granted for defects of furniture and fixtures. The warranty is usually for one year and is estimated based on prior experience and industry norm.

26. Obligations Under Finance Leases

| | | | Present | value |
|--|-----------|----------|-----------|----------|
| | Minim | um | of minir | num |
| | lease pay | ments | lease pay | ments |
| | 2009 | 2008 | 2009 | 2008 |
| | HK\$'000 | HK\$'000 | HK\$'000 | HK\$'000 |
| Amounts payable under finance leases | | | | |
| within one year | 440 | 770 | 394 | 742 |
| more than one year but not | | | | |
| exceeding two years | _ | 440 | _ | 394 |
| | 440 | 1,210 | 394 | 1,136 |
| Less: Future finance charges | (46) | (74) | _ | |
| Present value of lease obligations | 394 | 1,136 | 394 | 1,136 |
| Less: Amount due within one year | | | | |
| classified as current liabilities | | | (394) | (742) |
| Amount due after one year | | _ | _ | 394 |

It is the Group's policy to lease certain of its property, plant and equipment under finance leases. The average lease term is 3 years (2008: 3 years). For the year ended 31 March 2009, the average effective borrowing rate was 7.38% (2008: 6.4%) per annum. Interest rates are fixed at the contract date.

All leases are on a fixed repayment basis and no arrangements have been entered into for contingent rental payments.

Procent value

27. Borrowings

Borrowings comprise the following:

| | 2009 HK\$'000 | 2008 HK\$'000 |
|---|------------------|------------------|
| Donk loons | 160 440 | 105 500 |
| Bank loans Other loan | 168,413 | 125,523 2,892 |
| | | 2,092 |
| | 168,413 | 128,415 |
| Secured | 113,349 | 80,221 |
| Unsecured | 55,064 | 48,194 |
| | 168,413 | 128,415 |
| | | |
| The maturity profile of the above loans is as follows: | 0000 | 2222 |
| | 2009 HK\$'000 | 2008 HK\$'000 |
| | ΠΑΦ 000 | ΤΙΚΦ 000 |
| On demand or within one year | 107,234 | 81,738 |
| More than one year, but not exceeding two years | 26,818 | 17,709 |
| More than two years, but not exceeding five years | 33,024 | 20,869 |
| More than five years | 1,337 | 8,099 |
| | 168,413 | 128,415 |
| Less: Amounts due within one year shown under | 100,410 | 120,410 |
| current liabilities | (107,234) | (81,738) |
| Amounts due after one year shown under non-current liabilities | 61,179 | 46,677 |
| The exposure of the Group's fixed-rate borrowings and the contractu | | ws: |
| | 2009 | 2008 |
| | HK\$'000 | HK\$'000 |
| Fixed rate borrowings: | | |
| Within one year | 6,000 | 7,892 |

27. Borrowings (continued)

For the year ended 31 March 2009 and 2008, the Group has a significant secured variable-rate bank borrowing, which is denominated in Thailand Baht, carries interests at Minimum Lending Rate (Thailand) plus 0.25% to 0.5% per annum and is repriced every six months. The bank borrowing is secured by certain buildings of a subsidiary of the Company and with a maturity profile as follows:

| | 2009 | 2008 |
|---|----------|----------|
| | HK\$'000 | HK\$'000 |
| Within one year | 2,752 | 2,460 |
| More than one year, but not exceeding two years | 2,936 | 2,624 |
| More than two years, but not exceeding five years | 10,043 | 9,049 |
| More than five years | 1,337 | 5,576 |
| | 17,068 | 19,709 |

The remaining variable-rate borrowings carry interest rate, which are repriced every six months, are as follows:

| | 2009 | 2008 |
|---|----------|----------|
| | HK\$'000 | HK\$'000 |
| Hong Kong Interbank Offered Rate ("HIBOR") plus 1.7% | | |
| to 3.5% (2008: HIBOR plus 1.7% to 3.25%) | 83,985 | 31,881 |
| Prime Lending Rate (Hong Kong) | 2,673 | 15,574 |
| Prime Lending Rate (Hong Kong) plus 0.55% | 1,183 | _ |
| Prime Lending Rate (Hong Kong) minus 0.25% to 1% | | |
| (2008: Prime Lending Rate (Hong Kong) minus 1% to 2.5%) | 32,163 | 6,902 |
| Wall Street Journal LIBOR plus 2.5% to 2.75% | 18,561 | 36,957 |
| Minimum Lending Rate (Thailand) plus 0.25% to 0.5% | 6,780 | 9,500 |
| | 145,345 | 100,814 |

The ranges of effective interest rates (which are also equal to contracted interest rates) on the Group's borrowings are as follows:

| | 2009 | 2008 |
|--------------------------|--------------|--------------|
| Effective interest rate: | | |
| Fixed-rate borrowings | 3.5% to 3.6% | 6.1% |
| Variable-rate borrowings | 2.7% to 7.6% | 3.0% to 7.8% |

Bank overdrafts carry interest at market rates which range from 5.25% to 5.50% (2008: 5.25% to 7.00%) per annum.

27. Borrowings (continued)

At 31 March 2009, certain bank loans were secured by the Group's property, plant and equipment and trade receivables with carrying values of HK\$83,976,000 and HK\$72,846,000 (2008: HK\$84,326,000 and HK\$72,304,000) respectively.

During the year ended 31 March 2009, the Group breached certain terms of the bank loans borrowed by a subsidiary of the Group in United states of America, which are primarily related to the minimum tangible net worth, debt service coverage ratio and minimum funded debt to EBITDA ratio of that subsidiary. On discovery of the breach, the directors of the Company informed the lender and commenced a negotiation of the terms of the loans with the relevant banker. As at 31 March 2009, the negotiation had not been concluded. Since the lender had not agreed to waive its rights to demand immediate payment as at the balance sheet date, the loans with aggregate carrying amount of approximately HK\$18,561,000 had been classified as a current liability as at 31 March 2009. Subsequently on 23 June 2009, the lender has agreed to waive its rights to demand for immediate payment of the loans due to the breach of the borrowing terms as at 31 March 2009.

28. Deferred Taxation

The following are the major deferred tax liability (assets) recognised and movements thereon during the current and prior reporting years:

| | Bad and doubtful | A | ccelerated tax | | |
|---|--------------------------|-------------------------|-------------------------|--------------------|-------------------|
| | debts HK\$'000 | Tax loss de HK\$'000 | epreciation HK\$'000 | Others HK\$'000 | Total HK\$'000 |
| At 1 April 2007 (Credit) charge to consolidated | (990) | (2,067) | 5,161 | _ | 2,104 |
| income statement for the year | (71) | (226) | (1,703) | _ | (2,000) |
| At 31 March 2008 (Credit) charge to consolidated | (1,061) | (2,293) | 3,458 | _ | 104 |
| income statement for the year | (3,120) | 78 | (1,569) | (3,214) | (7,825) |
| At 31 March 2009 | (4,181) | (2,215) | 1,889 | (3,214) | (7,721) |

At the balance sheet date, the Group had estimated unused tax losses of approximately HK\$86,842,000 (2008: HK\$97,392,000) available for offset against future profits. A deferred tax asset has been recognised in respect of approximately HK\$6,514,000 (2008: HK\$6,744,000) of such losses. No deferred tax asset has been recognised in respect of the remaining HK\$80,328,000 (2008: HK\$90,648,000) due to unpredictability of future profit streams. Other tax losses may be carried forward indefinitely.

Starting from 1 January 2008, under the Tax Law of the PRC, withholding tax is imposed on dividends declared in respect of profits earned by the PRC subsidiaries to the shareholders. Deferred tax has not been provided for in the consolidated financial statements in respect of the temporary differences attributable to such profits amounting to approximately HK\$49,438,000 (2008: HK\$33,763,000) as the Group is able to control the timing of the reversal of the temporary differences and it is probable that the temporary differences will not reverse in the foreseeable future.

29. Share Capital

| 20 | 109 | & | 20 | 0 | 8 |
|----|-----|---|----|---|---|
| | | | | | |

| | Number of shares | Nominal value HK\$'000 |
|-----------------------------------|---------------------|------------------------------|
| Ordinary shares of HK\$0.10 each: | | |
| Authorised | 400,000,000 | 40,000 |
| Issued and fully paid | 200,000,000 | 20,000 |

There was no movement in the Company's share capital for both years.

30. Acqusition of Additional Interest in a Subsidiary

On 31 July 2008, the Group acquired the remaining 20% equity interest in Decca MFG (Thailand) Limited from a third party at a cash consideration of Thailand Baht 7,000,000 (equivalent to approximately HK\$1,750,000). The amount of discount on acquisition was approximately HK\$614,000 and was credited to the consolidated income statement for the year ended 31 March 2009.

31. Operating Lease Commitments

At the balance sheet date, the Group had future minimum lease payments under non-cancellable operating leases in respect of rented properties which fall due as follows:

| | 2009 | 2008 |
|---------------------------------------|----------|----------|
| | HK\$'000 | HK\$'000 |
| | | |
| Within one year | 5,993 | 6,992 |
| In the second to fifth year inclusive | 5,629 | 2,839 |
| | 11,622 | 9,831 |

Leases are negotiated for an average term of three years and rentals are fixed for the lease period.

32. Capital Commitments

| | 2009 HK\$'000 | 2008 HK\$'000 |
|---|------------------|------------------|
| Capital expenditure in respect of the acquisition | | |
| of property, plant and equipment contracted for but not provided in the consolidated financial statements | 10,907 | 12,383 |

33. Share Option Scheme

The Company's share option scheme (the "Scheme") was adopted pursuant to a resolution passed on 23 February 2000 for the primary purpose of retaining high calibre executives and employees. Under the Scheme, the Board of Directors of the Company might grant options to eligible employees, including directors of the Company and its subsidiaries, to subscribe for shares in the Company.

During the year 2008, the exercise period expired and no share options were granted or exercised during the year ended 31 March 2008.

The following table disclosed details of the Company's share options granted to directors and any movement in such holdings during the year ended 31 March 2008:

| Date of grant | Exercise Date of grant price Ves ∺K\$ | | Lapsed during Outstanding the year at ended ng period Exercise period 1.4.2007 31.3.2008 | | | Outstanding at 31.3.2008 |
|----------------|---|--------------------------|--|-----------|-------------|--------------------------------|
| 31 August 2001 | 0.80 | 1.9.2001 to 31.8.2002 | 1.9.2002 to 31.8.2007 | 5,000,000 | (5,000,000) | _ |

All the share options expired on 31 August 2007.

34. Retirement Benefits Scheme

The Group operates a Mandatory Provident Fund Scheme for all qualifying employees in Hong Kong. The assets of the schemes are held separately from those of the Group, in funds under the control of trustees. The Group contributes 5% of the relevant payroll costs to the Mandatory Provident Fund Scheme in Hong Kong, which contribution is matched by employees.

The employees of the Company's subsidiaries in the PRC are members of retirement benefits schemes operated by the PRC government. The relevant PRC subsidiaries are required to contribute certain percentages of the monthly salaries of their current employees to fund the benefits. The employees are entitled to retirement pension calculated with reference to their basic salaries on retirement and their length of service in accordance with the relevant government regulations. The PRC government is responsible for the pension liability to the retired staff.

There are defined contribution retirement plans established in the United States of America for all domestic employees who meet certain eligibility requirements as to age and length of service. Subsidiaries in Thailand also contribute certain percentages of the monthly salaries of the employees who have indicated their willingness to join the social security fund in Thailand. The employees of the Company's subsidiaries in Singapore are participated in the national pension scheme. The relevant subsidiaries are required to contribute certain percentages of the monthly salaries of their current employees to the central provident fund.

The employer's contributions to the retirement benefits scheme charged to consolidated income statement and the forfeited voluntary contributions credited to the consolidated income statement amounted to approximately HK\$7,592,000 (2008: HK\$5,138,000) and HK\$31,000 (2008: HK\$12,000) respectively for the year ended 31 March 2009.

35. Related Party Transactions

Apart from the amount due from an associate as disclosed in note 22, during the year the Group paid rentals and building management fees of approximately HK\$2,437,000 (2008: HK\$2,361,000) in respect of the Group's office premises, showrooms and warehouses to a company in which certain shareholders and directors of the Company have significant beneficial interests.

Compensation of key management personnel

The remuneration of key management during both years were disclosed in note 11. The remuneration of key management is determined by the Company's remuneration committee having regard to the performance of individuals and market trends.

36. Major Non-cash Transactions

During the year, the Group capitalised the amount due from an associate of HK\$5,000,000 as additional paid-up capital of the associate. In addition, the Group utilised approximately HK\$4,110,000 of deposits paid for acquisition of property, plant and equipment.

37. Particulars of Subsidiaries

Details of the Company's subsidiaries at 31 March 2009 and 2008 are as follows:

| Name of company | Place of incorporation/ establishment and operations | Nominal value of issued/ registered capital | Proportion of nominal value of issued capital/registered capital held by the Company | | Principal activity |
|--------------------------------|--|---|---|------|--|
| Name of company | and operations | | 2009 | 2008 | T initial activity |
| Decca Investment Limited | British Virgin Islands | 10,000 shares of US\$1 each | 100% | 100% | Investment holding |
| Decca (Mgt) Limited ("DML") | Hong Kong SAR | 10 ordinary shares of HK\$100 each 145,600 non-voting deferred shares of HK\$100 each (Note a) | 100% | 100% | Management services |
| Decca Limited | Hong Kong SAR | 2 ordinary shares of HK\$1 each | 100% | 100% | Interior decoration works |
| Decca (HK) Limited | Hong Kong SAR | 2 ordinary shares of HK\$1 each | 100% | 100% | Trading of furniture |
| Decca (China) Limited | Hong Kong SAR | 100,000 shares of HK\$1 each | 100% | 100% | Investment holding and provision of subcontracting services to group companies |
| Decca Furniture Limited | Hong Kong SAR | 100,000 shares of HK\$1 each | 100% | 100% | Trading of furniture and investment holding |
| HBF (HK) Limited | Hong Kong SAR | 10,000 shares of HK\$1 each | 100% | 100% | Trading of furniture |

37. Particulars of Subsidiaries (continued)

| | Place of incorporation/ establishment | Nominal value of issued/ | Proportion of nominal value of issued capital/registered | | |
|---|---------------------------------------|---|--|------|---|
| Name of company | and operations | registered capital | capital held by the Company | | Principal activity |
| | | | 2009 | 2008 | |
| Decca Overseas (S) Pte. Ltd. | Republic of Singapore | 2 shares of SG\$1 each | 100% | 100% | Trading of furniture |
| HBF Showroom Pte. Ltd. | Republic of Singapore | 750,000 shares of SG\$1 each | 100% | 100% | Trading of furniture |
| Decca Furniture (USA) Inc. | United States of America | 10,000 shares of US\$0.01 each | 100% | 100% | Investment holding |
| Decca Hospitality Furnishings, LLC | United States of America | Capital contribution of US\$154,286 | 100% | 100% | Trading of furniture |
| Decca Contract Furniture, LLC | United States of America | Capital contribution of US\$1,000 | 100% | 100% | Trading of furniture |
| Bolier & Company, LLC | United States of America | Capital contribution of US\$1,000 | 55% | 55% | Trading of furniture |
| Decca Classic Upholstery, LLC (Note d) | United States of America | Capital contribution of US\$1,000 | 100% | 100% | Trading of furniture |
| 東莞達藝家私有限公司 (Note b) | PRC | RMB50,000,000 | 100% | 100% | Manufacture of furniture and decoration materials |
| 東莞益新家私裝飾有限公司 (Note c) | PRC | RMB3,600,000 | 100% | 100% | Manufacture of furniture and provision of after-sale services |
| Decca Furniture (Thailand) Limited | Thailand | 2,450 ordinary shares of Thailand Baht 100 each | 100% | 100% | Trading of furniture |

37. Particulars of Subsidiaries (continued)

| establishment of issued/ | | Nominal value of issued/ registered capital | Proporti nominal of issued capit capital held by | Principal activity | |
|---|-------------------|--|---|--------------------|--|
| | | | 2009 | 2008 | |
| Decca MFG (Thailand) Limited ("DMTL") (Note d) Decca Furniture | Thailand Denmark | 600,000 shares of Thailand Baht 100 each 125,000 shares | 100% (Note e) 100% | 80% | Manufacture and trading of furniture Trading of furniture |
| Europe Aps | | of Denmark Kroner 1 each | | | |
| Decca (Macau) Company Limited (Note d) | Macau SAR | 2 ordinary shares of Macau Pataca 15,000 each | 100% | 100% | Interior decoration work |

Notes:

- (a) The holders of the non-voting deferred shares are only entitled to dividends when the total dividends declared by DML for any financial year exceed HK\$1 trillion and, in the case of winding up of DML, are only entitled to receive a return of assets when the total value of assets of DML for distribution exceeds HK\$5 billion.
- (b) A wholly foreign owned enterprise established under the laws of the PRC.
- (c) A co-operative joint venture established under the laws of the PRC.
- (d) The companies were set up during the year ended 31 March 2008.
- (e) During the year, the Group acquired the remaining 20% equity interests in DMTL. After the acquisition of the additional interest in DMTL, DMTL becomes indirectly wholly owned subsidiary of the Company.

All the subsidiaries are owned indirectly by the Company except for Decca Investment Limited which is owned directly by the Company.

None of the subsidiaries had issued any debt securities during the year or at 31 March 2009 and 2008.