

(Stock Code: 01052)

INTERIM REPORT 2012



CONTENTS

FINANCIAL HIGHLIGHTS	2
FIVE YEARS FINANCIAL SUMMARY	3
CORPORATE PROFILE	4
LOCATION MAPS OF PROJECTS	6
MANAGEMENT DISCUSSION AND ANALYSIS	14
REPORT ON REVIEW OF INTERIM FINANCIAL	
INFORMATION	40
JNAUDITED INTERIM FINANCIAL INFORMATION	
Interim Condensed Consolidated Income Statement	41
Interim Condensed Consolidated Statement of	
Comprehensive Income	42
Interim Condensed Consolidated Balance Sheet	43
Interim Condensed Consolidated Statement of Cash	
Flows	45
Interim Condensed Consolidated Statement of	
Changes in Equity	46
Notes to the Condensed Consolidated Interim	
Financial Information	48
OTHER INFORMATION	66
CORPORATE AND INVESTOR RELATIONS	
INFORMATION	70

FINANCIAL HIGHLIGHTS

RESULTS HIGHLIGHTS FOR THE FIRST HALF OF 2012



Revenue* RMB 701 million



Gross profit* RMB 477 million



Gross margin* 67.9%



Operating profit RMB 464 million



Profit attributable to shareholders of the Company RMB 243 million



Earnings per share RMB 0.1452



Total assets RMB 19.14 billion



Net assets per share RMB 4.78

FIVE YEARS FINANCIAL SUMMARY

INCOME STATEMENT

for six months ended 30 June

(RMB million)	2012	2011	2010	2009	2008
Revenue Profit attributable to shareholders	701	623	571	447	449
of the Company	243	254	238	155	300
Earnings per share	RMB0.1452	RMB0.1521	RMB0.1423	RMB0.0929	RMB0.1793

BALANCE SHEET

(RMB billion)	30 June 2012	31 December 2011	31 December 2010	31 December 2009	31 December 2008
Total Assets	19.14	16.15	13.84	12.15	10.72
Total Liabilities	9.05	6.19	4.16	2.69	1.85
Equity attributable to shareholders of the Company	8.00	7.93	7.81	7.62	7.41
Net assets per share to shareholders of the Company	RMB4.78	RMB4.74	RMB4.67	RMB4.55	RMB4.43

FINANCIAL RATIOS

	30 June 2012	31 December 2011	31 December 2010	31 December 2009	31 December 2008
Return on equity attributable to shareholders of the Company	6.08%	7.04%	6.84%	5.02%	7.20%
Interest coverage	5 times	8 times	20 times	15 times	15 times
Gearing ratio ¹	41.4%	28.4%	8.4%	Net cash position	Net cash position
Debt ratio ²	47.3%	38.3%	30.0%	22.2%	17.3%

¹ net debts ÷ total capitalization

total liabilities ÷ total assets

CORPORATE PROFILE



CORPORATE PROFILE

Yuexiu Transport Infrastructure Limited ("Company") (formerly known as GZI Transport Limited) (collectively, "Group") are principally engaged in investment, operation and management of toll expressways and bridges in Guangdong Province and other high-growth provinces in the People's Republic of China ("PRC"). The Company's substantial shareholder, Guangzhou Yue Xiu Holdings Limited is a state-owned enterprise under the supervision of the State-owned Assets Supervision and Administration Commission ("SASAC") of the Guangzhou Municipal People's Government.

As at 30 June 2012, the Group had a total of 12 investments in its operating expressways and bridge projects which included Guangzhou Northern Second Ring Expressway ("GNSR Expressway"), Guangzhou Western Second Ring Expressway ("GWSR Expressway"), Guangzhou Northern Ring Road ("Northern Ring Road"), Guangdong Humen Bridge ("Humen Bridge"), Shantou Bay Bridge and Qinglian Expressway ("Qinglian Expressway"), all of which are located within Guangdong Province; Xian to Lintong Expressway in Shaanxi Province ("Xian Expressway"); Cangyu Expressway in Guangxi Zhuang Autonomous Region ("Cangyu Expressway"); Jinbao Expressway in Tianjin Municipality ("Jinbao Expressway"); Han-Xiao Expressway in Hubei Province ("Han-Xiao Expressway"), Changzhu Expressway in Hunan Province ("Changzhu Expressway") and Weixu Expressway in Henan Province ("Weixu Expressway").

As at 30 June 2012, total length of the Group's subsidiaries was 259.1 km, attributable length of the Group's associates/jointly controlled entity was 77.3 km, the total attributable length of expressways and bridges was 301.3 km. Moreover, the Group has also invested in a terminal project located in the Chishuixu operation area of the Wuzhou port ("Wuzhou Port").





1



Humen Bridge

is an expressway of approximately 15.8 km long with a six-lane suspension bridge linking Panyu District of Guangzhou Municipality and Dongguan City. Its two ends are connected to the GS Superhighway and Guangzhou Zhuhai Eastern Expressway.

2



GNSR Expressway

is a six-lane 42.5 km expressway with nine intersections which connects eleven provincial, national highways and expressways in the north of Guangzhou Municipality.

3



Northern Ring Road

is located in the urban area of Guangzhou City with total length of approximately 22.0 km with six lanes. It links the GS Superhighway in the east and the Guangzhou Foshan Expressway in the west.

4



Qinglian Expressway

consists of an expressway of approximately 215.2 km long with four lanes and a Class II Highway of approximately 253.0 km long with two lanes. They are located in the northwestern part of Guangdong Province and is a major access connecting Guangdong Province and Hunan Province.

5



GWSR Expressway

is a 42.1 km expressway with six lanes in dual direction which connected to GNSR Expressway, Jingzhu Expressway, Guanghua Expressway, New Airport Expressway, Guangsan Expressway and National Highways 324, 321,105,106,107.

6



Shantou Bay Bridge

is a six-lane bridge of approximately 6.5 km long, located in the eastern entrance of Shantou Harbour which connects Shenshan Expressway in the west and stretches over Shantou Harbour Huangsha Bay Sea Route linking Shanfen Expressway.



7



Xian Expressway

is a section of Xian Tongguan Expressway, a part of National Highway G045 between Lianyungang and Huoerguosi with a total length of approximately 20.1km with four lanes and intersects with Rao Cheng Expressway. It is also a major access connecting Xian City to the world famous historical relics and scenic spots such as Terra-Cotta Warriors and Huaqing Hot Spring.





Cangyu Expressway

is located in Cangwu County of Wuzhou City in Guangxi Zhuang Autonomous Region, linking the Cangwu County of Guangxi Zhuang Autonomous Region with the Yunan County of Guangdong Province. It also forms a part of the GuangWu Expressway (from Guangzhou to Wuzhou) of approximately 23.3 km long with four-lane dual direction.

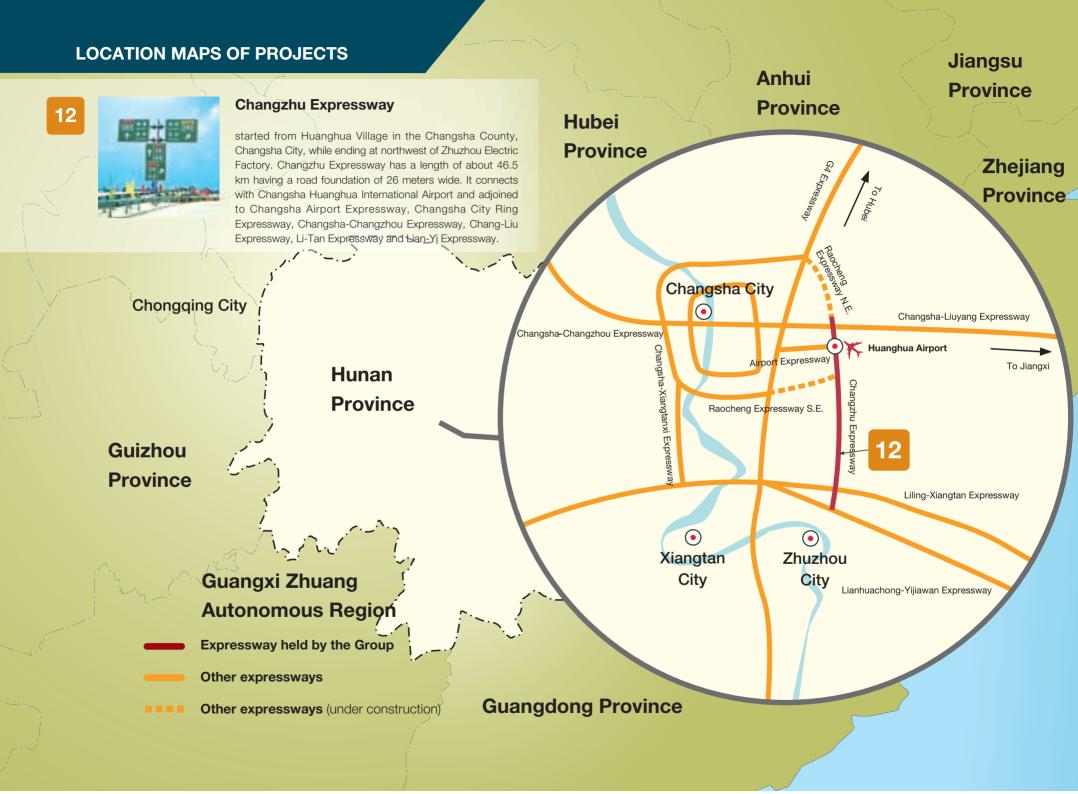


Wuzhou Port

The port of Wuzhou is situated at the Xijiang Gold Water-course in the PRC and is a main inland port at Xijiang. Located 8.2 km upstream from the dam site at Changzhou Water Conservancy Hub in Wuzhou City, the Wuzhou Port has five 2,000-tonne berths with designed annual handling capacity of 1,980,000 tonnes. The Class 1 Port Entry Highway adjoins to the Class 2 Nanwu Highway at the Kong Liang area, and the entry to the Class 1 Port Entry Highway is about 6 km to the Baomao Expressway. A railway line which is exclusively used to enter the Wuzhou Port connects the Luozhan Railway.

LOCATION MAPS OF PROJECTS Expressway held by the Group Other expressways Liaoning **Province Beijing City** To Beijing Jinji Expressway Jingjintang Expressway Hebei Tianjin City **Province** Jinghu Expressway Binbao Expressway 10 Tangjin Expressway Jinbao Expressway (Hebei section) Waihuan Lane Binhai New Area Jinbin Expressway Jinjin Expressway **Shandong Province** To Shanghai **Bohai Sea** Jinbao Expressway is located in the west of Tianjin Municipality, intersecting with Hebei Province, and linking the Jinbao Expressway (Hebei section), Jinjin Expressway, Jinghu Expressway and Tianjin Waihuan Lane etc, with length of approximately 23.9km with four-lane dual direction.

LOCATION MAPS OF PROJECTS Shandong Province Han-Xiao Expressway started from Huangpi District, Wuhan City and ended at Xiaonan District, and its connection with Wuhan Tianhe Airport (Airport Northern Extension) has opened to traffic since 18 November 2011. The total length is 38.5 km. Han-Xiao Expressway also connects with Wuhan Airport Expressway, G4 Expressway, Wuhan Raocheng Expressway, Daijiashan-Huangpi Expressway and Xiaoxiang Expressway. Xiaoxiang Expressway Henan Xiaogan City Shaanxi **Province** Han-Xiao Expressway **Province** Daijiashan-Huangpi Expressway Airport Northern Tianhe Airport Wuhan Raocheng Expressway Airport Expressway Tianxingzhou Bridge **Huanggang City Wuhan City** Wuhan-Huangshi Expressway Jingzhou City Wuhan Third Ring Road **Chongqing City** Hubei Wuhan Raocheng Expressway **Province Huangshi City** Xianning City Hunan **Province Expressway held by the Group** Other expressways Other expressway (under construction) Jiangxi Province





INTERIM RESULTS AND DIVIDEND

The toll revenue of the Group for the first half of 2012 (the "Reporting Period") was RMB 701.4 million, representing an increase of 12.5 percent over the same period in 2011; profit attributable to shareholders of the Company was RMB 243.0 million, representing a decrease of 4.5 percent over the same period in 2011.

The Board resolved to declare an interim dividend for 2012 of HK\$0.09 per share, which is equivalent to approximately RMB 0.0735952 per share (interim period of 2011: HK\$0.10 per share, which is equivalent to approximately RMB 0.0825196 per share).

BUSINESS REVIEW

Summary information of operating toll roads and bridges

	Toll Mileage	Width (lanes)	Toll Station(s)	Road Type	Attributable Interest (%)	Remaining Operating Term (years)
Subsidiaries						
GNSR Exressway	42.5	6	9	Expressway	60.00	20
Xian Expressway	20.1	4	3	Expressway	100.00	4
Jinbao Expressway	23.9	4	3	Expressway	60.00 (1)	18
Cangyu Expressway	23.3	4	1	Expressway	100.00	18
Han-Xiao Expressway	38.5	4	2	Expressway	90.00	25
Changzhu Expressway	46.5	4	5	Expressway	90.00	28
Weixu Expressway ⁽²⁾	64.3	4	2	Expressway	100.00	23
Associates and						
Jointly Controlled Entity	15.0	0	4	Outro profess Differe	07.70 (3)	47
Humen Bridge	15.8 22.0	6	4	Suspension Bridge	27.78 ⁽³⁾	17
Northern Ring Road	42.1	6	10	Expressway	24.30	11 Danding
GWSR Expressway ⁽⁴⁾	42.1	6	5	Expressway	35.00	Pending Approval
Shantou Bay Bridge	6.5	6	1	Suspension Bridge	30.00	16
Qinglian Expressway	215.2	4	17	Expressway	23.63	22

- The Group holds 60% of the attributable interests; profit sharing ratio: 90% up to 2012, 40% from 2013 to 2015, 60% from 2016 onwards. (1)
- (2)The entire interest of the expressway was successfully acquired on 28 May 2012 and included in the analysis for operating projects of the Group in June 2012.
- The profit sharing ratio was 18.446% from 2010 onwards. (3)
- The operating term of the GWSR Expressway is pending for approval by the relevant departments. (4)

Toll summary of toll roads and bridges

For the six months ended 30 June 2012

	Average dai	ly toll			
	traffic volu	ime	Average daily toll revenue		
	The				
	first half		The		
	of 2012	YoY	first half	YoY	
	(no. of	Change	of 2012	Change	
	vehicles)	%	(RMB'000)	%	
Subsidiaries					
GNSR Expressway	106,788	3.4%	1,900.31	-2.0%(1)	
Xian Expressway	47,623	5.5%	636.66	5.5%	
Jinbao Expressway ⁽²⁾	24,524	3.8%	334.91	-15.3%	
Cangyu Expressway	12,358	16.2%	306.75	6.1%	
Han-Xiao Expressway	11,875	25.8%	261.54	20.3%	
Changzhu Expressway	10,714	24.8%	309.79	31.9%	
Weixu Expressway ⁽³⁾	10,515	22.5%	658.96	21.3%	
Associates and					
Jointly Controlled Entity					
Humen Bridge	75,439	6.4%	2,849.18	1.1%	
Northern Ring Road	189,180	10.0%	1,616.28	-0.8%(1)	
GWSR Expressway	33,965	5.5%	707.98	-1.6%(1)	
Shantou Bay Bridge	15,875	10.1%	578.79	7.7%	
Qinglian Expressway ⁽⁴⁾	24,344	13.3%	1,566.68	24.6%	

- Affected by the slowdown of macro-economy and the implementation of the unified toll fee standards since 1 June 2012, the three projects located in Guangzhou, namely, GNSR Expressway, Northern Ring Road and GWSR Expressway, recorded slight declines in average daily toll revenue.
- There was a change in the pattern of regional traffic volume since the opening of the Binbao Expressway, which runs parallel to this project. (2)The decrease in the proportion of long-distance traffic volumes resulted in a decrease in toll revenue as compared with the same period last year. As of June 2012, the bypassing effect was gradually stabilized.
- First split data are hereby used uniformly for average daily toll traffic volume and average daily toll revenue of Weixu Expressway. For the second split, please refer to 'Financial Review'.
- With the completion and opening of the Yilian Expressway connecting to the northern section of Qinglian Expressway on 25 September 2011, the transit function of Qinglian Expressway became increasingly obvious, promoting the rapid growth in traffic volume and toll revenue.

Toll roads and bridges

Quarterly analysis of average daily toll traffic volume for the first half of 2012

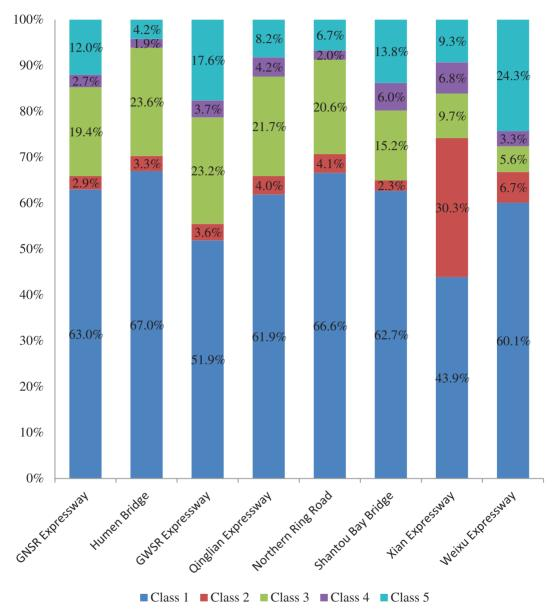
	Average daily toll traffic volume of the first quarter (no. of vehicles)	Average daily toll traffic volume of the second quarter (no. of vehicles)
Subsidiaries		
GNSR Expressway	108,032	105,543
Xian Expressway	43,447	51,800
Jinbao Expressway	22,191	26,856
Cangyu Expressway ⁽¹⁾	14,780	9,937
Han-Xiao Expressway	12,192	11,558
Changzhu Expressway	10,286	11,143
Weixu Expressway	10,919	10,111
Associates and Jointly Controlled Entity		
Humen Bridge	75,123	75,755
Northern Ring Road	181,642	196,717
GWSR Expressway	33,298	34,631
Shantou Bay Bridge	16,576	15,175
Qinglian Expressway ⁽¹⁾	27,349	21,339

During the Spring Festival, the traffic volume of Cangyu Expressway (being an important road connecting Guangdong Province and Guangxi Province) and Qinglian Expressway (being an important road connecting Guangdong Province and Hunan Province) grew significantly, resulting in a much higher average daily toll traffic volume in the first quarter than that in the second quarter.

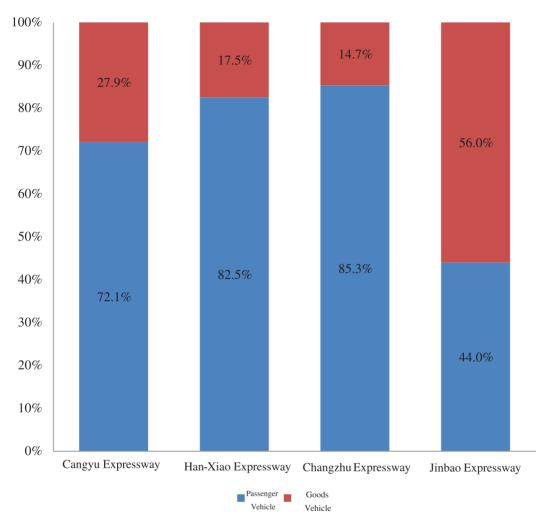
Vehicle type analysis for the first half of 2012

As at the end of June 2012, the expressways and bridges invested and operated by the Group were widely distributed in seven provinces/municipalities including Guangdong, Guangxi, Hunan, Hubei, Shaanxi, Henan and Tianjin. During the Reporting Period, according to the vehicle type classification, which was based on the location where the Group invested and operated its projects, the vehicle types of projects operated in the provinces of Guangdong, Shaanxi and Henan were classified as class 1 to class 5, for projects operated in other areas, the vehicle types were classified into passenger (vehicle) and goods (vehicle).

Vehicle type analysis (by traffic volume) for projects operating in the provinces of Guangdong, Shaanxi and Henan for the first half of 2012







Summary of operating performance

Macroeconomic environment

During the reporting period, facing complicated and challenging international and domestic economic situations, the Chinese government implemented active fiscal policies and stable monetary policies and strengthened the polices in advance, thereby keeping the steady growth trend of the national economy, and the stabilization and advancement of economic development. According to preliminary estimation, in the first half year, China's GDP reached RMB 22.7098 trillion, indicating a growth of 7.8% year-on-year.

The smooth operation of the domestic economy in general led to stable aggregate traffic demand, the traffic volumes of passenger vehicles and freight vehicles on expressways continued to grow, and the nationwide total traffic volume of passenger vehicles and freight vehicles grew by 8.7% and 14% respectively in the first half of 2012 when compared with the same period of last year.

During the reporting period, Guangdong Province continued to promote industrial restructuring and upgrading and the coordinated development of various regions, and under the dual pressures of "Stable Growth" and "Structural Adjustment", the GDP of the whole province reached RMB 2,620.092 billion, grew by 7.4 percent year-on-year, which was lower than the national average for the same period. The economic development in regions where the projects in which the Group had controlling interest (including Shaanxi, Tianjin, Guangxi, Hunan, Hubei and Henan) remained fast growing, the GDP in the first half year grew by 13%, 14.1%, 11.4%, 11.5%, 11.7% and 10.3% respectively, all of which were higher than the national average growth rate for the same period. (Source: National and Provincial Bureaus of Statistics, Ministry of Transport)

(Unit: RMB 100 million)

		Guangdong	Shaanxi	Tianjin A	Guangxi utonomous	Hunan	Hubei	Henan
	National	Province	Province	City	Region	Province	Province	Province
GDP in the first half of 2012 GDP growth rate in	227,098	26,200.92	6,616	5,864.94	5,329.54	9,909.40	9,885.40	13,530.55
the first half of 2012	7.8%	7.4%	13.0%	14.1%	11.4%	11.5%	11.7%	10.3%
GDP growth rate in the first half of 2011	9.6%	10.1%	13.7%	16.6%	12.3%	13.4%	14.1%	11.2%

Policy environment of the toll road sector

On 14 June 2011, the five State ministries and commissions led by Ministry of Transport, National Development and Reform Commission and Ministry of Finance, jointly issued the "Notice concerning the commencement of rectification of non-compliance at toll road projects" (《關於開展收費公路專項清理工作的通知》), calling for a one-year nationwide clean-up campaign in the toll road sector to regulate and clean up various irregularities and non-compliance acts in the toll road sector. To date, rectification of noncompliance of toll road projects has been completed in stages, the relevant Provincial (Municipal) governments had enacted and implemented specific rectification measures.

On 31 May 2012, Guangdong Price Administration Bureau (廣東省物價局) and Guangdong Transport Department (廣東省交通運 輸廳) jointly issued the Notice on the Implementation of the Unified Toll Fee Standards for All Expressways in the Province(《關於實 施統一全省高速公路車輛通行費收費標準的通知》), requiring the unified toll fee standards to be implemented on all expressways in Guangdong Province starting from 00:00 on 1 June 2012: (1) the basic toll rate for expressways with four lanes shall be RMB 0.45 per km (standard vehicle), the basic toll rate for expressways with six or more lanes shall be RMB 0.60 per km (standard vehicle), the charging factor for each Class 1 to Class 5 vehicles shall be 1, 1.5, 2, 3 and 3.5, respectively; (2) half of the average length of rampways for connecting interchange will be counted as toll mileage, the length of each ramp-way shall be measured from the central pole of the ramp-way toll station to the junction between the ramp-way and the main road; (3) RMB 1 is the minimum charging unit, rounded to the nearest whole number.

The basic toll rate and charging factor for the expressways invested and operated by the Group in Guangdong are in compliance with above requirements. However, some of the Guangdong projects will be affected by toll ramp adjustments, yet official documents have not been received so far.

Progress of investments

During the reporting period, the relevant approval procedure for the equity transfer of Weixu Expressway project in Henan was completed, and the new project company obtained its business license on 28 May 2012 and became a wholly-owned subsidiary of the Group and was taken over by the Group. Meanwhile, the Group continued to strengthen its investment expansion efforts to identify and reserve some quality expressway projects, and would proceed with the acquisition of selective projects.

Performance of expressways and bridges

Subsidiaries

GNSR Expressway

During the reporting period, the average daily toll traffic volume was 106,788 vehicles and the average daily toll revenue was RMB 1,900,000, representing an increase of 3.4% and a decrease of 2.0%, respectively, when compared with the first half of 2011.

During the reporting period, benefiting from the increasing growth of car ownership and the increasing willingness of passenger travel, the traffic volume of Class I vehicles passing through the GNSR Expressway showed a faster growth momentum, but the traffic volume of Class II to Class V vehicles decreased under the impact by factors such as macroeconomic slowdown and restriction on cargo vehicle traffic due to repair works on surrounding roads, which resulted in a change in the mix of vehicle types. This, together with the unified toll fee standards for vehicle toll fees implemented on the expressways in Guangdong Province since 1 June 2012, resulted in a slight increase in average daily toll traffic volume and a slight decrease in average daily toll revenue during the reporting period.

Xian Expresswav

During the reporting period, the average daily toll traffic volume was 47,623 vehicles and the average daily revenue was RMB 637,000, representing an increase of 5.5% and 5.5% respectively when compared with the first half of 2011.

Benefiting from the gradual improvement in the conditions of surrounding road networks and fast development of Shaanxi tourism, the average daily toll traffic volume and toll revenue of Xian Expressway continued to maintain steady growth during the reporting period.

Jinbao Expressway

During the reporting period, the average daily toll traffic volume was 24,524 vehicles and the average daily toll revenue was RMB 335,000, representing an increase of 3.8% and a decrease of 15.3%, respectively, when compared with the first half of 2011.

During the reporting period, the average daily traffic volume of Jinbao Expressway continued to maintain steady growth, but the toll revenue decreased on year-on-year basis, which was mainly due to the change of regional traffic volume structure arising from the opening of Binbao Expressway at the end of 2010, which resulted in a decrease in the traffic volume with long-distance gains. As indicating by the traffic data during the first half of 2012, the bypassing effect was gradually stabilized currently.

Cangyu Expressway

During the reporting period, the average daily toll traffic volume was 12,358 vehicles and the average daily toll revenue was RMB 307,000, representing an increase of 16.2% and 6.1%, respectively, when compared with the first half of 2011.

Benefiting from driving factors such as rapid regional economic growth, gradual improvement in surrounding road networks and repair works of Xijiang River Bridge in Wuzhou, the average daily toll traffic volume and toll revenue of Cangyu Expressway continued to maintain steady growth during the reporting period. The significant higher increase in the growth of toll traffic volume than the growth in toll revenue was mainly due to the change in the mix of vehicle types as a result of the significantly faster growth in passenger vehicles than cargo vehicles.

Han-Xiao Expressway

During the reporting period, the average daily toll traffic volume was 11,875 vehicles and the average daily toll revenue was RMB 262,000, representing an increase of 25.8% and 20.3%, respectively, when compared with the first half of 2011.

Benefiting from positive driving factors such as rapid regional economic growth, gradual relocation of the Hanzhengjie small commodity market to the Hankou North Wholesale City, the opening of the airport north connection line, together with strengthening of publicity and improvement of signage by Han-Xiao Expressway, the average daily toll traffic volume and toll revenue of Han-Xiao Expressway rose significantly on year-on-year basis during the reporting period.

Changzhu Expressway

During the reporting period, the average daily toll traffic volume was 10,714 vehicles and the average daily toll revenue was RMB 310,000, representing an increase of 24.8% and 31.9%, respectively, when compared with the first half of 2011.

During the reporting period, through improvements in signage, strengthening publicity efforts and enhancement in operating service standards by Changzhu Expressway, more and more drivers and passengers became familiar with the Changzhu Expressway and chose to use this road section. This, together the positive driving factors such as rapid regional economic growth and official full operation of the Zhuzhou Fangte amusement park, resulted in a significant increase year-on-year in daily toll traffic volume and toll revenue.

Weixu Expressway

During the reporting period, the average daily toll traffic volume was 10,515 vehicles and the average daily toll revenue was RMB 659,000, representing an increase of 22.5% and 21.3% (Data here are from first split, while for second split please refer to 'Financial Review'), respectively, when compared with the first half of 2011.

Upon the takeover of Weixu Expressway by the Group on 28 May 2012, the average daily toll traffic volume and toll revenue of Weixu Expressway maintained a favourable growth trend, and the operation was in line with expectation. Weixu Expressway will become a new source of profit growth for the Group.

Associates and jointly controlled entity

Humen Bridge

During the reporting period, the average daily toll traffic volume was 75,439 vehicles and the average daily toll revenue was RMB 2,849,000, representing an increase of 6.4% and 1.1%, respectively, when compared with the first half of 2011.

Benefiting from the continuous growth of car ownership and increasing willingness of passenger travel, the traffic volume of Class 1 vehicles of Human Bridge recorded rapid growth during the reporting period, however, the traffic volume of Class 5 vehicles has declined due to the slowdown of regional economy, which led to changes in the mix of vehicle types, resulting in a smaller growth in average daily toll revenue than the growth in average daily toll traffic volume.

Northern Ring Road

During the reporting period, the average daily toll traffic volume was 189,180 vehicles and the average daily toll revenue was RMB 1,616,000, representing an increase of 10.0% and a decrease of 0.8%, respectively, when compared with the first half of 2011.

Benefiting from the continuous growth of car ownership and the rapid expansion of the Guangzhou City, the role of Northern Ring Road in city traffic function becomes more significant. During the reporting period, traffic volume of Class 1 vehicles recorded rapid growth, however, the traffic volume of Class 3 to 5 vehicles experienced a decrease year-on-year due to the slowdown of regional economic growth, which led to changes in the mix of vehicle types, thus resulting in more rapid growth in average daily toll traffic volume and a slight decrease in the average daily toll revenue.

GWSR Expressway

During the reporting period, the average daily toll traffic volume was 33,965 vehicles and the average daily toll revenue was RMB 708,000, representing an increase of 5.5% and a decrease of 1.6%, respectively, when compared with the first half of 2011.

Benefiting from the continuous growth of car ownership and increasing willingness of passenger travel, the traffic volume of Class 1 vehicles using the GWSR Expressway recorded rapid growth, however, the traffic volume of Class 2 to 4 vehicles decreased when compared with the same period last year, which was attributable to the slowdown of macroeconomic growth and restriction on cargo vehicle traffic due to repair works on surrounding roads, which led to changes in the mix of vehicle types. This, together with the unified the toll fee standards for vehicle toll fees implemented on the expressways in Guangdong Province since 1 June 2012, led to year-on-year growth in average daily toll traffic volume and a slight decrease in the average daily toll revenue.

Shantou Bay Bridge

During the reporting period, the average daily toll traffic volume was 15,875 vehicles and the average daily toll revenue was RMB 579,000, representing an increase of 10.1% and 7.7%, respectively, when compared with the first half of 2011.

Benefiting from the industry shift and the rapid growth of car ownership in the surrounding regions and the positive effect of the implementation of collecting toll by weight policy since October 2011 in eastern Guangdong regions, the average daily toll traffic volume and toll revenue of Shantou Bay Bridge showed more rapid growth year-on-year during the reporting period.

Qinglian Expressway

During the reporting period, the average daily toll traffic volume was 24,344 vehicles and the average daily toll revenue was RMB 1,567,000, representing an increase of 13.3% and 24.6%, respectively, when compared with the first half of 2011.

The completion and opening of the Yilian Expressway, which connected to northern section of Qinglian Expressway, on 25 September 2011, which enhanced the transit transport function of the Qinglian Expressway, such that the average daily toll traffic volume and toll revenue maintained more rapid growth during the reporting period.

FINANCIAL REVIEW

Key operating results figures

	Six months en	ded 30 June		
	2012	2011	Change	
	RMB'000	RMB'000	%	
Toll Revenue	701,425	623,333	12.5	
Gross profit of toll collection	476,512	434,647	9.6	
Operating profit	464,493	365,555	27.1	
Earnings before interests, tax,				
depreciation and amortization ("EBITDA")1	725,065	577,935	25.5	
Finance costs	(132,190)	(44,928)	194.2	
Share of results of associates	96,795	75,972	27.4	
Share of result of a jointly controlled entity	3,942	10,480	-62.4	
Profit attributable to shareholders				
of the Company	243,018	254,460	-4.5	
Basic and diluted earnings per share	RMB0.1452	RMB0.1521	-4.5	
Interim dividends	123,137	138,069		
	, i			
1 EBITDA includes profit from associates and jointly controlled entity and exclu-	ides non-cash gains and	losses		

Analysis of operating results

The global and domestic financial instability and economic downturn in the previous year continued in the Reporting Period. Apart from the external macro-economic impacts, toll operators directly face challenges from the various fiscal and administrative policies imposed by the Central Government such as the special investigation on toll roads per the "Five Ministries Notice" started on 14 June 2011; the implementation of "Toll-by-Weight" standards; the continual implementation of "Green Passage toll free policy" with widening scope and other industry policies and measures which have created impacts and at the same time brought opportunities to the Group. Weixu Expressway was consolidated to the Group in late May 2012 and has contributed RMB18.9 million to toll revenue and RMB3.6 million to profit attributable to shareholders of the Company in the Reporting Period. With the commencement of operation of its Airport North Extension since November 2011, toll revenue of Han-Xiao Expressway grew 21.0 percent in the Reporting Period to RMB47.6 million. After the consolidation of Changzhu Expressway in the second half of 2011, although the Group has continued to share its 2012 half year loss of RMB40.1million as it is still in its cultivation period (commenced toll operation only in August 2010), yet it has brought in toll revenue of RMB56.4 million in the Reporting Period. The opening of the Liannan section of Qinglian Expressway early in 2011 followed by the opening of Yilian Expressway on 25 September 2011 have boosted the toll revenue of Qinglian Expressway by 24.3 percent to RMB286.0 million in the Reporting Period. Shantou Bay Bridge began to adopt Toll-by-Weight since 20 October 2011 and its toll revenue grew 8.3 percent to RMB105.3 million. Despite the macroeconomic slowdown leading to a decline in the ratio of truck traffic, Humen Bridge could still record a 1.6 percent rise in toll revenue to RMB518.6 million in the Reporting Period. Jinbao Expressway continued to be affected by the diversion effect from Binbao Expressway causing its toll revenue to decline by 14.8 percent to RMB61.0 million in the Reporting Period, however management believed the diversion effect is going to be stable. GNSR Expressway, GWSR Expressway and Northern Ring Road were affected by both the macro-economic slowdown and the uniform toll standards on mileage adjustments under specific requirements implemented for expressways in Guangdong Province since 1 June 2012, thereby causing toll revenue of these three expressways to decline. In the Reporting Period, GNSR Expressway, GWSR Expressway and Northern Ring Road recorded drop in toll revenue of 1.4 percent, 1.1 percent and 0.7 percent respectively.

The various macro-economic control measures imposed by the Central Government since 2011 affecting lending rates of financial institutions have increased the total average interest rates of the Group's finance costs in the Reporting Period, from 5.40 percent in last period to 6.58 percent in the Reporting Period. With this interest rate hike, couple with new borrowings brought in from new acquisitions (both onshore project loans and offshore term loans), finance costs increased by 194.2 percent or RMB87.3 million in the Reporting Period. On 8 June 2012 and 6 July 2012, the lending rates of financial institutions were adjusted downward twice by The People's Bank of China. In view of this, management anticipates to enjoy lower effective interest rates in the coming year.

In the Reporting Period, GNSR Expressway's profit tax rate adjusted to 25.0 percent from 12.0 percent in 2011 with the expiration of its tax concession period. As Cangyu Expressway continue to record profit in the Reporting Period, deferred tax asset recorded in second half of 2011 being recognition of its historical unutilized tax losses was reversed proportionately in accordance to the relevant accounting standard and the reversed amount being RMB6.4 million.

Facing with both challenges and risks from internal and external macro environment, the Group is still working hard to increase the scale of operation of the Company through the acquisition of long-term returns of high-quality toll road projects, and dispersed geographical risk, strive for a long term and stable return for the shareholders' investment. In the Reporting Period, the Group's toll revenue increased by 12.5 percent to RMB701.4 million while profit attributable to the shareholders of the Company dropped 4.5 percent to RMB243.0 million. The Directors resolved to declare an interim dividend for 2012 of HK\$0.09 (2011: HK\$0.10) which is equivalent to approximately RMB0.0735952 (2011: RMB0.0825196) per share, represented an interim dividend payout ratio of 50.7 percent (2011: 54.3 percent).

Toll Revenue

The Group recorded toll revenue of RMB701.4 million in the Reporting Period represented a 12.5 percent growth over same period in 2011. Toll revenue contribution from the newly acquired Changzhu Expressway (full six months' toll revenue contribution in the Reporting Period) and Weixu Expressway (one month's toll revenue contribution in the Reporting Period) amounted to RMB56.4 million and RMB18.9 million respectively.

Analysis of toll revenue by each controlled toll project Controlled Toll Projects	Reporting Period RMB'000	Percentage of total %	First half of 2011 RMB'000	Percentage of total %	Change %
GNSR Expressway	345,857	49.3	350,896	56.3	-1.4
Xian Expressway	115,873	16.5	109,221	17.5	6.1
Jinbao Expressway	60,954	8.7	71,530	11.5	-14.8
Changzhu Expressway	56,380	8.0	N/A	N/A	N/A ⁽¹⁾
Cangyu Expressway	55,829	8.0	52,352	8.4	6.6
Han-Xiao Expressway	47,600	6.8	39,334	6.3	21.0
Weixu Expressway	18,932	2.7	N/A	N/A	N/A ⁽²⁾
Total	701,425	100.0	623,333	100.0	12.5

- Acquisition of Changzhu Expressway was completed on 27 June 2011. For comparison purpose, toll revenue from 1 January 2011 to 30 June 2011 amounted to RMB42.5 million by which the toll revenue in the Reporting Period was higher by 32.6 percent.
- Acquisition of Weixu Expressway was completed on 28 May 2012. For comparison purpose, toll revenue in the first half of 2012 amounted to RMB101.4 million compared to same period last year of RMB87.7 million, represented 15.6 percent growth.

GNSR Expressway accounted for 49.3 percent (same period in 2011: 56.3 percent) to the total toll revenue of the Group's controlled toll projects. Being affected by the macro-economic slowdown causing decline in ratio of truck traffic and with the uniform toll standards having been implemented for expressways in Guangdong Province since 1 June 2012, toll revenue of GNSR Expressway in the Reporting Period dropped slightly by 1.4 percent to RMB345.9 million.

Xian Expressway, ranked second in terms of toll revenue contribution. Driven by the development of the area's tourism industry, toll revenue of Xian Expressway grew 6.1 percent to RMB115.9 million which represented approximately 16.5 percent (same period in 2011: 17.5 percent) of the total revenue from the controlled toll projects.

Jinbao Expressway, ranked third in terms of toll revenue contribution, declined 14.8 percent in the Reporting Period to RMB61.0 million, represented approximately 8.7 percent (same period in 2011: 11.5 percent) of the total revenue from controlled toll projects. The drop was mainly due to the opening of the Binbao Expressway in December 2010 which slightly changed the structure of regional traffic volume. Management believed that the decline rate is going to be stable.

Changzhu Expressway was consolidated to the Group in the second half of 2011. It now ranked fourth in terms of toll revenue contribution, represented 8.0 percent of the total revenue from controlled toll projects. For comparison purpose, Changzhu Expressway's toll revenue in the Reporting Period amounted to RMB56.4 million, a 32.6 percent higher than the corresponding period in 2011.

Cangyu Expressway, ranked fifth in terms of toll revenue contribution, represented 8.0 percent (same period in 2011: 8.4 percent) of the total revenue from controlled toll projects. Cangyu Expressway posted revenue growth of 6.6 percent to RMB55.8 million in the Reporting Period.

Subsequent to the commencement of operation of its Airport North Extension in November 2011, Han-Xiao Expressway recorded an inspiring 21.0 percent growth in toll revenue which amounted to RMB47.6 million in the Reporting Period, represented approximately 6.8 percent of the total revenue from controlled toll projects (same period in 2011: 6.3 percent).

Weixu Expressway was consolidated to the Group in late May 2012. From date of consolidation up to the end of the Reporting Period, its toll revenue amounted to RMB18.9 million. For comparison purpose, toll revenue in the first half of 2012 amounted to RMB101.4 million compared to same period last year of RMB87.7 million, represented 15.6 percent growth. Pursuant to the requirements of the relevant industry regulatory authority in Henan Province, second split is implemented for toll revenue. As the second split result is yet to be confirmed, the Group has made reference to the second split ratio adopted in the draft completion audit report in respect of the acquisition of Weixu Expressway and provided a second split deduction in the toll revenue recognized in the Reporting Period.

Cost of services

In the Reporting Period, cost of services of the Group's toll highways amounted to RMB224.9 million (same period in 2011: RMB188.7 million), represented an increase of RMB36.2 million or 19.2 percent over same period in 2011. An analysis of the cost of services showed that cost of services from the newly acquired Changzhu Expressway (consolidated in second half of 2011) and Weixu Expressway (consolidated in late May 2012) in aggregate amounted to RMB27.0 million in the Reporting Period. Cost of services of the other controlled toll projects in aggregate increased by RMB9.3 million or 4.9 percent in the Reporting Period mainly due to increase in amortization of intangible operating rights which were amortized using the unit of usage method based on the actual traffic volume of the Reporting Period over the projected total traffic volume throughout the life of the project; and increase in other operating expenses from commencement of operation of Airport North extension of Hanxiao Expressway in November 2011.

Reporting Period RMB'000	Percentage of total %	First half of 2011 RMB' 000	Percentage of total %	Change %
105,173	46.7	101,304	53.7	3.8
34,903	15.5	36,912	19.6	-5.4
26,887	12.0	24,772	13.1	8.5
22,898	10.2	N/A	N/A	N/A
16,654	7.4	10,865	5.8	53.3
13,830	6.1	14,147	7.5	-2.2
4,071	1.8	N/A	N/A	N/A
224,416		188,000		19.4
497	0.3	686	0.3	N/A
224,913	100.0	188,686	100.0	19.2
	Period RMB'000 105,173 34,903 26,887 22,898 16,654 13,830 4,071 224,416	Period RMB'000 % 105,173 46.7 34,903 15.5 26,887 12.0 22,898 10.2 16,654 7.4 13,830 6.1 4,071 1.8 224,416 497 0.3	Period RMB'000 of total RMB'000 of 2011 RMB'000 105,173 46.7 101,304 34,903 15.5 36,912 26,887 12.0 24,772 22,898 10.2 N/A 16,654 7.4 10,865 13,830 6.1 14,147 4,071 1.8 N/A 224,416 188,000 497 0.3 686	Period RMB'000 of total RMB'000

The increment in cost of services of Xian Expressway in the Reporting Period of 8.5 percent or RMB2.1 million was mainly due to the increase in amortization of intangible operating rights related to construction cost of toll highways and bridges upgrade services capitalized in second half of 2011. The increment in cost of services of Han-Xiao Expressway in the Reporting Period of RMB5.8 million or 53.3 percent was mainly due to increase in amortization of intangible operating rights and other operating expenses as its Airport North Extension started operation in November 2011.

Gross profit

Gross profit of toll collection in the Reporting Period was increased by 9.6 percent to RMB476.5 million of which RMB33.5 million was contributed by Changzhu Expressway (consolidated in second half of 2011) and RMB14.9 million from Weixu Expressway (consolidated in late May 2012). Gross profit margin in the Reporting Period was 67.9 percent being 1.8 percentage point lower than first half of 2011.

Analysis of gross profit of toll collection	Reporting P	eriod	First half of 20	011
by each controlled toll project	Gross	Gross	Gross	Gross
	Profit	Margin	Profit	Margin
Controlled Toll Projects	RMB'000		RMB'000	
ONIOR	040.004	20.00/	0.40,500	74.40/
GNSR Expressway	240,684	69.6%	249,592	71.1%
Xian Expressway	88,986	76.8%	84,449	77.3%
Jinbao Expressway	26,051	42.7%	34,618	48.4%
Cangyu Expressway	41,999	75.2%	38,205	73.0%
Han-Xiao Expressway	30,946	65.0%	28,469	72.4%
Changzhu Expressway	33,482	59.4%	N/A	N/A
Weixu Expressway	14,861	78.5%	N/A_	N/A
	477,009	68.0%	435,333	69.8%
Others (1)	(497)	N/A	(686)	N/A
Total	476,512	67.9%	434,647	69.7%
(1) Included under-provision of cost of services of Class	1 Highways in 2010, adjuste	d in the Reporting Pe	eriod.	

General and administrative expenses

The Group's general and administrative expenses in the Reporting Period amounted to RMB92.4 million (same period in 2011: RMB75.9 million), represented an increase of RMB16.6 million or 21.8 percent over same period in 2011. Such increase was mainly attributed to the newly acquired Changzhu Expressway (consolidated in second half of 2011) which has added RMB5.1 million to the total general and administrative expenses in the Reporting Period; and increase in staff costs of approximately RMB10.0 million due to (1) additional manpower and increase in salary scale; and (2) adoption of new calculation basis of social security costs in accordance to relevant government policy.

Finance costs

The Group's finance costs in the Reporting Period amounted to RMB132.2 million (same period in 2011: RMB44.9 million), represented an increase of approximately 194.2 percent over same period in 2011. The increase was mainly due to (1) the finance costs from project loans of the new acquisitions, i.e. Changzhu Expressway (consolidated in second half of 2011) amounted to RMB62.5 million and Weixu Expressway (consolidated in late May 2012) amounted to RMB10.7 million; (2) finance costs from offshore loans obtained to fund the acquisition costs of Weixu Expressway in aggregate amounted to RMB7.6 million in the Reporting Period; and (3) increase in effective interest rates of the existing onshore project loans as a result of the various macroeconomic control measures imposed by the Central Government since 2011 affecting the best lending rates of financial institutions.

Share of results of associates and jointly controlled entity

The Group's share of post-tax profit less losses of associates has increased by 27.4 percent in the Reporting Period to RMB96.8 million. The increment was mainly due to the improvement in the operating results of Qinglian Expressway in the Reporting Period with the Group's attributable share in its loss narrowed down by 70.0 percent to RMB7.0 million. Qinglian Expressway is still in its cultivation period and operating loss is within our normal expectation. Human Bridge, Northern Ring Road and Shantou Bay Bridge have recorded positive growth in the Reporting Period while share of post-tax profit of jointly controlled entity dropped 62.4 percent to RMB3.9 million in the Reporting Period.

Share of post-tax profit of Human Bridge in the Reporting Period amounted to RMB57.3 million, a 3.3 percent increase over same period in 2011. Despite macro-economic slowdown causing decline in ratio of truck traffic, toll revenue at the project company level still posted a growth of 1.6 percent to RMB518.6 million in the Reporting Period.

Share of post-tax profit from Northern Ring Road in the Reporting Period improved 4.6 percent to RMB30.6 million while toll revenue at the project company level slightly declined 0.7 percent to RMB294.2 million due to the macro-economic slowdown causing decline in ratio of truck traffic and also starting 1 June 2012, Guangdong Province has implemented the provincial unified toll collection policy on expressways.

Share of post-tax profit of Shantou Bay Bridge in the Reporting Period amounted to RMB15.9 million, represented a 8.0 percent rise as compared to first half of 2011. With the adoption of Toll-by-Weight since 20 October 2011, toll revenue at project company level grew by 8.3 percent to RMB105.3 million.

In the Reporting Period, the share of loss of Qinglian Expressway narrowed down to RMB7.0 million, represented an improvement of 70.0 percent. Toll revenue at the project company level posted a growth of 24.3 percent to RMB286.0 million in the Reporting Period. Management believed that the opening of the Liannan section of Qinglian Expressway early in 2011 and Yilian Expressway in 25 Sept 2011 will further boost the toll revenue of Qinglian Expressway which is anticipated to become a more meaningful contributor to the Group's profitability.

Due to the macro-economic slowdown causing decline in ratio of truck traffic and also starting 1 June 2012, Guangdong Province has implemented the provincial unified toll collection policy on expressways, toll revenue of GWSR Expressway at the project company level dropped 1.1 percent to RMB128.9 million in the Reporting Period and share of its post-tax profit declined 62.4 percent to RMB3.9 million in the Reporting Period due to increase in finance costs with effective interest rate surged from 5.27 percent to 6.51 percent.

	Profit	Revenue ⁽¹⁾		Share of results	
Analysis of share of results of associates and	Sharing	Reporting	YoY	Reporting	YoY
jointly controlled entity and respective revenue	ratio	Period	change	Period	change
	%	RMB'000	%	RMB'000	%
Associates					
Humen Bridge	18.446	518,640	1.6	57,294	3.3
Northern Ring Road	24.3	294,167	-0.7	30,639	4.6
Shantou Bay Bridge	30.0	105,340	8.3	15,905	8.0
					loss
Qinglian Expressway	23.63	285,956	24.3	(7,043)	decrease 70.0
Sub-total		1,204,103	6.2	96,795	27.4
Jointly controlled entity					
GWSR Expressway	35.0	128,852	-1.1	3,942	-62.4
Total		1,332,955	5.4	100,737	16.5
(1) Represented figures at the respective project companies' leve	əl				

Income tax expense

Total income tax expense of the Group in the Reporting Period amounted to RMB142.3 million, represented an increase of RMB65.4 million or 85.0 percent in the Reporting Period. During the five year transition period provided by the New Corporate Income Tax Law ("CITL") of the PRC, income tax rate applicable to the Group's PRC subsidiaries and associates in the Reporting Period was increased to 24.0 percent from 25.0 percent in 2012 (being the last transition year). GNSR Expressway recorded an increase of RMB30.6 million in income tax expense in the Reporting Period which was mainly due to its tax rate increment from 12.0 percent in 2011 (being the last year of its tax concession period) to 25.0 percent in 2012 and onward. When the Group successfully obtained an exemption to the business tax in respect of the compensation receivable of the Class 1 Highways, a reversal entry was made in the Reporting Period to the provision in 2010 and consequently, profit tax of RMB14.2 million was provided in the Reporting Period. The full six months' deferred tax of Changzhu Expressway (consolidated in second half of 2011) amounted to RMB8.9 million was added to the total income tax expense in the Reporting Period. As Cangyu Expressway continues to operate profitably, reversal of RMB6.4 million from its deferred tax assets was made and charged to the income tax expense in the Reporting Period. Xian Expressway has an adjustment of a prior year corporate tax recognized in the Reporting Period of RMB3.75 million.

Profit attributable to shareholders of the Company

The Company reported profit attributable to its shareholders of RMB243.0 million in the Reporting Period, represented a decline of 4.5 percent over same period in 2011.

Analysis of the profit attributable to shareholders of the Company	Reporting Period RMB'000	Percentage of total %	First half of 2011 RMB' 000	Percentage of total %	Change %
Net profit from controlled toll projects Net profit from	156,442	60.8	222,292	72.0	-29.6
non-controlled toll projects ⁽¹⁾	100,737	39.2	86,452	28.0	16.5
Net profit from toll projects	257,179	100.0	308,744	100.0	-16.7
Withholding tax on PRC dividends Corporate income and expenses Corporate finance costs Net impact from exemption of business tax of	(20,787) (45,238) (7,872)		(20,753) (33,706) 1,403		0.2 34.2 661.1
Class 1 Highways	49,879		(1,228)		N/A
Net impact of interest income on compensation receivable	9,857				N/A
Profit attributable to shareholders of the Company (1) Representing share of results of associates and	243,018		254,460		-4.5

An analysis of the profit attributable to shareholders of the Company showed that net profit derived from toll projects amounted to RMB257.2 million in the Reporting Period which represented a 16.7 percent drop or RMB51.6 million over same period in 2011. Of which, net profit from controlled toll projects accounted for 60.8 percent (same period in 2011: 72.0 percent) while net profit from non-controlled toll projects accounted for 39.2 percent (same period in 2011: 28.0 percent) in the Reporting Period.

Net profit from controlled toll projects amounted to RMB156.4 million in the Reporting Period represented a decrease of 29.6 percent over same period in 2011. Net profit of GNSR Expressway dropped 20.4 percent mainly due to its toll revenue drop and adjustment of its corporate income tax rate from 12.0 percent in 2011 to 25.0 percent in 2012 and onwards as its tax concession expired in 2011. Xian Expressway recorded a 2.3 percent net profit decline mainly due to an adjustment of a prior year corporate tax recognized in the Reporting Period of RMB3.75 million. The decline in net profit of Jinbao Expressway of 17.8 percent was mainly due to decline of its toll revenue. The drop in net profit of Canyu Expressway of 3.0 percent was mainly due to the reversal of its deferred tax asset (recognized in second half of 2011) of RMB6.4 million to income tax expense in the Reporting Period. If taking out the aforementioned reversal in the Reporting Period, Cangyu Expressway should have a net profit increment of approximately 25.7 percent.

Analysis of net profit by each controlled toll project Controlled Toll Projects	Reporting Period RMB'000	Percentage of total %	First half of 2011 RMB' 000	Percentage of total %	Change %
GNSR Expressway	97,615	38.0	122,580	39.6	-20.4
Xian Expressway	55,833	21.7	57,148	18.5	-2.3
Jinbao Expressway	14,855	5.8	18,062	5.9	-17.8
Cangyu Expressway	21,752	8.5	22,422	7.3	-3.0
Han-Xiao Expressway	2,805	1.1	2,079	0.7	34.9
Changzhu Expressway	(40,064) ⁽¹⁾	-15.6	N/A	N/A	N/A
Weixu Expressway	3,646 (2)	1.3	N/A	N/A	N/A
Total	156,442	60.8	222,291	72.0	-29.6

- (1) Acquisition of Changzhu Expressway was completed on 27 June 2011 and had its full six months of operating results consolidated to the Group in the Reporting Period.
- Acquisition of Weixu Expressway was completed on 28 May 2012 and had only one month's operating results consolidated to the Group in the Reporting Period.

Net profit from non-controlled toll projects (an analysis was shown in the aforementioned table "analysis of share of results of associates and jointly controlled entity and respective revenue") amounted to RMB100.7 million which was 16.5 percent higher than same period in 2011. Among the non-controlled toll projects, profits attributable to the shareholders of the Company from Humen Bridge, Northern Ring Road, Shantou Bay Bridge and GWSR Expressway accounted for 22.3 percent (same period in 2011: 18.0 percent), 11.9 percent (same period in 2011: 9.5 percent), 6.2 percent (same period in 2011: 4.8 percent) and 1.5 percent (same period in 2011: 3.4 percent) respectively.

Corporate income and expenses in the Reporting Period has increased by 34.2 percent or RMB11.5 million in the Reporting Period mainly due to increase in staff costs of approximately RMB10.0 million as explained in the general and administrative expenses section above. Corporate finance costs included RMB7.6 million mainly from offshore bank borrowings obtained during the period from second half of 2011 up to the Reporting Period.

Interim dividend

The Directors resolved to declare an interim dividend for 2012 of HK\$0.09 which is equivalent to approximately RMB0.0735952 (2011: HK\$0.10 which was equivalent to approximately RMB0.0825196) per share payable on or about 8 November 2012 to shareholders whose names appear on the register of members of the Company on 12 October 2012. Interim dividend payout ratio was 50.7 percent (2011: 54.3 percent).

Dividend payable to shareholders will be paid in Hong Kong dollars ("HK\$"). The exchange rate adopted by the Company for its dividend payable is the average middle rate of HK\$ to RMB, as announced by the People's Bank of China, for the five business days preceding the date of declaration of dividends.

Key financial position figures

	(Unaudited) 30 June 2012 RMB' 000	31 December 2011 RMB'000	Change %
Total assets	19,137,851	16,147,403	18.5
Total liabilities	9,049,208	6,187,997	46.2
Cash and cash equivalents	1,186,758	1,298,476	-8.6
Total borrowings	6,718,953	4,363,850	54.0
Bank borrowings	6,455,367	4,028,118	60.3
Current ratio	1.4 times	1.7 times	
Interest coverage	5.0 times	8.0 times	
Equity attributable to the shareholders of the Company	7,996,576	7,933,853	0.8

Analysis of financial position

Assets, Liabilities and Equity

As at 30 June 2012, the Group's total assets amounted to RMB19.1 billion which represented an increase of 18.5 percent over the balance as at 31 December 2011. The Group's total assets comprised mainly of intangible operating rights of RMB13.7 billion (31 December 2011: RMB10.9 billion); investments in jointly controlled entity and associates of RMB2.02 billion (31 December 2011: RMB1.96 billion), compensation receivable of RMB701.6 million (31 December 2011: RMB701.6 million) being the balance for closure of the four Class 1 Highways (Before 31 December 2011, the Group and GZ Government have entered into a supplemental agreement, where GZ Government agreed to repay the remaining balance on or before 30 September 2012 along with the interests (based on bank's benchmark lending rate) during the period between 1 January 2012 and date of payment); and cash and cash equivalents of RMB1.19 billion (31 December 2011: RMB1.3 billion). At end of May 2012, Weixu Expressway was consolidated into the Group and intangible operating rights were increased by RMB2.9 billion.

As at 30 June 2012, the Group's total liabilities amounted to RMB9.0 billion which represented an increase of 46.2 percent over the balance as at 31 December 2011. The Group's total liabilities comprised mainly of bank borrowings of RMB6.46 billion (31 December 2011: RMB4.03 billion); loans from non-controlling interests of RMB246.7 million (31 December 2011: RMB293.1 million); other loan of RMB16.9 million (31 December 2011: RMB42.7 million) being short-term borrowing from an external party (31 December 2011: two parties); deferred income tax liabilities of RMB1.49 billion (31 December 2011: RMB1.17 billion); and balance of cash purchase consideration of Weixu Expressway and Changzhu Expressway amounted to RMB222.2 million and RMB124.5 million respectively. As a result of consolidating Weixu Expressway into the Group at end of May 2012, increase in total liabilities included RMB1.66 billion in total borrowings and RMB308.9 million in deferred income tax liabilities. Movement in deferred income tax liabilities during the Reporting Period included payments made in respect of PRC distributable dividend tax of RMB28.1 million.

As at 30 June 2012, the Group's total equity amounted to RMB10.09 billion (31 December 2011: RMB9.96 billion), of which amount attributable to the shareholders of the Company amounted to RMB8.0 billion, an increase of RMB62.7 million over the balance as at 31 December 2011.

(Unaudited) 30 June 2012	31 December 2011	Change %
HIVID COO	T IIVID OOO	/0
10 127 951	16 147 400	18.5
19,137,051	10,147,405	0.01
12 600 060	10 004 406	25.5
13,009,000	10,904,490	25.5
2.017.564	1 064 227	2.7
	<i>'</i>	Z.1 —
,	,	-8.6
1,100,730	1,290,470	-0.0
9,049,208	6,187,997	46.2
511,337	379,830	34.6
5,944,030	3,648,288	62.9
16,880	42,680	-60.4
246,706	293,052	-15.8
1,492,662	1,173,720	27.2
10,088,643	9,959,406	1.3
7,996,576	7,933,853	0.8
	30 June 2012 RMB'000 19,137,851 13,689,868 2,017,564 701,615 1,186,758 9,049,208 511,337 5,944,030 16,880 246,706 1,492,662 10,088,643	30 June 2012 2011 RMB'000 RMB'000 19,137,851 16,147,403 13,689,868 10,904,496 2,017,564 1,964,227 701,615 701,615 1,186,758 1,298,476 9,049,208 6,187,997 511,337 379,830 5,944,030 3,648,288 16,880 42,680 246,706 293,052 1,492,662 1,173,720 10,088,643 9,959,406

Cash flows

The Group's cash and cash equivalents as at 30 June 2012 amounted to approximately RMB1.19 billion which was 8.6 percent lower than the level at 31 December 2011.

Net cash generated from operating activities during the Reporting Period amounted to RMB175.9 million (30 June 2011: RMB375.9 million) which was arrived from cash generated from operations of RMB321.3 million (30 June 2011: RMB422.5 million) less interest paid of RMB145.4 million (30 June 2011: RMB46.6 million).

Cash flows from investing activities during the Reporting Period showed net cash used amounted to RMB835.9 million (30 June 2011: RMB1.3 billion). On the outflow side, mainly were capital expenditures amounted to approximately RMB945.9 million (30 June 2011: RMB1.6 billion). On the inflow side, mainly consisted of investment returns from associates of RMB100.1 million (30 June 2011: RMB182.0 million); and bank interest income amounted to approximately RMB9.8 million (30 June 2011: RMB11.0 million).

Cash flows from financing activities during the Reporting Period showed net cash generated amounted to RMB547.7 million (30 June 2011: net cash used of RMB265.1 million). The inflow side mainly included new bank borrowings amounted to approximately RMB835.4 million and proceeds of loans from associate and jointly controlled entity of RMB44.0 million. The outflow side mainly included repayment of bank borrowings amounting to RMB55.8 million (30 June 2011: RMB110.0 million); payment of up-front fee of RMB7.9 million; payments of loans from non-controlling interest of subsidiaries of RMB51.5 million; repayment of other loans of RMB25.8 million; no dividends paid to non-controlling interest of subsidiaries in the Reporting Period (30 June 2011: RMB42.5 million); and dividends paid to the shareholders of the Company of RMB190.7 million (30 June 2011: RMB169.4 million).

Current ratio

The current ratio (current assets over current liabilities) as at 30 June 2012 was 1.4 times (31 December 2011: 1.7 times). Apart from cash and cash equivalents which were the major components of the Group's current assets as at 30 June 2012, a receivable of RMB701.6 million being the consideration receivable balance in relation to the compensation arrangement of the closure of toll stations of the Class 1 Highways was recorded. Included in the Group's current liabilities as at 30 June 2012 was short term borrowings (i.e. maturity within one year) of approximately RMB654.1 million (31 December 2011: RMB598.2 million). In view of the various capital expenditures committed and investments acquired since the second half of 2010 which had utilized a significant portion of the Group's cash and cash equivalents and increased the Group's bank borrowings in the Reporting Period, management will take a prudent approach to effectively match the existing cash and cash equivalents and future operating cash flow and cash return from investments with capital and debt commitments to minimize liquidity risk.

Interest coverage

The interest coverage is measured as the ratio of earnings before interests, tax, depreciation and amortisation ("EBITDA") to interest expenses (with cash flow effect). With the increase in finance costs, interest coverage for the period ended 30 June 2012 was 5.0 times (31 December 2011: 8.0 times).

Capital expenditures and investments

During the Reporting Period, total capital expenditures amounted to RMB945.9 million of which expenditures related to investment funds included payments of cash considerations to acquisition of a subsidiary of approximately RMB840.0 million and additional capital injection to an associate of RMB52.7 million. Capital expenditures related to intangible operating rights and fixed assets included payments of construction costs of toll highways and bridges upgrade services of RMB18.3 million and purchase of property, plant and equipment of RMB34.7 million. Apart from the aforementioned, no material capital expenditures were paid during the Reporting Period.

Capital structures

	(Unaudited) 30 June 2012 RMB'000	31 December 2011 RMB' 000
Bank borrowings Other loan Loans from non-controlling interests Amounts due to non-controlling interests of subsidiaries Amounts due to holding companies Amount due to a jointly controlled entity and associate Total debts Less: cash and cash equivalents Net debts Equity attributable to the shareholders of the Company	6,455,367 16,880 246,706 53,594 700 61,500 6,834,747 (1,186,758) 5,647,989 7,996,576	4,028,118 42,680 293,052 58,668 228 17,500 4,440,246 (1,298,476) 3,141,770 7,933,853
Total capitalization Gearing ratio (net debts/total capitalization)	13,644,565	11,075,623

Bank borrowings of the Group as at 30 June 2012 amounted to approximately RMB6.46 billion (31 December 2011: RMB4.03 billion). About 83.3 percent (31 December 2011: 93.7 percent) of the total bank borrowings is onshore RMB floating rate secured loans obtained in mainland China; and approximately 16.7 percent (31 December 2011: 6.3 percent) is offshore unsecured floating rate term loans denominated in USD and HK dollar. About 7.9 percent of total bank borrowings amounted to approximately RMB511.3 million are repayable within one year and about 92.1 percent or approximately RMB5.94 billion are long term. The effective interest rate of these bank borrowings as at 30 June 2012 was 6.24 percent (31 December 2011: 5.89 percent) per annum.

Other loan was short term borrowing from an external party (31 December 2011: two parties). As at 30 June 2012, this other loan amounted to RMB16.9 million (31 December 2011: RMB42.7 million) which is unsecured (As at 31 December 2011, RMB25.8 million of the other loans is secured by intangible operating rights of the Group.). This borrowing is bearing interest at a rate of 6.31 percent per annum during the Reporting Period.

Loans from non-controlling interests are unsecured, denominated in RMB. Except for RMB28.0 million which was interest bearing at a rate of 6.31 percent per annum during the Reporting Period, the rest were interest free and the carrying amounts of these loans were stated at fair values. Loans from non-controlling interests of certain subsidiaries of RMB125.9 million are repayable within one year.

Amounts due to non-controlling interests of subsidiaries / holding companies are unsecured, interest free, repayable on demand and are mainly denominated in RMB.

As at 30 June 2012, equity attributable to the shareholders of the Company amounted to RMB8.0 billion (31 December 2011: RMB7.93 billion), which accounted for 58.6 percent (31 December 2011: 71.6 percent) of the Group's total capitalization.

TREASURY POLICIES

The Group's treasury policies have primarily been focused on preventing risk and managing liquidity especially during unfavorable economic conditions and financial downturns. Cash and leverage level are managed prudently and investments and utilization of financial products are evaluated thoroughly. During the Reporting Period, the Group has obtained sufficient funds from banking institutions to finance the acquisition costs of Weixu Expressway completed in late May 2012. Through raising its leverage, the Group has maintained an appropriate level of cash on hand so as to prevent liquidity risk. As at the end of the Reporting Period, the Group's cash was deposited in commercial banks, with no deposit in non-bank institutions or any amount applied to securities investment. Going forward, management believes that the Group's steady operating cash flow and appropriate financing arrangements can satisfy its future capital expenditures and investment needs.

The Group's businesses are principally conducted in the PRC. All of its revenue is derived from the PRC and denominated in RMB. Except that certain fund-raising exercises were conducted in Hong Kong, most of the expenses are incurred in the PRC and denominated in RMB; as a result, there is a natural and high degree of currency match between the Group's revenue and expenses at the operating level. As at the end of the Reporting Period, the Group has approximately RMB1.08 billion worth of offshore bank borrowings denominated in HK dollars and US dollars while the level of cash and cash equivalents denominated in HK\$ and USD in aggregate worth approximately RMB393.5 million. The Group will closely review and assess its currency risk and will adopt appropriate hedging strategy when appropriate. Meanwhile, the Group has taken advantage of the further relaxation measures in the RMB business in Hong Kong with dividends from PRC joint ventures can now be remitted to Hong Kong either in HK dollars or Renminbi.

As at the end of the Reporting Period, about 83.3 percent of the Group's bank borrowings are incurred at the project companies' level in the PRC. Going forward, as the Group continues to develop and venues of financing grow, management will consider equity and debt financing denominated in foreign currency as an alternative source of funding investment projects. The Group maintains close banking relationship with financial institutions both in Hong Kong and China to capitalize on the different levels of liquidity offered by and to take advantage of the cost differentials of these two markets.

CAPITAL COMMITMENTS AND CONTINGENT LIABILITIES

As at 30 June 2012, the Group had capital commitments related to additional capital injection to an associate, intangible operating rights and property, plant and equipment of approximately RMB202.1 million being contracted but not provided for and approximately RMB106.3 million being authorized but not contracted for.

Except for the aforementioned, the Group had no material capital commitments as at 30 June 2012. There were no significant contingent liabilities as at 30 June 2012.

EMPLOYEES

As at 30 June 2012, the Group had approximately 1,735 employees of whom about 1,431 were directly engaged in the daily operation, management and supervision of toll projects. The Group remunerates its employees largely based on industry practice, including contributory provident funds and other staff benefits. The Group has also adopted a share option scheme.

CONTINUING DISCLOSURE REQUIREMENTS UNDER RULE 13.21 OF THE LISTING RULES

In accordance with requirements under Rule 13.21 of the Listing Rules, the directors of the Company reported below details of loan facilities, which exist at any time during the six months ended 30 June 2012 and include conditions relating to specific performance of the controlling shareholder of the Company.

- On 1 November 2011, the Company, as borrower, entered into a facility letter with a bank. The facility letter is for an unsecured 3-year term loan facility of up to US\$40 million from the date of the acceptance of the facility.
- On 30 March 2012, the Company, as borrower, entered into a facility agreement with a bank. The facility agreement is for an unsecured 60-month term loan facility of up to HK\$863 million from the first utilisation date, i.e.18 May 2012.
- On 27 April 2012, the Company, as borrower, entered into a facility agreement with a bank. The facility agreement is for an unsecured 24-month term loan facility of up to HK\$300 million from the drawdown date, i.e. 28 April 2012.

Pursuant to the aforesaid facility letter or agreements, it shall be an event of default if Yue Xiu Enterprises (Holdings) Limited ("Yue Xiu"), a controlling shareholder of the Company, ceases to be the single largest shareholder of the Company with ownership of not less than 35% or maintain effective management control over the board of directors of the Company, or Guangzhou Municipal People's Government ceases to maintain, directly or indirectly, majority beneficial ownership and control of Yue Xiu without the prior written consent of the banks.

These obligations have been duly complied with for the six months ended 30 June 2012.

FUTURE PROSPECTS

Macro-economy

During the reporting period, Europe was still suffering from debt crisis, economies of the United States and other emerging markets weakened, the prospect of global economic recovery was still facing more uncertainties. Under such complicated international economic conditions, China, though obviously at a slower growth pace, still maintained a GDP growth of 7.8% in the first half of 2012, and its economies are expected to run steadily in anticipation of an increase in the efforts of advanced and micro-adjustments by the government in the second half of the year.

We also noted the differences in regional economic developments of the PRC: the economies in eastern coastal areas were exportoriented and the adverse impact from the weakened economies in Europe and America was more obvious, growth in import and export trade decreased and economic growth was relatively slower; the economies in central and western areas were less impacted by imports and exports, and benefiting from such factors as the transfer of labor-intensive industry in eastern coastal areas as well as support of state policies, they enjoyed relatively faster economic growth. As a result, projects in eastern coastal areas are expected to achieve a relatively steady business growth, while those in central and western provinces will continue their strong growth.

Analysis of industry policies

Completion of rectification at toll road projects in stages which lasts for one year

The rectification of non-compliance in the toll road industry led by the five ministries and commissions including the Ministry of Transport, the National Development and Reform Commission and the Ministry of Finance since 14 June 2011 has been currently completed in stages and all provinces have implemented specific clean-up and rectification measures.

Guangdong Province unifies the toll standards of expressways

On 31 May 2012, the Guangdong Price Administration Bureau and the Guangdong Transport Department jointly issued the "Notice on the Implementation of a Unified Toll Fee Standards for All Expressways in the Province"(《關於實施統一全省高速公路車輛通行費 收費標準的通知》) (Yue Fei [2012] No. 1), requiring all expressway toll projects in Guangdong Province shall charge according to the principles of unified toll fee standards effective from 00:00 on 1 June 2012.

Expressways invested and operated by the Company in Guangdong Province met the aforesaid requirements basically, some of which were slightly affected in toll revenue as a result of "the requirement that half of the average length of ramp-ways for connecting interchange will be counted as toll mileage".

Full implementation of toll by weight in Guangdong Province

Since 1 June 2012, 12 A.M., a unified toll collection standard has been implemented across Guangdong Province, and Guangzhou has been included in the central Guangdong area toll collection system. This has speeded up the progress towards Guangdongwide united toll collection and full weight-based toll collection, both of which are expected to be implemented by the end of the year or early next year.

Licensing restriction of vehicles and traffic restriction of nonlocal vehicles in Guangzhou

The Guangzhou Municipal Government has announced that started from 1st July 2012 a trial plan of licensing restriction would be implemented, for the purpose of climate protection, control of small and medium vehicle ownership and ensuring smooth traffic.

In addition to this plan, relevant departments are now studying other supplementary traffic policies, including traffic restriction for nonlocal vehicles in Guangzhou (details has not yet been announced so far). As a result, the Group's GNSR Expressway and GWSR Expressway could be possibly benefited.

Passenger car being waived toll charges during major national holidays

On 24 July 2012, the State Council approved and requested the implementation of "The Implementation Plan for Exemption from Toll Charges by Small Passenger Cars During Major National Holidays" issued by the Five Ministries pursuant to which small passenger cars with seven seats or less would be waived toll charges during Spring Festival, Tomb Sweeping Days, Labor Day, National Holidays or other holidays next to the four above clarified by the official documents from the State Council.

Based on the historical traffic volumes of the Group's expressways, a decline around 3% of annual toll revenue for the Group would be expected by excluding any further impacts on traffic volumes caused by the plan.

Future prospects of operations management

It is anticipated that the Group's relatively more mature projects, such as GNSR Expressway, Humen Bridge, Xian Expressway, Northern Ring Road, Cangyu Expressway, Shantou Bay Bridge and Jinbao Expressway, will continue to generate solid profits for the Group.

Han-Xiao Expressway, Changzhu Expressway and Qinglian Expressway continued to record a strong double-digit growth in toll revenue during the reporting period, representing an important spot of profit growth for the Company. Han-Xiao Expressway has reached the profit and loss breakeven point for the second consecutive year, Changzhu Expressway and Qinglian Expressway are still at their cultivation stage, and Qinglian Expressway reduced its losses significantly.

The transfer contract for the acquisition of Weixu Expressway was entered into by the Group at the end of October 2011. Since the official takeover by the Group on 28 May 2012, Weixu Expressway was officially consolidated into the Company's consolidated financial statements.

Expansion of investments

The Group will remain focused on the investment and operation of quality expressways, and closely monitor investment opportunities in the following regions: (1) the Pearl River Delta region which is more mature in economic development; (2) central and western regions in China, which have shown huge potential in economic development in recent years and are benefiting from the policy support of central government as well as the development opportunities brought by a shift of industries from the eastern coastal areas.

The Group's total assets increased to RMB19.1 billion and debt ratio increased to 47.3% after completion of acquisition of Weixu Expressway in Henan. The Group will also closely trace and inspect related projects, endeavor to acquire quality expressway projects in due course and further improve its operational capacity in standardization, elaboration and normalization. The Group will also further improve the business model by financing abroad, investing inland and improving management, so that the Group will improve the long term returns of the Company's asset portfolio in general.

By order of the Board **Zhang Zhaoxing** Chairman

Hong Kong, 15 August 2012

REPORT ON REVIEW OF INTERIM FINANCIAL INFORMATION



羅兵咸永道

TO THE BOARD OF DIRECTORS OF YUEXIU TRANSPORT INFRASTRUCTURE LIMITED

(Incorporated in Bermuda with limited liability)

INTRODUCTION

We have reviewed the interim financial information set out on pages 41 to 65, which comprises the interim condensed consolidated balance sheet of Yuexiu Transport Infrastructure Limited (the "Company") and its subsidiaries (together, the "Group") as at 30 June 2012 and the related interim condensed consolidated income statement, interim condensed consolidated statement of comprehensive income, changes in equity and cash flows for the six-month period then ended, and a summary of significant accounting policies and other explanatory notes. The Rules Governing the Listing of Securities on The Stock Exchange of Hong Kong Limited require the preparation of a report on interim financial information to be in compliance with the relevant provisions thereof and Hong Kong Accounting Standard 34 "Interim Financial Reporting" issued by the Hong Kong Institute of Certified Public Accountants. The directors of the Company are responsible for the preparation and presentation of this interim financial information in accordance with Hong Kong Accounting Standard 34 "Interim Financial Reporting". Our responsibility is to express a conclusion on this interim financial information based on our review and to report our conclusion solely to you, as a body, in accordance with our agreed terms of engagement and for no other purpose. We do not assume responsibility towards or accept liability to any other person for the contents of this report.

SCOPE OF REVIEW

We conducted our review in accordance with Hong Kong Standard on Review Engagements 2410, "Review of Interim Financial Information Performed by the Independent Auditor of the Entity" issued by the Hong Kong Institute of Certified Public Accountants. A review of interim financial information consists of making inquiries, primarily of persons responsible for financial and accounting matters, and applying analytical and other review procedures. A review is substantially less in scope than an audit conducted in accordance with Hong Kong Standards on Auditing and consequently does not enable us to obtain assurance that we would become aware of all significant matters that might be identified in an audit. Accordingly, we do not express an audit opinion.

CONCLUSION

Based on our review, nothing has come to our attention that causes us to believe that the interim financial information is not prepared, in all material respects, in accordance with Hong Kong Accounting Standard 34 "Interim Financial Reporting".

PricewaterhouseCoopers

Certified Public Accountants

Hong Kong, 15 August 2012

INTERIM CONDENSED CONSOLIDATED INCOME STATEMENT

FOR THE SIX MONTHS ENDED 30 JUNE 2012

<i></i> .				
(U	nai	Jd	ite	d)

	Six months ended 30 June		
	Note	2012	2011
		RMB'000	RMB'000
Revenue	5	701,425	623,333
Cost of services	7	(224,913)	(188,686)
Construction income under service			
concession upgrade services		18,279	73,901
Other income		2,176	1,416
Other gains – net	6	78,229	5,361
Construction cost under service concession			
upgrade services		(18,279)	(73,901)
General and administrative expenses	7	(92,424)	(75,869)
Operating profit		464,493	365,555
Finance income	8	22,770	10,100
Finance costs	8	(132,190)	(44,928)
Share of post-tax profit of a jointly controlled entity		3,942	10,480
Share of post-tax profits less losses of associates		96,795	75,972
Profit before income tax		455,810	417,179
Income tax expense	9	(142,267)	(76,893)
Profit for the period		313,543	340,286
Profit attributable to:			
Shareholders of the Company		243,018	254,460
Non-controlling interests		70,525	85,826
		313,543	340,286
Earnings per share for profit attributable to	·	RMB	RMB
shareholders of the Company		per share	per share
Basic and diluted	10	0.1452	0.1521
		RMB'000	
		HIVID UUU	RMB'000
Interim dividend	11	123,137	138,069

The notes on pages 48 to 65 form an integral part of these interim condensed consolidated financial statements.

INTERIM CONDENSED CONSOLIDATED STATEMENT OF COMPREHENSIVE INCOME

FOR THE SIX MONTHS ENDED 30 JUNE 2012

	(Unaudited) Six months ended 30 June		
	2012 RMB'000	2011 RMB'000	
Profit for the period	313,543	340,286	
Other comprehensive income			
Fair value gains on available-for-sale financial assets, net of tax	10,424	1,368	
Currency translation differences		579	
Total comprehensive income for the period	323,967	342,233	
Total comprehensive income attributable to:			
Shareholders of the Company	253,442	256,407	
Non-controlling interests	70,525	85,826	
	323,967	342,233	

INTERIM CONDENSED CONSOLIDATED BALANCE SHEET

AS AT 30 JUNE 2012

		(Unaudited)	
		As at	As at
		30 June	31 December
	Note	2012	2011
		RMB'000	RMB'000
ASSETS			
Non-current assets			
Intangible operating rights	12	13,689,868	10,904,496
Goodwill	13	396,090	308,095
Property, plant and equipment	12	566,786	537,433
Investment properties	12	11,593	11,593
Investment in a jointly controlled entity		328,378	324,436
Investments in associates		1,689,186	1,639,791
Available-for-sale financial assets		153,038	138,939
Derivative financial instrument		3,481	3,481
Other non-current receivables	14	138,844	141,998
Total non-current assets		16,977,264	14,010,262
Current assets			
Trade receivables	15	51,035	20,963
Other receivables, deposits and prepayments	15	878,794	817,702
Amount due from a non-controlling interest of			
a subsidiary		44,000	_
Cash and cash equivalents		1,186,758	1,298,476
Total current assets		2,160,587	2,137,141
Total assets		19,137,851	16,147,403

INTERIM CONDENSED CONSOLIDATED BALANCE SHEET

AS AT 30 JUNE 2012

		(Unaudited)	
		As at	As at
		30 June	31 December
	Note	2012	2011
		RMB'000	RMB'000
EQUITY			
Equity attributable to shareholders of the Company	4.0	4.47.000	4.47.000
Share capital	16	147,322	147,322
Reserves		7,849,254	7,786,531
		7,996,576	7,933,853
Non-controlling interests		2,092,067	2,025,553
		2,002,001	
Total equity		10,088,643	9,959,406
LIABILITIES			
Non-current liabilities			
Borrowings	17	6,064,830	3,765,664
Deferred income tax liabilities	18	1,492,662	1,173,720
Total non-current liabilities		7,557,492	4,939,384
Current liabilities			
Borrowings due within one year	17	654,123	598,186
Amounts due to non-controlling interests		470 400	100.011
of subsidiaries		178,136 700	183,211 228
Amounts due to holding companies Amount due to a jointly controlled entity		31,500	17,500
Amount due to an associate		30,000	17,500 —
Trade and other payables and accrued charges	19	527,591	410,392
Current income tax liabilities	10	69,666	39,096
Total current liabilities		1,491,716	1,248,613
Total liabilities		9,049,208	6,187,997
Total equity and liabilities		19,137,851	16,147,403
Net current assets		668,871	888,528
Total assets less current liabilities		17,646,135	14,898,790

The notes on pages 48 to 65 form an integral part of these interim condensed consolidated financial statements.

INTERIM CONDENSED CONSOLIDATED STATEMENT OF CASH FLOWS

FOR THE SIX MONTHS ENDED 30 JUNE 2012

	(Unaudited) Six months ended 30 June		
	2012 RMB'000	2011 RMB'000	
Net cash generated from operating activities			
Cash generated from operations before interest paid Interest paid	321,275 (145,353)	422,548 (46,616)	
	175,922	375,932	
Net cash used in investing activities	(835,918)	(1,287,939)	
Net cash generated from/(used in) financing activities	547,744	(265,132)	
Decrease in cash and cash equivalents	(112,252)	(1,177,139)	
Cash and cash equivalents at 1 January Effect of foreign exchange rate changes	1,298,478 532	2,111,929 —	
Cash and cash equivalents at 30 June	1,186,758	934,790	
Analysis of cash and cash equivalents at 30 June:			
Bank balances and cash	1,186,758	934,790	

INTERIM CONDENSED CONSOLIDATED STATEMENT OF CHANGES IN EQUITY

FOR THE SIX MONTHS ENDED 30 JUNE 2012

						(Unaudited)					
			At	tributable to s	shareholders		any			_	
	Share capital RMB'000	Share premium RMB'000	Capital reserve	Exchange fluctuation reserve RMB'000	Statutory reserves RMB'000	Available- for sale financial assets fair value reserve RMB'000	Retained earnings RMB'000	Asset revaluation reserve RMB'000	Transaction with non- controlling interests reserve RMB'000	Non- controlling interests RMB'000	Total RMB'000
At 1 January 2012	147,322	2,375,743	1,501,711	491,483	59,616	43,610	2,790,833	558,250	(34,715)	2,025,553	9,959,406
Comprehensive income Profit for the period Other comprehensive income	-	—	 -		_	_	243,018			70,525	313,543
available-for-sale financial assets Deferred tax on increase in fair value of available	_	_	_	_	_	13,899	_	_	_	_	13,899
for sale financial assets	_	_	_	_	_	(3,475)	_	_	_	_	(3,475)
Total comprehensive income for the period ended 30 June 2012	_					10,424	243,018			70,525	323,967
Transactions with owners: Transfer 2011 dividend	_ _	_ _	_ _	_ _	121	_ _	(121) (190,719)	_ _	_ _	(4,011)	(194,730)
	_		_		121		(190,840)			(4,011)	(194,730)
At 30 June 2012	147,322	2,375,743	1,501,711	491,483	59,737	54,034	2,843,011	558,250	(34,715)	2,092,067	10,088,643

INTERIM CONDENSED CONSOLIDATED STATEMENT OF CHANGES IN EQUITY

FOR THE SIX MONTHS ENDED 30 JUNE 2012

						(Unaudited)					
	Share capital RMB'000	Share premium RMB'000	Capital reserve RMB'000	Exchange fluctuation reserve RMB'000	Statutory reserves RMB'000		Retained earnings RMB' 000	Asset revaluation reserve RMB'000	Transaction with non- controlling interests reserve RMB' 000	Non-controlling interests RMB'000 (Restated)	Total RMB'000 (Restated)
At 1 January 2011	147,322	2,375,743	1,501,711	580,593	58,036	50,273	2,541,656	558,250		1,873,234	9,686,818
Comprehensive income Profit for the period Other comprehensive income	_	-	-	-	-	-	254,460	-	-	85,826	340,286
Currency translation differences Increase in fair value of	_	_	_	579	_	_	_	_	_	_	579
available-for-sale financial assets Deferred tax on increase in	_	_	_	-	_	1,824	_	_	_	_	1,824
fair value of available for sale financial assets	_			_		(456)	_				(456)
Total comprehensive income for the period ended 30 June 2011	_			579		1,368	254,460			85,826	342,233
Transactions with owners: Transfer Non-controlling interests	_	_	_	_	1,458	_	(1,458)	_	_	_	_
arising on business combination (note 20(b)) Capital contribution from non-controlling interests Changes in ownership	- -	-	-	_ _	- -	-	- -	_ _	-	101,767 83,791	101,767 83,791
interests in a subsidiary without change of control 2010 dividend	_ 	_ 	_ 	_ 	1,458	_ 	(169,386)	_ 	(34,715) — (34,715)	(19,285) (180,805) (14,532)	(54,000) (350,191) (218,633)
At 30 June 2011	147,322	2,375,743	1,501,711	581,172	59,494	51,641	2,625,272	558,250		1,944,528	9,810,418

The notes on pages 48 to 65 form an integral part of these interim condensed consolidated financial statements.

1 **GENERAL INFORMATION**

Yuexiu Transport Infrastructure Limited (the "Company") and its subsidiaries (collectively referred to as the "Group") are principally engaged in investment in and development, operation and management of expressways and bridges mainly in Guangdong Province and other high-growth provinces in the People's Republic of China (the "PRC"). Besides, the Group is also engaged in the construction, management and operation a port in Wuzhou, Guangxi.

The Company is an exempted company incorporated under the laws of Bermuda. The address of its registered office is Canon's Court, 22 Victoria Street, Hamilton HM12, Bermuda and its principal place of business in Hong Kong is 23rd Floor, Yue Xiu Building, 160 Lockhart Road, Wanchai, Hong Kong.

The Company is listed on the Main Board of The Stock Exchange of Hong Kong Limited (the "Stock Exchange").

This financial information is presented in Renminbi ("RMB") thousand dollars, unless otherwise stated. This condensed consolidated interim financial information was approved for issue by the Board of Directors of the Company on 15 August 2012.

BASIS OF PREPARATION 2

This condensed consolidated interim financial information for the six months ended 30 June 2012 has been prepared in accordance with Hong Kong Accounting Standard ("HKAS") 34, "Interim Financial Reporting". The condensed consolidated interim financial information should be read in conjunction with the annual financial statements for the year ended 31 December 2011, which have been prepared in accordance with Hong Kong Financial Reporting Standards ("HKFRS").

ACCOUNTING POLICIES 3

Except as described below, the accounting policies applied are consistent with those of the Group's annual financial statements for the year ended 31 December 2011.

Taxes on income in the interim periods are accrued using the tax rate that would be applicable to expected total annual earnings.

The following amendment to standard relevant to the Group's operations is mandatory for adoption for the financial year beginning 1 January 2012.

HKAS 12 (amendment)

Deferred Tax: Recovery of Underlying Assets

The adoption of this amendment to standard does not have significant impact on the Group's interim financial information.

The following new standards and amendments to standards relevant to the Group's operations have been issued but are not effective for the financial year beginning 1 January 2012 and have not been early adopted:

> Effective for accounting periods beginning on or after

HKAS 1 (amendment)	Presentation of Financial Statements	1 July 2012
HKAS 19 (2011)	Employee Benefits	1 January 2013
HKAS 27 (2011)	Separate Financial Statements	1 January 2013
HKAS 28 (2011)	Investments in Associates and Joint Ventures	1 January 2013
HKAS 32 (amendment)	Financial Instruments: Presentation - Offsetting Financial Assets and Liabilities	1 January 2014
HKFRS 7 (amendment)	Financial Instruments: Disclosures - Mandatory Effective Date of HKFRS 9 and Transitional Disclosures	1 January 2015
HKFRS 9	Financial Instruments	1 January 2015
HKFRS 10	Consolidated Financial Statements	1 January 2013
HKFRS 11	Joint Arrangements	1 January 2013
HKFRS 12	Disclosure of Interests in Other Entities	1 January 2013
HKFRS 13	Fair Value Measurement	1 January 2013

Management is in the process of making an assessment of the impact of these new standards and amendments to standards and is not yet in a position to state whether they would have a significant impact on the Group's results of operations and financial position.

SIGNIFICANT ACCOUNTING ESTIMATES AND ASSUMPTIONS 4

The preparation of interim financial information requires management to make judgements, estimates and assumptions that affect the application of accounting policies and the reported amounts of assets and liabilities, income and expense. Actual results may differ from these estimates.

In preparing these condensed consolidated interim financial information, the significant judgements made by management in applying the Group's accounting policies and the key sources of estimation uncertainty were the same as those that applied to the consolidated financial statements for the year ended 31 December 2011.

The estimates and assumptions that have a significant risk of causing a material adjustment to the carrying amounts of assets or liabilities within the next financial period are discussed below.

Amortisation of intangible operating rights

Amortisation of intangible operating rights is calculated to write off their costs on a units-of-usage basis based on the traffic volume for a particular period over the projected total traffic volume throughout the life of the assets.

The Group reviews regularly the projected total traffic volume throughout the life of the respective assets, and if it is considered appropriate, independent professional traffic studies will be obtained. Appropriate adjustment will be made should there be a material change.

At present, the range of annual traffic growth rates that have been projected for individual toll highways and bridges varies from 0% to 35.4%. Traffic volumes of certain toll highways and bridges of the Group have become saturated; while traffic growth rate of a toll highway in Hubei is forecasted to be significant due to the opening of its extension connected to Wuhan Tianhe Airport.

Current income tax, business tax and deferred income tax

The Group is subject to income tax and business tax in the PRC. Significant judgement is required in determining the amount of the provision for and the timing of payment of the related income tax and business tax. There are many transactions and calculations for which the ultimate tax determination is uncertain during the ordinary course of business. Where the final tax outcome of these matters is different from the amounts that were initially recorded, such differences will impact the income tax, business tax and deferred tax provisions in the periods in which such determination are made.

Deferred income tax assets relating to certain temporary differences and tax losses are recognised as management considers it is probable that future taxable profit will be available against which the temporary differences or tax losses can be utilised. Where the expectation is different from the original estimate, such differences will impact the recognition of deferred income tax assets and income tax in the periods in which such estimate is changed.

Impairment of intangible operating rights

The Group tests whether intangible operating right has suffered any impairment if such indicator exists. The recoverable amounts of cash generating units have been determined based on value-in-use calculations. The value in use calculation requires the Group to estimate the future cash flows expected to arise from the cash-generating unit to which the intangible operating right belongs and a suitable discount rate in order to calculate the present value. When the intangible operating right's carrying amount exceeds its value-in-use, the Group also determines the intangible operating right's fair value less costs to sell to determine the intangible operating right's recoverable amount, which is the higher of its fair value less costs to sell and value-in-use.

5 **REVENUE AND SEGMENT INFORMATION**

The Group is principally engaged in the operations and management of toll highways and bridges in the PRC. Revenue recognised during the period is as follows:

The chief operating decision-maker has been identified as the Board of Directors. The Board of Directors reviews the Group's internal reporting in order to assess performance of the Group's main reporting segment - Toll highways and bridges projects in the PRC. The Board of Directors assesses the performance of this main reporting segment based on measure of profit after income tax for the period. Other operations mainly comprise port operation, investment and others. There have been no sales carried out between segments. None of these operations constitutes a separate segment.

	Port and					
	Toll roads	all other				
Business segment	operations	segments	Total			
	RMB'000	RMB'000	RMB'000			
Six months ended 30 June 2012						
Revenue (from external customers)	701,425	_	701,425			
Operating profit/(loss)	465,163	(670)	464,493			
Finance income	22,770		22,770			
Finance costs	(132,190)	_	(132,190)			
Share of result of a jointly controlled entity	3,942	_	3,942			
Share of results of associates	96,795		96,795			
Profit/(loss) before income tax	456,480	(670)	455,810			
Income tax (expense)/credit	(142,889)	622	(142,267)			
Profit/(loss) for the period	313,591	(48)	313,543			
		Port and				
	Toll roads	all other				
Business segment	operations	segments	Total			
	RMB'000	RMB'000	RMB'000			
Six months ended 30 June 2011						
Revenue (from external customers)	623,333		623,333			
Operating profit/(loss)	365,768	(213)	365,555			
Finance income	10,100	_	10,100			
Finance costs	(44,928)	_	(44,928)			
Share of result of a jointly controlled entity	10,480	_	10,480			
Share of results of associates	75,972		75,972			
Profit/(loss) before income tax	417,392	(213)	417,179			
Income tax expense	(76,893)		(76,893)			
Profit/(loss) for the period	340,499	(213)	340,286			

REVENUE AND SEGMENT INFORMATION (CONTINUED) 5

Assets and liabilities	Toll roads operations RMB'000	Port and all other segments RMB'000	Total RMB'000
As at 30 June 2012			
Total segment assets	18,485,207	652,644	19,137,851
Total segment assets include:			
Investment in a jointly controlled entity	328,378	_	328,378
Investments in associates	1,689,186	_	1,689,186
Total segment liabilities	8,711,884	337,324	9,049,208
Total segment liabilities include:			
Amount due to a jointly controlled entity	31,500	_	31,500
Amount due to an associate	30,000	_	30,000
		Port and	
A	Toll roads	all other	+
Assets and liabilities	operations	segments	Total
	RMB'000	RMB'000	RMB'000
As at 31 December 2011			
Total segment assets	15,503,947	643,456	16,147,403
Total segment assets include:			
Investment in a jointly controlled entity	324,436	_	324,436
Investments in associates	1,639,791	_	1,639,791
Total segment liabilities Total segment liabilities include:	5,873,365	314,632	6,187,997
Amount due to a jointly controlled entity	17,500	_	17,500

The Group is domiciled in the PRC. All revenues of the Group from external customers are generated in the PRC. Besides, most of the assets of the Group are located in the PRC. Thus no geographic information is presented.

There are no differences from the last annual financial statements in the basis of segmentation or in the basis of measurement of segment profit or loss.

OTHER GAINS - NET

Six	months	ended	30	June
-----	--------	-------	----	------

	Oix months chaca oo danc	
	2012	2011
	RMB'000	RMB'000
Exchange gain	1,707	3,671
Gain/(loss) on disposal of property, plant and equipment	44	(85)
Provision for business tax written back (note)	72,230	_
Others	4,248	1,775
	78,229	5,361

Note: The amount was written back of the business tax provision on the compensation in respect of the resumption of four Class I Highways by the Guangzhou Government referred to in note 15.

EXPENSES BY NATURE 7

Expenses included in cost of services and general and administrative expenses are analysed as follows:

Six months ended 30 June

	2012	2011
	RMB'000	RMB'000
Duaiseas tay	04 500	01.071
Business tax	24,520	21,371
Amortisation of intangible operating rights (note 12)	129,447	106,361
Depreciation of property, plant and equipment (note 12)	10,993	9,503
Impairment losses on goodwill (note 13)	_	3,550
Toll highways and bridges maintenance expenses	8,848	11,278
Toll highways and bridges operating expenses	17,542	14,172
Staff costs (including Directors' emoluments)		
- Wages and salaries	67,302	55,539
- Pension costs (defined contribution plans)	6,104	5,024
- Social security costs	5,274	4,373
- Staff welfare	15,414	11,687
Auditor's remuneration	1,402	1,335

FINANCE INCOME/COSTS 8

Six mon	ths end	ed 30 J	lune
---------	---------	---------	------

	2012	2011
	RMB'000	RMB'000
Bank interest income	4,520	5,457
Interest income on other non-current receivables	4,417	4,643
Interest income of compensation arrangement (note 15)	13,833	4,040
interest income of compensation analigement (note 13)	13,033	
Finance income	22,770	10,100
Interest expenses:		
- Bank borrowings	(143,637)	(47,882)
- Loans from non-controlling interests		, ,
of certain subsidiaries	(15,623)	(12,237)
- Fair value adjustment on non-interest bearing loans	, , ,	, ,
from non-controlling interests of certain subsidiaries	13,800	13,639
- Other loans	(1,247)	_
- Amortisation of capitalised loan arranging fee	(377)	_
	(147,084)	(46,480)
Less: amount capitalised in construction in progress	14,894	1,552
Finance costs incurred	(132,190)	(44,928)

The capitalisation rate used to determine the amounts of borrowing costs eligible for capitalisation is 6.79% (30 June 2011: 6.46%) for the period.

9 **INCOME TAX EXPENSE**

- No provision for Hong Kong profits tax has been made for the period as the Group has no income assessable to Hong Kong profits tax during the period (2011: Nil).
- During the six months ended 30 June 2012, the PRC's enterprises income tax was provided on the profits of the Group's subsidiaries, associates and jointly controlled entity in the PRC in accordance with the Income Tax Law of the PRC for Enterprises with Foreign Investment and Foreign Enterprises.

On 16 March 2007, the National People's Congress approved the Corporate Income Tax Law of the PRC (the "New CIT Law"), under which all domestic-invested enterprises and foreign-invested enterprises are subject to a standard corporate income tax rate of 25% with effect from 1 January 2008. The Group's principal income tax rate is gradually increased to the standard rate of 25% over a period of 5 years starting from 1 January 2008. The applicable principal income tax rate for the six months ended 30 June 2012 is 25% (30 June 2011: 24%).

In addition, dividend distribution out of profit of foreign-invested enterprises earned after 1 January 2008 is subject to withholding income tax at a tax rate of 5% or 10%. During the period, withholding income tax was provided for undistributed profit of the Group's subsidiaries and associates in the PRC at tax rates of 5% or 10% (30 June 2011: 5% or 10%).

INCOME TAX EXPENSE (CONTINUED) 9

The amount of income tax charged to the interim condensed consolidated income statement represents: (c)

Six months ended 30 June

	2012	2011
	RMB'000	RMB' 000
Current income tax		
PRC enterprise income tax	107,671	55,714
Deferred income tax	34,596	21,179
	142,267	76,893

10 EARNINGS PER SHARE

Basic earnings per share is calculated by dividing the profit attributable to shareholders of the Company by the weighted average number of ordinary shares in issue during the period.

Six months ended 30 June

	2012	2011
Profit attributable to shareholders of		
the Company (RMB' 000)	243,018	254,460
Weighted average number of ordinary shares		
in issue ('000)	1,673,162	1,673,162
Basic and diluted earnings per share (RMB)	0.1452	0.1521

The diluted earnings per share for the six months ended 30 June 2012 equal to the basic earnings per share as there were no potential dilutive ordinary shares in issue during the period.

11 INTERIM DIVIDEND

	Six months ended 30 June	
	2012	2011
	RMB'000	RMB'000
Interim, proposed, of HK\$0.09 equivalent to RMB0.0735952 (2011: HK\$0.10 equivalent to		
RMB0.0825196) per share	123,137	138,069

The interim dividend proposed after the balance sheet date has not been recognised as a liability at the balance sheet date.

12 INTANGIBLE OPERATING RIGHTS AND CAPITAL EXPENDITURE

	Intangible operating rights RMB' 000 (Restated)	Property, plant and equipment RMB' 000	Investment properties RMB' 000
Opening net book value at 1 January 2012 Additions Acquisition of subsidiaries (note 20(a))	10,904,496 18,279 2,896,540	537,433 34,674 5,926	11,593 — —
Disposals Amortisation/deprecation charge	(129,447)	(254) (10,993)	
Opening net book value at 1 January 2011 Additions	13,689,868 7,740,035 73,901	89,484 64,472	9,918
Acquisition of a subsidiary (note 20(b)) Disposals Amortisation/deprecation charge	3,083,366 (387) (106,361)	1,588 (215) (9,503)	_ _ _
Exchange differences Closing net book value at 30 June 2011	10,790,554	303 146,129	9,918

13 GOODWILL

	2012 RMB'000	2011 RMB' 000 (Restated)
At 1 January Acquisition of subsidiaries in 2012 (note 20(a))	308,095 87,995	302,352 —
Acquisition of subsidiary in 2011 (note 20(b)) Impairment losses		9,428 (3,550)
At 30 June	396,090	308,230

Goodwill is mainly attributable to the recognition of deferred tax liabilities on fair value gain arising from the acquisitions of interests in subsidiaries.

Goodwill is allocated to the Group's six cash-generating units including the operations of Guangzhou Northern Second Ring Expressway, Cangyu Expressway, Tianjin Jinbao Expressway, Hubei Han-Xiao Expressway, Hunan Changzhu Expressway and Weixu Expressway.

The recoverable amounts of the above cash-generating units are determined based on value-in-use calculations. These calculations use pre-tax cash flow projections based on financial budgets approved by management covering a five year period. Cash flows beyond the five-year period are extrapolated by using the estimated growth rates ranging from 0% to 5.2%.

13 GOODWILL (CONTINUED)

Key assumptions and considerations used for the value-in-use calculations included estimated traffic flow growth, vehicle types of the toll expressways and highways operations and expected gross domestic product growth rate. Toll fee charging rates of the expressways or highways were regulated by the relevant government authorities in the PRC.

Management determined the above key assumptions and considerations based on past performance and its expectations for the market development. Both internal and external factors are considered, independent professional traffic studies on traffic flow growth will be obtained where appropriate. Discount rates adopted are ranging from 10.8% to 13.3%. The discount rates used are pre-tax and reflect specific risks relating to the respective toll highways operator industry.

14 OTHER NON-CURRENT RECEIVABLES

Balance represents the non-current portion of present value of consideration receivable, discounted at the rate of 5.32% in relation to the disposal of the Group's toll operating right of Xiang Jiang Bridge II in 2009.

As at 30 June 2012, the total balance of consideration receivable was RMB156.4 million (31 December 2011: RMB160.4 million) which is settled by 20 half yearly installments until the end of concession period, i.e. 30 November 2021. RMB138.8 million (31 December 2011: RMB142 million) of the balance will be received after 30 June 2013 (31 December 2012) according to the receipt schedule.

The fair value of the consideration receivable is approximately RMB159.7 million (31 December 2011: RMB162.1 million).

15 TRADE AND OTHER RECEIVABLES, DEPOSITS AND PREPAYMENTS

Trade receivables are mainly toll revenue collected by other parties on behalf of the Group. The ageing of the balance is within 30 days.

The Group's revenue is generally settled in cash and it usually does not maintain any accounts receivable balances. Accordingly, the Group does not have any specified credit period for its customers.

In 2010, the toll stations of Guangshen Highway, Guangshan Highway, Guanghua Highway, Guangcong Highway Section Il and Provincial Highway 355, which were Class I highways held by the Group, were resumed by the Guangzhou ("GZ") Government with cash compensation of RMB1,313.3 million and a loss of RMB0.4 million was incurred by the Group as a result of the resumption.

As at 30 June 2012, the Group's other receivables included a remaining compensation balance due from the GZ Government of RMB701.6 million (31 December 2011: RMB701.6 million) and relevant interest receivable of RMB13.8 million (31 December 2011: Nil) in respect of the resumption of four Class I Highways. The Group and GZ Government entered into a supplemental agreement in 2011, where GZ Government agreed to repay the remaining balance on or before 30 September 2012 along with the interests (based on bank's benchmark lending rate) during the period between 1 January 2012 and the date of payment.

16 SHARE CAPITAL

	As at	
	30 June	31 December
	2012	2011
	RMB'000	RMB'000
Authorised:		
2,000,000,000 ordinary shares of RMB0.08805 each	176,100	176,100
Issued and fully paid:		
1,673,162,295 ordinary shares of RMB0.08805 each	147,322	147,322

17 BORROWINGS

	As at	
	30 June	31 December
	2012	2011
	RMB'000	RMB'000
Long-term bank borrowings	6,455,367	4,028,118
Loans from non-controlling interests		
of certain subsidiaries	246,706	293,052
Other loans	16,880	42,680
Total borrowings Less: Amounts due within one year	6,718,953	4,363,850
shown under current liabilities	(654,123)	(598,186)
	6,064,830	3,765,664

- Interest expenses on borrowings for the six months ended 30 June 2012 amounted to RMB132,190,000 (30 June 2011: RMB44,928,000).
- The bank borrowings are secured by certain intangible operating rights of the Group (note 12). The borrowings are interest bearing in the range of 2.9% to 7.54% (31 December 2011: 3.2% to 7.05%). The effective interest rate of bank borrowings at 30 June 2012 was 6.24 % (30 June 2011: 5.23%).
- Loans from non-controlling interests of certain subsidiaries are unsecured and interest bearing in the range of 6.31% to 6.56% (31 December 2011: 6.31% to 7.05%) except for loans of RMB218,706,000 (31 December 2011: RMB215,052,000) which are interest-free. The carrying amounts of these interest-free loans approximate their fair values which are calculated based on cash flows discounted at a rate of 6.31% (31 December 2011: 6.56%) per annum.

Loans from non-controlling interests of certain subsidiaries of RMB125,906,000 (31 December 2011: RMB175,676,000) are repayable within one year.

17 BORROWINGS (CONTINUED)

- The borrowings are denominated in RMB, except for bank borrowings of RMB252,996,000 (31 December 2011: RMB252,938,000) which is denominated in USD and RMB824,041,000 (31 December 2011: nil) which is denominated in HKD.
 - The exposure of the Group's borrowings to interest rate changes and the contractual repricing dates at the balance sheet dates are within one year (31 December 2011: within one year).
- The other loans represent the short-term borrowings from a third party of the Group (31 December 2011: two parties), which are unsecured and are interest bearing in the range of 6.31% to 6.56% (31 December 2011: 6.80% to 7.05%). As at 31 December 2011, RMB25,800,000 of the other loans is secured by intangible operating rights of the Group.

18 DEFERRED INCOME TAX

Deferred income tax is calculated on temporary differences in full under the liability method using the applicable income tax rates.

	As at	
	30 June	31 December
	2012	2011
	RMB'000	RMB'000
Deferred income tax liabilities		
- accelerated amortisation	195,727	175,475
- available-for-sale financial assets	18,012	14,537
- fair value gains on intangible operating		
rights arising from acquisition of subsidiaries	1,255,629	948,370
- undistributed profits of subsidiaries,		
a jointly controlled entity and associates	49,772	57,042
	1,519,140	1,195,424
Deferred income tax assets		
Tax losses	(26,478)	(21,704)
	1,492,662	1,173,720

19 TRADE AND OTHER PAYABLES AND ACCRUED CHARGES

	As	at
	30 June	31 December
	2012	2011
	RMB'000	RMB'000
Trade payables	61,018	70,087
Other payables and accrued charges	466,573	340,305
	527,591	410,392
	As	at
	30 June	31 December
	2012	2011
	RMB'000	RMB'000
The ageing analysis of trade payables is as follows:		
0 - 30 days	13	22,977
31 - 90 days	53	1,153
Over 90 days	60,952	45,957
	61.018	70.087

Trade payables mainly represent construction costs payable to contractors.

Trade and other payables and accrued charges are mainly denominated in RMB except for a consideration payable for acquisition of subsidiaries amounting to HK\$272,565,000 (equivalent to RMB222,200,000 as at 30 June 2012), which is denominated in Hong Kong dollar (note 20(a)). The carrying amounts approximate their fair values.

20 BUSINESS COMBINATIONS

Business combinations in 2012 (a)

On 29 October 2011, the Group entered into an agreement with 河南瑞貝卡控股有限責任公司 (Henan Ruibeika Holdings Company Limited¹) and 鄭有志先生 (Mr. Zheng Youzhi¹), each an independent third party to the Group, whereby the Group has conditionally agreed to acquire 100% of the equity interest in 河南瑞貝卡實業有限公司 (Henan Ruibeika Industrial Company Limited') and its subsidiary, 鄢陵瑞貝卡高速公路服務有限公司 (Yanling Ruibeika Expressway Services Limited¹) (collectively, the "acquirees"), at cash consideration of approximately RMB1,495.5 million. This transaction was completed on 28 May 2012 (the "completion date"). This business combination is accounted for provisionally as of completion date as the values of the acquirees' identifiable assets and liabilities and purchase consideration can only be determined provisionally. The Group shall recognise any adjustments to those provisional values within twelve months from the completion date.

1 For identification purpose only

Details of the net assets acquired and goodwill are as follows:

	Provisional
	RMB'000
Purchase consideration:	
Cash paid and payable (note)	1,074,208
Indebtedness assumed	421,330
	1,495,538
Fair value of net identifiable assets acquired (see below)	(1,407,543)
Goodwill (note 13)	87,995

Note:

The consideration paid and payable amount is denominated in Hong Kong dollar, amounting to HK\$1,317,219,000 (equivalent to RMB1,074,208,000 as of completion date on 28 May 2012) which would be settled by the Group in 2012 in three installments. Up to the period ended 30 June 2012, the first installment of HK\$1,045,013,000 (equivalent to RMB849,240,000) was paid.

The goodwill is mainly attributable to the recognition of deferred tax liabilities on fair value gain arising from the acquisition of 100% equity interest of the acquirees.

Recognised amounts of identifiable assets acquired and liabilities assumed were as follows:

	Provisional RMB'000
Cash and cash equivalents	9,255
Property, plant and equipment (note 12)	5,926
Intangible operating rights (note 12)	2,896,540
Other receivables, deposits and prepayments	493,639
Trade payables and accrued charges	(21,370)
Interest payable	(12,519)
Borrowings	(1,655,000)
Deferred income tax liabilities	(308,928)
Net identifiable assets attributable to the	
100% equity interest acquired by the Group	1,407,543

20 BUSINESS COMBINATIONS (CONTINUED)

(b) Business combinations in 2011

On 21 December 2010, the Group entered into an agreement with 湖南中和威特投資有限公司 (Hunan Zhonghe Weite Investment Company Limited'), and 武漢奥深科技集團有限公司 (Wuhan Aoshen Technology Group Company Limited'), each an independent third party to the Group, whereby the Group has conditionally agreed to acquire 90% of the equity interest in 湖南長株高速公路開發有限責任公司 (Hunan Changzhu Expressway Development Company Limited') at cash consideration of approximately RMB925.3 million.

The transaction was completed on 27 June 2011. Based on the the Group's best estimates and as disclosed in the Group's financial information as at 30 June 2011, the provisional purchase consideration, fair value of total net identifiable assets acquired and goodwill were RMB1,093.0 million, RMB1,134.1 million and RMB72.3 million respectively. Additional information was subsequently obtained by the Group in respect of the purchase consideration and fair value of total net identifiable assets acquired, the Group adjusted the provisional amounts recognised at the acquisition completion date accordingly. The purchase consideration, fair value of net identifiable assets acquired and goodwill were adjusted to RMB925.3 million, RMB1,017.7 million and RMB9.4 million respectively. The decrease in fair value of total net identifiable assets acquired was mainly attributable to the increase in trade payables and accrued charges by RMB127.8 million. As a result, comparative information of intangible operating rights (note 12), goodwill (note 13) and statement of changes in equity for the six months ended June 2011 were restated from RMB 2,701 million to RMB 3,083 million, RMB 72.3 million to RMB 9.4 million and RMB113.4 million to RMB101.8 million in the interim financial information respectively.

1 For identification purpose only

Details of the net assets acquired and goodwill are as follows:

	RIVIB UUU
Purchase consideration:	
Cash paid and payable	925,330
Fair value of net identifiable assets acquired (see below)	(915,902)
	0.400
Goodwill (note 13)	9,428

DI 4D! 000

The goodwill is mainly attributable to the recognition of deferred tax liabilities on fair value gain arising from the acquisition of 90% equity interest in 湖南長株高速公路開發有限責任公司 (Hunan Changzhu Expressway Development Company Limited¹).

1 For identification purpose only

20 BUSINESS COMBINATIONS (CONTINUED)

(b) Business combinations in 2011 (Continued)

Recognised amounts of identifiable assets acquired and liabilities assumed were as follows:

	RMB'000
Cash and cash equivalents	5,049
Property, plant and equipment (note 12)	1,588
Intangible operating rights (note 12)	3,083,366
Other receivables, deposits and prepayments	103,660
Trade payables and accrued charges	(249,547)
Amount due to a non-controlling interest	(46,742)
Interest payable	(10,874)
Borrowings	(1,772,000)
Deferred income tax liabilities	(96,831)
Total net identifiable assets acquired	1,017,669
Non-controlling interests	(101,767)
Net identifiable assets attributable to the 90%	
equity interest acquired by the Group	915,902

21 COMMITMENTS

(a) Lease commitment

The Group's future aggregate minimum lease payments/receipts under non-cancellable operating leases of premises are as follows:

	As at	
	30 June	31 December
	2012	2011
	RMB'000	RMB'000
Lease payments		
Not later than one year	7,439	530
Later than one year and not later than five years	10,629	530
	18,068	1,060
	As	at
	30 June	31 December
	2012	2011
	RMB'000	RMB'000
Lanca manatata		
Lease receipts	279	362
Not later than one year Later than one year and not later than five years	219	103
Later than one year and not later than live years		103

(b) Capital commitment

	As	As at	
	30 June	31 December	
	2012	2011	
	RMB'000	RMB'000	
Authorised but not contracted for			
Upgrade and construction of toll expressways under concession			
arrangements and construction of port	91,267	180,332	
Property, plant and equipment	15,034	201	
	106,301	180,533	
	100,001	100,000	
Contracted but not provided for			
Upgrade and construction of toll expressways under concession			
arrangements and construction of port	138,768	224,186	
Property, plant and equipment	3,093	1,104	
Capital injection of an associate	60,266		
	202,127	225,290	

22 RELATED PARTY TRANSACTIONS

(a) Related parties

The Company's directors regard 廣州越秀集團有限公司 (Guangzhou Yue Xiu Holdings Limited) (incorporated in the PRC) to be the ultimate holding company and the GZ government as its ultimate controlling party.

Related parties are those parties which have the ability, directly or indirectly, to control the other party or exercise significant influence over the other party in making financial and operating decisions. Parties are also considered to be related if they are subject to common control or common significant influence. The table set forth below summarises the names of related parties, with whom the Group had significant transactions during the period, and their relationship with the Company as at 30 June 2012:

Significant related party

Relationship with the Company

Yue Xiu Enterprises (Holdings) Limited ("Yue Xiu") Yuexiu Property Company Limited ("Yuexiu Property")	A wholly-owned subsidiary of ultimate holding company An associate of ultimate holding company
Blow Light Investments Limited	A fellow subsidiary
GWSR Expressway Co., Ltd.	A jointly controlled entity of a subsidiary
Guangdong Humen Bridge Co., Ltd.	An associate of a subsidiary
Guangdong Qinglian	An associate of a subsidiary
Highway Development Co., Ltd.	
Guangdong Shantou Bay	An associate of a subsidiary
Bridge Co., Ltd.	
Guangzhou Northring	An associate of a subsidiary
Freeway Co., Ltd.	
Guangzhou Yue Xiu City	An indirect associate of ultimate
Construction International	holding company
Finance Center Co., Ltd.	

(b) Transactions with related parties

Six months ended 30 June

	2012 RMB'000	2011 RMB' 000
Administrative service fees paid to Yuexiu Property	527	550
Rental expenses paid to a fellow subsidiary	265	227
Rental expenses paid to a related company	3,546	_

(c) Key management compensation

Six months ended 30 June

	2012	2011
	RMB'000	RMB'000
Salaries and other short-term benefits	6,231	6,525

Interests of Directors

As at 30 June 2012, the interests and short positions of the Directors of the Company in the shares, underlying shares and debentures of the Company and its associated corporations (within the meaning of Part XV of the Securities and Futures Ordinance ("SFO")), which are required to be recorded in the register maintained by the Company under Section 352 of the SFO or notified to the Company and The Stock Exchange of Hong Kong Limited ("Stock Exchange") were as follows:

Long positions in shares of the Company:

	Nature of	Beneficial	Approximate
Name of Director	interest	interest in shares	% of interest
Mr Liang Ningguang	Personal	34,950	0.002
Mr Li Xinmin	Personal	200,000	0.012
Mr Qian Shangning	Personal	250,000	0.015
Mr Lau Hon Chuen Ambrose	Personal	195,720	0.012

Save as disclosed herein, as at 30 June 2012, none of the Directors of the Company had or was deemed to have any interest or short position in the shares, underlying shares or debentures of the Company or its associated corporations (within the meaning of Part XV of the SFO), which are required to be recorded in the register maintained by the Company pursuant to Section 352 of the SFO or notified to the Company and the Stock Exchange pursuant to the Model Code for Securities Transactions by Directors of Listed Companies.

Discloseable Interests of Shareholders under the Securities and Futures Ordinance

As at 30 June 2012, the following persons have an interest or short position in the shares or underlying shares of the Company which were recorded in the register required to be kept by the Company under Section 336 of the SFO:

		Long position	Approximate
Name	Note	in shares	% of interest
廣州越秀集團有限公司(Guangzhou Yue Xiu Holdings Limited)	(a)	1,014,796,050	60.65
Yue Xiu Enterprises (Holdings) Limited ("Yue Xiu")	(a)	1,014,796,050	60.65
Grace Lord Group Limited	(a)	578,428,937	34.57
First Dynamic Limited	(a)	367,500,000	21.96
Housemaster Holdings Limited	(a)	367,500,000	21.96
Matthews International Capital Management, LLC	(b)	135,455,000	8.09

Notes:

- The entire issued share capital of Yue Xiu was beneficially wholly-owned by Guangzhou Yue Xiu Holdings Limited. Yue Xiu held 8,653 shares in the Company as beneficial owner and deemed interest in the balance of 1,014,787,397 shares through its wholly-owned subsidiaries, namely, Grace Lord Group Limited, Housemaster Holdings Limited, Yue Xiu Finance Company Limited, Dragon Year Industries Ltd. and Greenwood Pacific Limited.
- Matthews International Capital Management, LLC held these shares as investment manager.

Share Options

On 25 June 2002, the shareholders of the Company approved the resolutions relating to the termination of an old share option scheme and the adoption of a new share option scheme ("2002 Share Option Scheme"). The 2002 Share Option Scheme complies with the amendments to Chapter 17 of the Rules Governing the listing of Securities on The Stock Exchange of Hong Kong Limited ("Listing Rules").

Pursuant to the 2002 Share Option Scheme, the board of directors of the Company ("Board") may grant to any person being an employee, officer, director, agent, consultant or representative of Yue Xiu, the Company or any of their respective subsidiaries ("Participants") options to subscribe for shares in the Company. The purpose of the 2002 Share Option Scheme is to provide incentives to Participants to contribute to the Group and to enable the Group to recruit, retain and motivate high-calibre employees and attract human resources that are valuable to the Group. The total number of shares which may be issued upon exercise of all options to be granted under the 2002 Share Option Scheme is 10% of the number of shares in issue as at the date of approval of the 2002 Share Option Scheme. The maximum entitlement of each Participant upon exercise of the options granted or to be granted within any 12-month period immediately preceding the proposed date of grant is limited to 1% of the number of shares in issue as at the proposed date of grant. Any further grant of options in excess of this limit is subject to shareholders' approval in general meeting. The share options are exercisable from the commencement date of the option period (which shall be a period to be notified by the Board at the time of the grant of an option, such period to commence on the date of grant or such later date as the Board may decide and expire on the last day of the period, which in any event shall not exceed 10 years from the date of grant), of which a maximum of up to (i) 30%; and (ii) 60% (inclusive of any options exercised under (i)), of the options granted under the relevant grant are exercisable during the period (i) up to the first anniversary; and (ii) up to the second anniversary of the commencement date of the option period respectively. After the second anniversary of the commencement date of the option period the restrictions will cease. In respect of a Participant who is an employee of Yue Xiu, the Company or any of their respective subsidiaries, the same limits on the exercise of the share options as described above shall also apply, except that the periods referred to in (i) and (ii) above shall commence from the later of: (a) the date of completion by such Participant of one year of continuous employment as permanent member of the staff of Yue Xiu, the Company or any of their respective subsidiaries, as the case may be; and (b) the commencement date of the option period, and the date when the restrictions cease shall be modified accordingly. The exercise price is determined by the Board and must be at least the highest of (a) the closing price of the shares as stated in the Stock Exchange's daily quotation sheets on the date of grant; (b) the average closing price of the shares as stated in the Stock Exchange's daily quotation sheets for the five business days immediately preceding the date of grant; and (c) the nominal value of the shares. The cash consideration to be paid for each grant of option is HK\$10, with full payment of the exercise price to be made upon exercise of an option. As at 30 June 2012, no such options have been granted to any person since its adoption as required to be disclosed under the Listing Rules.

Corporate Governance

Throughout the six months ended 30 June 2012, the Company has complied with the code provisions as set out in the Code on Corporate Governance Practices (formerly set out in Appendix 14 to the Rules Governing the Listing of Securities on The Stock Exchange of Hong Kong Limited) and the Corporate Governance Code (the new edition of the Code on Corporate Governance Practices, which is applicable to financial reports covering a period after 1 April 2012), with the exception of code provision A.4.1.

Code Provision A.4.1

Code Provision A.4.1 stipulates that non-executive directors should be appointed for a specific term, subject to reelection. None of the non-executive directors of the Company is appointed for a specific term. However, all the nonexecutive directors of the Company are subject to retirement by rotation at the annual general meeting of the Company in accordance with the Company's Bye-laws. All the non-executive directors of the Company had retired by rotation and have been re-elected during the past three years.

Review of Interim Results

The results of the Group for the six months ended 30 June 2012 have been reviewed by the Audit Committee and by the Company's auditor in accordance with Hong Kong Standard on Review Engagements 2410, "Review of Interim Financial Information Performed by the Independent Auditor of the Entity" issued by the Hong Kong Institute of Certified Public Accountants.

Model Code for Securities Transactions

The Company has adopted the Model Code for Securities Transactions by Directors of Listed Issuers ("Model Code") as set out in Appendix 10 to the Listing Rules.

Specific enquiry has been made of all the directors and the directors have confirmed that they have complied with the Model Code throughout the six months ended 30 June 2012.

Specific employees who are likely to be in possession of unpublished price sensitive information have been requested to comply with the provisions of the Model Code. No incident of non-compliance was noted by the Company.

Changes in Directors' Biographical Details

Changes in directors' biographical details since the date of 2011 Annual Report of the Company, which are required to be disclosed pursuant to Rules 13.51(2) and 13.51B of the Listing Rules, are set out below.

Mr Lau Hon Chuen Ambrose

Cessation of appointment

Qin Jia Yuan Media Services Company Limited (Independent Non-executive director)

Purchase, Sale or Redemption of the Company's Shares

The Company has not redeemed any of its shares during the six months ended 30 June 2012. Neither the Company nor any of its subsidiaries has purchased or sold any of the Company's shares during the period.

Closure of Register of Members

The register of members of the Company will be closed from Thursday, 11 October 2012 to Friday, 12 October 2012, both days inclusive, during which period no transfer of shares will be registered. In order to qualify for the interim dividend, all transfers of shares accompanied by the relevant share certificates must be lodged for registration with the Company's Hong Kong Branch Share Registrar, Tricor Abacus Limited at 26/F, Tesbury Centre, 28 Queen's Road East, Hong Kong, not later than 4:30 p.m. on Wednesday, 10 October 2012.

CORPORATE AND INVESTOR RELATIONS INFORMATION

BOARD OF DIRECTORS

Executive directors

Mr Zhang Zhaoxing (Chairman)

Mr Liang Youpan

Mr Li Xinmin

Mr Liang Ningguang

Mr Wang Shuhui

Mr Qian Shangning

Independent non-executive directors & audit committee members

Mr Fung Ka Pun

Mr Lau Hon Chuen Ambrose

Mr Cheung Doi Shu

COMPANY SECRETARY

Mr Yu Tat Fung

QUALIFIED ACCOUNTANT

Ms Chan Kam Ting Sharon

AUDITOR

PricewaterhouseCoopers Certified Public Accountants

HONG KONG LEGAL ADVISER

Minter Ellison

REGISTERED OFFICE

Canon's Court 22 Victoria Street Hamilton HM12 Bermuda

HEAD OFFICE AND PRINCIPAL PLACE OF BUSINESS

23rd Floor

Yue Xiu Building

160 Lockhart Road

Wanchai

Hong Kong

HONG KONG BRANCH SHARE REGISTRAR

Tricor Abacus Limited 26/F Tesbury Centre 28 Queen's Road East Hong Kong

SHARE LISTING

The Company's shares are listed on The Stock Exchange of Hong Kong Limited

The stock codes are:

The Stock Exchange of Hong Kong Limited-1052

Reuters-1052.HK

Bloomberg-1052 HK

INVESTOR RELATIONS

For further information about

Yuexiu Transport Infrastructure Limited, please contact:

Ms Grace Li

Telephone: (852) 2865 2205 Facsimile (852) 2865 2126

Email contact@gzitransport.com.hk

WEBSITES TO ACCESS COMPANY INFORMATION

http://www.yuexiutransportinfrastructure.com http://www.irasia.com/listco/hk/yuexiutransport http://www.hkexnews.hk