

中國電信股份有限公司 China Telecom Corporation Limited

HKEx Stock Code 香港交易所股份代碼:**728** NYSE Stock Code 紐約證券交易所股份代碼:**CHA**



CONTENTS

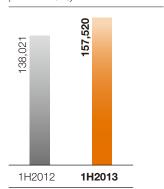
- 1 Financial Highlights
- 2 Chairman's Statement
- 7 Report on Review of Interim Financial Statements
- 8 Unaudited Consolidated Statement of Financial Position
- 10 Unaudited Consolidated Statement of Comprehensive Income
- 11 Unaudited Consolidated Statement of Changes in Equity
- 12 Unaudited Consolidated Statement of Cash Flows
- 14 Notes to the Unaudited Interim Financial Statements
- **35** Other Information

Financial Highlights

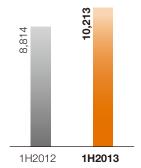
	Six-month period ended 30 June				
	2012	2013	Rates of change		
Operating revenues (RMB millions)	138,021	157,520	14.1%		
EBITDA ¹ (RMB millions)	36,992	50,114	35.5%		
EBITDA margin ²	29.2%	36.0%	6.8pp		
Net profit ³ (RMB millions)	8,814	10,213	15.9%		
Earnings per share (RMB)	0.109	0.126	15.9%		
Capital expenditure (RMB millions)	25,647	33,050	28.9%		
Net asset value ⁴ per share (RMB)	3.202	3.339	4.3%		

Operating Revenues

(RMB millions)

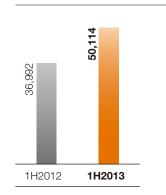


Net Profit³ (RMB millions)



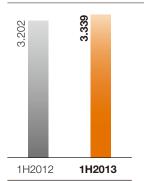
EBITDA¹

(RMB millions)



NAV⁴ per share

(RMB)



- 1 EBITDA is calculated based on operating revenues minus operating expenses plus depreciation and amortisation.
- 2 EBITDA margin is calculated based on EBITDA divided by the operating revenues excluding mobile terminal sales.
- 3 Net profit represents profit attributable to equity holders of the Company.
- 4 Net asset value represents equity attributable to equity holders of the Company.

Chairman's Statement



In the first half of 2013, the Company persisted in deepening the scale operation and data traffic operation to achieve dual enhancement in scale development and profitability. The corporate strengths were further reinforced. Through accurately capturing the development pattern of mobile Internet and breaking away from the constraints of traditional telecommunications operation mindset, the Company enhanced corporate vitality through market-driven mechanism, promoted rapid business development through differentiation and accelerated the product progress under the "Three New Roles" strategy. With continual enhancement of our four core capabilities in innovation, service, efficiently-centralised management and operation, our sustainable competitive advantages were further strengthened while our corporate transformation has deepened and entered a new stage.

Operating Results

In the first half of the year, the Company simultaneously recorded double-digit growth in both revenues and profits, with revenue growth surpassing industry average. Operating revenues amounted to RMB157.5 billion, representing an increase of 14.1% over the same period last year. Excluding mobile terminal sales, operating revenues were RMB139.2 billion, representing an increase of 10.0% over the same period last year, leading to a steady increase in the market share of revenues. The business structure was further optimised and the proportion of revenues from high growth businesses exceeded 87%. The operational risks of traditional businesses were further alleviated. EBITDA² was RMB50.1 billion, while

² EBITDA is calculated based on operating revenues minus operating expenses plus depreciation and amortisation.



The "Three New Roles" refers to the Leader of Intelligent Pipeline, the Provider of Integrated Platforms and the Participant of Content & Application Development.

Chairman's Statement (Continued)

EBITDA margin³ was 36.0%. The profit attributable to equity holders of the Company was RMB10.2 billion, representing an increase of 15.9% over the same period last year. Profitability was improved considerably with basic earnings per share of the Company of RMB0.13. Capital expenditure was RMB33.1 billion. Free cash flow⁴ reached RMB13.8 billion.

Taking into consideration the cash flow of the Company and the capital requirements for future development, the Board of Directors has decided not to pay an interim dividend this year in order to maintain adequate funding flexibility. The Board of Directors will proactively consider a final dividend proposal when reviewing the full year results and will propose any such final dividend to the shareholders' general meeting accordingly.

Excellent Implementation to Achieve Dual Enhancement in Scale Development and Profitability

In the first half of the year, the Company persisted in 3G driven mobile operation and achieved further breakthrough in business scale, resulting in remarkable increase in net profit which grew at a faster pace than that in revenue. The value of mobile subscribers was further enhanced, the wireline broadband services grew steadily and the Internet application and informatisation application developed rapidly, significantly contributing to the expansion of subscriber scale and enhancement in profitability. With our perseverance in differentiation development, the Company's "Three New Roles" strategy was thoroughly implemented and our four core capabilities were notably enhanced.

Persistent in deepening scale operation and data traffic operation

By proactively leveraging the strengths in mobile network and services, the scale of our mobile services expanded rapidly and the market share continually increased. Reinforcing the terminal-led operation, the Company further expanded the high-end models and optimised the subsidy structure for terminals, leading to rapid growth in sales. We strengthened self-operated sales channels and deepened the open channel co-operation so as to continuously increase the contribution from open channels sales. We persistently placed concurrent emphasis on integrated products as well as efficiently-centralised single product. We also strengthened the applicationdriven mode, resulting in further optimisation of the quality of subscriber development. In the first half of the year, the net addition of mobile subscribers was 13.88 million and the number of mobile subscribers reached 175 million, of which the net addition of 3G subscribers was 18.28 million. 3G subscribers accounted for 50% of total mobile subscribers. The 3G smartphone subscribers accounted for 44% of total mobile subscribers. Mobile service revenues amounted to RMB54.6 billion, representing an increase of 28.3% over the same period last year, which was the highest growth rate in the industry and accounted for 35% of our total revenues. The Company will further improve the capability of our sales channels to accelerate the scale development of mobile services and persistently expand the scope for enhancing customer value.

Data traffic operation achieved remarkable results. The Company reinforced the 3G applications coaching and precision marketing. As an industry pioneer, we launched pure data traffic packages. We coordinated the promotion of self-developed applications such as product centre services as well as external applications. We also strengthened the data traffic driving effect of our appealing products such as 189 Mail and e-Surfing Cloud, resulting in

³ EBITDA margin is calculated based on EBITDA divided by the operating revenues excluding mobile terminal sales.

⁴ Free cash flow is calculated from EBITDA minus capital expenditure and income tax.

Chairman's Statement (Continued)

rapid expansion in data traffic. In the first half of the year, the average monthly data usage of our 3G handset users exceeded 168MB, representing an increase of 51% over the same period last year. The total Internet access traffic of our 3G handset users almost tripled while revenues from Internet access by our handset users nearly doubled from the same period last year, reaching RMB9.8 billion. Data ARPU rose considerably, driving a steady increase in the blended ARPU of mobile subscribers, with continuous improvement in quality. Next, the Company will leverage the intelligent pipeline and integrated platforms to enhance the data traffic operation models and accelerate the expansion of data traffic and value.

The wireline broadband services grew steadily with continuous improvement in long-term sustainable competitiveness. The Company progressively promoted the campaign of "Lighting Fibre District" and gradually expanded the fibre coverage and subscriber scale. The Company further strengthened customer segmentation and enriched the highbandwidth applications while fostering the mutual driving effect of our 3G service and wireline broadband service. In the first half of the year, revenues from wireline broadband services amounted to RMB35.2 billion, representing an increase of 5.5% over the same period last year. The number of wireline broadband subscribers reached 95.82 million with a net addition of 5.7 million, among which the number of Fibre-to-the-Home (FTTH) subscribers reached 21 million, leading to continuous optimisation of customer structure. In the second half of the year, the Company will vigorously promote customer bandwidth upgrade, improve installation and maintenance efficiency and continue to promote high-bandwidth application so as to accelerate the transformation of our network competitiveness into marketing strengths and profit edge, driving further enhancement in customer value and steady development of broadband services.

Informatisation application notably fostered the expansion of the overall business scale. Through enhancing the portals for government customers and public customers and enriching applications, the leading effect of "Smart Cities" was further strengthened. Leveraging industry application product centres, the Company progressively expanded the scale of industry applications and promoted professional operation to further enhance profitability. We proactively promoted the scale replication of standardised products for enterprises customers such as "e-Surfing RFID" and enhanced the penetration of "e-Surfing School" in primary and secondary schools. We strengthened the promotion of applications for convenient living to further expand the public applications market. In the first half of the year, the net addition of mobile subscribers driven by informatisation applications was 6.08 million, representing an increase of 29% over the same period last year and accounting for 44% of the net addition of mobile subscribers.

Adhering to differentiated development to thoroughly implement the "Three New Roles" strategy

We firmly grasped the trend and vigorously promoted innovation, actively integrating with informatisation service industry with gradual commercialisation in intelligent pipeline, integrated platforms and content and application services.

The commercialisation of intelligent pipeline has developed progressively along with the continued improvement in the capability of integrated platforms. We gradually promoted intelligent wireline broadband services such as dynamic bandwidth assurance and self-served bandwidth upgrade. We rolled out mobile traffic control and optimisation services based on service identification to reinforce the differentiated mobile Internet experience. While expediting the construction of fundamental capability platforms of positioning and payment, we progressively foster

Chairman's Statement (Continued)

the open capability of our integrated platforms and introduced over 600 cooperated applications. In the second half of the year, the Company will accelerate the commercialisation progress of the intelligent pipeline and integrated platforms to further enhance the dynamic of differentiated development.

The commercialisation development of content and application services was accelerated. Riding on the successful operation of public applications product centres like "iMusic", the Company adopted a product centre model to develop industrial applications for government and enterprises customers in an efficiently-centralised manner. The value contributed by eight industrial application product centres such as education, government administration, transportation and logistics emerged. We launched "e-Surfing Cloud" products and successfully embarked on the commercialisation of our "Cloud" computing services. The "Best Pay" experienced a rapid growth, with transaction amount surging by 175% over the same period last year and the number of customer accounts reaching 9 times of that in the same period last year. Next, the Company will take initiatives to explore Internet applications such as "Internet of things" and "Big Data" to further strengthen the development of emerging businesses.

Enhancing four capabilities to sharpen sustainable competitiveness strengths

Adhering to an innovation-oriented approach. We further introduced Internet elements to reinforce corporate culture and promote a mindset change in employees as well as integrated enhancements. We also introduced market-driven mechanisms to continuously optimise talent cultivation and incentive systems, effectively stimulating corporate vitality. The next step, we will follow the Internet enterprise pattern to establish an organisational and decision-making mechanism for emerging businesses, and gradually implement a market-oriented approach in resource allocation and remuneration incentives to expedite the development of emerging businesses.

Upgrading services comprehensively. Focusing on customer experience, we established a more responsive service system and more comprehensive customer service standards to cater to the needs of mobile Internet with a commitment to providing better and measurable service pledges. We took initiatives to innovate means of service, leading to industry-leading Weibo customer services and continued optimisation of online service and mobile palm service. We focused on the enhancement of the service quality of mobile and broadband services to strengthen customer relations. The customer satisfaction for our core businesses led the industry.

Strengthening efficient-centralisation. The proportion of efficiently-centralised mobile single products and terminal sales continued to increase. The sales of efficiently-centralised single products and efficientlycentralised terminals for June accounted for 58% and 52%, respectively. Leveraging an innovative e-commerce model, we strengthened efficientlycentralised operation of our group-level e-channels, resulting in the new mobile subscribers developed via this channel in the first half of the year reaching 9 times of that in the same period last year. We also strengthened IT capabilities to support efficientlycentralised operation of the entire network, while further enhancing centralised procurement of equipment. The centralised procurement rate of telecommunications equipment was 99.5%.

Continuing to optimise operation. We continued to reinforce corporate management and optimise resource allocation. We consolidated the collaboration and synergies across branding, service packages, marketing resources, terminals and channels. Through comprehensive sub-division of performance evaluation units, cost budgets and investment resources were allocated to primary operating units with a view to achieving unification of duties, rights and interests, so as to enhance better efficiency. Meanwhile, we strengthened our centralised capital management, optimised our investment structure and enhanced our cost control based on precision management to avoid risks. The operating efficiency of the Company was noticeably enhanced.

Corporate Governance and Social Responsibility

We are committed to maintaining a high level of corporate governance, attaching great importance to risk management and control. We strive to enhance corporate transparency and corporate value to ensure our healthy growth. Our persistent efforts in corporate governance have been widely recognised by the capital markets. We were accredited with a number of awards and recognition in the first half of the year, including "Overall Best Managed Company in Asia" by *FinanceAsia* for three consecutive years, "The Best of Asia – Icon on Corporate Governance" by *Corporate Governance Asia*, and "No.1 Most Honoured Company in Asia" by *Institutional Investor*.

We persisted in operating with integrity and proactively fulfilled our corporate social responsibility to maintain a fair and orderly environment for market competition and facilitate healthy development of the entire value chain. Meanwhile, we actively promoted green operation, further strengthening energy conservation and emission reduction to improve utilisation efficiency of resources. We accomplished telecommunications assurance tasks for significant events such as earthquake relief in Ya'an, Sichuan and were highly commended by the society.

Outlook

At present, the mobile telecommunications market is at a fast growing stage with rapid migration to 3G. The demand for social informatisation will continue to expand, which will bring in opportunities for further scale expansion of our 3G service. Meanwhile, the global economy is now at a deepened adjustment stage. There are still uncertainties in domestic regulatory policies while the accelerated evolution of new technologies is driving up industry competition. The cross-sector competition of mobile Internet gradually emerged. In future, we will face new challenges.

In the second half of the year, we will firmly seize the present golden window of opportunity and focus on accelerating the scale expansion of our strategic 3G services and wireline broadband services. We will promote rapid development of our emerging businesses through open cooperation to progressively accomplish fundamental enhancement of our business structure. Meanwhile, we will proactively participate in discussion to strive for the most favourable regulatory policies, especially on the issuance of LTE licence. We will also proactively prepare for future business development opportunities, and implement a focused and proactive investment strategy to enhance corporate value in full strength. Furthermore, we will organise and promote the cooperation with mobile virtual network operators firmly based on the principle of differentiated complementation and sustainable development, aiming for achieving a win-win situation and creating more value for shareholders.

Finally, on behalf of the Board of Directors, I would like to take this opportunity to express my sincere appreciation to all our shareholders and customers for their support. I would also like to express my sincere thanks to all our employees for their hard work and contribution as well as to Mr. Chen Liangxian for his valuable contribution during his tenure of office as a director of the Company. Also, I would like to welcome Mr. Xie Liang to join our Board of Directors.

21510

Wang Xiaochu

Chairman and Chief Executive Officer Beijing, China

21 August 2013

Report on Review of Interim Financial Statements

Deloitte.

德勤

To the Board of Directors of China Telecom Corporation Limited

Introduction

We have reviewed the interim financial statements of China Telecom Corporation Limited (the "Company") and its subsidiaries (collectively referred to as the "Group") set out on pages 8 to 34, which comprise the consolidated statement of financial position as at 30 June 2013 and the related consolidated statement of comprehensive income, the consolidated statement of changes in equity and the consolidated statement of cash flows for the six-month period then ended, and certain explanatory notes. The Rules Governing the Listing of Securities on The Stock Exchange of Hong Kong Limited require the preparation of a report on interim financial information to be in compliance with the relevant provisions thereof and International Accounting Standard 34, "Interim Financial Reporting" ("IAS 34") issued by the International Accounting Standards Board. The directors of the Company are responsible for the preparation and presentation of these interim financial statements in accordance with IAS 34. Our responsibility is to express a conclusion on these interim financial statements based on our review, and to report our conclusion solely to you, as a body, in accordance with our agreed terms of engagement, and for no other purpose. We do not assume responsibility towards or accept liability to any other person for the contents of this report.

Scope of Review

We conducted our review in accordance with Hong Kong Standard on Review Engagements 2410, "Review of Interim Financial Information Performed by the Independent Auditor of the Entity", issued by the Hong Kong Institute of Certified Public Accountants. A review of these interim financial statements consists of making enquiries, primarily of persons responsible for financial and accounting matters, and applying analytical and other review procedures. A review is substantially less in scope than an audit conducted in accordance with Hong Kong Standards on Auditing and consequently does not enable us to obtain assurance that we would become aware of all significant matters that might be identified in an audit. Accordingly we do not express an audit opinion.

Conclusion

Based on our review, nothing has come to our attention that causes us to believe that these interim financial statements are not prepared, in all material respects, in accordance with IAS 34.

Deloitte Touche Tohmatsu

Certified Public Accountants
Hong Kong

21 August 2013

Consolidated Statement of Financial Position (Unaudited)

at 30 June 2013 (Amounts in millions)

	Note	30 June 2013 RMB	31 December 2012 RMB
ASSETS			
Non-current assets			
Property, plant and equipment, net		362,466	373,743
Construction in progress		43,691	32,484
Lease prepayments		25,371	25,759
Goodwill		29,918	29,918
Intangible assets		7,588	9,214
Interests in associates		1,044	1,016
Investments		629	616
Deferred tax assets	9	3,068	2,922
Other assets		3,882	4,190
Total non-current assets		477,657	479,862
		ŕ	
Current assets			
Inventories		7,301	5,928
Income tax recoverable		235	1,505
Accounts receivable, net	5	24,285	18,768
Prepayments and other current assets		8,094	6,297
Time deposits with original maturity over three months		1,388	2,730
Cash and cash equivalents	6	19,982	29,982
Total current assets		61,285	65,210
Total assets		538,942	545,072

The notes on pages 14 to 34 form part of these interim financial statements.



Consolidated Statement of Financial Position (Unaudited) (Continued)

at 30 June 2013 (Amounts in millions)

	30 June	31 December
	2013	2012
Note	RMB	RMB
	UIAID	סואוט
LIABILITIES AND EQUITY		
Current liabilities		
Short-term debt 7	23,700	6,523
Current portion of long-term debt 7	10,214	10,212
Accounts payable 8	69,163	68,844
Accrued expenses and other payables	77,455	105,736
Income tax payable	1,155	492
Current portion of deferred revenues	1,379	1,654
Canonic portion of acionica revenues	1,070	1,001
Total current liabilities	183,066	193,461
Net current liabilities	(121,781)	(128,251)
	. , ,	, , ,
Total assets less current liabilities	355,876	351,611
Total docoto loco dall'olit liabilitios	000,010	001,011
Non-current liabilities		
Long-term debt and payable 7	82,631	83,070
Finance lease obligations	1	3
Deferred revenues	1,550	1,791
Deferred tax liabilities 9	609	717
Deletted tax liabilities 9	009	7 1 7
Tatal was assessed Cabillation	04.704	05 501
Total non-current liabilities	84,791	85,581
Total liabilities	267,857	279,042
Equity		
Share capital	80,932	80,932
Reserves	189,272	184,137
Total equity attributable to equity holders of the Company	270,204	265,069
Non-controlling interests	881	961
Total equity	271,085	266,030
Total liabilities and equity	538,942	545,072

Consolidated Statement of Comprehensive Income (Unaudited)

for the six-month period ended 30 June 2013 (Amounts in millions, except per share data)

		Six-month period ended 30 Jur		
	Note	2013 RMB	2012 RMB	
Operating revenues	10	157,520	138,021	
Operating expenses Depreciation and amortisation Network operations and support Selling, general and administrative Personnel expenses Other operating expenses	11 12 13	(34,693) (23,385) (34,968) (22,306) (26,747)	(24,540) (31,258) (29,309) (21,453) (19,009)	
Total operating expenses		(142,099)	(125,569)	
Operating profit		15,421	12,452	
Net finance costs	14	(2,615)	(873)	
Investment income		673	79	
Share of profits from associates		27	11	
Profit before taxation Income tax	15	13,506 (3,225)	11,669 (2,797)	
Profit for the period		10,281	8,872	
Other comprehensive income for the period: Items that may be reclassified subsequently to profit or loss: Change in fair value of available-for-sale equity securities Deferred tax on change in fair value of available-for-sale equity securities Exchange difference on translation of financial statements of subsidiaries outside mainland China Share of other comprehensive income from associates		13 (3) (47) 1	(109) 27 (10)	
Other comprehensive income for the period, net of tax		(36)	(92)	
Total comprehensive income for the period		10,245	8,780	
Profit attributable to: Equity holders of the Company Non-controlling interests		10,213 68	8,814 58	
Profit for the period		10,281	8,872	
Total comprehensive income attributable to: Equity holders of the Company Non-controlling interests		10,177 68	8,722 58	
Total comprehensive income for the period		10,245	8,780	
Basic earnings per share	17	0.13	0.11	
Number of shares (in millions)	17	80,932	80,932	

The notes on pages 14 to 34 form part of these interim financial statements.



Consolidated Statement of Changes in Equity (Unaudited)

for the six-month period ended 30 June 2013 (Amounts in millions)

			A	ttributable t	o equity hold	lers of the C	Company				
	Note	Share capital RMB	Capital reserve	Share premium RMB	Statutory reserves RMB	Other reserves	Exchange reserve RMB	Retained earnings RMB	Total RMB	Non- controlling interests RMB	Total equity RMB
Balance as at 1 January 2012		80,932	16,767	10,746	64,316	283	(818)	83,896	256,122	788	256,910
Profit for the period		-	_	-	-	-	_	8,814	8,814	58	8,872
Other comprehensive income		-	-	-	-	(82)	(10)	_	(92)	_	(92)
Total comprehensive income			-	-		(82)	(10)	8,814	8,722	58	8,780
Distributions to non-controlling interests Dividends Acquisition of the	16	-	-	-	- -	-	-	- (5,625)	- (5,625)	(7) -	(7) (5,625)
Sixth Acquired Business		_	(48)	_	_	_	_	_	(48)	_	(48)
Balance as at 30 June 2012		80,932	16,719	10,746	64,316	201	(828)	87,085	259,171	839	260,010
Balance as at 1 January 2013 Profit for the period Other comprehensive income		80,932 - -	16,588 - -	10,746 - -	65,729 - -	112 - 11	(821) - (47)	91,783 10,213 -	265,069 10,213 (36)	961 68 -	266,030 10,281 (36)
Total comprehensive income		-	.	<u>-</u>	-	11	(47)	10,213	10,177	68	10,245
Distributions to non-controlling interests Dividends Disposal of a subsidiary	16 2	- - -	- - 380	- - -	- - -	- - -	-	- (5,433) 11	- (5,433) 391	(4) - (144)	(4) (5,433) 247
Balance as at 30 June 2013		80,932	16,968	10,746	65,729	123	(868)	96,574	270,204	881	271,085

Consolidated Statement of Cash Flows (Unaudited) for the six-month period ended 30 June 2013

(Amounts in millions)

		Six-month period ended 30 June			
	Note	2013 RMB	2012 RMB		
Net cash from operating activities	(a)	42,092	36,540		
Cash flows from investing activities		(04.007)	(00,004)		
Capital expenditure		(31,897)	(22,984)		
Lease prepayments Proceeds from disposal of property, plant and equipment		(66) 639	(23) 759		
Proceeds from disposal of property, plant and equipment Proceeds from disposal of lease prepayments		212	18		
Net cash inflow/(outflow) from disposal of subsidiaries	2	459	(116)		
Purchase of time deposits with original maturity	_		(1.5)		
over three months		(1,388)	(5,199)		
Maturity of time deposits with original maturity					
over three months		2,730	1,804		
Payment for the payable to China Telecommunications					
Corporation related to the Mobile Network Acquisition					
(as defined in Note 7)		(14,269)	_		
Payment for the first installment of the Mobile Network		()			
Acquisition		(25,500)	_		
Net cash used in investing activities		(69,080)	(25,741)		
-			, , ,		
Cash flows from financing activities					
Principal element of finance lease payments		(2)	_		
Proceeds from bank and other loans		35,345	5,760		
Repayments of bank and other loans		(18,209)	(10,796)		
Payment of dividends		(94)	_		
Payment for the acquisition price of the Sixth Acquisition	(b)	<u>-</u>	(48)		
Net cash distributions to non-controlling interests		(5)	(3)		
Not once was a second from // vone dien \ firm a main an activities		47.005	(5.007)		
Net cash generated from/(used in) financing activities		17,035	(5,087)		
Net (decrease)/increase in cash and cash equivalents		(9,953)	5,712		
Cash and cash equivalents at 1 January		29,982	27,372		
Effect of changes in foreign exchange rate		(47)	(11)		
, , , , , , , , , , , , , , , , , , ,		,	. ,		
Cash and cash equivalents at 30 June		19,982	33,073		

The notes on pages 14 to 34 form part of these interim financial statements.



Consolidated Statement of Cash Flows (Unaudited) (Continued)

for the six-month period ended 30 June 2013 (Amounts in millions)

(a) Reconciliation of profit before taxation to net cash from operating activities

	Six-month period ended 30 June			
	2013	2012		
	RMB	RMB		
Profit before taxation	13,506	11,669		
Adjustments for:				
Depreciation and amortisation	34,693	24,540		
Impairment losses for doubtful debts	1,103	922		
Write down of inventories	139	247		
Investment income	(673)	(79)		
Share of profits from associates	(27)	(11)		
Interest income	(178)	(216)		
Interest expense	2,820	1,111		
Unrealised foreign exchange gain	(27)	(22)		
Gain on disposal of property, plant and equipment	(183)	(570)		
Operating profit before changes in working capital	51,173	37,591		
Increase in accounts receivable	(6,771)	(5,364)		
Increase in inventories	(1,512)	(3)		
Increase in prepayments and other current assets	(1,494)	(783)		
Decrease in other assets	304	377		
(Decrease)/increase in accounts payable	(988)	3,134		
Increase in accrued expenses and other payables	3,940	5,386		
Decrease in deferred revenues	(516)	(739)		
Cash generated from operations	44,136	39,599		
Interest received	180	227		
Interest paid	(680)	(297)		
Investment income received	-	7		
Income tax paid	(1,544)	(2,996)		
Net cash from operating activities	42,092	36,540		

(b) The Sixth Acquisition represents the acquisition of the digital trunking business (the "Sixth Acquired Business") from Besttone Holding Co., Ltd. by the Company on 30 April 2012.

The notes on pages 14 to 34 form part of these interim financial statements.

Notes to the Unaudited Interim Financial Statements

for the six-month period ended 30 June 2013

1. Principal Activities

China Telecom Corporation Limited (the "Company") and its subsidiaries (hereinafter, collectively referred to as the "Group") offers a comprehensive range of wireline and mobile telecommunications services including wireline voice, mobile voice, Internet, telecommunication network resource services and lease of network equipment, value-added services, integrated information application services and other related services. The Group provides wireline telecommunications services and related services in Beijing Municipality, Shanghai Municipality, Guangdong Province, Jiangsu Province, Zhejiang Province, Anhui Province, Fujian Province, Jiangxi Province, Guangxi Zhuang Autonomous Region, Chongqing Municipality, Sichuan Province, Hubei Province, Hunan Province, Hainan Province, Guizhou Province, Yunnan Province, Shaanxi Province, Gansu Province, Qinghai Province, Ningxia Hui Autonomous Region and Xinjiang Uygur Autonomous Region of the People's Republic of China (the "PRC"). Following the acquisition of Code Division Multiple Access ("CDMA") mobile telecommunications business in October 2008, the Group also provides mobile telecommunications and related services in the mainland China and Macau Special Administrative Region ("Macau") of the PRC. The Group also provides international telecommunications services, including lease of network equipment, International Internet access and transit, and Internet data centre service in certain countries of the Asia Pacific, South America and North America regions.

The operations of the Group in the mainland China are subject to the supervision and regulation by the PRC government. The Ministry of Industry and Information Technology of the PRC (hereinafter "MIIT"), pursuant to the authority delegated to it by the PRC State Council, is responsible for formulating the telecommunications industry policies and regulations, including the regulation and setting of tariff levels for basic telecommunications services, such as wireline and mobile local and long distance telephony services, telecommunications network resource services and lease of network equipment, roaming and interconnection arrangements.

2. Changes in Organisation During the Current Period

(i) Disposal of a subsidiary

Pursuant to an agreement entered into by the Company and China Telecommunications Corporation on 26 April 2013, the Company disposed of an 80% equity interest in E-surfing Media Co., Ltd. ("E-surfing Media"), a subsidiary of the Company primarily engaged in the provision of video media services, to China Telecommunications Corporation. The initial consideration for the disposal of the equity interest in E-surfing Media was RMB1,195 million, which was concluded based on the valuation of the equity interests in E-surfing Media as at 31 December 2012 as filed for the state-owned assets appraisals. In addition, an adjustment was made to the initial consideration to arrive at the final consideration based on 80% of the change in the book value of the net assets of E-surfing Media during the period from 31 December 2012 to the completion date of the disposal. The risks and rewards of the ownership of the equity interest in E-surfing Media were transferred to China Telecommunications Corporation on 30 June 2013. The final consideration was arrived at RMB1,248 million. RMB1,195 million of the final consideration, which represented the initial consideration, was received by 30 June 2013.

for the six-month period ended 30 June 2013

2. Changes in Organisation During the Current Period (continued)

(i) Disposal of a subsidiary (continued)

Analysis of assets and liabilities of the disposed subsidiary:

	30 June
	2013
	RMB millions
Current assets	
Cash and cash equivalents	736
Accounts receivables	150
Other current assets	1
Non-current assets	
Property, plant and equipment	111
Other non-current assets	18
Current liabilities	
Accounts payable	222
Other current liabilities	64
Other non-current liabilities	8
Net assets disposed of	722

Gain on disposal of a subsidiary:

	30 June 2013
	RMB millions
Consideration received or receivable	1,248
Net assets disposed of	(722)
Non-controlling interests	144
Gain on disposal	670

The gain on disposal of E-surfing Media has been included in investment income of the consolidated statement of comprehensive income.

for the six-month period ended 30 June 2013

2. Changes in Organisation During the Current Period (continued)

(i) Disposal of a subsidiary (continued)

Net cash inflow from disposal of a subsidiary:

	30 June 2013 RMB millions
Consideration received in cash and cash equivalents Less: cash and cash equivalent balances disposed of	1,195 (736)
Net cash inflow from disposal of a subsidiary	459

(ii) Set up of a subsidiary

On 9 June 2013, the Group set up a subsidiary, iMUSIC Culture & Technology Co. Ltd., which engages in the provision of music production and related information services.

3. Basis of Preparation

These interim financial statements have been prepared in accordance with International Accounting Standard 34, "Interim Financial Reporting" ("IAS 34") issued by the International Accounting Standards Board and the applicable disclosure requirements of Appendix 16 to the Rules Governing the Listing of Securities on The Stock Exchange of Hong Kong Limited. These interim financial statements, which were authorised for issuance by the Board of Directors on 21 August 2013, reflect the unaudited financial position of the Group as at 30 June 2013 and the unaudited results of operations and cash flows of the Group for the six-month period then ended, which are not necessarily indicative of the results of operations and cash flows expected for the year ending 31 December 2013.

The interim financial information have been prepared on the historical cost basis except for certain available-for-sale equity securities, which are measured at fair values.

Except as described below, the accounting policies used in the interim financial statements for the six months ended 30 June 2013 are the same as those followed in the preparation of the Group's annual financial statements for the year ended 31 December 2012.

for the six-month period ended 30 June 2013

3. Basis of Preparation (continued)

During the current period, the Group applied for the first time, certain new or revised International Financial Reporting Standards ("IFRSs") that are effective for the current period:

Amendments to IAS 1, "Presentation of Financial Statements – Presentation of Items of Other Comprehensive Income"

The Group has applied the amendments to IAS 1 in the current period. The amendments introduced new terminology for the statement of comprehensive income and income statement. Under the amendments to IAS 1, "statement of comprehensive income" is renamed as "statement of profit or loss and other comprehensive income" and "income statement" is renamed as "statement of profit or loss". However, the amendments to IAS 1 allow an entity to use titles for these statements other than those used in the amendments to IAS 1. The Group has not made any changes to the titles for these statements.

In addition, the amendments to IAS 1 require items of other comprehensive income to be grouped into two categories to disclose: (a) items that will not be reclassified subsequently to profit or loss; and (b) items that may be reclassified subsequently to profit or loss when specific conditions are met. Income tax on items of other comprehensive income is required to be allocated on the same basis – the amendments do not change the option to present items of other comprehensive income either before tax or net of tax. The application of the amendments has no significant impact on the presentation of items of other comprehensive income of the Group.

IFRS 10, "Consolidated Financial Statements"

IFRS 10 replaces the parts of IAS 27, "Consolidated and Separate Financial Statements" that deal with consolidated financial statements and SIC 12, "Consolidation – Special Purpose Entities". Under IFRS 10, there is only one basis for consolidation, that is, control. In addition, IFRS 10 includes a new definition of control that contains three elements: (a) power over an investee, (b) exposure, or rights, to variable returns from its involvement with the investee, and (c) the ability to use its power over the investee to affect the amount of the investor's returns. Extensive guidance has been added in IFRS 10 to deal with complex scenarios.

The application of IFRS 10 has no significant impact on the Group's interim financial statements.

IFRS 12, "Disclosure of Interests in Other Entities"

IFRS 12 is a disclosure standard, and brings together into a single standard all disclosure requirements applicable to entities' interests in subsidiaries, joint arrangements, associates and unconsolidated structured entities. In general, the disclosure requirements in IFRS 12 are more extensive than those previously required by the respective standards.

The application of IFRS 12 has no significant impact on the Group's interim financial statements.

for the six-month period ended 30 June 2013

3. Basis of Preparation (continued)

IFRS 13, "Fair Value Measurement"

The Group has applied IFRS 13 for the first time in the current period. IFRS 13 establishes a single source of guidance for fair value measurements. The standard defines fair value, establishes a framework for measuring fair value, and requires disclosures about fair value measurements.

The scope of IFRS 13 is broad, and applies to both financial instrument items and non-financial instrument items for which other IFRSs require or permit fair value measurements and disclosures about fair value measurements, subject to a few exceptions. Consequential amendments have been made to IAS 34 to require certain disclosures required for financial instruments to be made in the interim financial statements. Except for the disclosures of fair value information set out in note 19, the application of IFRS 13 has no significant impact on the Group's interim financial statements.

Amendments to IFRS 7, "Financial Instruments: Disclosures – Offsetting Financial Assets and Financial Liabilities"

The Group has applied the amendments to IFRS 7 in the current period. The amendments require entities to disclose information about rights of offset and related arrangements for financial instruments under an enforceable master netting agreement or similar arrangement.

The application of the amendments has no significant impact on the Group's interim financial statements.

The preparation of interim financial statements in conformity with IAS 34, "Interim Financial Reporting" requires management to make judgments, estimates and assumptions that affect the application of policies and reported amounts of assets and liabilities, income and expenses on a year to date basis. Actual results may differ from these estimates.

These interim financial statements contain consolidated financial statements and selected explanatory notes. The notes include an explanation of events and transactions that are significant to an understanding of the changes in financial position and performance of the Group since the 2012 annual financial statements. The interim financial statements and notes thereon do not include all of the information required for a full set of financial statements prepared in accordance with IFRSs.

These interim financial statements are unaudited, but have been reviewed by the Audit Committee of the Company. These interim financial statements have also been reviewed by the Company's international auditor in accordance with Hong Kong Standard on Review Engagements 2410, "Review of interim financial information performed by the independent auditor of the entity", issued by the Hong Kong Institute of Certified Public Accountants.

The financial information relating to the financial year ended 31 December 2012 that is included in these interim financial statements as being previously reported does not constitute the Group's statutory financial statements for that financial year but is derived from those financial statements. The statutory financial statements for the year ended 31 December 2012 are available from the Company's registered office. The Company's predecessor international auditor has expressed an unqualified opinion on those financial statements in the report dated 20 March 2013.

for the six-month period ended 30 June 2013

4. Segmental Reporting

An operating segment is a component of an entity that engages in business activities from which revenues are earned and expenses are incurred, and is identified on the basis of the internal financial reports that are regularly reviewed by the chief operating decision maker in order to allocate resources and assess performance of the segment. For the periods presented, management has determined that the Group has one operating segment as the Group is only engaged in the integrated telecommunications business. The location of the Group's assets and operating revenues derived from activities outside mainland China are less than 10 percent of the Group's assets and operating revenues, respectively. No geographical area information has been presented as such amount is immaterial. No single external customer accounts for 10 percent or more of the Group's operating revenues.

5. Accounts Receivable, Net

Accounts receivable, net, are analysed as follows:

Not	e	30 June 2013 RMB millions	31 December 2012 RMB millions
Third parties		25,857	19,637
China Telecom Group (i)		826	626
Other telecommunications operators in the PRC		679	529
		27,362	20,792
Less: Allowance for doubtful debts		(3,077)	(2,024)
		24,285	18,768

Note:

(i) China Telecommunications Corporation together with its subsidiaries other than the Group are referred to as "China Telecom Group".

Ageing analysis of accounts receivable from telephone and Internet subscribers is as follows:

	30 June	31 December
	2013	2012
	RMB millions	RMB millions
Current, within 1 month	13,057	11,402
1 to 3 months	3,219	2,319
4 to 12 months	2,060	1,613
More than 12 months	1,018	387
	19,354	15,721
Less: Allowance for doubtful debts	(2,963)	(1,932)
	16,391	13,789

for the six-month period ended 30 June 2013

5. Accounts Receivable, Net (continued)

Ageing analysis of accounts receivable from other telecommunications operators and enterprise customers is as follows:

	30 June 2013	31 December 2012
	RMB millions	RMB millions
Current, within 1 month	2,931	1,945
1 to 3 months	2,360	1,573
4 to 12 months	1,923	980
More than 12 months	794	573
	8,008	5,071
Less: Allowance for doubtful debts	(114)	(92)
	7,894	4,979

Amounts due from the provision of telecommunications services to customers are generally due within 30 days from the date of billing.

6. Cash and Cash Equivalents

	30 June	31 December
	2013	2012
	RMB millions	RMB millions
Cash at bank and in hand	17,767	22,375
Time deposits with original maturity within three months	2,215	7,607
	19,982	29,982

7. Short-Term and Long-Term Debt and Payable

Short-term debt comprises:

	30 June 2013	31 December 2012
	RMB millions	RMB millions
Loans from banks – unsecured	5,391	5,521
Other loans – unsecured	80	182
Loans from China Telecom Group – unsecured	18,229	820
Total short-term debt	23,700	6,523

for the six-month period ended 30 June 2013

7. Short-Term and Long-Term Debt and Payable (continued)

The weighted average interest rate of the Group's total short-term debt as at 30 June 2013 is 4.7% (31 December 2012: 5.5%). As at 30 June 2013, the loans from banks and other loans bear interest at rates ranging from 4.5% to 6.3% (31 December 2012: 4.5% to 6.7%) per annum and are repayable within one year; the loans from China Telecom Group bear interest at 4.5% (31 December 2012: 4.5% to 4.7%) per annum and are repayable within one year.

Long-term debt and payable comprises:

		30 June 2013	31 December 2012
	Note	RMB millions	RMB millions
Loans from banks – unsecured	(i)	1,163	1,240
Other loans – unsecured	(i)	1	1
Medium-term notes – unsecured	(ii)	29,971	29,951
Amounts due to China Telecommunications Corporation – unsecured			
Deferred consideration of the Mobile Network Acquisition	(iii)	61,710	61,710
Others		-	380
Total long-term debt and payable		92,845	93,282
Less: current portion		(10,214)	(10,212)
Non-current portion		82,631	83,070

Note:

On 28 December 2009, the Company issued two batches of five-year, 10 billion RMB denominated medium-term notes with annual interest rate of 4.61% per annum.

All of the above medium-term notes are unsecured.

⁽i) The loans from banks and other loans bear interest at rates ranging from 1.00% to 8.30% (31 December 2012: 1.00% to 8.30%) per annum with maturity through 2060.

⁽ii) On 23 October 2008, the Company issued five-year, 10 billion RMB denominated medium-term note with annual interest rate of 4.15% per annum.

for the six-month period ended 30 June 2013

7. Short-Term and Long-Term Debt and Payable (continued)

Note: (continued)

(iii) Represents the remaining balance of the deferred consideration payable to China Telecommunications Corporation in respect of the acquisition of certain CDMA network assets and associated liabilities, which were held by China Telecommunications Corporation through network branches located in 30 provinces, municipalities and autonomous regions in the PRC (hereinafter referred to as the "Mobile Network Acquisition"). The Company may, from time to time, pay all or part of the deferred payment at any time after the completion date without penalty until the fifth anniversary of the completion date of the Mobile Network Acquisition. The Company pays interest on the deferred payment to China Telecommunications Corporation at half-yearly intervals and the interest accrues from the day following the completion of the Mobile Network Acquisition. The interest rate is set at a 5 basis points premium to the yield of the 5-year super AAA rated Medium Term Notes most recently published by the National Association of Financial Market Institutional Investors at the end of each year. The annual interest rate for 2013 is 4.83%.

If the amount is not paid when due, the Company is required to pay the liquidated damages on such amount at a daily rate of 0.03% of the amount in arrears from the day following the applicable due date to the date that such amount has actually been paid in full.

The Group's short-term and long-term debt and payable do not contain any financial covenants. As at 30 June 2013, the Group has unutilised credit facilities amounting to RMB145,205 million (31 December 2012: RMB163,130 million).

8. Accounts Payable

Accounts payable are analysed as follows:

	30 June 2013	31 December 2012
	RMB millions	RMB millions
Third parties	55,333	56,333
China Telecom Group	12,596	11,473
Other telecommunications operators in the PRC	1,234	1,038
	69,163	68,844

Amounts due to China Telecom Group are payable in accordance with contractual terms which are similar to those terms offered by third parties.

Ageing analysis of accounts payable is as follows:

	30 June 2013 RMB millions	31 December 2012 RMB millions
Due within 1 month or on demand	15,320	18,427
Due after 1 month but within 3 months	13,996	17,783
Due after 3 months but within 6 months	19,103	15,831
Due after 6 months	20,744	16,803
	69,163	68,844

for the six-month period ended 30 June 2013

9. Deferred Tax Assets and Liabilities

The components of deferred tax assets and deferred tax liabilities recognised in the consolidated statement of financial position and the movements are as follows:

	Ass	ets	Liabilities		Net Ba	alance
	30 June	31 December	30 June	31 December	30 June	31 December
	2013	2012	2013	2012	2013	2012
	RMB millions					
Provisions and impairment						
losses, primarily for						
doubtful debts	1,282	1,028	-	_	1,282	1,028
Property, plant and						
equipment	1,269	1,279	(212)	(266)	1,057	1,013
Deferred revenues and						
installation costs	517	615	(321)	(378)	196	237
Available-for-sale equity						
securities	-	-	(76)	(73)	(76)	(73)
Deferred tax assets/						
(liabilities)	3,068	2,922	(609)	(717)	2,459	2,205

	Balance at 1 January 2013 RMB millions	Recognised in statement of comprehensive income RMB millions	Disposal of a subsidiary RMB millions	Balance at 30 June 2013 RMB millions
Provisions and impairment losses, primarily for doubtful debts Property, plant and equipment	1,028 1,013	254 48	_ (4)	1,282 1,057
Deferred revenues and installation costs Available-for-sale equity securities	237 (73)	(41)		196 (76)
Net deferred tax assets	2,205	258	(4)	2,459

for the six-month period ended 30 June 2013

10. Operating Revenues

Operating revenues represent revenues from the provision of telecommunications services. The components of the Group's operating revenues are as follows:

	1	Six-month period ended 30 June		
		2013	2012	
	Note	RMB millions	RMB millions	
Wireline voice	(i)	19,866	22,241	
Mobile voice	(ii)	28,426	23,289	
Internet	(iii)	48,395	42,825	
Value-added services	(iv)	17,836	14,902	
Integrated information application services	(V)	12,170	11,791	
Telecommunications network resource services and				
lease of network equipment	(vi)	8,624	7,682	
Others	(vii)	22,203	15,291	
		157,520	138,021	

Note:

- (i) Represent the aggregate amount of monthly fees, local usage fees, domestic long distance usage fees, international, Hong Kong, Macau and Taiwan long distance usage fees, installation fees and interconnection fees charged to customers for the provision of wireline telephony services.
- (ii) Represent the aggregate amount of monthly fees, local usage fees, domestic long distance usage fees, international, Hong Kong, Macau and Taiwan long distance usage fees and interconnection fees charged to customers for the provision of mobile telephony services.
- (iii) Represent amounts charged to customers for the provision of Internet access services.
- (iv) Represent the aggregate amount of fees charged to customers for the provision of value-added services, which comprise primarily caller ID services, short messaging services, Colour Ring Tone, Internet data centre and Virtual Private Network services and etc.
- (v) Represent primarily the aggregate amount of fees charged to customers for Best Tone information services and IT services and applications.
- (vi) Represent primarily the aggregate amount of fees charged to customers for the provision of telecommunications network resource services and lease income from other domestic telecommunications operators and enterprise customers for the usage of the Group's telecommunications networks and equipment.
- (vii) Represent primarily revenue from sale, rental and repair and maintenance of equipment.

for the six-month period ended 30 June 2013

11. Network Operations and Support Expenses

Included in the Group's network operations and support expenses are as follows:

	Six-month period ended 30 June	
	2013	2012
	RMB millions	RMB millions
Operating and maintenance	12,838	11,694
Utility	5,199	3,966
Property rental and management fee	3,508	2,551
CDMA network capacity lease fee	-	11,768
Others	1,840	1,279
	23,385	31,258

12. Personnel Expenses

Personnel expenses are attributable to the following functions:

	Six-month period	Six-month period ended 30 June	
	2013	2012	
	RMB millions	RMB millions	
Network operations and support	14,546	14,348	
Selling, general and administrative	7,760	7,105	
	22,306	21,453	

13. Other Operating Expenses

Other operating expenses consist of:

		Six-month period ended 30 June	
		2013	2012
	Note	RMB millions	RMB millions
Interconnection charges	(i)	7,787	6,733
Cost of goods sold	(ii)	18,927	12,252
Donations		5	4
Others		28	20
		26,747	19,009

Note:

⁽i) Interconnection charges represent amounts incurred for the use of other domestic and foreign telecommunications operators' networks for delivery of voice and data traffic that originate from the Group's telecommunications networks.

⁽ii) Cost of goods sold primarily represents cost of telecommunications equipment sold.

for the six-month period ended 30 June 2013

14. Net Finance Costs

Net finance costs comprise:

	Six-month period ended 30 June	
	2013	2012
	RMB millions	RMB millions
Interest expense incurred	2,988	1,286
Less: Interest expense capitalised*	(168)	(175)
Net interest expense	2,820	1,111
Interest income	(178)	(216)
Foreign exchange losses	24	22
Foreign exchange gains	(51)	(44)
	2,615	873
*Interest expense was capitalised in construction in progress		
at the following rates per annum	1.1% - 5.8%	1.4% – 6.4%

15. Income Tax

Income tax in the profit or loss comprises:

	Six-month period ended 30 June	
	2013 2012	
	RMB millions	RMB millions
Provision for PRC income tax	3,457	2,919
Provision for income tax in other tax jurisdictions	29	24
Deferred taxation	(261)	(146)
	3,225	2,797

for the six-month period ended 30 June 2013

15. Income Tax (continued)

A reconciliation of the expected tax expense with the actual tax expense is as follows:

		Six-month period ended 30 June 2013 2012	
	Note	RMB millions	RMB millions
Profit before taxation		13,506	11,669
Expected income tax expense at statutory tax rate			
of 25%	<i>(i)</i>	3,377	2,917
Differential tax rate on PRC subsidiaries' and			
branches' income	<i>(i)</i>	(84)	(81)
Differential tax rate on other subsidiaries' income	(ii)	(32)	(11)
Non-deductible expenses	(iii)	146	157
Non-taxable income	(iv)	(40)	(45)
Effect of change in tax rate	(v)	_	138
Others	(vi)	(142)	(278)
Actual income tax expense		3,225	2,797

Note:

- (i) Except for certain subsidiaries and branches which are taxed at preferential rate of 15%, the provision for mainland China income tax is based on a statutory rate of 25% of the assessable income of the Company, its mainland China subsidiaries and branches as determined in accordance with the relevant income tax rules and regulations of the PRC.
- (ii) Income tax provisions of the Company's subsidiaries in Hong Kong and Macau Special Administrative Regions of the PRC, and in other countries are based on the subsidiaries' assessable income and income tax rates applicable in the respective tax jurisdictions which range from 12% to 35%.
- (iii) Amounts represent miscellaneous expenses in excess of statutory deductible limits for tax purposes.
- (iv) Amounts represent miscellaneous income which are not subject to income tax.
- (v) During 2012, certain branches with operations in the western region of the PRC obtained approvals from tax authorities to adopt the preferential income tax rate of 15%. Accordingly, deferred tax assets that were recovered and deferred tax liabilities that were settled after 31 December 2011 were adjusted to reflect the change in tax rate. The overall effect of change in tax rate amounting to RMB138 million was charged to the consolidated statement of comprehensive income.
- (vi) Amounts primarily represent tax deduction on prior year research and development expenses and losses on disposal of property, plant and equipment approved by tax authorities during the period.

for the six-month period ended 30 June 2013

16. Dividends

Pursuant to the shareholders' approval at the Annual General Meeting held on 29 May 2013, a final dividend of RMB0.067135 (equivalent to HK\$0.085) per share totaling RMB5,433 million in respect of the year ended 31 December 2012 was declared and fully paid on 19 July 2013.

Pursuant to the shareholders' approval at the Annual General Meeting held on 30 May 2012, a final dividend of RMB0.069506 (equivalent to HK\$0.085) per share totaling RMB5,625 million in respect of the year ended 31 December 2011 was declared and of which RMB5,235 million was paid on 20 July 2012. The remaining amounts were paid in December 2012.

The Board of Directors has resolved not to pay an interim dividend.

17. Basic Earnings Per Share

The calculation of basic earnings per share for the six-month period ended 30 June 2013 and 2012 is based on the profit attributable to equity holders of the Company of RMB10,213 million and RMB8,814 million, respectively, divided by 80,932,368,321 shares.

The amount of diluted earnings per share is not presented as there were no dilutive potential ordinary shares in existence for the periods presented.

18. Capital Commitments

As at 30 June 2013 and 31 December 2012, the Group had capital commitments as follows:

	30 June 2013	31 December 2012
	RMB millions	RMB millions
Authorised and contracted for		
Property	753	462
Telecommunications network plant and equipment	7,600	6,641
	8,353	7,103
Authorised but not contracted for		
Property	993	764
Telecommunications network plant and equipment	9,730	8,401
	10,723	9,165

for the six-month period ended 30 June 2013

19. Fair Value Measurements of Financial Instruments

Financial assets of the Group include cash and cash equivalents, time deposits, investments, accounts receivable, advances and other receivables. Financial liabilities of the Group include short-term and long-term debt and payable, accounts payable, accrued expenses and other payables. The Group does not hold nor issue financial instruments for trading purposes.

Fair Value

Based on IFRS 13, Fair Value Measurement, the fair value of each financial instrument is categorised in its entirety based on the lowest level of input that is significant to that fair value measurement. The levels are defined as follows:

- Level 1: fair values measured using quoted prices (unadjusted) in active markets for identical financial instruments
- Level 2: fair values measured using quoted prices in active markets for similar financial instruments, or using valuation techniques in which all significant inputs are directly or indirectly based on observable market data
- Level 3: fair values measured using valuation techniques in which any significant input is not based on observable market data

The fair values of the Group's financial instruments (other than long-term debt and payable, and available-for-sale equity investment securities) approximate their carrying amounts due to the short-term maturity of these instruments.

The Group's available-for-sale equity investment securities are categorised as level 1 financial instruments. The fair value of the Group's available-for-sale equity investment securities is RMB598 million as at 30 June 2013 (31 December 2012: RMB585 million), which was based on quoted market price on a PRC stock exchange. The Group's long-term investments, other than the available-for-sale equity investment securities, are unlisted equity interests for which no quoted market prices exist in the PRC and accordingly, a reasonable estimate of their fair values could not be made without incurring excessive costs.

The fair values of long-term indebtedness are estimated by discounting future cash flows using current market interest rates offered to the Group for debt with substantially the same characteristics and maturities. The interest rates used in estimating the fair values of long-term debt and payable, having considered the foreign currency denomination of the debt, ranged from 1.0% to 6.8% (31 December 2012: 1.0% to 6.8%). As at 30 June 2013 and 31 December 2012, the carrying amounts and fair values of the Group's long-term debt and payable were as follows:

	30 June 2013		31 December 2012		
	Carrying		Carrying		
	amount Fair value RMB millions RMB millions		amount	Fair value	
			RMB millions	RMB millions	
Long-term debt and payable	92,845	91,814	93,282	92,931	

During the period, there were no transfers among instruments in level 1, level 2 or level 3.

for the six-month period ended 30 June 2013

20. Related Party Transactions

(a) Transactions with China Telecom Group

The Group is a part of companies under China Telecommunications Corporation, a company owned by the PRC government, and has significant transactions and business relationships with members of China Telecom Group.

The principal transactions with China Telecom Group which were carried out in the ordinary course of business are as follows:

		Six-month period ended 30 June		
		2013	2012	
	Note	RMB millions	RMB millions	
Purchases of telecommunications equipment and				
materials	(i)	1,663	1,521	
Sales of telecommunications equipment and				
materials	(i)	2,078	1,241	
Construction and engineering services	(ii)	6,225	4,833	
Provision of IT services	(iii)	83	132	
Receiving IT services	(iii)	301	250	
Receiving community services	(iv)	1,220	1,144	
Receiving ancillary services	(v)	5,548	4,665	
Operating lease expenses	(vi)	281	193	
Net transaction amount of centralised services	(vii)	232	275	
Interconnection revenues	(viii)	20	21	
Interconnection charges	(viii)	200	217	
Interest on amounts due to and				
loans from China Telecom Group	(ix)	1,997	18	
Lease of CDMA network facilities	(x)	78	_	
Lease of land use rights	(xi)	7	_	
CDMA network capacity lease fee	(xii)	-	11,768	
Reimbursement of capacity maintenance related				
costs of CDMA network	(xiii)	-	897	

Note:

- (i) Represent the amount of telecommunications equipment and materials purchased from/sold to China Telecom Group and commission paid and payable for procurement services provided by China Telecom Group.
- (ii) Represent construction and engineering as well as design and supervisory services provided by China Telecom Group.
- (iii) Represent IT services provided to and received from China Telecom Group.
- (iv) Represent amounts paid and payable to China Telecom Group in respect of cultural, educational, health care and other community services.

for the six-month period ended 30 June 2013

20. Related Party Transactions (continued)

(a) Transactions with China Telecom Group (continued)

Note: (continued)

- (v) Represent amounts paid and payable to China Telecom Group in respect of ancillary services such as repair and maintenance of telecommunications equipment and facilities and certain customer services.
- (vi) Represent amounts received and receivable from/paid and payable to China Telecom Group for leases of business premises and the amounts paid and payable to China Telecom Group for inter-provincial transmission optic fibres.
- (vii) Represent net amount shared between the Company and China Telecom Group for costs associated with centralised services.

 The amount represents amounts received or receivable for the net amount of centralised services.
- (viii) Represent amounts received and receivable from/paid and payable to China Telecom Group for interconnection of local and domestic long distance calls.
- (ix) Represent interest paid and payable to China Telecom Group with respect to the amounts due to China Telecommunications Corporation and loans from China Telecom Group (Note 7).
- (x) Represent amounts paid and payable to China Telecom Group primarily for lease of certain CDMA Network facilities located in Xizang Autonomous Region.
- (xi) Represent amounts received and receivable from/paid and payable to China Telecom Group for leases of land use rights.
- (xii) Represent amounts paid and payable to China Telecom Group for lease of CDMA mobile telecommunications network ("CDMA network") capacity.
- (xiii) Represent amounts shared between the Company and China Telecom Group for the capacity maintenance related costs in connection with the CDMA network capacity used by the Company.

Amounts due from/to China Telecom Group are summarised as follows:

	30 June	31 December
	2013	2012
	RMB millions	RMB millions
Accounts receivable	826	626
Prepayments and other current assets	987	779
Total amounts due from China Telecom Group	1,813	1,405
Accounts payable	12,596	11,473
Accrued expenses and other payables	6,163	40,745
Short-term debt	18,229	820
Long-term debt and payable	61,710	61,710
Total amounts due to China Telecom Group	98,698	114,748

for the six-month period ended 30 June 2013

20. Related Party Transactions (continued)

(a) Transactions with China Telecom Group (continued)

Amounts due from/to China Telecom Group, other than short-term debt and long-term debt and payable, bear no interest, are unsecured and are repayable in accordance with contractual terms which are similar to those terms offered by third parties. The terms and conditions associated with short-term debt and long-term debt and payable due to China Telecom Group are set out in Note 7.

As at 30 June 2013 and 31 December 2012, no material allowance for doubtful debts was recognised in respect of amounts due from China Telecom Group.

On 25 August 2010, the Company and China Telecommunications Corporation entered into supplemental agreements to renew the CDMA network capacity lease agreement ("the 2010 CDMA Network Lease"), which it first entered into with China Telecommunications Corporation and which were approved by the Company's independent shareholders at an Extraordinary General Meeting held on 16 September 2008, for a further term of two years expiring on 31 December 2012. Pursuant to the 2010 CDMA Network Lease, the lease fee for the capacity on the constructed CDMA network shall be 28% of the CDMA service revenue. For the year ended 31 December 2011 and 2012, the minimum annual lease fee shall be 90% of the total amount of the lease fee paid by the Company to China Telecommunications Corporation in the previous year.

The 2010 CDMA Network Lease expired on 31 December 2012 and was not renewed.

Following the completion of the Mobile Network Acquisition, the Company leases certain CDMA Network facilities, properties and land use rights which do not form part of the assets acquired from China Telecom Group to maintain continuity in the business operations of the Company and the provision of the CDMA service by the Company. Accordingly, the Company entered into new related party transaction agreements with China Telecom Group on 22 August 2012 and the relevant agreements became effective on the day immediately after the completion date of the Mobile Network Acquisition.

Such new related party transactions comprise (i) the CDMA Network Facilities Lease Framework Agreement, pursuant to which the Company mainly leases certain CDMA Network facilities located in Xizang Autonomous Region from China Telecom Group, and (ii) the Land Use Right Lease Framework Agreement, pursuant to which the Company and China Telecom Group mutually leases certain land use rights from each other in connection with their respective operations.

for the six-month period ended 30 June 2013

20. Related Party Transactions (continued)

(b) Key management personnel compensation

Key management personnel are those persons having authority and responsibility for planning, directing and controlling the activities of the Group, directly or indirectly, including directors and supervisors of the Group.

Key management personnel compensation of the Group is summarised as follows:

	Six-month period ended 30 June		
	2013 2012		
	RMB thousands	RMB thousands	
Short-term employee benefits	4,469	4,547	
Post-employment benefits	370	342	
	4,839	4,889	

The above remuneration is included in personnel expenses.

(c) Contributions to post-employment benefit plans

As stipulated by the regulations of the PRC, the Group participates in various defined contribution retirement plans organised by municipal, autonomous regional and provincial governments for its employees. The Group is required to make contributions to the retirement plans at rates ranging from 18% to 20% of the salaries, bonuses and certain allowances of the employees. A member of the plan is entitled to a pension equal to a fixed proportion of the salary prevailing at the member's retirement date. Other than the above, the Group also participates in supplementary defined contribution retirement plans managed by independent external parties whereby the Group is required to make contributions to the retirement plans at fixed rates of the employees' salaries, bonuses and certain allowances. The Group has no other material obligation for the payment of pension benefits associated with these plans beyond the annual contributions described above.

The Group's contributions for the above plans for the six-month period ended 30 June 2013 were RMB2,652 million (six-month period ended 30 June 2012: RMB2,320 million).

The amount payable for contributions to the above plans as at 30 June 2013 was RMB707 million (31 December 2012: RMB615 million).

for the six-month period ended 30 June 2013

20. Related Party Transactions (continued)

(d) Transactions with other government-related entities

The Group is a government-related enterprise and operates in an economic regime currently dominated by entities directly or indirectly controlled by the People's Republic of China through government authorities, agencies, affiliations and other organisations (collectively referred to as "government-related entities").

Apart from transactions with parent company and fellow subsidiaries (Note 20(a)), the Group has collectively, but not individually significant transactions with other government-related entities, which include but are not limited to the following:

- rendering and receiving services, including but not limited to telecommunications services
- sales and purchases of goods, properties and other assets
- lease of assets
- depositing and borrowing
- use of public utilities

These transactions are conducted in the ordinary course of the Group's business on terms comparable to the terms of transactions with other entities that are not government-related. The Group prices its telecommunications services and products based on government-regulated tariff rates, where applicable, or based on commercial negotiations. The Group has also established its procurement policies and approval processes for purchases of products and services, which do not depend on whether the counterparties are government-related entities or not.

The directors believe the above information provides appropriate disclosure of related party transactions.

Other Information

MANAGEMENT DISCUSSION AND ANALYSIS

According to paragraph 40 of Appendix 16 of the Rules Governing the Listing of Securities on The Stock Exchange of Hong Kong Limited (the "Listing Rules"), save as disclosed herein, the Company confirms that the current company information in relation to those matters set out in paragraph 32 of Appendix 16 has not changed materially from the information disclosed in the Company's 2012 Annual Report.

PURCHASE, SALE OR REDEMPTION OF SECURITIES

During the six-month period ended 30 June 2013, neither the Company nor any of its subsidiaries has purchased, sold or redeemed any of the Company's listed securities.

DIRECTORS' AND SUPERVISORS' INTERESTS AND SHORT POSITIONS IN SHARES, UNDERLYING SHARES AND DEBENTURES

As at 30 June 2013, none of the Directors or Supervisors had any interests or short positions in any shares, underlying shares of equity derivatives or debentures of the Company or its associated corporations (within the meaning of Part XV of the Securities and Futures Ordinance (Chapter 571 of the laws of Hong Kong) (the "SFO")) as recorded in the register required to be kept under Section 352 of the SFO or as otherwise notified to the Company and The Stock Exchange of Hong Kong Limited pursuant to the Model Code for Securities Transactions by Directors of Listed Issuers (the "Model Code").

As at 30 June 2013, the Company has not granted its Directors or Supervisors, or their respective spouses or children below the age of 18 any rights to subscribe for the shares or debentures of the Company or any of its associated corporations and none of them has ever exercised any such right to subscribe for the shares or debentures.

CHANGE OF DIRECTORS AND SUPERVISORS

On 20 March 2013, Mr. Chen Liangxian resigned from his position as the Non-executive Director of the Company due to change in work arrangement. On 29 May 2013, the appointment of Mr. Xie Liang as the Non-executive Director of the Company was approved at the 2012 Annual General Meeting. On 19 August 2013, Mr. Mao Shejun has retired from his position as the Employee Representative Supervisor of the Company due to his age. On the same date, Mr. Tang Qi has been elected by democratic election of the employees of the Company as the Employee Representative Supervisor of the Company's Supervisory Committee.

CHANGE IN BIOGRAPHICAL DETAILS OF DIRECTORS

The change in Directors' biographical details, since the despatch date of the Company's 2012 Annual Report is set out below:

Dr. Qin Xiao, an Independent Non-executive Director of the Company, was appointed as a part-time professor at PBC School of Finance, Tsinghua University and ceased to be a part-time professor at the Graduate School of the People's Bank of China. Mr. Tse Hau Yin, Aloysius, an Independent Non-executive Director of the Company, was appointed as the Independent Non-executive Director of CCB International (Holdings) Limited, a whollyowned subsidiary of China Construction Bank Corporation. Madam Cha May Lung, Laura, an Independent Non-executive Director of the Company, was appointed as a member of the International Advisory Council of the China Banking Regulatory Commission and a Non-executive Director of Unilever, PLC and Unilever, N.V., and ceased to be a member of the Yale School of Management Board of Advisors.

Save as stated above, there is no other information for the Directors or Supervisors of the Company required to be disclosed pursuant to Rule 13.51B(1) of the Listing Rules. The updated biographical details of the Directors and Supervisors are available on the website of the Company (www.chinatelecom-h.com).

MATERIAL INTERESTS AND SHORT POSITIONS IN SHARES AND UNDERLYING SHARES OF THE COMPANY

As at 30 June 2013, the interests or short position of persons who are entitled to exercise or control the exercise of 5% or more of the voting power at any of the Company's general meetings (excluding the Directors and Supervisors) in the shares and underlying shares of equity derivatives of the Company as recorded in the register required to be maintained under Section 336 of the SFO are as follows:

Name of Shareholder	Number of shares held	Type of Shares	Percentage of the respective type of shares in issue	Percentage of the total number of shares in issue	Capacity
China Telecommunications Corporation	57,377,053,317 (Long position)	Domestic shares	85.57%		Beneficial owner
Guangdong Rising Assets Management Co., Ltd.	5,614,082,653 (Long position)	Domestic shares	8.37%	6.94%	Beneficial owner
Commonwealth Bank of Australia	1,806,696,795 (Long position)	H shares	13.02%	2.23%	Interest of controlled corporation
Blackrock, Inc.	1,381,635,386 (Long position)	H shares	9.96%	1.71%	Interest of controlled corporation
	7,286,500 (Short position)	H shares	0.05%	0.01%	Interest of controlled corporation
JPMorgan Chase & Co.	1,257,736,869 (Long position)	H shares	9.06%	1.55%	101,429,249 shares as beneficial owner; 4,846,000 shares as investment manager; and 1,151,461,620 shares as custodian corporation/ approved lending agent
	40,419,201 (Short position)	H shares	0.29%	0.05%	Beneficial owner
	1,151,461,620 (Shares available for lending)	H shares	8.30%	1.42%	Custodian corporation/ approved lending agent

Save as disclosed above, as at 30 June 2013, in the register required to be maintained under Section 336 of the SFO, no other persons were recorded to hold any interests or short positions in the shares or underlying shares of the equity derivatives of the Company.



AUDIT COMMITTEE

The audit committee has reviewed with management and the Company's international auditor, Deloitte Touche Tohmatsu, the accounting principles and practices adopted by the Group and discussed internal control and financial reporting matters including the review of the Company's Interim Report for the six months ended 30 June 2013.

COMPLIANCE WITH THE CORPORATE GOVERNANCE CODE

The Company has attached great importance to corporate governance. We continued to make efforts in improving the Company's internal control mechanisms, strengthening information disclosure and enhancing the Company's transparency, developing corporate governance practices and protecting shareholders' interests to the maximum degree.

The roles of Chairman and Chief Executive Officer of the Company were performed by the same individual, for the six months period ended 30 June 2013. In the Company's opinion, through supervision of the Board of Directors and Independent Non-executive Directors, and effective control of the Company's internal check and balance mechanism, the same individual performing the roles of Chairman and Chief Executive Officer can achieve the goal of improving the Company's efficiency in decision-making and execution, and effectively capture business opportunities. Many international leading corporations also have a similar arrangement.

Save as stated above, the Company has been in compliance with all the code provisions under the Corporate Governance Code as set out in Appendix 14 of the Listing Rules throughout the six months period ended 30 June 2013.

COMPLIANCE WITH MODEL CODE FOR SECURITIES TRANSACTIONS BY DIRECTORS

The Company has adopted the Model Code as set out in Appendix 10 of the Listing Rules to govern securities transactions by Directors. Further to the specific enquiries made by the Company to all Directors, they have confirmed their compliance with the Model Code throughout the period from 1 January 2013 to 30 June 2013.

FORWARD-LOOKING STATEMENTS

Certain statements contained in this report may be viewed as "forward-looking statements" within the meaning of Section 27A of the U.S. Securities Act of 1933 (as amended) and Section 21E of the U.S. Securities Exchange Act of 1934 (as amended). Such forward-looking statements are subject to known and unknown risks, uncertainties and other factors, which may cause the actual performance, financial condition or results of operations of the Company to be materially different from any future performance, financial condition or results of operations implied by such forward-looking statements. In addition, we do not intend to update these forward-looking statements. Further information regarding these risks, uncertainties and other factors is included in the Company's most recent Annual Report on Form 20-F filed with the U.S. Securities and Exchange Commission (the "SEC") and in the Company's other filings with the SEC.

China Telecom Corporation Limited 中國電信股份有限公司

31 Jinrong Street, Xicheng District, Beijing, PRC, 100033 中國北京市西城區全額大街31號,新經-100033

www.chinatelecom-h.com

