

(incorporated in the Cayman Islands with limited liability) (stock code: 1002)

Annual Report 2013/14



	Page
Corporate Profile	2
Corporate Structure	3
Financial Highlights	4
Chairman's Statement	6
Management Discussion and Analysis of Results of Operations	8
Directors and Senior Management Profile	13
Corporate Governance Report	17
Report of the Directors	28
Independent Auditor's Report	48
Consolidated Income Statement	50
Consolidated Statement of Comprehensive Income	51
Consolidated Statement of Financial Position	52
Statement of Financial Position	54
Consolidated Statement of Changes in Equity	55
Consolidated Statement of Cash Flows	56
Notes to the Financial Statements	57
Corporate Information	115
Group Properties	117
Five Years Summary	118

2

Corporate Profile

V.S. International Group Limited ("Company") and its subsidiaries (collectively referred to as the "Group") are principally engaged in the manufacturing and sales of plastic moulded products and parts, assembling of electronic products and moulds design and fabrication.

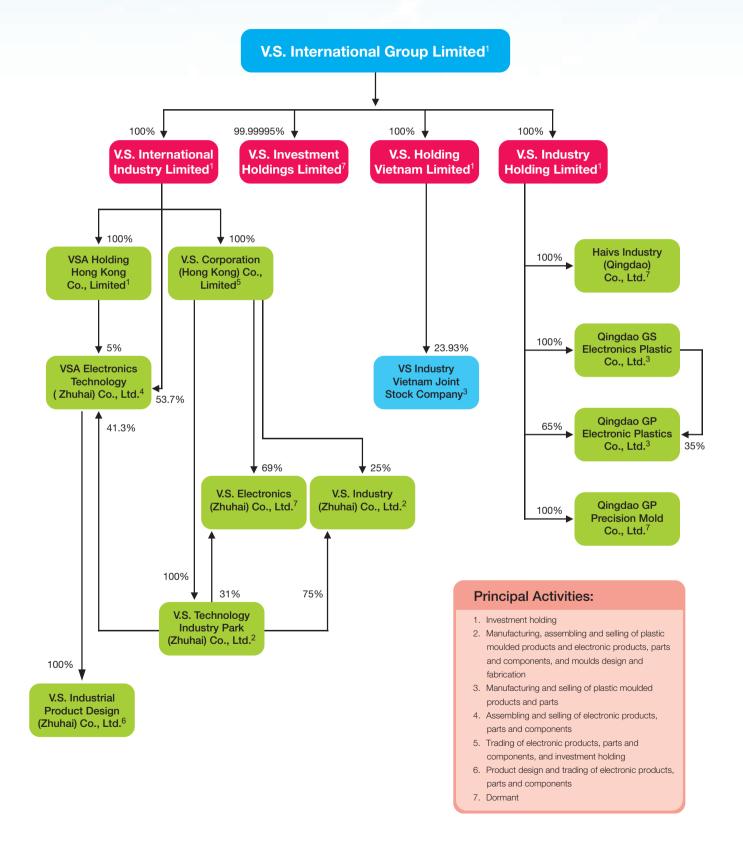
The Group commenced its business in 1997 in Shenzhen, the People's Republic of China ("PRC") and was listed on the Main Board of The Stock Exchange of Hong Kong Limited ("Stock Exchange") in February 2002. The Company is a subsidiary of V.S. Industry Berhad, a company incorporated in Malaysia with limited liability, the shares of which are listed on the Main Market of Bursa Malaysia Securities Berhad.

Currently, the Group has two main production facilities in the PRC, located at Zhuhai and Qingdao. Further, the Group has ventured into Vietnam to emerge as one of the major plastic moulded products suppliers across the region.

The Group has continued to sharpen its competitive edge by extensively developing its services as an integrated manufacturing provider and one-stop customer solution services provider. The Group also devotes its efforts in achieving its ultimate goal of becoming a leading integrated electronics manufacturing service ("EMS") provider in the PRC.

Corporate Structure

As of 26 September 2014



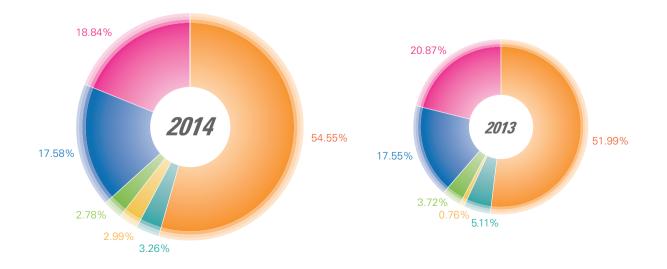
4

Financial Highlights

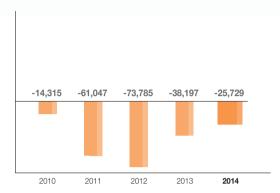
Key Financial Data	2014	2013	2012	2011	2010	
	HK\$'000	HK\$'000	HK\$'000	HK\$'000	HK\$'000	
Total equity	408,991	416,896	401,067	471,206	457,619	
Total assets	1,237,749	1,206,679	1,365,444	1,728,365	1,749,527	
Net borrowings	335,391	336,200	443,239	540,491	590,750	
Capital expenditure	21,122	12,082	31,146	26,996	72,230	
Gearing ratio (net) (%)	27.10%	27.86%	32.46%	31.27%	33.77%	
Finance costs over turnover (%)	1.62%	1.89%	2.37%	2.44%	2.28%	
Inventory turnover days	53	41	38	60	62	
Trade and bills receivable turnover days	81	77	74	83	96	
Trade and bills payable turnover days	76	76	64	79	89	

Sales Breakdown by Geographical Locations

- Mainland ChinaHong Kong
- South East Asia
- Northern Asia
- Europe
- United States of America

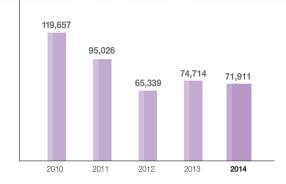


Financial Highlights

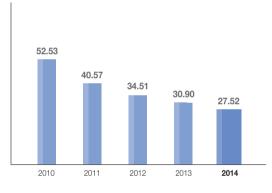



Loss Attributable to Equity Holders (HK\$'000)

EBITDA (HK\$'000) (Earnings before interest, tax, depreciation and amortisation)

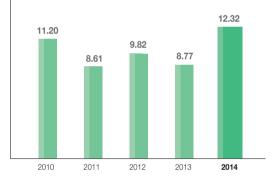




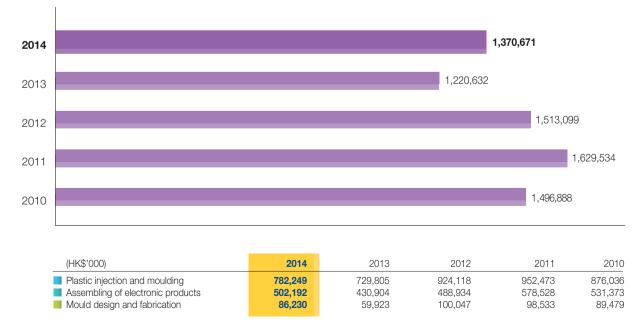




Gross Profit Margin (%)







Chairman's Statement

Dear Shareholders

6

On behalf of the board ("Board") of directors ("Directors"), I hereby present the Company's annual report ("Annual Report") together with the consolidated financial statements of the Group for the financial year ended 31 July 2014.

BUSINESS REVIEW

In the past two years, the Group has been implementing its business strategy to reduce lower margin orders freeing up production capacity for higher margin products. In particular, the Group has launched its own original design manufacturer ("ODM") products during the year which has contributed significantly to the improvement in gross profit margin.



In the midst of this business transition, the Group's loss for the year has narrowed to HK\$25.73 million from the previous year's loss of HK\$38.20

million. The Group financial position has also improved from a net current liabilities of HK\$19.99 million as at 31 July 2013 to a net current assets of HK\$2.63 million. In addition, the Group recorded a net operating cash inflow of HK\$22.13 million during the year.

FINANCIAL HIGHLIGHTS

The Group's turnover for the financial year under review was HK\$1,370.67 million as compared to HK\$1,220.63 million in the previous financial year, representing an increase of 12.29%. The Group's gross profit margin increased from 8.77% to 12.32%, while the Group's gross profit increased from HK\$107.05 million to HK\$168.83 million. Loss attributable to equity holders decreased to HK\$25.73 million as compared HK\$38.20 million in the previous financial year.

DIVIDENDS

The Board does not recommend any payment of dividend for the financial year ended 31 July 2014 (2013: nil) at the forthcoming annual general meeting of the Company.



CORPORATE DEVELOPMENT

During the financial year under review, in response to the rapid decline in the orders of Qingdao's customers and increasing labour and overhead cost, the Group has undertaken certain restructuring activities to streamline its operations and to re-align its production capacity. These activities include the cessation of operation of Qingdao GP Electronic Plastics Co., Ltd in Hetao Export Processing Zone and consolidation of all Qingdao's operation into Qingdao GS Electronics Plastic Co. Ltd. located at Qingdao Economic and Technology Development Zone. In the process, the Group recognised restructuring cost of approximately HK\$4.22 million which included payment for termination benefit to staff and employees and loss on disposal property, plant and equipment.

7

FUTURE PROSPECTS AND CHALLENGES

The future of EMS remains uncertain and the Group will continue to operate under an extremely challenging and competitive environment.

In this respect, the Group will continue to focus on improving its production efficiency and productivity. Besides, the Group will emphasise on increasing its profit margin by providing full range integrated services to its customers which includes products design services, mould design and fabrication services, processing of printed circuit boards, plastic injection manufacturing and assembly of complete products. In addition, the Group has developed its own ODM products which are expected to contribute positively to the performance of the Group.



ACKNOWLEDGEMENT AND APPRECIATION

On behalf of the Board, I would like to express my sincere appreciation and gratitude to the Company's shareholders, bankers, customers, suppliers, business associates and regulatory authorities for their confidence and continuous support to the Group. I also wish to take this opportunity to thank my fellow directors, the management team, staff and employees for their full commitment, loyalty and dedication to the Group, which enabled us to overcome the challenges encountered during the year.

By order of the Board V.S. International Group Limited Beh Kim Ling Chairman

INDUSTRY OVERVIEW

After several years of global economy uncertainty, there have been signs of general improvement in the global economic outlook in year 2014 especially in the United States of America and Asia. Due to the expansion of the middle income group in Asia in particular, the demand for the digital, energy saving and eco-friendly products has been growing.

During the year under review, the Group has successfully launched its own ODM product which contributed to the positive growth of the Group's turnover for the financial year ended 31 July 2014.



FINANCIAL REVIEW

Turnover, Gross Profit and Segment Results

During the year under review, the Group recorded a turnover of HK\$1,370.67 million, representing an increase of HK\$150.04 million or 12.29% from HK\$1,220.63 million in the previous year, primarily due to sales contribution from our own ODM product which was successfully launched during the financial year under review. The major contributor of the Group's turnover was still its plastic injection and moulding division which accounted for 57.07% (2013: 59.79%) of the Group's turnover, and the remaining from assembling of electronics products and mould design and fabrication divisions which accounted for 36.64% (2013: 35.30%) and 6.29% (2013: 4.91%) of the Group's turnover respectively.

In line with the Group's two-pronged strategy of focusing on higher value added products and developing its own ODM products, gross profit increased by HK\$61.78 million and recorded at HK\$168.83 million representing 12.32% of its turnover during the financial year under review as compared to the gross profit of HK\$107.05 million representing 8.77% of its turnover in the previous year.

Plastic Injection and Moulding

The increase in sales orders from certain major customers during the financial year under review has directly impacted the business of plastic injection and moulding, which recorded a turnover of HK\$782.25 million, representing an increase of HK\$52.44 million or 7.19% from HK\$729.81 million in the previous year.



The Group's operation in Zhuhai was still the main contributor and has contributed a turnover of HK\$459.61 million as compared to HK\$382.66 million in the previous year. However, the Group's operation in Qingdao recorded a turnover of HK\$322.64 million during the financial year under review, which represented a decrease of 7.06% from HK\$347.15 million in the previous financial year.

Assembling of Electronic Products

During the financial year under review, the Group's assembling of electronics products business recorded a turnover of HK\$502.19 million, representing an increase of HK\$71.29 million or 16.54% from HK\$430.90 million in the previous year. The reporting segment results has improved from HK\$20.95 million or 4.86% of turnover in the previous financial year to HK\$33.41 million or 6.65% of turnover in the financial year under review.



Mould Design and Fabrication

During the financial year under review, the mould design and fabrication segment recorded a turnover of HK\$86.23 million, representing an improvement of 43.91% from HK\$59.92 million in the financial previous year, primarily due to the larger amount of purchase orders from V.S. Industry Berhad and new moulding for ODM products.

Other (Losses)/Gains - Net

During the financial year under review, the Group incurred other net losses of HK\$4.77 million (2013: other net gains of HK\$21.69 million), which comprised mainly net loss on foreign exchange of HK\$1.00 million and loss on disposal of property, plant and equipment of HK\$3.77 million.

Distribution Costs





Distribution costs for the financial year under review amounted to HK\$69.33 million, representing an increase of HK\$17.23 million or 33.07% from HK\$52.10 million in the previous financial year. The increase in distribution costs was mainly due to higher selling expenses in relation to our new ODM products and carriage outwards incurred in respects of specific request from certain overseas customers.

Administrative Expenses

Administrative expenses for the financial year under review amounted to HK\$92.04 million, representing an increase of HK\$11.07 million or 13.67% from HK\$80.97 million in the previous financial year. The increase was primarily due to equity settled share-based payment expenses of HK\$6.33 million and increase in personnel expenses of HK\$3.98 million.

Finance Costs

The finance costs for the year under review slightly reduced by 4.07% to HK\$22.14 million (2013: HK\$23.08 million) as the average level of bank borrowings remained constant during the financial year under review.

Share of Loss of an Associate

The Group incurred a loss of HK\$1.65 million (2013: HK\$3.52 million) on the share of loss of an associate mainly due to loss incurred by its associate in Vietnam.

LIQUIDITY AND FINANCIAL RESOURCES

During the financial year under review, the Group financed its operations and investing activities mainly by means of internally generated operating cash flow and bank borrowings. As at 31 July 2014, the Group had cash and bank deposits of HK\$114.56 million (2013: HK\$103.85 million), of which HK\$21.14 million (2013: HK\$22.51 million) was pledged to banks for the facilities granted to the Group. 31.42%, 68.07% and 0.49% of cash and bank deposits are denominated in United States dollars ("USD"), Renminbi ("RMB") and Hong Kong dollars ("HK\$"), respectively.



As at 31 July 2014, the Group had outstanding interest-bearing bank borrowings of HK\$449.95 million (2013: HK\$440.05 million). The total borrowings were denominated in USD (69.05%), RMB (22.32%), and HK\$ (8.63%), and the maturity profile is as follows:

Repayable	As at 31 July 2014		As at 31 July 2013	
	HK\$ million	%	HK\$ million	%
Within one year	254.94	56.66	213.88	48.60
After one year but within two years	195.01	43.34	31.02	7.05
After two years but within five years	-	-	195.15	44.35
Total borrowings	449.95	100.00	440.05	100.00
Cash and bank deposits	(114.56)		(103.85)	
Net borrowings	335.39		336.20	

The total net interest bearing borrowings of the Group recorded at HK\$335.39 million (2013: HK\$336.20 million) representing 27.10% (2013: 27.86%) of total assets and 82.00% (2013: 80.64%) of total equity.

The Group monitors its capital on the basis of its gearing ratio. The gearing ratio is calculated as the Group's net borrowings at the end of the financial year divided by total capital at the end of the financial year. Net borrowings of the Group is calculated as its total borrowings less cash and cash equivalents. Total capital is calculated as total equity attributable to equity holders of the Company plus net borrowings. The gearing ratio of the Group was 45.06% as at 31 July 2014 (2013: 44.64%).

As at 31 July 2014, the Group's net current assets were HK\$2.63 million (2013: net current liabilities of HK\$19.99 million). As at 31 July 2014, the Group has undrawn bank facilities of HK\$217.51 million for working capital purposes. The Board is confident that the Group is able to generate sufficient operational cash flow to support its working capital requirements.

CAPITAL STRUCTURE

As at 31 July 2014, the Group's equity stood at HK\$408.99 million (2013: HK\$416.90 million). Total assets of the Group amounted to HK\$1,237.75 million (2013: HK\$1,206.68 million), 46.64% (2013: 52.88%) of which comprised property, plant, equipment and land use rights.

MATERIAL ACQUISITIONS AND DISPOSALS OF SUBSIDIARIES AND ASSOCIATED COMPANIES

The Group had no material acquisitions and disposals of subsidiaries and associated companies during the year under review.

SIGNIFICANT INVESTMENTS HELD

During the year under review, the Group did not hold any significant investment in equity interest in any other company.

COMMITMENTS AND CONTINGENT LIABILITY

The Group does not have material capital commitments and contingent liabilities as at 31 July 2014.

FOREIGN EXCHANGE EXPOSURE

The Group is exposed to foreign currency risk primarily through sales, purchases and borrowings that are denominated in currencies other than the functional currency of individual group entities. The currencies giving rise to the risk were primarily HK\$ and USD.

During the financial year under review, the Group has incurred net foreign exchange losses of HK\$1.00 million (2013: net foreign exchange gains of HK\$21.89 million) mainly due to the realised gain on forward foreign exchange contracts of HK\$0.67 million, unrealised and realised foreign exchange loss of HK\$1.38 million and unrealised loss on forward foreign exchange contracts of HK\$0.29 million.

Most of the Group's sales transactions are denominated in USD and certain payments of the Group were made in RMB and HK\$. In view of fluctuation of the RMB against the USD during the financial year under review, the Group was exposed to foreign currency risk in respect of certain trade receivables denominated in USD.

As at 31 July 2014, the notional amounts of the outstanding forward foreign exchange contracts were USD20.50 million (2013: USD36.80 million). Management will continue to monitor the Group's foreign currency risk exposure and to ensure that it is kept at an acceptable level.

EMPLOYEES AND REMUNERATION POLICY

As at 31 July 2014, the Group had a total of 3,584 employees (2013: 3,755). During the financial year under review, the Group did not make significant changes to the Group's remuneration policies. Human resource expenses of the Group (excluding the Directors' remuneration and equity settled share-based payment expenses) for the financial year under review amounted to HK\$239.99 million (2013: HK\$213.40 million). The increase in human resource expenses was mainly

due to the rise in remuneration paid as a result of the increase in minimum wages imposed by local authorities of the PRC. The Group's remuneration package is updated on an annual basis and appropriate adjustments are made with reference to prevailing conditions of the human resources market and the general outlook of the economy. The Group's employees are rewarded in tandem with their performance and experience. The Group recognises that the improvement of employees' technical knowledge, welfare and wellbeing is essential to attract and retain quality and dedicated employees in support of future growth of the Group.



The Group has adopted a provident fund scheme for its employees in Hong Kong in accordance with the Mandatory Provident Fund Schemes Ordinance (Chapter 485 of the Laws of Hong Kong). The Group is contributing mandatory government pension scheme for its employees in the PRC.

As a public listed entity, the Company has adopted a share option scheme to provide incentives to eligible directors and employees to participate in the Group's success.

Directors and Senior Management Profile

EXECUTIVE DIRECTORS

Mr. BEH Kim Ling, aged 56, is the chairman of the Company. Mr. Beh started his career in 1976 as a plastic moulding technician in Singapore. Three years later, Mr. Beh established VS Industry Pte Ltd. which was principally involved in the manufacturing of cassettes and video tapes parts in Singapore. In 1982, Mr. Beh, together with his wife, relocated the entire business operations of VS Industry Pte Ltd. from Singapore to Johor Bahru, Malaysia and set up V.S. Industry Berhad ("VS Berhad") in Johor Bahru, Malaysia. Mr. Beh is the executive chairman of VS Berhad since then. With the vast experience in the plastic moulding injection business gained in Singapore and Malaysia, Mr. Beh founded the Group's business in the PRC in 1997. Mr. Beh has been appointed as an executive Director since 5 November 2001.

In November 2003, Mr. Beh received Honorary Doctorate from the Honolulu University in Hawaii, the United States of America. In recognition of his efforts and dedication, His Excellency, the Governor of Malacca conferred the Darjah Putra Seri Melaka ("DPSM") to him which carries the prestigious title of "Datuk" in December 2012. Currently, Mr. Beh focuses mainly on business development and formulation of the overall business strategy of the Group.

Mr. Beh is the husband of Madam Gan Chu Cheng and the brother-in-law of Mr. Gan Sem Yam and Mr. Gan Tiong Sia.

Mr. GAN Sem Yam, aged 58, is the managing Director. After completing his secondary education in 1975, Mr. Gan joined one of the shipyards in Singapore as an electrician. Mr. Gan joined VS Berhad in 1982 and was promoted to general manager and director of VS Berhad in February 1988. Mr. Gan has been appointed as an executive Director since 16 July 2001.

In December 2012, in recognition of his efforts and dedication, he was conferred the DPSM which carries the prestigious title of "Datuk" by His Excellency, the Governor of Malacca. Mr. Gan is mainly responsible for the operations and daily management of the Group.

Mr. Gan is the brother of Madam Gan Chu Cheng and Mr. Gan Tiong Sia, and the brother-in-law of Mr. Beh Kim Ling.

Madam GAN Chu Cheng, aged 60, is the finance Director. Madam Gan, together with her husband, Mr. Beh Kim Ling, established VS Berhad in 1982. Madam Gan has accumulated more than 30 years experience in the plastic injection and moulding business. Madam Gan has been appointed as an executive Director since 5 November 2001 and she is an executive director of VS Berhad. Madam Gan has headed several departments including production planning, procurement and finance departments in both VS Berhad and the Group.

At present, Madam Gan is mainly responsible for the financial management of the Group.

Madam Gan is the wife of Mr. Beh Kim Ling and the sister of Mr. Gan Sem Yam and Mr. Gan Tiong Sia.

Directors and Senior Management Profile

Mr. ZHANG Pei Yu, aged 76, has been with the Group since October 2000 and has been appointed as an executive Director since 5 November 2001. Prior to joining the Group, Mr. Zhang held various managerial positions with a number of large state-owned enterprises and government bureau in the PRC, including Shenyang Auto Mobile Manufacturing Factory, Shenyang Light Industry Bureau, Planning Economy Committee of Shenyang and Shenyang Jinbei Company. Mr. Zhang has gained substantial experience in corporate management and business development in the PRC.

Mr. Zhang is principally responsible for the corporate affairs of the Group in the PRC.

NON-EXECUTIVE DIRECTOR

Mr. GAN Tiong Sia, aged 54, has been a member of the Board since 5 November 2001. After graduation from secondary school, Mr. Gan joined VS Berhad as a management trainee. Mr. Gan was subsequently promoted as the marketing manager of VS Berhad in 1986 and became a director of VS Berhad in February 1988.

In May 2014, in recognition of his efforts and dedication, he was conferred the Darjah Indera Mahkota Pahang which carries the prestigious title of "Dato" by His Excellency, the Sultan of Pahang.

Mr. Gan is the brother of Madam Gan Chu Cheng and Mr. Gan Sem Yam, and the brother-in-law of Mr. Beh Kim Ling.

INDEPENDENT NON-EXECUTIVE DIRECTORS

Mr. DIONG Tai Pew, aged 63, was appointed as the independent non-executive Director on 31 August 2002. Mr. Diong graduated with a Diploma in Commerce from Tunku Abdul Rahman College, Malaysia in 1976. Mr. Diong is a Chartered Accountant of Singapore and Malaysia. He is also a fellow member of the Chartered Tax Institute of Malaysia.

Mr. Diong is a practicing accountant and has more than 30 years of experience in audit and investigation work, taxation, merger and acquisition as well as business development. Mr. Diong is the founder partner of UHY Diong, an accounting and consulting group in Singapore and Malaysia. Mr. Diong is also an independent non-executive director and the chairman of the audit committee of each of SIG Gases Berhad, a company listed on the Main Market of Bursa Malaysia, Eastern Holdings Ltd, a company listed on the Mainboard of the Singapore Exchange and Hengyang Petrochemical Logistics Limited, a company listed on the Catalist of the Singapore Exchange.

15

Directors and Senior Management Profile

Mr. TANG Sim Cheow, aged 55, was appointed as an independent non-executive Director on 30 September 2004. Mr. Tang graduated from the University of Malaya with a Bachelor of Accounting degree in 1984. He is a member of the Malaysian Institute of Accountants and Malaysian Institute of Certified Public Accountants, and a fellow member of the Chartered Tax Institute of Malaysia. Mr. Tang joined KPMG Kuala Lumpur upon graduation and was promoted to tax manager in 1988. In 1992, Mr. Tang was seconded to KPMG Johor Bahru to head the tax practice of the Johor Bahru Branch and was promoted to tax director in 1995. Since 2000, Mr. Tang operates his own accounting firm S C Tang & Associates, in Malaysia which provides assurance, tax and consultancy services.

Mr. Tang is currently an independent non-executive director of VS Berhad, holding company of the Company which is listed on the Main Market of Bursa Malaysia.

Mr. LEE Soo Gee, aged 53, was appointed as an independent non-executive Director on 28 January 2011. Mr. Lee started his career with American International Assurance Bhd ("AIA") in 1982 and resigned from his last office as sales agency director of AIA in 2002. He was a director of Malaysian AE Models Holding Berhad from 1999 to 2002, a company listed on the Main Market of Bursa Malaysia. Mr. Lee subsequently ventured into his own business and is currently the chairman of Imax Health Food Sdn Bhd.

Mr. Lee is an active committee member in Malaysia. He was previously an adviser to the National Civil Volunteer Force in Malaysia and is currently a vice chairman of both (i) the Malaysia-Guangdong Chamber of Investment Promotion and (ii) Malaysian Chamber of Commerce in China-Guangdong. In recognition of his contribution in Malaysia, Mr. Lee was appointed as a Justice of Peace by Sultan of the state of Kelantan in Malaysia in 2009 and was conferred the title "Datuk" by the Governor of the state of Malacca in Malaysia in 2010.

SENIOR MANAGEMENT OF THE GROUP

Mr. HSU Chi Chuan, aged 46, is the general manager of V.S Technology Industry Park (Zhuhai) Co., Ltd ("VS Zhuhai"). Prior to joining the Group in September 2010, Mr. Hsu has gained more than 20 years experience in engineering, tooling and operations of EMS industry in Taiwan and China including holding a position as a general manager for 10 years in a world leading EMS company in China.

Directors and Senior Management Profile

Mr. KEE Chin Guan, aged 42, is the business development director of V.S. Industry (Zhuhai) Co., Ltd. Mr. Kee graduated from the University of Bradford (UK) with a Bachelor of Science major in marketing management. Mr. Kee joined the Group in February 2004 as assistant marketing manager and was promoted to the present position in 2011. He has more than 15 years of experience in the management sales and marketing function.

Mr. LO Boon Wah, aged 45, is the general manager of Haivs Industry (Qingdao) Co., Ltd. ("Haivs Qingdao"), Qingdao GS Electronics Plastic Co., Ltd. ("Qingdao GS") and Qingdao GP Electronic Plastics Co., Ltd. ("Qingdao GPI"). Mr. Lo, who joined the Group in July 2001, holds a Bachelor of Business Administration degree from the University of Utara Malaysia in Malaysia and has over 15 years experience in the administrative functions of operation management.

Mr. LEE Keng Eng, aged 41, is the operation finance controller of the Group. Mr. Lee joined the Group as the finance manager of Haivs Qingdao and Qingdao GS, Qingdao GPI and Qingdao GP Precision Mold Co., Ltd. since year 2004 and was promoted to the present position in April 2009. Mr. Lee has gained over 15 years of experiences in relation to accounting, financing and taxation in the PRC.

Mr. CHONG Chin Siong, aged 47, is the corporate finance controller of the Group. Mr. Chong graduated from the University Science of Malaysia with a Bachelor of Management (majoring in finance and accounting) in year 1992. Prior to joining the Group in January 2009, Mr. Chong has gained more than 18 years experience in internal audit, corporate finance and financial management in a number of public listed companies in Malaysia.

The Company is committed to maintaining a high standard of corporate governance and endeavours in following the code provisions ("Code Provisions") of the Corporate Governance Code ("CG Code") as set out in Appendix 14 to the Rules ("Listing Rules") Governing the Listing of Securities on The Stock Exchange of Hong Kong Limited ("Stock Exchange"). The Board considers such commitment is essential for the growth of the Group and for maximising the interest of the shareholders of the Company ("Shareholders"). The Company regularly reviews its corporate governance practices to ensure that the latest development in corporate governance can be followed and observed.

CORPORATE GOVERNANCE PRACTICES

During the financial year under review, the Company had complied with the Code Provisions, except for the deviations from Code Provision A.2.1 which are explained below.

According to Code Provision A.2.1 under the CG Code, the roles of chairman and chief executive officer should be separate and should not be performed by the same individual.

Mr. Beh Kim Ling and Mr. Gan Sem Yam are the chairman and the managing director of the Company respectively. Mr. Beh Kim Ling, in addition to his duties as the chairman of the Company, is also responsible for the strategic planning and overseeing all aspects of the Group's operations. This constitutes a deviation from Code Provision A.2.1 as part of his duties overlap with those of the managing Director, who is in practice the chief executive officer. As the founder of the Group, Mr. Beh Kim Ling has extensive experience and knowledge in the core business of the Group and his duties for overseeing the Group's operations is clearly beneficial to the Group. The Board considers that this structure will not impair the balance of power and authority between the Board and the management of the Group. Going forward, the Board will periodically review the effectiveness of this arrangement.

DIRECTORS' SECURITIES TRANSACTIONS

The Company adopted on 30 September 2004 its securities dealing code ("Code") regarding the dealings of securities of the Company by the Directors and senior management of the Group, on terms no less exacting than the required standard under the Model Code for Securities Transactions by Directors of Listed Issuers set out in Appendix 10 to the Listing Rules.

The Company has made specific enquiry on all Directors regarding the dealings of securities of the Company and the Directors have confirmed that they have complied with the Code and Appendix 10 to the Listing Rules throughout the financial year ended 31 July 2014.

BOARD OF DIRECTORS

The Board is responsible for the leadership and control of the Company and oversees the Group's overall strategic policies. The management is delegated the authority and responsibility by the Board for the management of the Group. The Board is currently composed of four executive Directors namely Mr. Beh Kim Ling as the chairman, Mr. Gan Sem Yam, Madam Gan Chu Cheng and Mr. Zhang Pei Yu; one non-executive Director, namely Mr. Gan Tiong Sia; and three independent non-executive Directors, namely Mr. Diong Tai Pew, Mr. Lee Soo Gee and Mr. Tang Sim Cheow. The biographical details of the Directors are set out under the section headed "Directors and senior management profile" of this Annual Report. All Directors are subject to retirement by rotation and may offer themselves for re-election at the annual general meeting of the Company in accordance with the provisions of the Company's articles of association.

The Board meets regularly to review and determine the corporate strategies and overall strategic policies. Each of the members of the Board has full access to relevant information at the meetings. During the financial year ended 31 July 2014, the Board has convened seven meetings at which, among other things, the following activities were conducted:

- approved the annual report for the financial year ended 31 July 2013 and matters to be considered at the 2013 annual general meeting;
- (2) reviewed and approved corporate strategies of the Group for the financial year ending 31 July 2015;
- (3) approved the interim results for the six months ended 31 January 2014;
- (4) approved the announcements of the Company in relation to, among others, certain unaudited financial information of the Group provided to V.S. Industry Berhad for the compilation of its quarterly report for the three months ended 31 October 2013 and for the nine months ended 30 April 2014 respectively;
- (5) approved the grant of share options to the Directors and employees of the Group; and
- (6) approved continuing connected transactions of the Group.

The Board is also responsible for determining the Company's corporate governance policies and performing corporate governance duties include, among others, (i) to develop and review the Company's policies and practices on corporate governance; (ii) to review and monitor the training and continuous professional development of Directors and senior management; (iii) to review and monitor the Company's policies and practices on corporate governance; (iv) to develop, review and monitor the code of conduct and compliance manual (if any) applicable to employees and Directors; and (v) to review the Company's disclosure in the Corporate Governance Report.

19

Corporate Governance Report

During the financial year under review, the Board has not held any meeting in relation to its corporate governance functions.

Apart from the regular board meetings, the Board met on other occasions when a board-level decision on a particular matter was required.

Details of the Directors' attendance records at the board meetings during the financial year ended 31 July 2014 are as follows:

	Attendance
Executive Directors	
Mr. Beh Kim Ling <i>(Chairman)</i>	7/7
Mr. Gan Sem Yam	7/7
Madam Gan Chu Cheng	7/7
Mr. Zhang Pei Yu	7/7
Non-executive Director	
Mr. Gan Tiong Sia	5/7
Independent non-executive Directors	
Mr. Diong Tai Pew	7/7
Mr. Lee Soo Gee	7/7
Mr. Tang Sim Cheow	7/7

Whilst the Board as a whole is to determine the corporate strategies and overall strategy policies, the executive Directors and senior management of the Company, as delegated by the Board, are responsible for implementing the determined strategies and policies and the day-to-day management of the Group's business.

Details of the Directors' attendance records at the annual general meetings of the Company during the financial year ended 31 July 2014 are as follows:

	Attendance
Executive Directors	
Mr. Beh Kim Ling <i>(Chairman)</i>	1/1
Mr. Gan Sem Yam	1/1
Madam Gan Chu Cheng	1/1
Mr. Zhang Pei Yu	1/1
Non-executive Director	
Mr. Gan Tiong Sia	1/1
Independent non-executive Directors	
Mr. Diong Tai Pew	1/1
Mr. Lee Soo Gee	1/1
Mr. Tang Sim Cheow	1/1

Details of the Directors' attendance records at the extraordinary general meetings of the Company during the financial year ended 31 July 2014 are as follows:

	Attendance
Executive Directors	
Mr. Beh Kim Ling <i>(Chairman)</i>	1/1
Mr. Gan Sem Yam	1/1
Madam Gan Chu Cheng	1/1
Mr. Zhang Pei Yu	1/1
Non-executive Director	
Mr. Gan Tiong Sia	1/1
Independent non-executive Directors	
Mr. Diong Tai Pew	1/1
Mr. Lee Soo Gee	1/1
Mr. Tang Sim Cheow	1/1

Save as disclosed under the section headed "Directors and senior management profile" of this Annual Report, there is no other relationship (whether financial, business, family or other material/relevant relationships) among the members of the Board.

The Company has received from each of the independent non-executive Directors a written confirmation of independence pursuant to Rule 3.13 of the Listing Rules. The Company considers all the independent non-executive Directors to be independent.

INSURANCE ARRANGEMENT

According to Code Provision A.1.8 of the CG Code, an issuer shall arrange appropriate insurance cover in respect of any legal action against its directors. During the financial year ended 31 July 2014, the Company has arranged liability insurance for its Directors and senior management.

DIRECTORS' TRAINING

Pursuant to Code Provision A.6.5 of the CG Code, all Directors should participate in continuous professional development to develop and refresh their knowledge and skills. This is to ensure that their contribution to the board remains informed and relevant. The Company shall be responsible for arranging suitable training for all Directors at the Company's expense.

During the financial year under review, the Company has organised a training session conducted by qualified professionals in relation to, among others, (i) the CG Code; (ii) the new Companies Ordinance (Chapter 622 of the Laws of Hong Kong); (iii) changes of the Listing Rules relating to connected transactions; and (iv) corporate governance and environmental, social and governance (ESG) reporting as to ensure that the directors fully understood their roles, functions and duties as Directors under the Listing Rules and other applicable laws and regulations. Each of Mr. Beh Kim Ling, Mr. Gan Sem Yam, Madam Gan Chu Cheng, Mr. Zhang Pei Yu, Mr. Gan Tiong Sia, Mr. Diong Tai Pew, Mr. Lee Soo Gee and Mr. Tang Sim Cheow attended such training session.

NOMINATION COMMITTEE

The nomination committee of the Company ("Nomination Committee") is currently consisted of three members, comprising two independent non-executive Directors, namely Mr. Tang Sim Cheow (chairman) and Mr. Diong Tai Pew, and one executive Director, namely Madam Gan Chu Cheng. It was established by the Board with effect from 24 March 2012 and its duties are clearly defined in its terms of reference which have been prepared and adopted according to the Code Provisions.

The Nomination Committee reviews regularly the structure, size and composition of the Board and may make recommendations to the Board on the nominees for appointment as directors for their consideration and approval. To enhance the quality of the performance of the Board and to achieve diversity on the Board, the Board adopted on 30 August 2013 its board diversity policy ("Board Diversity Policy"), pursuant to which (i) differences in the skills, regional and industry experience, background, race, gender and other qualities of Directors will be taken into account in determining the optimum composition of the Board; and (ii) all Board appointments will be based on merit while taking into account diversity (including gender diversity). For the purpose of implementation of the Board Diversity Policy, the following measurable objectives were adopted:

- (A) at least 40% of the members of the Board shall be non-executive directors or independent non-executive directors;
- (B) at least one-third of the members of the Board shall be independent non-executive directors;
- (C) at least two of the members of the Board shall have obtained accounting or other professional qualifications;
- (D) at least 75% of the members of the Board shall have more than seven years of experience in the industry he/she is specialised in; and
- (E) at least two of the members of the Board shall have China-related work experience.

During the financial year ended 31 July 2014, the Nomination Committee has met once to review the structure, size and composition of the Board and review performance of each Director who is subject to retirement by rotation. Mr. Tang Sim Cheow, Mr. Diong Tai Pew and Madam Gan Chu Cheng attended the meeting.

REMUNERATION COMMITTEE

The remuneration committee of the Company ("Remuneration Committee") is currently consisted of three members, comprising two independent non-executive Directors, Mr. Lee Soo Gee (chairman) and Mr. Diong Tai Pew, and one executive Director, Mr. Beh Kim Ling. The Remuneration Committee was established by the Board on 14 February 2006 and its duties are clearly defined in its terms of reference which have been prepared and adopted according to the Code Provisions. The function of the Remuneration Committee is to make recommendations to the Board on the policy and structure for all remuneration of Directors and senior management of the Company.

During the financial year ended 31 July 2014, the Remuneration Committee has met once to review and approve the remuneration structure of the Directors and senior management of the Company as well as discretionary bonus of the executive Directors for the financial year ended 31 July 2013. Mr. Beh Kim Ling, Mr. Diong Tai Pew and Mr. Lee Soo Gee attended the meeting.

AUDIT COMMITTEE

The audit committee of the Company ("Audit Committee") currently comprises three independent non-executive Directors, namely Mr. Diong Tai Pew (chairman), Mr. Lee Soo Gee and Mr. Tang Sim Cheow. It was established by the Board with effect from 20 January 2002 and its duties are clearly defined in its terms of reference which have been prepared and adopted according to the Code Provisions.

The Audit Committee provides an important link between the Board and the Company's auditors in matters coming within the scope of the Group's audit. It also reviews the annual and interim reports of the Company prior to their approval by the Board, the effectiveness of the external and internal audit and of internal controls and risk evaluation.

During the financial year under review, the Audit Committee has convened four meetings and conducted the following activities:

- (1) reviewed the first and third quarterly results of the Company;
- (2) review the interim and annual report of the Company;
- (3) reviewed the report of internal audit department, internal controls system and financial matters of the Group in pursuance of the terms of reference;
- (4) reviewed the audit findings of the external auditors of the Company;
- (5) made recommendation to the Board on the re-appointment of the external auditors; and
- (6) reviewed all ongoing continuing connected transactions of the Group.

Details of attendance of each member of the Audit Committee during the financial year ended 31 July 2014 are as follows:

	Attendance
Mr. Diong Tai Pew	4/4
Mr. Lee Soo Gee	4/4
Mr. Tang Sim Cheow	4/4

There was no disagreement between the Board and the Audit Committee on the selection, appointment, resignation or dismissal of the external auditors.

As disclosed in the Company's announcement dated 13 March 2013, the Company appointed PricewaterhouseCoppers as auditors of the Company with effect from 13 March 2013, following the resignation of KPMG as auditors of the Company.

AUDITORS' REMUNERATION

During the financial year ended 31 July 2014, audit and non-audit services were provided to the Group by PricewaterhouseCoopers, the auditor of the Company and other external auditors of the Company's subsidiary in the PRC:

Services Provided	Amounts	
	HK\$	
Annual audit		
Audit fee for the consolidated financial statements of the Group for the year ended 31 July 2014	1,415,000	
Audit fee for the statutory audit of the financial statements of the Company's subsidiary		
in the PRC for the year ended 31 December 2013	412,000	
Non-audit services		
Fee for reviewing the interim results of the Group for the six months ended 31 January 2014	200,000	
Fee for tax consultancy services of the Company's subsidiaries in the PRC and		
other non-audit services	542,000	
		-
	2,569,000	

RESPONSIBILITIES IN RESPECT OF THE FINANCIAL STATEMENTS

The Directors are responsible for the preparation of the financial statements for each financial period which gives a true and fair view of the state of affairs of the Group. In preparing the financial statements for the financial year ended 31 July 2014, the Directors have selected appropriate accounting policies and applied them consistently, and have prepared the financial statements on a going concern basis.

The statement of the external auditors about their reporting responsibilities on the financial statements are set out in the Independent Auditor's Report to the Shareholders on pages 48 to 49 of this Annual Report.

INTERNAL CONTROL

The Board is responsible for maintaining a sound and effective system of internal control. During the financial year under review, the Board has reviewed the effectiveness of the internal control system of the Group through the Audit Committee. There was no significant incidence of failure in connection with the financial, operational and compliance control during the financial year ended 31 July 2014.

During the financial year under review, the Board has considered through the Audit Committee the adequacy of resources, qualifications and experience of staff of the Company's accounting and financial reporting function, and their training programmes and budget.

SHAREHOLDERS' RIGHTS

Procedures for shareholders to convene an extraordinary general meeting

The following procedures for the Shareholders to convene an extraordinary general meeting ("EGM") of the Company are prepared in accordance with Article 64 of the articles of association of the Company:

(1) One or more Shareholders ("Requisitionist(s)") holding, at the date of deposit of the requisition, not less than one tenth of the paid up capital of the Company having the right of voting at general meetings shall have the right, by written notice, to require an EGM to be called by the Directors for the transaction of any business specified in such requisition.

(2) Such requisition shall be made in writing to the Board or the company secretary of the Company at the following:

Head office and principal place of business of the Company in Hong Kong

Address:	40th Floor, Jardine House, 1 Connaught Place, Central, Hong Kong
Email:	corporate@vs-i.com
Attention:	the Board of Directors/Company Secretary

Registered office of the Company

Address:Cricket Square, Hutchins Drive, P.O. Box 2681, Grand Cayman KY1-1111, Cayman IslandsAttention:the Board of Directors/Company Secretary

- (3) The EGM shall be held within two months after the deposit of such requisition.
- (4) If the Directors fail to proceed to convene such meeting within twenty-one (21) days of such deposit, the Requisitionist(s) himself (themselves) may do so in the same manner, and all reasonable expenses incurred by the Requisitionist(s) as a result of the failure of the Directors shall be reimbursed to the Requisitionist(s) by the Company.

Procedures for shareholders to direct enquiries to the Company

For matters in relation to the Board, the Shareholders can contact the Company at the following:

Address:	40th Floor, Jardine House, 1 Connaught Place, Central, Hong Kong
Email:	corporate@vs-ig.com
Tel:	(86)-756-3392338-1238
Fax:	(86)-756-3385681/3385691
Attention:	the Board of Directors/Company Secretary

For share registration related matters, such as share transfer and registration, change of name or address, loss of share certificates or dividend warrants, the registered Shareholders can contact:

Hong Kong branch share registrar and transfer office of the Company

Computershare Hong Kong Investor Services Limited

Address:Shops 1712-1716, 17th Floor, Hopewell Centre, 183 Queen's Road East, Wanchai, Hong KongEmail:hkinfo@computershare.com.hkTel:(852) 2862 8555Fax:(852) 2529 6087

Procedures for shareholders to put forward proposals at shareholders' meetings

To put forward proposals at a general meeting of the Company, a Shareholder should lodge a written notice of his/her proposal ("Proposal") with his/her detailed contact information at the Company's principal place of business at 40th Floor, Jardine House, 1 Connaught Place, Central, Hong Kong.

The request will be verified with the Company's branch share registrars in Hong Kong and upon their confirmation that the request is proper and in order, the board of directors of the Company will be asked to include the Proposal in the agenda for the general meeting.

The notice period to be given to all the Shareholders for consideration of the Proposal raised by the Shareholder concerned at the general meeting varies according to the nature of the Proposal as follows:

- (a) At least 14 days' notice in writing if the Proposal requires approval by way of an ordinary resolution of the Company.
- (b) At least 21 days' notice in writing if the Proposal requires approval by way of a special resolution of the Company in an extraordinary general meeting of the Company or an ordinary resolution of the Company in an annual general meeting of the Company.

INVESTOR RELATIONS

There was no significant change in the Company's constitutional documents during the year ended 31 July 2014.

The Directors have pleasure in submitting the Annual Report together with the audited financial statements of the Group for the financial year ended 31 July 2014.

PRINCIPAL ACTIVITIES

The principal activity of the Company is investment holding and the Group is principally engaged in the manufacturing and sales of plastic moulded products and parts, assembling of electronic products and mould design and fabrication.

An analysis of the principal activities and geographical locations of the operations of the Group during the financial year is set out in note 5 to the audited financial statements of the Group.

MAJOR CUSTOMERS AND SUPPLIERS

The information in respect of the Group's sales and purchases attributable to the major customers and suppliers respectively during the financial year is as follows:

	Percen	Percentage of the	
	Group's total		
	Sales	Purchases	
The largest customer	16%	-	
Five largest customers in aggregate	58%	_	
The largest supplier	-	6%	
Five largest suppliers in aggregate	-	21%	

At no time during the financial year had the Directors, their associates or any Shareholder (which to the knowledge of the Directors owns more than 5% of the Company's issued share capital) had any interest in these major customers and suppliers.

FINANCIAL STATEMENTS

The results of the Group for the financial year ended 31 July 2014 and the state of the Company's and the Group's affairs as at 31 July 2014 are set out in the audited financial statements of the Group on pages 50 to 114 of this Annual Report.

DIVIDENDS

The Board does not recommend the payment of a final dividend in respect of the financial year ended 31 July 2014 (2013: Nil).

FIXED ASSETS

Details of movements in fixed assets of the Group during the financial year are set out in note 15 to the audited financial statements of the Group.

SHARE CAPITAL

Details of the movements in share capital of the Company during the financial year are set out in note 28 to the audited financial statements of the Group.

RESERVES

Details of movements in the reserves of the Group are set out in the consolidated statement of changes in equity in the audited financial statements of the Group. Details of the movement in the reserves of the Company's individual components of equity are set out in the note 29 to the audited financial statements of the Group.

DISTRIBUTABLE RESERVES

As at 31 July 2014, the Company's reserves available for distribution calculated in accordance with the Companies Law, Cap. 22 (Law 3 of 1961, as consolidated and revised) of the Cayman Islands amounted to HK\$219,851,000 (2013: HK\$223,409,000). These reserves may be distributed provided that immediately following the date on which the distribution is proposed to be made, the Company will be in a position to pay off its debts as they fall due in the ordinary course of business.

DIRECTORS

The Directors during the financial year and up to the date of this report were:-

Executive Directors

Beh Kim Ling Gan Sem Yam Gan Chu Cheng Zhang Pei Yu

Non-executive Director

Gan Tiong Sia

Independent non-executive Directors

Diong Tai Pew Tang Sim Cheow Lee Soo Gee

DIRECTORS (CONTINUED)

In accordance with article 108(A) of the Company's articles of association, not less than one-third of the Directors for the time being should retire from office by rotation at each annual general meeting. Accordingly, Mr. Beh Kim Ling, Mr. Zhang Pei Yu and Mr. Diong Tai Pew will retire from the Board by rotation at the forthcoming annual general meeting and, being eligible, offer themselves for re-election at such meeting.

DIRECTORS' SERVICE CONTRACTS

Each of Messrs. Beh Kim Ling, Gan Sem Yam, Zhang Pei Yu and Madam Gan Chu Cheng, being all the executive Directors, has entered into a service contract with the Company for an initial term of three years commencing from the date of appointment, and is automatically renewable for successive terms of one year upon expiry of the then current term, until terminated by not less than three months' notice in writing served by either party to the other.

Mr. Gan Tiong Sia is currently appointed as a non-executive Director and Messrs. Diong Tai Pew, Lee Soo Gee and Tang Sim Cheow are currently appointed as independent non-executive Directors. The appointments of Messrs. Gan Tiong Sia, Diong Tai Pew, Lee Soo Gee and Tang Sim Cheow are for a term of one year renewable automatically for successive terms of one year until terminated by not less than two months' notice in writing served by either party to the other.

No Director proposed for re-election at the forthcoming annual general meeting of the Company has an unexpired service contract which is not determinable by the Company or any of its subsidiaries within one year without payment of compensation, other than normal statutory obligations.

DIRECTOR'S INTEREST IN SHARES, UNDERLYING SHARES AND DEBENTURES OF THE COMPANY AND ITS ASSOCIATED CORPORATIONS

As at 31 July 2014, the interests and short positions of the Directors and chief executive of the Company in the shares, underlying shares and debentures of the Company and its associated corporations (as defined in Part XV of the Securities and Futures Ordinance ("SFO")) which had been notified to the Company and the Stock Exchange pursuant to Divisions 7 and 8 of Part XV of the SFO (including interests and short positions in which they are taken or deemed to have taken under such provisions of the SFO) or which will be required pursuant to section 352 of the SFO to be entered in the register referred to therein or pursuant to the Model Code for Securities Transactions by Directors of Listed Issuers in the Listing Rules ("Model Code"), to be notified to the Company and the Stock Exchange were as follows:

DIRECTOR'S INTEREST IN SHARES, UNDERLYING SHARES AND DEBENTURES OF THE COMPANY AND ITS ASSOCIATED CORPORATIONS (CONTINUED)

Name of Director (Note 1)	The Company/name of associated corporation	Capacity	Number and class of securities (Note 2)	Approximate percentage of interest
Beh Kim Ling	The Company	Beneficial owner	77,562,027 Shares (L) (Notes 3 and 6)	5. 25%
	V.S. Corporation (Hong Kong) Co., Limited ("VSHK")	Beneficial owner	3,750,000 non-voting deferred shares of HK\$1 each (L)	5.00%
	V.S. Investment Holdings Limited ("VS Investment")	Beneficial owner	5 ordinary shares of HK\$1 each (L)	Nominal
Gan Sem Yam	The Company	Beneficial owner	45,337,117 Shares (L) (Notes 3 and 6)	3.07%
	VSHK	Beneficial owner	3,750,000 non-voting deferred shares of HK\$1 each (L)	5.00%
	VS Investment	Beneficial owner	5 ordinary shares of HK\$1 each (L)	Nominal

DIRECTOR'S INTEREST IN SHARES, UNDERLYING SHARES AND DEBENTURES OF THE COMPANY AND ITS ASSOCIATED CORPORATIONS (CONTINUED)

Name of Director (Note 1)	The Company/name of associated corporation	Capacity	Number and class of securities (Note 2)	Approximate percentage of interest
Gan Chu Cheng	The Company	Beneficial owner	79,668,704 Shares (L) (Notes 3 and 6)	5.39%
	VSHK	Beneficial owner	3,750,000 non-voting deferred shares of HK\$1 each (L)	5.00%
	VS Investment	Beneficial owner	5 ordinary shares of HK\$1 each (L)	Nominal
Zhang Pei Yu	The Company	Beneficial owner	9,602,000 Shares (L) (Notes 3 and 6)	0.65%
Gan Tiong Sia	The Company	Beneficial owner	40,715,074 Shares (L) (Notes 4 and 6)	2.75%
	VSHK	Beneficial owner	3,750,000 non-voting deferred shares of HK\$1 each (L)	5.00%
Diong Tai Pew	The Company	Beneficial owner	2,613,129 Shares (L) (Notes 5 and 6)	0.18%
Tang Sim Cheow	The Company	Beneficial owner	1,839,130 Shares (L) (Notes 5 and 6)	0.12%
Lee Soo Gee	The Company	Beneficial owner	1,200,000 Shares (L) (Notes 5 and 6)	0.08%

DIRECTOR'S INTEREST IN SHARES, UNDERLYING SHARES AND DEBENTURES OF THE COMPANY AND ITS ASSOCIATED CORPORATIONS (CONTINUED)

Notes:

- 1. Mr. Beh Kim Ling is the husband of Madam Gan Chu Cheng, and the brother-in-law of Messrs. Gan Sem Yam and Gan Tiong Sia. Madam Gan Chu Cheng is the sister of Messrs. Gan Sem Yam and Gan Tiong Sia.
- 2. The letter "L" represents the Director's long position interest in the shares and underlying shares of the Company or its associated corporations.
- 3. 9,600,000 of these Shares would be allotted and issued upon exercise in full of the outstanding share options granted to each of the executive Directors, namely Mr. Beh Kim Ling, Mr. Gan Sem Yam, Madam Gan Chu Cheng and Mr. Zhang Pei Yu, respectively by the Company under its share option scheme, details of which are set out in note 6 below, as at 31 July 2014.
- 4. 4,500,000 of these Shares would be allotted and issued upon exercise in full of the outstanding share options granted to the nonexecutive Director, namely Mr. Gan Tiong Sia, by the Company under its share option scheme, details of which are set out in note 6 below, as at 31 July 2014.
- 5. 1,200,000 of these Shares would be allotted and issued upon exercise in full of the outstanding share options granted to each of the independent non-executive Directors, namely Mr. Diong Tai Pew, Mr. Tang Sim Cheow and Mr. Lee Soo Gee, respectively by the Company under its share option scheme, details of which are set out in note 6 below, as at 31 July 2014.
- 6. On 16 December 2013, share options were granted by the Company under its share option scheme, which was adopted on 21 September 2012 and will be vaild until 20 September 2022, to, among other eligible participants, the Directors. These share options, all of which remained outstanding as at 31 July 2014, are exercisable at a price of HK\$0.308 per Share during the exercise periods. Details of these share options are disclosed in the paragraph headed "Share Option Scheme" on pages 36 to 38 of this Annual Report.

Save as disclosed above, none of the Directors and chief executive of the Company had any interest or short positions in the shares, underlying shares and debentures of the Company or any of its associated corporations (within the meaning of the SFO) which were required to be notified to the Company and the Stock Exchange pursuant to Divisions 7 and 8 of Part XV of the SFO (including interests and short positions which he/she was taken or deemed to have under such provisions of the SFO), or which were required, pursuant to Section 352 of the SFO, to be entered in the register maintained by the Company referred to therein, or which were required, pursuant to the Model Code, to be notified to the Company and the Stock Exchange.

DIRECTORS' RIGHTS TO ACQUIRE SHARES OR DEBENTURES

Save as disclosed above, at no time during the financial year ended 31 July 2014 was the Company, any of its subsidiaries or fellow subsidiaries was a party to any arrangements to enable the Directors to acquire benefits by means of the acquisition of shares in, or debentures of, the Company or any other body corporate.

DIRECTORS' INTERESTS IN CONTRACTS

Apart from the related party transactions as disclosed in note 32 to the audited financial statements of the Group, no contract of significance to which the Company, any of its subsidiaries or fellow subsidiaries was a party, in which a Director had a material interest, whether directly or indirectly, subsisted at the end of the financial year or at any time during the financial year.

SUBSTANTIAL SHAREHOLDERS' INTERESTS IN THE SHARES AND UNDERLYING SHARES OF THE COMPANY

As at 31 July 2014, the following entity, other than a Director or chief executive of the Company, had an interest or a short position in the shares and underlying shares of the Company as recorded in the register required to be kept under section 336 of the SFO:

Name of Shareholder	Number of Shares (Note 1)	Nature of interest/capacity	Approximate percentage of Interest
V.S. Industry Berhad	800,087,971 (L)	Beneficial owner	54.13%

Note:

1. The letter "L" represents the shareholder's long position interest in the shares of the Company.

SHARE OPTION SCHEME

The Company operates a share option scheme ("Share Option Scheme"), which was adopted on 21 September 2012, for the purpose of providing incentives or rewards to selected eligible participants for their contribution to the Group. The Share Option Scheme became effective on 21 September 2012 and, unless otherwise cancelled or amended, will remain in force for 10 years from that date. Details of the Share Option Scheme are set out in note 26 to the audited financial statements of the Group.

Eligible participants of the Share Option Scheme include the following:

- (i) any employee (whether full time or part time, including any executive director but excluding any non-executive director) of the Company, any Subsidiary or any Invested Entity;
- (ii) any non-executive directors (including independent non-executive directors) of the Group or any Invested Entity;
- (iii) any supplier of goods or services to any member of the Group or any Invested Entity;
- (iv) any customer of any member of the Group or any Invested Entity;
- (v) any person or entity that provides research, development or other technological support to any member of the Group or any Invested Entity;

SHARE OPTION SCHEME (CONTINUED)

- (vi) any shareholder of any member of the Group or any Invested Entity or any holder of any securities issued by any member of the Group or any Invested Entity;
- (vii) any adviser (professional or otherwise) or consultant to any area of business or business development of any member of the Group or any Invested Entity; and
- (viii) any other group or classes of participants who have contributed or may contribute by way of joint venture, business alliance or other business arrangement to the development and growth of the Group.

As at the date of this report, the total number of share options available for issue, save for those granted but yet to be exercised, under the Share Option Scheme is 5,503,466, which represent approximately 0.37% of the issued share capital of the Company as at date of this report. The maximum number of Shares issuable upon exercise of the options which may be granted under the Share Option Scheme and any other share option scheme of the Group (including both exercised and outstanding options) to each participant in any 12-month period shall not exceed 1% of the issued share capital of the Company for the time being. Any further grant of share options in excess of this limit is subject to Shareholders' approval in a general meeting.

Share options granted to a Director, chief executive of the Company or substantial Shareholder, or to any of their respective associates (as defined under the Listing Rules), are subject to approval in advance by the independent non-executive Directors (excluding independent non-executive Director who is the grantee of the options). In addition, where any grant of share options to a substantial Shareholder or an independent non-executive Director, or to any of their respective associates, would result in the Shares issued and to be issued upon exercise of all options already granted and to be granted (including options exercised, cancelled and outstanding) to such person in excess of 0.1% of the Shares in issue and with an aggregate value (based on the closing price of the Shares at the date of the grant) in excess of HK\$5 million, in a 12-month period up to and including the date of grant, such grant of share options are subject to Shareholders' approval in a general meeting.

The offer of a grant of share options may be accepted within 21 days from the date of the offer, upon payment of a nominal consideration of HK\$1 by the grantee. The exercise period for the share options granted is determined by the Board, which period may commence from the date of acceptance of the offer for the grant of share options but shall end in any event not later than 10 years from the date of the grant of the option subject to the provisions for early termination under the Share Option Scheme.

SHARE OPTION SCHEME (CONTINUED)

The subscription price for Shares under the Share Option Scheme shall be a price determined by the Board, but shall not be less than the highest of:-

- the closing price of Shares as stated in the daily quotations sheet of the Stock Exchange on the date of the offer of the grant, which must be a business day;
- (ii) the average closing price of the Shares as stated in the Stock Exchange's daily quotations sheets for the five trading days immediately preceding the date of the offer of grant; and
- (iii) the nominal value of the Shares.

The following table discloses details of share options held by the grantees and movements in such holdings during the financial year ended 31 July 2014:

				Weighted					
				average					
				closing price					
				on the date				Lapsed/	
				immediately	Outstanding	Exercised	Granted	cancelled	Outstanding
		Exercisable	Exercise	before the	at 1 August	during	during	during	at 31 July
Name of grantee	Date of grant	period	price	exercise date	2013	the year	the year	the year	2014
	(Note 1)		HK\$	HK\$					
Directors									
Beh Kim Ling	16 December 2013	1 August 2014	0.308	N/A	-	-	3,200,000	-	3,200,000
		to 31 July 2017							
		1 August 2015	0.308	N/A	-	-	3,200,000	-	3,200,000
		to 31 July 2017							
		1 August 2016	0.308	N/A	-	-	3,200,000	-	3,200,000
		to 31 July 2017							
Gan Sem Yam	16 December 2013	1 August 2014	0.308	N/A	-	-	3,200,000	-	3,200,000
		to 31 July 2017							
		1 August 2015	0.308	N/A	-	-	3,200,000	-	3,200,000
		to 31 July 2017							
		1 August 2016	0.308	N/A	-	-	3,200,000	-	3,200,000
		to 31 July 2017							

SHARE OPTION SCHEME (CONTINUED)

				Weighted					
				average					
				closing price on the date				Lapsed/	
				immediately	Outstanding	Exercised	Granted	cancelled	Outstanding
		Exercisable	Exercise	before the	at 1 August	during	during	during	at 31 July
Name of grantee	Date of grant	period	price	exercise date	2013	the year	the year	the year	2014
	(Note 1)		HK\$	HK\$					
Gan Chu Cheng	16 December 2013	·	0.308	N/A	-	-	3,200,000	-	3,200,000
		to 31 July 2017							
		1 August 2015	0.308	N/A	-	-	3,200,000	-	3,200,000
		to 31 July 2017	0.000	51/A					0.000.000
		1 August 2016	0.308	N/A	-	-	3,200,000	-	3,200,000
		to 31 July 2017							
Zhang Pei Yu	16 December 2013	1 August 2014	0.308	N/A	_	_	3,200,000	_	3,200,000
0		to 31 July 2017							
		1 August 2015	0.308	N/A	-	-	3,200,000	-	3,200,000
		to 31 July 2017							
		1 August 2016	0.308	N/A	-	-	3,200,000	-	3,200,000
		to 31 July 2017							
Gan Tiong Sia	16 December 2013	1 August 2014	0.308	N/A	-	-	1,500,000	-	1,500,000
		to 31 July 2017							
		1 August 2015	0.308	N/A	-	-	1,500,000	-	1,500,000
		to 31 July 2017							
		1 August 2016	0.308	N/A	-	-	1,500,000	-	1,500,000
		to 31 July 2017							
Diong Tai Pew	16 December 2013	1 August 2014	0.308	N/A		_	400,000		400,000
Diolig Tai Pew	TO December 2013	to 31 July 2017	0.300	IN/A	-	-	400,000	-	400,000
		1 August 2015	0.308	N/A			400,000		400,000
		to 31 July 2017	0.308	IN/A	-	-	400,000	-	400,000
			000 0	N/A			400,000		100 000
		1 August 2016	0.308	IN/A	-	-	400,000	-	400,000
		to 31 July 2017							

SHARE OPTION SCHEME (CONTINUED)

		Exercisable	Exercise	Weighted average closing price on the date immediately before the	Outstanding at 1 August	Exercised	Granted during	Lapsed/ cancelled during	Outstanding at 31 July
Name of grantee	Date of grant	period	price	exercise date	2013	the year	the year	the year	2014
	(Note 1)		HK\$	HK\$					
Tang Sim Cheow	16 December 2013	1 August 2014 to 31 July 2017	0.308	N/A	-	-	400,000	-	400,000
		1 August 2015 to 31 July 2017	0.308	N/A	-	-	400,000	-	400,000
		1 August 2016 to 31 July 2017	0.308	N/A	-	-	400,000	-	400,000
Lee Soo Gee	16 December 2013	1 August 2014 to 31 July 2017	0.308	N/A	-	-	400,000	-	400,000
		1 August 2015 to 31 July 2017	0.308	N/A	-	-	400,000	-	400,000
		1 August 2016 to 31 July 2017	0.308	N/A	-	-	400,000	-	400,000
					-	-	46,500,000	-	46,500,000
Other employees (Note 2)	16 December 2013	1 August 2014 to 31 July 2017	0.308	N/A	-	-	21,200,000	-	21,200,000
		1 August 2015 to 31 July 2017	0.308	N/A	-	-	21,200,000	-	21,200,000
		1 August 2016 to 31 July 2017	0.308	N/A	-	-	21,200,000	-	21,200,000
					-	-	63,600,000	-	63,600,000
					-	-	110,100,000	-	110,100,000

38

SHARE OPTION SCHEME (CONTINUED)

Notes:

- 1. The average closing price of the shares of the Company as stated on the Stock Exchange's daily quotation sheets five trading days immediately before 16 December 2013, being the date of the grant of share options during the year, was HK\$0.308.
- Other employees include employees of the Group (other than the Directors) working under employment contracts with the Group which are regarded as "continuous contracts" for the purpose of the Employment Ordinance (Chapter 57 of the Laws of Hong Kong).
- 3. There were no share options being cancelled during the financial year ended 31 July 2014.

The fair value of the share options granted during the year with the exercise price of HK\$0.308 per Share is estimated at approximately HK\$0.423 at the date of grant using the Binomial option pricing model ("Model"). The Model is one of the commonly used models to estimate the fair value of an option. The variables and assumptions used in computing the fair value of the share options are based on the management's best estimate. The value of an option varies with different variables of a number of subjective assumptions. Any change in the variables so adopted may materially affect the estimation of the fair value of an option. The inputs into the Model were as follows:

Dividend yield (%)	0.00
Expected volatility (%)	64.81
Risk-free interest rate (%)	0.735
Expected life of options (years)	3.60
Exercise price (HK\$ per share)	0.308

The expected life of the options is estimated by averaging the vesting term and the term from vesting date to the option expiry date and is not necessarily indicative of the exercise patterns that may occur. The expected volatility reflects the assumption that the historical volatility is indicative of future trends, which may also not necessarily be the actual outcome.

MANAGEMENT CONTRACTS

No contracts concerning the management and administration of the whole or any substantial part of the business of the Company were entered into or in existence during the financial year ended 31 July 2014.

CONNECTED TRANSACTIONS AND RELATED PARTY TRANSACTIONS

Details of the significant related party transactions for the financial year ended 31 July 2014 are set out in note 32 to the audited financial statements of the Group.

The Group had entered into the following continuing connected transactions during the financial year ended 31 July 2014, details of which are required to be disclosed in this report pursuant to Chapter 14A of the Listing Rules:-

(i) Continuing connected transactions with V.S. (Zhuhai) Management Co., Ltd. ("VS Management")

On 27 July 2012, V.S. Technology Industry Park (Zhuhai) Co., Ltd. ("VS Zhuhai"), V.S. Industry (Zhuhai) Co., Ltd. ("VSI (Zhuhai)") and VSA Electronics Technology (Zhuhai) Co., Ltd. ("VSAZH") (collectively, the "Tenants") (as tenants) entered into a lease agreement ("Lease Agreement") with VS Management (as landlord) for the leasing of 20 blocks of residential buildings ("Leased Premises") in a residential complex for a term of two years commenced on 1 August 2012. The Leased Premises are used as staff quarters of the Tenants and the Group.

The Directors believed that the proximity of the Leased Premises to the production facilities of the Tenants not only gives the employees great convenience but also can help to reduce the transportation costs incurred by the Group for arranging employees to come to work. In addition, the Directors considered that the Leased Premises can provide well-managed staff quarters for the Tenants.

Each of VS Zhuhai, VSI (Zhuhai) and VSAZH is a wholly-owned subsidiary of the Company. The entire issued share capital of VS Management is owned by Mr. Beh Kim Ling, an executive Director. Accordingly, VS Management is an associate of each of Mr. Beh Kim Ling and Madam Gan Chu Cheng (the wife of Mr. Beh Kim Ling) and is therefore a connected person of the Company under Chapter 14A of the Listing Rules and the tenancy arrangements as contemplated under the Lease Agreement constitute continuing connected transactions for the Company under Chapter 14A of the Listing Rules.

Pursuant to the Lease Agreement, the monthly rent and management fee of RMB660,858 (equivalent to approximately HK\$805,924*) is payable on the fifth day of each month during the tenancy period. The aggregate annual rent and management fee payable by the Tenants to VS Management was estimated to be RMB7,930,290 for each of the two financial years ending 31 July 2014. The annual expected cap amount of rent and management fee payable was expected to be RMB7,930,290 for each of the two financial years ending 31 July 2014. The annual expected cap amount of rent and management fee actually paid by the Tenants to VS Management for the year ended 31 July 2014 was RMB7,930,290 (equivalent to approximately HK\$9,671,086*).

Details of the above-mentioned continuing connected transactions were set out in the Company's announcement dated 27 July 2012.

* Calculated based on the exchange rate set out in the announcement of the Company dated 27 July 2012.

CONNECTED TRANSACTIONS AND RELATED PARTY TRANSACTIONS (CONTINUED)

(i) Continuing connected transactions with V.S. (Zhuhai) Management Co., Ltd. ("VS Management") (continued) On 22 August 2014, VS Zhuhai, VSI(Zhuhai) and VSAZH (as tenants) entered into tenancy agreement ("New Leased Agreement") with VS Management (as landlord) for the leasing of 19 blocks of residential buildings ("New Leased Premises") in a residential complex for a term of three years commenced on 1 August 2014. The New Leased Premises are used as staff quarters of the Tenants and the Group.

The Directors believed that the proximity of the New Leased Premises to the production facilities of VS Zhuhai, VSI (Zhuhai) and VSAZH not only gives the employees great convenience but also can help to reduce the transportation costs incurred by the Group for arranging employees to come to work. In addition, the Directors considered that the New Leased Premises can provide well-managed staff quarters for VS Zhuhai, VSI (Zhuhai) and VSAZH.

Each of VS Zhuhai, VSI (Zhuhai) and VSAZH is a wholly-owned subsidiary of the Company. The entire issued share capital of VS Management is owned by Mr. Beh Kim Ling, an executive Director. Accordingly, VS Management is an associate of Mr. Beh Kim Ling and is therefore a connected person of the Company under Chapter 14A of the Listing Rules, and the tenancy arrangements as contemplated under the New Lease Agreement constitute continuing connected transactions for the Company under Chapter 14A of the Listing Rules.

Pursuant to the New Lease Agreement, the rent and management fee the monthly rent and management fee of RMB659,587 (equivalent to approximately HK\$824,484**) is payable on the fifth day of each month during the tenancy period. The aggregate annual rent and management fee payable by VS Zhuhai, VSI (Zhuhai) and VSAZH to VS Management is estimated to be RMB7,915,044 for each of the three years financial years ending 31 July 2017. The annual expected cap amount of rent and management fee payable is RM7,915,044 (equivalent to approximately HK\$9,893,805**) for each of the three years ending 31 July 2017.

Details of the above-mentioned continuing connected transactions were set out in the Company's announcement dated 22 August 2014.

** Calculated based on the exchange rate set out in the announcement of the Company dated 22 August 2014.

CONNECTED TRANSACTIONS AND RELATED PARTY TRANSACTIONS (CONTINUED)

(ii) Continuing connected transactions with V.S. Industry Berhad

On 24 September 2011, V.S. International Industry Limited ("VSIIL"), together with its subsidiaries, the VSIIL Group (a wholly-owned subsidiary of the Company), (for itself and on behalf of the other member of VSIIL Group) entered into a master supply agreement ("VS Berhad Supply Agreement") with V.S. Industry Berhad ("VS Berhad", together with its subsidiaries, the "VS Berhad Group") (for itself and for the other members of VS Berhad Group) in relation to the supply of moulds and plastic moulded products and parts ("Products") by the VSIIL Group to the VS Berhad Group for a term of three years commencing from 1 August 2011 and ending on 31 July 2014. The expected capped amount of sales of the Products from the VSIIL Group to the VS Berhad Group pursuant to the VS Berhad Supply Agreement for each of the three years ending 31 July 2014 is HK\$9,800,000.

The actual amount, specification and price of the products to be supplied under the VS Berhad Supply Agreement are subject to individual orders placed by the VS Berhad Group with the VSIIL Group.

VSIIL Group is principally engaged in the production and sales of plastic moulded components and parts, assembling of electronic products and mould design and fabrication. VS Berhad Group is principally involved in the manufacturing, assembling and sale of electronic and plastic moulded products, components and parts. The VSIIL Group has been selling moulds designed and fabricated, and plastic moulded products and parts manufactured by the VSIIL Group to the VS Berhad Group since 2000. The supply of Products by the VSIIL Group to the VS Berhad Group since 2000. The supply of Products of the Group.

As VS Berhad was a substantial shareholder of the Company during the financial year under review, VS Berhad is a connected person of the Company. The sales under the VS Berhad Supply Agreement constitute continuing connected transactions of the Company under Chapter 14A of the Listing Rules.

As disclosed in the Company's announcement dated 12 May 2014, taking into account the purchase of the Products by VS Berhad Group for the first nine months ended 30 April 2014 and the then estimation of the demand for the Products by VS Berhad Group for the remaining three months ending 31 July 2014, the Directors noted that the demand for the Products by VS Berhad Group have been growing in the fast pace and accordingly the annual cap for the transactions amount for financial year ended 31 July 2014 was revised to HK\$20,000,000 to cater for the recent increasing demand for the Products by VS Berhad Group. The actual amount of sales of the Products from the VSIIL Group to the VS Berhad Group pursuant to the Master Supply Agreement for the year ended 31 July 2014 was HK\$14,375,000.

43

CONNECTED TRANSACTIONS AND RELATED PARTY TRANSACTIONS (CONTINUED)

(ii) Continuing connected transactions with V.S. Industry Berhad (continued)

Details of the VS Berhad Supply Agreement were set out in the announcements of the Company dated 24 September 2011 and 12 May 2014 respectively.

Based on the then projection on the purchase of the Products by VS Berhad Group under VS Berhad Supply Agreement, the Directors expected that the continuing connected transactions under the VS Berhad Supply Agreement would continue after its expiry on 31 July 2014. In addition, at the relevant time, Qingdao GS Electronics Plastic Co., Ltd, a wholly-owned subsidiary of the Company, was in negotiation with the VS Berhad Group for the supply of new Products to the VS Berhad Group from next financial year onwards. Accordingly, on 12 May 2014, the Company (for itself and on behalf of the other members of the Group) entered into a master supply agreement ("New Master Supply Agreement") with VS Berhad (for itself and for the other members of the VS Berhad Group) for a term of three years commencing from 1 August 2014 and ending on 31 July 2017 in relation to the supply of the Products from the Group to the VS Berhad Group. The expected annual capped amount of sales of the Products from the Group to the VS Berhad Group, UK\$50,000,000 and HK\$60,000,000 respectively. As VS Berhad is a substantial shareholder of the Company, VS Berhad is a connected person of the Company. The sales under the New Master Supply Agreement constitute continuing connected transactions of the Company under Chapter 14A of the Listing Rules.

Details of the New Master Agreement were set out in the announcement and circular of the Company dated 12 May 2014 and 5 June 2014 respectively.

(iii) Continuing connected transactions with Zhuhai Kejie Polymer Material Co., Ltd. ("Zhuhai Kejie")

On 22 September 2012, VS Zhuhai and VSI (Zhuhai) entered into a master processing agreement ("Kejie Master Processing Agreement") with Zhuhai Kejie. Pursuant to the Kejie Master Processing Agreement, VS Zhuhai and VSI (Zhuhai) agreed to engage Zhuhai Kejie for the provision of processing services, being colouration of plastic resin material and modification of chemical structure of plastic resin for the term of the Kejie Master Processing Agreement commencing from 1 August 2012 and ending on 31 July 2015. The expected annual capped amounts for the fees payable to Zhuhai Kejie under the Kejie Mater Processing Agreement for each the three years ending 31 July 2015 are HK\$6,000,000.

The quantity, specification and price of the processing services to be provided by Zhuhai Kejie will be subject to individual orders placed by VS Zhuhai and VSI (Zhuhai) with Zhuhai Kejie.

CONNECTED TRANSACTIONS AND RELATED PARTY TRANSACTIONS (CONTINUED)

(iii) Continuing connected transactions with Zhuhai Kejie Polymer Material Co., Ltd. ("Zhuhai Kejie") (continued) The process of colouration of plastic resin materials and modification of chemical structure of plastic resin would enhance the quality of the finished goods. However, VS (Zhuhai) and VSI Zhuhai do not have the necessary machineries and skilled labours for such processes. For these reasons, VS (Zhuhai) and VSI Zhuhai have been outsourcing the processes. As Zhuhai Kejie is located in Zhuhai which is in closer proximity to the Group's production facilities, the Directors considered that it is more convenient and in the interest of the relevant companies to engage Zhuhai Kejie for the provision of processing services.

80% of the equity interest of Zhuhai Kejie is owned by Hongkong Weihui Int'l Limited, which is owned by Mr. K.H. Beh as to 60%. Mr. K.H. Beh is the brother of Mr. Beh Kim Ling ("Mr. Beh"), an executive Director. Mr. Beh does not have any direct or indirect interest in Zhuhai Kejie and cannot control the composition of a majority of the board of directors of Zhuhai Kejie. Save as mentioned above, Mr. Beh does not have any other relationship with Zhuhai Kejie. Pursuant to Chapter 14A of the Listing Rules, Mr. Beh, being a Director, is a connected person of the Company. Pursuant to Chapter 14A of the Listing Rules, Mr. K.H. Beh, being the brother of Mr. Beh, is an associate of Mr. Beh. In view of such relationships and the transactions contemplated under the Kejie Master Processing Agreement, Zhuhai Kejie is deemed to be a connected person of the Company under the Listing Rules by the Stock Exchange. Accordingly, the transactions pursuant to the Kejie Master Processing Agreement are deemed to be continuing connected transactions for the Company under Chapter 14A of the Listing Rules.

As disclosed in the announcement of the Company dated 24 September 2013, taking into consideration of the processing fees payable to Zhuhai Kejie for the year ended 31 July 2013 and the one month ended 31 August 2013, and the then estimation of the processing fees of the Group, the Directors expected that there would be an increase in the processing fees payable to Zhuhai Kejie in order to cope with the growing sales of the Group which required the colouration of plastic resin material and modification of the chemical structure of the plastic resin process, and accordingly the transaction amount for each of the two years ending 31 July 2015 was expected to exceed the then expected annual capped amount of HK\$6,000,000. Accordingly, such expected annual capped amount under the Kejie Master Processing Agreement has been revised to HK\$9,800,000. The actual amount of fees paid from the Group to Zhuhai Kejie pursuant to the Kejie Master Processing Agreement for the year ended 31 July 2014 was HK\$ 9,782,000.

Details of the Kejie Master Processing Agreement were set out in the Company's announcements dated 22 September 2012 and 24 September 2013 respectively.

45

Report of the Directors

CONNECTED TRANSACTIONS AND RELATED PARTY TRANSACTIONS (CONTINUED)

The Board, including the independent non-executive Directors, confirmed that each of the continuing connected transactions set out in paragraphs (i) to (iii) had been entered into:

- 1. in the ordinary and usual course of business of the Group;
- 2. on normal commercial terms or on terms no less favourable to the Group than terms available to or from (as appropriate) independent third parties; and
- 3. in accordance with the relevant agreement governing them on terms that were fair and reasonable and in the interests of the Company and the Shareholders as a whole.

The Board confirmed that the Company has complied with the applicable disclosure requirements under Chapter 14A of the Listing Rules in respect of each of the continuing connected transactions set out above.

The auditors of the Company also confirmed that the continuing connected transactions set out in paragraphs (i) to (iii) above:-

- 1. had been approved by the Board;
- 2. (where applicable) were in accordance with the pricing policies of the Group;
- 3. had been entered into in accordance with the terms of the agreements relating to these transactions; and
- 4. the aggregate consideration received or paid in respect of the above continuing connected transactions during the financial year ended 31 July 2014 had not exceeded the cap disclosed in the respective announcement and/or circular.

Save as disclosed above, there were no other connected transactions which are required to be disclosed in this annual report in accordance with the requirements of Chapter 14A of the Listing Rules.

PRE-EMPTIVE RIGHTS

There are no provisions for pre-emptive rights under the Company's articles of association although there are no restrictions against such rights under the law in the Cayman Islands.

PURCHASE, SALE OR REDEMPTION OF THE COMPANY'S LISTED SECURITIES

During the year ended 31 July 2014, neither the Company nor any of its subsidiaries had purchased, redeemed or sold any of the Company's listed securities.

BANK LOANS AND OTHER BORROWINGS

Particulars of bank loans and other borrowings of the Company and the Group as at 31 July 2014 are set out in note 25 to the audited financial statements of the Group.

INTEREST CAPITALISED

The amount of interest capitalised by the Group during the financial year ended 31 July 2014 is set out in note 8 to the audited financial statements of the Group.

FIVE YEARS SUMMARY

A summary of the results and of the assets and liabilities of the Group for the last five financial years is set out on page 118 of this report.

PROPERTIES

Particulars of the major properties and property interests of the Group are shown on page 117 of this report.

RETIREMENT SCHEMES

Particulars of the retirement schemes of the Group are set out in note 10 to the audited financial statements of the Group.

AUDIT COMMITTEE

The audit committee of the Company ("Audit Committee") was established by the Board on 20 January 2002 and was re-constituted on 30 September 2004 and 24 March 2012 respectively. The role, function and composition of the Audit Committee are set out on page 23 of this report.

The Audit Committee has reviewed the Group's financial statements for the year ended 31 July 2014 and is of the opinion that such statements comply with the applicable accounting standards, the Listing Rules and the requirements of applicable laws, codes and regulations and that adequate disclosure pursuant thereto have been made.

INDEPENDENCE OF INDEPENDENT NON-EXECUTIVE DIRECTORS

The Company has received from each of its independent non-executive Directors confirmation of his independence from the Group and the Company considers that each of them to be independent pursuant to Rule 3.13 of the Listing Rules.

PUBLIC FLOAT

Based on the information that is publicly available to the Company and within the best knowledge of the Directors at the date of this annual report, there was a sufficient prescribed public float of the issued Shares under the Listing Rules at any time during the financial year ended 31 July 2014.

AUDITORS

PricewaterhouseCoopers will retire and, being eligible, offer themselves for re-appointment at the forthcoming annual general meeting of the Company. A resolution for the re-appointment of PricewaterhouseCoopers as auditors of the Company will be proposed at the forthcoming annual general meeting of the Company.

By order of the Board

Beh Kim Ling *Chairman* Johor Bahru, Malaysia 26 September 2014

Independent Auditor's Report



羅兵咸永道

TO THE SHAREHOLDERS OF V.S. INTERNATIONAL GROUP LIMITED

(Incorporated in the Cayman Islands with limited liability)

We have audited the consolidated financial statements of V.S. International Group Limited (the "Company") and its subsidiaries (together, the "Group") set out on pages 50 to 114, which comprise the consolidated and company statements of financial position as at 31 July 2014, and the consolidated income statement, the consolidated statement of comprehensive income, the consolidated statement of changes in equity and the consolidated statement of cash flows for the year then ended, and a summary of significant accounting policies and other explanatory information.

DIRECTORS' RESPONSIBILITY FOR THE CONSOLIDATED FINANCIAL STATEMENTS

The directors of the Company are responsible for the preparation of consolidated financial statements that give a true and fair view in accordance with Hong Kong Financial Reporting Standards issued by the Hong Kong Institute of Certified Public Accountants and the disclosure requirements of the Hong Kong Companies Ordinance, and for such internal control as the directors determine is necessary to enable the preparation of consolidated financial statements that are free from material misstatement, whether due to fraud or error.

AUDITOR'S RESPONSIBILITY

Our responsibility is to express an opinion on these consolidated financial statements based on our audit and to report our opinion solely to you, as a body, and for no other purpose. We do not assume responsibility towards or accept liability to any other person for the contents of this report.

We conducted our audit in accordance with Hong Kong Standards on Auditing issued by the Hong Kong Institute of Certified Public Accountants. Those standards require that we comply with ethical requirements and plan and perform the audit to obtain reasonable assurance about whether the consolidated financial statements are free from material misstatement.

An audit involves performing procedures to obtain audit evidence about the amounts and disclosures in the consolidated financial statements. The procedures selected depend on the auditor's judgement, including the assessment of the risks of material misstatement of the consolidated financial statements, whether due to fraud or error. In making those risk assessments, the auditor considers internal control relevant to the entity's preparation of consolidated financial statements that give a true and fair view in order to design audit procedures that are appropriate in the circumstances, but not for the purpose of expressing an opinion on the effectiveness of the entity's internal control. An audit also includes evaluating the appropriateness of accounting policies used and the reasonableness of accounting estimates made by the directors, as well as evaluating the overall presentation of the consolidated financial statements.

We believe that the audit evidence we have obtained is sufficient and appropriate to provide a basis for our audit opinion.

.....

PricewaterhouseCoopers, 22/F Prince's Building, Central, Hong Kong T: +852 2289 8888, F: +852 2810 9888, www.pwchk.com

Independent Auditor's Report



羅兵咸永道

OPINION

In our opinion, the consolidated financial statements give a true and fair view of the state of affairs of the Company and of the Group as at 31 July 2014, and of the Group's loss and cash flows for the year then ended in accordance with Hong Kong Financial Reporting Standards and have been properly prepared in accordance with the disclosure requirements of the Hong Kong Companies Ordinance.

PricewaterhouseCoopers

Certified Public Accountants

Hong Kong, 26 September 2014

Consolidated Income Statement

For the year ended 31 July 2014

	Note	2014 HK\$'000	2013 HK\$'000
Revenue	5	1,370,671	1,220,632
Cost of sales		(1,201,844)	(1,113,584)
Gross profit		168,827	107,048
Other income	6	4,746	1,312
Other (losses)/gains – net	6	(4,767)	21,690
Distribution costs		(69,327)	(52,101)
Administrative expenses		(92,038)	(80,966)
Operating profit/(loss)	7	7,441	(3,017)
Finance income Finance costs		727 (22,138)	1,112 (23,083)
Finance costs – net	8	(21,411)	(21,971)
Share of loss of an associate	18	(1,646)	(3,520)
Loss before income tax		(15,616)	(28,508)
Income tax expense	9	(10,113)	(9,689)
Loss for the year attributable to equity holders of the Company		(25,729)	(38,197)
Loss per share attributable to equity holders of the Company during the year (Hong Kong cents)			
Basic and diluted	14	(1.85)	(3.04)

Consolidated Statement of Comprehensive Income

For the year ended 31 July 2014

	2014 HK\$'000	2013 HK\$'000
Loss for the year	(25,729)	(38,197)
Other comprehensive (loss)/income for the year Items that may not be reclassified subsequently to profit or loss Exchange differences	(4,793)	23,177
Total comprehensive loss for the year and attributable to equity holders of the Company	(30,522)	(15,020)

Consolidated Statement of Financial Position

	Note	2014 HK\$'000	2013 HK\$'000	
ASSETS				
Non-current assets				
Property, plant and equipment	15	552,700	612,689	
Land use rights	15	24,579	25,395	
Goodwill	16	2,172	2,172	
nterest in an associate	18	20,124	21,770	
Prepayments	20	1,019	577	
Deferred income tax assets	27	3,077	2,846	
		603,671	665,449	
Current assets				
nventories	19	175,972	124,144	
Frade and other receivables	20	328,764	302,029	
Amounts due from related parties	32	14,779	5,382	
Derivative financial instruments	23	-	5,826	
Bank deposits	21	33,254	22,564	
Cash and cash equivalents	22	81,309	81,285	
		634,078	541,230	
Fotal assets		1,237,749	1,206,679	
EQUITY				
Capital and reserves				
Share capital	28	73,900	67,112	
Share premium	28	126,282	116,778	
Reserves	29	208,809	233,006	
otal equity attributable to equity holders				
of the Company		408,991	416,896	

Consolidated Statement of Financial Position

At 31 July 2014

	Note	2014 HK\$'000	2013 HK\$'000
Non-current liabilities Borrowings	25	195,015	226,170
Deferred income tax liabilities	27	2,298	2,393
		197,313	228,563
Current liabilities			
Trade and other payables	24	364,231	334,467
Amounts due to related parties	32	1,443	4,450
Derivative financial instruments	23	295	-
Borrowings	25	254,939	213,879
Tax payables		10,537	8,424
		631,445	561,220
Total liabilities		828,758	789,783
Total equity and liabilities		1,237,749	1,206,679
Net current assets/(liabilities)		2,633	(19,990)
Total assets less current liabilities		606,304	645,459

Beh Kim Ling Chairman Gan Sem Yam Managing Director

Statement of Financial Position

At 31 July 2014

		2014	2013
	Note	HK\$'000	HK\$'000
ASSETS			
Non-current assets			
nvestments in subsidiaries	17(a)	385,447	385,447
Current assets			
Other receivables	20	2	26
Amounts due from subsidiaries	17(b)	54,266	54,238
Cash and cash equivalents	22	164	481
		54,432	54,745
Total assets		439,879	440,192
EQUITY			
Capital and reserves			
Share capital	28	73,900	67,112
Share premium	28	126,282	116,778
Reserves	29	99,894	106,631
Total equity attributable to equity holders of the Comp	any	300,076	290,521
LIABILITIES			
Current liabilities			
Other payables	24	2,380	7,043
Amounts due to subsidiaries	17(b)	137,423	142,628
Total liabilities		139,803	149,671
Total equity and liabilities		439,879	440,192
Net current liabilities		(85,371)	(94,926)
Total assets less current liabilities		300,076	290,521

Beh Kim Ling Chairman Gan Sem Yam Managing Director

Consolidated Statement of Changes in Equity For the year ended 31 July 2014

	Note	Share capital HK\$'000 (note 28)	Share premium HK\$'000 (note 28)	Reserves HK\$'000 (note 29)	Total equity HK\$'000
Balance at 1 August 2012		57,801	90,210	253,056	401,067
Loss for the year		_	_	(38,197)	(38,197)
Other comprehensive income Exchange difference		_	_	23,177	23,177
Total comprehensive loss		-	-	(15,020)	(15,020)
Conversion of bonus warrants Issuance of shares upon the	28	365	512	-	877
exercise of share options Issuance of new shares	26 28	3,196 5,750	12,632 13,424	(5,030) –	10,798 19,174
Balance at 31 July 2013		67,112	116,778	233,006	416,896
Balance at 1 August 2013		67,112	116,778	233,006	416,896
Loss for the year		-	-	(25,729)	(25,729)
Other comprehensive loss: Exchange difference		-	-	(4,793)	(4,793)
Total comprehensive loss		-	-	(30,522)	(30,522)
Conversion of bonus warrants Fair value of employee services under	28	6,788	9,504	-	16,292
the New Share Options Scheme	26	-	-	6,325	6,325
Balance at 31 July 2014		73,900	126,282	208,809	408,991

Consolidated Statement of Cash Flows

For the year ended 31 July 2014

		2014	2013
	Note	HK\$'000	HK\$'000
Cash flows from operating activities			
Cash generated from operations	33	30,453	125,564
Income tax paid	00	(8,326)	(14,323)
		(0,020)	(11,020)
Net cash generated from operating activities		22,127	111,241
Cash flows from investing activities			
Payments for the purchase of property, plant and equipment		(25,324)	(25,310)
Proceeds from sale of property, plant and equipment	33	8,969	8,724
(Increase)/decrease in bank deposits		(10,815)	16,799
Interest received		727	1,112
Net cash (used in)/generated from investing activities		(26,443)	1,325
Cash flows from financing activities			
Repayment of bank loans		(437,180)	(580,702)
Proceeds from new bank loans		457,898	448,606
Proceeds from shares issued under the share option scheme		-	10,798
Net proceeds from issuance of new shares	28	-	19,174
Proceeds from conversion of bonus warrants to ordinary shares	28	16,292	877
Borrowing costs paid		(22,138)	(23,122)
Net cash generated from/(used in) financing activities		14,872	(124,369)
Net increase/(decrease) in cash and cash equivalents		10,556	(11,803)
Cash and cash equivalents at beginning of year	22	57,305	67,590
		51,000	01,000
Effect of foreign exchange rates changes		(385)	1,518
Cash and cash equivalents at end of year	22	67,476	57,305

1 GENERAL INFORMATION

V.S. International Group Limited (the "Company") and its subsidiaries (collectively, the "Group") are principally engaged in the manufacturing and sales of plastic moulded products and parts, assembling of electronic products, and mould design and fabrication. The Company was incorporated in the Cayman Islands on 9 July 2001 as an exempted company with limited liability under the Companies Law, Cap. 22 (Law 3 of 1961, as consolidated and revised) of the Cayman Islands. The address of its registered office is Cricket Square, Hutchins Drive, P.O. Box 2681, Grand Cayman KY1-1111, Cayman Islands.

The Company is ultimately owned by V.S. Industry Berhad, a company incorporated in Malaysia with limited liability, the shares of which are listed on the Main Market of Bursa Malaysia Securities Berhad.

The Company has its primary listing on The Stock Exchange of Hong Kong Limited.

These consolidated financial statements are presented in Hong Kong dollar, unless otherwise stated. These consolidated financial statements have been approved for issue by the Board of Directors on 26 September 2014.

2 SUMMARY OF SIGNIFICANT ACCOUNTING POLICIES

The principal accounting policies applied in the preparation of these consolidated financial statements are set out below. These policies have been consistently applied to all the years presented, unless otherwise stated.

2.1 Basis of preparation

The consolidated financial statements have been prepared in accordance with Hong Kong Financial Reporting Standards ("HKFRS") issued by the Hong Kong Institute of Certified Public Accountants. The consolidated financial statements have been prepared under the historical cost convention, as modified by the revaluation of derivative financial instruments which are carried at fair value.

The preparation of financial statements in conformity with HKFRS requires the use of certain critical accounting estimates. It also requires management to exercise its judgement in the process of applying the Group's accounting policies. The areas involving a higher degree of judgement or complexity, or areas where assumptions and estimates are significant to the consolidated financial statements are disclosed in note 4.

(a) Effect of adopting new standards, amendments and interpretation to existing standards

The following new standards, amendments and interpretation to existing standards are mandatory for the Group's accounting periods beginning on or after 1 August 2013. The adoption of these new standards, amendments and interpretation does not have any significant impact on the results and financial position of the Group.

2 SUMMARY OF SIGNIFICANT ACCOUNTING POLICIES (CONTINUED)

2.1 Basis of preparation (continued)

- (a) Effect of adopting new standards, amendments and interpretation to existing standards (continued)
 - HKFRS 10, "Consolidated Financial Statements";
 - HKFRS 11, "Joint Arrangements";
 - HKFRS 12, "Disclosure of Interests in Other Entities";
 - HKFRS 13, "Fair Value Measurements";
 - HKAS 19 (2011), "Employee Benefits";
 - HKAS 27 (2011), "Separate Financial Statements";
 - HKAS 28 (2011), "Investments in Associates and Joint Ventures";
 - Amendments to HKFRS 1, "First-time Adoption of Hong Kong Financial Reporting Standards Government Loans";
 - Amendments to HKFRS 7, "Financial Instruments: Disclosures Offsetting Financial Assets and Financial Liabilities";
 - Amendments to HKFRSs 10, 11 and 12, "Consolidated Financial Statements, Joint Arrangements and Disclosure of Interests in Other Entities Transition Guidance";
 - HK (IFRIC) Int 20, "Stripping Costs in the Production Phase of a Surface Mine"; and
 - Annual Improvements to HKFRSs 2009 2011 Cycle.
- (b) New standards, amendments and interpretation to existing standards that are not yet effective and have not been early adopted by the Group
 - HKFRS 9, "Financial Instruments"⁴;
 - HKFRS 14, "Regulatory Deferral Accounts"²;
 - HKFRS 15, "Revenue from Contracts with Customers"3;
 - Amendments to HKFRS 10, HKFRS 12 and HKAS 27 (2011), "Investment Entities"1;
 - Amendments to HKFRS 11, "Joint Arrangements Accounting for Acquisitions of Interests in Joint Operations"²;

2 SUMMARY OF SIGNIFICANT ACCOUNTING POLICIES (CONTINUED)

2.1 Basis of preparation (continued)

- New standards, amendments and interpretation to existing standards that are not yet effective and have (b) not been early adopted by the Group (continued)
 - Amendments to HKAS 16, "Property, Plant and Equipment" and HKAS 38, "Intangible Assets" on • Clarification of Acceptable Methods of Depreciation and Amortisation²;
 - Amendments to HKAS 19 (2011), "Employee Benefits Defined Benefit Plans: Employee . Contributions"¹:
 - Amendments to HKAS 32, "Financial Instruments: Presentation Offsetting Financial Assets and Financial Liabilities"¹;
 - Amendments to HKAS 36, "Impairment of Assets Recoverable Amount Disclosures for Nonfinancial Assets"1;
 - Amendments to HKAS 39, "Financial Instruments: Recognition and Measurements Novation of Derivatives and Continuation of Hedge Accounting"1;
 - HK(IFRIC) - Int 21, "Levies"1;
 - Annual Improvements to HKFRSs 2010 2012 Cycle¹; and
 - Annual Improvements to HKFRSs 2011 2013 Cycle¹.
 - 1 Effective for the Group for annual periods beginning on 1 August 2014
 - Effective for the Group for annual periods beginning on 1 August 2016
 - 3 Effective for the Group for annual periods beginning on 1 August 2017 4
 - Effective for the Group for annual periods beginning on 1 August 2018

The Group will apply these new standards, amendments and interpretation in the period of initial application. The Group is currently assessing the impact of the adoption of the above new standards, amendments and interpretation and is not yet in a position to state whether they would have a significant impact on the Group's results of operations and financial position.

2.2 Consolidation

(a) Subsidiaries

> Subsidiaries are all entities (including structured entities) over which the Group has control. The Group controls an entity when the Group is exposed to, or has rights to, variable returns from its involvement with the entity and has the ability to affect those returns through its power over the entity. Subsidiaries are consolidated from the date on which control is transferred to the Group. They are deconsolidated from the date that control ceases.

2 SUMMARY OF SIGNIFICANT ACCOUNTING POLICIES (CONTINUED)

2.2 Consolidation (continued)

- (a) Subsidiaries (continued)
 - (i) Business combinations

The Group applies the acquisition method to account for business combinations. The consideration transferred for the acquisition of a subsidiary is the fair values of the assets transferred, the liabilities incurred to the former owners of the acquiree and the equity interests issued by the Group. The consideration transferred includes the fair value of any asset or liability resulting from a contingent consideration arrangement. Identifiable assets acquired and liabilities and contingent liabilities assumed in a business combination are measured initially at their fair values at the acquisition date. The Group recognises any non-controlling interest in the acquiree on an acquisition-by-acquisition basis, either at fair value or at the non-controlling interest's proportionate share of the recognised amounts of acquiree's identifiable net assets.

Acquisition-related costs are expensed as incurred.

The excess of the consideration transferred, the amount of any non-controlling interest in the acquiree and the acquisition-date fair value of any previous equity interest in the acquiree over the fair value of the identifiable net assets acquired is recorded as goodwill. If the total of consideration transferred, non-controlling interest recognised and previously held interest measured is less than the fair value of the net assets of the subsidiary acquired in the case of a bargain purchase, the difference is recognised directly in the consolidated income statement.

Intra-group transactions, balances and unrealised gains on transactions between group companies are eliminated. Unrealised losses are also eliminated. When necessary, amounts reported by subsidiaries have been adjusted to conform with the Group's accounting policies.

(ii) Changes in ownership interests in subsidiaries without change of control

Transactions with non-controlling interests that do not result in loss of control are accounted for as equity transactions – that is, as transactions with the owners in their capacity as owners. The difference between fair value of any consideration paid and the relevant share acquired of the carrying value of net assets of the subsidiary is recorded in equity. Gains or losses on disposals to non-controlling interests are also recorded in equity.

2 SUMMARY OF SIGNIFICANT ACCOUNTING POLICIES (CONTINUED)

2.2 Consolidation (continued)

- (a) Subsidiaries (continued)
 - (iii) Disposal of subsidiaries

When the Group ceases to have control, any retained interest in the entity is re-measured to its fair value at the date when control is lost, with the change in carrying amount recognised in profit or loss. The fair value is the initial carrying amount for the purposes of subsequently accounting for the retained interest as an associate, joint venture or financial asset. In addition, any amounts previously recognised in other comprehensive income in respect of that entity are accounted for as if the Group had directly disposed of the related assets or liabilities. This may mean that amounts previously recognised in other comprehensive income are reclassified to consolidated income statement.

(b) Separate financial statements

Investments in subsidiaries are accounted for at cost less impairment, if any. Cost also includes direct attributable costs of investment. The results of subsidiaries are accounted for by the Company on the basis of dividend received and receivable.

Impairment testing of the investments in subsidiaries is required upon receiving dividends from these investments if the dividend exceeds the total comprehensive income of the subsidiary in the period the dividend is declared or if the carrying amount of the investment in the separate financial statements exceeds the carrying amount in the consolidated financial statements of the investee's net assets including goodwill.

(c) Associates

Associates are all entities over which the Group has significant influence but not control, generally accompanying a shareholding of between 20% and 50% of the voting rights. Investments in associates are accounted for using the equity method of accounting. Under the equity method, the investment is initially recognised at cost, and the carrying amount is increased or decreased to recognise the investor's share of the profit or loss of the investee after the date of acquisition. The Group's investments in associates includes goodwill identified on acquisition.

If the ownership interest in an associate is reduced but significant influence is retained, only a proportionate share of the amounts previously recognised in other comprehensive income is reclassified to profit or loss where appropriate.

The Group's share of post-acquisition profit or loss is recognised in the consolidated income statement, and its share of post-acquisition movements in other comprehensive income is recognised in other comprehensive income with a corresponding adjustment to the carrying amount of the investment. When the Group's share of losses in an associate equals or exceeds its interest in the associate, including any other unsecured receivables, the Group does not recognise further losses, unless it has incurred legal or constructive obligations or made payments on behalf of the associate.

2 SUMMARY OF SIGNIFICANT ACCOUNTING POLICIES (CONTINUED)

2.2 Consolidation (continued)

(c) Associates (continued)

The Group determines at each reporting date whether there is any objective evidence that the investment in the associate is impaired. If this is the case, the Group calculates the amount of impairment as the difference between the recoverable amount of the associate and its carrying value and recognises the amount adjacent to 'share of loss of an associate' in the consolidated income statement.

Profits and losses resulting from upstream and downstream transactions between the Group and its associates are recognised in the Group's financial statements only to the extent of unrelated investor's interests in the associates. Unrealised losses are eliminated unless the transaction provides evidence of an impairment of the asset transferred. Accounting policies of associate have been changed where necessary to ensure consistency with the policies adopted by the Group.

2.3 Segment reporting

Operating segments are reported in a manner consistent with the internal reporting provided to the chief operating decision-maker. The chief operating decision-maker, who is responsible for allocating resources and assessing performance of the operating segments, has been identified as the executive directors that make strategic decisions.

2.4 Foreign currency translation

(a) Functional and presentation currency

Items included in the financial statements of each of the Group's entities are measured using the currency of the primary economic environment in which the entity operates ("the functional currency"). These consolidated financial statements are presented in Hong Kong dollar ("HK\$"), which is the Group's presentation currency.

(b) Transactions and balances

Foreign currency transactions are translated into the functional currency using the exchange rates prevailing at the dates of the transactions or valuation where items are re-measured. Foreign exchange gains and losses resulting from the settlement of such transactions and from the translation at year-end exchange rates of monetary assets and liabilities denominated in foreign currencies are recognised in the consolidated income statement.

All foreign exchange gains and losses are presented in the consolidated income statement.

2 SUMMARY OF SIGNIFICANT ACCOUNTING POLICIES (CONTINUED)

2.4 Foreign currency translation (continued)

(c) Group companies

The results and financial position of all the group entities (none of which has the currency of a hyperinflationary economy) that have a functional currency different from the presentation currency are translated into the presentation currency as follows:

- (i) assets and liabilities for each statement of financial position presented are translated at the closing rate at the date of that statement of financial position;
- (ii) income and expenses for each income statement are translated at average exchange rates (unless this average is not a reasonable approximation of the cumulative effect of the rates prevailing on the transaction dates, in which case income and expenses are translated at the rate on the dates of the transactions); and
- (iii) all resulting exchange differences are recognised in other comprehensive income.

Goodwill and fair value adjustments arising on the acquisition of a foreign entity are treated as assets and liabilities of the foreign entity and translated at the closing rate. Exchange differences arising are recognised in other comprehensive income.

2.5 Land use rights

Land use rights are stated at cost less accumulated amortisation and accumulated impairment losses, if any. Cost mainly represents consideration paid for the rights to use the land on which various plant and buildings are situated for a prescribed period from the date the respective rights were granted. Amortisation of land use rights is calculated on a straight-line basis over the period of leases.

2.6 Property, plant and equipment

Property, plant and equipment is stated at historical cost less depreciation. Historical cost includes expenditure that is directly attributable to the acquisition of the items.

Subsequent costs are included in the asset's carrying amount or recognised as a separate asset, as appropriate, only when it is probable that future economic benefits associated with the item will flow to the Group and the cost of the item can be measured reliably. The carrying amount of the replaced part is derecognised. All other repairs and maintenance are charged to the consolidated income statement during the financial period in which they are incurred.

2 SUMMARY OF SIGNIFICANT ACCOUNTING POLICIES (CONTINUED)

2.6 Property, plant and equipment (continued)

Depreciation of property, plant and equipment is calculated using the straight-line method to allocate cost of each asset to their residual values (if any) over their estimated useful lives as follows:

Buildings	the shorter of the unexpired term of lease and 50 years
Leasehold improvements	the shorter of the unexpired term of lease and 10 years
Plant, moulds and machinery	3 to 10 years
Office equipment, furniture and fixtures	3 to 5 years
Motor vehicles	5 years

The assets' residual values and useful lives are reviewed, and adjusted if appropriate, at the end of each reporting period.

Construction-in-progress represents buildings, plant and machinery under construction or pending installation and is stated at cost. Cost includes the costs of construction of buildings, the costs of plant and machinery, installation, testing and other direct costs. No depreciation is made on construction-in-progress until such time as the relevant assets are completed and ready for intended use. When the relevant assets are brought into use, the costs are transferred to property, plant and equipment and depreciated in accordance with the policy as stated above.

An asset's carrying amount is written down immediately to its recoverable amount if the asset's carrying amount is greater than its estimated recoverable amount (note 2.8).

Gains and losses on disposals are determined by comparing the proceeds with the carrying amount and are recognised in the consolidated income statement.

2.7 Goodwill

Goodwill arises on the acquisition of subsidiaries and represents the excess of the consideration transferred over the Company's interest in net fair value of the net identifiable assets, liabilities and contingent liabilities of the acquiree.

For the purpose of impairment testing, goodwill acquired in a business combination is allocated to each of the cash-generating units ("CGUs"), or groups of CGUs, that is expected to benefit from the synergies of the combination. Each unit or group of units to which the goodwill is allocated represents the lowest level within the entity at which the goodwill is monitored for internal management purposes. Goodwill is monitored at the operating segment level.

Goodwill impairment reviews are undertaken annually or more frequently if events or changes in circumstances indicate a potential impairment. The carrying value of goodwill is compared to the recoverable amount, which is the higher of value in use and the fair value less costs to sell. Any impairment is recognised immediately as an expense and is not subsequently reversed.

2 SUMMARY OF SIGNIFICANT ACCOUNTING POLICIES (CONTINUED)

2.8 Impairment of non-financial assets

Assets that have an indefinite useful life, for example, goodwill, are not subject to amortisation and are tested annually for impairment. Assets that are subject to amortisation are reviewed for impairment whenever events or changes in circumstances indicate that the carrying amount may not be recoverable. An impairment loss is recognised for the amount by which the asset's carrying amount exceeds its recoverable amount. The recoverable amount is the higher of an asset's fair value less costs to sell and value-in-use. For the purposes of assessing impairment, assets are grouped at the lowest levels for which there are separately identifiable cash flows (CGUs). Non-financial assets other than goodwill that suffered an impairment are reviewed for possible reversal of the impairment at each reporting date.

2.9 Financial assets

(a) Classification

The Group classifies its financial assets into the following categories: at fair value through profit or loss, and loans and receivables. The classification depends on the purpose for which the financial assets were acquired. Management determines the classification of its financial assets at initial recognition.

(i) Financial assets at fair value through profit or loss

Financial assets at fair value through profit or loss are financial assets held for trading. A financial asset is classified in this category if acquired principally for the purpose of selling in the short term. Derivatives are also categorised as held for trading unless they are designated as hedges. Assets in this category are classified as current assets if expected to be settled within 12 months; otherwise, they are classified as non-current.

(ii) Loans and receivables

Loans and receivables are non-derivative financial assets with fixed or determinable payments that are not quoted in an active market. They are included in current assets, except for the amounts that are settled or expected to be settled more than 12 months after the end of the reporting period. These are classified as non-current assets. The Group's loans and receivables comprise "trade and other receivables", "bank deposits" and "cash and cash equivalents" in the consolidated statement of financial position (Notes 2.13 and 2.14).

(b) Recognition and measurement

Regular way purchases and sales of financial assets are recognised on the trade-date – the date on which the Group commits to purchase or sell the asset. Investments are initially recognised at fair value plus transaction costs for all financial assets not carried at fair value through profit or loss. Financial assets carried at fair value through profit or loss are initially recognised at fair value, and transaction costs are expensed in the consolidated income statement. Financial assets are derecognised when the rights to receive cash flows from the investments have expired or have been transferred and the Group has transferred substantially all risks and rewards of ownership. Financial assets at fair value through profit or loss are subsequently carried at fair value. Loans and receivables are subsequently carried at amortised cost using the effective interest method.

2 SUMMARY OF SIGNIFICANT ACCOUNTING POLICIES (CONTINUED)

2.9 Financial assets (continued)

(b) Recognition and measurement (continued)

Gains or losses arising from changes in the fair value of the 'financial assets at fair value through profit or loss' category are presented in the consolidated income statement within 'other (losses)/gains – net' in the period in which they arise. Dividend income from financial assets at fair value through profit or loss is recognised in the consolidated income statement as part of other income when the Group's right to receive payments is established.

2.10 Offsetting financial instruments

Financial assets and liabilities are offset and the net amount is reported in the statement of financial position when there is a legally enforceable right to offset the recognised amounts and there is an intention to settle on a net basis or realise the asset and settle the liability simultaneously.

2.11 Impairment of financial assets carried at amortised cost

The Group assesses at the end of each reporting period whether there is objective evidence that a financial asset or a group of financial assets is impaired. A financial asset or a group of financial assets is impaired and impairment losses are incurred only if there is objective evidence of impairment as a result of one or more events that occurred after the initial recognition of the asset (a 'loss event') and that loss event (or events) has an impact on the estimated future cash flows of the financial asset or group of financial assets that can be reliably estimated.

Evidence of impairment may include indications that the debtors or a group of debtors is experiencing significant financial difficulty, default or delinquency in interest or principal payments, the probability that they will enter bankruptcy or other financial reorganisation, and where observable data indicate that there is a measurable decrease in the estimated future cash flows, such as changes in arrears or economic conditions that correlate with defaults.

If, in a subsequent period, the amount of the impairment loss decreases and the decrease can be related objectively to an event occurring after the impairment was recognised (such as an improvement in the debtor's credit rating), the reversal of the previously recognised impairment loss is recognised in the consolidated income statement.

2.12 Inventories

Inventories are stated at the lower of cost and net realisable value. Cost is determined by using the first in, first out ("FIFO") method. The cost of finished goods and work in progress comprises raw materials, direct labour, other direct costs and related production overheads (based on normal operating capacity). It excludes borrowing costs. Net realisable value is the estimated selling price in the ordinary course of business, less applicable variable selling expenses.

2 SUMMARY OF SIGNIFICANT ACCOUNTING POLICIES (CONTINUED)

2.13 Trade and other receivables

Trade receivables are amounts due from customers for merchandise sold or services performed in the ordinary course of business. If collection of trade and other receivables is expected in one year or less (or in the normal operating cycle of the business if longer), they are classified as current assets. If not, they are presented as non-current assets.

Trade and other receivables are recognised initially at fair value and subsequently measured at amortised cost using the effective interest method, less provision for impairment.

2.14 Cash and cash equivalents

In the consolidated statement of cash flows, cash and cash equivalents include cash in hand, deposits held at call with banks, and bank overdrafts.

2.15 Share capital

Ordinary shares are classified as equity.

2.16 Trade and other payables

Trade payables are obligations to pay for goods or services that have been acquired in the ordinary course of business from suppliers. Trade payables, other payables and accruals are classified as current liabilities if payment is due within one year or less (or in the normal operating cycle of the business if longer). If not, they are presented as non-current liabilities.

Trade payables, other payables and accruals are recognised initially at fair value and subsequently measured at amortised cost using the effective interest method.

2.17 Borrowings

Borrowings are recognised initially at fair value, net of transaction costs incurred. Borrowings are subsequently carried at amortised cost; any difference between the proceeds (net of transaction costs) and the redemption value is recognised in the consolidated income statement over the period of the borrowings using the effective interest method.

Borrowings are classified as current liabilities unless the Group has an unconditional right to defer settlement of the liability for at least 12 months after the end of the reporting period.

2.18 Borrowing costs

General and specific borrowing costs directly attributable to the acquisition, construction or production of qualifying assets, which are assets that necessarily take a substantial period of time to get ready for their intended use or sale, are added to the cost of those assets, until such time as the assets are substantially ready for their intended use or sale.

2 SUMMARY OF SIGNIFICANT ACCOUNTING POLICIES (CONTINUED)

2.18 Borrowing costs (continued)

Investment income earned on the temporary investment of specific borrowings pending their expenditure on qualifying assets is deducted from the borrowing costs eligible for capitalisation.

All other borrowing costs are recognised in the consolidated income statement in the period in which they are incurred.

2.19 Current and deferred income tax

The tax expense for the period comprises current and deferred tax. Tax is recognised in the consolidated income statement, except to the extent that it relates to items recognised in other comprehensive income or directly in equity. In this case the tax is also recognised in other comprehensive income or directly in equity, respectively.

(a) Current income tax

The current income tax charge is calculated on the basis of the tax laws enacted or substantively enacted at the end of reporting period in the countries where the Group operates and generates taxable income. Management periodically evaluates positions taken in tax returns with respect to situations in which applicable tax regulation is subject to interpretation. It establishes provisions where appropriate on the basis of amounts expected to be paid to the tax authorities.

(b) Deferred income tax

Inside basis differences

Deferred income tax is recognised, using the liability method, on temporary differences arising between the tax bases of assets and liabilities and their carrying amounts in the consolidated financial statements. However, deferred tax liabilities are not recognised if they arise from the initial recognition of goodwill, the deferred income tax is not accounted for if it arises from initial recognition of an asset or liability in a transaction other than a business combination that at the time of the transaction affects neither accounting nor taxable profit or loss. Deferred income tax is determined using tax rates (and laws) that have been enacted or substantively enacted by the end of reporting period and are expected to apply when the related deferred income tax asset is realised or the deferred income tax liability is settled.

Deferred income tax assets are recognised only to the extent that it is probable that future taxable profit will be available against which the temporary differences can be utilised.

Outside basis differences

Deferred income tax is provided on temporary differences arising on investments in subsidiaries and an associate, except for deferred tax liability where the timing of the reversal of the temporary difference is controlled by the Group and it is probable that the temporary difference will not reverse in the foreseeable future.

2 SUMMARY OF SIGNIFICANT ACCOUNTING POLICIES (CONTINUED)

2.19 Current and deferred income tax (continued)

(c) Offsetting

Deferred income tax assets and liabilities are offset when there is legally enforceable rights to offset current income tax assets against current income tax liabilities and when the deferred income tax assets and liabilities relate to income taxes levied by the same taxation authority on either the taxable entity or different taxable entities where there is an intention to settle the balance on a net basis.

2.20 Employee benefits

(a) Pension obligations

The Group participates in various defined contribution retirement benefit plans which are available to all relevant employees. These plans are generally funded through payments to schemes established by government or trustee-administered funds. A defined contribution plan is a pension plan under which the Group pays contributions on a mandatory, contractual or voluntary basis into a separate entity. The Group has no legal or constructive obligations to pay further contributions if the fund does not hold sufficient assets to pay all employees the benefit relating to employee service in the current and prior periods.

All contributions to pension plans are fully and immediately vested and the Group had no unvested benefits available to reduce its future contributions.

(b) Bonus plan

The expected cost of bonus payments is recognised as a liability when the Group has a present legal or constructive obligation as a result of services rendered by employees and a reliable estimate of the obligation can be made. Liabilities of bonus plan are expected to be settled within twelve months and are measured at the amounts expected to be paid when they are settled.

(c) Employee leave entitlements

Employee entitlements to annual leave are recognised when they accrue to employees. A provision is made for the estimated liability for annual leave as a result of services rendered by employees up to the end of reporting period.

Employee entitlements to sick leave and maternity leave are not recognised until the time of leave.

2 SUMMARY OF SIGNIFICANT ACCOUNTING POLICIES (CONTINUED)

2.21 Provisions

Provisions are recognised when: the Group has a present legal or constructive obligation as a result of past events; it is probable that an outflow of resources will be required to settle the obligation; and the amount has been reliably estimated. Provisions are not recognised for future operating losses.

Where there are a number of similar obligations, the likelihood that an outflow will be required in settlement is determined by considering the class of obligations as a whole. A provision is recognised even if the likelihood of an outflow with respect to any one item included in the same class of obligations may be small.

Provisions are measured at the present value of the expenditures expected to be required to settle the obligation using a pre-tax rate that reflects current market assessments of the time value of money and the risks specific to the obligation. The increase in the provision due to passage of time is recognised as interest expense within "finance costs" in the consolidated income statement.

2.22 Share-based payments

The Group operates an equity-settled, share-based compensation plan, under which the entity receives services from employees as consideration for equity instruments (options) of the Group. The fair value of the employee services received in exchange for the grant of the options is recognised as an expense. The total amount to be expensed is determined by reference to the fair value of the options granted:

- including any market performance conditions (for example, an entity's share price);
- excluding the impact of any service and non-market performance vesting conditions (for example, profitability, sales growth targets and remaining an employee of the entity over a specified time period); and
- including the impact of any non-vesting conditions (for example, the requirement for employees to save).

Non-market performance and service conditions are included in assumptions about the number of options that are expected to vest. The total expense is recognised over the vesting period, which is the period over which all of the specified vesting conditions are to be satisfied.

In addition, in some circumstances employees may provide services in advance of the grant date and therefore the grant date fair value is estimated for the purposes of recognising the expense during the period between service commencement period and grant date.

At the end of each reporting period, the Group revises its estimates of the number of options that are expected to vest based on the non-marketing performance and service conditions. It recognises the impact of the revision to original estimates, if any, in the consolidated income statement, with a corresponding adjustment to equity.

When the options are exercised, the Company issues new shares. The proceeds received net of any directly attributable transaction costs are credited to share capital (nominal value) and share premium.

2 SUMMARY OF SIGNIFICANT ACCOUNTING POLICIES (CONTINUED)

2.23 Derivative financial instruments

Derivatives are initially recognised at fair value on the date a derivative contract is entered into and are subsequently remeasured at their fair values.

Derivative financial instruments that do not qualify for hedge accounting are accounted for at fair value through profit or loss. Changes in the fair value of these derivative instruments that do not qualify for hedge accounting are recognised immediately in the consolidated income statement.

2.24 Operating leases

Leases in which a significant portion of the risks and rewards of ownership are retained by the lessor are classified as operating leases. Payments made under operating leases (net of any incentives received from the lessor) are charged to the consolidated income statement on a straight-line basis over the lease periods.

2.25 Revenue recognition

Revenue is measured at the fair value of the consideration received or receivable, and represents amounts receivable for goods supplied, stated net of discounts returns and value added taxes. The Group recognises revenue when the amount of revenue can be reliably measured; when it is probable that future economic benefits will flow to the entity; and when specific criteria have been met for each of the Group's activities, as described below. The Group bases its estimates of return on historical results, taking into consideration the type of customer, the type of transaction and the specifics of each arrangement.

(a) Sales of goods

Sale of goods are recognised when a group entity has delivered products to the customer, the customer has accepted the products, and there is no unfulfilled obligation that could affect the customer's acceptance of the products and collectivity of the related receivables is reasonably assured.

(b) Interest income

Interest income is recognised using the effective interest method.

(c) Rental income

Rental income under operating leases is recognised on a straight-line basis over the term of the lease.

2.26 Financial guarantee

Financial guarantee contracts are contracts that require the issuer to make specified payments to reimburse the holder for a loss it incurs because a specified debtor fails to make payments when due, in accordance with the terms of a debt instrument. Such financial guarantees are given to banks, financial institutions and other bodies on behalf of subsidiaries to secure loans, overdrafts and other banking facilities.

2 SUMMARY OF SIGNIFICANT ACCOUNTING POLICIES (CONTINUED)

2.26 Financial guarantee (continued)

Financial guarantees are initially recognised in the financial statements at fair value on the date the guarantee was given. The fair value of a financial guarantee at the time of signature is zero because all guarantees are agreed on arm's length terms, and the value of the premium agreed corresponds to the value of the guarantee obligation. No receivable for the future premiums is recognised. Subsequent to initial recognition, the Company's liabilities under such guarantees are measured at the higher of the initial amount, less amortisation of fees recognised in accordance with HKAS 18, and the best estimate of the amount required to settle the guarantee. These estimates are determined based on experience of similar transactions and history of past losses, supplemented by management's judgement. The fee income earned is recognised on a straight-line basis over the life of the guarantee. Any increase in the liability relating to guarantees is reported in the consolidated income statement.

2.27 Dividend distribution

Dividend distribution to the Company's shareholders is recognised as a liability in the Group's and the Company's financial statements in the period in which the dividends are approved by the Company's shareholders or directors, where appropriate.

3 FINANCIAL RISK MANAGEMENT

3.1 Financial risk factors

The Group's activities expose it to a variety of financial risks: foreign exchange risk, credit risk, liquidity risk, and cash flow and fair value interest-rate risks. The Group's overall risk management programme focuses on the unpredictability of financial markets and seeks to minimise potential adverse effects on the Group's financial performance.

Management regularly monitors the financial risks of the Group. The use of derivative financial instruments to hedge certain risk exposures is governed by the Group's policies approved by the Board of Directors of the Company. The Group would occasionally enter into certain forward foreign exchange contracts to manage its exchange risks. The Group does not use derivative financial instruments for speculative purposes.

(a) Foreign exchange risk

The Group mainly operates in Hong Kong and Mainland China with most of the transactions settled in United States dollar ("US\$"), HK\$, and Chinese Renminbi ("RMB"). Foreign exchange risk arises when future commercial transactions or recognised assets or liabilities are denominated in a currency that is not the entity's functional currency. The Group is exposed to foreign exchange risk from various currency exposures, primarily with respect to the US\$.

3 FINANCIAL RISK MANAGEMENT (CONTINUED)

3.1 Financial risk factors (continued)

(a) Foreign exchange risk (continued)

The Group enters into forward foreign exchange contracts to manage its foreign exchange risks, where appropriate.

The following table details the Group's exposure at the end of the reporting period to currency risk arising from recognised assets or liabilities denominated in a currency other than the functional currency of the entity to which they relate.

	Group			
	US	\$\$	HI	K\$
	2014	2013	2014	2013
	HK\$'000	HK\$'000	HK\$'000	HK\$'000
Trade and other receivables	166,185	133,838	10,549	14,386
Bank deposits	11,531	11,514	-	_
Cash and cash equivalents	14,847	33,671	1,115	806
Trade and other payables	(110,006)	(97,619)	(13,286)	(11,742)
Interest-bearing borrowings	(310,695)	(333,884)	(38,833)	(23,980)
Overall net exposure	(228,138)	(252,480)	(40,455)	(20,530)

As the HK\$ is pegged to the US\$, management considers that the Group's foreign exchange exposures from the US\$ with respect to the HK\$ is relatively insignificant. At 31 July 2014, if the RMB had weakened/strengthened by 5% against the US\$, with all other variables held constant, post-tax loss for the year would have been approximately HK\$5,527,000 higher/lower (2013: HK\$7,343,000 higher/ lower), mainly as a result of foreign exchange losses/gains on translation of financial assets and liabilities denominated in currencies other than the functional currency of the respective group entities.

3 FINANCIAL RISK MANAGEMENT (CONTINUED)

3.1 Financial risk factors (continued)

(b) Credit risk

The carrying amounts of cash at banks, bank deposits, trade receivables, deposits and other receivables included in the consolidated statement of financial position represent the Group's maximum exposure to credit risk in relation to its financial assets. As at the end of the reporting period, 25% (2013: 19%) and 55% (2013: 51%) of the trade receivables are due from the Group's largest customer and the five largest customers respectively.

To manage its credit risk, the Group has policies in place to ensure that products are sold to customers with an appropriate credit history and the Group performs periodic credit evaluations of its customers. Normally the Group does not require collaterals from trade debtors.

Management makes periodic collective assessment as well as individual assessment on the recoverability of trade and other receivables based on historical payment records, the length of the overdue period, the financial strength of the trade and other debtors, and whether there are any disputes with the relevant debtors. The Group's historical experience in collection of trade and other receivables falls within the recorded allowances and directors are of the opinion that adequate provision for uncollectible receivables has been made in these financial statements.

The majority of the Group's cash at banks are deposited in major financial institutions located in Hong Kong and Mainland China, which management believes are of high credit quality. Management does not expect any losses arising from non-performance by these counterparties.

(c) Liquidity risk

Prudent liquidity management implies maintaining sufficient cash and cash equivalents and the availability of funding through an adequate amount of committed credit facilities, and funds generated from operating activities.

The Group's primary cash requirements have been for additions to and upgrades on property, plant and equipment, settlement of borrowings, payment for trade and other payables and payment for operating expenses. The Group mainly finances its working capital requirements through a combination of internal resources and bank borrowings, as necessary.

The Group's policy is to regularly monitor current and expected liquidity requirements to ensure it maintains sufficient cash and cash equivalents and adequate amount of committed credit facilities to meet its liquidity requirements in the short and long term.

3 FINANCIAL RISK MANAGEMENT (CONTINUED)

3.1 Financial risk factors (continued)

(c) Liquidity risk (continued)

The table below analyses the Group's financial liabilities into relevant maturity groupings based on the remaining period at the reporting date to the contractual maturity date. The amounts disclosed in the table are the contractual undiscounted cash flows, including interest payments computed using contractual rates, based on the earliest date on which the Group can be required to pay.

	Within 6 months HK\$'000	Between 6 months and 1 year HK\$'000	Between 1 and 2 years HK\$'000	Between 2 and 5 years HK\$'000	Total HK\$'000
Group At 31 July 2014					
Borrowings	176,779	88,760	198,197	-	463,736
Trade and other payables	325,772	-	-	-	325,772
Amounts due to related parties	1,443	-	-	-	1,443
At 31 July 2013					
Borrowings	180,667	44,542	37,885	198,327	461,421
Trade and other payables	311,904	_	_	_	311,904
Amounts due to related parties	4,450	-	-	-	4,450

As at 31 July 2014, certain derivative financial instruments of the Group in respect of foreign currencies are settled on a gross basis and would result in cash inflow of HK\$159,825,000 (2013: HK\$293,671,000) and cash outflow of HK\$159,900,000 (2013: HK\$285,419,000) within 1 year after the reporting date. As the derivative financial instruments will all mature within 12 months, the impact of discounting is not significant.

The directors of the Company have also reviewed the Group's cash flow projections, which cover a period of 12 months from 31 July 2014, and have been prepared taking into account the Group's improved operating results and the good track records or relationships with the banks which will enhance the Group's ability to renew the current bank loans upon expiry or to secure other adequate banking facilities. The directors believe that current bank loans could be renewed upon expiry.

As at 31 July 2014 and 2013, all of the Company's financial liabilities are due for settlement contractually within 12 months.

(d) Cash flow and fair value interest-rate risk

The Group's income and operating cash flows are substantially independent of changes in market interest rates. The Group has no significant interest-bearing assets except for the cash and cash equivalents and bank deposits, details of which are disclosed in notes 21 and 22. The Group's exposure to changes in interest rates is mainly attributable to its bank borrowings, details of which are disclosed in note 25. Borrowings carried at floating rates expose the Group to cash flow interest rate risk while those carried at fixed rates expose the Group to fair value interest-rate risk. The Group has not used any interest rate swaps to hedge its exposure to interest rate risk.

As at 31 July 2014, if the interest rates on borrowings had been 50 basis points higher/lower, with all other variables held constant, post-tax loss for the year would have been HK\$1,633,000 higher/lower (2013: HK\$1,870,000), mainly as a result of higher/lower interest expense on floating rate borrowings.

3 FINANCIAL RISK MANAGEMENT (CONTINUED)

3.2 Fair value estimation

As at 31 July 2014 and 2013, all the resulting fair value estimates on the derivative financial instruments are included in level 2 according to the fair value measurement hierarchy under HKFRS 7.

The different levels of fair value measurements are defined as follows:

- Quoted prices (unadjusted) in active markets for identical assets or liabilities (level 1).
- Inputs other than quoted prices included within level 1 that are observable for the asset or liability, either directly (that is, as prices) or indirectly (that is, derived from prices) (level 2).
- Inputs for the asset or liability that are not based on observable market data (that is, unobservable inputs) (level 3).

The fair value of financial instruments traded in active markets is based on quoted market prices at the reporting date. A market is regarded as active if quoted prices are readily and regularly available from an exchange, dealer, broker, industry group, pricing service, or regulatory agency, and those prices represent actual and regularly occurring market transactions on an arm's length basis. The quoted market price used for financial assets held by the Group is the current bid price. These instruments are included in level 1.

The fair value of financial instruments that are not traded in an active market (for example, over-the-counter derivatives) is determined by using valuation techniques. These valuation techniques maximise the use of observable market data where it is available and rely as little as possible on entity-specific estimates. If all significant inputs required to estimate the fair value of an instrument are observable, the instrument is included in level 2.

If one or more of the significant inputs is not based on observable market data, the instrument is included in level 3.

The fair value of derivative financial instruments comprising forward foreign exchange contracts is determined using forward exchange rates at the reporting date, with the resulting value discounted back to present value. There was no change in valuation techniques during the year.

As at 31 July 2014 and 2013, all the resulting fair value estimates on the derivative financial instruments were included in level 2.

The carrying amounts of the Group's other current financial assets, including cash and cash equivalents, bank deposits, and trade and other receivables, and the Group's current financial liabilities including trade and other payables, and borrowings, approximate their fair values due to their short maturities.

There was no transfer of financial assets and liabilities in the fair value hierarchy classifications for the years ended 31 July 2014 and 2013.

3 FINANCIAL RISK MANAGEMENT (CONTINUED)

3.3 Capital risk management

The Group's objectives when managing capital are to safeguard the Group's ability to continue as a going concern in order to provide returns for shareholders and benefits for other stakeholders and to maintain an optimal capital structure to reduce the cost of capital.

The Group manages the capital structure and makes adjustments to it in light of changes in economic conditions. In order to maintain or adjust the capital structure, the Group may adjust the amount of dividend payments to shareholders, return capital to shareholders, issue new shares or obtain new bank borrowings.

The Group also monitors capital on the basis of the gearing ratio. This ratio is calculated as net debt divided by total capital. Net debt is calculated as total borrowings (including current and non-current borrowings as shown in the consolidated statement of financial position) less cash and cash equivalents. Total capital is calculated as "equity", as shown in the consolidated statement of financial position, plus net debt.

The table below analyses the Group's capital structure as at 31 July 2014 and 2013:

	2014 HK\$'000	2013 HK\$'000
Total borrowings (note 25) Less: Cash and cash equivalents, and bank deposits	449,954	440,049
(notes 21 and 22)	(114,563)	(103,849)
Net debt Total equity	335,391 408,991	336,200 416,896
Total capital	744,382	753,096
Gearing ratio	45%	45%

4 CRITICAL ACCOUNTING ESTIMATES AND ASSUMPTIONS

Estimates are continually evaluated and are based on historical experience and other factors, including expectations of future events that are believed to be reasonable under the circumstances.

The Group makes estimates and assumptions concerning the future. The resulting accounting estimates will, by definition, seldom equal the related actual results. The estimates and assumptions that have a significant risk of causing a material adjustment to the carrying amounts of assets and liabilities within the next financial year are described below.

4 CRITICAL ACCOUNTING ESTIMATES AND ASSUMPTIONS (CONTINUED)

(a) Estimated impairment of non-financial assets

Non-financial assets including property, plant and equipment, interest in an associate, and land use rights are reviewed for impairment whenever events or changes in circumstances indicate that the related carrying amounts may not be recoverable. Determining whether impairment has occurred typically requires various estimates and assumptions, including determining which cash flows are directly related to the potentially impaired asset, the useful life over which cash flows will occur, their amounts, and the asset's residual value, if any. In turn, measurement of an impairment loss requires a determination of recoverable amount, which is based on the best information available. The Group derives the required cash flow estimates from historical experience and internal business plans. To determine recoverable amount, the Group uses cash flow estimates discounted at an appropriate discount rate, quoted market prices when available and independent appraisals, as appropriate.

(b) Net realisable value of inventories

Net realisable value of inventories is the estimated selling price in the ordinary course of business, less estimated costs of completion and selling expenses. These estimates are based on the current market condition and the historical experience of manufacturing and selling products of similar nature. It could change significantly as a result of changes in customer taste and competitor actions in response to severe industry cycle. Management reassesses these estimates at the end of each reporting period.

(c) Estimation of provision for impairment of receivables

The Group makes provision for impairment of receivables based on an assessment of the collectability of receivables. Provisions for impairment are applied to receivables where events or changes in circumstances indicate that the balances may not be collectible. The identification of doubtful debts requires the use of judgement and estimates. Where the expectation is different from the original estimate, such difference will impact the carrying amounts of receivables and doubtful debt expense in the period in which such estimate is changed.

(d) Income taxes

The Group is subject to income taxes in numerous jurisdictions. Significant judgement is required in determining the worldwide provision for income taxes. There are many transactions and calculations for which the ultimate tax determination is uncertain. The Group recognises liabilities for anticipated tax audit issues based on estimates of whether additional taxes will be due. Where the final tax outcome of these matters is different from the amounts that were initially recorded, such differences would impact the current and deferred income tax assets and liabilities in the period in which such determination is made.

5 SEGMENT INFORMATION

The chief operating decision-maker has been identified as the executive directors of the Company. The executive directors review the Group's internal reporting in order to assess performance and allocate resources. Management has determined the operating segments based on these reports.

The executive directors assess the performance of the single operating segment based on a measure of profit before share of results of an associate, finance income, finance costs and income tax expense. The executive directors assess the performance of the following three reportable segments and regard these being the reportable segments. No operating segments have been aggregated to form the following reportable segments.

Plastic injection and moulding	:	manufacturing and sale of plastic moulded products and parts
Assembling of electronic products	:	assembling and sale of electronic products, including processing fees generated from assembling of electronic products
Mould design and fabrication	:	manufacturing and sale of plastic injection moulds

Revenue for the year consists of the following:

	2014 HK\$'000	2013 HK\$'000
Turnover		
Plastic injection and moulding	782,249	729,805
Assembling of electronic products	502,192	430,904
Mould design and fabrication	86,230	59,923
	1,370,671	1,220,632

The Group's customer base is diversified but includes three individual customers with whom transactions have exceeded 10% of the Group's aggregate revenue for the year ended 31 July 2014 (2013: Three). These customers individually contributed 12%, 15% and 16% of the Group's revenue (2013: 11%, 16% and 17%).

(i) Segment results, assets and liabilities

For the purposes of assessing segment performance and allocating resources between segments, the Group's executive directors monitor the results, assets and liabilities attributable to each reportable segment on the following bases:

Segment assets include all tangible and current assets other than interest in an associate, deferred income tax assets and other corporate assets. Segment liabilities include trade payables, accruals and bills payable attributable to the individual segments.

5 SEGMENT INFORMATION (CONTINUED)

(i) Segment results, assets and liabilities (continued)

Revenue and expenses are allocated to the reportable segments with reference to sales generated by those segments and the expenses incurred by those segments or which otherwise arise from the depreciation or amortisation of assets attributable to those segments. The measure used for reporting segment profit is "segment result". To arrive at "segment result", the Group's earnings are further adjusted for items not specifically attributed to individual segments, such as head office or corporate administration costs.

In addition to receiving segment information concerning "segment result", management is provided with segment information concerning revenue (including inter-segment sales), depreciation, amortisation and impairment losses and additions to non-current segment assets used by the segments in their operations.

Information regarding the Group's reportable segments as provided to the Group's executive directors for the purposes of resource allocation and assessment of segment performance for the years ended 31 July 2014 and 2013 is set out below.

		Plastic injection and moulding		bling of products	Mould design and fabrication		Consolidated	
	2014 HK\$'000	2013 HK\$'000	2014 HK\$'000	2013 2013 HK\$'000	2014 HK\$'000	2013 HK\$'000	2014 HK\$'000	2013 HK\$'000
Revenue from external customers	782,249	729,805	502,192	430,904	86,230	59,923	1,370,671	1,220,632
Reportable segment result	41,439	16,494	33,414	20,950	9,627	5,336	84,480	42,780
Other segment information								
Year ended 31 July								
Depreciation and amortisation for the year	42,542	49,079	11,453	15,659	9,623	11,011	63,618	75,749
(Write-back of provision)/provision for								
impairment of receivables	(943)	930	-	-	-	-	(943)	930
Provision/ (write-back of provision) for								
impairment of inventories	977	(441)	-	-	-	-	977	(441)
Addition to non-current segment assets								
during the year	14,003	8,928	5,691	2,303	143	172	19,837	11,403
As at 31 July								
Reportable segment assets	738,981	757,230	224,739	163,856	95,403	105,931	1,059,123	1,027,017
Reportable segment liabilities	178,884	189,794	106,708	77,076	13,584	17,819	299,176	284,689

5 SEGMENT INFORMATION (CONTINUED)

(ii) Reconciliations of reportable segment revenue, profit or loss, assets and liabilities

	2014 HK\$'000	2013 HK\$'000
Revenue	4 070 074	1 000 000
Reportable segment revenue	1,370,671	1,220,632
Consolidated turnover	1,370,671	1,220,632
	2014	2013
	HK\$'000	HK\$'000
Profit or loss		
Reportable segment profit	84,480	42,780
Changes in fair value of forward foreign exchange contracts	(295)	5,826
Net gain on forward foreign exchange contracts	669	14,424
Finance income	727	1,112
Finance costs	(22,138)	(23,083)
Unallocated depreciation and amortisation	(5,131)	(7,723)
Unallocated head office and corporate expenses	(72,282)	(58,324)
Share of loss of an associate	(1,646)	(3,520)
Consolidated loss before income tax	(15,616)	(28,508)
Assets		
Reportable segment assets	1,059,123	1,027,017
Interest in an associate	20,124	21,770
Deferred income tax assets	3,077	2,846
Unallocated head office and corporate assets	155,425	155,046
Consolidated total assets	1,237,749	1,206,679
Liabilities		
Reportable segment liabilities	299,176	284,689
Deferred income tax liabilities	2,298	2,393
Unallocated head office and corporate liabilities	527,284	502,701
Consolidated total liabilities	828,758	789,783

5 SEGMENT INFORMATION (CONTINUED)

Segment reporting

The Group's business is operated in six (2013: six) major economic environments.

Revenue from external customers is analysed as follows:

	2014 HK\$'000	2013 HK\$'000
Mainland China	747,712	634,655
United States of America	258,238	254,733
Europe	241,014	214,210
Hong Kong	44,725	62,401
South East Asia	41,029	9,220
Northern Asia	37,953	45,413
	1,370,671	1,220,632

Analysis of the Group's carrying amounts of segment non-current assets has not been presented as over 90% of the non-current assets are located in the People's Republic of China ("PRC").

6 OTHER INCOME AND OTHER (LOSSES)/GAINS - NET

	2014 HK\$'000	2013 HK\$'000
Other income		
Rental income	263	898
Sales of scrap materials	2,902	414
Sundry income (Note)	1,581	_
	4,746	1,312
Other (losses)/gains – net		
Net foreign exchange (loss)/gain	(1,376)	1,635
Changes in fair value of forward foreign exchange contracts	(295)	5,826
Net gain on forward foreign exchange contracts	669	14,424
Net loss on disposal of property, plant and equipment	(3,765)	(195)
	(4,767)	21,690

Note: Majority of the amount represents proceeds from sale of certain technical knowhow to a customer during the year.

7 OPERATING PROFIT/(LOSS)

The Group's operating profit/(loss) is arrived at after charging/(crediting) the following:

	2014 HK\$'000	2013 HK\$'000
Amortisation of land use rights (note 15)	638	632
Auditors' remuneration	1,827	1,710
Cost of inventories	1,201,844	1,113,584
Depreciation (note 15)	68,111	82,840
Operating lease charges in respect of land and buildings		
 – factory and hostel rentals 	10,989	11,082
Provision/(write-back of provision) for impairment of		
– trade receivables (note 20)	47	(94)
- other receivables	(990)	1,024
– inventories (note 19)	977	(441)
Staff costs (note 10)	257,085	224,195

Cost of inventories amounting to HK\$231,457,000 (2013: HK\$226,502,000) is related to staff costs, depreciation, and operating lease charges, which are also included in the respective total amounts disclosed separately above for each type of expense.

8 FINANCE COSTS – NET

	2014 HK\$'000	2013 HK\$'000
Finance income		
Bank interest income	(727)	(1,112)
Finance costs		
Interest on bank borrowings	18,778	19,750
Less: borrowing costs capitalised as construction in progress (Note)	-	(39)
	18,778	19,711
Other finance charges	3,360	3,372
	22,138	23,083
Finance costs – net	21,411	21,971

Note: No borrowing costs have been capitalised during the year ended 31 July 2014. During the year ended 31 July 2013, the borrowing costs had been capitalised at a rate of 4.2% per annum for construction in progress.

9 INCOME TAX EXPENSE

	2014 HK\$'000	2013 HK\$'000
Current income tax		
Provision for the year	10,439	10,506
Under-provision in respect of prior years	-	1,867
	10,439	12,373
Deferred income tax		
Origination and reversal of temporary differences (note 27)	(326)	(2,684)
	10,113	9,689

No provision has been made for Hong Kong profits tax as the Group did not earn income subject to Hong Kong profits tax during the years ended 31 July 2014 and 2013.

Pursuant to the Corporate Income Tax ("CIT") Law of the People's Republic of China effective from 1 January 2008 onwards, the Group's PRC subsidiaries are subject to a standard PRC income tax rate of 25%, except for those granted with preferential tax rates prior to 1 January 2008 whose applicable tax rates would gradually increase to 25% towards the end of 2012, and a subsidiary which has been granted with a preferential rate of 15% from 1 January 2012 to 31 December 2014 whose applicable tax rates will resume as 25% thereafter.

The preferential tax rates applicable to the Group's PRC subsidiaries for the years ended 31 July 2014 and 2013 are as follows:

Name of subsidiary	Period	Income tax rate
Qingdao GS Electronics Plastic	From 1 January 2012 to 31 December 2014	15.0%
Co., Ltd.	From 1 January 2015 onwards	25.0%
Qingdao GP Electronic Plastics	From 1 January 2012 to 31 December 2012	12.5%
Co., Ltd.	From 1 January 2013 onwards	25.0%

Pursuant to the relevant corporate income tax rules and regulations, withholding tax is imposed on dividends declared in respect of profits earned by the Company's PRC subsidiaries from 1 January 2008 onwards.

The Group is not subject to any income tax in the Cayman Islands and the British Virgin Islands.

9 INCOME TAX EXPENSE (CONTINUED)

10

The tax charge on the Group's loss before income tax differs from the theoretical amount that would arise using the weighted average tax rate applicable to results of the consolidated companies as follows:

	2014 HK\$'000	2013 HK\$'000
Loss before income tax	(15,616)	(28,508)
Tax calculated at the applicable domestic tax rate of respective companies	(438)	(2,182)
Tax effect of non-deductible expenses	2,494	814
Tax effect of tax losses not recognised	8,620	12,531
Tax effect on withholding tax of retained profits in the PRC subsidiaries	(95)	164
Utilisation of previously unrecognized tax losses	(468)	_
Recognition of previously unrecognised temporary differences	-	(3,210)
Under-provision in prior years	-	1,867
Tax effect of tax relief granted	-	(295)
	10,113	9,689
STAFF COSTS		
	2014	2013
	HK\$'000	HK\$'000
Salaries, wages and allowances	235,035	209,533
Contribution to retirement benefit schemes	15,725	14,662
Equity settled share-based payment expenses (note 26)	6,325	-
	257,085	224,195

Staff costs include directors' remuneration totalling HK\$13,447,000 (2013: HK\$10,798,000) (note 11).

Subsidiaries of the Company operating in the PRC participate in a government pension scheme whereby the subsidiaries are required to pay annual contributions at rates from 10% to 32% of the standard wages of employees as determined by the relevant authorities in the PRC. Under the scheme, retirement benefits of existing and former employees are payable by the relevant authorities and the Group has no further obligations beyond the annual contributions.

Contributions to the Mandatory Provident Fund ("MPF") are required under the Hong Kong Mandatory Provident Fund Schemes Ordinance. The Group and its employees in Hong Kong make monthly mandatory contributions to the MPF Scheme at 5% of the employees' relevant income as defined under the Mandatory Provident Fund Schemes Ordinance. With effect from 1 June 2014, the maximum amount of monthly relevant income for MPF mandatory contributions increased from HK\$25,000 to HK\$30,000.

The Group did not operate nor participate in any other scheme for retirement benefits provided to the Group's employees during the year.

11 DIRECTORS' REMUNERATION

The remuneration of directors for the year ended 31 July 2014 is set out below:

				Share-	Retirement	
			Discretionary	based	scheme	
	Fees	Salaries	bonuses	payments	contribution	Total
			(note (i))	(note (ii))		
	HK\$'000	HK\$'000	HK\$'000	HK\$'000	HK\$'000	HK\$'000
Executive directors						
Beh Kim Ling	_	5,460	_	552	_	6,012
Gan Sem Yam	-	2,058	-	552	-	2,610
Gan Chu Cheng	-	1,470	-	552	-	2,022
Zhang Pei Yu	-	927	38	552	-	1,517
	-	9,915	38	2,208	-	12,161
Non-executive director						
Gan Tiong Sia	180	-	-	259	-	439
Independent non-executive directors						
Diong Tai Pew	240	-	-	69	-	309
Lee Soo Gee	200	-	-	69	-	269
Tang Sim Cheow	200	-	-	69	-	269
	640	-	-	207	-	847
	820	9,915	38	2,674	-	13,447

11 DIRECTORS' REMUNERATION (CONTINUED)

The remuneration of directors for the year ended 31 July 2013 is set out below:

			Discretionary	Share- based	Retirement scheme	
	Fees	Salaries	bonuses (note (i))	payments (note (ii))	contribution	Total
	HK\$'000	HK\$'000	HK\$'000	HK\$'000	HK\$'000	HK\$'000
Executive directors						
Beh Kim Ling	_	5,460	_	_	_	5,460
Gan Sem Yam	-	2,058	-	-	-	2,058
Gan Chu Cheng	-	1,470	-	-	-	1,470
Zhang Pei Yu	-	915	75	-	-	990
	-	9,903	75	_	-	9,978
Non-executive director						
Gan Tiong Sia	180	_	_	-	-	180
Independent non-executive directors						
Diong Tai Pew	240	_	_	_	-	240
Lee Soo Gee	200	-	-	-	-	200
Tang Sim Cheow	200	-	-	-	-	200
	640	-	-	_	-	640
	820	9,903	75	_	-	10,798

Notes:

 Each of the executive directors is entitled, on completion of every twelve months of service, to a management bonus in respect of each financial year of the Company in an amount to be determined by the board of directors which is subject to a cap.

(ii) These represent the estimated value of share options granted to the directors under the Company's share option scheme (note 26). The value of these share options was measured according to the Group's accounting policies for share-based payment transactions as set out in note 2.22.

12 INDIVIDUALS WITH HIGHEST EMOLUMENTS

Of the five individuals with the highest emoluments, three (2013: three) are directors whose emoluments are disclosed in note 11. The aggregate emoluments in respect of the remaining two (2013: two) individuals are as follows:

	2014 HK\$'000	2013 HK\$'000
Salaries and other emoluments	4,046	3,940
Discretionary bonuses	357	240
Share-based payments	414	-
	4,817	4,180

The emoluments of the two (2013: two) individuals with the highest emoluments are within the following bands:

	Number of in	Number of individuals		
	2014	2013		
HK\$1,500,001 – HK\$2,000,000	1	1		
HK\$2,500,001 – HK\$3,000,000	-	1		
HK\$3,000,001 – HK\$3,500,000	1	-		

There were no amounts paid during the year ended 31 July 2014 (2013: Nil) to the directors or any of the five highest paid individuals as inducement to join or upon joining the Company or the Group or as compensation for loss of office.

13 RESULT ATTRIBUTABLE TO EQUITY HOLDERS OF THE COMPANY

The consolidated result attributable to equity holders of the Company includes a loss of HK\$18,787,000 (2013: HK\$83,071,000) which has been dealt with in the financial statements of the Company. Such amount excludes the income recognised in respect of financial guarantees provided by the Company to its subsidiaries of HK\$5,725,000 (2013: HK\$18,130,000).

14 LOSS PER SHARE

(a) Basic

The calculation of basic loss per share is based on the loss attributable to equity holders of the Company of HK\$25,729,000 (2013: HK\$38,197,000) and the weighted average number of ordinary shares in issue during the year as follows:

	2014	2013
Loss attributable to equity holders of the Company (HK\$'000)	(25,729)	(38,197)
Weighted average number of ordinary shares in issue ('000)	1,389,082	1,256,781
Basic loss per share (Hong Kong cents)	(1.85)	(3.04)

(b) Diluted

Diluted earnings per share is calculated by adjusting the weighted average number of ordinary shares outstanding to assume conversion of all the Company's outstanding share options and bonus warrants. For the years ended 31 July 2014 and 2013, dilutive earnings per share equal basic earnings per share as the exercise of the outstanding share options and bonus warrants (if any) would be anti-dilutive.

15 PROPERTY, PLANT AND EQUIPMENT, AND LAND USE RIGHTS

Group

				Office equipment,					
		Leasehold	Plant, moulds and	furniture	Motor	Construction		Land use	
	Buildings	improvements	machinery	and fixtures	vehicles	in progress	Sub-total	rights	Total
	HK\$'000	HK\$'000	HK\$'000	HK\$'000	HK\$'000	HK\$'000	HK\$'000	HK\$'000	HK\$'000
Cost									
At 1 August 2012	358,832	17,787	937,399	64,482	26,288	2,023	1,406,811	31,043	1,437,854
Additions	-	1,830	8,532	1,056	625	39	12,082	-	12,082
Disposals	-	(198)	(62,312)	(825)	(1,050)	-	(64,385)	-	(64,385)
Transfer	1,257	-	-	848	-	(2,105)	-	-	-
Exchange adjustments	13,154	658	29,663	2,463	862	43	46,843	1,155	47,998
At 31 July 2013	373,243	20,077	913,282	68,024	26,725	-	1,401,351	32,198	1,433,549
At 1 August 2013	373,243	20,077	913,282	68,024	26,725	-	1,401,351	32,198	1,433,549
Additions	717	554	16,830	1,908	1,113		21,122		21,122
Disposals	-	-	(19,799)	(1,764)	(1,725)		(23,288)		(23,288)
Exchange adjustments	(2,617)	(140)	(5,540)	(488)	(162)	-	(8,947)	(230)	(9,177)
At 31 July 2014	371,343	20,491	904,773	67,680	25,951	-	1,390,238	31,968	1,422,206

15 PROPERTY, PLANT AND EQUIPMENT, AND LAND USE RIGHTS (CONTINUED)

Group (continued)

	Buildings HK\$'000	Leasehold improvements HK\$'000	Plant, moulds and machinery HK\$'000	Office equipment, furniture and fixtures HK\$'000	Motor vehicles HK\$'000	Construction in progress HK\$'000	Sub-total HK\$'000	Land use rights HK\$'000	Total HK\$'000
Accumulated depreciation and amortisation									
At 1 August 2012	71,178	7,975	590,703	44,547	19,978	-	734,381	5,936	740,317
Charge for the year	9,146	1,493	65,202	4,783	2,216	-	82,840	632	83,472
Written back on disposals	-	(163)	(49,834)	(699)	(945)	-	(51,641)	-	(51,641)
Exchange adjustments	2,686	276	17,722	1,686	712	-	23,082	235	23,317
At 31 July 2013	83,010	9,581	623,793	50,317	21,961	-	788,662	6,803	795,465
At 1 August 2013	83,010	9,581	623,793	50,317	21,961	-	788,662	6,803	795,465
Charge for the year	9,177	1,394	52,457	3,145	1,938		68,111	638	68,749
Written back on disposals	-	-	(12,299)	(724)	(1,356)	-	(14,379)	-	(14,379)
Exchange adjustments	(610)	(67)	(3,675)	(359)	(145)	-	(4,856)	(52)	(4,908)
At 31 July 2014	91,577	10,908	660,276	52,379	22,398	-	837,538	7,389	844,927
Net book value									
At 31 July 2014	279,766	9,583	244,497	15,301	3,553	-	552,700	24,579	577,279
At 31 July 2013	290,233	10,496	289,489	17,707	4,764	-	612,689	25,395	638,084

15 PROPERTY, PLANT AND EQUIPMENT AND LAND USE RIGHTS (CONTINUED)

The analysis of the net book value of properties is as follows:

	Gr	Group		
	2014	2013		
	HK\$'000	HK\$'000		
Outside Hong Kong				
– Medium-term leases	304,345	315,628		
Representing:				
Buildings	279,766	290,233		
Land use rights	24,579	25,395		
	304,345	315,628		

At 31 July 2014 and 2013, the Group's land use rights and certain of its property, plant and equipment have been pledged as security for its bank loans (note 25).

Depreciation incurred during the year is attributable to the following:

	2014 HK\$'000	2013 HK\$'000
Cost of sales Distribution costs Administrative expenses	60,285 240 7,586	72,965 592 9,283
	68,111	82,840

For the purposes of impairment reviews, the recoverable amount of property, plant and equipment is determined based on value-in-use calculations of the respective cash generating units. The following cash generating units have been identified by management for impairment reviews:

- Plastic injection and moulding Zhuhai operations
- Plastic injection and moulding Qingdao operations
- Assembling of electronic products operations
- Mould design and fabrication operations

These calculations use cash flow projections based on the annual financial budgets approved by management. Cash flows beyond the annual period are extrapolated according to a constant-growth assumption covering a seven-year period which in aggregate represents the remaining useful lives of the related assets.

15 PROPERTY, PLANT AND EQUIPMENT AND LAND USE RIGHTS (CONTINUED)

The key assumptions used for value-in-use calculations are as follows:

	2014					
i	Plastic injection and moulding – Zhuhai operations	Plastic injection and moulding – Qingdao operations	Assembling of electronic products operations	Mould design and fabrication operations		
Gross margin	16.2 %	7.9%	18.3%	16.8%		
Discount rate (pre-tax)	16.0%	16.0%	16.0%	16.0%		
		201	3			
	Plastic	Plastic				
	injection and	injection and	Assembling	Mould		
	moulding –	moulding –	of electronic	design and		
	Zhuhai	Qingdao	products	fabrication		
	operations	operations	operations	operations		
Gross margin	11.8%	12.9%-13.2%	14.4%-14.6%	10.5%		
Discount rate (pre-tax)	16.0%	16.0%	16.0%	16.0%		

The budgeted gross margin was determined by management based on past performance and its expectation for market development. The annual discount rates are before tax and reflect market assessments of the time value and the specific risks relating to the relevant segment. Management has considered the above assumptions and valuation and has also taken into account the business plan going forward. Except that a decrease in gross margin by exceeding 1%, or a decrease in sales by exceeding 16%, or a increase in pre-tax discount rate by exceeding 5% could result in a shortfall of value-in-use against the carrying amount of machinery and equipment included in the mould design and fabrication operations, management believes that any reasonably foreseeable change in any of the other key assumptions would not cause the carrying amount of machinery and equipment of other cash generating units to exceed the recoverable amount. Judgement is required to determine key assumptions adopted in the cash flow projections and the changes to key assumptions can significantly affect these cash flow projections.

16 GOODWILL

	Group HK\$'000
At 31 July 2014 and 2013	2,172

The recoverable amount of goodwill is assessed by the directors annually and no impairment was considered necessary.

17 SUBSIDIARIES

(a) Investments in subsidiaries

	Com	Company		
	2014	2013		
	HK\$'000	HK\$'000		
Unlisted shares/investments, at cost	385,447	385,447		

Details of the Group's subsidiaries at 31 July 2014 are set out below.

	Place of		Particulars		Proportion o ownership inter				
Name of company	incorporation/ establishment	Place of operation	of issued and paid up capital	Group's effective interest	Held by the Company	Held by subsidiaries	Principal activities		
V.S. International Industry Limited ("VSIIL")	British Virgin Islands ("BVI")	Hong Kong	US\$100	100%	100%	-	Investment holding		
V.S. Investment Holdings Limited	BVI	N/A	HK\$54,000,025	100%	100%	-	Dormant		
V.S. Corporation (Hong Kong) Co. Limited ("VSHK")	Hong Kong	PRC	HK\$75,000,002 (HK\$75,000,000 non- voting deferred shares and HK\$2 ordinary shares (note (iv))	100%	-	100%	Trading of electronic products, parts and components, and investment holding		
V.S. Technology Industry Park (Zhuhai) Co. Ltd (note (i))`	PRC	PRC	US\$36,820,000	100%	-	100%	Manufacturing, assembling and selling of plastic moulded products and electronic products, parts and components		
Haivs Industry (Qingdao) Co Ltd (note (i))	PRC	PRC	RMB32,150,000	100%	-	100%	Dormant		
Qingdao GS Electronics Plastics Co., Ltd (note (i))	PRC	PRC	RMB73,980,000	100%	-	100%	Manufacturing and selling of plastic moulded products and parts		
Qingdao GP Electronic Plastics Co., Ltd. (note (ii))	PRC	PRC	US\$11,000,000	100%	-	100%	Manufacturing and selling of plastic moulded products and parts		
Qingdao GP Precision Mold Co. Ltd (note (i))	PRC	PRC	US\$3,000,000	100%	-	100%	Dormant		
VSA Holding Hong Kong Co., Limited	Hong Kong	PRC	HK\$15,600,000	100%	-	100%	Investment holding		

17 SUBSIDIARIES (CONTINUED)

(a) Investments in subsidiaries (continued)

	Proportion of ownership inter Place of Particulars of Group's						
Name of company	incorporation/ establishment	Place of operation	issued and paid up capital	effective interest	Held by the Company	Held by subsidiaries	Principal activities
VSA Electronics Technology (Zhuhai) Co Ltd. (note (iii))	PRC	PRC	US\$12,000,000	100%	-	100%	Assembling and selling of electronic products, parts and components
V.S. Industry (Zhuhai) Co., Ltd. (note (ii))	PRC	PRC	US\$9,540,000	100%	-	100%	Manufacturing and selling of plastic moulded products and parts
V.S. Holding Vietnam Limited	BVI	Hong Kong	US\$100	100%	100%	-	Investment holding
V.S. Industry Holding Limited	Hong Kong	Hong Kong	HK\$100	100%	100%	-	Investment holding
V.S. Electronics (Zhuhai) Co. Ltd (note (ii))	PRC	PRC	RMB7,250,000	100%	-	100%	Dormant
V.S. Industrial Product Design (Zhuhai) Co. Ltd 珠海市威 士茂工業產品設計有限公 司 (note (v))	PRC	PRC	RMB1,000,000	100%	-	100%	Product design and trading of electronic products, parts and components

Droportion of

Notes:

- (i) These are wholly foreign owned enterprises established in the PRC.
- (ii) These are sino-foreign equity joint venture companies established in the PRC. The registered capital is held by two of the Company's wholly-owned subsidiaries.
- (iii) This is a foreign equity joint venture company established in the PRC. The registered capital is held by three of the Company's subsidiaries.
- (iv) In accordance with the articles of association of VSHK, any shareholder holding the 75,000,000 non-voting deferred shares are not entitled to any dividend or any participation in the profits or assets of VSHK and is also not entitled to vote at any general meeting.
- (v) The English name of the company established in the PRC represents the best effort by the directors in translating its Chinese name as it does not have an official English name.

(b) Amounts due from/to subsidiaries

The amounts are interest-free, unsecured and repayable on demand.

18 INTEREST IN AN ASSOCIATE

	Gro	Group		
	2014	2013		
	HK\$'000	HK\$'000		
At beginning of the year	21,770	25,290		
Share of loss	(1,646)	(3,520)		
At end of the year	20,124	21,770		

The particulars of the Group's associate as at 31 July 2014 and 2013 are as follows:

						ortion of hip interest		
Name of company	Form of business structure	Place of incorporation	Place of operation	Particulars of capital	Group's effective interest	Held by subsidiaries	Measurement method	Principal activity
VS Industry Vietnam Joint Stock Company ("VS Vietnam")	Limited liability company	Vietnam	Vietnam	Legal capital of US\$10,863,000	23.93%	23.93%	Equity method	Manufacturing and selling of plastic moulded products and parts

VS Vietnam is a private company and there is no quoted market price available for its shares.

There are no contingent liabilities relating to the Group's interest in the associate.

Set out below are the summarised financial information for VS Vietnam which is accounted for using the equity method.

Summarised statement of financial position	2014 HK\$'000	2013 HK\$'000
Current assets	182,027	199,956
Non-current assets	216,714	234,933
Current liabilities	(298,258)	(315,900)
Non-current liabilities	(16,389)	(28,014)
Net assets	84,094	90,975

18 INTEREST IN AN ASSOCIATE (CONTINUED)

Summarised statement of comprehensive income	2014 HK\$'000	2013 HK\$'000
Revenue Expenses	470,039 (476,920)	507,309 (522,019)
Total comprehensive loss	(6,881)	(14,710)

Reconciliation of the summarised financial information presented to the carrying amount of its interest in VS Vietnam is as follows:

	2014 HK\$'000	2013 HK\$'000
Opening net assets Total comprehensive loss	90,975 (6,881)	105,685 (14,710)
Closing net assets	84,094	90,975
Effective interest in an associate Interest in an associate	23.93% 20,124	23.93% 21,770
Carrying value	20,124	21,770

19 INVENTORIES

Inventories included in the consolidated statement of financial position comprise:

	2014 HK\$'000	2013 HK\$'000
Raw materials	66,491	60,047
Work-in-progress	49,143	34,605
Finished goods	80,949	49,295
Inventories – gross	196,583	143,947
Provision for impairment	(20,611)	(19,803)
Inventories – net	175,972	124,144

19 INVENTORIES (CONTINUED)

Movements in the Group's provision for impairment of inventories are as follows:

	2014 HK\$'000	2013 HK\$'000
Beginning of the year Provision/(write-back of provision) for the year Exchange differences	19,803 977 (169)	19,535 (441) 709
End of the year	20,611	19,803

20 TRADE AND OTHER RECEIVABLES

Group		Company		
2014	2013	2014	2013	
HK\$'000	HK\$'000	HK\$'000	HK\$'000	
253,272	198,192	-	_	
58,676	66,534	-	-	
311,948	264,726	_	_	
(7,838)	(7,843)	-	-	
304,110	256,883	-	-	
25,673	45,723	2	26	
329,783	302,606	2	26	
(1,019)	(577)	-	_	
328,764	302,029	2	26	
	2014 HK\$'000 253,272 58,676 311,948 (7,838) 304,110 25,673 329,783 (1,019)	2014 2013 HK\$'000 HK\$'000 253,272 198,192 58,676 66,534 311,948 264,726 (7,838) (7,843) 304,110 256,883 25,673 45,723 329,783 302,606 (1,019) (577)	2014 2013 2014 HK\$'000 HK\$'000 HK\$'000 253,272 198,192 - 58,676 66,534 - 311,948 264,726 - (7,838) (7,843) - 304,110 256,883 - 25,673 45,723 2 329,783 302,606 2 (1,019) (577) -	

20 TRADE AND OTHER RECEIVABLES (CONTINUED)

The ageing analysis of the Group's trade and bills receivables is as follows:

	2014 HK\$'000	2013 HK\$'000
Neither past due nor impaired	238,715	228,119
Past due for:		
Less than 1 month	35,325	17,617
1 to 3 months	25,586	7,309
More than 3 months	12,322	11,681
	73,233	36,607
	311,948	264,726

As at 31 July 2014, trade receivables of HK\$65,395,000 (2013: HK\$28,764,000) were past due but not impaired. These relate to a number of independent customers for whom there is no recent history of default.

As at 31 July 2014, trade receivables of HK\$7,838,000 (2013: HK\$7,843,000) were impaired and fully provided for. Movements in the Group's provision for impairment of trade receivables are as follows:

	2014 HK\$'000	2013 HK\$'000
At 1 August	7,843	7,771
Provision/(write-back of provision) for impairment (note 7)	47	(94)
Bad debts written off	-	(99)
Exchange differences	(52)	265
At 31 July	7,838	7,843

The other classes within trade and other receivables do not contain any impaired assets.

The maximum exposure to credit risk at the reporting date is the carrying amounts of each class of receivable mentioned above. The Group does not hold any collateral as security.

21 BANK DEPOSITS

	Group		
	2014	2013	
	HK\$'000	HK\$'000	
Time deposits with original maturities of			
over three months but within one year	12,119	50	
Pledged deposits with banks	21,135	22,514	
	33,254	22,564	

Certain deposits are pledged to banks as security for certain banking facilities, including trade finances, overdrafts and bank loans (note 25).

22 CASH AND CASH EQUIVALENTS

	Group		Company		
	2014	2013	2014	2013	
	HK\$'000	HK\$'000	HK\$'000	HK\$'000	
Cash and cash equivalents	81.309	81.285	164	481	
east and east equivalents	01,000	01,200	104	-01	

Cash, cash equivalents and bank overdrafts include the following for the purposes of the consolidated statement of cash flows:

	Group		
	2014	2013	
	HK\$'000	HK\$'000	
Cash and cash equivalents	81,309	81,285	
Bank overdrafts (note 25)	(13,833)	(23,980)	
Cash, cash equivalents and bank overdrafts	67,476	57,305	

23 DERIVATIVE FINANCIAL INSTRUMENTS

	2014 HK\$'000	2013 HK\$'000
Measured at fair value and included in		
the consolidated statement of		
financial position as current assets		
Forward foreign exchange contracts	-	5,826

As at 31 July 2014, the Group has certain outstanding forward foreign exchange contracts with long positions in RMB at notional principal amounts of RMB127,381,000, equivalent to HK\$159,825,000 (2013: RMB232,266,000, equivalent to HK\$293,671,000), and short positions in US\$ at notional principal amounts of US\$20,500,000, equivalent to HK\$159,900,000 (2013: US\$36,800,000, equivalent to HK\$285,419,000).

24 TRADE AND OTHER PAYABLES

	Group		Company	
	2014	2013	2014	2013
	HK\$'000	HK\$'000	HK\$'000	HK\$'000
Trade payables	240,276	220,939	_	_
Bills payable	9,478	9,419	-	_
Trade and bills payables	249,754	230,358	_	_
Payables for the purchase of property,				
plant and equipment	2,151	9,861	-	_
Accrued expenses and other payables	112,326	94,248	2,380	7,043
Trade and other payables	364,231	334,467	2,380	7,043

24 TRADE AND OTHER PAYABLES (CONTINUED)

The ageing analysis of trade and bills payables is as follows:

	Group	
	2014 HK\$'000	2013 HK\$'000
Due within 1 month or on demand	163,371	142,568
Due after 1 month but within 3 months	65,028	67,716
Due after 3 months but within 6 months	21,355	20,074
	249,754	230,358

25 BORROWINGS

	Group	
	2014	2013
	HK\$'000	HK\$'000
Current		
Short-term bank borrowings, secured	87,766	63,219
Short-term bank borrowings, unsecured	45,066	38,179
Bank overdrafts, secured	13,833	23,980
Trust receipts bank loans, secured	77,273	57,479
Portion of bank borrowings repayable within one year, secured	31,001	31,022
	254,939	213,879
Non-current		
Bank borrowings repayable after one year but within two years, secured	195,015	31,022
Bank borrowings repayable after two years but within five years, secured	-	195,148
	195,015	226,170
Total borrowings	449,954	440,049

25 BORROWINGS (CONTINUED)

As at 31 July 2014 and 2013, the entire amounts of bank overdrafts and trust receipts bank loans are related to banking facilities containing a repayment on demand clause.

The exposure of the Group's borrowings to interest rate changes and the weighted average effective interest rates at the date of financial position are as follows:

	Group		
	2014	2013	
	HK\$'000	HK\$'000	
- at floating rates	342,121	345,608	
	2014	2013	
	HK\$'000	HK\$'000	
Trust receipt bank loans	2.4%	1.8%	
Bank overdrafts	6.5%	6.5%	
Other bank borrowings	3.3%	3.3%	

As at 31 July 2014, the Group's borrowings of HK\$107,833,000 (2013: HK\$94,441,000) are carried at fixed rates and bear interest at rates ranging from 6.0% to 7.2% per annum (2013: 3.8% to 7.2% per annum).

Certain banking facilities, including trade finances, overdrafts and bank loans, are secured by the following assets of the Group and of the Company:

	Group		Company	
	2014	2013	2014	2013
	HK\$'000	HK\$'000	HK\$'000	HK\$'000
Bank deposits (note 21)	21,135	22,514	-	_
Buildings (note 15)	274,546	284,663	-	_
Plant and machinery (note 15)	48,948	56,023	-	_
Land use rights (note 15)	24,579	25,395	-	-
	369,208	388,595	-	_

The above-mentioned secured banking facilities, including trade finances, overdrafts and bank loans, totalling HK\$481,679,000 (2013: HK\$513,488,000), were utilised to the extent of HK\$404,888,000 at 31 July 2014 (2013: HK\$401,870,000). The Group's banking facilities also included certain unsecured banking facilities, totalling HK\$185,790,000 (2013: HK\$211,152,000), which were utilised to the extent of HK\$45,066,000 at 31 July 2014 (2013: HK\$185,790,000).

26 SHARE OPTION SCHEME

Pursuant to the resolution duly passed by its shareholders on 20 January 2002, the Company adopted its previous share option scheme ("Former Share Option Scheme") whereby the directors of the Company were authorised, at their discretion, to invite eligible participants, including directors of any company of the Group, to subscribe for shares in the Company. The Former Share Option Scheme expired on 19 January 2012.

Pursuant to the resolution duly passed at the extraordinary general meeting of the Company ("EGM") held on 21 September 2012, the Company adopted a new share option scheme ("New Share Option Scheme"), whereby the total number of ordinary shares which could be allotted and issued upon exercise of all options granted or to be granted under the New Share Option Scheme must not in aggregate exceed 10 percent of the shares in issue as at the date of the EGM. As at the date of the EGM, there were 1,156,034,666 shares of the Company in issue. Accordingly, the initial mandate was 115,603,466 shares of the Company.

Pursuant to a resolution passed by directors at a meeting of the board on 3 February 2010, the board approved the grant of 86,680,000 share options ("Former Options") under the rule of the Former Share Option Scheme at an exercise price of HK\$0.18 per share. The number of share options granted and their individual exercise price was adjusted to 92,322,000 and HK\$0.169 respectively as a result of the rights issue completed on 16 March 2011.

The Former Options' fair value of HK\$6,736,000 was measured at the grant date using the binomial option pricing model. During the year ended 31 July 2014, no employee costs in respect of the Former Options were recognised as all the Former Options had been vested by 31 July 2012. As at 31 July 2013, all the options granted were either lapsed or had been exercised.

Pursuant to a resolution passed by directors at a meeting of the Board on 16 December 2013, the board approved the grant of 110,100,000 share options ("New Options") under the rule of the New Share Options Scheme at an exercise price of HK\$0.308 per share. The New Options' fair value of the HK\$12,654,000 was measured at grant date using the binomial option pricing model (note 26(c)). For the year ended 31 July 2014, an amount of HK\$6,325,000 was recognised as employee costs with a corresponding increase in capital reserve within equity.

26 SHARE OPTION SCHEME (CONTINUED)

(a) Terms and conditions of share options granted during the year ended 31 July 2014 are as follows, whereby all options are to be settled by physical delivery of shares:

Date granted	Vesting period	Exercisable period	Exercise price per option HK\$	Number of options
16 December 2013	16 December 2013 to 31 July 2014	1 August 2014 to 31 July 2017	0.308	36,700,000
	16 December 2013 to 31 July 2015	1 August 2015 to 31 July 2017	0.308	36,700,000
	16 December 2013 to 31 July 2016	1 August 2016 to 31 July 2017	0.308	36,700,000
				110,100,000

Pursuant to the rules of the New Share Option Scheme, the New Options will lapse when the grantee ceases to be an employee of the Group for reasons other than death, ill-health or retirement.

(b) The number and weighted average exercise prices of share options are as follows:

	:	2014		2013
-	Weighted		Weighted	
	average		average	
	exercise	Number of	exercise	Number of
	price	options	price	options
	HK\$	'000	HK\$	'000
Outstanding at the beginning of the year	N/A	_	0.169	65,063
Exercised during the year	N/A	-	0.169	(63,891)
Lapsed during the year	N/A	-	0.169	(1,172)
Granted during the year	0.308	110,100	N/A	
Outstanding at the end of the year	0.308	110,100	N/A	
Exercisable at the end of the year	N/A		N/A	

During the year ended 31 July 2013, 1,172,000 share options lapsed as a certain employees ceased to be employees of the Group for reasons other than death, ill-health or retirement.

The Options outstanding as at 31 July 2014 had an exercise price of HK\$0.308 and a weighted average remaining contracted life of 3 years. As at 31 July 2013, the Group did not have any outstanding options.

26 SHARE OPTION SCHEME (CONTINUED)

(c) Fair value of options and assumptions

The fair value of services received in return for New Options granted is measured by reference to the fair value of Options granted. The estimate of the fair value of the New Options granted is measured based on a binomial option pricing model to reflect the impact of vesting period, exit rate and exercise pattern on the Option value.

Fair value of New Options and assumptions

Fair value at measurement date (weighted average)	HK\$12,654,000
Share price	HK\$0.300
Exercise price	HK\$0.308
Expected volatility (expressed as weighted average volatility used in the modelling under the binomial model)	64.81%
Option life (expressed as weighted average life used in the modeling under the binomial model)	3.6 years
Expected dividends	0%
Risk-free interest rate (based on Hong Kong Exchange Fund Notes)	0.735%

The expected volatility is based on the historic volatility (the Company's share price over one year prior to the grant date and in contrast to companies with similar businesses), adjusted for any expected changes to future volatility due to publicly available information. Expected dividends are based on historical dividends. Changes in the subjective input assumptions could have materially affected the fair value estimate.

Options were granted under a service condition. This condition has not been taken into account in the grant date fair value measurement of the services received.

27 DEFERRED INCOME TAX

The analysis of deferred tax assets and deferred tax liabilities is as follows:

	Group		
	2014	2013	
	HK\$'000	HK\$'000	
Deferred tax assets:			
- to be recovered after more than 12 months	3,077	2,846	
Deferred tax liabilities:			
- to be recovered after more than 12 months	(2,298)	(2,393)	
Deferred tax assets – net	779	453	

The components of deferred tax assets/(liabilities) recognised in the consolidated statement of financial position and the movement during the year are as follows:

		Group	
	Deferred tax on the impairment losses of trade receivables and inventories HK\$'000	Withholding tax on future dividend income from PRC subsidiaries HK\$'000	Total HK\$'000
At 1 August 2012 Credited/(charged) to profit or loss (note 9)	_ 2,846	(2,231) (162)	(2,231) 2,684
At 31 July 2013	2,846	(2,393)	453
At 1 August 2013 Credited to profit or loss (note 9)	2,846 231	(2,393) 95	453 326
At 31 July 2014	3,077	(2,298)	779

The Group did not recognise deferred income tax assets of HK\$52,231,000 (2013: HK\$61,633,000) in respect of losses amounting to HK\$213,843,000 (2013: HK\$249,272,000) that can be carried forward against future taxable income, which will expire between 2015 to 2019 (2013: 2014 to 2018).

28 SHARE CAPITAL AND SHARE PREMIUM

			Group and	Company		
		2014			2013	
	Number of shares ('000)	Ordinary shares HK\$'000	Share premium HK\$'000	Number of shares ('000)	Ordinary shares HK\$'000	Share premium HK\$'000
Authorised:						
Ordinary shares of HK\$0.05 each	4,000,000	200,000	-	4,000,000	200,000	-
Issued and fully paid:						
At beginning of year Conversion of	1,342,234	67,112	116,778	1,156,035	57,801	90,210
bonus warrants (note (i)) Issuance of share upon exercising of	135,768	6,788	9,504	7,308	365	512
share options (note 26(b))	-	-	-	63,891	3,196	12,632
Issue of new shares (note (ii))	-	-	-	115,000	5,750	13,424
At end of year	1,478,002	73,900	126,282	1,342,234	67,112	116,778

The holders of ordinary shares are entitled to receive dividends as declared from time to time and are entitled to one vote per share at meetings of the Company. All ordinary shares rank equally with regard to the Company's residual assets.

Notes:

(i) Conversion of bonus warrants to ordinary shares

On 16 March 2011, 288,992,000 ordinary shares of the Company were issued at the subscription price of HK\$0.12 each by way of rights issue. Upon the completion of and in connection with the rights issue, an aggregate of 144,496,000 bonus warrants were issued to the subscribers on the basis of one bonus warrant for every two rights shares taken up, whereby options were issued to the subscribers to subscribe for ordinary shares at an exercise price of HK\$0.12 per share for the period from 16 March 2011 to 15 March 2014.

Approximately 135,768,000 and 7,308,000 bonus warrants were exercised and converted into ordinary shares during the year ended 31 July 2014 and 2013 respectively. An amount equivalent to the par value of the shares issued of HK\$6,788,000 and HK\$365,000 was recognised as share capital for the year ended 31 July 2014 and 2013 respectively. The premium paid on the conversion of the shares of HK\$9,504,000 was credited to share premium. As at 31 July 2013, the number of outstanding bonus warrants was 137,121,717. As at 31 July 2014, there are no outstanding bonus warrants.

(ii) During the year ended 31 July 2013, 115,000,000 new shares were issued at the subscription price of HK\$0.168 each to three independent individual subscribers. The gross proceeds received by the Company were HK\$19,320,000, among which HK\$5,750,000 was credited to share capital account and the balance of HK\$13,424,000 (net of professional fee of HK\$146,000) was credited to the share premium account.

29 RESERVES

Group

Group	Note	Capital reserves HK\$'000	Foreign exchange translation reserve HK\$'000	Statutory reserve fund HK\$'000 (note i)	Employee share- based capital reserve HK\$'000	Retained profits/ (accumulated losses) HK\$'000	Total HK\$'000
Balance at 1 August 2012		9,584	163,318	45,616	5,110	29,428	253,056
Loss and comprehensive loss for the year Other comprehensive income:		-	-	-	-	(38,197)	(38,197)
Exchange differences		-	23,177	-	-	-	23,177
Total comprehensive income/(loss)		_	23,177	-	-	(38,197)	(15,020)
Deregistration of a subsidiary Transfer from retained profits Issuance of shares upon the		-	(4,584) _	(836) 357	-	5,420 (357)	-
exercising of share options Share options lapsed during the year	26 26(b)	-	-	-	(5,030) (80)		(5,030) _
Balance at 31 July 2013 and 1 August 2013		9,584	181,911	45,137	-	(3,626)	233,006
Loss and comprehensive loss for the year Other comprehensive loss:		-	-	-	-	(25,729)	(25,729)
Exchange differences		-	(4,793)	-	-	-	(4,793)
Total comprehensive loss		-	(4,793)	-	-	(25,729)	(30,522)
Fair value of employee services under the New Share Options Scheme	26	-	-	_	6,325	-	6,325
Balance at 31 July 2014		9,584	177,118	45,137	6,325	(29,355)	208,809

29 RESERVES (CONTINUED)

Company

	Contributed surplus HK\$'000 (note (ii))	Employee share-based capital reserve HK\$'000 (note (iii))	Retained Profits/ (accumulated losses) HK\$'000	Total HK\$'000
Balance at 1 August 2012	138,706	5,110	32,786	176,602
Loss for the year Issuance of shares upon	-	-	(64,941)	(64,941)
the exercising of share options	_	(5,030)	_	(5,030)
Share options lapsed during the year	-	(80)	80	-
Balance at 31 July 2013 and				
1 August 2013	138,706	-	(32,075)	106,631
Loss for the year	-	-	(13,062)	(13,062)
Fair value of employee services under the New Share Options Scheme	-	6,325	-	6,325
Balance at 31 July 2014	138,706	6,325	(45,137)	99,894

29 RESERVES (CONTINUED)

Notes:

(i) Statutory reserve fund

According to the articles of association of the subsidiaries of the Company in the PRC, the subsidiaries are required to transfer at least 10% of their net profit, as determined in accordance with PRC accounting rules and regulations applicable to enterprises with foreign investment, to the statutory reserve fund until the reserve balance reaches 50% of the registered capital. The transfer to this reserve must be made before distribution of a dividend.

The statutory reserve fund can be used to make good previous years' losses, if any, and may be converted into capital.

- (ii) Share premium and contributed surplus
 - (a) Under the Companies Law of the Cayman Islands, the funds in the share premium account and contributed surplus account of the Company are distributable to the shareholders provided that immediately following the date on which the dividend is proposed to be distributed, the Company will be in a position to pay off its debts as they fall due in the ordinary course of business.
 - (b) Pursuant to a reorganisation, the Company became the holding company of the Group on 20 January 2002. The excess of the consolidated net assets represented by the shares acquired over the nominal value of shares issued by the Company in exchange under the reorganisation was transferred to contributed surplus. In the consolidated financial statements, capital reserves represents the difference between (a) the nominal value of shares of the subsidiaries acquired; and (b) the nominal value of the shares issued by the Company in exchange under the reorganisation of the Group on 20 January 2002.
- (iii) Employee share-based capital reserve

Employee share-based capital reserve represents the fair value of the actual or estimated number of unexercised share options granted to employees of the Group in accordance with the accounting policy adopted for share-based payments in note 2.22.

30 DIVIDENDS

No dividend has been paid or declared by the Company for the years ended 31 July 2014 and 2013.

31 COMMITMENTS

(a) Capital commitments

Capital commitments outstanding at 31 July 2014 not provided for in the financial statements are as follows:

	G	Group		
	2014 HK\$'000	2013 HK\$'000		
Contracted for	-	312		

(b) Operating lease commitments

The total future minimum lease payments under non-cancellable operating leases in respect of land and buildings are payable as follows:

	Gi	oup
	2014	2013
	HK\$'000	HK\$'000
Within one year	5,593	5,663
Two to five years	-	151
	5,593	5,814

As at 31 July 2014 and 2013, the Company does not have any significant commitment.

32 SIGNIFICANT RELATED PARTY TRANSACTIONS

(a) In addition to the transactions and balances disclosed elsewhere in these financial statements, the Group entered into the following significant related party transactions:

	Group	
	2014	2013
	HK\$'000	HK\$'000
Sales to the ultimate holding company	14,375	5,089
Sales to an associate	9,002	1,259
Sale to a company controlled by the family member of a director	11	157
	23,388	6,505
Operating lease charges paid and payable to		
a company controlled by a director	9,323	9,224
Purchase of fabricated moulds and certain moulded products and parts from a company controlled by the family member of a director	507	969
Management fee paid and payable to a company controlled by a director	673	666
Sub-contracting fee paid and payable to a company controlled by the family member of a director	9,782	3,262
Repair and maintenance services paid and payable to a company controlled by the family member of a director	991	772

The transactions described above are entered into at terms and prices mutually agreed between the relevant parties.

32 SIGNIFICANT RELATED PARTY TRANSACTIONS (CONTINUED)

(b) Amounts due from related parties were detailed as follows:

	Group	
	2014	2013
	HK\$'000	HK\$'000
Amount due from a company controlled by a director	2,267	1,894
Amount due from an associate	6,359	236
Amount due from the ultimate holding company	6,140	3,000
Amount due from a company controlled by the family member of a director	13	252
	14,779	5,382

Amounts due from related parties are interest-free, unsecured and repayable on demand.

(c) Amounts due to related parties were detailed as follows:

	2014 HK\$'000	2013 HK\$'000
Amounts due to directors	205	205
Amount due to the ultimate holding company	21	-
Amount due to a company controlled by a director	-	1,155
Amount due to a company controlled by the family member of a director	1,217	3,090
	1,443	4,450

The amounts due to related parties are interest-free, unsecured and repayable on demand.

(d) Key management personnel remuneration

The Group has not identified any person, other than the directors of the Company, having the authority and responsibility for planning, directing and controlling the activities of the Group. Details of the remuneration of the directors of the Company are set out in note 11.

33 CASH GENERATED FROM OPERATIONS

	Note	2014 HK\$'000	2013 HK\$'000
Loss before income tax		(15,616)	(28,508)
Adjustments for:			
– Finance costs	8	22,138	23,083
– Interest income	8	(727)	(1,112)
 Fair value of derivative financial instruments 		6,121	(12,238)
 Amortisation of land use rights 	7	638	632
– Depreciation	7	68,111	82,840
 Share of loss of an associate 		1,646	3,520
 Net loss on disposal of property, plant and equipment 		3,765	195
 Equity settled share-based payment expenses 	10	6,325	-
Changes in working capital:		92,401	68,412
Inventories		(51,828)	19,681
Trade and other receivables		(34,833)	59,980
Amounts due from related companies		(9,397)	592
Amounts due to related companies		(3,007)	2,458
Trade and other payables		37,117	(25,559)
Cash generated from operations		30,453	125,564

Loss on disposal of property, plant and equipment is arrived at as follows:

	2014 HK\$'000	2013 HK\$'000
Net book amount disposed	8,909	12,744
Proceeds received	(8,969)	(8,724)
Proceeds received in relation to last year's receivables from		
disposal of property, plant and equipment	3,825	_
Proceeds included in other receivables	-	(3,825)
Loss on disposals	3,765	195

Corporate Information

BOARD OF DIRECTORS

Executive Directors Beh Kim Ling (Chairman) Gan Sem Yam (Managing Director) Gan Chu Cheng (Finance Director) Zhang Pei Yu

Non-executive Director Gan Tiong Sia

Independent non-executive Directors Diong Tai Pew Lee Soo Gee Tang Sim Cheow

AUDIT COMMITTEE OF THE BOARD

Diong Tai Pew (Chairman of the Audit Committee) Lee Soo Gee Tang Sim Cheow

REMUNERATION COMMITTEE OF THE BOARD

Lee Soo Gee (*Chairman of the Remuneration Committee*) Diong Tai Pew Beh Kim Ling

NOMINATION COMMITTEE OF THE BOARD

Tang Sim Cheow (*Chairman of the Nomination Committee*) Diong Tai Pew Gan Chu Cheng

COMPANY SECRETARY

Ng Ting On, Polly

REGISTERED OFFICE

Cricket Square Hutchins Drive, P.O. Box 2681 Grand Cayman KY1-1111 Cayman Islands

PRINCIPAL PLACE OF BUSINESS IN HONG KONG

40th Floor, Jardine House 1 Connaught Place Central, Hong Kong

PRINCIPAL SHARE REGISTRAR AND TRANSFER OFFICE

Codan Trust Company (Cayman) Limited Cricket Square Hutchins Drive, P.O. Box 2681 Grand Cayman KY1-1111 Cayman Islands

HONG KONG BRANCH SHARE REGISTRAR AND TRANSFER OFFICE

Computershare Hong Kong Investor Services Limited Shops 1712-1716, 17th Floor Hopewell Centre 183 Queen's Road East Wanchai, Hong Kong

LEGAL ADVISERS AS TO HONG KONG LAWS

Chiu & Partners 40th Floor, Jardine House 1 Connaught Place Central, Hong Kong

AUDITORS

PricewaterhouseCoopers Certified Public Accountants 22nd Floor, Prince's Building Central, Hong Kong

PRINCIPAL BANKERS

Malayan Banking Berhad Industrial & Commercial Bank of China Ltd. Agricultural Bank of China China Resources Bank of Zhuhai

SUBSIDIARIES

V.S. International Industry LimitedV.S. Holding Vietnam LimitedP.O. Box 957, Offshore Incorporations CentreRoad Town, TortolaBritish Virgin Islands

V.S. Investment Holdings Limited Belmont Chambers, P.O. Box 3443 Road Town, Tortola British Virgin Islands

Corporate Information

V.S. Corporation (Hong Kong) Co., Limited
VSA Holding Hong Kong Co., Limited
V.S. Industry Holding Limited
40th Floor, Jardine House
1 Connaught Place
Central, Hong Kong
Tel. No: (852) 2511 9002
Fax No: (86) 756 3385 681

V.S. Technology Industry Park (Zhuhai) Co., Ltd.
V.S. Industry (Zhuhai) Co., Ltd.
VSA Electronics Technology (Zhuhai) Co., Ltd.
V.S. Electronics (Zhuhai) Co., Ltd.
V.S. Industrial Product Design (Zhuhai) Co., Ltd.
Beisha Village, Tangjia Wan Town
Xiangzhou District
519085 Zhuhai
Guangdong Province
The People's Republic of China
Tel. No: (86) 756 6295 888
Fax No: (86) 756 3385 691/681

Qingdao GS Electronics Plastic Co., Ltd. Haivs Industry (Qingdao) Co., Ltd. Qianwangang Road South Haier International Industrial Park Qingdao Economic and Technology Development Zone Huangdao District 266510 Qingdao Shandong Province The People's Republic of China Tel. No: (86) 532 8676 2188 Fax No: (86) 532 8676 2233

Qingdao GP Electronic Plastics Co., Ltd. Qingdao GP Precision Mold Co., Ltd. Hetao Export Processing Zone Chengyang District 266113 Qingdao Shandong Province The People's Republic of China Tel. No: (86) 532 8792 3660 Fax No: (86) 532 8792 3660

ASSOCIATED COMPANY

VS Industry Vietnam Joint Stock Company Quevo Industrial Park, Vanduong Commune Quevo District Bacninh Province Vietnam Tel. No: (84) 241 3634 300 Fax No: (84) 241 3634 308

Group Properties

MAJOR PROPERTIES HELD FOR OWN USE

Location	Existing use	Term of lease	Group's interest (%)
Outside Hong Kong			
Phase I, II, III, IV, V and VI of an industrial complex situated at Beisha Village Tangjia Wan Town Xiangzhou District Zhuhai	Industrial	Medium	100
Guangdong Province			
The People's Republic of China			
An industrial complex situated at Qianwangang Road South Haier International Industrial Park Qingdao Economic and Technology Development Zone Huangdao District Qingdao Shandong Province The People's Republic of China	Industrial	Medium	100
An industrial complex situated at Hetao Export Processing Zone, Chengyang District Qingdao Shandong Province The People's Republic of China	Industrial	Medium	100

Five Years Summary (Expressed in Hong Kong dollars)

		2014 \$'000	2013 \$'000	2012 \$'000	2011 \$'000	2010 \$'000
Results						
Turnover		1,370,671	1,220,632	1,513,099	1,629,534	1,496,888
Profit/(loss) from operations Finance costs – net Share of profits less losses of associates		7,441 (21,411) (1,646)	(3,017) (21,971) (3,520)	(23,801) (35,016) (590)	(3,002) (39,806) 3,778	19,121 (34,158) 4,735
Loss before taxation Income tax expense		(15,616) (10,113)	(28,508) (9,689)	(59,407) (14,289)	(39,030) (22,128)	(10,302) (3,619)
Loss for the year		(25,729)	(38,197)	(73,696)	(61,158)	(13,921)
Attributable to: Equity holders of the Company Non-controlling interests		(25,729) –	(38,197) –	(73,785) 89	(61,047) (111)	(14,315) 394
Loss for the year		(25,729)	(38,197)	(73,696)	(61,158)	(13,921)
Assets and liabilities						
Non-current assets Current assets		603,671 634,078	665,449 541,230	724,999 640,445	843,840 884,525	898,825 850,702
Total assets Current liabilities Non-current liabilities		1,237,749 (631,445) (197,313)	1,206,679 (561,220) (228,563)	1,365,444 (693,940) (270,437)	1,728,365 (1,000,297) (256,862)	1,749,527 (926,154) (365,754)
NET ASSETS		408,991	416,896	401,067	471,206	457,619
Share capital Reserves Non-controlling interests		73,900 335,091 –	67,112 349,784 –	57,801 343,266 -	57,798 410,778 2,630	43,349 411,529 2,741
TOTAL EQUITY		408,991	416,896	401,067	471,206	457,619
Loss per share Basic and diluted	Note	(1.85) cents	(3.04) cents	(6.38) cents	(6.22) cents	(1.65) cents

Note:

There were no potential dilutive ordinary shares in existence during the year ended 31 July 2010. During the year ended 31 July 2011, 2012, 2013 and 2014 the effects of share options and bonus warrants are anti-dilutive.