


China Financial Services Holdings Limited

(Stock code: 605)



CONTENTS

	Page
Corporate Information	2
Financial Highlights	3
Customer Profile	4
Management Discussion and Analysis	5
Review Report to the Board of Directors	10
Consolidated Statement of Profit or Loss	12
Consolidated Statement of Profit or Loss and Other Comprehensive Income	13
Consolidated Statement of Financial Position	14
Condensed Consolidated Statement of Changes in Equity	16
Condensed Consolidated Statement of Cash Flows	17
Notes to the Unaudited Interim Financial Report	18
Other Information	45

CORPORATE INFORMATION

DIRECTORS Executive Directors

Mr. Luo Rui *(Chief Executive Officer)* Madam Guan Xue Ling Mr. Cheung Chai Hong

Non-executive Directors

Mr. Cheung Siu Lam *(Chairman)* Mr. Zhang Xiaobin Madam Huang Mei

Independent Non-executive Directors

Mr. Chan Chun Keung Mr. Wang Jian Sheng Mr. Chan Wing Fai

COMPANY SECRETARY

Mr. Chung Chin Keung FCCA, FCPA, ACA, CTA

AUDITORS

Crowe Horwath (HK) CPA Limited

AUDIT COMMITTEE

Mr. Chan Wing Fai *(Chairman)* Mr. Chan Chun Keung Mr. Wang Jian Sheng

REMUNERATION COMMITTEE

Mr. Chan Wing Fai *(Chairman)* Mr. Chan Chun Keung Mr. Wang Jian Sheng

NOMINATION COMMITTEE

Mr. Cheung Siu Lam *(Chairman)* Mr. Chan Chun Keung Mr. Wang Jian Sheng Mr. Chan Wing Fai

PRINCIPAL BANKER

ICBC

SHARE REGISTRAR

Tricor Tengis Limited Level 22 Hopewell Centre 183 Queen's Road East Hong Kong

REGISTERED OFFICE

Suite 5606 56th Floor Central Plaza 18 Harbour Road Wanchai Hong Kong

STOCK CODE: 605

WEBSITE

www.cfsh.com.hk

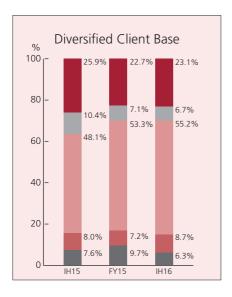
INVESTORS RELATION

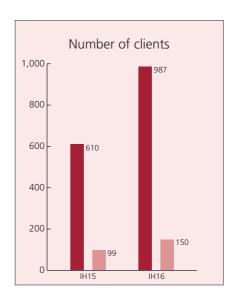
0605ir@cfsh.com.hk

FINANCIAL HIGHLIGHTS

	Unaudited six months ended 30 June 2016 HK\$'000	Unaudited six months ended 30 June 2015 HK\$'000	Percentage changes
Interest, guarantee and financing consultancy services income	354,306	321,684	10.1%
Profit for the period attributable to equity shareholders of the Company	181,008	176,488	2.6%
Basic earnings per share	HK4.71 cents	HK5.10 cents	-7.6%
Underlying net profit attributable to equity shareholders (excluding the effects of share based payment expenses)	186,873	181,943	2.7%
Dividend	HK1.05 cents	HK1 cent	5%

CUSTOMER PROFILE





- Property developers and contractors
- Commercial property management companies
- Service and retail suppliers
- High technology enterprises
- Manufacturing and processing companies

- Number of clients
- Number of return clients

MANAGEMENT DISCUSSION AND ANALYSIS

Corporate Calendar

March 2016	Signed Memorandum of Understanding with Zhongshang Huimin E-commerce Co. Ltd.
May 2016	Qian Long Assets Management Company Limited, a wholly subsidiary of the Company, obtained type 4 and type 9 licenses from Securities & Futures Commission of Hong Kong (SFC) to carry out regulated activities – advising on securities & asset management.
June 2016	Signed Memorandum of Understanding with Fosun Hani Securities Limited (Fosun Hani), a wholly owned subsidiary of Fosun International Limited (stock code: 656 HK). The Company and Fosun Hani agree to work together to build a credit fund up to USD50 million within 2 years.

INDUSTRY REVIEW

Industry overview

On the backdrop of the economic structure transformation, growth of the China economy continued to slow down in the first half of 2016. GDP growth in the period was 6.7%. In order to maintain system liquidity, The People's Bank of China ("PBOC") continued to implement loose monetary policy. Despite there was only one cut in Required Reserve Ratio, the PBOC set the annual growth target of M2 and total social financing at 13%. In January 2016, new bank loans reached RMB2.51 trillion. However, a lot of the financing flowed into infrastructure and real estate projects, as well as speculative activities in the commodities space, but actual support to small and medium enterprises ("SMEs") was very limited. To stabilize economic growth, the PBOC is expected to launch stimulus measures targeted at SMEs, as well as continue to support the development of new industries.

Meanwhile, residential real estate prices in first-tier cities and some second-tier cities hit record highs, housing prices in Shenzhen increased by over 40% in the past year. The economy's dependence on real estate industry continued to increase.

Global events such as "Brexit", and interest rate hike possibilities in the United States exerted influenced on the global economy. Exports from China were also affected. On the domestic front, capital outflow continued, and the RMB depreciated by 2.1% in the first half of 2016. China's Foreign Exchange Reserves decreased from a peak of RMB3.6 trillion to RMB3.2 trillion at the end of June 2016. Coupled with the economic downturn, these factors exerted downward pressure on Chinese enterprises. In face of a weak macro environment, the Group continues to provide flexible and comprehensive financial services to SMEs, and to be always ready for SMEs when they need us.

BUSINESS REVIEW

Our Group is one of the leading integrated financial services provider in China and Hong Kong. We are mainly engaged in the provision of short-term financing and a wide range of financial solutions to small and medium enterprises, micro-enterprises and individuals.

Most pawn loans granted to customers use real estate and automobiles as collateral. The Group's standardized auto loan business grew rapidly in the period under review, with accumulated loan size amounting to about HK\$80 million. Mortgage lending business in Hong Kong also registered rapid growth. Meanwhile, the Group is developing a wide variety of financial services for our customers, especially onshore customers. In May 2016, the Company's wholly-owned company, Qian Long Assets Management Company Limited, obtained type 4 and type 9 licenses from the Securities and Futures Commission of Hong Kong to carry out regulated activities-advising on securities and asset management. We plan to provide a one-stop investment and financing platform, including wealth management services for the Group's customers, in particular those in Mainland China.

In June 2016, the Group and Fosun Hani Securities Limited ("Fosun Hani") (a wholly owned subsidiary of Fosun International Limited (stock code: 656 HK)) signed a Memorandum of Understanding, of which Fosun Hani will acquire 50% interest of Qian Long Capital, a wholly subsidiary of the Group. Qian Long Capital is the investment manager of Kronos Credit Fund, with a current size of around USD10 million. With the cooperation with Fosun Hani, the Group expects to expand the size of the fund to over USD50 million within two years. The Group intends to securitize Hong Kong mortgage loans in order to provide private credit products to investors. We also expect this cooperation to improve the Group's credit capacity, further reducing our financing cost.

FUTURE PROSPECTS

China's economy is slowing down on the backdrop of economic reform. In the short term, the Group's business will be affected, but the management team is optimistic about the Group's medium and long term outlook. The Group will grasp the opportunity from the current market backdrop, to expand the scope of our financial services and to explore new business opportunities. We will continue to maximize our value to our shareholders

FINANCIAL REVIEW

For the six months ended 30 June 2016 (the "Reporting Period"), the Group reported a revenue of approximately HK\$354,306,000, an increase of 10.1% as compared to approximately HK\$321,684,000 for the corresponding period in 2015. The growth in revenue was mainly attributable to an increase in interest and financing consultancy services income. Profit attributable to equity shareholders in the Reporting Period was approximately HK\$181,008,000, up 2.6% as compared to the corresponding period last year. The loans receivable as at 30 June 2016 was about HK\$2,885,883,000, up 8.5% as compared to the corresponding period last year.

Interest, guarantee and financing consultancy services income

Interest, guarantee and financing consultancy services income including interest income and services income for pawn loans, micro-lending and money lending amounted to approximately HK\$97,774,000, interest and services income for other loans receivables amounted to approximately HK\$256,532,000.

Interest and handling expenses

Interest and handling expenses represent finance costs for the Reporting Period. The amount was approximately HK\$51,751,000, representing an increase of 28.5% over the corresponding period in 2015.

General and administrative expenses

General and administrative expenses for the Reporting Period were approximately HK\$68,076,000, primarily comprised staff costs, legal and professional fee, intermediary handling charges, share based expenses and rental expenses.

Profit for the period

The profit for the period attributable to equity shareholders for the Company was approximately HK\$181,008,000, representing an increase of about 2.6% as compared to approximately HK\$176,488,000 for the corresponding period last year. There was a slight decrease in average interest and charge margin of the Group for the Reporting Period and devaluation of RMB for the Reporting Period also affect our profit for the period when HK\$ is used as reporting currency.

Financial Resources and Capital Structure

The assets of the Group were mainly comprised of loans receivable of approximately HK\$2,885,883,000, accounting for 69.7% of the total assets of the Group as at 30 June 2016. Other major assets include goodwill of HK\$604,137,000, accounts receivable of approximately HK\$84,841,000, interests receivable of approximately HK\$19,262,000, financial assets at fair value through profit or loss of approximately HK\$48,086,000, other receivables, deposits and prepayments of approximately HK\$36,433,000, available-for-sale investments of approximately HK\$24,219,000, pledged bank and security deposits paid of approximately HK\$64,012,000 and cash and cash equivalents of approximately HK\$366,400,000.

Current liabilities mainly comprised short term borrowings of approximately HK\$180,854,000, bank loans of approximately HK\$58,502,000, security deposits received of approximately HK\$10,649,000, other payables, deposits received and accruals of approximately HK\$27,812,000, income received in advance of approximately HK\$7,175,000 and tax payable of about HK\$69,382,000. Non-current liabilities includes bonds of approximately HK\$608,209,000 and deferred tax liabilities of about HK\$6,446,000.

Employee and Remuneration Policies

As at 30 June 2016, the Group had approximately 160 employees in the PRC and Hong Kong. Competitive remuneration packages and performance-based bonuses are structured to commensurate with individual responsibilities, qualifications, experience and performance. The Group also set up a share option scheme for the purpose of providing incentives to eligible grantees. Total staff costs for the Reporting Period including employee share option expenses were about HK\$24,638,000.

REVIEW REPORT



國富浩華 (香港) 會計師事務所有限公司 Crowe Horwath (HK) CPA Limited

香港 銅鑼灣 禮頓道77號 禮頓中心9樓 9/F Leighton Centre, 77 Leighton Road, Causeway Bay, Hong Kong

Review report to the Board of Directors of China Financial Services Holdings Limited (Incorporated in Hong Kong with limited liability)

INTRODUCTION

We have reviewed the interim financial report set out on pages 12 to 44 which comprises the consolidated statement of financial position of China Financial Services Holdings Limited (the "Company") as of 30 June 2016 and the related consolidated statement of profit or loss, the consolidated statement of profit or loss and other comprehensive income, condensed consolidated statement of changes in equity and condensed consolidated statement of cash flows for the six-month period then ended and explanatory notes. The Rules Governing the Listing of Securities on The Stock Exchange of Hong Kong Limited require the preparation of an interim financial report to be in compliance with the relevant provisions thereof and Hong Kong Accounting Standard 34 "Interim financial reporting" issued by the Hong Kong Institute of Certified Public Accountants. The directors are responsible for the preparation and presentation of the interim financial report in accordance with Hong Kong Accounting Standard 34.

Our responsibility is to form a conclusion, based on our review, on the interim financial report and to report our conclusion solely to you, as a body, in accordance with our agreed terms of engagement, and for no other purpose. We do not assume responsibility towards or accept liability to any other person for the contents of this report.

SCOPE OF REVIEW

We conducted our review in accordance with Hong Kong Standard on Review Engagements 2410 "Review of Interim Financial Information Performed by the Independent Auditor of the Entity" issued by the Hong Kong Institute of Certified Public Accountants. A review of interim financial report consists of making enquiries, primarily of persons responsible for financial and accounting matters, and applying analytical and other review procedures. A review is substantially less in scope than an audit conducted in accordance with Hong Kong Standards on Auditing and consequently does not enable us to obtain assurance that we would become aware of all significant matters that might be identified in an audit. Accordingly, we do not express an audit opinion.

CONCLUSION

Based on our review, nothing has come to our attention that causes us to believe that the interim financial report as at 30 June 2016 is not prepared, in all material respects, in accordance with Hong Kong Accounting Standard 34 "Interim Financial Reporting".

Crowe Horwath (HK) CPA Limited Certified Public Accountants

Hong Kong, 25 August 2016

Yau Hok Hung

Practising Certificate Number P04911

CONSOLIDATED STATEMENT OF PROFIT OR LOSS

For the six months ended 30 June 2016 – unaudited

			x months 30 June
	N/-+-	2016	2015
	Note	HK\$'000	HK\$'000
Interest, guarantee and financing			
consultancy services income	4	354,306	321,684
Interest and handling expenses	4	(51,751)	(40,284)
Net interest income and service income	4	302,555	281,400
Other income	5	28,307	22,811
General and administrative expenses Share of loss of an associate		(68,076) (1)	(62,681) (16)
Silate of loss of all associate			(10)
Profit before taxation	6	262,785	241,514
Income tax	7	(74,818)	(63,769)
Profit for the period		187,967	177,745
Attributable to:			
Equity shareholders of the Company		181,008	176,488
Non-controlling interests		6,959	1,257
Profit for the period		187,967	177,745
Profit for the period		167,907	177,743
Earnings per share	9	HK cents	HK cents
Lamings per share	<i>J</i>	TIK CETIES	TIK CCITIS
– Basic		4.71	5.10
– Diluted		4.70	5.08

The notes on pages 18 to 44 form an integral part of this interim financial report. Details of dividends payable to equity shareholders of the Company are set out in note 18(a).

CONSOLIDATED STATEMENT OF PROFIT OR LOSS AND OTHER COMPREHENSIVE INCOME

For the six months ended 30 June 2016 – unaudited

		For the six months ended 30 June		
		2016	2015	
	Note	HK\$'000	HK\$'000	
Profit for the period		187,967	177,745	
Other comprehensive income/(loss) for the period, net of nil income tax				
Items that may be reclassified subsequently to profit or loss:				
Exchange differences on translation into presentation currency Available-for-sale investments:		(60,155)	1,285	
net movement in the fair value reserve	8	(149)	(3,189)	
Other comprehensive loss for the period, net of nil income tax		(60,304)	(1,904)	
Total comprehensive income for the period		127,663	175,841	
Attributable to: Equity shareholders of the Company Non-controlling interests		123,300 4,363	174,612 1,229	
Total comprehensive income for the period		127,663	175,841	

The notes on pages 18 to 44 form part of this interim financial report.

CONSOLIDATED STATEMENT OF FINANCIAL POSITION

As at 30 June 2016 – unaudited

	Note	At 30 June 2016 <i>HK\$'000</i>	At 31 December 2015 <i>HK\$'000</i>
Non-current assets Property, plant and equipment Intangible asset Goodwill Interest in an associate Available-for-sale investments Loans receivable	10	4,666 1,321 604,137 3,630 24,219 89,558 727,531	5,265 - 616,316 3,705 42,067 22,699
Current assets Financial assets at fair value through profit or loss Loans receivable Accounts receivable Interests receivable Other receivables, deposits and prepayments Pledged bank and security deposits paid Cash and cash equivalents	10 11 12	48,086 2,796,325 84,841 19,262 36,433 64,012 366,400	15,291 3,294,178 51,409 33,246 30,194 53,224 668,603
Current liabilities Short-term borrowings Bank loans Security deposits received Amount due to an associate Other payables, deposits received and accruals Liabilities arising from loan guarantee contracts Income received in advance Financial derivatives Tax payable	13 14	3,415,359 180,854 58,502 10,649 3,087 27,812 - 7,175 145 69,382 357,606	4,146,145 917,789 75,745 5,722 3,151 44,389 59 8,534 493 96,145 1,152,027
Net current assets		3,057,753	2,994,118
Total assets less current liabilities		3,785,284	3,684,170

CONSOLIDATED STATEMENT OF FINANCIAL POSITION (Cont'd)

As at 30 June 2016 – unaudited

	Note	At 30 June 2016 <i>HK\$'000</i>	At 31 December 2015 <i>HK\$'000</i>
Non-current liabilities Senior bonds Unsecured bonds due 2018	15 16	348,292 55,581	355,233 53,112
Unsecured bonds due 2022 Deferred tax liabilities	17	204,336 6,446	194,645 6,770
NET ASSETS		3,170,629	3,074,410
EQUITY Share capital Reserves	18(b)	1,760,956 1,250,192	1,746,674 1,201,735
TOTAL EQUITY ATTRIBUTABLE TO EQUITY SHAREHOLDERS OF THE COMPANY		3,011,148	2,948,409
Non-controlling interests		159,481	126,001
TOTAL EQUITY		3,170,629	3,074,410

The interim financial report on pages 12 to 44 were approved and authorised for issue by the board of directors on 25 August 2016 and were signed on its behalf by:

Cheung Siu Lam

Director

Cheung Chai Hong

Director

The notes on pages 18 to 44 form part of this interim financial report.

CONDENSED CONSOLIDATED STATEMENT OF CHANGES IN EQUITY

Share-based Exchange

For the six months ended 30 June 2016 – unaudited

	Note	Share capital HK\$'000	compensation reserve HK\$'000	fluctuation reserve HK\$'000	value reserve HK\$'000	surplus reserve HK\$'000	Retained earnings HK\$'000	Total HK\$'000	controlling interests HK\$'000	Total equity HK\$'000
Balance at 1 January 2016 Changes in equity for the six months ended 30 June 2016:		1,746,674	40,950	(129,151)	146	28,833	1,260,957	2,948,409	126,001	3,074,410
Profit for the period Other comprehensive loss	8	-	-	(57,559)	(149)	-	181,008 -	181,008 (57,708)	6,959 (2,596)	187,967 (60,304)
Total comprehensive income Equity settled share-based transactions Shares issued under share option scheme Lapse of share options Purchase of own shares Capital contribution from non-controlling shareholders of a subsidiary Dividend paid Transfer to reserve		- 14,282 - - - - -	5,865 (4,702) (6,412) - - -	(57,559) - - - - - -	(149) - - - - - -	7,117	181,008 - 6,412 (23,750) - (52,256) (7,117)	123,300 5,865 9,580 - (23,750) - (52,256)	4,363 - - - - 29,117 -	127,663 5,865 9,580 - (23,750) 29,117 (52,256)
Balance at 30 June 2016		1,760,956	35,701	(186,710)	(3)	35,950	1,365,254	3,011,148	159,481	3,170,629
Balance at 1 January 2015 Changes in equity for the six months ended 30 June 2015:		1,420,378	33,019	34,449	(663)	21,142	1,037,310	2,545,635	25,060	2,570,695
Profit for the period	0	-	-	- 4 242	(2.100)	-	176,488	176,488	1,257	177,745

1,313

1,313

35,762

5,455

(5.785)

32,689

(3,189)

(3,189)

(3,852)

Attributable to equity shareholders of the Company

Fair Statutory

176,488

(75,836)

(7,004)

1,130,958

7,004

28,146

174,612

5,455

19,613

300,000

(75,836)

2,969,479

(1,876)

(1,904)

175,841

5,455

19,613

300,000

101,443

(75,836)

3,097,211

(28)

1,229

101.443

127,732

Non-

The notes on pages 18 to 44 form part of this interim report.

1,745,776

25.398

300,000

Other comprehensive income/(loss)

Equity settled share-based transactions

Shares issued under share option scheme

Capital contribution from non-controlling shareholders of a subsidiary

Shares issued under subscription agreement

Total comprehensive income

Dividend paid

Transfer to reserve

Balance at 30 June 2015

CONDENSED CONSOLIDATED STATEMENT OF CASH FLOWS

For the six months ended 30 June 2016 – unaudited

	For the six months ended 30 June 2016 20 HK\$'000 HK\$'0			
Operating activities Cash generated from/(used in) operations Tax paid Tax refund	620,169 (100,356) 71	(239,021) (84,143)		
Net cash generated from/(used in) operating activities	519,884	(323,164)		
Investing activities (Increase)/decrease in pledged bank deposits Other cash flows arising from investing activities	(12,022) 18,331	64,416 8,086		
Net cash generated from investing activities	6,309	72,502		
Financing activities Capital contribution from non-controlling shareholders of subsidiary Payment for repurchase of shares Payment for redemption of convertible note Proceeds from new short-term borrowings Repayment of short-term borrowings Net proceeds from the issue of senior bonds Net proceeds from the issue of unsecured bonds due 2018 Net proceeds from the issue of unsecured bonds due 2022 Net proceeds from shares issued under subscription agreement Dividends paid to equity shareholders of the Company Other cash flows used in financing activities	29,117 (23,750) - 779,450 (1,509,599) - - - (52,256) (45,792)	101,443 (26,750) 1,071,501 (1,042,177) 355,892 32,400 83,850 300,000 (75,836) (4,144)		
Net cash (used in)/generated from financing activities	(822,830)	796,179 		
(Decrease)/increase in cash and cash equivalents	(296,637)	545,517		
Effect of foreign exchange rate changes	(5,566)	676		
Cash and cash equivalents at beginning of the period	668,603	153,014		
Cash and cash equivalents at end of the period	366,400	699,207		
Analysis of balances of cash and cash equivalents: Cash at banks and in hand	366,400	699,207		

The notes on pages 18 to 44 form part of this interim financial report.

NOTES TO THE UNAUDITED INTERIM FINANCIAL REPORT

For the six months ended 30 June 2016

1. BASIS OF PREPARATION

This interim financial report has been prepared in accordance with the applicable disclosure provisions of the Rules Governing the Listing of Securities on The Stock Exchange of Hong Kong Limited, including compliance with Hong Kong Accounting Standard (HKAS) 34 "Interim Financial Reporting" issued by the Hong Kong Institute of Certified Public Accountants (HKICPA). It was authorised for issue on 25 August 2016.

The interim financial report has been prepared in accordance with the same accounting policies adopted in the 2015 annual financial statements, except for the accounting policy changes that are expected to be reflected in the 2016 annual financial statements. Details of any changes in accounting policies are set out in note 2.

The preparation of an interim financial report in conformity with HKAS 34 requires management to make judgements, estimates and assumptions that affect the application of policies and reported amounts of assets and liabilities, income and expenses on a year to date basis. Actual results may differ from these estimates. This interim financial report contains condensed consolidated financial statements and selected explanatory notes. The notes include an explanation of events and transactions that are significant to an understanding of the changes in financial position and performance of the Group since the 2015 annual financial statements. The condensed consolidated interim financial statements and notes thereon do not include all of the information required for full set of financial statements prepared in accordance with HKFRSs.

The interim financial report is unaudited, but has been reviewed by the Company's Audit Committee. The interim financial report has also been reviewed by Crowe Horwath (HK) CPA Limited ("Crowe Horwath") in accordance with Hong Kong Standard on Review Engagements 2410 "Review of Interim Financial Information Performed by the Independent Auditor of the Entity" issued by the HKICPA. Crowe Horwath's independent review report to the Board of Directors is included on page 10 and 11.

The financial information relating to the financial year ended 31 December 2015 that is included in the interim financial report as comparative information does not constitute the Company's statutory annual consolidated financial statements for that financial year but is derived from those financial statements. Further information relating to these statutory financial statements disclosed in accordance with section 436 of the Hong Kong Companies Ordinance (Cap. 622) is as follows:

The Company has delivered the financial statements for the year ended 31 December 2015 to the Registrar of Companies as required by section 662(3) of, and Part 3 of Schedule 6 to, the Companies Ordinance.

The Company's auditor has reported on those financial statements. The auditor's report was unqualified; did not include a reference to any matters to which the auditor drew attention by way of emphasis without qualifying its report; and did not contain a statement under section 406(2), 407(2) or (3) of the Companies Ordinance.

2. CHANGES IN ACCOUNTING POLICIES

The HKICPA has issued a number of amendments to HKFRSs that are first effective for the current accounting period of the Group. Of these, the following amendments are relevant to the Group:

- Annual Improvements to HKFRSs 2012-2014 Cycle
- Amendments to HKAS 1 "Presentation of Financial Statements": Disclosure initiative

The Group has not applied any new standard or interpretation that is not yet effective for the current accounting period.

Annual Improvements to HKFRSs 2012-2014 Cycle

This cycle of annual improvements contains amendments to four standards. Among them, HKAS 34 "Interim Financial Reporting" has been amended to clarify that if an entity discloses the information required by the standard outside the interim financial statements by a cross-reference to the information in another statement of the interim financial report, then users of the interim financial statements should have access to the information incorporated by the cross-reference on the same terms and at the same time. The amendments do not have an impact on the Group's interim financial report as the Group does not present the relevant required disclosures outside the interim financial statements.

Amendments to HKAS 1 "Presentation of Financial Statements": Disclosure initiative

The amendments to HKAS 1 introduce narrow-scope changes to various presentation requirements. The amendments do not have a material impact on the presentation and disclosure of the Group's interim financial report.

3. SEGMENT REPORTING

Operating segments, and the amounts of each segment item reported in the condensed consolidated financial information, are identified from the financial information provided regularly to the Company's board of directors for the purposes of allocating resources to, and assessing the performance of, the Group's various lines of business and geographical locations.

Individually material operating segments are not aggregated for financial reporting purposes unless the segments have similar economic characteristics and are similar in respect of the nature of products and services, the nature of production processes, the type or class of customers, the methods used to distribute the products or provide the services, and the nature of the regulatory environment. Operating segments which are not individually material may be aggregated if they share a majority of these criteria.

a) Operating segment information

The Company's board of directors assesses the performance and allocates the resources of the Group as a whole, as all of the Group's activities are considered to be primarily dependent on the operation of provision of financing services business. Therefore, the Company's board of directors considers there is only one operating segment under the requirements of HKFRS 8 "Operating Segments". In this regard, no operating segment information is presented.

b) Geographic information

As over 90% of the Group's operations are in the People's Republic of China ("PRC"), no geographic information is presented.

4. NET INTEREST INCOME AND SERVICE INCOME

	For the six months ended 30 June		
	2016 <i>HK\$'000</i>	2015 <i>HK\$'000</i>	
Interest, guarantee and financing consultancy services income Pawn loans, loans receivable from micro-lending			
and money-lending	97,774	42,067	
Other loans receivable	256,532	279,543	
Financing guarantees		74	
	354,306	321,684	
Interest and handling expenses arising from:			
Bank loans	(241)	(2,796)	
Short-term borrowings	(20,655)	(18,204)	
Senior bonds	(11,943)	(10,971)	
Unsecured bonds due 2018	(2,469)	(313)	
Unsecured bonds due 2022	(9,691)	(1,734)	
Other finance costs	(6,752)	(6,266)	
	(51,751)	(40,284)	
Net interest income and service income	302,555	281,400	

The total amount of interest income on financial assets not at fair value through profit or loss during the six months ended 30 June 2016 was (including bank interest income) HK\$356,404,000 (six months ended 30 June 2015: HK\$324,700,000).

5. OTHER INCOME

	For the six months ended 30 June	
	2016 <i>HK\$'000</i>	2015 <i>HK\$'000</i>
Bank interest income Dividend income from available-for-sale investments Interest income from financial assets at FVTPL Income from government subsidies Available-for-sale investments: reclassified from equity — Gain on disposal (note 8) Gain on fair value change of financial assets at FVTPL — Change on fair value of financial assets at FVTPL Loss on redemption of convertible note Gain on fair value change of financial derivatives in respect of accumulator contract Gain on disposal of designated loan receivable (note 10(iv)) Exchange gain, net Others	2,098 178 207 15,694 105 108 - 348 6,782 593 2,194	3,090 294 - 12,144 857 - (1,192) - 5,861 1,757
	28,307	22,811

6. PROFIT BEFORE TAXATION

The Group's profit before taxation is arrived at after charging:

		For the six months ended 30 June	
		2016 <i>HK\$'000</i>	2015 <i>HK\$'000</i>
(a)	Staff costs (including directors' emoluments): Salaries, allowances and other benefits	21,034	19,087
	Equity-settled share-based payment expenses (see note (1) below) Contributions to defined contribution	1,767	1,669
	retirement plans	1,837	2,524
		24,638	23,280
(b)	Other items: Auditors' remuneration Depreciation of property, plant and equipment Amortisation of intangible asset Operating lease charges in respect of properties	570 1,229 66	560 1,258 –
	(see note (2) below) (Reversal)/provision of of undue liability and	3,796	3,702
	guarantee compensation Impairment losses	(59)	67
	 loans receivable available-for-sale investments (note 8) 	994 596	1,168
	Consultancy fee (see note (3) below)	8,582	6,889
	Equity-settled share-based payment expenses (see note (1) below)	5,865	5,455

Note:

- (1) Equity-settled share-based payment expense includes HK\$1,767,000 (six months ended 30 June 2015: HK\$1,669,000) relating to staff costs, which amount is also included in the total amount disclosed in note 6(a) for staff costs.
- (2) During the six months ended 30 June 2016, the Group paid operating lease charges (in respect of properties) of approximately HK\$710,000 and HK\$1,071,000 (six months ended 30 June 2015: HK\$756,000 and HK\$1,140,000) to 北京元長厚茶葉有限公司 and 北京東皇物業管理有限公司, respectively, of which a director of the Company is their legal representative. The directors of the Company are of the opinion that such transactions were conducted on mutually agreed terms in the ordinary course of business.
- (3) During the six months ended 30 June 2016, the Group paid consultancy fee of approximately HK\$1,302,000 and HK\$Nil (six months ended 30 June 2015: HK\$1,636,000 and HK\$62,000) to 北京天福號生態科技有限公司 and 北京天福號農莊有限公司, respectively, of which certain directors of the Company are their legal representative. The directors of the Company are of the opinion that such transactions were conducted on mutually agreed terms in the ordinary course of business.

7. INCOME TAX

	For the six months ended 30 June			
	2016 <i>HK\$'000</i>	2015 <i>HK\$'000</i>		
Current Tax Hong Kong Profits Tax PRC Enterprise Income Tax	57 74,954	62,626 —————————————————————————————————		
Deferred tax Reversal and origination of temporary differences	75,011 (193)	62,626 1,143		
	74,818	63,769		

(a) Hong Kong

The provision for the Hong Kong Profits Tax of the subsidiaries established in HK is calculated at 16.5% (2015: 16.5%) of the estimated taxable profit for the six months ended 30 June 2016.

No Provision for Hong Kong Profits Tax has been made as the Group has no income assessable for profits tax arising in Hong Kong for the six months ended 30 June 2015.

(b) The PRC

The provision for the PRC Enterprise Income Tax of the subsidiaries established in the PRC is calculated at 25% (2015: 25%) of the estimated taxable profits for the reporting period.

According to the prevailing PRC Enterprise Income Tax ("EIT") law and its relevant regulations, non-PRC-resident enterprises are levied withholding tax at 10%, unless reduced by tax treaties or similar arrangements, on dividends from their PRC-resident investees for earnings accumulated beginning on 1 January 2008. Undistributed earnings generated prior to 1 January 2008 are exempt from such withholding tax.

Under the Arrangement between the Mainland China and Hong Kong Special Administrative Region for the Avoidance of Double Taxation and the Prevention of Fiscal Evasion with respect to Taxes on Income and its relevant regulations, dividends paid by a PRC resident enterprise to its direct holding company in Hong Kong will be subject to withholding tax at a reduced rate of 5% (if the Hong Kong investor is the "beneficial owner" and owns directly at least 25% of the equity interest of the PRC resident enterprise for the past twelve months before the dividends distribution).

For the purpose of the interim financial report, the directors determined that the management of the Group can control the quantum and timing of distribution of profits of their PRC subsidiaries. Deferred tax liabilities are only provided to the extent that such profits are expected to be distributed in the foreseeable future.

(c) Deferred tax assets not recognised

Deferred tax assets in respect of unused tax losses carried forward are to be recognised to the extent that it is probable that future taxable profits will be available against which the unused tax losses can be utilised.

The Group has not recognised the deferred tax assets in respect of the tax losses of HK\$218,020,000 (at 31 December 2015: HK\$196,951,000) due to unpredictability to future profit streams. The unrecognised tax losses, mainly arising from companies incorporated in Hong Kong, can be carried forward indefinitely.

8. OTHER COMPREHENSIVE INCOME/(LOSS)

Components of other comprehensive income/(loss), including re-classification adjustments, are as follows:

		For the si ended 3	
	Note	2016 <i>HK\$'000</i>	2015 <i>HK\$'000</i>
Exchange differences on translation into presentation currency		(60,155)	1,285
Available-for-sale investments: Changes in fair value recognised during the period Reclassification adjustments for amounts		(640)	(2,332)
transferred to profit or loss: – gain on disposal – impairment losses	5 6(b)	(105) 596	(857)
Net movement in fair value reserve during the period recognised in other comprehensive loss		(149)	(3,189)
		(60,304)	(1,904)

9. EARNINGS PER SHARE

a) Basic earnings per share

The calculation of basic earnings per share is based on the profit attributable to equity shareholders of the Company of HK\$181,008,000 (six months ended 30 June 2015: HK\$176,488,000) and the weighted average number of 3,840,100,962 ordinary shares (six months ended 30 June 2015: 3,456,555,949 ordinary shares) in issue during the interim period.

b) Diluted earnings per share

The calculation of diluted earnings per share is based on the profit attributable to equity shareholders of the Company of HK\$181,008,000 (six months ended 30 June 2015: HK\$176,488,000) and the weighted average number of 3,848,001,307 ordinary shares (six months ended 30 June 2015: 3,473,574,979 ordinary shares).

10. LOANS RECEIVABLE

	At 30 June 2016 <i>HK\$'000</i>	At 31 December 2015 <i>HK\$'000</i>
Pawn loans receivable Loans receivable arising from: – Micro-lending	207,905 584,473	260,276 448,220
– Money-lending Designated loan receivable <i>(note (iv))</i> Other loans receivable	256,757 - 1,850,172	223,560 596,815 1,800,591
Less: Allowance for doubtful debts	2,899,307	3,329,462
Collectively assessedIndividually assessed	(7,924) (5,500)	(7,085) (5,500)
	(13,424)	(12,585)
	2,885,883	3,316,877
Amounts due within one year included under current assets Amounts due after one year included under	2,796,325	3,294,178
non-current assets	89,558	22,699
	2,885,883	3,316,877

10. LOANS RECEIVABLE (Cont'd)

Notes:

- i) Approximately HK\$2,634,626,000 (at 31 December 2015: HK\$3,098,817,000) of the Group's loans receivable were arising from the PRC and are denominated in Renminbi ("RMB"). The loans receivable in the PRC carry interest plus service charge at a monthly effective rate of 0.1% to 4.3% (at 31 December 2015: 0.1% to 3.0%), and the loans receivable in Hong Kong carry interest at a monthly effective rate of 1.0% to 3.0% (at 31 December 2015: 1.0% to 2.5%). As at 30 June 2016 and 31 December 2015, in the opinion of the Company's directors, the Group held collateral with value not less than the carrying amount of the loans receivable.
- ii) A typical loan generally has a term of 15 days to 15 years (at 31 December 2015: 30 days to 10 years).
- iii) A loan receivable from 中金佳晟投資基金管理 (北京)有限公司 ("中金佳晟"), of which certain directors of the Company were its key management personnel, was included in other loans receivable as at 31 December 2014, and those directors resigned as key management personnel on 20 April 2015. The carrying amount of loan receivable from 中金佳晟 as at 30 June 2016 was approximately HK\$530,470,000 (at 31 December 2015: HK\$377,904,000). The loan carried service charge at a monthly effective rate of 1.8% and, in the opinion of the Company's directors, the Group held collateral with value not less than the carrying amount of the loan. The directors of the Company are of the opinion that such transaction was conducted on mutually agreed terms in the ordinary course of business.

The income earned from 1 January 2015 to the date of resignation as the key management personnel of 中金佳晟, amounting to approximately HK\$7,353,000 is included in "Interest, guarantee and financing consultancy services income" *(note 4)*.

iv) During the year ended 31 December 2015, the Group lent an amount of RMB500,000,000 (equivalent to approximately HK\$596,815,000) through an asset management company to an independent third party. The designated loan receivable was secured by land held for development. This designated loan receivable bore interest at 7.5% per annum.

On 24 February 2016, the Group assigned this designated loan receivable with its risk and rewards to an independent third party at the consideration of RMB520,195,000 (approximately HK\$620,920,000), resulting in a gain of approximately HK\$6,782,000, which is included in "Other income" (note 5) in the consolidated statement of profit or loss.

10. LOANS RECEIVABLE (Cont'd)

a) Maturity profile

As at the end of the reporting period, the maturity profile of loans receivable, based on maturity date, is as follows:

	Pawn loans receivable <i>HK\$</i> *000	Loans receivable	At 30 June 20' Loans receivable arising from money- lending HK\$'000		Total <i>HK\$'000</i>	Pawn loans receivable <i>HK\$</i> 000	At Loans receivable arising from micro- lending HK\$'000	31 December 2 Loans receivable arising from money- lending HK\$'000	Other loans receivable HK\$'000	Total <i>HK\$*000</i>
Due within 1 month										
or on demand Due after 1 month but	4,915	38,026	118,850	699,189	860,980	19,199	5,431	37,011	515,297	576,938
within 3 months	27,121	78,276	4,580	217,442	327,419	62,367	12,772	32,900	285,842	393,881
Due after 3 months but within 6 months Due after 6 months but	16,977	50,160	53,625	269,994	390,756	44,558	74,960	39,050	440,235	598,803
within 12 months	158,892	382,909	48,647	640,146	1,230,594	134,152	355,057	91,900	559,217	1,140,326
Due after 12 months Allowance for doubtful debts	(2,079)	35,102 (5,845)	31,055 (5,500)	23,401	89,558 (13,424)	(2,603)	(4,482)	22,699 (5,500)	-	22,699 (12,585)
	205,826	578,628	251,257	1,850,172	2,885,883	257,673	443,738	218,060	1,800,591	2,720,062
Add: Designated loan receivable (see note (iv) above) – Due after 6 months										
but within 12 months										596,815
					2,885,883					3,316,877

10. LOANS RECEIVABLE (Cont'd)

b) Analysed by credit quality

	At 30 June 2016						At 31 December 2015					
		Loans	Loans					Loans	Loans			
		receivable	receivable					receivable	receivable			
		arising from	arising from	Designated				arising from	arising from	Designated		
	Pawn loans	micro-	money-	loan	Other loans		Pawn loans	micro-	money-	loan	Other loans	
	receivable	lending	lending	receivable	receivable	Total	receivable	lending	lending	receivable	receivable	Total
	HK\$'000	HK\$'000	HK\$'000	HK\$'000	HK\$'000	HK\$'000	HK\$'000	HK\$'000	HK\$'000	HK\$'000	HK\$'000	HK\$'000
Loans receivable that												
are not impaired												
 Neither past due nor impaired 	-	-	145,046	-	1,715,794	1,860,840	-	-	195,259	596,815	1,771,602	2,563,676
– Less than 1 month past due	-	-	13,210	-	109,567	122,777	-	-	10,850	-	1,158	12,008
– 1 to 3 months past due	-	-	32,900	-	7,876	40,776	-	-	2,966	-	6,088	9,054
 Over 3 months past due 	-	-	60,101	-	16,935	77,036	-	-	8,985	-	21,743	30,728
	-	-	251,257	-	1,850,172	2,101,429	_	-	218,060	596,815	1,800,591	2,615,466
		—										
Loans receivable that are												
impaired collectively												
– Not past due	207,905	574,608	-	-	-	782,513	260,276	447,265	-	-	-	707,541
 Less than 1 month past due 	-	4,833	-	-	-	4,833	-	955	-	-	-	955
- 1 to 3 months past due	-	5,032	-	-	-	5,032	-	-	-	-	-	-
- Over 3 months past due	-	-	-	-	-	-	-	-	-	-	-	-
- Allowance for doubtful debts	(2,079)	(5,845)	-	-	-	(7,924)	(2,603)	(4,482)	-	-	-	(7,085)
	_	_		_		_						
	205,826	578,628				784,454	257,673	443,738				701,411
								.15,150				
T.4.1	207.026	F70 C20	254.257		4.050.473	2.005.002	357 673	442.720	310.000	F0C 04F	1 000 501	2.216.077
Total	205,826	578,628	251,257	_	1,850,172	2,885,883	257,673	443,738	218,060	596,815	1,800,591	3,316,877

Loans receivable that were neither past due nor impaired relate to recognised and creditworthy borrowers for whom there was no recent history of default.

Loans receivable that were past due but not impaired relate to a number of independent customers that have a good track record with the Group. Based on past experience, management believes that no impairment allowance is necessary in respect of these balances as there has not been a significant change in credit quality and the balances are still considered fully recoverable.

11. ACCOUNTS RECEIVABLE

	At 30 June 2016 <i>HK\$'000</i>	At 31 December 2015 <i>HK\$'000</i>
Accounts receivable	84,841	51,409

All of the Group's accounts receivable were arising from the PRC and are denominated in RMB and are expected to be recovered within one year.

a) Ageing analysis

As at the end of the reporting period, the ageing analysis of accounts receivable, based on the revenue recognition date, is as follows:

	At 30 June 2016 <i>HK\$'000</i>	At 31 December 2015 <i>HK\$'000</i>
Within 1 month 1 to 3 months 3 to 6 months Over 6 months	18,701 24,645 24,343 17,152	11,109 16,299 18,200 5,801
	84,841	51,409

Accounts receivable are due within 30 days from the date of billing.

b) Accounts receivable that are not impaired

	At 30 June 2016 <i>HK\$</i> ′000	At 31 December 2015 <i>HK\$'000</i>
Neither past due nor impaired	18,701	11,109
Less than 1 month past due	14,261	8,295
1 to 3 months past due	18,527	12,832
4 to 6 months past due	20,683	16,727
Over 6 months past due	12,669	2,446

Accounts receivable that were neither past due nor impaired relate to a number of customers for whom there was no recent history of default.

Accounts receivable that were neither past due but not impaired relate to a number of independent customers that have a good track record with the Group. Based on past experience, management believes that no impairment allowance is necessary in respect of these balances as there has not been a significant change in credit quality and the balances are still considered fully recoverable.

12. INTERESTS RECEIVABLE

	At 30 June 2016 <i>HK\$'000</i>	At 31 December 2015 <i>HK\$'000</i>
Interests receivable	19,262	33,246

At 30 June 2016, approximately HK\$14,469,000 (at 31 December 2015: HK\$27,770,000) of the Group's interests receivable were arising from the PRC and are denominated in RMB. All of the interests receivable are expected to be recovered within one year.

As at 30 June 2016, included in interests receivable was approximately HK\$6,941,000 (at 31 December 2015: HK\$5,177,000) and HK\$Nil (at 31 December 2015: HK\$17,291,000) related to loan to 中金佳晟 and designated loan receivable, respectively. Details of the transactions are set out in note 10 to the financial statements.

i) Ageing analysis

As at the end of the reporting period, the ageing analysis of interests receivable, based on the revenue recognition date, is as follows:

	At 30 June 2016 <i>HK\$'000</i>	At 31 December 2015 <i>HK\$'000</i>
Within 1 month 1 to 3 months 3 to 6 months Over 6 months	15,709 1,387 338 1,828	15,455 9,867 7,473 451
	19,262	33,246

Interests receivable are due within 30 days from the date of billing (or on maturity date of loans receivable according to the relevant loan agreements).

12. INTERESTS RECEIVABLE (Cont'd)

ii) Interests receivable that are not impaired

	At 30 June 2016 <i>HK\$'000</i>	At 31 December 2015 <i>HK\$'000</i>
Neither past due nor impaired Less than 1 month past due 1 to 3 months past due 4 to 6 months past due Over 6 months past due	15,290 695 1,114 335 1,828	27,871 2,910 971 1,433 61
	19,262	33,246

Interests receivable that were neither past due nor impaired relate to a number of customers for whom there was no recent history of default.

Interests receivable that were past due but not impaired relate to a number of independent customers that have a good track record with the Group. Based on past experience, management believes that no impairment allowance is necessary in respect of these balances as there has not been a significant change in credit quality and the balances are still considered fully recoverable.

13. SHORT-TERM BORROWINGS

	Note	At 30 June 2016 <i>HK\$'000</i>	At 31 December 2015 <i>HK\$'000</i>
Borrowings under contractual agreements with: - 找銀子 - 理理貸 - 招財寶 - 小微財行 Borrowings from employees Other borrowings	a b c d e	38,987 - - 128,232 - 13,635	248,098 43,448 614,030 - 12,213 - 917,789

13. SHORT-TERM BORROWINGS (Cont'd)

a) 北京中金港資產管理有限公司 ("Zhongjingang") and 北京融信嘉資產管理有限公司 ("Rongxinjia"), both of which are subsidiaries of the Company, separately entered into a strategic cooperation agreement with an independent third party, which would establish and operate online lending platform (namely, "找銀子" or "Zhaoyinzi"), in the launch of internet finance so as to invite investors to invest in the loans receivable of the Group. In this regard, the Group shall assign all its rights and benefits in the invested receivables to the investors and shall guarantee the due recoverability of such receivables. At the expiry of the investment period, the Group shall repay all the proceeds received to the investors. During the six months ended 30 June 2016, the arrangement raised a net proceeds of approximately HK\$37,052,000 (at 31 December 2015: HK\$242,939,000) from this platform, with financing cost measured at an annualised rate of 11.5% (at 31 December 2015: 11.5%).

At the end of the reporting period, the fund raised under the arrangement were secured by certain of loans receivable of approximately HK\$37,052,000 (at 31 December 2015: HK\$267,316,000).

The amount of finance costs incurred during the period amounting to HK\$11,808,000 (six months ended 30 June 2015: HK\$7,529,000) is included in interest and handling expense (note 4).

b) The Group entered into a strategic cooperation agreement with another independent third party, which would establish and operate an integrated finance information service platform (namely, "理理貸" or "Li Li Dai"), in the launch of internet finance so as to provide investors to invest in the loans receivable of the Group. In this regard, the Group shall assign all its rights and benefits in the invested receivables to the investors and shall guarantee the due recoverability of such receivables. At the expiry of the investment period, the Group shall repay all the proceeds received to the investors. During the six months ended 30 June 2016, the arrangement raised a net proceeds of approximately HK\$Nil (at 31 December 2015: HK\$43,233,000) from this platform, with financing cost measured at an annualised rate of 10.0% (at 31 December 2015: 11.5%). The amount was fully repaid during the six months ended 30 June 2016.

At the end of the reporting period, the funds raised under the arrangement were secured by certain of loans receivable of approximately HK\$Nil (at 31 December 2015: HK\$43,233,000).

The amount of finance costs incurred during the period amounting to HK\$661,000 (six months ended 30 June 2015: HK\$6,127,000) is included in interest and handling expense (note 4).

c) During the year ended 31 December 2015, the Group raised short-term borrowings in a total of RMB507,000,000 from independent third parties through the online lending platform ("招財寶"), which is owned and operated by 上海招財寶金融信息服務有限公司, an independent third party. The loan is unsecured, bearing interest at 4.5% per annum and guaranteed by China United SME Guarantee Corporation ("Sinoguarantee"), which was an independent third party before becoming a substantial shareholder of the Company resulting from the allotment of shares.

The amount of finance costs incurred during the period amounting to HK\$4,409,000 (six months ended 30 June 2015: HK\$Nil) is included in interest and handling expense (note 4).

13. SHORT-TERM BORROWINGS (Cont'd)

d) During the six months ended 30 June 2016, Zhongjingang and Rongxinjia entered into a strategic cooperation agreement with another independent third party, which would establish and operate an integrated finance information service platform (namely, "小徽 財行" or "Xiaoweicaihang"), in the launch of internet finance so as to provide investors to invest in the loans receivable of the Group. In this regards, the Group shall assign all its right and benefits in the invested receivables to the investors and shall guarantee the due recoverability of such receivables. At the expiry of the investment period, the Group shall repay all the proceeds received to the investors. During the six months ended 30 June 2016, the arrangement raised a net proceed of approximately HK\$126,472,000 from this platform, with financing cost measured at an annualized rate of 11%.

At the end of the reporting period, the funds raised under the arrangement were secured by certain of loans receivable of approximately HK\$137,838,000.

The amount of finance costs incurred during the period amounting to HK\$3,515,000 is included in interest and handling expense (note 4).

e) The borrowings from employees represent the funds borrowed from its employees (together with their relatives or friends, the "Employees") based in Hong Kong for the development of its money lending business. The Group raised net proceeds of approximately HK\$Nil (at 31 December 2015: HK\$11,760,000), with financing cost measured at an annualized rate of 10% (at 31 December 2015: 10%). The borrowings from the Employees were not secured by any assets or guarantees. The amount was fully repaid during the six months ended 30 June 2016.

The amount of finance costs incurred during the period amounting to HK\$262,000 (six months ended 30 June 2015: HK\$172,000) is included in interest and handling expense (note 4).

- f) The short-term borrowings of approximately HK\$167,219,000 (at 31 December 2015: HK\$905,576,000) were arising from the PRC and are denominated in RMB.
- g) All the short-term borrowings are carried at amortised cost.

14. BANK LOANS

At 30 June 2016, the bank loans of the Group were repayable as follows:

		At 30 June 2016 <i>HK\$'000</i>	31 December 2015 <i>HK\$'000</i>
Within 1 year or on demand		58,502	75,745
At 30 June 2016, the bank loans were secur	red as follows	:	
	Note	At 30 June 2016 <i>HK\$'000</i>	At 31 December 2015 <i>HK\$'000</i>
Bank loans, secured – secured by the Group's bank deposits – secured by the Group's loan receivables	(i) (ii)	58,502	47,745 28,000
		58,502	75,745

- (i) As at 30 June 2016, bank loans of HK\$58,502,000 (at 31 December 2015: HK\$47,745,000) were secured by a bank deposit of HK\$59,204,000 (at 31 December 2015: HK\$48,342,000).
- (ii) As at 30 June 2016, bank loans of HK\$Nil (at 31 December 2015: HK\$28,000,000) were secured by certain of loan receivables of approximately HK\$Nil (at 31 December 2015: HK\$46,500,000).
- (iii) The bank loans of approximately HK\$58,502,000 (at 31 December 2015: HK\$47,745,000) were obtained in the PRC and denominated in RMB.
- (iv) All of the bank loans are carried at amortised cost.
- (v) All of the Group's bank loans are subject to the fulfilment of covenants commonly found in lending arrangements with financial institutions. If the Group were to breach the covenants, the bank loans would become payable on demand. The Group regularly monitors its compliance with these covenants. As at six months ended 30 June 2016, none of the covenants relating to the bank loans had been breached (at 31 December 2015: Nil).

15. SENIOR BONDS

On 5 March 2015, a subsidiary of the Company issued the 3-year senior guaranteed bonds ("Senior Bonds") at 99.33% in an aggregate nominal value of RMB300,000,000 which will mature on 5 March 2018. The bonds carry interest at the rate of 6.5% per annum. The interest is payable semi-annually in arrears on 5 March and 5 September each year.

The Senior Bonds are unconditionally and irrevocably guaranteed, jointly and severally, by the Company and Sinoguarantee.

Below collaterals were provided to Sinoguarantee:

- Mr. Cheung Siu Lam, the Company's controlling shareholder, has entered into a share charge in favour of Sinoguarantee, pursuant to which Mr. Cheung Siu Lam has pledged 750 million shares he owns in the Company to Sinoguarantee;
- the Company has entered into a share charge in favour of Sinoguarantee, pursuant to which it has pledged all of its shares in Zhongjingang to Sinoguarantee; and
- Zhongjingang, Rongxinjia, 北京惠豐融金小額貸款有限公司 and 北京中金投典 當行有限公司, all of which are subsidiaries of the Company, have each entered into an agreement to pledge certain receivables to Sinoguarantee of approximately HK\$526,715,000 as at 30 June 2016.

The directors of the Company considered that no derivatives were embedded in the Senior Bonds and it is appropriate to use amortised cost method to record the Senior Bonds in the consolidated statement of financial position.

Movements in Senior Bonds is analysed as follows:

	Original currency <i>RMB'000</i>	Shown as HK\$'000
At 1 January 2015 Issue of bonds Transaction costs Interest charged during the year Interest paid during the year Exchange realignment	297,990 (12,935) 22,774 (9,937)	372,041 (16,149) 28,097 (12,019) (16,737)
At 31 December 2015 and 1 January 2016 Interest charged during the period Interest paid during the period Exchange realignment	297,892 10,182 (9,723)	355,233 11,943 (11,606) (7,278)
At 30 June 2016	298,351	348,292

16. UNSECURED BONDS DUE 2018

The Company issued the three-year 5.5% coupon unlisted and unsecured bonds of an aggregate principal amount of HK\$58,000,000 ("Unsecured Bonds due 2018"), which are unsecured, bear interest at the coupon rate of 5.5% per annum and will mature in 2018. All of Unsecured Bonds due 2018 are carried at amortised cost. The Unsecured Bonds due 2018 are subject to the fulfillment of covenants relating to certain financial ratios, as are commonly found in lending arrangements. If the Group were to breach the covenants, Unsecured Bonds due 2018 would become payable on demand. The Group regularly monitors its compliance with these covenants. At 30 June 2016, none of the covenants relating to the Unsecured Bonds due 2018 had been breached.

Movements in the Unsecured Bonds due 2018 is analysed as follows:

	HK\$'000
At 1 January 2015 Issue of bonds Transaction costs Interest charged during the year Interest paid during the year	58,000 (5,800) 2,589 (1,677)
At 31 December 2015 and 1 January 2016 Interest charged during the period	53,112 2,469
At 30 June 2016	55,581

17. UNSECURED BONDS DUE 2022

The Company issued the seven-year 7.0% coupon unlisted and unsecured bonds of an aggregate principal amount of HK\$220,000,000 ("Unsecured Bonds due 2022"), which are unsecured, bear interest at the coupon rate of 7.0% per annum and will mature in 2022. All of Unsecured Bonds due 2022 are carried at amortised cost. The Unsecured Bonds due 2022 are subject to the fulfilment of covenants relating to certain of the Group's financial ratios, as are commonly found in lending arrangements. If the Group were to breach the covenants, Unsecured Bonds due 2022 would become payable on demand. The Group regularly monitors its compliance with these covenants. At 30 June 2016, none of the covenants relating to the Unsecured Bonds due 2022 had been breached.

Movements in the Unsecured Bonds due 2022 is analysed as follow:

	HK\$'000
At 1 January 2015 Issue of bonds Transaction costs Interest charged during the year Interest paid during the year	220,000 (27,400) 10,033 (7,988)
At 31 December 2015 and 1 January 2016 Interest charged during the period	194,645 9,691
At 30 June 2016	204,336

18. CAPITAL, RESERVES AND DIVIDENDS

(a) Dividends

i) Divdends payable to equity shareholders attributable to the interim period

	2016 <i>HK\$'000</i>	2015 <i>HK\$'000</i>
Interim dividend declared and paid after the interim period of HK1.05 cents per share (2015: HK1 cent per share)	40,321	38,621

The interim dividend has not been recognised as a liability at the end of the reporting period.

ii) Dividends payable to equity shareholders attributable to the previous financial year, approved and paid during the interim period:

	For the six months ended 30 June 2016 2015	
	HK\$'000	HK\$'000
Final dividend in respect of the previous financial year, approved and paid during the following interim period, of HK1.36 cents per share (six months ended 30		
June 2015: HK2.2 cents per share)	52,256	75,836

(b) Share capital

	No. of shares	HK\$'000
Ordinary shares, issued and fully paid: At 1 January 2016 Shares issued under share option scheme Shares repurchased	3,864,086,336 20,000,000 (44,030,000)	1,746,674 14,282 –
At 30 June 2016	3,840,056,336	1,760,956
At 1 January 2015 Shares issued under share option scheme Shares issued under subscription agreement <i>(note i)</i>	3,430,086,336 32,000,000 400,000,000	1,420,378 25,398 300,000
At 30 June 2015	3,862,086,336	1,745,776
At 30 June 2015	3,862,086,336	1,745

Note:

i) On 25 June 2015, the Company entered into a subscription agreement with Sinoguarantee whereby the Company allotted and issued 400,000,000 new shares (the "Allotment of Shares") at a subscription price of HK\$0.75 per subscription share to Sinoguarantee. The proceeds from subscription agreement was HK\$300,000,000.

18. CAPITAL, RESERVES AND DIVIDENDS (Cont'd)

(c) Purchase of own shares

During the interim period, the Company repurchased its own shares on The Stock Exchange of Hong Kong Limited as follows:

Month/year	Number of shares repurchased	Highest price paid per share HK\$	Lowest price paid per share HK\$	Aggregate price paid HK\$'000
January 2016 February 2016 March 2016 June 2016	26,234,000 12,102,000 3,416,000 2,278,000	0.53 0.53 0.63 0.66	0.51 0.51 0.61 0.65	13,762 6,372 2,132 1,484
				23,750

The repurchase was governed by section 257 of the Hong Kong Companies Ordinance. The total amount paid on the repurchased shares of \$23,750,000 was paid wholly out of retained profits.

(d) Equity settled share-based transactions

During the six months ended 30 June 2016 and 2015, no share options were granted under the Company's share option scheme.

20,000,000 and 45,000,000 options were exercised and lapsed (six months ended 30 June 2015: 32,000,000 and nil) during the six months ended 30 June 2016.

19. FAIR VALUE MEASUREMENT OF FINANCIAL INSTRUMENTS

a) Financial assets and liabilities measured at fair value

i) Fair value hierarchy

The following table presents the fair value of the Group's financial instruments measured at the end of the reporting period on a recurring basis, categorised into the three-level fair value hierarchy as defined in HKFRS 13 "Fair Value Measurement". The level into which a fair value measurement is classified is determined with reference to the observability and significance of the inputs used in the valuation technique as follows:

- Level 1 valuations: Fair value measured using only Level 1 inputs i.e. unadjusted quoted prices in active markets for identical assets or liabilities at the measurement date
- Level 2 valuations: Fair value measured using Level 2 inputs i.e. observable inputs which fail to meet Level 1, and not using significant unobservable inputs. Unobservable inputs are inputs for which market data are not available
- Level 3 valuations: Fair value measured using significant unobservable inputs

The Group engages independent professional valuers to perform valuations for its financial instruments, including the financial derivatives and financial assets at FVTPL which are categorised into Level 3 of the fair value hierarchy. Valuation reports with analysis of changes in fair value measurement are prepared by independent valuers at each interim and annual reporting date, and are reviewed by the financial controller and approved by the directors of the Company. Discussion of the valuation process and results with the financial controller and the directors of the Company is held twice a year to coincide with the reporting date.

Fair value measurements		
as at 30 June 2016		
categorised into		

	Fair value at 30 June 2016 <i>HK\$'000</i>	Level 1 <i>HK\$'000</i>	Level 2 <i>HK\$'000</i>	Level 3 <i>HK\$'000</i>
Recurring fair value measurement Financial assets: Available-for-sale equity				
securities – Listed Financial assets at FVTPL Financial liabilities:	22,316 48,086	22,316 15,086	-	33,000
Financial derivatives	145			145

19. FAIR VALUE MEASUREMENT OF FINANCIAL INSTRUMENTS (Cont'd)

a) Financial assets and liabilities measured at fair value (Cont'd)

i) Fair value hierarchy (Cont'd)

		as at	alue measurement 31 December 201 ategorised into	
	Fair value at 31 December 2015 <i>HK\$'000</i>	Level 1 <i>HK\$'000</i>	Level 2 <i>HK\$'000</i>	Level 3 <i>HK\$'000</i>
Recurring fair value measurement Financial assets:				
Available-for-sale equity securities – Listed	39,614	39,614	-	_
Financial asset at FVTPL Financial liabilities:	15,291	15,291	-	-
Financial derivatives	493		_	493

During the six months ended 30 June 2016, there were no transfers between Level 1 and Level 2, or transfers into or out of Level 3 (2015: nil). The Group's policy is to recognise transfers between levels of fair value hierarchy as at the end of the reporting period in which they occur.

ii) Information about Level 3 fair value measurements

	Valuation techniques	Significant unobservable inputs
Financial assets at FVTPL	Monte Carlo Simulations	Expected volatility from 22.05% to 37.49%
Financial derivatives	Monte Carlo Simulations	Expected volatility of 24.64% (at 31 December 2015: 20.28%)

The fair values of financial derivatives and financial assets at FVTPL are determined using Monte Carlo Simulations model and the significant unobservable inputs used in the fair value measurement is expected volatility.

As at 30 June 2016 and 31 December 2015, no sensitive analysis is performed on the financial derivatives and financial assets at FVTPL as the impacts are not significant to the Group's profit.

19. FAIR VALUE MEASUREMENT OF FINANCIAL INSTRUMENTS (Cont'd)

a) Financial assets and liabilities measured at fair value (Cont'd)

ii) Information about Level 3 fair value measurements (Cont'd)

The movements during the interim period in the balance of Level 3 fair value measurements are as follows:

Financial assets at FVTPL:	At 30 June 2016 <i>HK\$'000</i>	At 30 June 2015 <i>HK\$'000</i>
At 1 January Payment for purchases Changes in fair value recognised in profit or loss	33,000 –	- - -
At 30 June	33,000	_
Gain on fair value change of financial assets at FVTPL for the period included in profit or loss		
	At	At
Financial derivatives:	30 June 2016 <i>HK\$'000</i>	30 June 2015 <i>HK\$'000</i>
At 1 January Changes in fair value recognised in profit or loss	2016	2015
At 1 January Changes in fair value recognised in	2016 HK\$'000	2015 <i>HK\$'000</i>

The gain arising from the remeasurement of the financial derivatives and financial assets at FVTPL are presented in "Other income" in the consolidated statement of profit or loss.

b) Fair values of financial assets and financial liabilities carried at other than fair value

The carrying amounts of the Group's financial instruments carried at cost or amortised cost are not materially different from their fair values as at 31 December 2015 and 30 June 2016.

20. OPERATING LEASE COMMITMENTS

As lessee

At the end of the reporting period, the Group had total future minimum lease payments under non-cancellable operating leases falling due as follows:

	At 30 June 2016 <i>HK\$'000</i>	At 31 December 2015 <i>HK\$'000</i>
Within one year In the second to fifth year, inclusive	5,643 1,381	6,655 2,898
	7,024	9,553

The Group is the lessee in respect of its office premises and director's quarter held under operating leases. The leases typically run for an initial of one to five years, with an option to renew the lease when all items are renegotiated. None of the leases includes contingent rentals.

21. RELATED PARTY TRANSACTIONS

In addition to the transactions and balances disclosed elsewhere in this interim report, the Group had the following significant transactions with its related parties during the interim period:

a) Transactions with key management personnel of the Group

Remuneration for key management personnel of the Group is as follows:

	For the six months ended 30 June		
	2016 2016 HK\$'000 HK\$'00		
Key management personnel compensation: – Short-term benefits – Post-employment benefits – Equity compensation benefits	3,051 60 1,767	3,087 52 1,669	
	4,878	4,808	

Total remuneration is included in "staff costs" see note 6(a).

21. RELATED PARTY TRANSACTIONS (Cont'd)

b) Transaction with Sinoguarantee

	For the six months ended 30 June	
	2016 <i>HK\$'000</i>	2015 <i>HK\$'000</i>
Consultancy fee Guarantee fee	1,188 5,967	- 6,451

The directors of the Company are of the opinion that such transactions were conducted on mutually agreed terms in the ordinary course of business.

c) Transaction with associate

	For the six months ended 30 June		
	2016 20 <i>HK\$'000 HK\$'0</i>		
Interest income on provision of financing services		61	

The directors of the Company are of the opinion that such transaction was conducted on mutually agreed terms in the ordinary course of business.

d) Other financing arrangements

(i) The details of the amount due from a related party included in "Other receivables, deposits and prepayments" are as follows:

Name	Note	At 30 June 2016 <i>HK\$'000</i>	At 31 December 2015 <i>HK\$'000</i>
北京萬方達隆物業管理 有限公司 ("達隆物業")	(i), (ii)	351	358

Notes:

- i) The amount due from this related party is unsecured, non-interest-bearing and has no fixed terms of repayment.
- ii) Mr. Cheung Siu Lam, the non-executive director of the Company, is the legal representative of 達隆物業.

21. RELATED PARTY TRANSACTIONS (Cont'd)

d) Other financing arrangements (Cont'd)

(ii) The details of the amounts due to related parties included in "Other payables, deposits received and accruals" are as follows:

Name	Note	At 30 June 2016 <i>HK\$'000</i>	At 31 December 2015 <i>HK\$'000</i>
Sinoguarantee Lo Wan	(i), (ii) (i), (iii)	2,559 	3,804 20,400
		2,559	24,204

Notes:

- The amounts due to related parties are unsecured, interest-free and have no fixed terms of repayment.
- (ii) Sinoguarantee is a substantial shareholder of the Company.
- (iii) Ms. Lo Wan is a shareholder of the Company and the spouse of Mr. Cheung Siu Lam (a non-executive director of the Company).

22. APPROVAL OF THE UNAUDITED INTERIM FINANCIAL STATEMENTS

The unaudited condensed consolidated interim financial statements were approved and authorised for issue by the Board of the Company on 25 August 2016.

OTHER INFORMATION

DIRECTORS' INTERESTS AND SHORT POSITIONS IN THE SECURITIES OF THE COMPANY AND ITS ASSOCIATED CORPORATIONS

As at 30 June 2016, the following directors had or were deemed to have interests or short positions in the shares, underlying shares or debentures of the Company and its associated corporations (within the meaning of Part XV of the Securities and Futures Ordinance (the "SFO")) (i) which were required to be notified to the Company and The Stock Exchange of Hong Kong Limited (the "Stock Exchange") pursuant to Divisions 7 and 8 of Part XV of the SFO (including interests or short positions which they were taken or deemed to have under such provisions of the SFO); or (ii) which were required, pursuant to section 352 of the SFO, to be entered in the register referred to therein; or (iii) which were required to be notified to the Company and the Stock Exchange pursuant to the Model Code for Securities Transactions by Directors of Listed Companies (the "Model Code") contained in the Rules Governing the Listing of Securities on The Stock Exchange of Hong Kong Limited (the "Listing Rules"):

Long Positions in Shares and Underlying Shares of the Company

Name of Director	Capacity	Number of Ordinary Shares held	Underlying Shares Interested (Note 1)	Long Position in Shares and Underlying Shares to Issued Share Capital (Note 4)
Cheung Siu Lam	Beneficial owner of 1,720,044,240 ordinary shares and 1,000,000 underlying shares, family interest of 424,812,000 ordinary shares and 1,000,000 underlying shares (<i>Note 2</i>) and interest in controlled corporation of 86,400,000 ordinary shares (<i>Note 3</i>)	2,231,256,240	2,000,000	58.12%
Luo Rui	Beneficial owner	3,390,000	20,000,000	0.60%
Guan Xue Ling	Beneficial owner	-	2,000,000	0.05%
Cheung Chai Hong	Beneficial owner	75,140,000	-	1.96%

Notes:

- 1. The number of shares represents the shares in which the directors are deemed to be interested as a result of holding share options.
- 2. By virtue of the SFO, Cheung Siu Lam is deemed to be interested in 424,812,000 ordinary shares and 1,000,000 underlying shares held by his spouse, Lo Wan.
- 3. Arbalice Holdings Limited is beneficially owned as to 60% by Cheung Siu Lam and 40% by his spouse, Lo Wan. By virtue of the SFO, Cheung Siu Lam and Lo Wan are deemed to be interested in 86,400,000 shares held by Arbalice Holdings Limited.
- 4. The percentage is calculated based on the total number of issued shares as at 30 June 2016.

Aggragata

PERSONS WHO HAVE AN INTEREST OR SHORT POSITION WHICH IS DISCLOSEABLE UNDER DIVISIONS 2 AND 3 OF PART XV OF THE SFO AND SUBSTANTIAL SHAREHOLDERS

As at 30 June 2016, the register of substantial shareholders maintained under section 336 of the SFO shows that the Company had been notified of the following substantial shareholders' interests and short positions, representing 5% or more of the Company's issued share capital:

Long Positions in Shares and Underlying Shares of the Company

Name	Capacity	Number of Ordinary Shares held	Underlying Shares Interested (Note 1)	Aggregate Long Position in Shares and Underlying Shares to Issued Share Capital (Note 4)
Lo Wan	Beneficial owner of 424,812,000 ordinary shares and 1,000,000 underlying shares, family interest of 1,720,044,240 ordinary shares and 1,000,000 underlying shares (<i>Note 2</i>) and interest in controlled corporation of 86,400,000 ordinary shares (<i>Note 3</i>)	2,231,256,240	2,000,000	58.12%
China United SME Guarantee Corporation	Beneficial owner of 400,000,000 ordinary shares and 750,000,000 shares pledged by Cheung Siu Lam	1,150,000,000	-	29.93%

Notes:

- The number of shares represents the shares in which the substantial shareholder is deemed to be interested as a result of holding share options.
- 2. By virtue of the SFO, Lo Wan, being spouse of Cheung Siu Lam, is deemed to be interested in 1,720,044,240 ordinary shares and 1,000,000 underlying shares held by Cheung Siu Lam.
- 3. Arbalice Holdings Limited is beneficially owned as to 60% by Cheung Siu Lam and 40% by Lo Wan. By virtue of the SFO, Cheung Siu Lam and Lo Wan are deemed to be interested in 86,400,000 shares held by Arbalice Holdings Limited.
- 4. The percentage is calculated based on the total number of issued shares as at 30 June 2016.

Save as disclosed above, no persons, other than a director of the Company whose interests are set out above had registered interests in the share capital of the Company that was required to be recorded in the register under section 336 of the SFO.

SHARE OPTION

The Company adopted a share option scheme on 7 June 2004 (the "2004 Scheme") which was terminated on 6 June 2014. The Company adopted a new share option scheme (the "2014 Scheme") at the Company's annual general meeting held on 20 May 2014. Unless otherwise cancelled or amended, the 2014 Scheme will remain in force for 10 years from that date. As at the date of this report, no share options were granted under the 2014 Scheme since it was adopted.

Subsequent to the termination of the 2004 Scheme, no further option can be granted thereunder but in all other respects, the provisions of the 2004 Scheme shall remain in force and all options granted prior to such termination shall continue to be valid and exercisable in accordance therewith.

The following share options were outstanding under the 2004 Scheme and the 2014 Scheme for the six months ended 30 June 2016 (the "Reporting Period"):

Director	Date of offer	Exercise price <i>HK\$</i>	Outstanding at 1.1.2016	Granted during the period	Exercised during the period	Lapsed during the period	Outstanding at 30.6.2016	Exercise period	of the securities immediately before the date on which the options were offered HKS	Fair value of each option at the date of grant HK\$
Cheung Siu Lam	04.10.07	0.479	10,000,000	_	10,000,000	_	_	04.10.07 - 03.10.17	0.460	0.235
	22.10.10	0.359	1,000,000	-	-	-	1,000,000	22.10.10 - 21.10.20	0.360	0.216
Luo Rui	11.04.14	0.660	20,000,000	-	-	-	20,000,000	11.04.14 - 10.04.24	0.630	0.4624
Guan Xue Ling	22.10.10	0.359	2,000,000	-	-	-	2,000,000	22.10.10 - 21.10.20	0.360	0.216
Employees in	04.10.07	0.479	30,000,000	-	10,000,000	-	20,000,000	04.10.07 - 03.10.17	0.460	0.235
aggregate	22.10.10	0.359	3,000,000	-	-	-	3,000,000	22.10.10 - 21.10.20	0.360	0.216
Other eligible	11.04.14	0.660	45,000,000	-	_	45,000,000	-	11.04.14 - 10.04.16	0.630	0.1425
grantees	11.04.14	0.660	10,000,000	-	-	-	10,000,000	11.04.14 - 10.04.18	0.630	0.1998
	11.04.14	0.660	30,000,000	-	-	-	30,000,000	11.04.14 - 10.04.24	0.630	0.4623
	26.08.15	0.546	55,000,000	-	-	-	55,000,000	26.08.15 - 25.08.25	0.490	0.289

PURCHASE, SALE OR REDEMPTION OF THE COMPANY'S LISTED SECURITIES

During the six months ended 30 June 2016, the Company had bought back on the Stock Exchange a total of 44,030,000 shares. A total of 41,752,000 shares have been cancelled

Details of the buy-back of the shares of the Company are as follows:

Month of Buy-back	Number of Shares Bought Back	Highest Price Per Share HK\$	Lowest Price Per Share HK\$	Aggregate Purchase Price HK\$
January	26,234,000	0.5300	0.5100	13,761,460.60
February	12,102,000	0.5300	0.5100	6,371,741.00
March	3,416,000	0.6300	0.6092	2,132,360.40
June	2,278,000	0.6600	0.6500	1,484,117.00

Save as disclosed above, neither the Company nor any of its subsidiaries has purchased, sold or redeemed any of the Company's listed securities during the six months ended 30 June 2016.

PLEDGE OF SHARES BY THE CONTROLLING SHAREHOLDER

Mr. Cheung Siu Lam, the Company's controlling shareholder, has entered into a share charge in favour of Sinoguarantee, pursuant to which Mr. Cheung Siu Lam has charged 750 million shares he owns in the Company to Sinoguarantee. The pledge of shares is part of collaterals provided to Sinoguarantee for Sinoguarantee to provide unconditional and irrevocable guarantee to Senior Bonds issued by Golden Bauhinia Investment Holdings Company Limited (the "Issuer"), a wholly-owned subsidiary of the Company.

LOAN AGREEMENTS WITH COVENANTS RELATING TO SPECIFIC PERFORMANCE OF THE CONTROLLING SHAREHOLDER

Pursuant to terms and conditions of the Senior Bonds as stated above, at any time when the shareholding of the controlling shareholder beneficially own less than 50.1% of the issued share capital of the Company, the holder of any Bond will have the right, at such holder's option, to require the Issuer to redeem all, but not some only, of that holder's Bonds at 101 per cent of their principal amount.

INTERIM DIVIDEND

The Board is pleased to declare an interim dividend of HK1.05 cents per ordinary share of the Company for the six months ended 30 June 2016 (six months ended 30 June 2015: HK1 cent), to the shareholders of the Company whose names are on the register of members on Wednesday, 28 September 2016. The payment of interim dividend will be made on or about 11 October 2016.

CLOSURE OF REGISTER OF MEMBERS

For determining the entitlement to the interim dividend, the register of members of the Company will be closed from Monday, 26 September 2016 to Wednesday, 28 September 2016, both days inclusive, during which period no transfer of shares will be registered. In order to qualify for the interim dividend, all transfers of shares, accompanied by the relevant share certificates, must be lodged with the Company's share registrar, Tricor Tengis Limited, at Level 22, Hopewell Centre, 183 Queen's Road East, Hong Kong, for registration not later than 4:30 p.m. on Friday, 23 September 2016.

CORPORATE GOVERNANCE

The Company has complied with the Corporate Governance Code (the "CG Code") as set out in Appendix 14 of the Listing Rules throughout the Reporting Period, except for code provisions A.1.1, A.2.1, A.6.1 and E.1.2:

Code Provision A.1.1

Code provision A.1.1 of the CG Code stipulates that at least 4 regular Board meetings a year at approximately quarterly intervals with active participation of majority of directors, either in person or through other electronic means of communication.

The Company does not announce its quarterly results and hence not consider the holding of quarterly meetings as necessary.

Code Provision A.2.1

Code provision A.2.1 of the CG Code stipulates that the division of responsibilities between the chairman and chief executive should be clearly established and set out in writing.

The Board considers that the chairman's responsibilities are to manage the Board whereas the chief executive officer's responsibilities are to manage the Company's businesses. The responsibilities of the chairman and the chief executive officer respectively are clear and distinctive and hence written terms thereof are not necessary.

Code Provision A.6.1

Code provision A.6.1 of the CG Code stipulates that every newly appointed director of an issuer should receive a comprehensive, formal and tailored induction on appointment. Subsequently he should receive any briefing and professional development necessary to ensure that he has a proper understanding of the issuer's operations and business and is fully aware of his responsibilities under statute and common law, the Listing Rules, legal and other regulatory requirements and the issuer's business and governance policies.

There is currently no arrangement in place for providing professional briefings and training programmes to directors. Nevertheless, the directors are continually updated with legal and regulatory developments, and the business and market changes to facilitate the discharge of their responsibilities. The Company would consider to engage external legal and other professional advisers for providing professional briefings and training programmes to directors whenever necessary.

Code Provision E.1.2

Code provision E.1.2 of the CG Code stipulates that the chairman of the Board should attend the annual general meeting.

The chairman has not attended the last annual general meeting since he had another engagement which was important to the Company's business.

CHANGES IN INFORMATION OF DIRECTORS

Pursuant to Rule 13.51(B) of the Listing Rules, the changes in information of directors since the date of the 2015 annual report of the Company are set out below:

Name of Director	Details of Change
Tsang Kwok Wai	Retired as an independent non-executive director, chairman of the Audit Committee and the Remuneration Committee and member of the Nomination Committee at the conclusion of 2016 annual general meeting on 27 May 2016
Chan Wing Fai	Appointed as an independent non-executive director, chairman of the Audit Committee and the Remuneration Committee and member of the Nomination Committee on 27 May 2016

MODEL CODE FOR SECURITIES TRANSACTIONS BY DIRECTORS

The Company has adopted its own code of conduct regarding directors' dealings in the Company's securities (the "Company Code") on terms no less exacting than the Model Code as set out in Appendix 10 to the Listing Rules.

Specific enquiry has been made of all the directors and the directors have confirmed that they have complied with the Company Code throughout the six months ended 30 June 2016.

The Company has also established written guidelines no less exacting than the Model Code (the "Employees Written Guidelines") for securities transactions by employees who are likely to be in possession of unpublished price-sensitive information of the Company.

No incident of non-compliance of the Employees Written Guidelines by the employees was noted by the Company.

AUDIT COMMITTEE

The audit committee of the Company (the "Audit Committee"), which comprises three independent non-executive directors, has reviewed the interim results for six months ended 30 June 2016. The Audit Committee considered that the interim financial report for the Reporting Period is in compliance with the relevant financial reporting standards, requirement on the Listing Rules and Laws of Hong Kong, and the Company has made appropriate disclosures thereof. The main duties of the Audit Committee include the following:

• To review the financial statements and reports and consider any significant or unusual items raised by the chief financial officer or external auditors of the Company before submission to the Board.

China Financial Services Holdings Limited Interim Report 2016

- To review the relationship with the external auditors by reference to the work performed by the auditors, their fees and terms of engagement, and make recommendation to the Board on the appointment, re-appointment and removal of external auditors
- To review the adequacy and effectiveness of the Company's financial reporting system, internal control system and risk management system and associated procedures.

The Audit Committee provides supervision on the internal control system of the Group and reports to the Board on any material issues and makes recommendations to the Board

On behalf of the Board

Cheung Siu Lam

Chairman

Hong Kong, 25 August 2016