

ANNUAL REPORT 年報

2015

Vedan International (Holdings) Limited

味丹國際(控股)有限公司 Stock Code 股份代號:2317









Vedan International (Holdings) Limited has been listed on the Main Board of the Stock Exchange of Hong Kong since 2003. The Group is the leading producer of fermentation-based amino acids, food additive products and cassava starch-based industrial products in Asia. Our products are sold to food distributors, international trading companies, and manufacturers of food, paper, textile, and chemical products in Vietnam and other ASEAN countries, the PRC, Japan, Taiwan and several European countries. Most of our products are marketed under the VEDAN brand name.

Since the 1970s, our products have been marketed in Vietnam, the PRC, and other ASEAN countries. To accelerate market expansion, the Group established Vietnam Vedan in 1991 as our major production base. Since then, the Group's production has been undergoing continuous expansion due to strong growing demand. The Group is currently the largest MSG producer in the Southeast Asian region, and the largest supplier of lysine and cassava starch-based industrial products in Vietnam. In 1995, Vedan acquired a factory in Xiamen to focus on developing the PRC market. In 2004, the Group further acquired the assets and MSG business of Shanghai Vedan Foods Company Limited, which will be developed into its business operations center in the PRC, signifying its determination and commitment to become a major player in the PRC market. To ensure the Group has a stable supply of starch and a strong production platform for starch related products, Vedan Vietnam acquired Ve-Thai Tapioca-Starch Co. Ltd. in November 2005. In December the same year, Shandong Vedan Snowflake Enterprise Co., Ltd. was established and started production of GA in April 2006. Shandong Vedan Snowflake will play a crucial role in Vedan's global supply chain in the future, allowing it to meet the demand and to stabilise prices of raw materials, hence facilitate its business development strategy in the PRC.

自七十年代起,我們的味精產品即銷售到越南、 中國及其他東盟國家。為加快開拓市場,本集 團於一九九一年成立越南味丹作為主要的生產 基地,之後,業務不斷發展,生產規模也持續擴 大。目前,已是東南亞地區最大的味精生產廠 商。在越南國內則是最大的賴氨酸和澱粉工業產 品供應商。於一九九五年收購廈門茂泰廠以專注 於發展中國市場。更在二零零四年收購上海味 丹食品公司之資產及味精業務,作為其中國區 營運中心,務求全力開發中國市場。二零零五年 十一月味丹越南完成收購味泰木薯澱粉有限公 司,將為本集團提供穩定之澱粉供應,並加強澱 粉產品的生產基礎。同年十二月成立山東味丹雪 花實業有限公司,並於二零零六年四月開始生產 谷氨酸。未來,將成為味丹國際全球供應鏈中的 一個重要環節,讓集團進一步穩定原材料供應量 及價格,以配合其於中國的業務發展策略。

Leveraging on our production facilities located in Vietnam and the PRC, steady upstream supply of raw materials, our possessing of advanced fermentation production technology and other biochemical processing technology, coupled with the experienced management team, the Group boasts strong competitiveness over its peers.

憑藉我們位於越南和中國的生產設施、上游原材料的穩定供給,所擁有高級醱酵工藝技術以及其他高級生化加工技術,加上管理層團隊所擁有的豐富經驗和知識,本集團對所從事的行業享有優勢競爭力。

# **Corporate Information**

# 公司資料

#### BOARD OF DIRECTORS 董事會

#### Executive Directors 執行董事

楊頭雄 (Chairman 主席) YANG, Tou-Hsiung

YANG, Cheng 楊正

楊坤祥 (CEO 行政總裁) YANG, Kun-Hsiang

YANG, Chen-Wen 楊辰文 YANG, Kun-Chou 楊坤洲

#### Non-executive Directors 非執行董事

HUANG, Ching-Jung 黃景榮 CHOU, Szu-Cheng 周賜程

#### Independent Non-executive Directors 獨立非執行董事

CHAO, Pei-Hong 趙培宏 柯俊禎 KO. Jim-Chen 陳忠瑞 CHEN, Joen-Ray HSIEH, Lung-Fa 謝龍發

#### AUTHORISED REPRESENTATIVES 法定代表

楊頭雄 YANG. Tou-Hsiung 楊坤祥 YANG, Kun-Hsiang

#### COMPANY SECRETARY 公司秘書

WONG, Wai Yee, Ella 黃慧兒

#### AUDITOR 核數師

PricewaterhouseCoopers 羅兵咸永道會計師事務所 22nd Floor, Prince's Building, Central, Hong Kong 香港中環太子大廈22樓

#### LEGAL ADVISORS 法律顧問

Deacons 的近律師行 5th Floor, Alexandra House, 18 Chater Road, Central, Hong Kong 香港中環遮打道18號歷山大廈5樓

#### REGISTERED OFFICE 註冊辦事處

Century Yard, Cricket Square, Hutchins Drive P.O. Box 2681 GT, George Town Grand Cayman **British West Indies** (up to 19 December 2016 至二零一六年十二月十九日)

P.O. Box 10008 Willow House, Cricket Square Grand Cayman KY1-1001 Cayman Islands (with effect from 20 December 2016 二零一六年十二月二十日生效)

#### BRANCH SHARE REGISTRAR 股份過戶登記分處

Tricor Tengis Limited 卓佳登捷時有限公司 Level 22, Hopewell Centre, 183 Queen's Road East, Hong Kong 香港皇后大道東183號合和中心22樓

#### PRINCIPAL PLACE OF BUSINESS 主要營業地點

#### Vietnam Office 越南辦事處

National Road 51, Hamlet 1A, Phuoc Thai, Long Thanh District, Dong Nai Province, Vietnam 越南同奈省 隆城縣福泰社 51國道旁第1A邑

#### Shanghai, China Office 中國上海辦事處

No. 518 Lianying Road, Chedun Town, Songjiang District, Shanghai, PRC 中國上海市松江區車墩鎮聯營路518號

#### Shandong, China Office 中國山東辦事處

Xuehua Industry Park, Wangyin, Jining High-tech Industrial Development Zone, Shandong Province, PRC 中國山東省 濟寧高新技術開發區 王因鎮雪花工業區

#### Xiamen, China Office 中國廈門辦事處

568, North Tong Ji Road, Tong-An District, Xiamen City, Fuiian Province, PRC 中國福建省廈門市 同安區同集北路568號

#### Taiwan Office 台灣辦事處

18 Jinhua Street, Shalu, Taichung, Taiwan, ROC 台灣台中市 沙鹿區錦華街18號

#### Hong Kong Office 香港辦事處

Level 54, Hopewell Centre, 183 Queen's Road East, Hong Kong 香港皇后大道東183號 合和中心54樓

#### **CAYMAN ISLANDS SHARE REGISTRAR** 開曼群島股份過戶登記處

Royal Bank of Canada Trust Company (Cayman) Limited 4th Floor, Royal Bank House 24 Shedden Road, George Town Grand Cayman KY1-1110 Cayman Islands (up to 19 December 2016 至二零一六年十二月十九日)

Tricor Services (Cayman Islands) Limited P.O. Box 10008 Willow House, Cricket Square Grand Cayman KY1-1001 Cavman Islands (with effect from 20 December 2016 二零一六年十二月二十日生效)

#### INTERNET ADDRESS 互聯網網址

Website 網址: www.vedaninternational.com Email address 電郵地址: vdi@vedaninternational.com

Stock Code 股份代號 The Stock Exchange of Hong Kong Limited 香港聯合交易所:2317 Bloomberg 彭博: 2317.HK Reuters 路透: 2317.HK

截至十二月三十一日止年度 For the year ended 31 December

		2016 US\$′000 千美元	2015 US\$'000 千美元	Difference 差異
Revenue	收益	327,640	327,821	0%
Gross profit	毛利	79,030	60,703	30.2%
Profit for the year	本年度溢利	22,233	11,830	87.9%
Profit attributable to owners	擁有人應佔溢利	22,501	12,095	86.0%
Basic earnings per share	每股基本盈利	1.48 US cents美仙	0.79 US cents美仙	
Diluted earnings per share	每股攤薄盈利	1.48 US cents美仙	0.79 US cents美仙	
Final dividend proposed per share	擬派每股末期股息	0.837 US cents美仙	0.301 US cents美仙	
Total dividends paid and	已付及擬派			
proposed per share	每股股息總額	1.478 US cents美仙	0.476 US cents美仙	

#### PROFIT/(LOSS) ATTRIBUTABLE TO OWNERS

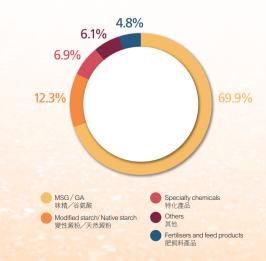
# 擁有人應佔溢利/(虧損)

in US\$'000 千美元 25,000 22,501 20,000 15,000 12,095 10,000 5,000 (2,434)Ω -5,000 2014 2015 2016

#### **REVENUE BY PRODUCTS**

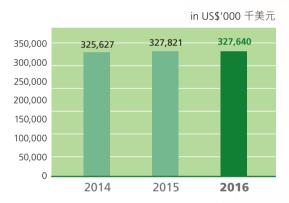
## 按產品分類之收益

12 months ended 31 Dec 2016 截至二零一六年十二月三十一日止十二個月



#### **REVENUE**

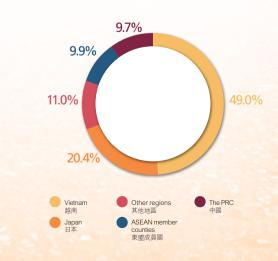
## 收益



# **REVENUE BY GEOGRAPHIC LOCATION** 按地區分類之收益

12 months ended 31 Dec 2016

截至二零一六年十二月三十一日止十二個月







# Chairman's Statement 主席報告書

Armed With Modern
Technology And Sound
Management, We Have
Successfully Created A
Number Of Quality Products
To Cater To The Consumers'
Tastes And Demands.

憑著現代科技設備 與管理,我們開創多種 優質產品,以迎合 消費者的口味和要求。

Yang, Tou-Hsiung 楊頭雄 Chairman主席

Long-established in Asia, Vedan International (Holdings) Limited is a premier manufacturer of fermentation-based amino acids, food additive and cassava starch-based products. Its prominent reputation has been built on the quality manufacture of MSG, a key food additive lying at the heart of the unique tastes of Asia's two billion consumers. The Group's vision of the future is simple: to expand and enrich its markets across the Asian region while developing new products for the demand of consumers.

味丹國際(控股)有限公司立足亞洲,是以醱酵生產技術生產氨基酸、食品添加物和木薯澱粉類產品的知名生產商。味丹國際的成功奠基於其生產優質的味精產品上,而此主要食品添加物在亞洲二十億消費群眾的口味中佔有重要地位。集團未來的目標:拓展及加強亞洲市場,發展新產品,以滿足消費者的需求。

## Chairman's Statement

# 主席報告書

In 2016, the global economy remain troubled by uncertainties brought by Brexit, the outcome of the US presidential election, the changing market and economic conditions in the PRC, and interest rate hike by the Federal Reserve in the US, consequently resulting in fluctuations in international exchange rates and interest rates. The unstable situation in the Middle East and Europe also added uncertainties to the market. Nonetheless, material and energy costs of the Group's Vietnam factory have remained relatively stable during the year; hence production costs have gradually stabilised and facilitated higher overall profitability. Still, the price competition affecting various markets that the Group operates in has shown no sign of abating, which not only affected these major markets but also the Group's revenue and profitability. To cope with such situations, the Group has switched its focus to stabilising costs and actively expanding its businesses by strengthening sales efforts and developing new products with the ultimate aim of boosting profitability.

二零一六年全球的經濟環境,隨著英國脱歐、美 國總統大選結果與中國景氣變化,加上美元升息 等不穩定因素,引至國際匯率及利率的波動,加 上中東與歐洲局勢的不穩定,此等不確定因素使 市場景氣仍籠罩於陰晴不定的氛圍中。然而,集 團越南廠於期內之能源與原料價格尚屬穩定, 致使生產成本得以逐漸回穩,獲利得以提升。雖 然如此,集團的各類產品於市場上的價格競爭卻 持續衝擊集團各主要市場及影響集團的營收與 獲利。有鑑於此,集團今年的主要營運重點為致 力穩定成本,積極拓展業務,加強銷售力度與開 發新產品等,以開創更高的利潤空間。

Looking at the Group's operations and profit for 2016, turnover amounted to approximately US\$327,000,000 during the year, which is similar to the last corresponding period though dipping slightly by US\$181,000 year-on-year. Although the competitiveness of the Group's production operations has improved, and the overall sales volume of its products has recorded growth in most regions, the Group's total revenue has declined modestly, mainly due to persistent price competition in the international market which dragged down the selling price of various products and affected the Group's revenue growth. Nonetheless, the Group's gross profit grew substantially by 30.2% over the previous year to US\$79,030,000, benefitting from the decline in overall production cost resulting from generally stable material and energy costs. Net profit of the Group increased by US\$10,403,000 to US\$22,233,000, and net profit margin stood at 6.8%.

綜觀集團於本年(二零一六年)之營運與獲利, 年內營業額約327,000,000美元,與上年同期持 平,略降181,000美元。雖然集團生產競爭力回 升,而且大部份區域與產品銷售數量均有增加, 但總營收略為下滑,主要由於國際市場上價格 的持續競爭,以致多類產品項售價下滑,影響業 績增長。然而,集團受惠整體原料價格與能源成 本穩定,使整體生產成本下降,全年毛利額達 79,030,000美元,較上年大幅提升30.2%。淨利 為22,233,000美元,較上年增加10,403,000美 元,淨利率6.8%。

# Chairman's Statement 主席報告書

In terms of major geographical markets and segment performance, in Vietnam, the economy has been on the road to recovery and together with the stabilised energy and material costs, thus enhanced competitiveness of its products. Revenues of various products of the Group including hydrochloric acid, soda, modified starch and maltose recorded increases. However, the sales progress of MSG products has been affected by continuous import, and the unfavourable climate in Vietnam in the first half of the year also hindered the sales of fertiliser. All of these factors impacted the overall performance of the Vietnam operation, which recorded a year-on-year decline in revenue of 5.3%. In respect of the PRC operation, due to the slowdown in economic growth, depreciation of the RMB, along with weakening market demand and intense competition, the Group recorded a yearon-year revenue drop of approximately 7.6%. On the other hand, revenue from the Japan market grew by 4.1% year-on-year due to sales increases from MSG and modified starch. The reduction in production cost combined with the increasing competitiveness of MSG and modified starch in the market during the year have also led to growth in revenue from the ASEAN and European markets of approximately 11%. The US market saw higher growth in revenue as well from the sales increases in MSG and modified starch when compared with the previous year, underpinned by rising revenue from MSG and maltose.

綜觀集團各主要市場與業務經營分析,在越南 市場,雖然經濟景氣緩步復甦,配合越南廠能源 成本與原料價格穩定,產品競爭力提升,使多項 產品之銷售,包括鹽酸、蘇打、變性澱粉與麥芽 糖等產品營收均錄得增長,但味精產品因持續 受到進口產品衝擊,影響集團銷售進度。同時, 受越南今年上半年氣候因素影響,肥料銷售亦受 到阻礙;致使越南整體區域內業績較上年同期 下滑5.3%。然而,集團在中國區的營運,因經濟 景氣趨緩與人民幣貶值及受到市場需求下滑與 競爭的影響,使營收較上年同期下滑約7.6%。 另外,就日本市場的營運而言,受惠味精與變性 澱粉的銷售增長,集團銷售於日本市場的業績較 上年同期上升4.1%。而東盟與歐洲市場於期內 受惠生產成本下降,味精與變性澱粉之市場競爭 力提升,致今年此等地區之業績較上年明顯上升 約11%。除此之外,美國市場也因為味精與麥芽 糖的業績提升,使今年該地區業績亦較上年有較 大幅度的成長。

As for the performance of the Group's products, although revenue from its leading product, mainly MSG-related products, decreased due to price competition, its profit rose year-on-year benefitting from stabilised energy and material costs, enhanced competitiveness and greater contribution from stronger brand and distribution channels. Revenue of modified starch, another key product of the Group, increased as compared with the previous year owing to the Group's ability to stabilise its cost, secure new customers and realise product synergy. In respect of hydrochloric acid and soda, which are under the specialty chemicals segment produced by the Group, revenue of such products recorded steady growth when compared with the previous year, and can be attributed to more stable demand for fundamental chemicals in Vietnam as market sentiment in the country gradually improved. Regarding the Group's fertiliser products, the drought and soil salinisation that occurred in Vietnam in the first half of the year affected domestic demand. Overseas sales also dropped notably due to intense product and market competition which caused the price of similar products to fall. However, thanks to the growing demand and increasing sales of amylase in Vietnam, as well as the Group's effective marketing channels and strategies, sales from its new maltose plant soared by 60.5% year-on-year and its profit also gradually increased. The new plant has not only served as another revenue growth driver, but has also enhanced the production efficiency of the Group's existing maltose plant and diversified its starch business.

就以產品別分析而言,集團主要的味精相關產 品,雖然營收因受市場價格競爭的影響而下滑, 但由於能源與原料價格穩定,競爭力提升,加上 品牌與通路的強化所造成的貢獻,獲利較上年有 所提升。集團另一項重要的變性澱粉產品,除受 惠於穩定的成本外,亦成功開發新客戶,發揮產 品綜效,使該產品業績較上年有所成長。另外, 在特化產品中的鹽酸與蘇打產品,因越南景氣的 逐漸提升,對基礎化學品有穩定需求,公司生產 之鹽酸與蘇打業績也有穩健的成長。而集團的肥 飼料產品,受到越南今年上半年的乾旱與土壤鹽 化影響,內銷市場需求下降,加上市場上產品競 爭激烈及外銷市場因同類產品價格下滑,市場競 爭激烈,致銷售額較上年大幅減少。此外,集團 有鑒於越南市場對澱粉糖的需求與產銷情勢, 所增設之麥芽糖廠,因行銷通路與策略得宜,今 年麥芽糖之營業額較上年大幅增加60.5%,其獲 利也逐步提升,除增加營收之動能外,可更充分 發揮現有糖漿廠之生產效率,使集團之澱粉事業 更加多元化發展。

# **Chairman's Statement**

# 主席報告書

During the year, driven by an improved cost structure and strengthened businesses, the Vietnam plant of the Group has gradually gained profit growth momentum. However, threats arising from currently intense price competition among various products have continued to grow, while overall economic uncertainties also linger in the operating environment. To cope with these challenges, the Group will review its strategies and mechanisms on a timely basis and adopt a more flexible raw material procurement procedure, as well as improve production technologies. Such actions will help stabilise costs and maintain the competitiveness of its production capabilities. It is noteworthy that the Vietnam Government has entered into a number of free-trade agreements which are expected to boost mid-to-long-term economic growth. In the area of sales and marketing, the Group will seize opportunities to expand in the Vietnam market, while also focus on emerging markets with development potential as well as strengthen its distribution channels. For the mature channels, the Group will integrate its marketing strategies and expand its sales channels in order to realise the full potential of its sales network. It will also increase R&D efforts on new products and introduce new products to raise brand awareness. As for the PRC operation, in addition to bolstering its business development team, the Group will continue to expand in regional markets and develop new products with higher gross profit. The Group will also review and identify potential acquisitions and strategic collaborations in projects, leverage its geographical reach and international experience, and establish overseas business presence in order to improve its operational efficiency and broaden its revenue streams.

年內,集團越南廠主要在成本改善與業務強化 的驅動下,獲利動能逐漸升溫。雖然如此,現階 段各類產品在市場上的價格競爭態勢仍未見趨 緩,總體經濟的不確定因素仍充滿在經營的環境 中。面對此環境變化,集團將隨時檢討應變策略 與機制,採取更靈活的原料採購模式與持續提升 生產技術,以期穩定成本,維持生產競爭力。另 一方面,越南政府已簽訂多項自由貿易協定,預 期將會帶動中長期經濟發展之潛力。有鑒於此, 集團將把握機會,在行銷業務方面,精耕越南本 地市場, 並著力於具潛質空間之新興市場, 強化 通路架構,對於已成熟的通路,將再整合集團的 行銷策略,深耕銷售網絡,以發揮通路價值。同 時,集團將強化研發新產品與藉由規劃導入相關 新產品之銷售,延伸品牌的加乘效果。而在中國 區的營運,除了再強化業務團隊,將再努力於區 域市場之精耕與開發高毛利新產品。此外,集團 也將繼續檢討尋找各項併購或策略聯盟合作的 項目,結合地緣利基與國際經驗,思考佈局海外 據點,以期擴張經營綜效及增加盈利。

# Chairman's Statement 主席報告書

We realise that the uncertain global economic conditions and operating environment will present many growth opportunities, but also tough challenges to the Group's operations. In the face of these variables, the Group will conduct in-depth planning and reviews, as well as formulate relevant strategies to capture opportunities and overcome the challenges ahead. Looking at 2017, the Group believes that the competitiveness of its production operations has gradually improved. This, plus an open market in Vietnam and presently stable economic growth across the region have raised the operation team's confidence in promoting sales and further expanding into different business sectors. As the Group enters a stable phase in the business cycle, it has observed signs of an upswing as its operation develops and advances. Recognising the ever-changing operating environment and the opportunities presented to the Company, as well as the responsibilities on its shoulders, the management at all levels will execute strategies devised by the Group in a proactive, pragmatic and prudent manner, with the aim of achieving breakthroughs and growth in both results and operations.

我們深刻體會到目前全球的經濟形勢與經營環 境仍充滿不確定性,對集團的營運而言,雖然仍 有許多成長機會,但確實也存在諸多挑戰。面對 此等變數,集團將作更深入的檢討與規劃,並擬 訂相關的策略以掌握時機及對應迎面而來的挑 戰。展望二零一七年,集團相信我們的生產競爭 力將穩步提升,且面對越南開放的市場與經濟穩 定的成長現況,經營團隊更有信心在業務銷售方 面得以發揮,同時將有機會對於各事業領域的發 展,進行更進一步的拓展。集團也相信,在此良 性循環之下,經營將持續朝向正面與進步的發展 方向。而集團的各級主管同仁亦深切體會處於多 變的環境中,公司的契機與所肩負之責任,將會 以開創的眼光與積極的態度,務實並謹慎地來執 行集團擬具之各項營運策略,以期對集團的業績 與經營有更高的突破與發展。

By Order of the Board Yang, Tou-Hsiung Chairman

Hong Kong, 28 March 2017

承董事會命 *主席* 楊頭雄

二零一七年三月二十八日



As a successful long-term player in a market with significant entry barriers, Vedan International has distinct competitive advantages that add real value to its products. With advanced expertise in large-scale fermentation technology, starch processing conversion technology and chemical and electrochemical technology, Vedan International is developing new products which represent the latest breakthroughs in industrial science and look set to be major profit drivers in the future.

味丹國際所從事的產業入行 屏障高,而集團能長期屹立 其中,是因為本身獨特的競 爭優勢能附加真正的價值 於產品中。擁有大規模之酸 酵、澱粉加工轉換、化學和 電解化學等先進技術,味 國際不斷發展突破產業科學 的新產品,為未來盈利創造 強勁的動力。

#### **BUSINESS OVERVIEW**

In 2016, the recovery of the global economy continued to be sluggish, mainly because the pace of growth of developed countries including the US, Japan and Europe fell below expectations, the PRC economy has undergone a fundamental shift, political and economic conditions in Europe and the Middle East were unstable and the growth momentum of emerging markets slowed down. In addition, uncertainties brought by the course of Brexit after the referendum in June and other variables in the global economy have affected the financial markets, global trading and the confidence of consumers and investors. In 2016, global economic growth dropped to 2.4%, the lowest since the global financial tsunami in 2008.

Vietnam's Gross Domestic Product (GDP) grew 6.21% in 2016, lower than 6.68% in 2015, mainly due to weather change. In the first half of the year, Vietnam suffered from severe drought and soil salinisation, hence forestry and aquaculture only increased 1.36%, the lowest in five years, which dragged down the overall GDP growth. During the year, the Consumer Price Index (CPI) in Vietnam climbed to 2.66%, with prices of food and beverage products up around 2%. Besides, Vietnam recorded a trading surplus with foreign capital flowing into the country, so its foreign exchange reserve surged to a historical high of US\$41 billion, which can help to stabilise the exchange rate of the Vietnam Dong. The country's economic growth target for 2017 is 6.7%, and is expected to exceed the growth in 2016.

The Group's revenue for the year under review amounted to approximately US\$327,640,000, which was US\$181,000, slightly lower than in the previous year. Its gross profit of US\$79,030,000 leaped 30.2% or US\$18,327,000 above the previous year with overall gross profit margin up from 18.5% of the pervious year to 24.1% in 2016. The Group's net profit for the year also surged US\$10,403,000 or 87.9% year-on-year to US\$22,233,000 with net profit margin up from 3.6% of the pervious year to 6.8%. The profit growth during the period was mainly attributable to: 1) stable material and energy costs, 2) continuous strengthening of the brand and channels, and 3) a higher export market share. These factors are also likely to bolster the Group's operating performance in 2017. Although material and energy costs are expected to rise and in fact have slightly increased, the Vietnamese government has signed several free trade agreements. As the market has increasingly become more open, the economy in Vietnam is expected to rebound gradually. Therefore, the Group will strive to maintain steady performance in its operations, and the management is prudently optimistic about its business prospects in the nearterm future.

#### 一, 業務總覽

二零一六年,全球經濟景氣復甦乏力,主要 受美日歐等先進國家恢復表現未如預期、 中國經濟景氣變化、歐洲與中東政經局勢 不穩定、新興市場增長放緩等因素影響, 加上英國於六月脱歐所帶來的不確定性, 全球經濟仍存在多項變數,衝擊金融市場 及全球貿易,影響消費者與投資人信心。 二零一六年全球經濟增長下跌至2.4%,創 二零零八全球金融海嘯以來的新低點。

越南二零一六年生產總值(GDP)增長率為 6.21%,低於二零一五年的6.68%,主要受 到天氣變遷影響。越南今年上半年遇嚴重 乾旱及土壤鹽化,林業與水產業僅微幅上 升1.36%,為5年來最低,拖累總體國內生 產總值(GDP)的增長。年內,越南的消費者 物價指數(CPI)增至2.66%,食品及飲料業 物價上升約2%。另外,越南今年貿易為順 差、加上外資湧入,以致外匯存底創歷史新 高達410億美元,有助於穩定越南盾匯率。 二零一七年越南經濟增長目標為6.7%,預 料將高於二零一六年。

集團今年營收約327.640.000美元,比上 年同期稍微下降181,000美元。集團毛利 為79,030,000美元,比上年增長30.2% 或 金 額 18,327,000 美 元。集 團 整 體 毛 利 率由18.5%上升至24.1%,集團淨利為 22,233,000美元,較上年增長87.9%或 10,403,000美元,淨利率由3.6%上升至 6.8%。獲利顯著增長主要由於下列幾個因 素:1)原料價格與能源成本穩定。2)持續 的品牌與通路強化。3)外銷市場份額提升 等影響,這些因素或將繼續影響二零一七 年的經營表現。雖然目前可以預測原料與 能源的價格已經輕微上升,但隨著越南政 府已簽署多項自由貿易協定及市場再多方 開放,預料越南經濟景氣將逐漸回升,集 團將努力穩定而務實的營穩策略。管理層 對業務前景保持審慎樂觀的態度。

# 管理層討論及分析

#### **II. BUSINESS ANALYSIS**

#### 二, 營業分析

#### i. Sales Analysis by Market

### (一) 市場銷售分析

Unit: US\$'000	單位:千美元	元

					2015 二零一五年		Difference 差異	
		Amount	%	Amount	%	Amount	%	
Area	地區	金額	%	金額	%	金額	%	
Vietnam	越南	160,615	49.0%	169,527	51.7%	-8,912	-5.3%	
Japan	日本	66,793	20.4%	64,176	19.6%	2,617	4.1%	
The PRC	中國	31,853	9.7%	34,480	10.5%	-2,627	-7.6%	
ASEAN	東盟	32,422	9.9%	28,992	8.8%	3,430	11.8%	
Other regions	其他	35,957	11.0%	30,646	9.4%	5,311	17.3%	
Total	合計	327,640	100.0%	327,821	100.0%	-181	-0.1%	

#### 1. Vietnam

During the year under review, the Group's turnover in Vietnam market dropped by 5.3% or US\$8,912,000 to approximately US\$160,615,000. The sales of modified starch and amylase products increased this year, but other products were continuously imported from overseas, so the market prices were chaotic with intense competition and the average selling price of various products declined as a result. The extended influence of El Nino in the previous year leading to drought and soil salinisation in different places in the first half of the year has caused considerable damage to the crops in Vietnam, and drastically affected local agriculture. The Group's fertiliser and feed product sales in Vietnam have notably decreased as a result when compared with that of the previous year. These developments have trimmed down the revenue, and the share of Vietnam market dropped from 51.7% in 2015 to 49.0%.

#### 1 越南市場

二零一六年越南市場營業額 約160,615,000美元,較上年 減少5.3%或金額8,912,000美 元。雖然變性澱粉與澱粉糖產 品於今年有所增長,但由於其 他產品由國外進口仍繼續進 行,造成市場價格混亂,形成 競爭,故多項產品平均售價下 跌。其中也因上年聖嬰現象的 延伸與影響,越南農作物受到 相當大的影響。今年的上半年 多處乾旱、土壤鹽化,影響農 業甚鉅,使集團於越南區域之 肥料與飼料銷售較上年同期 顯著下滑。此等因素造成營 收減少,以致越南市場營收佔 比由二零一五年51.7%降至 49.0% •

# 管理層討論及分析

#### **BUSINESS ANALYSIS (continued)**

#### Sales Analysis by Market (continued)

#### 2 Japan

The Group's revenue from the Japan market increased in the second half during the year, and total revenue for the year was up 4.1% or US\$2,617,000 to US\$66,793,000 year-on-year. The major reasons for the increase were the Group's efforts to leverage stable customer relationships, commit to product quality and secure new customers. Hence, the proportion of revenue from the Japan market to total revenue reached 20.4% during the year, higher than 19.6% in the previous year, and the country remained as the second largest geographic sales market. The Japanese ven was highly volatile during the year due to concerns about Brexit and the result of the US presidential election, the Group will pay close attention to the fluctuations and trends of its exchange rate in the future.

#### 3 The PRC

Revenue from the PRC market reached US\$31,853,000, representing a decrease of US\$2,627,000 or 7.6% from the previous year. Its share in the Group's total revenue reduced from 10.5% in the previous year to 9.7%. The decrease in revenue in this market was due to the combined effect of slower economic growth, sluggish sales and decrease in product selling prices, which have affected the overall revenue accordingly.

#### ASEAN member countries

In the ASEAN market, excluding Vietnam, revenue increased by 11.8% or US\$3,430,000 in the previous year to US\$32,422,000 during this year, and its proportion of the Group's total revenue increased from 8.8% to 9.9%. The Group's efforts to consolidate market channels, actively secure new markets and customers and the free trade agreements among ASEAN member countries gradually yielded benefits and enhanced competitiveness, and all of these factors have combined to boost the sales and ultimately the Group's revenue.

#### 二, 營業分析(續)

#### (一) 市場銷售分析(續)

#### 2 日本市場

集團日本市場年內下半年營收 增加,全年營收達66,793,000 美元,較上年增加4.1%或金額 2.617.000美元。由於集團致力 於充分的客戶穩定關係,產品 的品質確保與新客戶的開發, 使日本市場於本期之營收佔集 團總營收達20.4%,高於上年 之19.6%,仍為集團第二大銷 售市場。年內,日圓受到英國 脱歐與美國總統選舉結果影 響,匯率大幅波動,集團將密 切留意日圓匯率未來之波動與 走勢。

#### 中國市場 3

本年中國市場營收為 31,853,000美元,較上年減少 2,627,000美元或7.6%,營收 佔比由上年同期的10.5%降 至9.7%。中國市場營收減少 主要是因為經濟成長放緩,銷 售動能不振,且產品銷售價格 下降,相對影響整體的營收表 現。

#### 東盟市場

本年東盟市場,除越南之外, 營 收 為32,422,000美 元, 較上年增加11.8%或金額 3,430,000美元, 佔集團總營收 由8.8%增至9.9%。營收增加 主要由於集團致力鞏固市場通 路,積極開發新市場新客戶, 對於東盟國家間的自由貿易協 定影響,也逐漸有效顯現,致 競爭力增加,銷售得以增長。

# 管理層討論及分析

### **II. BUSINESS ANALYSIS (continued)**

#### i. Sales Analysis by Market (continued)

#### 5. Other regions

Revenue from other regions totaled US\$35,957,000 during the year, representing an increase of 17.3% or US\$5,311,000 from US\$30,646,000 in the corresponding period of the previous year. The proportion of this segment of the Group's total revenue increased from 9.4% to 11% mainly due to the growth in the US and other new markets. Among the products sold in these markets, except for MSG-related products, new products including maltose and fertilisers began to bear fruits, thanks to the efforts in securing new customers.

## ii. Sales Analysis by Product

#### 二, 營業分析(績)

#### (一) 市場銷售分析(續)

#### 5 其它市場

本年其它市場營收為 35,957,000美元,比上年同期 的30,646,000美元增加17.3% 或金額5,311,000美元,佔集團 總營收由9.4%增至11.0%。這 主要由於美國與其他新市場銷 業績增長,而在這些市場銷售 的產品外,麥芽糖與肥飼料等新 產品,也因積極開發客戶而有 些成果。

單位: 千美元

#### (二) 產品銷售分析

	01111 : 033 000				丰	世 ·   天九	
		<b>2016</b> 二零一六年		2015 二零一五年		Difference 差異	
		Amount	%	Amount	%	Amount	%
Products	項目	金額	%	金額	%	金額	%
MSG/GA	味精/谷氨酸	228,893	69.9%	230,344	70.3%	-1,451	-0.6%
Modified starch/Native	變性澱粉/						
starch	天然澱粉	40,393	12.3%	38,628	11.8%	1,765	4.6%
Specialty chemicals	特化產品	22,518	6.9%	22,557	6.9%	-39	-0.2%
Fertilisers and	肥飼料產品						
feed products		15,613	4.8%	19,782	6.0%	-4,169	-21.1%
Others	其他	20,223	6.1%	16,510	5.0%	3,713	22.5%
Total	總共	327,640	100.0%	327,821	100.0%	-181	-0.1%

Unit: US\$'000

#### 1. MSG and GA

Revenue of MSG and GA amounted to US\$228,893,000 during the year, 0.6% or US\$1,451,000 less than the previous year. The decrease in revenue was mainly attributable to a larger volume of imported goods into Vietnam leading to keen market competition and lower average selling prices, thus eventually notably affecting the revenue. However, the Group recorded growth to varying extent in overseas markets including the US, EU, ASEAN and Japan. In all, this product's proportion in overall revenue marginally dropped from 70.3% of the previous year to 69.9% in 2016.

#### 1 味精和谷氨酸

#### **BUSINESS ANALYSIS (continued)**

#### Sales Analysis by Product (continued)

Modified starch/Native starch

The Group's starch (both modified starch and native starch) recorded a revenue of US\$40,393,000 during the year, up by 4.6% or US\$1,765,000 in the previous year, mainly due to stable production costs and the positive results from new product development and new customers. Sales of modified starch recorded growth in many geographic markets. Thanks to the increased sales, its proportion within the Group's total revenue increased from 11.8% to 12.3%.

The amylase business that the Group launched in recent years has become the star product, generating a revenue of US\$10,814,000, soaring 60.5% or approximately US\$4,075,000 higher than the same period of the previous year. The increase was mainly because its product quality gradually gained recognition from current customers as well as the Group has also successfully secured new customers which served to boost the sales.

Specialty chemicals/Fertilisers and feed products Specialty chemicals including hydrochloric acid, soda and bleach are principally sold in the Vietnam market. The revenue from specialty chemicals during the period amounted to US\$22,518,000 slightly decreased by 0.2% or US\$39,000 yearon-year and the contribution to the Group's total revenue was maintained at 6.9%. During the year, all industries in Vietnam were affected by the slowing economic growth which also directly hit the demand of fundamental chemical raw materials and especially the import of similar products. This has led to an imbalance in supply and demand and erratic fluctuations or drops in prices which eventually affected the revenue of related products. However, the trend has improved in the fourth quarter, together with the gradual recovery in the sentiment in Vietnam of the economy has driven the recovery in demand for basic chemicals. The year-on-year growth in sales volume of these products also indicates that there is room for growth in the specialty chemicals sector. The turnover of hydrochloric acid during the period has been US\$5,881,000, representing an increase of 0.6% or US\$38,000. Turnover of soda decreased by 0.9% or US\$123,000 to US\$14,039,000.

#### 二, 營業分析(續)

#### (二)產品銷售分析(續)

變性澱粉/天然澱粉

集團澱粉(變性澱粉和天 然澱粉)於本年的營收達 40,393,000美元,較上年增加 4.6%或金額1.765.000美元, 主要由於集團生產成本穩定, 積極推出新產品以及開發新 客戶已略見成效,變性澱粉在 各市場銷售均有增長。因營收 增加,澱粉佔集團總營收由 11.8%增至12.3%。

集團近年所新推出的澱粉 糖產品,表現亮麗,營收達 10,814,000美元,較上年同期 增長60.5%,約4,075,000美 元,主要因其品質逐漸受到客 戶肯定,加上積極開發新客 戶,銷售亦逐步增長。

#### 特化產品/肥飼料

特化產品包括在越南市場銷售 的鹽酸、蘇打、漂白水。特化 產品本年的營收達22,518,000 美元,較上年稍微減少0.2% 或金額39,000美元,佔集團總 營收維持6.9%。年內,越南各 行各業都受到經濟增長放緩 影響,致基本化學原料的需求 也直接受到衝擊,尤其類似產 品的進口, 造成供求不均, 價 格混亂與下滑,影響相關產品 的營收。然而,此現象已經在 第四季有所改善,且越南經濟 景氣緩步回升,對基礎化學品 之需求逐漸回升,由於此等產 品銷售數量較上年均有增長, 預料此特化產品仍將會有增 長空間。年內的鹽酸營業額為 5,881,000美元,較上年增長 0.6%或38,000美元。蘇打營業 額達14,039,000美元較上年減 少0.9%或123,000美元。

# Management Discussion and Analysis 管理層討論及分析

### **II. BUSINESS ANALYSIS (continued)**

#### ii. Sales Analysis by Product (continued)

3. Specialty chemicals/Fertilisers and feed products (continued)

In the first half of 2016, some regions in Vietnam suffered from drought and soil salinisation due to the unfavorable weather. Demand for fertilisers dropped sharply within a short period of time and resulted in excess supply in Vietnam's fertilisers market. Increase in imports of similar products has also led to more severe price competition and the eventual substantial decline in the market price of fertilisers in Vietnam. The international sales market was also affected by similar price competition. All of these factors have led to the Group's fertilisers and feed products substantially decrease in revenue. Revenue of the products during the period amounted to US\$15,613,000, representing a yearon-year decrease of 21.1% or US\$4,169,000. Its contribution to the Group's total revenue also dropped from 6.0% to 4.8%.

#### III. MAJOR RAW MATERIALS/ENERGY OVERVIEW

#### 1. Cassava/Starch

More farmers in Vietnam have expanded cassava plantation areas because the price of rubber has shown a greater decline during the year under review. The plantation areas in Vietnam's neighbour Cambodia have also expanded, this together with the upgrade in plantation technologies have resulted in the rising production volume of cassava, therefore, the Group also imported raw materials from Cambodia. Although the overall cassava supply in Southeast Asia has increased, the oversupply of corn grain in the PRC and other factors have led to weaker demand from the country for the import of cassava raw materials, and eventually affected the mass export of cassava materials from Vietnam to the PRC. The price of cassava starch has therefore dropped considerably.

#### 二, 營業分析(績)

#### (二)產品銷售分析(續)

3 特化產品/肥飼料(續)

二零一六年上半年起,受到氣氣候影響,越南部份地調需求急速中,越南部份地調需求急速下降,以致越南肥料短期市場供出。 於求,加上進口同類烈,市場價格競爭激烈,市場價格競爭激烈。 時國際外銷市場也遭遇肥對所價格競爭,故使集團肥料所屬於對,故使集團肥對質的價格競爭,故使集團肥營強產。 達15,613,000美元,較上回營收之11.1%或金額4,169,000美元,佔集團總營收由6.0%降至4.8%。

#### 三, 主要原料/能源概況

## (一) 木薯/澱粉

本年內,橡膠價格大幅下降,越南農 民從而增加木薯種植面積,而鄰國東 埔寨種植面積也上升,加上栽植技 改善,木薯產量增加,故集團也從東 埔寨進口原料使用。整體東南亞木 供應相對增加,但越南木薯干原料 量出口至中國的現象,也受到中國 光餘糧過剩與其他因素影響,中國對 木薯干原料進口需求相對減少,導致 市場上的木薯澱粉價格大幅下降。

# III. MAJOR RAW MATERIALS/ENERGY OVERVIEW (continued)

#### 2. Molasses/Sugar source

After suffering from oversupply and a substantial price drop over a few consecutive years in the global sugar manufacturing industry, the global sugar market finally experienced a supply shortage due to climate change and a subsequent adjustment in the production volume in the industry in 2016. The production volume of major sugar manufacturing countries such as Thailand, Brazil and India has also been reduced. Prices of raw sugar rose to their highest level in recent years. The change in the sugar manufacturing industry also affected the production capacity and price of molasses and amylase. Looking at 2016/2017, the normal climate condition would see a possible increase in production volume in various countries, and the market will realise a balance in supply and demand while the price of sugar will be less volatile. The Group will continue with its strategies of securing stable sugar sources, looking for those sources which can be used as raw material and adopting flexible procurement procedures so as to ensure a stable supply of these raw materials.

#### 3. Energy

The energy price has rebounded after hovering at low levels for a long period of time. The price is expected to gradually rise in the future.

As for coal, the Group's core fuel for production, after attaining the high level of more than US\$130/tonne, the global coal price has been dropping sharply to a trough of about US\$40/tonne in February 2016. A direct reason for the decline was the breakthrough in exploitation technology for shale gas in the US, which has directly and indirectly dragged down crude oil prices to a great extent. The deep-rooted causes of the decline included the excess supply and weak demand in key markets including the US and Europe. However, in the second half of 2016, factors such as the closing or reduction of production by some of the international production facilities, the PRC's policy to reduce inventory days and the international energy price have alleviated the imbalance in supply and demand in the coal market. The market has started to show notable improvement since the second and third quarter in 2016. And after experiencing a long period of decline, the price of coal has rebounded sharply and the Group expects the price to continue to rise in 2017.

#### 三, 主要原料/能源概況(績)

#### (二)糖蜜/糖源

世界上的製糖業,在連續幾年產量過 剩,價格大幅下滑後,加上二零一六 年受到氣候影響,產業的生產量調 節,製糖大國泰國、巴西、印度產量 均有減少,全球糖市轉向供應短缺。 於年底時,原糖價格已升至多年來的 高位,而製糖產業的變化相對影響相 關糖蜜及澱粉糖的產能與價格變化。 展望二零一六/二零一七年度,若天 氣條件正常,各國產量可能增加,市 場將轉向供需平衡,預測糖價應不會 有太大波動。公司將秉持掌握穩定糖 源原則,尋找各項可以供應為原料的 糖源,發揮彈性的採購機制,創造穩 定原料的取得。

#### (三) 能源

整體而言,能源價格經過較長時間低 迷狀態後,已經回轉反彈,預料價格 將逐步上揚。

就本集團主力燃料煤炭而言,世界煤 炭價格自創下超越130美元/噸的高 位後一路震盪下跌,直到二零一六年 二月觸底至約40美元/噸。下跌的 直接原因為美國頁岩氣的突破性技 術開採,直接間接均很大程度造成原 油價格下降; 而更深層的原因, 理應 在於美國、歐洲等關鍵市場正處於供 過於求和需求增長低迷的現狀。但二 零一六下半年以來,部份國際煤炭產 能退出、減量生產,受中國降低庫存 量天數政策與國際能源價格等多重 因素影響,煤炭市場供需失衡的局面 有所緩和,二零一六年的第二、三季 起,煤炭市場形勢開始明顯好轉,在 經歷較長時間下滑後,煤炭價格出現 強勢反彈,故預計二零一七年,煤炭 市場價格或將承壓回調,價格預期上

# **Management Discussion and Analysis** 管理層討論及分析

## III. MAJOR RAW MATERIALS/ENERGY OVERVIEW (continued)

#### 3. **Energy (continued)**

The wholesale price of electricity in Vietnam has increased 2% to 5% in 2016, which was mainly attributable to the increase in coal prices and the strong US dollar in late 2016. The price of electricity is expected to rise in 2017 as well. Nevertheless, the Group has reduced the purchase of external electricity and increased the use of self-generated electricity since the adoption of the co-generation power system. Consequently, the rise of electricity charges has only posed a minimal impact on the Group's operations.

#### IV. FINANCIAL REVIEW

#### **Liquidity and Financial Resources**

As at 31 December 2016, the Group had cash and shortterm bank deposits of US\$88,497,000, US\$24,977,000 or around 39.3% higher than at the end of 2015. Shortterm bank borrowings decreased by US\$10,493,000 or around 45.4% to US\$12,620,000 compared to the end of 2015, while mid-to-long-term bank borrowings declined by US\$4,423,000 or around 15.5% to US\$24,190,000. Total bank borrowings amounted to US\$36,810,000, US\$14,916,000 or around 28.8% less than that at the end of 2016. The borrowings were mainly denominated in US dollars, which accounted for 98.6% of the total, with the remaining 1.3% denominated in New Taiwan dollars. The proportions of short-term and medium-tolong-term bank borrowings were 34.3% and 65.7% respectively. Net interest expenses during the year dropped by about US\$148,000 from the corresponding period of the previous year.

Trade receivables for the period were US\$27,993,000, representing a decrease of US\$1,870,000 or around 6.3% when compared with the end of 2015. Around 93.0% of the trade receivables were due within 30 days. Total inventory was US\$65,282,000, down by US\$14,755,000 or around 18.4% when compared with the end of 2015.

The gearing ratio (total borrowings to total capital ratio) was 13.2% during the year, which was lower than 18.9% in the end of 2015 due to the decline in bank borrowings. And as cash was higher than borrowings, the Group's net gearing ratio (total borrowings less cash and deposits to total capital ratio) was -18.5%, a further drop from -4.3% at the end of 2015.

#### 三, 主要原料/能源概況(續)

#### (三) 能源(續)

在電價方面,二零一六年越南批發電 價增加2%-5%。主因為二零一六年 底煤炭價格上升,美元走強,預計二 零一十年電價將會調升,但集團使用 汽電共生發電系統,外購電力比例相 對減少,使用自生產電力增加,電力 價格調漲對集團影響較為有限。

#### 四,財務回顧

#### (一) 流動資金和財政資源

截至二零一六年十二月三十一 日,集團現金和銀行短期存款為 88,497,000美元,比上年底增加 24,977,000美元,約39.3%。短期借 款為12,620,000美元,比上年底減少 10,493,000美元,約45.4%;中長期 借款為24,190,000美元,比上年底減 少4,423,000美元約15.5%。借款總 額為36,810,000美元,比上年底減少 14,916,000美元或約28.8%。借款 以美元為主,佔98.6%,其餘為新台 幣佔1.3%;短期和中長期借款比率 為34.3%比65.7%。今年淨利息費用 同比上年減少約148,000美元。

本期應收貿易帳款為27,993,000 美元,比上年底減少1,870,000美 元,約6.3%,30天應收帳款佔比約 93.0%。存貨總額為65,282,000美 元比去年底減少14,755,000美元,約 18.4% °

因借款減少,資本負債比(總借款比 股東權益)為13.2%,少於上年底的 18.9%;由於現金高於借款,淨資本 負債比(總借款扣除現金和存款比股 東權益)為-18.5%,低於二零一五年 底的-4.3%。

# 管理層討論及分析

#### IV. FINANCIAL REVIEW (continued)

#### Liquidity and Financial Resources (continued)

Current liabilities decreased sharply because of a decrease in short-term borrowings, so current ratio rose from 3.8 at the end of 2015 to 4.0, while the guick ratio increased from 2.1 to 2.7. The financial position of the Group remained sound.

#### 2. Capital expenditure

During the year, capital expenditure amounted to approximately US\$12,153,000, US\$1,143,000 lower than the capital expenditure of US\$13,296,000 recorded in the pervious year.

#### **Exchange** rate

During the year, many foreign companies made investments in Vietnam based on their strong confidence in the future development of the country, and the investment capital inflow by way of foreign direct investment (FDI) was impressive. The annual foreign exchange reserve of Vietnam reached a historical high of US\$41,000,000,000, which has provided the Vietnam Dong support to maintain a stable exchange rate of the currency to the US dollar. The State Bank of Vietnam has adopted a new exchange rate management system since 4 January 2016, in which it adjusted the daily fixed exchange rate of the day based on the domestic and overseas economic conditions of the day. This system has made the Vietnam Dong less vulnerable to the external impact and the foreign currency speculative activities. Consequently, the Vietnam Dong was relatively stable when compared with other currencies in the first half of the year. Since the second half of the year, the currency was also affected by the depreciation of the RMB, anxieties about Brexit and the US presidential election in November as well as the interest rate hike by the Federal Reserve in December. The sharp increase in the value of the US dollar has inevitably led to the depreciation of the Vietnam Dong, but the exchange rate remained relatively stable when compared with other currencies. The Vietnam Dong only depreciated against US dollar by 1.1% to 1.2% in 2016. The State Bank of Vietnam expects the imports into the country will continue to grow in 2017, but exports will tend to drop due to the comparatively weak competitive position of the Vietnam Dong against other currencies and could potentially cause the trade deficit. The international trade cash flow will also affect the exchange rate of the Vietnam Dong and the currency is generally expected to show a slight depreciation in 2017.

#### 四, 財務回顧(續)

#### (一) 流動資金和財政資源(續)

本期短期借款減少,導致流動負債大 幅減少,流動比率因此由上年底之 3.8倍提升為4.0倍,速動比率由2.1 倍提升為2.7倍,集團財務結構仍然 穩健。

#### (二) 資本支出

期內資本支出共約12,153,000美 元,比上年資本支出的13,296,000美 元減少1,143,000美元。

#### (三) 匯率

年內,基於對越南未來發展的信心, 吸引多國外資進行投資,外國直接投 資(FDI)的投資資金流入強勁,越南全 年外匯儲備達到410億美元, 創歷史 新高,致越南盾較有實力保持兑美元 匯率平穩。越南央行於二零一六年一 月四日起實施新的匯率管理機制,根 據國內外經濟發展情況每天調整當 日固定匯率。新匯率調整機制使越南 盾減少受外界影響干擾以及在越南 的外幣投機,使越南盾於上半年較其 他貨幣穩定。下半年起,越南盾經歷 了人民幣貶值、英國脱歐、美國十一 月份大選以及美聯儲十二月份加息, 美元急劇上升,雖使越南盾貶值,但 其匯率仍然相對比其他貨幣穩定, 二零一六年越南盾兑美元僅貶值1.1-1.2%。越南央行認為越南二零一七 年進口將繼續增長,且因越南盾與其 他貨幣相對競爭力較弱,二零一七年 越南出口估計將會下滑,可能造成貿 易逆差。而國際貿易現金流也將會影 響越南盾匯率,一般預測,越南盾於 二零一七年將微幅貶值。

# 管理層討論及分析

#### IV. FINANCIAL REVIEW (continued)

#### Exchange rate (continued)

The Group's subsidiaries in the PRC are mainly for domestic distribution and the transactions there are denominated in RMB. During 2015, the median exchange rate of the RMB depreciated by 6%. Stepping into 2016, the RMB-USD exchange rate was better managed, with only a moderate increase recorded in the first quarter while it started to depreciate again in the second guarter of the year. It further depreciated after the result of the Brexit referendum in the UK was announced. The RMB depreciation suffered the biggest fall in 2016 since the RMB's huge depreciation in 1994. For the whole year of 2016, the RMB depreciated by 6.6%. Many experts believe that trend of depreciation of the RMB will continue in 2017.

Approximately 50% of the Group's revenue was in US dollars. This could basically balance out the need for the US dollars, so the potential exchange risk was relatively low. The Group continues to closely monitor the changes of exchange rates of various currencies and endeavours to avoid exchange loss resulting from large volatility in the operations as much as possible.

#### Dividends

Basic earnings per share were 1.48 US cents. The Board has resolved to declare the payment of a final dividend of 0.837 US cents. The dividend payout ratio was 100%.

#### **PROSPECTS**

Looking ahead to the development in 2017, amidst the changing global backdrop and economic shifts, global economic growth estimates are generally optimistic yet prudent. However, the overall economy and trade demand still has not demonstrated a recovery to any great extent. There is still excess production capacity and supply of products, while the price competition in the industry that the Group is involved in is expected to continue. Moreover, the uncertainties over the policies of the world's major countries lead to more complicated economic conditions in the future, which in turn uncertainties to the operations of the Group.

#### 四, 財務回顧(續)

#### (三) 匯率(續)

集團中國區各子公司主要以中國國 內銷售為主,交易以人民幣計算。 二零一五年人民幣中間價累計貶值 6%。踏入二零一六年,人民幣兑美 元匯率在走勢受到控制後第一季度 小幅升值,但第二季度又開始陷入貶 值。在英國脱歐公投結果揭曉後,跌 勢進一步加劇。二零一六年人民幣貶 值創出一九九四年人民幣大幅貶值 以來的最大貶值幅度。從二零一六年 全年來看,人民幣貶值6.6%。眾多 專家認為,二零一七年人民幣仍是貶 值趨勢。

集團營收約50%為美元收入,基本上 可平衡對美元需求, 匯率風險也相對 較低,但集團仍將隨時密切注意各種 貨幣匯率之變化,並可能規避營運上 有波動過大之匯率損失。

#### (四)股息

本期每股基本盈利為1.48美仙。董事 會決定派發股息每股0.837美仙,派 息率為100%。

#### 五, 展望

展望二零一七年,面對全球性景氣與經濟 情勢的變化,雖然集團對整體全球經濟增 長預測均保持審慎樂觀態度,但仍可明顯 觀察到,整體經濟與貿易需求仍未見大幅 復甦態勢,而尚有眾多品項產品的產能仍 然存在過剩及供大於求的情況,預料低價 競爭仍將持續。此外,面對全世界各主要 大國的政策不確定的影響,未來的經濟情 勢變化將更形複雜。這對於集團的經營, 確實仍存在許多不確定因素。

## 管理層討論及分析

#### **PROSPECTS** (continued)

In recent years, the Group has reinforced its corporate structure, secured stable raw material supplies, improved production efficiency, stabilized production costs, enhanced marketing and business development efforts and developed new products, new markets and new customers and so on. As a consequence, initial signs of improvement are evident. Despite of facing numerous uncertainties in the future, the Group will continue to adhere to its development strategies and adopt measures to ensure such strategies are well-implemented, including:

- Product lines will be restructured to raise the proportion of high value-added products. The number of items with low gross profit will be reduced to maintain the reasonable product profitability.
- New products will be developed as the Group seeks out new markets. It will increase the number of new agents and customers, enhance the existing distribution channels and maximise the branding efforts so as to further reinforce the Group's business development.
- The Group will strengthen the procurement of key materials in bulk quantities.
- The Group will continue to enhance production technology in order to improve the production efficiency, and at the same time continue to implement energysaving projects.
- The Group will develop customised production techniques and enhance the production scale of new products by more effectively utilising its resources, collaborating with different industries and customers, and conducting regular evaluations. More products from third parties will be introduced to fulfill customers' needs in a segmented market and bolster offerings to niche markets.
- Based on the strategy of "co-opetition," the production base in Vietnam will be used to develop markets in ASEAN and FTA nations. This complementary relationship can develop relevant businesses with added value.

### 五,展望(續)

經過近年來,集團執行各項紮根的基礎工 作,包括掌握穩定原料供應,提升生產效 率,穩定生產成本,強化行銷與業務的拓 展,開發新產品、新市場和新客戶等,已可 見初步改善成效。面對未來,集團雖面臨 許多經營的不確定性,但將積極落實既定 的發展策略,強化落實力度,持續推動進 行,其中包括:

- 透過重組產品線,提升高附加產品的 比重,減少低毛利品項,以維持產品 的合理利潤。
- 積極投入進行新產品開發,拓展新市 場的業務,增加新代理、新客戶,同 時深耕目前既有的市場通路,並延續 與發揮品牌效益,以再強化集團整體 業務的拓展。
- 再強化並靈活掌握關鍵大宗原料的 來源。
- 繼續提升技術以不斷改善生產效益, 同時,持續推動節能省電專案。
- 運用集團資源,結合同業異業,持續 策盟檢討,緊密結合客戶,朝向客制 化生產開發,提升新產品規模化,引 進多樣化代理產品,滿足分眾市場客 戶需求,強化利基市場。
- 以競合策略為基礎,利用越南生產基 地,積極發展東協市場與有簽訂自由 貿易協定(FTA)的合作市場,在互補 互利的前提下,拓展相關具有價值優 勢的事業。

# Management Discussion and Analysis 管理層討論及分析

### V. PROSPECTS (continued)

- The Group will consider pursuing its market penetration in ASEAN countries by setting up business footholds, so as to extend its business network from Vietnam, explore business opportunities for its products, broaden its brand influence and eventually expand its business presence.
- By strengthening its financial management, the Group can enhance efficiency and optimise the asset utilisation rate. Steps will also be taken to mitigate the risk of foreign exchange and interest rate fluctuations amidst the increased turbulence in financial markets.

The Group will maintain flexible approaches at operating level to cope with the rapidly changing business environment. Apart from maintaining fundamental operations, the Group will also devote more efforts to formulating strategies for new environments. While there are challenges in the current situation, there are still opportunities. The management is confident that by implementing strategies cautiously and prudently based on its solid business foundation and capturing opportunities actively and efficiently, the Group will achieve further breakthroughs and development in its operations.

#### 五, 展望(績)

- 考慮於東盟國家設立營運據點,以延 伸越南業務網絡,開創產品商機,延 伸品牌力度,擴增公司的事業版圖。
- 強化財務管理,在提升效益的同時, 致力資產使用效率極大化,並對於 金融市場振盪幅度增大之際,做好匯率、利率的風險管理工作。

隨著經營環境變化快速,集團的經營層面 將保持彈性靈活的行動方案,除落實經營 基本工作外,面對新環境而延伸的策略, 更將積極投入。展望目前局勢,雖有挑戰, 卻仍有機會。管理層相信在運用既有的經 營基礎,謹慎落實的執行各項策略,並積 極有效率地把握機會,集團將有更進一步 的突破與發展。



At the heart of Vedan International's business success is a group of core products with widespread applications and strong brand recognition, one of the Group's most important and well-guarded assets. Its renowned "Vedan" brand MSG, for example, is considered essential throughout the food processing industries across Asia for its role in enhancing the flavours of a range of foodstuffs, and enjoys a huge and constantly growing market throughout Vietnam, the PRC, ASEAN countries, Japan and the United States.

# Profile of Directors, Senior Management and Company Secretary

董事、高級管理層及公司秘書簡介

#### **EXECUTIVE DIRECTORS**

Mr. YANG, Tou-Hsiung, 74, the Chairman and an Executive Director of the Company. Mr. YANG, Tou-Hsiung graduated from Taichung Min Der Commercial Vocational High School. Mr. YANG, Tou-Hsiung has approximately 54 years' working experience in the MSG industry and is one of the founders of the Taiwan Vedan Group. Mr. YANG, Tou-Hsiung is responsible for formulating our overall corporate strategy. Mr. YANG, Tou-Hsiung is also a director of Vedan Vietnam, Taiwan Vedan, Billion Power Limited and King International Limited. Mr. YANG, Tou-Hsiung is also an executive director of Taiwan Amino Acid Manufacturers Association.

Mr. YANG, Cheng, 62, an Executive Director of the Company. Mr. YANG, Cheng had approximately 41 years' working experience in the MSG industry. Mr. YANG, Cheng is responsible for formulating our business development strategy. Mr. YANG, Cheng is also a director of Taiwan Vedan, Billion Power Limited and King International Limited. Mr. YANG, Cheng is presently the Chairman of Vedan Culture and Education Foundation, one of the advisers to the Taichung City Government, the commissioner of Industrial Development and Investment Promotion Committee of Taichung City, the executive director of Chunghwa Real Property Research Association, Executive director of New Taiyuan Urban Development Association and the supervisor of Taichung Culture & Education Foundation. Mr. YANG, Cheng obtained an EMBA Degree from Xiamen University in the PRC in 2004.

Mr. YANG, Kun-Hsiang, 59, the Chief Executive Officer of the Company. Mr. YANG, Kun-Hsiang is responsible for overseeing the Group's operations and strategic management. Mr. YANG, Kun-Hsiang obtained a master degree in agricultural chemistry from Meiji University, Japan. Mr. YANG, Kun-Hsiang has been involved in the development of the business operations of Vedan Vietnam since 1991. Mr. YANG, Kun-Hsiang is currently a director and President of Vedan Vietnam and also a director of Taiwan Vedan, Billion Power Limited and Concord Worldwide Holdings Ltd. Mr. YANG, Kun-Hsiang is also the Chairman of Taiwan Amino Acid Manufacturers Association and Mr. YANG, Kun-Hsiang has 30 years' working experience in the MSG industry.

Mr. YANG, Chen-Wen, 53, an Executive Director and a director of Vedan Vietnam, Taiwan Vedan, Billion Power Limited, High Capital Investments Limited and also the President of Dan Lian Biotechnology Corporation. Mr. YANG, Chen-Wen has approximately 20 years' working experience in the MSG industry. Mr. YANG, Chen-Wen is responsible for coordinating our purchase activities. Mr. YANG, Chen-Wen obtained a bachelor degree in mechanics in 1993 from Waseda University, Japan.

Mr. YANG, Kun-Chou, 57, an Executive Director. Mr. YANG, Kun-Chou had approximately 35 years' working experience in the food, beverage and consumer products industry. Mr. YANG, Kun-Chou is a director and Vice President of Taiwan Vedan and is also a director of Vedan Vietnam, Shanghai Vedan, Xiamen Vedan (formerly known as Xiamen Maotai) and Concord Worldwide Holdings Ltd. Mr. YANG, Kun-Chou also holds directorship in Ve Wong Corporation (a company listed on the Taiwan Stock Exchange Corporation) since 28 June 2006.

#### 執行董事

楊頭雄先生,74歲,本公司主席兼執行董事。楊 頭雄先牛畢業於台中明德高職,彼在味精行業 積累約54年工作經驗,是台灣味丹集團創辦人 之一。楊頭雄先生負責制訂集團之整體企業策 略。楊頭雄先生亦是味丹越南、台灣味丹、Billion Power Limited及King International Limited之董 事。楊頭雄先生現任台灣胺基酸工業同業公會常 務理事。

楊正先生,62歲,本公司執行董事。楊正先生在 味精行業積累約41年工作經驗。楊正先生負責 制訂本集團之業務發展策略。楊正先生亦是台灣 味丹、Billion Power Limited及King International Limited之董事。此外,楊正先生現任味丹文教基 金會董事長、台中市政府市政顧問、台中市工商 發展投資策進會委員、中華不動產研究發展協會 常務理事、台中市新太原都市發展促進會常務理 事及台中市文教基金會監事。楊正先生於二零零 四年取得中國廈門大學EMBA學位。

楊坤祥先生,59歲,本公司之行政總裁,負責監 督本集團之業務運作及策略管理。楊坤祥先生畢 業於日本明治大學,取得農業化學碩士學位。楊 坤祥先生自一九九一年起參與味丹越南之發展及 管理,現任味丹越南董事兼總經理,亦是台灣味 丹、Billion Power Limited及Concord Worldwide Holdings Ltd之董事。此外,楊坤祥先生目前也擔 任台灣胺基酸工業同業公會理事長。楊坤祥先生 在味精行業積累逾30年工作經驗。

楊辰文先生,53歲,執行董事及味丹越南、台 灣味丹、Billion Power Limited及High Capital Investments Limited之董事,亦是丹聯生技股份 有限公司總經理。楊辰文先生在味精行業積累約 20年工作經驗。楊辰文先生負責統籌本集團之 採購活動。楊辰文先生於一九九三年在日本早稻 田大學取得機械學士學位。

楊坤洲先生,57歲,執行董事。楊坤洲先生在食 品、飲料及消費產品行業中擁有約35年工作經 驗。楊坤洲先生為台灣味丹之董事兼副總裁, 亦為味丹越南、上海味丹、廈門味丹(前稱廈門 茂泰)及Concord Worldwide Holdings Ltd.之董 事。楊坤洲先生亦於二零零六年六月二十八日起 出任味王股份有限公司(台灣證券交易所上市公 司)之董事。

# Profile of Directors, Senior Management and Company Secretary 董事、高級管理層及公司秘書簡介

#### **NON-EXECUTIVE DIRECTORS**

Mr. HUANG, Ching-Jung, 63, a Non-executive Director and Chairman of Shanghai Vedan and Xiamen Vedan (formerly known as Xiamen Maotai). Mr. HUANG is also the Vice President of Taiwan Vedan. Mr. HUANG graduated from the department of accounting and statistics of the National Taichung Commercial College, Taiwan in 1974. Mr. HUANG has approximately 39 years' experience in administration and finance.

Mr. CHOU, Szu-Cheng, 56, a Non-executive Director. Mr. CHOU is the Supervisor of Taiwan Vedan and an Independent Non-executive Director of Shin-Kuen Plastics Co., Ltd. (a publicly-traded company on the Taiwan Stock Exchange Corporation). Mr. CHOU was the director and legal consultant of Wincome Incorporation and a supervisor of Shih-Kuen Plastics Co., Ltd. (a publicly-traded company on the Taiwan Stock Exchange Corporation). He has over 24 years of experience in the legal industry. Mr. CHOU obtained his Bachelor of Law degree from Soochow University, Master of Law degree from East China University of Political Science and Law and Doctorate of Law degree from Peking University.

#### **INDEPENDENT NON-EXECUTIVE DIRECTORS**

Mr. CHAO, Pei-Hong, 55, an Independent Non-executive Director and a member of the Audit Committee. Mr. CHAO obtained a bachelor degree in law in 1984 and a master degree in law from Soochow University, Taiwan in 1986 and a master degree in law from the University of Houston in 1992. Mr. CHAO is an executive partner of Jurist Law Offices, a law firm in Taiwan. Mr. CHAO is also a director of Hua Yu Lien Development Co., Ltd (a company listed on the Taiwan Stock Exchange Corporation, formerly known as Fui Industrial Co., Ltd. and was renamed on 19 June 2013) and the Independent Non-executive Director of Force-MOS Technology Co., Ltd (an emerging-stock company on the Taiwan Stock Exchange Corporation). Mr. CHAO has approximately 26 years' experience in his practice.

Mr. KO, Jim-Chen, 56, an Independent Non-executive Director and a member of the Audit Committee. Mr. KO graduated with a Bachelor of Business Degree from Feng Chia University, Taiwan, and subsequently obtained a Master of Science Degree in Accounting from the University of Delaware, USA. Mr. KO has been the executive partner of Weyong International CPAs & Co., Certified Public Accountants in Taiwan since 2000. Mr. KO is also the Independent Non-executive Director of Force-MOS Technology Co.,Ltd. (an emerging-stock company on the Taiwan Stock Exchange Corporation), Kunyue Development Co., Ltd. (a publicly-traded company on the Taiwan Stock Exchange Corporation) and Jourdeness Group Limited. Mr. KO is currently a director of Taichung Season Arts Education Foundation, Taiwan.

#### 非執行董事

黃景榮先生,63歲,非執行董事兼上海味丹與廈 門味丹(前稱廈門茂泰)董事長。黃先生亦是台 灣味丹之副總裁。黃先生在一九七四年畢業於台 灣國立台中商學院之會計及統計系。黃先生在行 政及財務方面累積約39年經驗。

周賜程先生,56歲,非執行董事。周先生為台灣 味丹之獨立非執行董事,亦是世堃塑膠股份有 限公司(台灣證券交易所上櫃公司)之監察人。 周先生曾為懷康科技股份有限公司之董事及法 律顧問及世堃塑膠股份有限公司(台灣證券交 易所上櫃公司)之監察人,於法律界擁有逾24年 經驗, 周先生獲得東吳大學法學學士學位、華東 政法學院法學碩士學位及北京大學法學博士學 位。

### 獨立非執行董事

趙培宏先生,55歲,獨立非執行董事兼審計委員 會成員。趙先生分別於一九八四年及一九八六 年獲台灣東吳大學頒授法律學士及法律碩士學 位,及於一九九二年獲休斯頓大學頒授法律碩士 學位。趙先生是台灣一家律師事務所法學律師事 務所之執行合夥人,亦是華友聯開發股份有限公 司(台灣證券交易所上市公司,原名:福益實業 股份有限公司,於二零一三年六月十九日更名) 之董事及力士科技股份有限公司(台灣證券交 易所興櫃公司)之獨立非執行董事。趙先生約有 26年執業經驗。

柯俊禎先生,56歲,獨立非執行董事兼審計委員 會成員。柯先生畢業於台灣逢甲大學並獲頒授 商業學士學位,並於美國德拉瓦大學獲授會計 學理學碩士學位。柯先生自二零零零年起為台 灣註冊會計師維揚聯合會計師事務所之執行合 夥人。柯先生亦是力士科技股份有限公司(台灣 證券交易所興櫃公司)、坤悦開發股份有限公司 (台灣證券交易所上櫃公司)及佐登妮絲集團股 份有限公司之獨立非執行董事。柯先生目前也擔 任台灣臺中市四季藝術教育基金會之董事。

# Profile of Directors, Senior Management and Company Secretary 董事、高級管理層及公司秘書簡介

## INDEPENDENT NON-EXECUTIVE DIRECTORS (continued)

Mr. CHEN, Joen-Ray, 57, an Independent Non-executive Director and a member of the Audit Committee. Mr. CHEN, holds a Master of Business Administration Degree from the Eastern Illinois State University, and a Bachelor Degree from the National Taiwan University. Mr. CHEN is presently the Chairman of Ray Wing Research and Investment Corporation and also an Independent Non-executive Director of Vectorite Biomedical Inc. (an emerging-stock company on the Taiwan Stock Exchange Corporation). Mr. Chen has more than 29 years of experience in securities business in Taiwan and was the Vice Chairman and General Manager of Yuanta Securities Investment Consulting Co., Ltd,. the Chairman of Concord Capital Management Corp. and the Senior Vice President of Concord Securities Co., Ltd.

Mr. HSIEH, Lung-Fa, 63, was appointed as an Independent Non-Executive director and a member of the Audit Committee of the Group on 28 December 2012. Mr. HSIEH obtained a master degree in management from National Chiao Tung University, Taiwan and obtained a doctor degree in business management from National Chengchi University, Taiwan. Mr. HSIEH is presently the President of Commerce Development Research Institute and is also the independent director of Y.C.C. PARTS MFG. CO. LTD. (a company listed on the Taiwan Stock Exchange Corporation) and the representative of legal entity as director of First Commercial Bank. He was the member of remuneration committee of Long Bon International Co., Ltd (a company listed on the Taiwan Stock Exchange Corporation). He was also the supervisor of Taiwan Life Insurance Co., Ltd. Mr. HSIEH has approximately 24 years' working experience in the business management, strategic management and technology management field.

The relationships of the following directors are as follows:

- Mr. YANG, Tou-Hsiung and Mr. YANG, Cheng are brothers.
- Mr. YANG, Kun-Hsiang and Mr. YANG, Kun-Chou are brothers.
- Mr. YANG, Tou-Hsiung and Mr. YANG, Cheng are cousins of Mr. YANG, Kun-Hsiang, Mr. YANG, Kun-Chou, as well as Mr. YANG, Chen-Wen.

#### 獨立非執行董事(續)

陳忠瑞先生,57歲,獨立非執行董事兼審計 委員會成員。陳先生持有Eastern Illinois State University之工商管理碩士學位,以及國立台灣 大學之學士學位。陳先生目前為瑞展產經研究股 份有限公司之董事長,亦是鑫品生醫科技股份有 限公司(台灣證券交易所興櫃公司)之獨立非執 行董事。陳先生於台灣之證券業務擁有逾29年工 作經驗,曾擔任元大證券投資顧問股份有限公司 副主席兼總經理、康和證券投資顧問股份有限公 司主席及康和綜合證券股份有限公司高級副總

謝龍發先生,63歲,於二零一二年十二月二十八 日獲委任為獨立非執行董事兼本集團審計委員 會成員。謝先生持有國立交通大學管理科學碩士 學位,及國立政治大學企業管理博士學位。謝先 生目前為商業發展研究院院長亦是昭輝實業股 份有限公司(台灣證券交易所上市公司)之獨立 董事及第一商業銀行股份有限公司之法人董事 代表人。彼曾擔任龍邦國際興業股份有限公司 (台灣證券交易所上市公司)之薪資報酬委員會 委員,並曾擔任台灣人壽保險股份有限公司監察 人。謝先生於企業管理、策略管理及科技管理方 面擁有約24年工作經驗。

以下董事間的親屬關係如下:

- 楊頭雄先生與楊正先生為親兄弟。
- 楊坤祥先生與楊坤洲先生為親兄弟。
- 楊頭雄先生和楊正先生與楊坤祥先生和楊 坤洲先生及與楊辰文先生為堂兄弟。

# Profile of Directors, Senior Management and Company Secretary 董事、高級管理層及公司秘書簡介

#### **SENIOR MANAGEMENT**

Mr. NI, Chih-Hao, 51, the Group's Chief Financial Officer and the Executive Vice President of Vedan Vietnam and Financial Vice President, is responsible for the finance functions of the Group. Mr. NI graduated from University of Oregon, major in finance and marketing, and holds a master degree in business administration from Tunghai University, Taiwan. Mr. NI joined Vedan Group in 1993, and was the senior manager of financial department, vice manager of business and foreign trade department of Vedan Vietnam, special assistant to the chairman, project manager of finance department of Taiwan Vedan as well as the manager of the Group's Taiwan branch. Mr. NI has full qualification in finance, marketing and executive administration, and has accumulated approximately 24 years of working experience.

Mr. HSIEH, Jau-Hwang, 66, Chief Strategy Officer of Vedan Vietnam. Mr. HSIEH graduated from the National Cheng Kung University, major in accounting and finance. Mr. HSIEH is responsible for the strategic development and functions of the Group. Mr. HSIEH has approximately 37 years of finance management and banking experience. Mr. HSIEH was financial vice president of Vedan Vietnam and worked for several financial institutions in Taiwan and Vietnam including International Bank of Singapore and ABN AMRO Bank. Mr. HSIEH was also a general manager of ChinFon Bank, Ho Chi Minh City Branch. Prior to joining us, Mr. HSIEH worked as the President in Gia Hen International Co., Ltd.

**Mr. CHAO, Wen-Jui**, 53, general plant manager of the production management department of Vedan Vietnam, is responsible for managing and overseeing all production departments of the company. Mr. CHAO graduated from National Tsing Hua University with a master degree in chemistry. Mr. CHAO joined Taiwan Vedan in 1987, and was the vice plant manager of a recycle plant and the manager of a MSG plant. He joined Vedan Vietnam in 2009 as the vice general plant manager of the production management department. Mr. CHAO has over 27 years of working experience in the MSG and food additive industry.

Mr. HUANG, Chih-Yuan, 66, Vice President of food and amino acid business department of Vedan Vietnam, is responsible for the marketing and management functions of the company's amino acid product business. Mr. HUANG graduated from National Tainan Commercial Vocational Senior High School. Mr. HUANG joined Taiwan Vedan in 1988 as business supervisor, and joined Vedan Vietnam in 1993 as the senior manager of food and amino acid business department. Mr. HUANG also served as the head of business department of Ve Wong Corporation, and has over 29 years of sales management experience in the food industry.

#### 高級管理層

倪志豪先生,51歲,本集團之財務總監及味丹越南執行副總經理兼財務副總經理,負責本集團之財務事宜。倪先生畢業於美國俄勒岡大學,主修財務及行銷,並取得台灣東海大學企業管理碩士學位。倪先生於一九九三年加入味丹企業集團,曾任味丹越南業務部與外貿部副理、董事長特助、財務部協理、台灣味丹財務部專案經理及本集團台灣分公司經理。倪先生在財務、行銷及行政管理各方面擁有完整資歷,累積近24年工作經驗。

謝朝煌先生,66歲,味丹越南總經理室之策略長。謝先生畢業於台灣國立成功大學,主修會計及財經。謝先生負責本集團之策略發展事宜。謝先生於財務管理及銀行方面積累約37年經驗。謝先生曾任味丹越南之財務副總經理,並曾於台灣及越南多家財務機構任職,包括新加坡國際銀行及荷蘭銀行。謝先生亦曾任慶豐商業銀行胡志明市分行總經理。於加盟本集團之前,謝先生為Gia Hen International Co., Ltd.之總經理。

趙文瑞先生,53歲,味丹越南生產管理部之總廠長,負責該公司各生產部門的管理與督導。趙先生畢業於國立清華大學,取得化工碩士學位。趙先生於一九八七年加入台灣味丹,曾任回收廠副廠長及味精廠經理。二零零九年加入味丹越南,擔任生產管理部副總廠長。趙先生在味精及食品添加劑行業累積逾27年工作經驗。

黃志遠先生,66歲,味丹越南食品胺基酸事業部副總經理,負責該公司胺基酸產品業務行銷及管理工作。黃先生畢業於國立台南高級商業職業學校。黃先生於一九八八年加入台灣味丹,擔任業務督導,一九九三年加入味丹越南,擔任食品胺基酸事業部協理。黃先生亦曾任味王股份有限公司業務主管,黃先生在食品行銷管理方面累積逾29年工作經驗。

# Profile of Directors, Senior Management and Company Secretary 董事、高級管理層及公司秘書簡介

# **SENIOR MANAGEMENT (continued)**

Mr. YANG, Tzu-Chang, 55, Vice President of specialty chemicals business department of Vedan Vietnam, is responsible for the marketing planning and sales management of the company's specialty chemicals products. Mr. YANG, Tzu-Chang graduated from National Taiwan University, major in economics. Mr. YANG, Tzu-Chang joined Taiwan Vedan in 1991 as the assistant manager of international trading department. Mr. YANG, Tzu-Chang joined Vedan Vietnam in 1996, and was the manager of amino acid business division and marketing planning division. Mr. YANG, Tzu-Chang has over 26 years of sales management experience in the food production industry.

Mr. KO, Chung-Chih, 54, Vice President of Vedan Vietnam, is responsible for planning the overall management system and overseeing the administration of the company. Mr. KO holds a master degree in management from National University of Kaohsiung, Mr. KO joined Taiwan Vedan in 1988, and had served as the supervisor of the finance department. He joined Vedan Vietnam in 1991 as the assistant manager of the finance department, and was subsequently promoted to senior manager of the General Manager Office, Corporate Administration Management Division. Mr. KO has 28 years of working experience in finance and administration.

Mr. ZHUANG, Kuixing, 49, General Manager of the Group in Chinese mainland region. Mr. ZHUANG graduated from Zhi-Ren School of General Education. He joined Vedan Taiwan in 1997 and had acted as Manager of the Consumer Goods Division and Assistant Vice President to the Agent Products Division successively. Mr. ZHUANG has rich agency sales experience in international brands such as Kinmen Kaoliang Liquor, SPEY Whiskey, Gekkeikan Sake, and Cha Cha Spiced Sunflower Seeds. Mr. ZHUANG has over 21 years' profound sales, operational, and management experience in the food industry.

#### 高級管理層(續)

楊梓正先生,55歲,味丹越南企業特化事業部副 總經理,負責該公司特化產品行銷企劃及銷售 管理。楊梓正先生畢業於國立台灣大學,主修經 濟。楊梓正先生於一九九一年加入台灣味丹,擔 任國際貿易部副理。一九九六年加入味丹越南, 曾任氨基酸事業處、行銷企劃處經理。楊梓正先 生在食品製造業從事行銷管理工作逾26年。

柯宗志先生,54歲,味丹越南企業副總經理,負 責該公司各項管理制度的規劃與行政工作的督 導。柯先生畢業於國立高雄大學,取得管理碩士 學位。柯先生於一九八八年加入台灣味丹,曾任 財務部主任。一九九一年加入味丹越南,擔任財 務部副理,期間逐步調升至總經理室與行政管理 部協理。柯先生在財務及行政管理方面累積28 年工作經驗。

莊奎星先生,49歲,本集團(中國大陸)區總經 理。莊先生畢業於志仁高級中學。自一九九七年 加入台灣味丹,擔任消費品事業部經理及代理品 事業部助理副總裁等職務,莊先生對於代理金門 高粱酒、SPEY威士忌、月桂冠清酒及洽洽香瓜子 等國際知名品牌擁有豐富的行銷經驗。莊先生在 食品業之行銷業務及經營管理各方面擁有完整 的資歷,累積逾21年工作經驗。

# Profile of Directors, Senior Management and Company Secretary 董事、高級管理層及公司秘書簡介

#### **SENIOR MANAGEMENT (continued)**

Mr. YANG, Meng-Ta, 43, senior manager of the Group's Taiwan Branch, is responsible for overseeing various aspects of the finance, business and administrative function of the company. Mr. YANG, Meng-Ta graduated from National Taiwan University with a bachelor degree in civil engineering, and holds a master degree in civil engineering from Pennsylvania State University. Mr. YANG, Meng-Ta is also the director of Vedan Vietnam, Shanghai Vedan and Xiamen Maotai. Mr. YANG, Meng-Ta joined Taiwan Vedan in 2001, and was the supervisor of consumer product business department, international trade department and finance department. He was subsequently promoted to the senior manager of Taiwan branch. Mr. YANG, Meng-Ta has accumulated extensive experience during his service in various departments in the food production industry, and has 16 years of management experience.

#### **COMPANY SECRETARY**

Ms. WONG, Wai Yee, Ella, 41, is a Senior Manager, Corporate Services of Tricor Services Limited ("Tricor"), a global professional services provider specializing in integrated Business, Corporate and Investor Services. Ms. WONG has over 18 years of experience in the corporate secretarial field and has been providing professional corporate services to Hong Kong listed companies as well as multinational, private and offshore companies. Ms. WONG is a Chartered Secretary and an Associate of both The Hong Kong Institute of Chartered Secretaries ("HKICS") and The Institute of Chartered Secretaries and Administrators ("ICSA") in the United Kingdom. (Note: The Company has engaged Tricor Services Limited as external service provider and appointed Ms. WONG as the Company's company secretary since 1 April 2012.)

#### 高級管理層(續)

楊孟達先生,43歲,本集團台灣分公司協理,負責該公司財務、業務及行政管理各方面之督導。楊孟達先生畢業於國立台灣大學,取得土木工程系學士學位,並於美國賓州州立大學獲得土木工程碩士學位。楊孟達先生亦為味丹越南、上海味丹及廈門茂泰之董事。楊孟達先生於二零零一年加入台灣味丹,曾任消費品事業部、國際貿易部及財務部主管,期間逐步調升為本集團台灣分公司協理。楊孟達先生在食品製造業各部門歷練完整,擁有16年管理經驗。

#### 公司秘書

黃慧兒女士·41歲,現為卓佳專業商務有限公司(「卓佳」)企業服務部高級經理。卓佳是全球性的專業服務公司,為客戶提供商務、企業及投資者綜合服務。黃女士於企業服務範疇擁國公司、私人公司及離岸公司提供專業的企業服務。黃女士為特許秘書,以及香港特許秘書及行政人員公業。(「ICSA」)的會員。(註:本公司聘用卓佳為外聘服務機構及自二零一二年四月一日起委任黃女士為本公司的公司秘書。)

#### **CORPORATE GOVERNANCE PRACTICES**

The Group commits to maintaining and ensuring a high level of corporate governance standards and continuously reviews and improves our corporate governance and internal controls practices.

The Company's corporate governance practices are based on the principles as set out in the Corporate Governance Code (the "CG Code") contained in Appendix 14 of the Rules Governing the Listing of Securities (the "Listing Rules") on The Stock Exchange of Hong Kong Limited (the "Stock Exchange").

The Board is of the view that throughout the year under review, the Company has complied with all the code provisions as set out in the CG Code, except for code provision E.1.2.

In respect of code provision E.1.2 of the CG Code, the chairman of the board should attend the annual general meeting and should also invite the chairman of the audit, remuneration and nomination committees to attend. Mr. YANG, Tou-Hsiung, the Chairman of the Board was not able to attend the Annual General Meeting of the Company held on 24 May 2016 due to business commitments.

The Group always believes that high-level corporate governance standards and a sound and efficient board of directors are the crucial foundation for the assurance of the Company's effective operation and sustainable development. In addition to mitigating operational risks, pursuing performance excellence and enhancement of the shareholders' interests by making significant efforts through continuous improvement of the corporate governance and internal monitoring system, we also fulfill the environmental and social responsibility of the Group in the ordinary course of business, which has become a power for the advancement of society.

#### 企業管治常規

本集團一直致力確保企業管治標準維持於高水 平,並持續檢討及改善企業管治及內部監控常 規。

本公司企業管治常規乃依據香港聯合交易所有 限公司(「香港聯交所」)證券上市規則(「上市規 則」)附錄十四所載之《企業管治守則》內之原

董事會認為,本公司於回顧年度內,除守則條文 E.1.2條外,一直遵守企業管治守則載列的所有 守則條文。

就《企業管治守則》之守則條文E.1.2條,董事會 主席應出席股東周年大會,並應邀請審計、薪酬 及提名委員會主席出席。董事會主席楊頭雄先生 因業務關係未克出席本公司於二零一六年五月 二十四日舉行之股東周年大會。

本集團始終相信高水平的企業管治標準及健全 有效率的董事會,是確保公司有效營運、邁向永 續發展的重要基礎。我們透過持續改善企業管治 及內部監控系統,努力降低營運風險、追求集團 最佳經營績效並提升股東權益之外,也承擔企業 對環境與社會的責任,並落實於日常營運中,成 為社會向上提升的助力。

# 企業管治報告

# DISTINCTIVE ROLE OF CHAIRMAN AND CHIEF EXECUTIVE OFFICER ("CEO")

The positions of Chairman and CEO are held by Mr. YANG, Tou-Hsiung and Mr. YANG, Kun-Hsiang respectively.

The Chairman of the Board is responsible for leading the Board in establishing and monitoring the implementation of strategies and plans to create values for shareholders.

The CEO is responsible for managing the operation of the Group's businesses, proposing strategies to the Board and the effective implementation of the strategies and policies adopted by the Board.

#### **THE BOARD**

As of 31 December 2016, there were 11 members on the Board, which are the Chairman, the CEO, 3 other Executive Directors, 2 Non-executive Directors ("NED") and 4 Independent Non-executive Directors ("INEDs").

The INEDs are considered by the Board to be independent of the management and free of any relationship that could materially interfere with the exercise of their independent judgments. The Board considered that each of the INEDs brings his own relevant expertise to the Board and its deliberations.

During the year ended 31 December 2016, the Board at all times met the requirements of the Listing Rules relating to the appointment of at least three Independent Non-executive Directors representing one-third of the Board with one of whom possessing appropriate professional qualifications or accounting or related financial management expertise.

None of the INEDs has any business or financial interests with the Group nor has any relationship with other directors and confirmed their independence to the Group.

The relationships between some members of the Board are disclosed under "Profile of Directors, Senior Management and Company Secretary" on page 28.

The Board met regularly during the year. The Board's primary function is to set and review the overall strategic development of the Group and to oversee the achievement of the plans to enhance shareholders' value. Daily operational decisions are delegated to the Executive Directors. The Board met four times during the year and the Directors' attendance is shown in the table on page 39. The NED and INEDs may take independent professional advice at the Company's expense in carrying out their functions.

### 主席及行政總裁的分工

董事會主席及行政總裁分別由楊頭雄先生及楊 坤祥先生擔任。

董事會主席負責領導董事會制訂及監控業務策 略與計劃的推行,務求為股東締造更高的企業價 值。

行政總裁負責管理集團業務運作、向董事會提呈 策略方針,以及落實推行獲董事會採納的策略及 政策。

### 董事會

於二零一六年十二月三十一日,董事會由十一位 成員組成,分別為主席、行政總裁、其他三位執 行董事、兩位非執行董事及四位獨立非執行董 事。

董事會認為,各獨立非執行董事均為與管理層並 無關係的獨立人士,其獨立判斷不會受到重大影響。此外,董事會認為,各獨立非執行董事均為 董事會事務及其決策貢獻本身的相關經驗。

截至二零一六年十二月三十一日止年度,董事會 一直遵守上市規則有關委任至少三名獨立非執 行董事之規定,即佔董事會成員三分之一人數, 並且其中一名成員具備適當專業資格,或具備會 計或財務管理相關專業知識。

獨立非執行董事並無涉及本集團的任何業務及財務利益,且與其他董事亦並無任何關係,並已向本集團確認彼等為獨立人士。

部分董事會成員間之關係披露於第28頁之「董事、高級管理層及公司秘書簡介」。

年內,董事會定期舉行會議。董事會的主要功能 為制訂及檢討本集團的整體策略發展,以及監督 業務計劃成效以提升股東價值。日常營運決策乃 授予執行董事。年內,董事會舉行了四次會議, 而董事的出席記錄見第39頁所載表內。非執行董 事及獨立非執行董事在執行彼等的職務時,可諮 詢獨立專業人士的意見,費用概由本公司承擔。

### **RESPONSIBILITIES OF THE DIRECTORS**

The Board should assume responsibility for leadership and control of the Company; and is collectively responsible for directing and supervising the Company's affairs.

The Board directly, and indirectly through its committees, leads and provides direction to management by laying down strategies and overseeing their implementation, monitors the Group's operational and financial performance, and ensures that sound internal control and risk management systems are in place.

All Directors, including non-executive Director and independent non-executive Directors, have brought a wide spectrum of valuable business experience, knowledge and professionalism to the Board for its efficient and effective functioning.

The independent non-executive Directors are responsible for ensuring a high standard of regulatory reporting of the Company and providing a balance in the Board for bringing effective independent judgment on corporate actions and operations.

All Directors have full and timely access to all the information of the Company and may, upon request, seek independent professional advice in appropriate circumstances for discharging their duties to the Company.

The Directors shall disclose to the Company details of other offices held by them.

The Board reserves for its decision all major matters relating to policy matters, strategies and budgets, internal control and risk management, material transactions (in particular those that may involve conflict of interests), financial information, appointment of Directors and other significant operational matters of the Company. Responsibilities relating to implementing decisions of the Board, directing and co-ordinating the daily operation and management of the Company are delegated to the management.

### 董事會職責

董事會負責領導及控制本公司;及集體負責指導 及監管本公司的事務。

董事會直接及間接透過其委員會帶領及指導管 理層(包括制定戰略及監察管理層推行戰略)、 監督本集團營運及財務表現,以及確保設有良好 的內部監控和風險管理制度。

全體董事(包括非執行董事及獨立非執行董事) 均為董事會帶來多種領域的寶貴業務經驗、知識 及專長,使其高效及有效地運作。

獨立非執行董事負責確保本公司具有高標準的 合規報告,並起平衡作用,使董事會在企業行動 及運營方面能夠作出有效的獨立判斷。

全體董事均可全面並及時獲得本公司所有資料, 並可於要求時在適當情況下尋求獨立專業意見, 以向本公司履行其職責。

董事須向本公司披露彼等擔任的其他職務的詳 情。

董事會負責決定所有重要事宜,當中涉及政策事 宜、策略及預算、內部監控及風險管理、重大交 易(特別是或會涉及利益衝突者)、財務資料、 委任董事及本公司其他重大營運事宜。有關執行 董事會決策、指導及協調本公司日常營運及管理 的職責轉授予管理層。

## 企業管治報告

### **AUDIT COMMITTEE**

The Company has established an Audit Committee with written terms of reference as suggested under the former Code on Corporate Governance Practices as set out in Appendix 14 of the Listing Rules. The Audit Committee comprises Mr. CHAO, Pei-Hong, Mr. KO, Jim-Chen, Mr. CHEN, Joen-Ray and Mr. HSIEH, Lung-Fa, all Independent Non-executive Directors. The chairman of the Audit Committee is Mr. CHAO, Pei-Hong. Each member brings to the Committee his valuable experience in reviewing financial statements and evaluating significant control and financial issues of the Group who among themselves posses a wealth of management experience in the accounting profession, commercial and legal sectors.

The main duties of the Audit Committee are to assist the Board in reviewing the financial information and reporting process, internal control procedures, internal audit function and risk management system, audit plan and relationship with external auditors, and arrangements to enable employees of the Company to raise, in confidence, concerns about possible improprieties in financial reporting, internal control or other matters of the Company.

The Audit Committee held two meetings to review interim and annual financial results and reports in respect of the year ended 31 December 2016 and significant issues on the financial reporting and compliance procedures, internal control, internal audit function and risk management systems, scope of work and appointment of external auditors, connected transactions and arrangements for employees to raise concerns about possible improprieties.

### **REMUNERATION COMMITTEE**

The Remuneration Committee comprises Mr. KO, Jim-Chen, Mr. CHAO Pei-Hong, Mr. CHEN, Joen-Ray, the Independent Non-executive Directors, and Mr. HUANG, Ching-Jung, the Non-executive Director. The Chairman of the Remuneration Committee is Mr. KO, Jim-Chen.

The primary functions of the Remuneration Committee include determining/reviewing and making recommendations to the Board on the remuneration packages of individual Executive Directors and senior management, the remuneration policy and structure for all directors and senior management; and establishing transparent procedures for developing such remuneration policy and structure to ensure that no director or any of his/her associates will participate in deciding his/her own remuneration.

### 審計委員會

本公司已成立審計委員會,並按照當時上市規則 附錄14所載的前企業管治常規守則的建議以書 面釐定其職權。審計委員會成員包括所有獨立非 執行董事趙培宏先生、柯俊禎先生、陳忠瑞先生 及謝龍發先生。審計委員會的主席為趙培宏先 生。每位成員為委員會貢獻其寶貴的經驗,審核 財務報表及評估本集團重大控制及財務事宜。 彼等均於會計專業、商界和法律界擁有豐富的管 理經驗。

審計委員會的主要職責為協助董事會審閱財務資料及申報程序、內部監控程序、內部審計職能及風險管理制度、審核計劃及與外聘核數師的關係,以及檢討安排,使本公司僱員可以隱密方式關注本公司財務申報、內部監控或其他方面的可能不當行為。

審計委員會共舉行了兩次會議,以審閱中期及截至二零一六年十二月三十一日止年度的年度財務業績及報告,以及有關財務申報及合規程序、內部監控、內部審計職能風險管理制度、外聘核數師的工作範圍及委聘、關連交易的重大事宜,以及可使僱員以隱密方式關注可能不當行為的安排。

### 薪酬委員會

薪酬委員會成員包括獨立非執行董事柯俊禎先生、趙培宏先生、陳忠瑞先生及非執行董事黃景榮先生。薪酬委員會的主席為柯俊禎先生。

薪酬委員會的主要職責包括釐定/檢討個別執行董事及高級管理人員的薪酬待遇、全體董事及高級管理人員的薪酬政策及架構並就此向董事會提供推薦意見:及設立透明程序以制定薪酬政策及架構·從而確保概無董事或任何彼等的聯繫人士可參與釐定其本身的薪酬。

## 企業管治報告

The Remuneration Committee met once to review and make recommendation to the Board on the remuneration policy and structure of the Company, and the remuneration packages of the Executive Directors and senior management and other related matters.

薪酬委員會已舉行一次會議,以審閱本公司薪酬 政策及架構,以及執行董事及高級管理人員的薪 酬待遇及其他相關事宜,並就此向董事會提供推 薦意見。

Details of the amount of Directors emoluments are set out in Note 29 to the accounts.

董事酬金款額之詳情載於賬目附註29。

#### **NOMINATION COMMITTEE**

The Nomination Committee comprises Mr. YANG, Tou-Hsiung, Executive Director, Mr. CHAO, Pei-Hong, Mr. KO, Jim-Chen and Mr. CHEN, Joen-Ray, the Independent Non-executive Directors. The Chairman of the Nomination Committee is Mr. YANG, Tou-Hsiung.

The principal duties of the Nomination Committee include reviewing the Board composition, developing and formulating relevant procedures for the nomination and appointment of directors, making recommendations to the Board on the appointment and succession planning of directors, and assessing the independence of Independent Non-executive Directors.

The Board adopted the board diversity policy ("Board Diversity Policy") in accordance with the requirement set out in the CG Code. Such policy aims to set out the approach towards achieving diversity on the Board.

In assessing the Board composition and recommending candidates of directors to the Board, the Nomination Committee would consider a number of perspectives as set out in the Board Diversity Policy, including but not limited to professional qualifications, regional and industry experience, cultural and educational background, ethnicity, gender and other characteristics.

The Nomination Committee met once to review the structure, size and composition of the Board and the independence of the Independent Non-executive Directors, and to consider the qualifications of the retiring directors standing for election at the Annual General Meeting.

### 提名委員會

提名委員會成員包括執行董事楊頭雄先生、獨立 非執行董事趙培宏先生、柯俊禎先生及陳忠瑞先 生。提名委員會的主席為楊頭雄先生。

提名委員會的主要職責包括檢討董事會的組成、 制定及擬定提名及委任董事的相關程序、就董事 委任及繼任計劃向董事會提供推薦意見,以及評 估獨立非執行董事的獨立性。

董事會已按《企業管治守則》之要求採納董事會 成員多元化政策。有關政策旨在列明達致董事會 多元化的方法。

於檢討董事會的組成及就董事候選人提供建議 予董事會的時候,提名委員會將考慮多個列明 於董事會成員多元化政策的因素,包括(但不限 於)技能、地區、專業經驗、文化與教育背景、族 裔、性別及其他特質。

提名委員會已舉行一次會議,以檢討董事會的架 構、規模及組成以及獨立非執行董事的獨立性, 以及考慮於股東周年大會上候選的退任董事的 資格。

## 企業管治報告

### **CORPORATE GOVERNANCE FUNCTIONS**

The Board is responsible for performing the functions set out in the code provision D.3.1 of the CG Code.

The Board reviewed the Company's corporate governance policies and practices, training and continuous professional development of directors and senior management, the Company's policies and practices on compliance with legal and regulatory requirements, the compliance of the Model Code for Securities Transactions by Directors of Listed Issuers (the "Model Code") and Written Employee Guidelines, and the Company's compliance with the CG Code and disclosure in this Corporate Governance Report.

### 企業管治職能

董事會負責履行《企業管治守則》的守則條文 D.3.1條所載的職能。

董事會檢討本公司的企業管治政策及常規、董事 及高級管理人員的培訓及持續專業發展、本公司 在遵守法律及監管規定、遵守《上市發行人董事 進行證券交易的標準守則》(「《標準守則》」) 及《僱員明文指引》以及遵守《企業管治守則》 及本企業管治報告的披露規定方面的政策及常

### **MEETINGS ATTENDANCE**

### 會議出席記錄

### Attendance/Number of Meeting

出席率/會議次數

附註:

			Audit Committee 審計委員會	Remuneration Committee 薪酬委員會	Nomination Committee 提名委員會	Annual General Meeting 股東周年大會
		Board 董事會				
Executive Directors	執行董事					
YANG, Tou-Hsiung (Chairman)	楊頭雄 <i>(主席)</i>	4/4	N/A不適用	N/A不適用	1/1	0/1
YANG, Cheng	楊正	4/4	N/A不適用	N/A不適用	N/A不適用	0/1
YANG, Kun-Hsiang (CEO)	楊坤祥 <i>(行政總裁)</i>	4/4	N/A不適用	N/A不適用	N/A不適用	1/1
YANG, Chen-Wen	楊辰文	4/4	N/A不適用	N/A不適用	N/A不適用	0/1
YANG, Kun-Chou	楊坤洲	4/4	N/A不適用	N/A不適用	N/A不適用	0/1
Non-executive Directors	非執行董事					
HUANG, Ching-Jung	黄景榮	4/4	N/A不適用	1/1	N/A不適用	0/1
CHOU, Szu-Cheng	周賜程	3/4	N/A不適用	N/A不適用	N/A不適用	0/1
Independent Non-executive Directors	獨立非執行董事					
CHAO, Pei-Hong	趙培宏	4/4	2/2	1/1	1/1	1/1
KO, Jim-Chen	柯俊禎	3/4	1/2	1/1	1/1	0/1
CHEN, Joen-Ray	陳忠瑞	4/4	2/2	1/1	1/1	0/1
HSIEH, Lung-Fa	謝龍發	4/4	2/2	N/A不適用	N/A不適用	0/1

Notes:

- Mr. KO, Jim-Chen authorized Mr. CHAO, Pei-Hong to exercise the voting right on the third board meeting. Mr. CHOU, Szu-Cheng authorized Mr. HUANG, Ching-Jung to exercise the voting right on the fourth board meeting.
- 柯俊禎先生授權趙培宏先生於第三次董事會會 議行使表決權。周賜程先生授權黃景榮先生於 第四次董事會會議行使表決權。

## 企業管治報告

### **DIRECTORS' TRAINING**

In respect of code provision A.6.5 of the CG Code, all Directors of the Company have developed and refreshed their knowledge and skills by reading books and articles relating to legal and regulatory updates.

All Directors have already provided the training records for the year ended 31 December 2016 to the company secretary.

### INDEPENDENCE CONFIRMATION

The Company has received, from each of the Independent Nonexecutive Directors, a confirmation of his independence pursuant to Rule 3.13 of the Listing Rules. The Company considers all of the Independent Non-executive Directors are independent.

### **NON-EXECUTIVE DIRECTORS**

Code provision A.4.1 of the CG Code stipulates that Non-executive Directors shall be appointed for a specific term, subject to re-election, whereas code provision A.4.2 states that all directors appointed to fill a casual vacancy shall be subject to election by shareholders at the first general meeting after appointment and that every director, including those appointed for a specific term, shall be subject to retirement by rotation at least once every three years.

Each of the Non-Executive Directors of the Company is appointed for a specific term of 1 year or 3 years, where Mr. HUANG, Ching-Jung and Mr. CHAO, Pei-Hong were appointed for a term of 1 year and Mr. CHOU, Szu-Cheng, Mr. KO, Jim-Chen, Mr. CHEN, Joen-Ray and Mr. HSIEH, Lung-Fa were appointed for a term of 3 years. Each of the Non-Executive Directors of the Company is subject to retirement by rotation once every three years.

### 董事培訓

就《企業管治守則》的守則條文A.6.5條,本公司 全體董事均有透過閱讀有關法律及監管方面的 更新資料的書籍及文章以發展並更新其知識及 技能。

全體董事已向公司秘書提供其於截至二零一六 年十二月三十一日年度內的培訓記錄。

### 獨立確認

根據上市規則第3.13條,本公司獲得各獨立非執 行董事確認其獨立性。本公司認為所有獨立非執 行董事均是獨立的。

### 非執行董事

企業管治守則之守則條文A.4.1條訂明非執行董 事應以特定任期委任,並須接受重選,而守則條 文A.4.2條訂明,所有就填補臨時空缺已獲委任 的董事須於獲委任後首個股東大會上接受股東選 舉,而每名董事(包括以特定任期委任的董事) 最少須每三年輪值退任一次。

本公司各獨立非執行董事均以特定任期(1年或 3年)委任,當中黃景榮先生及趙培宏先生的任 期為一年,而周賜程先生先生、柯俊禎先生、陳 忠瑞先生及謝龍發先生的任期為三年。本公司各 非執行董事須每三年輪值退任一次。

## 企業管治報告

### **DIRECTORS' SECURITIES TRANSACTIONS**

The Company has adopted the Model Code as set out in Appendix 10 to the Listing Rules.

Specific enquiry has been made of all the Directors and the Directors have confirmed that they have complied with the Model Code throughout the year ended 31 December 2016.

### **AUDITOR'S REMUNERATION**

The Audit Committee of the Company is responsible for considering the appointment of the external auditor and reviewing any non-audit functions performed by the external auditor. During the year under review, the Group is required to pay approximately US\$320,000 and US\$5,000 to the external auditor for their audit and non-audit services respectively.

### **DIRECTORS' RESPONSIBILITIES FOR ACCOUNTS**

The Directors of the Company acknowledge their responsibilities for preparing the Company's accounts for the year ended 31 December 2016.

The Statement of the independent auditor of the Company about their reporting responsibilities on the financial statements is set out in the Independent Auditor's Report on pages 81 to 87.

### **RISK MANAGEMENT AND INTERNAL CONTROLS**

The Board acknowledges its responsibility for the risk management and internal control systems and reviewing their effectiveness. Such systems are designed to manage rather than eliminate the risk of failure to achieve business objectives, and can only provide reasonable and not absolute assurance against material misstatement or loss.

The principal businesses of the Group are manufacturing, R&D and sales, of which the Group has not engaged in any high-risk and high-leveraged investment. The members of the Board and the senior management have not engaged in any conduct of business which is beyond the risk acceptance level of the Company.

The Board of the Group oversees the Company to establish an appropriate and effective risk management mechanism and internal control system. The Audit Committee of the Board assists the Board to oversee the management of existing or potential risks in the Company. The management of the Company constantly supervises risks and the implementation of the internal control system to quarantee its effectiveness.

### 董事的證券交易

本公司已採納上市規則附錄10所載的《標準守 則》。

本公司已向所有董事作具體查詢,所有董事亦已確認,彼等於截至二零一六年十二月三十一日止整個年度一直遵守《標準守則》。

### 核數師薪酬

本公司審計委員會負責考慮委任外聘核數師及審核外聘核數師所進行之任何非核數之職能。 於回顧年度內,本集團需就外聘核數師提供之 服務(包括核數及非核數服務)向其支付分別約 320,000美元和5,000美元。

### 董事對賬目之責任

本公司各董事承認其有編製本公司截至二零一六 年十二月三十一日止年度賬目的責任。

有關本公司的獨立核數師於財務報表的報告責任已載於第81至87頁的獨立核數師報告。

### 風險管理與內部監控

董事會確認其有關風險管理及內部監控制度以及檢討其成效之責任。此等制度旨在管理而非消除未能達成業務目標之風險,並僅可就重大錯誤陳述或損失提供合理而非絕對保證。

本集團以製造、研發及銷售為本業,並無從事任何高風險、高槓桿之投資,董事會成員及高階管理層也並未從事逾越公司風險接受程度之商業行為。

本集團董事會監督公司建立合適且有效的風險 管理機制及內部監控系統:董事會下轄之審計委 員會協助董事會監督公司存在或潛在之風險管 理:公司管理層持續監察風險及內部監控系統的 落實,以確保其有效性。

## 企業管治報告

According to the characteristics of the industry in which the Group operates, a designated internal audit department and personnel are set up and appointed in each operating region with an operating cycle of control customised for the regions to carry out regular audit based on an annual plan and professional division of labour. Analysis on the seriousness and deficiency rate of each operational risk will be made, the results of which will be promptly reported to the management of the Company and subsequent improvements will be followed up. In addition to the monthly submission of audit reports to the Audit Committee for review, the internal audit department also presents major audit findings at Board meetings for examinations by the members of the Board in order to effectively mitigate the operational risks of the Group.

依集團產業特性,各營運區域均設有專責之內部 稽核部門與人員,並訂定適地之循環控制作業, 按年度計劃及專業分工定期稽核,分析各項營運 風險之嚴重性及缺失頻率,即時送交公司管理層 並追蹤後續改善情況。內部稽核部門除按月將稽 核報告呈交予審計委員審核之外,同時也針對稽 核重大發現於董事會會議中提報董事會成員檢 討,以有效降低集團營運風險。

The major scopes of work of the risk management and internal controls of the Group are summarised as follows:

本集團風險管理與內部監控主要範疇,概舉如

- Financial and financing cycle management Alleviate risks through stringent internal controls and legitimate taxation planning applicable locally, credit risk management and control, evaluation and prediction of factors attributing to financial crisis; regularly assess capital position in markets, changes in exchange rates and bank interest rates, and prudently manage the fund allocation of the Company.
- 財務及融資循環管理 透過嚴謹的內部管 控與適地適法的税務規劃、信用風險管控 及財務危機因子評估預測,以降低風險。 定期評估市場資金狀況,匯率變動與銀行 利率,審慎管理公司資金調度。
- Sales and payment collection cycle management Oversee the due execution of the procedures in the sales business, including orders, credit provision, delivery, payment collection or refund and customer complaints so as to minimise the risks in relation to operating revenue.
- 銷售及收款循環管理 監督銷售業務自訂 單、授信、運送、收款或退回及客訴等程序 之妥善執行,確保營收風險降至最低。
- Procurement and payment cycle management Perform internal controls on operating procedures in relation to supplier management, purchase requisition, price negotiation, contracting, quality check for purchased products or product returns, verification on payment or purchase discounts in order to ensure the openness, fairness and incorruptibility of the procurement system.
- 採購及付款循環管理 針對供應商管理、 請購、比議價、發包、進貨品質檢驗或退貨 處理、核准付款或進貨折讓等作業程序進 行內控管理,確保採購系統公開公平不衍 弊端。
- Investment cycle management The Group has established the "Investment Review Board" to rigourously evaluate midto-long-term investment or the subject matters of strategic alliance and to timely deal with investment projects.
- 投資循環管理 集團設有「投資審議委員 會」,嚴謹評估中長期投資或策略聯盟標 的,適時處理投資項目。

# 企業管治報告

- Information risk management Maintain the soundness of the information management system of the Company, manage and safeguard the security of network information and swiftly provide the management with effective information on operational management.
- Legal affairs, intellectual property rights and R&D cycle management – The legal affairs department of the Group collaborates with professional legal counsels to achieve risk mitigation, transfer or aversion and to secure law compliance by offering education, training and consultation in relation to indentures, product liabilities, legal disputes and litigation, patents, trademarks, intellectual property rights and other relevant matters.
- Environmental protection management for production cycle –
  Implement all environmental protection stipulations and plans
  in accordance with the local regulatory requirements of the
  operating regions; and establish special units to plan, execute,
  supervise and track all environmental protection measures in
  order to assure the fulfillment of environmental protection
  responsibility.
- Occupational safety and hygiene management for production cycle – Conduct review and risk analysis on the detrimental level of abnormal environmental safety and hygiene incidents; and require the relevant departments of the plants to formulate improvement measures.

During the year under review, all Directors have reviewed the effectiveness of the internal control system of the Group, including the resources on accounting and financial reporting functions of the Company, the qualification and experience of staff members and the training programmes participated by the staff members and the relevant budgets and considered that such systems are effective and adequate. The Group will, from time to time, review its risk management and internal control system in order to optimise its effectiveness and in turn heighten the overall corporate governance standard of the Group.

- 資訊風險管理 維持公司資訊管理系統健 全、管控與防護網路資訊安全、提供管理 階層快速且有效的營運管理資訊。
- 法務、智權及研發循環管理 集團法務專 責部門與專業法律顧問合作,對於各項契 約、產品責任、法律糾紛及訴訟,專利、商 標及其他智慧財產權等相關事項,提供教 育訓練及諮詢,以降低、轉移或避免風險, 並確實遵守法令。
- 生產循環之環境保護管理 依據營運區域 當地法規要求,落實各項環境保護規定與 方案,並設專責單位計劃、執行、監管與追 蹤各項環境保護措施,以確保對環境保護 的責任。
- 生產循環之職業安全衛生管理 針對環 安衛異常事故之危害程度進行檢討分析風 險,並要求廠區相關部門訂定改善措施。

於回顧年度內,全體董事已審閱本集團內部控制系統的成效,包括本公司會計及財務匯報職能方面的資源、員工資歷及經驗、以及員工所接受的培訓計劃及預算等,並認為有關系統為有效及充足。集團將不時檢討風險管理及內部監控系統,使其有效性更為完備,以提升集團整體企業管治水平。

## 企業管治報告

### **COMPANY SECRETARY**

Ms. WONG, Wai Yee, Ella of Tricor Services Limited, external service provider, has been engaged by the Company as its company secretary. Its primary contact person at the Company is Mr. NI, Chih-Hao, Chief Financial Officer of the Company.

Ms. WONG has taken no less than 15 hours of relevant professional training for the year ended 31 December 2016.

# SHAREHOLDERS' RIGHT TO CONVENE AND PUT FORWARD PROPOSALS AT EXTRAORDINARY **GENERAL MEETING**

To safeguard shareholder interests and rights, a separate resolution is proposed for each substantially separate issue at shareholders' meetings, including the election of individual directors. All resolutions put forward at shareholders' meetings will be voted on by poll pursuant to the Listing Rules and poll results will be posted on the websites of the Company and of the Hong Kong Stock Exchange after each shareholders' meeting.

Pursuant to the Company's Articles of Association, shareholders holding at the date of deposit of the requisition not less than onetenth of the paid up capital of the Company carrying the right of voting at general meetings of the Company shall at all times have the right, by written requisition to the Board or the Secretary of the Company, to require an extraordinary general meeting to be called by the Board for the transaction of any business specified in such requisition; and such meeting shall be held within two months after the deposit of such requisition. If within twenty-one days of such deposit the Board fails to proceed to convene such meeting the requisitionist(s) himself (themselves) may do so in the same manner, and all reasonable expenses incurred by the requisitionist(s) as a result of the failure of the Board shall be reimbursed to the requisitionist(s) by the Company.

For putting forward any enquiries to the Board of the Company, shareholders may send written enquiries to the Company.

### 公司秘書

本公司已委聘卓佳專業商務有限公司(外聘服務 機構)的黃慧兒女士出任公司秘書。其於本公司 的主要聯絡人為本公司財務總監倪志豪先生。

於截至二零一六年十二月三十一日止年度,黃女 士已完成不少於15小時的相關專業培訓。

## 股東召開股東特別大會及於會上提出議案 的權利

為保障股東的利益及權利,於股東大會上,每項 重大事宜(包括選舉個別董事)均會以一項獨立 決議案提呈。根據上市規則,所有提呈股東大會 的決議案將以按股數投票方式表決,而投票表決 結果將於每次股東大會後刊載於本公司及香港 聯交所網站。

根據本公司組織章程細則,於遞呈要求日期時 持有不少於本公司繳足股本(賦有於本公司股 東大會上之表決權)十分之一的股東於任何時候 均有權透過向本公司董事會或秘書發出書面要 求,要求董事會召開股東特別大會,以處理有關 要求中指明的任何事項;且有關大會應於遞呈該 要求後兩個月內舉行。倘董事會未有於遞呈要求 後二十一日內召開有關大會,則遞呈要求的人士 可自行以同樣方式作出此舉,而遞呈要求的人士 因董事會未有召開大會而合理產生的所有開支 應由本公司向遞呈要求的人士作出補償。

如要向本公司董事會提出任何查詢,股東可以書 面方式向本公司提出。

## 企業管治報告

### **CONTACT DETAILS**

Shareholders may send their enquiries or requests as mentioned above to the following:

Address: Level 54, Hopewell Centre,

183 Queen's Road East,

Hong Kong

(with attention to the Board of Directors)

Fax: (852) 2528 3158

Email: vdi@vedaninternational.com

For the avoidance of doubt, shareholder(s) must deposit and send the original duly signed written requisition, notice or statement, or enquiry (as the case may be) to the above address and provide their full name, contact details and identification in order to give effect thereto. Shareholders' information may be disclosed as required by law.

### **PROSPECTS**

The Group will keep on reviewing its corporate governance standards on a timely basis and the Board endeavors to take the necessary actions to ensure the compliance with the provisions of the CG Code introduced by the Hong Kong Stock Exchange.

### 聯絡資料

股東可將上述查詢或要求郵寄或發送至:

地址: 香港皇后大道東183號

合和中心54樓

(註明交董事會收)

傳真: (852) 2528 3158

電郵: vdi@vedaninternational.com

為免混淆,股東必須將已妥為簽署的書面要求、 通知或聲明或查詢(視情況而定)的正本送達或 發送至上述地址,並提供彼等的全名、聯絡資料 及身份證明,上述各項方告有效。本公司可能會 按照法律規定披露股東資料。

### 展望

本集團將繼續適時檢討其企業管治水平,而董事 會將竭力採取所需措施,以確保遵守香港聯交所 頒佈的《企業管治守則》條文。

# 環境、社會及管治報告

### **INTRODUCTION**

Amidst the alarm of global warming and climate change, issues such as energy conservation, carbon reduction and Earth caring have already been supported around the world as the awareness of environmental protection. Being an international corporate citizen, the Group has been focusing on and striving for environmental protection as our important goal. We are pleased that the new Greenhouse Gas Reduction Accord has been passed at COP21. By virtue of the undertakings among the world leaders, we believe that practical actions of emission reduction worldwide must be accelerated and delivered effectively.

For a long time, the Group has been in compliance with the applicable national standards and regulations of the places where its production bases located, and has formulated environmental policy which includes environmental protection in its routine management. The Group carried out self-initiated environmental protection in the ordinary course of business and increased its energy efficiency, while paying attention to the natural ecosystem and developing the green economy. We are constantly learning and endeavouring to fulfill corporate social responsibility in the hope of extending the wellcultivated corporate influence and making notable contributions to environmental protection in our market presence.

To uphold the mission of sustainable operation, corporate social responsibility of the Group includes not only environmental protection and energy conservation education, but also maintenance of sound corporate governance and risk management, provision employees with a safe and healthy working environment where they can fully exploit their potentials, and balance of the interests of employees, customers, supply chain, investors and the overall development of the community. We undertake to use our best endeavour to constantly contribute to economic development, environmental protection for the Earth and society through good and solid corporate governance.

This report has been prepared in compliance with the requirements of the Environmental, Social and Governance (ESG) Reporting Guide under Appendix 27 and the principles of the CG Code under Appendix 14 of the Listing Rules on the Hong Kong Stock Exchange for the purposes of general disclosure responsibility. The period and areas covered by this report are as follows:

# 引言

面對全球暖化效應與氣候變遷的警訊,節能減 碳、愛護地球早已是世界各國共同支持的環保意 識。本集團作為國際企業公民的一員,環境保護 一直是本集團關注及努力的重要目標。我們樂見 COP21溫室氣體減量新協議的通過,相信經由各 國領袖的承諾,全球減排的實際行動必得以有效 地加速推展。

長期以來,本集團遵守各生產基地適用的國家標 準法規,訂定環境政策將環境保護納入常規管 理。集團於日常營運中推行自主環保、提升能源 效率,並且關懷自然生態、發展綠色經濟。我們 不斷學習努力善盡企業社會責任,期望以深耕在 地的企業影響力,對在地環境保護作出具體貢 獻。

秉持永續經營的使命,企業社會責任對本集團而 言,除了關注環境保護、重視節能教育之外,也 涵蓋健全的公司治理與風險管控、提供員工一個 安全健康且得以充份發揮潛力的工作環境,並兼 顧員工、客戶、供應鏈、投資人及社區整體發展 之均衡利益。我們承諾將持續透過良好嚴謹的企 業管治,回饋社會的同時,發展經濟並為地球環 境保護盡最大的力量。

本報告係依據香港聯交所上市規則附錄二十七所 載之《環境、社會及管治報告指引》及附錄十四 所載之《企業管治守則》內之原則履行一般披露 責任。本報告涵蓋期間及範疇如下:

Period covered	From 1 January 2016 to 31 December 2016
涵蓋期間	二零一六年一月一日至二零一六年十二月三十一日
Areas covered	The production bases in Vietnam and China and the business footholds of branches in Taiwan covered by the Group
涵蓋地區	本集團涵蓋越南、中國生產基地及台灣分公司營運據點

# **《ENVIRONMENT》 ENVIRONMENTAL PROTECTION**

### Policy: Care for Environment and Sustainable Operation

The Group upholds the concept of "care for environment and sustainable operation" and proactively carries out the efficiency management of water resources, carbon reduction management and waste management, while initiating energy management system and continuous management of power consumption, and adopting energy-saving electrical equipment to enhance the energy conservation performance in the offices, as well as promoting park-like construction in factory areas with colossal tree plantings to conserve the ecology.

In respect of environmental protection and energy conservation, the Group undertakes to carry out the following actions:

# (1) Emission management – Striving to reduce discharge of wastewater, exhaust gas and waste

- Employee safety, environmental protection and resources conservation are the prime principles of all operating activities of the Group.
- In the ordinary course of business, the Group shall, as long as technically practicable, provide treatment for, and secure the reduction of, emission of exhaust gas, wastewater and waste, and achieve or over-achieve the provisions of the prevailing national laws of the places where its production bases are located and the requirements of internal standards.
- The Group regularly reviews the progress and effectiveness of each resources management plan every year and improves the deficiencies to ensure that there is no substantial impact on the surrounding environment in the factory areas.

### 《環境》

### 環境保護

政策:愛護環境,永續經營

本集團秉持愛護環境、永續經營的理念,積極執行水資源使用效益管理、減碳管理及廢棄物管理,同時建立能源管理制度及持續用電量管理,並且採用節能省電器材提升辦公室節能實績;另於廠區推行工廠公園化,大量植樹保育自然生態。

針對環保與節能,本集團承諾將力行以下具體作為:

# (1) 排放物管理-努力減少廢水、廢氣與廢棄物之排放

- 集團一切營運活動以確保人員安全, 保護環境及保育資源為首要原則。
- 集團於日常營運中,於技術可行的範圍內,儘可能處理與減少廢氣、廢水及廢棄物等之排放,並符合或超越生產基地之國家現行法令規定及內部標準之要求。
- 集團每年定期稽核各項資源管理計畫之進度及效益,並就缺失進行改善,以確保廠區周遭環境負荷無顯著之影響。

# 環境、社會及管治報告

### **ENVIRONMENTAL PROTECTION**

Policy: Care for Environment and Sustainable Operation (continued)

- (2) Resources usage management Promoting energy conservation, consumption reduction, recycle and reuse of resources
  - The Group advocates and implements the 3R policy (Reduce, Reuse, Recycle) and recycles and reuses its resources to achieve the goal of reducing materials consumption and waste generation.
  - The Group adopts the green procurement policy and procures the suppliers to reduce their impact on the environment.
  - The Group implements ISO 50001 with an established energy management system and concurrently carries out maintenance and examinations for equipment in order to continuously increase the efficiency of the equipment and implement the energy conservation and carbon reduction plan which procures sensible energy consumption and reduces energy costs.
- Environment and natural resources management -Enhancing efficiency of energy consumption, caring for environment and protecting natural ecosystem
  - In order to combat the global warming and devote our efforts against the climate change, the Vietnam plant (primary production base of the Group) obtained the ISO 50001 energy management system certificate in October 2016. We established an impeccable equipment maintenance and examination system through a highstandard certification inspection. The usage of energy consuming equipment has been gradually optimised, which facilitated reasonableness and efficiency of energy consuming equipment and reduced energy costs.
  - Based on the differences of soil and changes in climate among different business footholds globally, the Group adopts environmentally friendly designs for its plants and grows a variety of appropriate and diversified plants and trees in the surroundings and at the same time promotes park-like construction in factory areas. Various animals are commonly seen in the landscaping wildlife ponds at certain business footholds. The Group brings land greening, carbon reduction, biodiversity and ecosystem and environmental protection into its ordinary course of business.

### 環境保護

政策:愛護環境,永續經營(續)

- (2) 資源使用管理-推動節能減耗,資源回收 再利用
  - 集團宣導與執行3R政策(Reduce, Reuse, Recycle), 資源回收再利用, 以達成減少物質消耗減廢之目的。
  - 利用綠色採購政策實施,促使供應商 減低對環境造成之衝擊。
  - 集團執行ISO 50001,建立能源管理 制度,做好設備保養與診斷,以持續 提升設備效率,並實施節能減碳計 劃,促使耗能合理化、降低能源成本 等。
- (3) 環境及天然資源管理-提升能源使用效 率,愛護環境保護自然生態
  - 為減緩全球暖化、對改善氣候變遷 盡一份心力,集團主要生產基地越 南廠區已於二零一六年十月取得ISO 50001能源管理系統之認證,透過高 標準的認證稽核,建立完善的設備保 養與診斷制度,逐步改善耗能設備之 使用,促使設備耗能合理效率提升, 降低能源成本。
  - 依全球營運據點土壤及氣候變化之 不同,集團廠區採友善環境設計,於 廠辦周遭栽植大量合適的、多樣的植 物與樹木,推行工廠公園化,部份營 運據點設置之造景生態池亦常見各 種生物。集團觀見綠地減碳、生物多 樣性及生態環境保護於日常營運中。

### **ENVIRONMENTAL PROTECTION**

Policy: Care for Environment and Sustainable Operation (continued)

- (3) Environment and natural resources management –
  Enhancing efficiency of energy consumption, caring
  for environment and protecting natural ecosystem
  (continued)
  - With reference to the international environmental education regulations, the Group merges the national environmental protection concept into the employee concept through daily trainings and enhances the knowledge, skills, attitude and values of the employees in respect of environmental protection while promoting environmental protection, safety and hygiene propaganda and continuously universalising civic environmental protection education.
- (4) Internal inspection enhancement and cycle improvement
  - The Vietnam plant (primary production base of the Group) regularly reviews the progress and effectiveness of all plans in respect of environment protection (ISO 14000), safety (ISO 18001) and energy conservation (ISO 50001) every year and proactively improves the deficiencies in order to govern the Company with highstandard international regulations and conduct selfreflection.
  - In 2016, the Group complied with all laws related to environmental protection and each of the air monitoring, sewage discharge and waste disposal met the national standard of the places where its production bases are located.

### 環境保護

政策:愛護環境,永續經營(續)

- (3) 環境及天然資源管理-提升能源使用效率,愛護環境保護自然生態(續)
  - 參考國際環境教育法規,集團將國民環境保護之概念融入員工觀念的日常培訓,增進員工對環境保護的知識技能、態度及價值觀,並推展各項環安衛宣導活動,持續普及公民環保教育。
- (4) 加強內部稽核與循環改善
  - 集團主要生產基地越南廠區每年對環保(ISO 14000),安全(ISO 18001)與節能(ISO 50001)定期稽核各項計畫進度及執行成效,並積極改善缺失,持續以高標準國際規章管治公司並自我檢視。
  - 二零一六年集團遵守所有環保相關 法律及檢測空氣、放流水、廢棄物 等,皆符合各生產基地之國家標準。

環境、社會及管治報告

### **《SOCIETY》**

### **EMPLOYEE PRACTICE AND BENEFIT**

Policy: Building Corporate Harmony and Enhancing Employees' **Benefits** 

To gain trust from the employees, the Group maintains sincere communication, proactively cares for the employees and values employees' benefits and opinions. The Group supports the international labour and human right standards and achieves the goal of "building corporate harmony and enhancing employees' benefits" through three measures, namely "full compliance with the labour laws, continuous optimisation of the safety and healthiness of the working environment and proactive implementation of employees' training and communication", which help build a sound labouremployer interrelationship and maximise the benefits of the Group and society.

The Group undertakes to earnestly implement the following employee relations policies:

### (1) Employment principles – Fair employment conditions, compliant and reasonable remuneration

- The Group considers its employees to be its most important cooperative partners. The employment of an employee is based on the ability-oriented and fair employment principles. There is no discrimination in each division and department in terms of recruitment, employment, promotion, training and reward. Upon employment, the remuneration of an employee shall be based on an equal pay for equal work principle and there shall be no bias or discrimination against different identities such as race, religion, nationality, gender or disability in terms of appointment and promotion.
- The Group has long been complying the national labour laws of the places where its production bases are located to systematise the remuneration and report to the competent authorities of the places where the enterprises are located.

### 《社會》

### 員工常規與福利

政策:建立企業和諧、增進員工福利

本集團真誠溝通、主動關懷員工、重視員工權益 與意見回應等,以獲得員工信賴。本集團支持國 際勞工及人權標準,並從「確實遵守勞動法令、 持續提升安全健康的工作環境、積極落實員工培 訓與溝通」三方面來達成「企業和諧與增進員工 福利」之目標,建立良好的勞資互動關係,為集 團及社會整體創造最大的利益。

本集團承諾將力行以下員工關係政策:

#### 僱傭原則-公平之聘僱條件與合規合理之 (1) 報酬

- 集團視員工為最重要的合作夥伴, 聘任員工以能力取向、平等任用為原 則,於招募、僱用、晉升、培訓及獎 勵等,各職類科別均無歧視。員工聘 任後,薪酬計以同工同酬,不因其種 族、宗教、國籍、性別或殘疾等身分 地位之不同,而在任用與升遷上有所 偏頗或岐視。
- 集團長期遵守各生產基地之國家勞 動法令,確實履行薪酬制度化,並依 法向企業所在地之主管機關進行申 報。

### **EMPLOYEE PRACTICE AND BENEFIT**

Policy: Building Corporate Harmony and Enhancing Employees' Benefits (continued)

# (2) Employees' benefits – Enhancing benefits and good working conditions

- The Group attaches importance to gender equality at work and has included such into the standards of the Company. Provisions such as maternity system management measure, paternity leave and menstrual leave are clearly stipulated.
- The Group has formulated relevant regulations which provide workers based at the primary production bases in Vietnam and China with benefits, such as free food, clothing, housing, transportation, education, entertainment and training.
- Employees' benefits and working hour management systems have been established for all operating areas of the Group in compliance with the local labour laws, including minimum wage, annual leave and other statutory benefits. Except for special operating situations, such as production lines during peak seasons, workers are entitled to the leaves as stipulated by the local laws.

# (3) Labour communication – Strengthening communication channels and valuing human rights

- The Group provides diversified channels for internal communication and opinion expressing which allows it to persistently understand employees' real opinions and recommendations on each aspect of the Company through diversified means such as the proposal system, suggestion boxes and employee satisfactory survey, and to make improvements based on the problems raised by the employees upon discussion.
- The Group respects the right of employees to form associations and organise unions upon their own free will in accordance with the laws, and regularly convenes labour conferences to share opinions with the labour representatives and directly respond to the queries raised by the employees. Meanwhile, it regularly organises "Employee Forum" with the labour unions which allows the labour unions to promptly reflect each problem raised by the employees and constantly follow up the execution progress of each discussion topic.

### 員工常規與福利

政策:建立企業和諧、增進員工福利(續)

## (2) 員工福利-提升福利與良好的工作條件

- 集團重視兩性工作平等並納入公司 規範,明訂懷孕制度管理辦法、男性 陪產假、女性生理假等規定。
- 集團制定相關規範,主要生產基地越南及中國廠區,針對長駐幹部提供免費食衣住行育樂及培訓的福利。
- 集團所有營運區域均建立合乎當地 勞動法規的員工待遇及工時管理機 制,包括最低工資、特休假及法令規 定的福利;除非為特殊的營運情況 (例如生產線旺季),均依當地法令 休假。

### (3) 勞資溝通一加強溝通管道、重視人權

- 集團提供多元的內部溝通與反映管 道,持續透過提案制度、意見箱、員 工滿意度調查等多元方式了解員工 對於公司各面向的真實意見與建議, 並針對員工反應的問題進行討論,做 為改善的依據。
- 集團尊重員工依法自由結社及組織工會的權利,每年定期召開勞動大會,與勞動代表進行意見交流,並直接答覆員工之提問。同時定期與工會共同舉辦「職場座談會議」,讓工會代表能夠即時反應員工之各項問題,並持續追蹤各項議題之執行進度。

# 環境、社會及管治報告

### **EMPLOYEE PRACTICE AND BENEFIT**

Policy: Building Corporate Harmony and Enhancing Employees' **Benefits (continued)** 

## (3) Labour communication – Strengthening communication channels and valuing human rights (continued)

- The Group has reported its internal regulations to the competent authorities in the countries where its production bases are located. Furthermore, it has established the "Incentive and Disciplinary Committee" comprising labour unions, legal personnel and relevant competent units to deal with the matters of the reward and punishment on the internal staff of the Company in a transparent and open manner.
- The Vietnam plant (primary production base of the Group) has coordinated with external independent auditing institutions to regularly carry out external audits and collect employees' opinions on the Company's management system, which is in line with the requirements of internationally recognised standards.

## (4) Establishment of safe and healthy working environment - Ensuring Company's safety to maintain employees' healthiness

- Adhering to the concept of "ensuring Company's safety to maintain employees' healthiness", the Group places significant importance on the promotion of occupational safety and hygiene. All of its policies, which are in compliance with the relevant laws applicable to the local operating area, have formed a safe working environment to its employees, clients, underwriters and relevant personnel.
- The Group offers labour insurance and health insurance applicable to the local operating area to each employee and arranges regular health check for the employees in an endeavour to look after the physical and mental health of all employees. Moreover, the Group cooperates with professional medical institutions to find out whether an employee suffers from an occupational disease based on the differences of each business division in order to safeguard the healthiness of the employees.

### 員工常規與福利

政策:建立企業和諧、增進員工福利(續)

# (3) 勞資溝通-加強溝通管道、重視人權 (續)

- 集團對生產基地國家權責機關申報 公司內規,同時以工會、法務人員與 相關單位主管為基本成員設立「獎懲 委員會」,以透明公開方式處理公司 內部員工之獎懲事宜。
- 集團主要生產基地越南廠區配合外 部獨立審查單位,定期實施外部稽 查,訪查員工對公司管理制度之意 見,以符合國際標準認證之規定。

### (4) 建構安全與健康的工作環境 - 公司安全, 全員健康

- 集團本著「公司安全,全員健康」的 理念,對於職業安全衛生宣導特別重 視,所有政策均符合營運區域當地適 用的相關法令,為員工、客戶、承包 商及相關人員營造安全的工作環境。
- 集團為每位員工參保符合營運區域 當地適用的勞工保險或健康保險,為 照顧全體員工身心健康,並定期辦理 員工身體健康檢查。同時,集團也依 各功能事業單位之區別,與專業衛生 機構合作,調查追蹤員工有無職業病 例,為員工健康把關。

### **EMPLOYEE PRACTICE AND BENEFIT**

Policy: Building Corporate Harmony and Enhancing Employees' Benefits (continued)

- (4) Establishment of safe and healthy working environment

   Ensuring Company's safety to maintain employees'
  healthiness (continued)
  - In order to carry out the propaganda of the concept of environmental protection, safety and hygiene, in addition to organising environmental safety education programs for the management level and the employees from time to time, the Group has also merged the concept of environmental safety and hygiene into major corporate activities in order to create an impact of the combination of environmental safety education with operating activities.
  - The Group regularly inspects the progress and outcome of every environmental protection, safety and hygiene plan and continuously improves those plans in accordance with the requirements. The department in charge of environmental management implements and supervises various safety and hygiene drills in the factory areas targeting at the harm of special or major equipment in the factory areas, and performs precaution inspections, such as fire safety equipment, use of chemicals and safety inspections on electrical equipment to avoid risks of potential disaster.
- (5) Development and training Talent cultivation and establishment of learning and growing environment which employees can follow
  - As the Group believes that talents are, above all, the greatest assets of the Company, we value the nurture and development of talents and provide each employee with a comprehensive educational training and promotion system to satisfy the needs of employees in different countries and regions, which allows all employees to deploy their skills and unearth their potentials.

### 員工常規與福利

政策:建立企業和諧、增進員工福利(續)

- (4) 建構安全與健康的工作環境一公司安全, 全員健康(續)
  - 為落實環保、安全及衛生觀念之宣導,集團除不時舉辦對管理階層及員工之環境安全教育課程之外,另外也將企業重大活動結合環安衛理念,以收環境安全教育與營運活動結合之效。
  - 集團每年定期檢測環安衛各項計劃 進度及執行成效,持續改善符合規 定;並由環境管理專責單位於廠區實 施與督導各類環安衛演習活動,尤其 針對廠區特殊或重要設備之危害,也 實施預知專項查核,例如消防設備、 化學品使用及電氣安全查核等,防範 風險於未然。
- (5) 發展與培訓一人才培育,建立員工可遵循 的學習成長環境
  - 集團深信人才是公司最大的資產,我們重視人才的培育與發展,依年度計劃提供完整的教育訓練及晉升制度給每位員工,以滿足不同國家及地區員工之各種需求,使每位員工得以充分發揮所長並開發潛力。

# 環境、社會及管治報告

### **EMPLOYEE PRACTICE AND BENEFIT**

Policy: Building Corporate Harmony and Enhancing Employees' **Benefits (continued)** 

# (5) Development and training - Talent cultivation and establishment of learning and growing environment which employees can follow (continued)

- The Group regularly convenes meetings of the education and training committee while proactively organising professional courses and language courses based on the job requirements of each department and regularly conducting language and computer skill assessments to improve occupational skills of the employees.
- To enhance the diversification of learning, in addition to assigning employees to training institutions to participate in various education and trainings, the Group also engages professional lecturers to hold a variety of seminars in the factories from time to time and nurture its employees based on their aptitudes so as to boost their potentials and enhance their work passions and at the same time raise their sense of belonging to the Company.
- Based on the global operating strategy of the Group, it continues to cultivate talents for its future senior management and strategically nurtures employees possessing high potentials with emphasis on specific trainings to heighten the professionalism and regularly updates on their promotion and development to ensure the instantaneity and integrity of its talent reserve in a bid to satisfy the needs for the long-term business growth of the Group and enhance the core competitiveness of the organisation.

## (6) Labour standards – Ensuring compliance with labour and safety laws

- The Group strives to comply with all labour laws applicable to the operating areas and achieve the goal of "establishing a safe and healthy working environment" by three aspects, namely "ensuring the compliance with labour laws, constantly reviewing the development plans and prohibiting the violation of human rights".
- The Group adheres to the principle of employment freedom and refuses to hire forced labour and child labour. All employment shall be based on the employees' own free will and imposition of mandatory measures on employees in violation of laws or human rights of employees is prohibited.

### 員工常規與福利

政策:建立企業和諧、增進員工福利(續)

- (5) 發展與培訓-人才培育,建立員工可遵循 的學習成長環境(續)
  - 集團定期召開教育訓練委員會議,同 時主動依據各單位工作需求,開辦專 業課程及語文課程,並定期舉辦語文 檢定及電腦技能檢定,以提升員工職 場技能。
  - 為強化多元學習,除員工外派至訓練 機構接受各項教育訓練外,集團也定 期外聘專業講師不定期進廠舉辦各 類專題講座,因材施教培訓員工,激 發其潛力,使員工對工作更加熱忱, 也增進員工對公司的認同感。
  - 因應集團全球營運策略,持續培育未 來高階管理人才,集團有計劃地養成 高潛力員工,注重其個別學習培訓, 提升其專業素質,並定期追蹤其晉升 與發展,確保人才儲備即時且完整, 以符合集團未來長期事業成長需要, 提升組織核心競爭力。

#### 勞工準則-確實遵守勞動與安全法令 (6)

- 集團致力遵守所有營運區域當地適 用的勞動法令,透過「確實遵守勞動 法令、持續檢討發展方案、嚴禁管理 違反人權」之三個面向來達成「建構 安全健康之工作環境」的目標。
- 集團遵守就業自由,拒絕僱用被迫的 員工及童工,所有工作應當是出自於 員工自願,並禁止對於員工實施不合 法令或違反員工人權之強制措施。

### **EMPLOYEE PRACTICE AND BENEFIT**

Policy: Building Corporate Harmony and Enhancing Employees' Benefits (continued)

# (6) Labour standards – Ensuring compliance with labour and safety laws (continued)

- The Group accepts inspections on its labour safety and hygiene system carried out by government authorities or external independent inspection units to ensure all operating activities are in compliance with the local government decree and international standards.
- The Group has an internal legal affairs department which
  is not only responsible for revising the internal regulations
  and systems of the Company in accordance with the
  decrees issued by the government, but also for educating
  the employees to understand and comply with the labour
  laws through its education and training system.

# (7) Continuous review on development plans in pursuit of better safety and health management system

- The fundamental obligation of the Group is to provide its employees a safe and healthy working environment. The Group has an internal environment safety and hygiene management department which is responsible for supervising the management system for environmental protection, safety and hygiene, formulating all safety and hygiene management regulations, regularly reviewing the improvement recommendations put forward by all units, examining the abnormal safety and hygiene incidents and analysing the causes thereof, and suggesting feasible improvement proposals or refined engineering designs to the Group in an endeavour to assist the Group to continuously heighten the management standards.
- Annual targets of the safety and hygiene management have been set in each factory areas of the Group in accordance with the local regulations. The occurrences of abnormal safety and hygiene incidents have been effectively reduced through an implementation of safety and hygiene inspections, safety and hygiene education and trainings and regular inspections on working environment in order to maximise the working efficiency of the employees in a safe and healthy environment.

### 員工常規與福利

政策:建立企業和諧、增進員工福利(續)

- (6) 勞工準則-確實遵守勞動與安全法令 (續)
  - 集團接受政府單位或外部獨立審查 單位,進行勞動安全衛生制度之稽 查,以使各項經營活動均能符合當地 政府法令及國際標準。
  - 集團內部設立法務專責單位,除依據 政府公告之法令修正公司內部規章 制度外,更透過教育訓練系統,教育 員工了解並遵守勞動法令。

### (7) 持續檢討發展方案,追求更完善之安全與 健康管理制度

- 集團營運最基本的義務是提供員工 安全健康的工作環境。集團內部設有 環境安全衛生專責管理部門,負責環 安衛管理系統之督導並建立各項安 全衛生管理規範,同時定期審查各單 位提出之改善建議,針對安衛異常事 故進行檢討、分析原因,並提出集團 可行之改善方案或工程改良設計,協 助集團持續提升管理水平。
- 集團各廠區依據當地法規訂定安衛管理年度目標,各單位透過安衛查核、安衛教育訓練及定期作業環境檢查等實際作為,有效降低安衛異常事故發生率,讓員工在安全健康的環境中,發揮最大的工作效率。

# 環境、社會及管治報告

### **EMPLOYEE PRACTICE AND BENEFIT**

Policy: Building Corporate Harmony and Enhancing Employees' **Benefits (continued)** 

- (7) Continuous review on development plans in pursuit of better safety and health management system (continued)
  - In addition to the respective safety and hygiene inspection of each unit of the Group, the internal inspection department also regularly reviews the management of every environmental protection and safety operation and the relevant operating environment to ensure the implementation of the OHSAS 18001 management system.

# **SUPPLY CHAIN MANAGEMENT**

Policy: Strengthening Green Procurement and Maintaining **Mutual Growth with Suppliers** 

Under the primary condition of stable quality and honesty in the process of determining the suppliers, the Group selects its suppliers across the globe as if deciding a long-term cooperation partner. Under the gradual surge of green energy awareness across the globe, the Group also wishes to promote the relevant environmental protection concepts or practices to the upstream suppliers through its supply chain management strategy of green products and encourage the suppliers to actively cooperate and participate in the environmental protection movement with its influence as a local enterprise in hope to establish a green supply chain in the food industry with its suppliers and improve the performance of the Group and its suppliers in terms of social and environmental responsibility.

The raw material suppliers of the Group include manufacturers and distributors while engineering constructions are undertaken by engineering contractors of construction and machinery. The Group adopts standardised procurement model which not only includes comparison of quality, cost, service, technology and delivery, but also includes linked management for the information of suppliers to ensure the integrity of the long-term information storage and flexibly updates the changes in procurement demands so as to reduce procurement risks.

### 員工常規與福利

政策:建立企業和諧、增進員工福利(續)

- (7) 持續檢討發展方案,追求更完善之安全與 健康管理制度(續)
  - 除集團各單位自主安衛檢查之外,內 部稽核單位也定期對廠區之各項環 安作業管制及有關作業環境進行稽 核,以確保OHSAS 18001管理系統 的落實執行。

# 供應鏈管理

政策:強化綠色採購,持續與供應商共同成長

本集團以選擇長期合作夥伴的角度檢視全球各 地供應商,品質穩定與誠信正直是我們擇定供應 商的主要條件。而在全球綠能意識逐漸高漲下, 集團也希望透過綠色產品供應鍊的管理策略, 將相關的環保觀念或作法推廣至上游供應商, 以在地企業影響力,鼓勵供應商主動配合及參與 環保作為,集團期盼未來與供應商共同建立食品 產業綠色供應鍊,提升集團與供應商在社會和環 境責任上的表現。

本集團的原物料供應商有生產製造商及代理經 銷商等,工程建造則由營建、機械等工程承攬商 負責。集團採行標準化之採購交易模式,除針對 品質、成本、服務、技術及交貨狀況進行評比之 外,也將供應商資訊作串聯管理,確保長期備料 完善、採購需求異動靈活更新,以降低採購風 險。

### **SUPPLY CHAIN MANAGEMENT**

# Policy: Strengthening Green Procurement and Maintaining Mutual Growth with Suppliers (continued)

The cooperation agreements between the Group and its suppliers or contractors firstly requires the suppliers to faithfully carry out every transaction and not to damage the interests and image of the Group, where the suppliers also undertake not to engage in transfer of personal benefits or involve in loans, leases and investments for any non-business purposes with employees of the Group or their families, relatives and friends, while the Group also takes into account of appeals lodged by the suppliers against the employees of the Group who may have breached the procurement rules, and carries out investigations to safeguard the interests of the suppliers in a bid to build a harmonious trading relationship between both parties and establish an open, fair and just procurement management mechanism.

We undertake to implement the following supply chain management policies with considerable efforts:

# (1) Regular supplier assessment mechanism for purposes of improving management system of both parties

- The Group has established a system for inspection upon delivery, regular inspection and assessment, and explicitly has required the suppliers to cooperate with the Group's investigation in the factories based on the "Suppliers' Annual External Assessment Program". The top priority is to guide the supplier to improve the deficiencies found in the inspection and assessment. After notifying suppliers the items which require improvement, regular investigation shall be continued and gradings will be given in order to improve the management system of both parties and ensure its business relationships with quality suppliers.
- The procurements of new raw materials or newly added suppliers of the Group are all subject to the examination and qualification judgement based on the "Assessment Form for New Supplier" in order to ensure the standards of the Group's procurement management.

### 供應鏈管理

政策:強化綠色採購,持續與供應商共同成長 (續)

本集團與供應商或承攬商的合作協議,首先要求供應商必須忠實地執行各項買賣交易行為,不得損害本集團之利益與形象。供應商也須承諾不對本集團員工個人或親友進行私人的利益輸送,或是任何非依公務上指定之借貸、租賃及投資等;同時,本集團也接受供應商申訴違反採購紀律的集團員工,並確實調查案情,以使供應商之權益獲得保障,建構雙方和諧之買賣關係,達成公開、公平、公正之採購管理機制。

我們承諾將力行以下供應鍊管理政策:

## (1) 定期進行供應商評核機制,以提升雙方管 理制度

- 集團建立交貨驗收、定期稽核及評價制度,依據「年度供應商外部評核計劃」確實要求供應商配合集團的進廠訪查,稽查評核之缺失項目以輔導供應商改善為第一優先,通知供應商改善項目,並持續定期訪查,評列等級,以提升雙方管理制度,並確保與優良供應商往來。
- 集團對於新的原物料採購或新增的 供應商,均需依據「新供應商評估 表」具以審查、判定合格後才得以進 行採購作業,確保符合集團採購管理 規範。

# 環境、社會及管治報告

### **SUPPLY CHAIN MANAGEMENT**

Policy: Strengthening Green Procurement and Maintaining Mutual Growth with Suppliers (continued)

- (2) Continuous promotion and encouragement to suppliers for implementation of their own management systems
  - In order to carry out safety management for suppliers and prevent constructional safety incidents, the Group not only continuously reminds and informs contractors the relevant safety management requirements, but also conducts on-site supervision over the operation safety of the manufacturers and procures them to implement their own management to prevent safety hazard to workers or damage to the environment arising from improper operation.
  - The Group also requires engineering contractors to comply with and undertake to abide by all requirements under the "Management Measures for Safety and Hygiene of Contractors" and the policies and requirements under ISO 14001 and OHSAS 18001 of the Group and concurrently requires contractors to assign safety management personnel and engineering supervisors to the construction sites to confirm the safety before, during and after the construction in order to ensure the operation safety and environmental hygiene.

### Continuous increase in proportion of green procurement

- In principle, if the suppliers in the country of the Group's business footholds or the neighbouring countries share the advantages in delivery time with the same favourable conditions in terms of quality, service and price, priority would be given to the local raw material suppliers and contractors in order to reduce the carbon emission in the process of transportation and jointly achieve green efficiency.
- In addition to continuously facilitating the replacement of old and high-consumption equipment with new models through plans on manufacturing process improvement or special projects, the Group also regularly participates in various exhibitions of innovative technology and new energy conservation equipment in hope to continue to manufacture with relatively high-efficiency equipment, reduce energy consumption per unit, reduce the cost of electricity used for operation, thereby implement energy management and enhance the competitiveness of the Group in the industry.

### 供應鏈管理

政策:強化綠色採購,持續與供應商共同成長 (續)

- (2) 持續宣導及鼓勵供應商落實自主管理制度
  - 為落實承攬商安全管理事宜,防止施 工安全事故的發生,集團除持續提 醒及告知承攬商相關安全管理規定 外,並不時現場督導廠商作業安全, 促其落實自主管理,避免因作業不當 而產生人員安全或環境的危害。
  - 集團並規定工程承包廠商必須遵守 及切結「承包商安全衛生管理辦法」 之各項規範,遵守集團ISO 14001及 OHSAS 18001之政策規定,同時要 求於施工區域派遣安全管理人員及 工程監工人員,進行施工前、中、後 之安全確認,以確保工作安全及環境 衛生。

### 持續增加綠色採購比重

- 原則上,集團營運據點所在地或鄰國 之供應商具有交期優勢,在品質、服 務及價格合宜的相同條件下,我們優 先選擇當地原物料採購及發包商,以 減少貨物運輸過程的碳排量,共同達 成綠色效益。
- 集團除持續透過製程改善或專案計 劃,促進老舊之高耗能設備汰舊換新 外,並定期參與各項創新技術、節能 新設備展覽會,以期持續以相對高效 能設備進行生產,降低單位產品能 耗,節約營運電力成本落實能源管 理,也提升集團產業競爭力。

# 環境、社會及管治報告

### **SUPPLY CHAIN MANAGEMENT**

Policy: Strengthening Green Procurement and Maintaining Mutual Growth with Suppliers (continued)

### (3) Continuous increase in proportion of green procurement (continued)

The Group advocates green procurement policy and gradually carry out the environmental protection concept of "low pollution, recyclability and resources conservation". We support ecologically friendly products and green energy, and give priority to recyclable, degradable, reusable and recoverable products in response to the international environmental protection standards. In compliance with the local environmental protection regulations, we encourage suppliers to actively develop green products so as to minimise the damage to the environment. All in all, we make a contribution to take the eco-friendly pledge for all mankind.

### 供應鏈管理

政策:強化綠色採購,持續與供應商共同成長 (續)

### (3) 持續增加綠色採購比重(續)

集團提倡綠色採購政策,逐步落實 「低污染、可回收、省資源 | 之環保理 念,我們支持具備親善環境的產品及 綠色能源,優選易回收、易拆解、再 生使用率及回收利用率高的產品,響 應各國環保標章;在符合當地環保法 規的情形下,鼓勵供應商積極開發綠 色產品,減輕對地球環境的破壞,為 人類環保事業盡一份心力。

### **PRODUCT RESPONSIBILITY**

## Policy: Comprehensive Quality Management to Live Up to **Customers' Satisfaction**

Continuous pursuit of high quality is the core objective of the Group's corporate culture. Over the years, we have been enhancing the planning and implementation of quality improvement of our products and persisting to exceed customers' expectations with supreme quality.

Through a consolidation of three aspects, namely quality control, production technology and management system, the Group strictly complies with the highest standard of "Comprehensive Quality Management" to carry out quality control, enhance productivity and pursue a production process with lower cost and higher efficiency so as to achieve a more promising operating performance of the Group.

We undertake to implement the following product responsibility policies with considerable efforts:

### (1) In compliance with national quality and safety regulations

- As product is the core competitiveness of an enterprise, the Group has established GMP+, HACCP, ISO 9001 and FSSC 22000 food safety management systems and enforce them on relevant food production aspects to enhance its competitiveness and satisfy customers' requirements on quality and the requirements of food safety standards.
- The Group ensures the quality of every product it produced is in compliance with all requirements of relevant local laws applicable to the operating areas.

### 產品責任

政策:全員品管,顧客滿意

持續追求高品質是本集團企業文化的核心目標, 多年來我們不斷強化集團對於品質提升的規劃 與執行,堅持以卓越的品質超越客戶的期待。

集團透過品質管制、生產技術與管理系統三方的 整合,嚴守以「全員品管」的最高標準執行品質 管控、提升生產力、追求成本更精簡及效率更高 的製程,進而創造集團更優越的經營績效。

我們承諾將力行以下產品責任政策:

#### (1) 符合國家品質與安全規範

- 產品是企業的核心競爭力,集團已建 立GMP+、HACCP、ISO 9001、FSSC 22000食品安全管理系統,並實施於 各相關食品製造的範圍,以提高競爭 能力,達到客戶的品質及食品安全標 準要求。
- 集團確認所生產之各項產品品質,均 符合所有營運區域適用的當地相關 法令規定。

環境、社會及管治報告

### **PRODUCT RESPONSIBILITY**

Policy: Comprehensive Quality Management to Live Up to **Customers' Satisfaction (continued)** 

## (2) Preservation of customers' interests and consolidation of customer relations

- As the Group weighs its customer relation management system, it has established feasible and effective customer communication channels to understand the needs and questions of customers. The Group has established the "operating procedures for toll-free customer service hotline". Through the toll-free customer hotline, the Group ascertains the procedures and scope of customer service operation and matters which require customers' cooperation in order to ensure customers' interests as well as to safeguard the interests of the distributors and agents.
- Addressing customers' opinions and feedbacks and the quality issues, each business unit has formulated standard operating procedures in compliance with the local laws, according to which it promptly provides proper responses, makes reports and puts forward solutions through the communication channels specified in the official website of the Group and sales personnel to achieve the goal of customer satisfaction.
- The distribution partners around the world are important market vanguards of the Group which help the Group to deliver its brand value to the potential customers at every corner of the world. The Group organises distribution partner meetings or product launching events from time to time to share the analysis on the overall market trend and its marketing strategies in order to assure customers' satisfaction and establish a long-term and stable market operating foundation for Group.

### **ANTI-CORRUPTION AND PREVENTIVE MEASURES**

### Policy: Upholding Integrity and Formulating Standards

The Group highly values operation in good faith. It has established a designated inspection unit, in addition to the establishment of a transparent and open communication platform. The Group requires its employees to comply with the regulations of integrity and also reinforces the propaganda on a regular basis to prevent corruption and fraud.

### 產品責任

政策:全員品管,顧客滿意(續)

#### (2) 保障客戶權益,鞏固客戶關係

- 集團重視客戶關係管理系統,已建立 可行、有效的客戶溝通管道,了解客 戶的需求及問題。集團設立「客戶免 付費專線服務作業流程」,通過客戶 免付費專線,確認服務客戶作業流程 範圍及相關客戶需配合事項,以確保 客戶權益,也包含經銷商及代理商之 權益保障。
- 針對客戶的意見回饋或品質問題,各 事業單位也依據當地法令訂定標準 作業流程,透過集團官網指定的連絡 管道以及業務人員,即時給予妥善的 回應並按流程通報與處理,達到客戶 滿意的目標。
- 遍佈全球的經銷通路夥伴是集團重 要的市場先鋒,協助集團將企業品牌 價值傳達給世界各角落的潛在客戶。 集團不時舉辦經銷通路夥伴會面活 動或產品發佈會,分享整體市場趨勢 與行銷策略,以確保顧客滿意,建立 集團長期穩健的市場經營基礎。

### 反貪污防治

政策:落實誠信行為與規範

本集團重視誠信經營,除建立透明公開的溝通平 台外,集團內部並設立專責之稽查單位查核,平 時也加強宣導與要求員工落實誠信之規範,以防 治貪污與舞弊。

### **ANTI-CORRUPTION AND PREVENTIVE MEASURES**

# Policy: Upholding Integrity and Formulating Standards (continued)

The Group requires all employees to abide by the prevailing government regulations in each operating area and the internal regulations of the Company in an endeavour to procure employees to safeguard the Group's reputation with the highest moral standard. For the implementation of the Group's anti-corruption policy, penalty shall be imposed on inappropriate conducts in accordance with the relevant regulations of the Company, while local legal proceedings shall be instituted on a serious breach.

The Group shall implement the following policies with considerable efforts to enforce the regulations of integrity on employees:

### (1) Continuous propaganda of integrity

The Group requires every employee internally, and reminds all customers, suppliers and all third parties involved in business transactions externally not to obtain commercial benefits directly or indirectly through malfeasance or bribery. It has also established standard operation procedure systems for business, procurement and finance departments to prevent employees from abusing their power for personal gains which would result in conflict of interests.

# (2) Establishment of transparent and open communication platform

Integrity is a major criterion of the Group's assessment on its employees and employees who reported corrupt conducts shall not result in any implication to their salaries and promotion prospects or be subject to other unfavourable penalties. There is a feedback channel which allows all employees to report corrupt conducts to the management directly through diversified means, where the whistle blower shall be protected by the Group's system.

### 反貪污防治

政策:落實誠信行為與規範(續)

集團要求所有員工遵守各營運區域當地現行有效之政府法規和公司內規,期許員工以最高道德標準共同維護集團聲譽,如查有不當行為,除依公司相關規定予以懲處外,重大情節並依當地法律程序處理,以落實集團期望之反貪政策。

集團對員工之誠信規範將力行以下政策:

### (1) 持續宣導誠信行為

集團對內要求每位員工、對外提示所有客戶、供應商及所有涉及商業行為之第三方,集團禁止以直接或間接之任何貪瀆或賄賂方式獲取商業利益,並且在業務、採購、財務部門內建立標準作業流程系統,以避免員工利用職務之便,導致任何利益衝突之情事。

### (2) 建立透明公開溝通平台

集團對於員工之誠信列為重要考核項目, 且不因員工舉報貪污行為而影響員工之待 遇、升遷或受到其他不利之處分。集團設 有意見反映管道,所有員工均可直接透過 多元的管道,向管理階層舉報貪污案件, 檢舉人並受到集團制度之保護。

環境、社會及管治報告

### **COMMUNITY DEVELOPMENT AND PUBLIC WELFARE**

# Policy: Facilitating Social Development and Willing to be **Corporate Volunteer**

The Group provides special care to the relatively underprivileged minority in society and gives long-term and appropriate support and positive encouragement. With a thankful heart, the Group is willing to be a cheerful corporate volunteer and a benevolent friend to society so as to requite the public for the support to the Group.

Through internal coordination and planning of the public relations department, the Group has been devoting itself to public welfare activities, such as providing international medical support, taking care of the impoverished families, promoting environmental protection and energy conservation education and sponsoring outstanding poor students for a long period of time in hope for encouraging more enthusiasts to carry out charitable work and radiating warmth to every corner in need through our modest contribution and increased participation. In the year of 2016, Vietnam Red Cross once again awarded the "Red Cross Outstanding Contribution of Business Enterprise Award" to a Vietnamese company under the Group, indicating that the Company's devotion to the public welfare has obtained recognition by international charity and aid organisation.

The followings set forth a summary of the Group's social operation and participation in public welfare:

### (1) Continuous international medical support

Given that international human care has always been the benevolent activity which the Group pays attention to, other than sponsoring the "Agent Orange Victim Fund" and the "Child Protection Fund", the Vietnam plant (primary production base of the Group) has cooperated with the Government of Dong Nai Province, Taichung Veterans General Hospital, Taiwan and Huei-Kong Social Welfare Foundation for five consecutive years to carry out international medical support activities which benefitted over ten thousand people. It has also entered into the "Medical Cooperation Memorandum" with the government, universities and companies in 2016 in hope to cultivate more outstanding medical professionals through international medical exchange and expand the local medical services.

### 社區經營與慈善公益

政策:促進社會發展、樂為企業志工

本集團對於社會結構中相對弱勢的族群特別關 懷,長期給予適當的扶助與正向的鼓勵。集團抱 持感恩的心,樂於做一員快樂的企業志工,用愛 心與社會做朋友,回饋大眾對公司的支持。

集團透過內部專責公共關係部門的統籌與規劃, 長期以來持續投入國際醫療援助、關懷貧戶、 推廣環境能源教育及協助清寒優秀學子等公益 活動,我們希望以自己棉薄的奉獻,擴大社會參 與,號召更多愛心人士攜手行善,將溫情傳送至 社會需要的角落。於二零一六年度,越南紅十字 會也再度頒發「紅十字會事業傑出成績貢獻獎」 予集團越南公司,顯見公司對慈善投入已獲國際 慈善救援組織的肯定。

以下分享集團於社區經營與慈善公益的概況:

### (1) 持續進行國際醫療援助活動

國際人道關懷一直是本集團關注的愛心活 動,除贊助「橙黃劑受害者基金會」和「兒 童保護基金會」之外,主要生產基地越南 廠區已連續五年與同奈省府、台灣台中榮 民總醫院及惠康基金會合作國際慈善醫療 活動,義診服務受惠民眾已近上萬人次; 二零一六年官學產三方更簽訂「醫療合作 備忘錄」,期待透過國際醫事交流,培育更 多優秀的醫護人員,擴大在地醫療服務。

### **COMMUNITY DEVELOPMENT AND PUBLIC WELFARE**

Policy: Facilitating Social Development and Willing to be Corporate Volunteer (continued)

# (2) Encouragement to employees to participate in social welfare activities

The Group always encourages its employees to participate in all kinds of public welfare activities and several directors of the Group and their families have set an example by working as long-term volunteers of medical institutions and hospice centres in an endeavour to motivate more employees to unite their power through personal actions and serve the public with contribution to society.

### (3) Continuous charity and public welfare activities

To demonstrate the spirit of fraternity and help impoverished families, the Group adheres to the concept of gaining healthy lives through flavourful and delicious food and organises various activities such as "Spreading Warmth at the End of the Year", "Gratitude Fund", "Building Warm-hearted House" and "Poverty Fund" every year to provide the most appropriate support to the needy.

# (4) Facilitation environmental protection and energy conservation education

In order to enhance the awareness of the importance of energy and climate change issues among all people, the Group cooperated with the local government and international organisations every year to promote the concept of forest conservation by organising activities such as "Tree planting", "Environmental Protection Drawing Competition" and "Classification of household waste", and sponsor a variety of environmental protection funds in an endeavour to facilitate environmental protection, forest conservation, forest expansion and improve the ecological environment.

### (5) Continuous promotion study encouragement

In order to incentivise impoverished students, the Group not only entered into the "Industry-University Collaboration Memorandum" with numerous higher education institutions, but also regularly carried out study encouragement in accordance with the local government policies and gave scholarships and donations for construction of schools in a bid to provide better education to outstanding students in order to encourage students to study hard.

### 社區經營與慈善公益

政策:促進社會發展、樂為企業志工(續)

### (2) 鼓勵員工參與社會公益活動

集團向來鼓勵員工自主參與各類公益活動,集團多位董事及其家人更是躬身力行,長期擔任醫療機構、安寧照護機構的志工,期望由已身做起,帶動更多員工力量集結,服務人群回饋社會。

### (3) 持續進行慈善公益活動

為了發揮相親相愛精神、協助環境困難的家庭,本著濃郁美味食品帶來健康生活的理念,集團每年舉辦「歲末送溫曖」、「知恩圖報基金」、「建設溫情屋」、「為貧窮基金」等多項活動,為弱勢民眾提供最適當的協助。

#### (4) 推動環境能源教育

為提高民眾體認能源及氣候變遷議題的重要,集團每年配合當地政府單位及國際組織宣導愛林護林的意識,舉辦各種「植樹」、「環保畫圖比賽」、「生活垃圾分類」活動,並且贊助各類環保基金,為綠化促進、愛林護林擴大森林資源及改善生態環境而努力。

### (5) 持續推展勸學活動

為獎勵清寒學子,集團除與多所高等教育學校簽定「產學合作備忘錄」之外,也定期配合當地政府政策進行勸學教育,頒發獎助學金及捐資興學,以協助優秀學子接受更良好的教育,鼓勵學子持續奮發向學。

環境、社會及管治報告

### **COMMUNITY DEVELOPMENT AND PUBLIC WELFARE**

Policy: Facilitating Social Development and Willing to be **Corporate Volunteer (continued)** 

### (6) Generation of a centripetal force towards society by culture education

The cultivation strategy of the Group is to rapidly and fully integrate into local culture where it operates. As such, the Group provides various recreational activities and supports the relevant activities of local governments, such as celebrating local festivals, participating in the International Women's Day, commending senior employees, establishing party organisations and organising activities in a bid to enhance a sense of belonging of the employees to the local culture and earn recognition of the Company from society.

### **《CORPORATE GOVERNANCE》**

Details of corporate governance of the Company are set out on pages 34 to 45 of the Corporate Governance Report.

### 社區經營與慈善公益

政策:促進社會發展、樂為企業志工(續)

### (6) 以文化教育凝聚社會向心力

深耕在地是集團的發展策略,為使集團更 快速地完全融入營運區域當地文化,集團 提供各種文娛活動以及配合當地政府的相 關活動,例如:在地文化日慶典、三八婦 女節活動、資深員工表揚活動、成立黨組 織、黨部活動等,加強全球員工對在地文 化的歸屬感,同時也凝聚社區對公司的認 同感。

### 《企業管治》

有關本公司企業管治的詳情已載於第34至45頁 的企業管治報告。

### **PROSPECTS**

"Care for environment and sustainable operation" is the operational mission of the Group and also a commitment and fundamental responsibility of us as an international corporate citizen to the environment and society. In process of the preparation of the disclosure in this report, we have reviewed the actual actions taken by the Group in a new perspective for implementing the three sustainability measures, namely sustainable environment, public welfare and sound corporate governance. We are committed to improving and formulating seamless development solutions which integrate the operating procedures, striving for excellence, facilitating social development and benefitting the environment as a whole.

With reference to the relevant regulations and international standards, the Group will continue to review the hindrances and risks to be involved in the future corporate governance, social development and environmental protection. It will also formulate mid-to-long-term improvement strategies and action plans as early as possible with effective communication with the stakeholders of the Group, including employees, customers, suppliers, investors and the community that enable them to understand and support every practical action taken by the Group for the environmental, social and governance in order to face the trend of the macro-environment and challenges together in a prudent manner and seek the best way for coexistence and mutual prosperity.

The Group believes that the fulfillment of social responsibility is the critical driving force for the sustainable growth of enterprises in the 21st century. In the future, we will continue to integrate the core competence of biotechnology with social responsibility, nurture talents for the greening field and develop green economy. The Group not only expects to have a significant influence on the food industry, but also hopes to arouse the awareness of climate change among global citizens in an endeavour to contribute to the sustainable development of the environment of the Earth and create a better home together.

### 展望

「愛護環境、永續經營」是本集團的經營使命,也是身為世界企業公民對環境與社會的承諾和基本責任。我們透過披露本報告書的過程,重新檢視集團對於實踐永續環境、維護社會公益及健全企業管治三個永續面的實際作為,並將持續改善、建立最完備且結合營運流程的發展方案,努力追求企業卓越經營、促進社會發展並創造環境的共好。

本集團將參考相關法規及國際標準,持續檢討集團未來在企業治理、社會發展與環境保護所將面臨的難題與風險,儘早規劃中長期改善策略及行動方案,並有效溝通於集團之利害關係人包括員工、客戶、供應商、投資人及社區,使之了解並支持集團在環境、社會及管治的各項作為,共同謹慎面對大環境的趨勢與挑戰,尋求共存共榮的最佳模式。

集團相信善盡社會責任,將是企業在廿一世紀永續成長的關鍵助力。未來,我們將持續運用生物技術核心能力與社會責任結合,培育綠領人才,發展綠色經濟,集團期望不僅在食品產業擁有重要的影響力,更希望喚起全球公民對氣候變化的警覺,共同為地球環境永續發展盡力,開創美好家園。

## 董事會報告

The directors of the Company ("Directors") present their report and the audited accounts for the year ended 31 December 2016.

本公司董事(「董事」)謹此呈報截至二零一六年 十二月三十一日止年度的董事會報告及經審核 賬目。

### **PRINCIPAL ACTIVITIES**

The Company acts as an investment holding company. Its subsidiaries are principally engaged in the production of fermentation-based amino acids, food additive products and cassava starch based industrial products. Details of the principal activities of its subsidiaries are set out in Note 9 to the accounts.

There have been no significant changes in the nature of these activities during the year under review.

本公司為投資控股公司,其附屬公司主要從事以 醱酵技術生產氨基酸產品、食品添加劑及木薯澱 粉工業產品。其附屬公司主要業務的詳情載列於 賬目附註9。

該等業務於回顧年度並無重大轉變。

### **BUSINESS REVIEW**

#### **Preface**

For fair review of the Group's business, the description about major risks and uncertainties and business prospects, please refer to "Chairman's Statement" and "Management Discussion and Analysis" in this Report.

# Subsequent events after year end date

No major event that influences business operation of the Group has occurred since 31 December 2016 (the balance sheet date of the financial year under review) until the date of this report.

# Analysis of key financial performance indicators

For detailed key financial performance indicators that reflect business performance of the Group, refer to "Financial Highlights" on page 5 in this Annual Report.

### Corporate environmental policy and performance

Environmental protection has always been a key target that the Group is concerned and works hard on. The Group has worked out an environmental policy and included environmental protection in daily management in accordance with related environmental protection laws and regulations applicable to the production base. The Group has also helped every employee cultivate their environmental protection awareness, strengthen the environmental protection concept, prevent environmental pollution, and cherish the earth's natural resources, so as to conserve energy, reduce carbon footprint, and jointly build a sustainable green enterprise.

### 業務回顧

主要業務

### 緒言

有關本集團業務的中肯審視、對面主要風險和不 明朗因素的描述及業務展望,請參閱本報告之 「主席報告書」及「管理層討論及分析」兩節。

### 年結日後事項

自二零一六年十二月三十一日(回顧財政年度結 算日)起至本報告日,並無影響本集團營運的重 大事件發生。

### 主要財務表現指標的分析

有關反映本集團業務表現的主要財務表現指標 詳情,請參閱本年報第5頁「財務摘要」。

### 公司環境政策及表現

環境保護一直是本集團關注及努力的重要目標, 集團已遵守生產基地適用的相關環保法規訂定 環境政策,將環境保護納入常規管理,讓集團每 位員工都有自主環保的認知,時時提高愛護環境 的觀念,防止環境污染,並珍惜地球天然資源, 確實做到節能減碳,共同建構永續之綠色企業。

# 董事會報告

In line with the national policy for production base, the Group regularly holds all kinds of environmental safety drills and review meetings to enhance the disaster response capability of employees, creates a safe industrial environment for all the employees, and actively strives to become a model enterprise in labour safety and health.

本集團遵守生產基地之國家政策,定期舉辦各類 環安演習及檢討會,提升集團員工之災害應變能 力,營造全員工業安全環境,積極爭取成為勞動 安全衛生的企業典範。

The Group will continuously promote its environmental protection policy to meet the following requirements:

本集團將會持續推動之環境保護政策:

- Comply with or surpass provisions of the related laws and internal standards.
- Carry out corporate activities in light of the principles of paying attention to personal safety, environmental protection and resources conservation.
- 3. Minimize the emission of waste gas, waste water and waste material as far as technically feasible.
- 4. Advocate recycling of resources to achieve the objective of reducing material consumption and waste.
- 5. Include the concept of environmental protection, safety and health in employee training and carry out all kinds of environmental safety and health activities.
- Check the progress and implementation effect of each plan on an annual basis and improve deficiencies to achieve the purpose of continuous improvement.

### Compliance with laws and regulations

The Group constantly updates related laws and regulations applicable to the production base (in Vietnam and China) and ensures compliance with them. The Group's assets are located in Vietnam and China respectively, while its income mainly comes from operations of the Vietnam plant. During the year under review, the Group observed the applicable laws and regulations of the country where the production base is in all the aspects of significant influences.

- 1. 符合或超越相關法令及內部標準之要求。
- 2. 企業活動以注意人員安全,保護環境及保育資源之原則進行。
- 3. 在技術可行之範圍內,儘可能減少廢氣, 廢水,及廢棄物等污染之排放。
- 提倡資源之回收再利用,以達成減少物質 消耗減廢之目的。
- 5. 將環保、安全及衛生之觀念融入員工之訓練,並推展各項環安衛活動。
- 6. 每年定期稽核各項計劃進度及執行成效, 並就缺失進行改善,以達持續改善之目 的。

### 遵守法律及法規

本集團不斷更新生產基地(越南及中國)適用的 相關法規,確保已經遵從。本集團資產分別位於 越南及中國,而本集團收益主要來自於越南廠區 營運。回顧年度,本集團在所有重大影響方面均 已遵守生產基地國家適用的相關法規。

## 董事會報告

### Major relationships with employees, customers and suppliers

The Group energetically cultivates local talents of the production base to become major officers, and provides outside training or internal training specific to expertise of employees so as to enhance professional functions of all employees. The Group promotes parklike construction of plants, offers an elegant working environment and employee dormitories, sets up books, recreation, balls and other facilities, and organizes comprehensive and attractive welfare and recreational activities for employees. The Group has been implementing its corporate citizenship concept and recruiting outstanding talents to support its sustainable operations. Neither strike nor major occupational hazard cases ever occurred during the year under review.

The Group has established sound interactive relationships with suppliers to realize efficient cooperation and jointly meet the business requirements of all the customers. The purchase department of the Group regularly reviews the supply quality with suppliers, and examines all the production processes of the supply plant on site to ensure stable and high purchase quality of the Group. Prior to each purchase project, the Group has clarified the Group's regulations and standards to the supplier; all purchase processes comply with the principles of openness, fairness and justice, and agreements are signed to ensure rights and interests of both parties.

The Group highly values the opinions and views of all customers, learns the consumption demand trends of customers by using different methods and pipelines, analyzes customer feedback regularly, and adjusts the production and marketing plan flexibly to meet requirements of all the customers and enhance the Group's performance gradually. The Group carries out strict control and inspection of product quality in accordance with international food regulations so as to provide customers with products and services of the best quality. The Group signs sales agreements with all the major customers and distributors and maintains good cooperation relationships with them by observing the standard sales procedures of the Group.

### **RESULTS AND APPROPRIATIONS**

The results of the Group for the year ended 31 December 2016 are set out in the consolidated income statement on page 90.

The Board recommended the payment of a final dividend of 0.837 US cents per share, totalling US\$12,740,000 (2015: US\$4,583,000) for the year ended 31 December 2016. Subject to shareholders' approval at the forthcoming annual general meeting of the Company, the final dividend will be paid in cash on or around 9 June 2017 to the shareholders whose names appear on the register of members of the Company on 31 May 2017.

### 與雇員、客戶及供應商的主要關係

本集團積極培養生產基地之本土人才成為主要 幹部,針對雇員之個別專長提供派外受訓或內部 培訓,提升所有雇員之專業職能。本集團推行廠 區公園化,提供優雅的工作環境及員工宿舍,並 設置圖書、育樂、球類等設施,為雇員提供全面 優厚的福利與育樂活動,本集團長期實踐企業公 民理念,以延攬優秀人才為集團永續經營共同 努力。於回顧年內,概無出現罷工或重大職災個

本集團與供應商建立良好的互動關係,有效地合 作共同達成所有客戶的業務需求。本集團採購部 門與供應商定期檢討供貨品質,並實地勘察供貨 廠區各生產環節,確保集團採購品質穩定良好。 本集團於採購各項目展開前均已向供應商清楚 説明本集團的規定及標準,所有採購過程一律遵 從公開、公平及公正之原則,並簽訂協議確保雙 方權益。

本集團對所有客戶的意見及觀點均高度重視,並 通過不同方法及管道瞭解客戶消費需求趨要,定 期分析客戶反饋,靈活調整生產與營銷計劃,以 滿足所有客戶需要為目標,也創造集團業績逐步 上升。本集團遵守國際食品法規,對產品品質嚴 格管控及檢驗,以確保向客戶提供最優質的產品 及服務。本集團與主要客戶及經銷商均訂定銷售 協議,遵守本集團的標準銷售程序,保持雙方良 好的合作關係。

### 業績及分派

本集團截至二零一六年十二月三十一日止年度 的業績載於第90頁的綜合收益表。

董事會建議宣派截至二零一六年十二月 三十一日止年度末期股息每股0.837美仙,合 共12,740,000美元(二零一五年:4,583,000美 元)。待股東於本公司應屆股東周年大會上批准 後,末期股息將於二零一七年六月九日或前後以 現金方式支付予於二零一七年五月三十一日名 列本公司股東名冊的股東。

# Report of Directors 董事會報告

# DONATIONS

Donations made by the Group during the year ended 31 December 2016 amounting to US\$98,000.

### **DISTRIBUTABLE RESERVES**

As at 31 December 2016, the Company's share premium reserve (subject to the Cayman Companies Law and the articles of association of the Company) and retained earnings available for distribution to the Company's shareholders are set out in Note 34 to the accounts.

### **PURCHASE, SALE OR REDEMPTION OF SECURITIES**

Neither the Company nor any of its subsidiaries purchased, redeemed or sold any of the Company's shares during the year ended 31 December 2016

### **MAJOR CUSTOMERS AND SUPPLIERS**

During the year ended 31 December 2016, the Group purchased less than 35% of its goods and services from its 5 largest suppliers and sold less than 20% of its goods and services to its 5 largest customers. None of the directors, their associates or any shareholder (which to the knowledge of the directors owns more than 5% of the Company's share capital) had an interest in these major suppliers or customers.

### **EMPLOYEE COMPENSATION AND TRAINING**

As at 31 December 2016, the Group had a total of 3,763 employees, 3,532 of whom were employed by subsidiaries in Vietnam, 217 by subsidiaries in the PRC and 14 by the Taiwan Branch. The Group's employees are remunerated in accordance with prevailing industry practices, and with reference to the financial performance of the Group and performance of individual employees. Other fringe benefits such as accommodations, meals, insurance, medical coverage and provident fund are provided to employees to ensure staff loyalty and the Group's competitiveness. To enhance the quality of human resources, bolster the professional skills and management abilities of employees and build localised workforces, the Group provides job rotation as well as internal and external training courses and seminars on professional skills, languages, etc.

### 捐款

於截至二零一六年十二月三十一日止年度,本集團已作出捐款98,000美元。

### 可供分派儲備

本公司於二零一六年十二月三十一日可供分派 予本公司股東的股份溢價儲備(根據開曼群島公司法及本公司組織章程細則計算)及保留盈利載 於賬目附註34。

### 購買、出售或贖回證券

本公司或其任何附屬公司概無於截至二零一六年十二月三十一日止年度內購買、贖回或出售本公司的股份。

### 主要客戶及供應商

截至二零一六年十二月三十一日止年度,本集團從其五大供應商購入之貨品及服務少於35%,且向其五大客戶出售之貨品及服務少於20%。概無董事、董事之聯繫人士或據董事所知擁有本公司5%以上股本之股東,於該等主要供應商或客戶中擁有權益。

### 雇員薪酬及培訓資料

截至二零一六年十二月三十一日,本集團僱有員工合共3,763名,包括受僱於味丹越南附屬公司的3,532名雇員、味丹中國各附屬公司的217名雇員及台灣分公司的14名雇員。本集團根據一般行業慣例,以本集團財務表現及個別員工表現釐定雇員薪酬。雇員獲提供其他員工福利,包括住宿、膳食、保險、醫療及退休金等,以確保員工定忠誠度及本集團的競爭力。為增進員工專業表質、強化專業技能及管理能力,落實本地化數策,本集團亦為員工提供職務輪調,並積極規劃及舉行有關專業技能及語言等內外部培訓課程及研討會。

# 董事會報告

### **DIRECTORS**

The Directors during the year under review and up to the date of this report are:

# 董事

於回顧年度及截至本報告日期在任的董事如下:

### **Executive Directors**

YANG, Tou-Hsiung YANG, Cheng YANG, Kun-Hsiang YANG, Chen-Wen YANG, Kun-Chou

# 執行董事 楊頭雄

楊正 楊坤祥 楊辰文 楊坤洲

### **Non-executive Directors**

HUANG, Ching-Jung CHOU, Szu-Cheng

### 非執行董事

黄景榮 周賜程

# **Independent Non-executive Directors**

CHAO, Pei-Hong KO, Jim-Chen CHEN, Joen-Ray HSIEH, Lung-Fa

### 獨立非執行董事

趙培宏 柯俊禎 陳忠瑞 謝龍發

According to Article 87(1) of the Company's articles of association, Mr. YANG, Tou-Hsiung, Mr. YANG, Cheng, Mr. YANG, Kun-Hsiang and Mr. CHEN, Joen-Ray will retire by rotation at the forthcoming annual general meeting of the Company. All such Directors being eligible, offer themselves for re-election.

根據本公司之組織章程細則第87(1)條,楊頭雄 先生、楊正先生、楊坤祥先生及陳忠瑞先生將於 本公司應屆股東周年大會上輪席退任。所有該等 董事符合資格及願意重選連任。

### **BIOGRAPHICAL DETAILS OF DIRECTORS AND SENIOR MANAGEMENT**

Brief biographical details of the Directors and senior management are set out on pages 28 to 33.

### 董事及高級管理層履歷

董事及高級管理層的簡歷詳載於第28至33頁。

# **DIRECTORS' INTERESTS OR SHORT POSITIONS IN** SHARES, UNDERLYING SHARES AND DEBENTURES

# As at 31 December 2016, the interests of Directors of the Company in the shares, underlying shares and debentures of the Company or any of its associated corporations (within the meaning of Part XV of the Securities and Futures Ordinance (the "SFO"), were as follows:-

# 董事於股份、相關股份及債權證之權益或 淡食

(a) 於二零一六年十二月三十一日,本公司董 事於本公司或其任何相聯法團(定義見證 券及期貨條例第XV部)之股份、相關股份 及債權證中擁有之權益如下: -

# Interests in shares 於股份中之權益

Name 姓名	Capacity 身份	Number of ordinary shares 普通股數目	Percentage of issued shares of the Company 佔本公司已發行 股份百分比
Mr. YANG, Tou-Hsiung 楊頭雄先生	Interest of company controlled by him 於其控制之企業之權益	169,730,196 Long Positions 好倉 (Notes 1 and 3) (附註1及3)	11.15%
Mr. YANG, Cheng 楊正先生	Interest of company controlled by him 於其控制之企業之權益	169,730,196 Long Positions 好倉 (Notes 2 and 3) (附註2及3)	11.15%
Mr. HUANG, Ching-Jung 黃景榮先生	Beneficial owner 實益擁有人	200,000 Long Positions 好倉	0.01%
Mr. CHAO, Pei-Hong 趙培宏先生	Beneficial owner 實益擁有人	500,000 Long Positions 好倉	0.03%

# Notes:

- Mr. YANG, Tou-Hsiung was entitled to exercise or control the exercise of more than one-third of the voting power of King International Limited ("King International"). Mr. YANG, Tou-Hsiung was therefore deemed to have interest in the 169,730,196 shares of the Company as held by King International.
- Mr. YANG, Cheng was entitled to exercise or control the exercise of more than one-third of the voting power of King International. Mr. YANG, Cheng was therefore deemed to have interest in the 169,730,196 shares of the Company as held by King International.
- The interests that Mr. YANG, Tou-Hsiung and Mr. YANG, Cheng had in the 169,730,196 shares were of the same block of shares.

### 附註:

- 楊頭雄先生有權行使或控制行使 King International Limited ([King International」)超過三分之一的表 決權。楊頭雄先生因而被視為於King International持有之169,730,196股本公 司股份中擁有權益。
- 楊正先生有權行使或控制行使King International超過三分之一的表決權。楊 正先生因而被視為於King International持 有之169,730,196股本公司股份中擁有權 益。
- 楊頭雄先生及楊正先生所擁有之 169,730,196股股份權益乃關於同一批股 份。

# 董事會報告

# **DISCLOSURE OF CHANGE OF DIRECTORS' INFORMATION**

Pursuant to Rule 13.51B(1) of the Listing Rules, the changes and updates in Directors' information during the year ended 31 December 2016 are as follows:-

- Mr. CHOU, Szu-Cheng, a Non-executive Director, no longer served as a Supervisor and was appointed as the Independent Non-executive Director of Shih-Kuen Plastics Co., Ltd., a publicly-traded company on the Taiwan Stock Exchange Corporation, with effect from 24 June 2016.
- Mr. CHAO, Pei-Hong, an Independent Non-executive Director, was appointed as the Independent Non-executive Director of Force-MOS Technology Co., Ltd., an emerging-stock company on the Taiwan Stock Exchange Corporation, with effect from 2 June 2016.
- Mr. CHEN, Joen-Ray, an Independent Non-executive Director, was appointed as the Independent Non-executive Director of Vectorite Biomedical Inc., an emerging-stock company on the Taiwan Stock Exchange Corporation, with effect from 28 June 2016.
- Mr. HSIEH, Lung-Fa, an Independent Non-executive Director, no longer served as the member of remuneration committee of Long Bon International Co., Ltd., a company listed on the Taiwan Stock Exchange Corporation, with effect from 6 May 2016. And no longer served as a professor of the Business Administration Department of University of Chung Yuan Christian University, Taiwan since 1 August 2016.
- 5. Mr. NI, Chih-Hao was appointed as the Group's Chief Financial Officer and the Executive Vice President of Vedan Vietnam, with effect from 30 March 2016.
- Mr. HSIEH, Jau-Hwang no longer served as the Group's Chief Financial Officer, with effect from 29 March 2016.

Saved as disclosed above, the Directors are not aware of any other change in the Directors' information required to be disclosed pursuant to Rule 13.51B(1) of the Listing Rules since the date of the 2016 annual report of the Company.

# 董事資料變動披露

根據上市規則第13.51B(1)條,於截至二零一六 年十二月三十一日止年度董事資料之變動及更 新如下:

- 監察人周賜程先生,自二零一六年六月 二十四日起不再擔任世堃塑膠股份有限公 司(一家台灣證券交易所上櫃公司)的監 察人,並擔任該公司的獨立非執行董事。
- 獨立非執行董事趙培宏先生,自二零一六 年六月二日起擔任力士科技股份有限公司 (一家台灣證券交易所興櫃公司)的獨立非 執行董事。
- 獨立非執行董事陳忠瑞先生,自二零一六 年六月二十八日起擔任鑫品生醫科技股份 有限公司(一家台灣證券交易所興櫃公司) 之獨立非執行董事。
- 獨立非執行董事謝龍發先生,自二零一六 年五月六日起不再擔任龍邦國際興業股份 有限公司(一家台灣證券交易所上市公司) 的薪資報酬委員會委員。並自二零一六年 八月一日起不再擔任台灣中原大學企業管 理系教授。
- 倪志豪先生自二零一六年三月三十日起擔 任本集團之財務總監及味丹越南執行副總 經理。
- 謝朝煌先生自二零一六年三月二十九日起 不再擔任本集團之財務總監。

除上文所披露者外,董事並不知悉自本公司二零 一六年年報刊發日期以來董事資料之任何其他 變動須根據上市規則第13.51B(1)條予以披露。

董事會報告

Save as disclosed above, as at 31 December 2016, none of the Directors or chief executives of the Company had or was deemed to have any interest or short position in the shares, underlying shares and debentures of the Company or any of its associated corporations (within the meaning of Part XV of the SFO) which (a) were required to be notified to the Company and the Hong Kong Stock Exchange pursuant to Divisions 7 and 8 of Part XV of the SFO; or (b) were required, pursuant to section 352 of the SFO, to be entered in the register referred to therein; or (c) were required, pursuant to the Model Code in Appendix 10 of the Listing Rules, to be notified to the Company and the Hong Kong Stock Exchange; nor had they been granted such rights.

除上文所披露者外,於二零一六年十二月三十一日,概無本公司董事或最高行政人員於本公司或其任何相聯法團(定義見證券及期貨條例第XV部)之股份、相關股份及債權證中,擁有或被視為擁有(a)根據證券及期貨條例第XV部第7及第8分部須知會本公司及香港聯交所之任何權益或淡倉;或(b)根據證券及期貨條例第352條須列入該條所述之登記冊內之任何權益或淡倉;或(c)根據上市規則附錄10所載之標準守則須知會本公司及香港聯交所之任何權益或淡倉;彼等亦無獲授予上述權利。

## **DIRECTORS' SERVICE CONTRACTS**

Each of Mr. YANG, Tou-Hsiung, Mr. YANG, Cheng, Mr. YANG, Kun-Hsiang and Mr. YANG, Chen-Wen has entered into a service agreement with the Company for an initial period of three years commencing on 27 June 2003. Such service agreements may continue thereafter from year to year until terminated by not less than three months' notice in writing served by either party to the other following the expiration of the end of the initial term or at any time thereafter.

Mr. YANG, Kun-Chou has entered into a service agreement with the Company for a fixed period of three years commencing on 8 March 2015.

Each of Mr. HUANG, Ching-Jung and Mr. CHAO, Pei-Hong has entered into a service agreement with the Company for an initial term of one year commencing on 27 June 2003. Such service agreements may continue thereafter from year to year until terminated by one month's notice in writing served by either party to the other following the expiration of the end of the initial term or at any time thereafter.

Mr. CHOU, Szu-Cheng has entered into a service agreement with the Company for a term of three year commencing on 31 May 2015. Mr. Chou and the Company may, upon or before the expiration of the original term or any renewed term (as the case may be) thereof, agree in writing to extend the term of the service agreement for another year. If the Company and Mr. Chou do not agree to extend, the service contract shall lapse upon the expiration of the original term or any renewed term (as the case may be) of the service agreement. During the renewed term, Mr. Chou's appointment may be terminated by the giving of one month's notice in writing by either party to the other.

#### 董事服務合約

楊頭雄先生、楊正先生、楊坤祥先生及楊辰文先生已分別與本公司訂立於二零零三年六月二十七日生效,初步為期三年之服務協議,該等服務協議可於其後繼續逐年生效,除非其中一方於初步年期屆滿後或於其後任何時間向另一方發出不少於三個月書面通知終止服務協議。

楊坤洲先生已與本公司訂立服務協議,由二零 一五年三月八日起固定年期為三年。

黃景榮先生及趙培宏先生已分別與本公司訂立 於二零零三年六月二十七日生效·初步為期一年 之服務協議,該等服務協議可於其後繼續逐年生 效,直至其中一方於初步年期屆滿後或於其後任 何時間向另一方發出不少於一個月書面通知終 止服務協議。

周賜程先生已與本公司訂立為期三年之服務協議,由二零一五年五月三十一日起生效,為期三年。周先生與本公司可於原有任期或其任何獲延長任期(視情況而定)屆滿時或以前以書面協定,將服務協議之年期延長一年。倘本公司及周先生並不同意延長任期,則服務協議將於服務協議之原有任期或任何獲延長任期(視情況而定)屆滿後終止。於獲延長任期內,周先生之委任可藉由其中一方向對方發出一個月書面通知予以終止。

# 董事會報告

Mr. KO, Jim-Chen has entered into a service agreement with the Company for a term of three year commencing on 1 April 2015. Mr. Ko and the Company may, upon or before the expiration of the original term or any renewed term (as the case may be) thereof, agree in writing to extend the term of the service agreement for another year. If the Company and Mr. Ko do not agree to extend, the service contract shall lapse upon the expiration of the original term or any renewed term (as the case may be) of the service agreement. During the renewed term, Mr. Ko's appointment may be terminated by the giving of one month's notice in writing by either party to the other.

柯俊禎先生已與本公司訂立服務協議,由二零 一五年四月一日起生效,為期三年。柯先生與本 公司可於原有任期或其任何獲延長任期(視情況 而定)屆滿時或以前以書面協定,將服務協議之 年期延長一年。倘本公司及柯先生並不同意延長 任期,則服務協議將於服務協議之原有任期或任 何獲延長任期(視情況而定)屆滿後終止。於獲 延長任期內, 柯先生之委任可藉由其中一方向對 方發出一個月書面通知予以終止。

Mr. CHEN, Joen-Ray has entered into a service agreement with the Company for a term of three year commencing on 1 April 2015. Mr. Chen and the Company may, upon or before the expiration of the original term or any renewed term (as the case may be) thereof, agree in writing to extend the term of the service agreement for another year. If the Company and Mr. Chen do not agree to extend, the service contract shall lapse upon the expiration of the original term or any renewed term (as the case may be) of the service agreement. During the renewed term, Mr. Chen's appointment may be terminated by the giving of one month's notice in writing by either party to the other.

陳忠瑞先生已與本公司訂立服務協議,由二零 一五年四月一日起生效,為期三年。陳先生與本 公司可於原有任期或其任何獲延長任期(視情況 而定) 屆滿時或之前以書面協定,將服務協議之 年期延長一年。倘本公司及陳先生並不同意延長 任期,則服務協議將於服務協議之原有任期或任 何獲延長任期(視情況而定)屆滿後終止。於獲 延長任期內,陳先生之委任可藉由其中一方向對 方發出一個月書面通知予以終止。

Mr. HSIEH, Lung-Fa has entered into a service contract with the Company for a fixed term of three year commencing on 26 December 2015.

謝龍發先生已與本公司訂立於二零一五年十二 月二十六日生效、固定為期三年之服務合約。

No director proposed for re-election at the forthcoming annual general meeting has a service contract with the Company which is not determinable by the Company within one year without payment, other than statutory compensation.

在應屆股東周年大會上擬重選之董事並無與本 公司訂立本公司在一年內不作賠償(法定賠償除 外)則不可撤銷之服務合約。

#### **DIRECTORS' INTERESTS IN CONTRACTS**

# 董事所擁有之合約權益

Except for the service contracts detailed above, no director had a material interest in any contract of significance to the business of the Group to which the Company or any of its subsidiaries was a party during the year.

除上文所詳述之服務合約外,並無董事在本公司 或其任何附屬公司於年內所訂立而對本集團業 務屬重大之合約中擁有重大權益。

# Report of Directors 董事會報告

# **PERMITTED INDEMNITY**

The Articles of Association provides that the Directors shall be indemnified and secured harmless out of the assets and profits of the Company from and against all actions, costs, charges, losses, damages and expenses which they shall or may incur or sustain by or by reason of any act done, concurred in or omitted in or about the execution of their duty; provided that this indemnity shall not extend to any matter in respect of any fraud or dishonesty which may attach to any of the Directors.

#### **MANAGEMENT CONTRACTS**

Other than the service contracts of the Directors, the Company has not entered into any contract with any individual, firm or body corporate to manage or administer the whole or any substantial part of any business of the Company during the year.

#### **CONTINUING CONNECTED TRANSACTIONS**

# Transactions with Vedan Enterprise Corporation ("Taiwan Vedan")

For the year ended 31 December 2016, the Company entered into the following transactions with its substantial shareholder, Taiwan Vedan, a connected person of the Company, which constituted continuing connected transactions of the Company and were subject to the reporting and announcement requirements under Chapter 14A of the Listing Rules. The Company has complied with the disclosure requirements in accordance with Chapter 14A of the Listing Rules:

## 許可彌償保證

組織章程細則規定董事均可從本公司的資產及 利潤獲得彌償,該等人士就各自的職務執行其職 責時因所作出、發生的作為或不作為而招致或蒙 受的所有訴訟、費用、收費、損失、損害及開支, 可獲確保免就此受任何損害:惟本彌償保證不延 伸至任何與董事欺詐或不誠實有關的事宜。

#### 管理合約

除與董事訂立的服務合約外,本公司於年內並無 與任何個別人士、公司或法人團體訂立任何合約 管理或管轄本公司任何業務的整體部分或任何 重要部分。

# 持續關連交易

與味丹企業股份有限公司(「台灣味丹」)之交易

截至二零一六年十二月三十一日止年度,本公司 與其主要股東及關連人士台灣味丹進行下列交 易,而該等交易屬於須遵守上市規則第14A章申 報及公告規定之持續關連交易,本公司亦已按上 市規則第14A章的要求作出有關披露:

				Note 附註	US\$'000 千美元
Α.	Sale of goods to Taiwan Vedan	Α.	向台灣味丹銷售貨品	(i)	6,164
В.	Technological support fee paid to Taiwan Vedan	В.	向台灣味丹支付 技術支援費	(ii)	2,156

# 董事會報告

Notes:

(i) The Group has been selling certain GA (acronym as "glutamic acid"), MSG (acronym as "monosodium glutamate") and cassava starch based industrial products to Taiwan Vedan and its subsidiaries (other than members of the Group) ("Taiwan Vedan Group") for use in Taiwan. On 7 November 2014, the Company and Taiwan Vedan entered into an agreement in respect of the sales of such products by the Group to the Taiwan Vedan Group for a term of three years from 1 January 2015 to 31 December 2017 ("Taiwan Sales Agreement"). At the relevant time, the Company estimated that the annual total aggregate amount of sales of the products to the Taiwan Vedan Group will not exceed the maximum cap of US\$50,000,000 for each of the three financial years ending 31 December 2017. The Directors believe that the sale of goods to the Taiwan Vedan Group pursuant to the Taiwan Sales Agreement will generate additional income to the Group.

US\$6,164,000 represents the annual total aggregate amount of sales of the products by the Group to the Taiwan Vedan Group for the financial year ended 31 December 2016, which has not exceeded the relevant maximum cap of US\$50,000,000 as disclosed in the previous announcement dated 7 November 2014.

The Taiwan Vedan Group has been providing certain technological support services to the Group. On 7 November 2014, the Company and Taiwan Vedan entered into an agreement in respect of the provision of such services by the Taiwan Vedan Group to the Group for a term of three years from 1 January 2015 to 31 December 2017 ("Technology Support Agreement"). At the relevant time, the Company estimated that the annual total aggregate amount of service fee payable pursuant to the Technology Support Agreement will not exceed the maximum cap of US\$2,500,000 for each of the three financial years ending 31 December 2017. The Directors believe that the technology support from Taiwan Vedan Group will benefit the Group's future business developments.

US\$2,156,000 represents the annual total aggregate amount of service fee payable by the Group to the Taiwan Vedan Group for the financial year ended 31 December 2016, which has not exceeded the relevant maximum cap of US\$2,500,000 as disclosed in the previous announcement dated 7 November 2014.

The prices of goods and services provided to connected persons of the Company are determined within the normal commercial price range and the price quotation of the product is determined after taking into account the production cost and the local market price of the product with an aim to maintain the overall gross profit margin within a reasonable range. The management of the Company has reviewed the prices of transactions with connected persons and those with other independent customers on a quarterly basis to ensure that the pricing and terms with connected persons are fair and reasonable, and has reported the relevant information at least once every six months to the Board for review

附註:

本集團素來向台灣味丹及其附屬公司(本集團 (i) 成員公司除外)(「台灣味丹集團」)出售若干 谷氨酸、味精及木薯澱粉工業產品,以供其於台 灣使用。於二零一四年十一月七日,本公司與台 灣味丹就本集團向台灣味丹集團銷售該等產品 訂立協議,由二零一五年一月一日至二零一七 年十二月三十一日止,為期三年(「台灣銷售 協議」)。於相關時間,本公司估計銷售產品予 台灣味丹集團之年度總額將不會超過截至二零 一七年十二月三十一日止三個財政年度各年之 最高上限50,000,000美元。董事相信根據台灣銷 售協議向台灣味丹集團銷售產品,將為本集團 帶來額外收入。

> 於截至二零一六年十二月三十一日止財政年度, 本集團向台灣味丹集團銷售產品之年度總額為 6,164,000美元,並未超過於日期為二零一四年 十一月七日之過往公告所披露之相關最高上限 50,000,000美元。

台灣味丹集團素來向本集團提供若干技術支援 服務。於二零一四年十一月七日,本公司與台 灣味丹就台灣味丹集團向本集團提供該等服務 訂立協議,由二零一五年一月一日至二零一十 年十二月三十一日止,為期三年(「技術支援 協議」)。於相關時間,本公司估計根據技術支 援協議應付之服務費總額將不會超過截至二零 一七年十二月三十一日止三個財政年度各年之 最高上限2,500,000美元。董事相信從台灣味丹 集團獲得技術支援,將對本集團之未來業務發 展有利。

> 於截至二零一六年十二月三十一日止財政年 度,本集團應付台灣味丹集團之服務費總額為 2,156,000美元,並未超過於日期為二零一四年 十一月七日之過往公告所披露之相關最高上限 2,500,000美元。

本公司對關連人士之貨品與服務價格均以一般 (iii) 商業正常價格範圍擬訂,且價格報價均考量該 產品之生產成本及當地市場價格後決定產品售 價,同時以將整體毛利率維持在合理的獲利範 圍為目標。本公司管理層按季就關連人士之交 易價格及其他獨立客戶之交易價格進行檢討, 以確定關連人士之定價及條款公平合理,且最 少每六個月提報相關資訊供董事會審閱。

# Report of Directors 董事會報告

#### Confirmations

The aforesaid continuing connected transactions for the year ended 31 December 2016 have been reviewed by Independent Non-executive Directors of the Company. The Independent Non-executive Directors confirmed that the aforesaid connected transactions were entered into (a) in the ordinary and usual course of business of the Group; (b) on normal commercial terms or better; and (c) according to the agreement governing them on terms that are fair and reasonable and in the interests of the Company's shareholders as a whole.

The Company's auditor was engaged to report on the Group's continuing connected transactions in accordance with Hong Kong Standard on Assurance Engagements 3000 "Assurance Engagements Other Than Audits or Reviews of Historical Financial Information" and with reference to Practice Note 740 "Auditor's Letter on Continuing Connected Transactions under the Hong Kong Listing Rules" issued by the Hong Kong Institute of Certified Public Accountants. The auditor has issued his unqualified letter containing his findings and conclusions in respect of the continuing connected transactions disclosed by the Group on pages 81 to 87 of the annual report in accordance with paragraph 14A.56 of the Listing Rules. A copy of the auditor's letter has been provided by the Company to Hong Kong Stock Exchange.

# **RELATED PARTY TRANSACTIONS**

Details of the related party transactions entered into by the Group during the year ended 31 December 2016 are set out in Note 33 to the accounts. Save for the continuing connected transactions disclosed above, none of these related party transactions constitutes a connected transaction as defined under the Listing Rules which requires to be disclosed.

Save for the continuing connected transactions disclosed above and certain other continuing connected transactions/connected transactions which is exempted from reporting, annual review, announcement and independent Shareholders' approval requirements under Chapter 14A of the Listing Rules, during the reporting year, there were no other transactions which constituted connected transaction or continuing connected transactions that were subject to the reporting requirements under the Listing Rules.

The Company has complied with the requirements for connected transactions in Chapter 14A of the Listing Rules.

#### 確認

本公司獨立非執行董事已審閱上述截至二零一六年十二月三十一日止年度的持續關連交易。獨立非執行董事確認上述關連交易乃(a)在本集團的日常業務中訂立: (b)按照一般商務條款或更佳條款進行;及(c)根據有關交易的協議進行,條款公平合理,並且符合本公司股東的整體利益。

本公司核數師已獲聘根據香港會計師公會頒佈的香港核證工作準則第3000號「審核或審閱歷史財務資料以外的核證工作」及參照實務說明第740號「關於香港上市規則所述持續關連交易的核數師函件」就本集團的持續關連交易作出報告。核數師已根據上市規則第14A.56段發出無保留意見函件,當中載有核數師對本集團於年報第81至87頁所披露的持續關連交易的發現及結論。本公司已將核數師函件副本送呈香港聯交所。

# 有關連人士交易

本集團於截至二零一六年十二月三十一日止年度的有關連人士交易詳情載於賬目附註33。除上文所披露之持續關連交易外,此等有關連人士交易均不構成上市規則所界定須予披露的關連交易。

除上文所披露之持續關連交易及獲豁免遵守《上市規則》第14A章項下之報告、年度審閱、公佈及獨立股東批准規定之若干其他關連交易及持續關連交易外,於報告年度內,概無須遵守《上市規則》項下報告規定的構成關連交易或持續關連交易的其他交易。

本公司已遵守《上市規則》第14A章關於關連交易之要求。

# 董事會報告

## **PRE-EMPTIVE RIGHTS**

There are no provisions for pre-emptive rights under the Company's articles of association or the laws of the Cayman Islands, which would oblige the Company to offer new shares on a pro-rata basis to existing shareholders.

#### **FIVE-YEAR FINANCIAL SUMMARY**

A summary of the results and of the assets and liabilities of the group for the last five financial years is set out on page 174 of the annual report.

# SUBSTANTIAL SHAREHOLDERS' INTERESTS OR SHORT **POSITIONS IN SHARES**

So far as known to the Company, as at 31 December 2016, other than the interests of the Directors or chief executives of the Company as disclosed above, the following persons had interests in the shares of the Company which would fall to be disclosed to the Company under the provisions of Divisions 2 and 3 of Part XV of the SFO, or which were recorded in the register required to be kept by the Company under Section 336 of the SFO:

# 優先購買權

本公司組織章程細則或開曼群島法例並無優先 購買權規定,要求本公司按比例向現有股東發售 新股份。

# 五年財務概要

本集團於過往五個財政年度的業績及資產和負 債的概要載於本年報第174頁。

### 主要股東於股份之權益或淡倉

據本公司所知,於二零一六年十二月三十一日, 除上文所披露本公司董事或最高行政人員的權 益外,以下人士於本公司股份中擁有根據證券及 期貨條例第XV部第2及第3分部之條文須向本公 司披露的權益,或列入本公司根據證券及期貨條 例第336條所存置之登記冊的權益:

Name 名稱	Capacity 身份	Number of ordinary shares 普通股數目	Percentage of issued shares of the Company 佔本公司已 發行股份百分比
Billion Power Limited ("Billion Power")	Beneficial owner 實益擁有人	512,082,512 Long Positions 好倉 (Note 1) (附註1)	33.62%
Vedan Enterprise Corporation ("Taiwan Vedan") 味丹企業股份有限公司(「台灣味丹」)	Interest held by its controlled corporation 於其控制之企業之權益	512,082,512 Long Positions 好倉	33.62%
King International	Beneficial owner 實益擁有人	169,730,196 Long Positions 好倉	11.15%
Concord Worldwide Holdings Limited	Beneficial owner 實益擁有人	127,297,646 Long Positions 好倉	8.36%
High Capital Investments Limited	Beneficial owner 實益擁有人	127,297,646 Long Positions 好倉	8.36%

# Notes:

- Billion Power was a wholly-owned subsidiary of Taiwan Vedan. Taiwan Vedan was therefore deemed to be interested in these 512,082,512 shares held by Billion Power.
- Billion Power為台灣味丹的全資附屬公司,故台 灣味丹被視為擁有該等由Billion Power所持有之 512,082,512股股份之權益。

附註:

# 董事會報告

Save as disclosed above, so far as is known to the Company, as at 31 December 2016, no other person (not being a Director or chief executives of the Company) had any interests or short positions in shares or underlying shares of the Company which would fall to be disclosed to the Company and the Hong Kong Stock Exchange, under the provisions of Divisions 2 and 3 of Part XV of the SFO or which were recorded in the register required to be kept by the Company under Section 336 of the SFO.

除上文所披露者外,據本公司所知,於二零一六年十二月三十一日,概無其他人士(並非本公司董事或最高行政人員)於本公司之股份或相關股份中擁有根據證券及期貨條例第XV部第2及第3分部之條文須向本公司及香港聯交所披露之任何權益或淡倉,或須列入本公司根據證券及期貨條例第336條所存置之登記冊之任何權益或淡倉。

#### SUFFICIENCY OF PUBLIC FLOAT

Based on the information that is publicly available to the Company and within the knowledge of the Directors as at the date of this Annual Report, the Company has maintained a sufficient public float.

#### 充足的公眾持股量

根據本公司公開可得資料及於本年報日期就董 事所知,本公司一直維持充足的公眾持股量。

#### **DIRECTORS' INTERESTS IN COMPETING BUSINESS**

Five Directors of the Company, namely, Messrs. YANG, Tou-Hsiung, YANG, Cheng, YANG, Kun-Hsiang, YANG, Chen-Wen and YANG, Kun-Chou were also directors of the Group's controlling shareholder, Taiwan Vedan. In addition, Messrs. YANG, Tou-Hsiung, YANG, Cheng, YANG, Kun-Hsiang, YANG, Chen-Wen and YANG, Kun-Chou indirectly held approximately 19.77 percent., 9.89 percent., 6.18 percent., 8.24 percent, and 6.18 percent interest in Taiwan Vedan, respectively and they were therefore considered as having an interest in Taiwan Vedan under Rule 8.10 of the Listing Rules.

# 董事於競爭業務之權益

本公司五名董事楊頭雄先生、楊正先生、楊坤祥先生、楊辰文先生及楊坤洲先生亦為本集團控股股東台灣味丹之董事。此外,楊頭雄先生、楊正先生、楊坤祥先生、楊辰文先生及楊坤洲先生分別間接持有台灣味丹約19.77%、9.89%、6.18%、8.24%及6.18%權益,因此,根據上市規則第8.10條,彼等被視為擁有台灣味丹之權益。

The Taiwan Vedan Group is principally engaged in, inter alia, the production of food additive products, including MSG products, and beverages in Taiwan, which may compete with the Group's business operations in respect of the product portfolio of the Group ("Product Portfolio").

台灣味丹集團主要在台灣從事(其中包括)食品添加劑產品(包括味精產品)及飲料生產業務,可能對本集團之產品系列業務(「產品系列」)構成競爭。

Since Messrs. YANG, Tou-Hsiung and YANG, Cheng are both responsible only for the overall strategic planning and the business development of the Taiwan Vedan Group and the Group and the daily operations of the Group are managed by Messrs. YANG, Kun-Hsiang and YANG, Chen-Wen together with an independent management team. In Taiwan Vedan, Mr. YANG, Kun-Chou is mainly responsible for the sales of the products of the Company and products of other companies which the Company acts as an agent within Taiwan. In the Group, he provides guidance and assistance for selling the Group's products in Vietnam and the PRC markets. Taiwan Vedan and the Group are operated by separate sales teams which are independent of each other, while market segmentation shall comply with the details of the territorial delineation agreement signed by the Group and Taiwan Vedan. The Directors are of the view that the management and the operational functions of the Group are independent of and separate from those of other members of the Taiwan Vedan Group.

由於楊頭雄先生及楊正先生均僅負責台灣味丹集團及本集團之整體策略規劃及業務發展,而本集團日常業務則由楊坤祥先生及楊辰文先生以及一個獨立管理團隊管理。楊坤洲先生於台灣味丹主要負責該公司產品及代理其他公司產品於台灣市場之銷售工作,於本集團則為輔導協助本集團產品於越南以及中國市場之銷售工作,兩邊分別由獨立銷售團隊各自運作,互不統屬,市場區隔則遵守本集團與台灣味丹簽訂之區域劃分協議內容來進行。故董事認為,本集團之管理及營運功能乃獨立於台灣味丹集團之其他成員公司。

# 董事會報告

For safeguarding the interests of the Group, the Independent Nonexecutive Directors and the Audit Committee of the Company would on a regular basis review the business and operational results of the Group to ensure, inter alia, that the Group's business operations in respect of the Product Portfolio is and continues to be run on the basis that it is independent of, and at arm's length from, that of Taiwan Vedan.

為保障本集團利益,本公司獨立非執行董事及審 計委員會定期檢討本集團之業務及經營業績, 以確保(其中包括)本集團之產品系列業務乃獨 立於台灣味丹公平營運,並將繼續如此。

# **AUDITOR**

The accounts have been audited by PricewaterhouseCoopers who retire and, being eligible, offer themselves for re-appointment.

By Order of the Board

YANG, Kun-Hsiang Director and Chief Executive Officer 28 March 2017

# 核數師

本賬目已經由羅兵咸永道會計師事務所審核, 該核數師任滿告退,惟表示願意應聘連任。

承董事會命

# 楊坤祥

董事兼行政總裁 二零一七年三月二十八日



# TO THE SHAREHOLDERS OF VEDAN INTERNATIONAL (HOLDINGS) LIMITED

(incorporated in the Cayman Islands with limited liability)

# Opinion

What we have audited

The consolidated financial statements of Vedan International (Holdings) Limited (the "Company") and its subsidiaries (the "Group") set out on pages 88 to 173, which comprise:

- the consolidated balance sheet as at 31 December 2016;
- the consolidated income statement for the year then ended;
- the consolidated statement of comprehensive income for the year then ended;
- the consolidated statement of changes in equity for the year then ended;
- the consolidated statement of cash flows for the year then ended; and
- the notes to the consolidated financial statements, which includes a summary of significant accounting policies.

# 羅兵咸永道

#### 致味丹國際(控股)有限公司股東

(於開曼群島註冊成立的有限公司)

## 意見

我們已審計之內容

列載於第88至173頁的味丹國際(控股)有限公司(「貴公司)」及其附屬公司(「貴集團」)的綜合財務報表,當中包括:

- 於二零一六年十二月三十一日的綜合資產 負債表;
- 截至該日止年度的綜合收益表;
- 截至該日止年度的綜合全面收益表;
- 截至該日止年度的綜合權益變動表;
- 截至該日止年度的綜合現金流量表;及
- 綜合財務報表附註,當中包括主要會計政 策概要。

# 獨立核數師報告

### Our opinion

In our opinion, the consolidated financial statements give a true and fair view of the consolidated financial position of the Group as at 31 December 2016, and of its consolidated financial performance and its consolidated cash flows for the year then ended in accordance with Hong Kong Financial Reporting Standards ("HKFRSs") issued by the Hong Kong Institute of Certified Public Accountants ("HKICPA") and have been properly prepared in compliance with the Hong Kong Companies Ordinance.

### **Basis for Opinion**

We conducted our audit in accordance with Hong Kong Standards on Auditing ("HKSAs") issued by the HKICPA. Our responsibilities under those standards are further described in the Auditor's Responsibilities for the Audit of the Consolidated Financial Statements section of our report.

We believe that the audit evidence we have obtained is sufficient and appropriate to provide a basis for our opinion.

#### Independence

We are independent of the Group in accordance with the HKICPA's Code of Ethics for Professional Accountants ("the Code"), and we have fulfilled our other ethical responsibilities in accordance with the Code.

# **Key Audit Matters**

Key audit matters are those matters that, in our professional judgment, were of most significance in our audit of the consolidated financial statements of the current period. These matters were addressed in the context of our audit of the consolidated financial statements as a whole, and in forming our opinion thereon, and we do not provide a separate opinion on these matters.

#### 我們的意見

我們認為,該等綜合財務報表已根據香港會計 師公會(「香港會計師公會」)頒佈的香港財務報 告準則(「香港財務報告準則」)真實而中肯地反 映 貴集團於二零一六年十二月三十一日的綜 合財務狀況及其截至該日止年度的綜合財務表 現及綜合現金流量,並已遵照香港《公司條例》 妥為擬備。

#### 意見基礎

我們已根據香港會計師公會頒佈的香港審計準 則(「香港審計準則」)進行審計。我們在該等準 則下的責任於我們的報告中的核數師就審計綜 合財務報表須承擔的責任章節內詳述。

我們相信,我們所獲得的審計憑證能充足和適當 地為我們的意見提供基礎。

#### 獨立性

根據香港會計師公會的《職業會計師道德守則》 (「守則」),我們獨立於 貴集團,並已根據守則 履行其他職業道德責任。

# 關鍵審計事項

關鍵審計事項是根據我們的專業判斷,認為對本 期間綜合財務報表的審計最為重要的事項。這些 事項是在我們審計整體綜合財務報表及達致意 見時進行處理。我們不會對這些事項提供單獨的 意見。

# 獨立核數師報告

Key audit matter identified in our audit is summarised as follows:

我們在審計中識別的關鍵審計事項概述如下:

Impairment of goodwill

商譽減值

# Key Audit Matter 關鍵審計事項

How our audit addressed the Key Audit Matter 我們的審計如何處理關鍵審計事項

# Impairment of goodwill 商譽減值

Refer to note 8 to the consolidated financial statements 請參閱綜合財務報表附註8

As at 31 December 2016, the carrying amount of the Group's goodwill amounted to US\$7.3 million related to the PRC MSG business. As described in the Accounting Policies in note 2.7, goodwill impairment assessments are undertaken annually or more frequently if events or changes in circumstances indicate a potential impairment. The carrying value of goodwill is compared to the recoverable amount, which is the higher of value-in-use and the fair value less costs to sell.

於二零一六年十二月三十一日, 貴集團與中國味精業務有關的商譽的賬面值為7.3百萬美元。誠如附註2.7之會計政策所述,商譽每年進行減值評估,亦會於有事件出現或情況改變顯示可能出現減值時,作出更頻密評估。商譽賬面值與可收回金額(即使用價值與公平值減銷售成本之較高者)作比較。

Management tests annually whether goodwill suffered any impairment. The carrying value of goodwill is determined based on value-in-use calculations. These calculations use pre-tax cash flow projections based on financial budgets approved by management covering a five-year period. Cash flows of the related CGU beyond the five-year period are extrapolated using the estimated growth rates.

不論商譽是否出現任何減值,管理層均會每年進行測試。 商譽的賬面值按照使用價值計算方法而釐定。使用價值 計算乃以管理層批准之五年期財務預算為基準採用除稅 前現金流量預測。超出五年期的相關賺取現金單位的現 金流使用估計增長率推算。

We focus on this area because these calculations and valuations require the use of significant judgements and estimates. These estimations are also subjected to uncertainty.

由於該等計算方法及估值需要作出重大的判斷及估計,我們因此專注在此範圍。該等估計亦受不明朗因素影響。

We evaluated the appropriateness and consistency of assumptions and estimates applied in financial budget approved by management covering a five-year period such as sales growth rate, gross margin and discount rate by comparing with current year and historical trends.

我們已透過比較銷售增長率、毛利率及折現率等的本年度及歷史趨勢,評估應用於管理層批准之五年期財務預算中的假設及估計的適合性及一致性。

We involved our internal valuation specialist to assess the valuation methodology, discount rate adopted and the numerical accuracy of the calculations prepared by management.

我們的內部估值專家已參與評估管理層進行計算的估值方法、採用的折現率及數目的準確性。

We evaluated management's sensitivity analysis which considers the effect of reasonably possible changes of major assumptions including sales growth rate, gross margin and discount rate to the recoverable amount of goodwill.

我們已評價管理層的敏感度分析,當中慮及主要假設可能出現的合理變化的影響,包括銷售增長率、毛利率及商譽可收回金額的折現率。

Based on the procedures described, we considered the methodology used and key assumptions applied in the impairment assessment of goodwill is supportable.

根據所述程序,我們認為於商譽減值評估中所使用的方法及 所應用的主要假設為有根據。

# 獨立核數師報告

#### Other Information

The directors of the Company are responsible for the other information. The other information comprises all of the information included in the annual report other than the consolidated financial statements and our auditor's report thereon.

Our opinion on the consolidated financial statements does not cover the other information and we do not express any form of assurance conclusion thereon.

In connection with our audit of the consolidated financial statements, our responsibility is to read the other information and, in doing so, consider whether the other information is materially inconsistent with the consolidated financial statements or our knowledge obtained in the audit or otherwise appears to be materially misstated.

If, based on the work we have performed, we conclude that there is a material misstatement of this other information, we are required to report that fact. We have nothing to report in this regard.

# Responsibilities of Directors and Those Charged with **Governance for the Consolidated Financial Statements**

The directors of the Company are responsible for the preparation of the consolidated financial statements that give a true and fair view in accordance with HKFRSs issued by the HKICPA and the Hong Kong Companies Ordinance, and for such internal control as the directors determine is necessary to enable the preparation of consolidated financial statements that are free from material misstatement, whether due to fraud or error

In preparing the consolidated financial statements, the directors are responsible for assessing the Group's ability to continue as a going concern, disclosing, as applicable, matters related to going concern and using the going concern basis of accounting unless the directors either intend to liquidate the Group or to cease operations, or have no realistic alternative but to do so.

Those charged with governance are responsible for overseeing the Group's financial reporting process.

#### 其他資料

貴公司董事須對其他資料負責。其他資料包括年 報內的所有資料,但不包括綜合財務報表及我們 的核數師報告。

我們對綜合財務報表的意見並不涵蓋其他資料, 我們亦不對該等其他資料發表任何形式的鑒證 結論。

就我們對綜合財務報表的審計而言,我們的責任 是閱讀其他資料,在此過程中,考慮其他資料是 否與綜合財務報表或我們在審計過程中所了解 的情況存在重大抵觸或似乎存在重大錯誤陳述 的情況。

基於我們已執行的工作,如果我們認為其他資料 存在重大錯誤陳述,我們需要報告該事實。在這 方面,我們沒有任何報告。

#### 董事及治理層就綜合財務報表須承擔的責任

貴公司董事須負責根據香港會計師公會頒佈的 香港財務報告準則及香港公司條例編製真實而 中肯的綜合財務報表,並對其認為為使綜合財務 報表的編製不存在由於欺詐或錯誤而導致的重 大錯誤陳述所需的內部控制負責。

在編製綜合財務報表時,董事負責評估 貴集團 持續經營的能力,並在適用情況下披露與持續經 營有關的事項,以及使用持續經營為會計基礎, 除非董事有意將 貴集團清盤或停止經營,或別 無其他實際的替代方案。

治理層須負責監督 貴集團的財務報告過程。

# 獨立核數師報告

# Auditor's Responsibilities for the Audit of the Consolidated Financial Statements

Our objectives are to obtain reasonable assurance about whether the consolidated financial statements as a whole are free from material misstatement, whether due to fraud or error, and to issue an auditor's report that includes our opinion. We report our opinion solely to you, as a body, in accordance with Section 405 of the Hong Kong Companies Ordinance and for no other purpose. We do not assume responsibility towards or accept liability to any other person for the contents of this report. Reasonable assurance is a high level of assurance, but is not a guarantee that an audit conducted in accordance with HKSAs will always detect a material misstatement when it exists. Misstatements can arise from fraud or error and are considered material if, individually or in the aggregate, they could reasonably be expected to influence the economic decisions of users taken on the basis of these consolidated financial statements.

As part of an audit in accordance with HKSAs, we exercise professional judgment and maintain professional scepticism throughout the audit. We also:

- Identify and assess the risks of material misstatement of the consolidated financial statements, whether due to fraud or error, design and perform audit procedures responsive to those risks, and obtain audit evidence that is sufficient and appropriate to provide a basis for our opinion. The risk of not detecting a material misstatement resulting from fraud is higher than for one resulting from error, as fraud may involve collusion, forgery, intentional omissions, misrepresentations, or the override of internal control.
- Obtain an understanding of internal control relevant to the audit in order to design audit procedures that are appropriate in the circumstances, but not for the purpose of expressing an opinion on the effectiveness of the Group's internal control.

### 核數師就審計綜合財務報表承擔的責任

我們的目的是對綜合財務報表整體是否不存在 由於欺詐或錯誤而導致的重大錯誤陳述取得合 理保證,並出具包括我們意見的核數師報告。我 們按照香港公司條例第405條的規定僅向 閣守 (作為整體)報告我們的意見,除此之外本報告的內容 制無其他目的。我們不會就本報告的內容 同其他人士負上或承擔任何責任。合理保證 有其他人士負上或承擔任何責任。合理保證 時期的保證,但不能保證按照香港審計 進行的審計於一項重大錯誤陳述存在時總 現。錯誤陳述可以由欺詐或錯誤引起,如果合理 預期它們單獨或合計可能影響綜合財務報表 用者依賴綜合財務報表所作出的經濟決定,則有 關的錯誤陳述可被視作重大。

在根據香港審計準則進行審計的過程中,我們運用了專業判斷,保持了專業懷疑態度。我們亦:

- 識別和評估由於欺詐或錯誤而導致綜合財務報表存在重大錯誤陳述的風險,設計及執行審計程序以應對這些風險,以及獲取充足和適當的審計憑證,作為我們意見的基礎。由於欺詐可能涉及串謀、偽造、蓄意遺漏、虛假陳述,或凌駕於內部控制之上,因此未能發現因欺詐而導致的重大錯誤陳述的風險高於未能發現因錯誤而導致的重大錯誤陳述的風險。
- 了解與審計相關的內部控制,以設計於有關情況下屬適當的審計程序,但目的並非對 貴集團內部控制的有效性發表意見。

# 獨立核數師報告

- Evaluate the appropriateness of accounting policies used and the reasonableness of accounting estimates and related disclosures made by the directors.
- Conclude on the appropriateness of the directors' use of the going concern basis of accounting and, based on the audit evidence obtained, whether a material uncertainty exists related to events or conditions that may cast significant doubt on the Group's ability to continue as a going concern. If we conclude that a material uncertainty exists, we are required to draw attention in our auditor's report to the related disclosures in the consolidated financial statements or, if such disclosures are inadequate, to modify our opinion. Our conclusions are based on the audit evidence obtained up to the date of our auditor's report. However, future events or conditions may cause the Group to cease to continue as a going concern.
- Evaluate the overall presentation, structure and content of the consolidated financial statements, including the disclosures, and whether the consolidated financial statements represent the underlying transactions and events in a manner that achieves fair presentation.
- Obtain sufficient appropriate audit evidence regarding the financial information of the entities or business activities within the Group to express an opinion on the consolidated financial statements. We are responsible for the direction, supervision and performance of the group audit. We remain solely responsible for our audit opinion.

We communicate with those charged with governance regarding, among other matters, the planned scope and timing of the audit and significant audit findings, including any significant deficiencies in internal control that we identify during our audit.

- 評價董事所採用會計政策的恰當性及作出 會計估計和相關披露的合理性。
- 對董事採用持續經營會計基礎的恰當性作 出結論。根據所獲取的審計憑證,確定是 否存在與事項或情況有關的重大不確定 性,從而可能導致對 貴集團的持續經營 能力產生重大疑慮。如果我們的結綸為存 在重大不確定性,則有必要在核數師報告 中提請使用者注意綜合財務報表中的相關 披露。假若有關的披露不足,則我們應當 發表非無保留意見。我們的結論是基於截 至核數師報告日期所取得的審計憑證。然 而,未來事項或情況可能導致 貴集團不 能持續經營。
- 評價綜合財務報表的整體列報方式、結構 和內容,包括披露,以及綜合財務報表是 否中肯反映相關交易和事項。
- 就 貴集團內實體或業務活動的財務資料 獲取充足適當審計憑證,以對綜合財務報 表發表意見。我們負責 貴集團審計的方 向、監督和執行。我們為審計意見承擔全 部責任。

我們與治理層討論(其中包括)審計範圍、時間 安排、重大審計發現等,當中包括我們在審計中 識別出的內部控制的任何重大缺陷。

# 獨立核數師報告

We also provide those charged with governance with a statement that we have complied with relevant ethical requirements regarding independence, and to communicate with them all relationships and other matters that may reasonably be thought to bear on our independence, and where applicable, related safeguards.

From the matters communicated with those charged with governance, we determine those matters that were of most significance in the audit of the consolidated financial statements of the current period and are therefore the key audit matters. We describe these matters in our auditor's report unless law or regulation precludes public disclosure about the matter or when, in extremely rare circumstances, we determine that a matter should not be communicated in our report because the adverse consequences of doing so would reasonably be expected to outweigh the public interest benefits of such communication.

The engagement partner on the audit resulting in this independent auditor's report is Chan Kam Chiu Raymond.

我們亦向治理層提交聲明, 説明我們已符合有關獨立性的相關專業道德要求, 並與其討論有可能合理地被認為會影響我們獨立性的所有關係和其他事項, 以及在適用的情況下, 相關的防範措施。

從與治理層討論的事項中,我們確定對本期綜合 財務報表的審計最為重要的事項,從而構成關鍵 審計事項。我們在核數師報告中描述這些事項, 除非法律法規不允許公開披露這些事項,或在極 端罕見的情況下,如果合理預期在我們報告中 討論某事項造成的負面後果超過產生的公眾利 益,我們決定不應在報告中討論該事項。

出具本獨立核數師報告的審計項目合夥人為陳錦釗。

 ${\bf Price water house Coopers}$ 

Certified Public Accountants

Hong Kong, 28 March 2017

羅兵咸永道會計師事務所

執業會計師

香港,二零一七年三月二十八日

# Consolidated Balance Sheet 綜合資產負債表

# As at 31 December 於十二月三十一日

			21 /3	
			2016	2015
			二零一六年	二零一五年
		Note	US\$'000	US\$'000
		附註	千美元	千美元
ASSETS	資產			
Non-current assets	非流動資產			
Land use rights	土地使用權	6	2,321	2,544
Property, plant and equipment	物業、廠房及設備	7	143,263	156,603
Intangible assets	無形資產	8	8,677	9,177
Long-term trade receivables	長期應收貿易賬款	13	168	_
Long-term loan and receivables	長期貸款及應收款項	13	90	70
Investment in an associate	於聯營公司之投資	10	3,350	3,365
Tatal and assessment and a	<b>北次到次多</b> 体片		457.060	171 750
Total non-current assets	非流動資產總值 		157,869	171,759
Current assets	流動資產			
Inventories	存貨	12	65,282	80,037
Trade receivables	應收貿易賬款	13	27,825	29,863
Amount due from the non-controlling		13	27,023	25,005
interest of a subsidiary	之款項		823	879
Short-term loan to an associate		10 22/4\	120	
		10, 33(d)		120
Prepayments and other receivables	預付款項及其他應收款項	13	13,283	10,451
Short-term bank deposits	短期銀行存款	14	33,287	19,330
Cash and cash equivalents	現金及現金等價物	14	55,210	44,190
Total current assets	流動資產總值		195,830	184,870
Non-current assets held for sale	持有待售之非流動資產	7	3,091	_
Total assets	資產總值		356,790	356,629
EQUITY	權益			
Equity attributable to owners of the Company	本公司擁有人應佔權益			
Share capital	股本	15	15,228	15,228
Reserves	儲備	16	266,307	260,390
	IN HIM	. 0	200,507	200,000
			281,535	275,618
Non-controlling interest	非控股權益		(2,329)	(2,168)
Total equity	權益總額		279,206	273,450

# **Consolidated Balance Sheet** 綜合資產負債表

# As at 31 December 於十二月三十一日

Total equity and liabilities	權益及負債總額		356,790	356,629
Total liabilities	負債總額 		77,584	83,179 
Total current liabilities	流動負債總額 		48,479	49,158
Current income tax liabilities	即期所得税負債		1,090	865
Bank borrowings	銀行借貸	18	12,620	23,113
Amounts due to related parties	應付有關連人士款項		836	946
Trade payables Accruals and other payables	應的貝汤販訊 應計費用及其他應付款項	17 17	18,296 15,637	10,686 13,548
Current liabilities	<b>流動負債</b> 應付貿易賬款	17	40.200	10.696
Total non-current liabilities	非流動負債總額 		29,105	34,021
Long-term environmental provision	長期環境撥備	17	113	
Retirement benefit obligations	退休褔利責任	28	1,386	1,230
Deferred income tax liabilities	遞延所得税負債	19	3,416	4,178
<b>Non-current liabilities</b> Bank borrowings	<b>非流動負債</b> 銀行借貸	18	24,190	28,613
LIABILITIES	負債			
		附註	千美元	千美元
		Note	US\$'000	US\$'000
			二零一六年	二零一五年
			2016	_ ı ⊔ 2015

The notes on pages 94 to 173 are an integral part of these consolidated financial statements.

載於第94至173頁的附註乃構成綜合財務報表的 一部份。

The financial statements on pages 88 to 173 were approved by the Board of Directors on 28 March 2017 and were signed on its behalf.

載於第88至173頁之財務報表已於二零一七年三 月二十八日獲董事會審批並由下列人士代表簽 署。

Yang, Tou-Hsiung 楊頭雄 Director 董事

Yang, Kun-Hsiang 楊坤祥 Director 董事

# **Consolidated Income Statement**

# 綜合收益表

# Year ended 31 December 截至十二月三十一日止年度

		PA - 1 /3 -	1 1 1 1 1 1 1 1 1 1 1 1 1 1 1 1 1 1 1 1
	Note 附計	2016 二零一六年 US\$'000 千美元	2015 二零一五年 US\$'000 千美元
收益 銷售成本	5, 20 22	327,640 (248,610)	327,821 (267,118)
毛利		79,030	60,703
其他虧損-淨額 銷售及分銷開支 行政開支	21 22 22	(4,090) (21,517) (24,743)	(1,786) (20,737) (21,937)
經營溢利		28,680	16,243
財政收入 財政支出		686 (875)	799 (1,136)
財政支出一淨額	23	(189)	(337)
應佔聯營公司 除税後虧損	10	(15)	(28)
<b>除所得税前溢利</b> 所得税開支	24	28,476 (6,243)	15,878 (4,048)
本年度溢利		22,233	11,830
<b>以下各方應佔溢利</b> : 本公司擁有人 非控股權益		22,501 (268)	12,095 (265)
	,-,	22,233	11,830
本公司擁有人應佔 年內溢利之每股盈利 (以每股美仙列示)			
每股基本盈利	26	1.48	0.79
每股攤薄盈利	26	1.48	0.79
	### ### ### ### ### ### ### ### ### ##	收益     5,20       34     5,20       22       毛利     21       其他虧損一淨額     21       銷賣分     22       經營溢利     22       腳下內     23       應所得稅前溢利     10       除所得稅前溢利     24       本年度溢利     24       以公司擁有人     24       本公司擁有人     24       本公司擁有人之每股盈利     26       每股基本盈利     26	Note   Note   Note   U\$\$'000   千美元     收益   5,20   327,640     銷售成本   22   (248,610)     毛利

The notes on pages 94 to 173 are an integral part of these 載於第94至173頁的附註乃構成綜合財務報表的 consolidated financial statements.

一部份。

# Consolidated Statement of Comprehensive Income 綜合全面收益表

Year ended 31 December 截至十二月三十一日止年度

		截至十二月三	截至十二月三十一日止年度		
		2016 二零一六年 US\$′000 千美元	2015 二零一五年 US\$'000 千美元		
Profit for the year	本年度溢利 	22,233	11,830		
Other comprehensive loss:	其他全面虧損:				
Item that may be reclassified to profit or loss	可重新分類至損益之項目				
Currency translation differences	匯兑差額	(2,073)	(2,789)		
Other comprehensive loss for the year, net of tax	本年度除税後其他全面虧損	(2,073)	(2,789)		
Total comprehensive income for the year	本年度全面收入總額	20,160	9,041		
Total comprehensive income/(loss) for the year attributable to:	以下各方應佔本年度全面 收入/(虧損)總額:				
<ul><li>Owners of the Company</li><li>Non-controlling interest</li></ul>	一本公司擁有人 一非控股權益	20,261 (101)	9,159 (118)		
Total comprehensive income for the year	本年度全面收入總額	20,160	9,041		

# Consolidated Statement of Changes in Equity 綜合權益變動表

# Attributable to owners of the Company 本公司擁有人應佔

		<b>平</b> 公 月 推 行 人 應 旧							
Balance at 1 January 2015	於二零一五年一月一日之結餘	Share capital 股本 US\$'000 千美元	Share premium 股份溢價 US\$'000 千美元	Other reserve 其他儲備 US\$'000 千美元	Merger reserve 合併儲備 US\$'000 千美元	Retained earnings 保留盈利 US\$'000 千美元	Total 總計 US\$'000 千美元 269,129	Non- controlling interest 非控股權益 US\$'000 千美元	Total equity 權益總額 US\$'000 千美元 267,099
Comprehensive income Profit for the year Other comprehensive income/(loss) Currency translation differences	全面收入 本年度溢利 其他全面收入/(虧損) 匯兑差額	-	-	(2,936)	-	12,095	12,095 (2,936)	(265) 147	11,830
Total comprehensive income/(loss)	全面收入/(虧損)總額	_	_	(2,936)	_	12,095	9,159	(118)	9,041
Total transactions with owners Dividends (Note 25)	與擁有人之總交易額 股息(附註25)	-				(2,670)	(2,670)	(20)	(2,690)
Balance at 31 December 2015	於二零一五年十二月三十一日之 結餘	15,228	47,358	13,908	79,994	119,130	275,618	(2,168)	273,450
Balance at 1 January 2016	於二零一六年一月一日之結餘	15,228	47,358	13,908	79,994	119,130	275,618	(2,168)	273,450
Comprehensive income Profit for the year Other comprehensive income/(loss) Currency translation differences	全面收入 本年度溢利 其他全面收入/(虧損) 匯兇差額	-	-	- (2,240)	-	22,501	22,501 (2,240)	(268) 167	22,233
Total comprehensive income/(loss)	全面收入/(虧損)總額	-	-	(2,240)	-	22,501	20,261	(101)	20,160
Total transactions with owners Dividends (Note 25)	與擁有人之總交易額 股息(附註25)	-	-	-	-	(14,344)	(14,344)	(60)	(14,404)
Balance at 31 December 2016	於二零一六年十二月三十一日之 結餘	15,228	47,358	11,668	79,994	127,287	281,535	(2,329)	279,206

The notes on pages 94 to 173 are an integral part of these consolidated financial statements.

載於第94至173頁的附註乃構成綜合財務報表的 一部份。

# **Consolidated Statement of Cash Flows** 綜合現金流量表

# Year ended 31 December

			一日止年度	
			2016	2015
			二零一六年	二零一五年
		Note	US\$'000	US\$'000
		附註	千美元	千美元
Cash flows from operating activities	經營業務之現金流量			
Cash generated from operations	業務產生之現金	30	73,829	58,174
Interest paid	已付利息		(900)	(1,269)
Income taxes paid	已付所得税		(6,701)	(4,669)
Net cash generated from operating	經營業務產生之			
activities	現金淨額 		66,228	52,236
Cash flows from investing activities	投資活動之現金流量			
Purchases of property, plant and	購買物業、廠房及設備	i		
equipment	713 2 C 73 2 C 763 7 C 8 C 111.		(11,798)	(13,012)
Proceeds from disposal of property,	出售物業、廠房及		(1.7750)	(13,012)
plant and equipment	設備之所得款項	30	62	23
Proceeds from disposal of assets	出售持作出售之	30	02	23
held for sale	資產之所得款項		_	2,386
Purchases of intangible assets	購買無形資產	8	(132)	(151)
Increase in short-term bank deposits	短期銀行存款增加	O	(13,957)	(15,867)
Decrease in restricted cash	受限制現金減少		(13,937)	4,249
	会		_	4,249
Increase in short-term loan to	短期貸款增加			(120)
an associate	应		_	(120)
Decrease in amount due from				422
an associate	款項減少		-	123
Interest received	已收利息 		686	799
Net cash used in investing activities	投資活動所用之			
Ç.	現金淨額		(25,139)	(21,570)
Coch flows from financing activities	融資活動之現金流量			
<b>Cash flows from financing activities</b> Dividends paid	已付股息 已付股息	25	(14,344)	(2,670)
Proceeds from bank borrowings	銀行借貸所得款項	23	16,735	73,236
9	翼门间真所特赦境 償還銀行借貸			
Repayment of bank borrowings	慢爆虾1]泪貝 ————————————————————————————————————		(31,651)	(93,063)
Net cash used in financing activities	融資活動所用之			
	現金淨額		(29,260)	(22,497)
Net increase in cash and	現金及現金等價物			
cash equivalents	增加淨額		11,829	8,169
Cash and cash equivalents	於年初之現金及			
at beginning of year	現金等價物	14	44,190	37,491
Exchange losses on cash and	現金及現金等價物之			
cash equivalents	匯兑虧損		(809)	(1,470)
Cash and cash equivalents	於年末之現金及			

The notes on pages 94 to 173 are an integral part of these 載於第94至173頁的附註乃構成綜合財務報表的 consolidated financial statements.

一部份。

#### **GENERAL INFORMATION**

Vedan International (Holdings) Limited ("the Company") and its subsidiaries (together the "Group") manufacture and sell fermentation-based food additives, biochemical products and cassava starch-based industrial products including modified starch, glucose syrup, Monosodium Glutamate ("MSG"), soda and acid. The products are sold to food distributors, international trading companies, and manufacturers of food, paper, textiles, and chemical products in Vietnam, other ASEAN member countries, the People's Republic of China (the "PRC"), Japan, Taiwan, and several European countries.

The Company is a limited liability company incorporated in the Cayman Islands. The address of its registered office is P.O. Box 10008, Willow House, Cricket Square, Grand Cayman KY1-1001, Cayman Islands.

The Company is listed on The Stock Exchange of Hong Kong

These financial statements are presented in United States dollars ("US\$"), unless otherwise stated.

#### 2 **BASIS OF PREPARATION AND SUMMARY OF SIGNIFICANT ACCOUNTING POLICIES**

The principal accounting policies applied in the preparation of these consolidated financial statements are set out below. These policies have been consistently applied to all the years presented, unless otherwise stated.

# 2.1 Basis of preparation

The consolidated financial statements of the Group have been prepared in accordance with all applicable Hong Kong Financial Reporting Standards ("HKFRS"). The consolidated financial statements have been prepared under the historical cost convention.

The preparation of financial statements in conformity with HKFRS requires the use of certain critical accounting estimates. It also requires management to exercise its judgement in the process of applying the Group's accounting policies. The areas involving a higher degree of judgement or complexity, or areas where assumptions and estimates are significant to the consolidated financial statements, are disclosed in Note 4.

# 一般資料

味丹國際(控股)有限公司(「本公司」)及 其附屬公司(統稱「本集團」)生產及銷售 各種發酵食品添加劑、生化產品及木薯澱 粉工業產品,包括變性澱粉、葡萄糖漿、味 精(「味精」)、蘇打及鹽酸。產品乃銷售往 越南、其他東盟成員國家、中華人民共和 國(「中國」)、日本、台灣及多個歐洲國家 的食品分銷商、國際貿易公司,以及食品、 紙品、紡織及化工產品生產商。

本公司為於開曼群島註冊成立之有限公 司, 註冊辦事處地址為: P.O. Box 10008, Willow House, Cricket Square, Grand Cayman KY1-1001, Cayman Islands o

本公司於香港聯合交易所有限公司上市。

除另有列明外,此等財務報表以美元(「美 元」)列值。

#### 編製基準及主要會計政策概要 2

編製此等綜合財務報表採用之主要會計政 策載列如下。除另有列明外,此等政策已 貫徹應用於所有呈報年度。

# 2.1 編製基準

本集團的綜合財務報表乃根據所有 適用香港財務報告準則(「香港財務 報告準則」)而編製。綜合財務報表 乃根據歷史成本慣例而編製。

編製符合香港財務報告準則的財務 報表需要運用若干重要的會計估計, 而管理層在應用本集團之會計政策 過程中亦需要作出判斷。涉及高度複 雜性或作出高度判斷之範疇或對綜 合財務報表屬重大之假設或估計,均 於附註4中予以披露。

# 2 BASIS OF PREPARATION AND SUMMARY OF SIGNIFICANT ACCOUNTING POLICIES (continued)

# 2.1 Basis of preparation (continued)

a) The following new standards, interpretations and amendments to standards are mandatory for the Company for the first time for the financial year beginning on or after 1 January 2016, but have not had any significant impact on the preparation of the consolidated financial statements.

HKFRS 10, HKFRS Investment Entities: Applying
12 and HKAS 28 the Consolidation
(Amendments) Exception

HKFRS 11 Accounting for Acquisitions
(Amendment) of Interests in Joint
Operations

HKFRS 14 Regulatory Deferral Accounts

HKAS 1 Disclosure Initiative

(Amendment)

HKAS 16 and HKAS Clarification of Acceptable 38 (Amendments) Methods of Depreciation

and Amortisation

HKAS 16 and HKAS Agriculture: Bearer Plants

41 (Amendments)

Project

HKAS 27 Equity Method in Separate
(Amendment) Financial Statements
Annual Improvements
Improvements 2012-2014 Cycle

# 2 編製基準及主要會計政策概要(績)

#### 2.1 編製基準(續)

(a) 本公司被強制於二零一六年一 月一日或之後開始之財政年度 首次應用下列新準則、詮釋及 準則之修訂,但並無對綜合財 務報表之編製產生任何重大影 響。

> 香港財務報告準則 投資實體: 第10號、香港財務 運用合併 報告準則第12號及 豁免

香港會計準則 第28號(修訂本)

香港財務報告準則 收購合營業務 第11號(修訂本) 權益之會計

處理

香港財務報告準則 監管遞延賬目

第14號

香港會計準則第1號 披露計劃

(修訂本)

香港會計準則第16號 釐清可接受之及香港會計準則 折舊及攤銷

第38號(修訂本) 方法 香港會計準則第16號 農業:生產性 及香港會計準則第 植物

41號(修訂本)

香港會計準則第27號 單獨財務報表 (修訂本) 之權益法

年度改進計劃 二零一二年至

二零一四年 週期之年度 改進

# **BASIS OF PREPARATION AND SUMMARY** OF SIGNIFICANT ACCOUNTING POLICIES (continued)

#### 2.1 Basis of preparation (continued)

(b) The following new standards, interpretation and amendments to standards have been issued, but are not effective for the financial year beginning on 1 January 2016 and have not been early adopted.

# 編製基準及主要會計政策概要(續)

#### 2.1 編製基準(續)

以下為已頒佈但並非於二零 一六年一月一日開始之財政年 度生效,且亦無提前採納之新 準則、詮釋及準則之修訂。

> Effective for annual periods beginning on or after 於下列日期或之後開始 之年度期間起生效

HKAS 7 (Amendments) Statement of cash flows 1 January 2017 香港會計準則第7號(修訂本) 現金流量表 二零一七年一月一日 HKAS 12 (Amendments) Income taxes 1 January 2017 香港會計準則第12號(修訂本)所得税 二零一七年一月一日 HKFRS 2 Classification and Measurement of 1 January 2018 Share-based Payment Transactions (amendments) 香港財務報告準則第2號 以股份為基礎付款的交易之分類及計量 二零一八年一月一日 (修訂本) HKFRS 9 Financial Instruments 1 January 2018 香港財務報告準則第9號 具工幅金 二零一八年一月一日 HKFRS 15 Revenue from Contracts with Customers 1 January 2018 香港財務報告準則第15號 來自客戶合約之收益 二零一八年一月一日 HKFRS 15 (Amendments) Clarifications to HKFRS 15 (amendments) 1 January 2018 香港財務報告準則第15號的澄清 二零一八年一月一日 香港財務報告準則第15號 (修訂本) (修訂本) HKFRS 16 1 January 2019 Leases 香港財務報告準則第16號 二零一九年一月一日 和賃 HKFRS 10 and HKAS 28 Sale or Contribution of Assets between To be determined (Amendments) an Investor and its Associate or Joint Venture 香港財務報告準則第10號及 投資者與其聯營公司或合營企業之間的 待釐定 香港會計準則第28號 資產出售或注資 (修訂本)

The Group has already commenced an assessment of the impact of adopting the above new standards, interpretations and amendments to standards. The Group is not yet in a position to state whether substantial changes to the Group's accounting policies and consolidated financial statements presentation will result.

本集團已開始評估採納上述新 準則、詮釋及準則之修訂之影 響。本集團尚未能釐定其會否 令本集團之會計政策及綜合財 務報表之呈列方式出現重大變 動。

# 2 BASIS OF PREPARATION AND SUMMARY OF SIGNIFICANT ACCOUNTING POLICIES (continued)

#### 2.2 Subsidiaries

#### 2.2.1 Consolidation

A subsidiary is an entity (including a structured entity) over which the Group has control. The Group controls an entity when the Group is exposed to, or has rights to, variable returns from its involvement with the entity and has the ability to affect those returns through its power over the entity. Subsidiaries are consolidated from the date on which control is transferred to the Group. They are deconsolidated from the date that control ceases.

#### (a) Business combinations

The Group applies the acquisition method to account for business combinations. The consideration transferred for the acquisition of a subsidiary is the fair values of the assets transferred, the liabilities incurred to the former owners of the acquiree and the equity interests issued by the Group. The consideration transferred includes the fair value of any asset or liability resulting from a contingent consideration arrangement. Identifiable assets acquired and liabilities and contingent liabilities assumed in a business combination are measured initially at their fair values at the acquisition date.

The Group recognises any non-controlling interest in the acquiree on an acquisition-by-acquisition basis. Non-controlling interests in the acquiree that are present ownership interests and entitle their holders to a proportionate share of the entity's net assets in the event of liquidation are measured at either fair value or the present ownership interests' proportionate share in the recognised amounts of the acquiree's identifiable net assets. All other components of non-controlling interests are measured at their acquisition date fair value, unless another measurement basis is required by HKFRS.

Acquisition-related costs are expensed as incurred.

# 2 編製基準及主要會計政策概要(績)

#### 2.2 附屬公司

# 2.2.1 綜合

附屬公司為本集團對其存有 控制權的實體(包括結構性 體)。倘本集團須承擔或及及 變與實體之可變回報風險及權 力,以及可運用其對該實體 權力以影響有關回報時,則司 實體存有控制權。附屬公司 其控制權轉讓予本集團當日起 綜合入賬,並於控制權終止當 日停止綜合入賬。

### (a) 業務合併

本集團按逐項收購基準 確認於被收購方之任何 非控股權益。於被收購 方之非控股權益如為現 時擁有權,且賦予持有 人權力可於清盤時獲按 比例分派資產淨值,乃 以公平值或現時擁有權 於被收購方可識別資產 淨值已確認金額按比例 分佔之部份計算。除非 香港財務報告準則規定 使用其他計量基準,否 則所有其他非控股權益 部分均以彼等於收購日 期之公平值計量。

收購相關成本在產生時 支銷。

# **BASIS OF PREPARATION AND SUMMARY** OF SIGNIFICANT ACCOUNTING POLICIES (continued)

#### 2.2 Subsidiaries (continued)

- 2.2.1 Consolidation (continued)
  - Business combinations (continued)

If the business combination is achieved in stages, the acquisition date carrying value of the acquirer's previously held equity interest in the acquiree is re-measured to fair value at the acquisition date; any gains or losses arising from such re-measurement are recognised in profit or loss.

Any contingent consideration to be transferred by the Group is recognised at fair value at the acquisition date. Subsequent changes to the fair value of the contingent consideration that is deemed to be an asset or liability is recognised in accordance with HKAS 39 either in profit or loss or as a change to other comprehensive income. Contingent consideration that is classified as equity is not remeasured, and its subsequent settlement is accounted for within equity.

The excess of the consideration transferred, the amount of any non-controlling interest in the acquiree and the acquisition-date fair value of any previous equity interest in the acquiree over the fair value of the identifiable net assets acquired is recorded as goodwill. If the total of consideration transferred, noncontrolling interest recognised and previously held interest measured is less than the fair value of the net assets of the subsidiary acquired, in the case of a bargain purchase, the difference is recognised directly in the income statement.

# 編製基準及主要會計政策概要(續)

#### 2.2 附屬公司(續)

2.2.1 綜合(續)

(a) 業務合併(續)

倘業務合併乃分階段進 行,則收購方過往所持 之被收購方權益於收購 日之賬面值,會重新計 量至其於收購日期之公 平值;任何由有關重新 計量產生之收益或虧損 於損益確認。

本集團所轉讓之任何或 然代價按其於收購當日 之公平值確認。被視為 一項資產或負債之或然 代價於其後出現之公平 值變動,將按照香港會 計準則第39號之規定, 於損益中確認或確認為 其他全面收益之變動。 分類為權益之或然代價 毋須重新計量,而其後 結算會於權益入賬。

轉讓代價、被收購方任 何非控股權益金額及過 往所持被收購方權益於 收購日期之公平值超出 所購入可識別淨資產公 平值之部分作為商譽入 賬。倘轉讓代價、已確認 之非控股權益及已計量 之過往所持權益之總和 低於議價收購中所收購 附屬公司資產淨值之公 平值,有關差額直接在 收益表中確認。

# 2 BASIS OF PREPARATION AND SUMMARY OF SIGNIFICANT ACCOUNTING POLICIES (continued)

#### 2.2 Subsidiaries (continued)

2.2.1 Consolidation (continued)

Business combinations (continued)
Intra-group transactions, balances and unrealised gains on transactions between group companies are eliminated. Unrealised losses are also eliminated unless the transaction provides evidence of an impairment of the transferred asset. When necessary, amounts reported by subsidiaries have been adjusted to conform with the group's accounting policies.

(b) Changes in ownership interests in subsidiaries without change of control Transactions with non-controlling interests that do not result in loss of control are accounted for as equity transactions – that is, as transactions with the owners in their capacity as owners. The difference between fair value of any consideration paid and the relevant share acquired of the carrying value of net assets of the subsidiary is recorded in equity. Gains or losses on disposals to non-controlling interests are also recorded in equity.

# (c) Disposal of subsidiaries

When the Group ceases to have control, any retained interest in the entity is re-measured to its fair value at the date when control is lost, with the change in carrying amount recognised in profit or loss. The fair value is the initial carrying amount for the purposes of subsequently accounting for the retained interest as an associate (Note 2.3), or financial asset (Note 2.10). In addition, any amounts previously recognised in other comprehensive income in respect of that entity are accounted for as if the Group had directly disposed of the related assets or liabilities. This may mean that amounts previously recognised in other comprehensive income are reclassified to profit or loss.

# 2 編製基準及主要會計政策概要(續)

#### 2.2 附屬公司(續)

2.2.1 綜合(續)

(a) 業務合併(續)

(b) 並無導致控制權變動之附屬公司擁有人權益變動一次 屬公司擁有人權益變動 與非控股標在 拉達 制度 以 數 不 交, 份 推 在 交 , 份 付 推 在 交 平 值 服 額 中 在 在 一 次 平 值 服 額 中 在 在 一 次 平 值 服 額 市 額 於 權 益 入 賬。

# (c) 出售附屬公司

倘本集團不再擁有控制 權,其於該實體之任何 保留權益將於失去控制 權當日按其公平值重新 計量,而賬面值變動則 於損益中確認。就其後 入賬列作聯營公司(附 註2.3)或財務資產(附 註2.10)之保留權益而 言,公平值指初始賬面 值。此外,先前於其他 全面收入內確認與該實 體有關之任何金額按猶 如本集團已直接出售有 關資產或負債之方式入 賬。這可能意味著先前 在其他全面收入內確認 之金額重新分類為溢利 或虧損。

# **BASIS OF PREPARATION AND SUMMARY** OF SIGNIFICANT ACCOUNTING POLICIES (continued)

#### 2.2 Subsidiaries (continued)

## 2.2.2 Separate financial statements of the Company

Investments in subsidiaries are accounted for at cost less impairment. Cost is adjusted to reflect changes in consideration arising from contingent consideration amendments. Cost also includes direct attributable costs of investment. The results of subsidiaries are accounted for by the Company on the basis of dividend and receivable.

Impairment testing of the investments in subsidiaries is required upon receiving dividends from these investments if the dividend exceeds the total comprehensive income of the subsidiary in the period the dividend is declared or if the carrying amount of the investment in the separate financial statements exceeds the carrying amount in the consolidated financial statements of the investee's net assets including goodwill.

#### 2.3 Associates

Associates are all entities over which the Group has significant influence but not control, generally accompanying a shareholding of between 20% and 50% of the voting rights. Investments in associates are accounted for using the equity method of accounting. Under the equity method, the investment is initially recognised at cost, and the carrying amount is increased or decreased to recognise the investor's share of the profit or loss of the investee after the date of acquisition. The Group's investment in associates includes goodwill identified on acquisition.

If the ownership interest in an associate is reduced but significant influence is retained, only a proportionate share of the amounts previously recognised in other comprehensive income is reclassified to profit or loss where appropriate.

# 編製基準及主要會計政策概要(續)

#### 2.2 附屬公司(續)

# 2.2.2 本公司之獨立財務報表

於附屬公司之投資按成本減減 值列賬。成本會作出調整,以 反映因或然代價修訂而產生之 代價變動。成本亦包括直接應 佔之投資成本。附屬公司之業 績由本公司按股息及應收款項 基準入賬。

倘股息超過附屬公司在宣派股 息期間之全面收入總額,或倘 獨立財務報表內投資之賬面值 超過被投資方之淨資產(包括 商譽)於綜合財務報表之賬面 值,則須於自於附屬公司之投 資收取股息時對有關投資進行 減值測試。

#### 2.3 聯營公司

聯營公司指所有本集團對其有重大 影響力但無控制權之實體,所持股權 通常有20%至50%之投票權。於聯 營公司之投資以權益會計法入賬。根 據權益法,投資初步按成本確認,並 透過增加或減少賬面值確認投資方 於收購日期後所分佔之被投資方損 益。本集團於聯營公司之投資包括於 收購時識別之商譽。

倘於聯營公司之所有權權益減少,而 亦具有重大影響力,則只將先前於其 他全面收入內確認之金額之應佔比 例部分重新分類至損益(如適用)。

# 2 BASIS OF PREPARATION AND SUMMARY OF SIGNIFICANT ACCOUNTING POLICIES (continued)

#### 2.3 Associates (continued)

The Group's share of post-acquisition profit or loss is recognised in the consolidated income statement, and its share of post-acquisition movements in other comprehensive income is recognised in other comprehensive income with a corresponding adjustment to the carrying amount of the investment. When the Group's share of losses in an associate equals or exceeds its interest in the associate, including any other unsecured receivables, the Group does not recognise further losses, unless it has incurred legal or constructive obligations or made payments on behalf of the associate.

The Group determines at each reporting date whether there is any objective evidence that the investment in the associate is impaired. If this is the case, the Group calculates the amount of impairment as the difference between the recoverable amount of the associate and its carrying value and recognises the amount adjacent to 'share of post-tax loss of an associate' in the consolidated income statement.

Profits and losses resulting from upstream and downstream transactions between the Group and its associate are recognised in the Group's financial statements only to the extent of unrelated investor's interests in the associates. Unrealised losses are eliminated unless the transaction provides evidence of an impairment of the asset transferred. The financial information of associate has been changed where necessary to ensure consistency with the policies adopted by the Group.

# 2.4 Segment reporting

Operating segments are reported in a manner consistent with the internal reporting provided to the chief operating decision-maker. The chief operating decision-maker, who is responsible for allocating resources and assessing performance of the operating segments, has been identified as the Executive Directors.

# 2 編製基準及主要會計政策概要(續)

#### 2.3 聯營公司(續)

本集團應佔收購後損益於綜合收益 表內確認,而其應佔收購後其他全面 收入之變動則於其他全面收入內確 認,並對投資賬面值作出相應調整。 如本集團應佔聯營公司之虧損等於 或超過其於該聯營公司之權益,包括 任何其他無抵押應收款項,本集團不 會確認進一步虧損,除非其已代聯營 公司承擔法律或推定責任或作出付 款。

本集團於各報告日期釐定於聯營公司之投資是否有任何客觀減值證據。 倘存在減值證據,本集團會按聯營公司可收回金額與其賬面值之差額計 算減值金額,並於綜合收益表「應佔 聯營公司除稅後虧損」確認有關金額。

本集團及其聯營公司間之上游及下游交易所產生之損益於本集團之財務報表內確認,惟僅以非關連投資者於聯營公司之權益為限。除非有關交易提供已轉讓資產出現減值之證據,否則未變現虧損予以對銷。聯營公司之財務資料已於必要時變更,以確保符合本集團所採納之政策。

### 2.4 分部報告

營運分部之呈報方式與提供予主要 營運決策者之內部呈報一致。負責分 配資源及評估營運分部業績之主要 營運決策者已獲一併指定為執行董 事。

# **BASIS OF PREPARATION AND SUMMARY** OF SIGNIFICANT ACCOUNTING POLICIES (continued)

#### 2.5 Foreign currency translation

(a) Functional and presentation currency Items included in the financial statements of each of the Group's entities are measured using the currency of the primary economic environment in which the entity operates ("the functional currency"). The consolidated financial statements are presented in US\$, which is the Company's functional and the Group's presentation currency.

# Transactions and balances

Foreign currency transactions are translated into the functional currency using the exchange rates prevailing at the dates of the transactions or valuation where items are re-measured. Foreign exchange gains and losses resulting from the settlement of such transactions and from the translation at year-end exchange rates of monetary assets and liabilities denominated in foreign currencies are recognised in the income statement, except when deferred in equity as qualifying cash flow hedges and qualifying net investment hedges.

All foreign exchange gains and losses including those relate to borrowings and cash and cash equivalents are presented in the consolidated income statement within 'other losses - net'.

Translation differences on non-monetary financial assets and liabilities are recognised in profit or loss as part of the fair value gain or loss.

# 編製基準及主要會計政策概要(續)

## 2.5 外幣換算

# (a) 功能及呈報貨幣

本集團各實體之財務報表所 包括之項目,乃按該實體經營 所在之主要經濟環境之貨幣 (「功能貨幣」)計量。綜合財務 報表以本公司之功能貨幣及本 集團之呈報貨幣美元呈列。

### (b) 交易及結餘

外幣交易均按交易或重新計量 項目之估值當日之現行匯率換 算為功能貨幣。因上述交易結 算及按年終匯率兑換以外幣計 值之貨幣資產及負債而產生之 匯兑收益或虧損,均於收益表 內確認,惟於權益內遞延作為 合資格現金流量的對沖及合資 格淨投資的對沖除外。

所有與借貸和現金及現金等價 物有關的匯兑盈虧在綜合收益 表內的「其他虧損一淨額」中 呈列。

非貨幣財務資產及負債項目之 匯兑差異,均於損益內確認為 公平值收益或虧損的一部分。

# 2 BASIS OF PREPARATION AND SUMMARY OF SIGNIFICANT ACCOUNTING POLICIES (continued)

## 2.5 Foreign currency translation (continued)

# (c) Group companies

The results and financial position of all the group entities (none of which has the currency of a hyperinflationary economy) that have a functional currency different from the presentation currency are translated into the presentation currency as follows:

- assets and liabilities for each balance sheet presented are translated at the closing rate at the date of that balance sheet;
- income and expenses for each income statement are translated at average exchange rates (unless this average is not a reasonable approximation of the cumulative effect of the rates prevailing on the transaction dates, in which case income and expenses are translated at the rate on the dates of the transactions); and
- all resulting exchange differences are recognised in other comprehensive income.

Goodwill and fair value adjustments arising on the acquisition of a foreign entity are treated as assets and liabilities of the foreign entity and translated at the closing rate. Exchange differences arising are recognised in other comprehensive income.

# 2.6 Property, plant and equipment

Property, plant and equipment, except for construction-in-progress, is stated at historical cost less accumulated depreciation and accumulated impairment losses. Historical cost includes expenditure that is directly attributable to the acquisition of the items.

# 2 編製基準及主要會計政策概要(績)

#### 2.5 外幣換算(續)

# (c) 集團公司

本集團所有實體(其中並無任何公司持有通脹嚴重之經濟體系之貨幣)如持有與呈報貨幣不一致之功能貨幣,其業績和財務狀況均按以下方法兑換為呈報貨幣:

- 每項資產負債表之資產 及負債均按照該資產負 債表結算日之匯率折 算;
- 所有匯兑差異均在其他 全面收入中確認。

因收購海外公司而產生之商譽及公 平值調整,均視作為該海外公司之資 產及負債處理,並以結算日之匯率折 算。所產生之匯兑差異在其他全面收 入中確認。

# 2.6 物業、廠房及設備

物業、廠房及設備(在建工程除外) 均按歷史成本減累計折舊及累計減 值虧損列賬。歷史成本包括直接用於 收購項目的開支。

# 2 BASIS OF PREPARATION AND SUMMARY OF SIGNIFICANT ACCOUNTING POLICIES (continued)

#### 2.6 Property, plant and equipment (continued)

Subsequent costs are included in the asset's carrying amount or recognised as a separate asset, as appropriate, only when it is probable that future economic benefits associated with the item will flow to the Group and the cost of the item can be measured reliably. The carrying amount of the replaced part is derecognised. All other repairs and maintenance are charged in the consolidated income statement during the financial period in which they are incurred.

Depreciation of property, plant and equipment is calculated using the straight-line method to allocate their costs to their residual values over their estimated useful lives, as follows:

Properties
 Plant and machinery
 Motor vehicles
 Office equipment
 15-50 years
 10-20 years
 5-8 years
 5-8 years

The assets' residual values and useful lives are reviewed, and adjusted if appropriate, at the end of each reporting period.

An asset's carrying amount is written down immediately to its recoverable amount if the asset's carrying amount is greater than its estimated recoverable amount (Note 2.8).

Gains and losses on disposals are determined by comparing the proceeds with the carrying amount and are recognised within 'other losses – net', in the consolidated income statement.

Construction-in-progress, comprising capital expenditure on buildings and plant where the construction work has not been completed, is carried at cost less accumulated impairment losses. No depreciation is provided for construction-in-progress.

# 2 編製基準及主要會計政策概要(績)

#### 2.6 物業、廠房及設備(續)

只有在項目有關之未來經濟利益可能會流入本集團,且能可靠地計量項目之成本時,方會將其後之成本包括入資產之賬面值或確認為一項獨立資產(如適用)。如屬替換資產,則替換部分的賬面值取消確認。所有其他維修及保養費用,均於產生之財政期間內,於綜合收益表內支銷。

物業、廠房及設備的折舊乃利用直線 法在其估計可使用年期將其成本攤 銷至其餘值如下:

-物業15-50年-廠房及機器10-20年-汽車5-8年-辦公室設備5-8年

資產之餘值及可使用年期均於各報告期末予以審閱及調整(如適用)。

倘資產賬面值較估計的可收回款額 為大,則資產的賬面值將立刻被撇減 至其可收回款額(附註2.8)。

出售之盈虧均透過將所得款項與賬 面值作比較而釐定,並列入綜合收益 表內確認為「其他虧損-淨額」。

在建工程包括未完成樓宇及廠房的 資本支出,以成本減累計減值虧損入 賬。在建工程不作折舊。

# 2 BASIS OF PREPARATION AND SUMMARY OF SIGNIFICANT ACCOUNTING POLICIES (continued)

# 2.7 Intangible assets

#### (a) Goodwill

Goodwill arises on the acquisition of subsidiaries represents the excess of the consideration transferred, the amount of any non-controlling interest in the acquiree and the acquisition-date fair value of any previous equity interest in the acquiree over the fair value of the identified net assets acquired.

For the purpose of impairment testing, goodwill acquired in a business combination is allocated to each of the cash-generating units ("CGUs"), or groups of CGUs, expected to benefit from the synergies of the combination. Each unit or group of units to which the goodwill is allocated represents the lowest level within the entity at which the goodwill is monitored for internal management purposes. Goodwill is monitored at the operating segment level.

Goodwill impairment reviews are undertaken annually or more frequently if events or changes in circumstances indicate a potential impairment. The carrying value of goodwill is compared to the recoverable amount, which is the higher of value in use and the fair value less costs to sell. Any impairment is recognised immediately as an expense and is not subsequently reversed.

# (b) Trademarks, brand name and licence

Separately acquired trademarks, the brand name and the licence, which have finite useful lives, are carried at cost less accumulated amortisation and impairment losses. Amortisation is calculated using the straight-line method to allocate the cost of trademarks, brand name and licence over their estimated useful lives of 6 to 10 years.

# (c) Computer software

Acquired computer software licenses are capitalised on the basis of the costs incurred to acquire and bring to use the specific software. These costs are amortised over their estimated useful lives of 5 years.

# 2 編製基準及主要會計政策概要(續)

# 2.7 無形資產

# (a) 商譽

商譽於收購附屬公司時產生, 並指所轉讓代價、於被收購方 之任何非控股權益以及先前於 被收購方之股本權益於收購日 期之公平值超出所收購的已識 別資產淨值公平值之數額。

為進行減值測試,於業務合併 中收購之商譽乃分配至預期取 惠於合併協同效益之各賺取現 金單位(「賺取現金單位」」) 一組賺取現金單位。各獲分配 商譽之單位或一組單位為實體 就內部管理監察商譽之最低層 面。商譽於經營分部層面進行 監察。

商譽每年進行減值檢討,亦會 於有事件出現或情況改變頻 可能出現減值時,作出更與 檢討。商譽賬面值與可收 類相若,即為使用價值與公 值減銷售成本之較高者。任何 減值即時確認為開支,且其後 不會撥回。

# (b) 商標、品牌名稱及牌照

獨立收購之商標、品牌名稱及牌照具有限定可使用年期,並按成本減累計攤銷及減值虧損入賬。攤銷乃利用直線法計算,以將商標、品牌名稱及牌照成本於彼等六年至十年估計可使用年期內進行分配。

#### (c) 電腦軟件

購入的電腦軟件牌照根據購買及使用該特定軟件所引起的成本資本化。有關成本按其估計可用年期五年攤銷。

# **BASIS OF PREPARATION AND SUMMARY** OF SIGNIFICANT ACCOUNTING POLICIES (continued)

#### 2.8 Impairment of non-financial assets

Assets that have an indefinite useful life – for example, goodwill - are not subject to amortisation and are tested annually for impairment. Assets that are subject to amortisation are reviewed for impairment whenever events or changes in circumstances indicate that the carrying amount may not be recoverable. An impairment loss is recognised for the amount by which the asset's carrying amount exceeds its recoverable amount. The recoverable amount is the higher of an asset's fair value less costs to sell and its value in use. For the purposes of assessing impairment, assets are grouped at the lowest levels for which there are separately identifiable cash flows (cash-generating units). Non-financial assets other than goodwill that suffered an impairment are reviewed for possible reversal of the impairment at each reporting date.

#### 2.9 Non-current assets held for sale

Non-current assets are classified as assets held for sale when their carrying amount is to be recovered principally through a sale transaction rather than through continuing use and a sale is considered highly probable. They are stated at the lower of carrying amount and fair value less costs to sell.

# 2.10 Financial assets

## 2.10.1 Classification

The Group classifies its financial assets as loans and receivables, based on the purpose for which the financial assets were acquired. Management determines the classification of its financial assets at initial recognition.

Loans and receivables are non-derivative financial assets with fixed or determinable payments that are not quoted in an active market. They are included in current assets, except for amounts that are settled or expected to be settled more than 12 months after the end of the reporting period. These are classified as non-current assets. The Group's loans and receivables comprise trade and other receivables (Note 2.12), cash and cash equivalents (Note 2.13), amount due from the non-controlling interest of a subsidiary, long-term loan and receivables, short-term bank deposits and shortterm loan to an associate in the balance sheet.

# 編製基準及主要會計政策概要(續)

#### 2.8 非財務資產之減值

並無限定可使用年期之資產(如商 譽) 毋須攤銷, 但須每年測試減值。 每當有事件或變動顯示賬面值可能 不能收回時,本公司將會對須攤銷之 資產作出減值評估。減值虧損乃按資 產賬面值超出其可收回款額之金額 確認。可收回款額指資產之公平值減 出售成本或使用價值(以較高者為 準)。就評估有否減值而言,資產將 會按獨立可識別現金流量 (賺取現金 單位)之最低水平分類。出現減值之 非財務資產(不包括商譽),於各呈 報日期均就可能撥回減值而予以評 估。

#### 2.9 持有待售之非流動資產

非流動資產乃在其賬面值將主要通 過出售交易而非通過持續使用予以 收回,且認為極有可能出售時,分類 為持作出售資產,並按賬面值與公平 值減銷售成本兩者之較低者列賬。

# 2.10 財務資產

2.10.1 分類

本集團根據購入有關財務資產 之目的將其財務資產分類為貸 款及應收款項。管理層於初步 確認時決定其財務資產之類 別。

貸款及應收款項為附帶固定或 可釐定付款,在活躍市場並無 報價之非衍生性質財務資產。 彼等均列入流動資產,惟將於 或預期將於報告期結束起計 十二個月後清償之款項除外。 彼等均歸類為非流動資產。本 集團之貸款及應收款項包括資 產負債表內之貿易及其他應收 款項(附註2.12)、現金及現金 等價物(附註2.13)、應收附屬 公司非控股權益之款項、長期 貸款及應收款項、短期銀行存 款及給予有關連人士之短期貸 款。

## 2 BASIS OF PREPARATION AND SUMMARY OF SIGNIFICANT ACCOUNTING POLICIES (continued)

#### 2.10 Financial assets (continued)

2.10.2 Recognition and measurement

Regular way purchases and sales of financial assets are recognised on the trade-date - the date on which the group commits to purchase or sell the asset. Investments are initially recognised at fair value plus transaction costs for all financial assets not carried at fair value through profit or loss. Financial assets carried at fair value through profit or loss are initially recognised at fair value, and transaction costs are expensed in the income statement. Financial assets are derecognised when the rights to receive cash flows from the investments have expired or have been transferred and the group has transferred substantially all risks and rewards of ownership. Available-for-sale financial assets and financial assets at fair value through profit or loss are subsequently carried at fair value. Loans and receivables are subsequently carried at amortised cost using the effective interest method.

Gains or losses arising from changes in the fair value of the 'financial assets at fair value through profit or loss' category are presented in the income statement within 'Other losses – net' in the period in which they arise. Dividend income from financial assets at fair value through profit or loss is recognised in the income statement as part of other income when the group's right to receive payments is established.

Changes in the fair value of monetary and nonmonetary securities classified as available for sale are recognised in other comprehensive income.

#### 2 編製基準及主要會計政策概要(績)

#### 2.10 財務資產(續)

2.10.2 確認及計量

財務資產常規買賣於交易日確 認,即本集團承諾購買或出售 該資產日期。就並無按公平值 計入損益之所有財務資產而 言,投資初步按公平值加上交 易成本確認。按公平值計入損 益之財務資產初步按公平值確 認,而交易成本則於收益表中 列作開支。財務資產於收取投 資現金流量的權利屆滿或已轉 讓及本集團已轉讓擁有權的大 部分風險及回報時終止確認。 可供出售財務資產及按公平值 計入損益之財務資產其後按公 平值列賬。貸款及應收款項隨 後利用實際利息法按攤銷成本 列賬。

「按公平值計入損益之財務資產」分類之公平值變動產生之 損益於產生期間於收益表內的 「其他虧損一淨額」中呈列。按 公平值計入損益之財務資產所 產生之股息於本集團收入款項 之權利確立時於收益表中作為 部分其他收入確認。

分類為可供出售貨幣及非貨幣 證券之公平值之變動於其他全 面收入中確認。

## **BASIS OF PREPARATION AND SUMMARY** OF SIGNIFICANT ACCOUNTING POLICIES (continued)

#### 2.10 Financial assets (continued)

## 2.10.3 Offsetting financial instruments

Financial assets and liabilities are offset and the net amount reported in the balance sheet when there is a legally enforceable right to offset the recognised amounts and there is an intention to settle on a net basis or realise the asset and settle the liability simultaneously. The legally enforceable right must not be contingent on future events and must be enforceable in the normal course of business and in the event of default, insolvency or bankruptcy of the company or the counterparty.

#### 2.10.4 Impairment

The Group assesses at the end of each reporting period whether there is objective evidence that a financial asset or a group of financial assets is impaired. A financial asset or a group of financial assets is impaired and impairment losses are incurred only if there is objective evidence of impairment as a result of one or more events that occurred after the initial recognition of the asset (a 'loss event') and that loss event (or events) has an impact on the estimated future cash flows of the financial asset or group of financial assets that can be reliably estimated.

Evidence of impairment may include indications that a debtor or a group of debtors is experiencing significant financial difficulty, default or delinquency in interest or principal payments, the probability that they will enter bankruptcy or other financial reorganisation, and where observable data indicate that there is a measurable decrease in the estimated future cash flows, such as changes in arrears or economic conditions that correlate with defaults.

#### 編製基準及主要會計政策概要(續)

#### 2.10 財務資產(續)

#### 2.10.3 抵銷金融工具

財務資產及負債在有合法行使 之權益抵銷已確認金額及於擬 按淨值基準結算或同時變現 資產及結算負債時予以抵銷; 有關淨額則於資產負債表內列 賬。可依法強制執行之權利必 須不可取決於未來事件,且必 須可於本公司或對手方的日常 業務過程中,以及於彼等出現 違約事件、無力償債或破產之 情況下強制執行。

#### 2.10.4 減值

本集團於每個報告期結算日評 估是否有客觀證據證明某項財 務資產或某組財務資產已減 值。只有存在客觀證據證明減 值乃由於首次確認資產後發生 之一宗或多宗事件導致(「虧 損事件1),而該宗(或該等) 虧損事件對該項或該組財務資 產之估計未來現金流量構成之 影響可以合理估計,有關財務 資產或該組財務資產方會作出 減值及產生減值虧損。

減值證據可包括債務人或一組 債務人正出現重大財務困難, 無法或拖欠支付利息或本金、 彼等可能會破產或進行其他財 務重組,而可觀察數據顯示估 計未來現金流量有可計量之減 少(例如違責有關之應計費用 或經濟狀況)。

# 2 BASIS OF PREPARATION AND SUMMARY OF SIGNIFICANT ACCOUNTING POLICIES (continued)

#### 2.10 Financial assets (continued)

2.10.4 Impairment (continued)

For loans and receivables, the amount of the loss is measured as the difference between the asset's carrying amount and the present value of estimated future cash flows (excluding future credit losses that have not been incurred) discounted at the financial asset's original effective interest rate. The carrying amount of the asset is reduced and the amount of the loss is recognised in the consolidated income statement. If a loan has a variable interest rate, the discount rate for measuring any impairment loss is the current effective interest rate determined under the contract. As a practical expedient, the Group may measure impairment on the basis of an instrument's fair value using an observable market price.

If, in a subsequent period, the amount of the impairment loss decreases and the decrease can be related objectively to an event occurring after the impairment was recognised (such as an improvement in the debtor's credit rating), the reversal of the previously recognised impairment loss is recognised in the consolidated income statement.

#### 2.11 Inventories

Inventories are stated at the lower of cost and net realisable value. Cost is determined using the weighted average method. The cost of finished goods and work-in-progress comprises raw materials, direct labour, other direct costs and related production overheads (based on normal operating capacity). It excludes borrowing costs. Net realisable value is the estimated selling price in the ordinary course of business, less applicable variable selling expenses.

Consumables are included within inventories and stated at cost, using the weighted average method.

#### 2 編製基準及主要會計政策概要(續)

#### 2.10 財務資產(續)

2.10.4 減值(續)

如在其後期間減值虧損金額有 所減少,而減少可客觀地聯繫 至確認減值後發生之事件(例 如債務人之信用評級有所改 善),則之前已確認之減值虧 損可於綜合收益表內撥回。

## 2.11 存貨

存貨以成本或可變現淨值兩者的較低者入賬。成本按加權平均法計算。 製成品和在製品成本包括原材料、直接人工、其他直接成本和相關生產費用(以正常產能下計算),但不包括借貸成本。可變現淨值按估計的正常銷售價格減適用的非固定銷售費用計算。

消耗品計入存貨中,並按加權平均法 計算以成本列賬。

## **BASIS OF PREPARATION AND SUMMARY** OF SIGNIFICANT ACCOUNTING POLICIES (continued)

#### 2.12 Trade and other receivables

Trade and other receivables are recognised initially at fair value and subsequently measured at amortised cost using the effective interest method, less provision for impairment. If collection of trade and other receivables is expected in one year or less, they are classified as current assets. A provision for impairment of trade and other receivables is established when there is objective evidence that the Group will not be able to collect all amounts due according to the original terms of the receivables.

The amount of the provision is the difference between the asset's carrying amount and the present value of estimated future cash flows, discounted at the original effective interest rate. The carrying amount of the assets is reduced through the use of an allowance account, and the amount of the loss is recognised in the consolidated income statement within administrative expenses. When a trade receivable is uncollectible, it is written off against the allowance account for trade receivables. Subsequent recoveries of amounts previously written off are credited against administrative expenses in the consolidated income statement.

#### 2.13 Cash and cash equivalents

In the consolidated statement of cash flows, cash and cash equivalents includes cash on hand, deposits held at call with banks and other short-term highly liquid investments with original maturities of three months or less.

#### 2.14 Share capital

Ordinary shares are classified as equity.

Incremental costs directly attributable to the issue of new shares or options are shown in equity as a deduction, net of tax, from the proceeds.

## 2.15 Trade and other payables

Trade and other payables are recognised initially at fair value and subsequently measured at amortised cost using the effective interest method. Trade and other payables are classified as current liabilities if payment is due within one year or less.

#### 編製基準及主要會計政策概要(續)

#### 2.12 貿易及其他應收款項

貿易及其他應收款項初步按公平值 確認,其後以實際利息法按攤銷成本 扣除減值撥備計算。倘貿易及其他應 收款項預期可於一年或以內收回,則 分類為流動資產。貿易及其他應收款 項之減值撥備於出現客觀證據表明 本集團無法按應收款項之原有條款 收回所有金額時確定。

撥備之金額為資產賬面值與估計未 來現金流量之現值(按原實際利率折 現計算)間之差額。資產之賬面值透 過減值撥備賬扣除, 而虧損於綜合收 益表內確認為行政開支。當應收貿易 賬款無法收回時,該款項會於應收貿 易賬款減值撥備賬中對銷。其後收回 已對銷的款項會用作扣除綜合收益 表內的行政開支。

#### 2.13 現金及現金等價物

綜合現金流量表內的現金及現金等 價物包括手頭現金、銀行之通知存 款、原到期日為三個月或以內的其他 短期高度流動性投資。

#### 2.14 股本

普通股份分類為權益。

因發行新股份或購股權而產生的直 接相關新增成本,乃以所得款項的扣 減(扣除税項)於權益中列賬。

## 2.15 貿易及其他應付款項

貿易及其他應付賬款初步按公平值 確認,而其後則採用實際利率法按攤 銷成本計量。倘貿易及其他應付賬款 於一年或以內到期,則分類為流動負 債。

# 2 BASIS OF PREPARATION AND SUMMARY OF SIGNIFICANT ACCOUNTING POLICIES (continued)

#### 2.16 Borrowings

Borrowings are recognised initially at fair value, net of transaction costs incurred. Borrowings are subsequently carried at amortised cost; any difference between the proceeds (net of transaction costs) and the redemption value is recognised in the consolidated income statement over the period of the borrowings using the effective interest method.

Borrowings are classified as current liabilities unless the Group has an unconditional right to defer settlement of the liability for at least 12 months after the end of the reporting period.

#### 2.17 Borrowing costs

General and specific borrowings costs directly attributable to the acquisition, construction or production of qualifying assets, which are assets that necessarily take a substantial period of time to get ready for their intended use or sale, are added to the cost of those assets, until such time as the assets are substantially ready for their intended use or sale.

All other borrowing costs are recognized in profit or loss in the period in which they are incurred.

#### 2.18 Current and deferred income tax

The tax expense for the period comprises current and deferred tax. Tax is recognised in the income statement, except to the extent that it relates to items recognised in other comprehensive income or directly in equity. In this case the tax is also recognised in other comprehensive income or directly in equity, respectively.

#### (a) Current income tax

The current income tax charge is calculated on the basis of the tax laws enacted or substantively enacted at the balance sheet date in the countries where the Company's subsidiaries and associates operate and generate taxable income. Management periodically evaluates positions taken in tax returns with respect to situations in which applicable tax regulation is subject to interpretation. It establishes provisions where appropriate on the basis of amounts expected to be paid to the tax authorities.

#### 2 編製基準及主要會計政策概要(續)

#### 2.16 借貸

借貸初步按公平值扣除所產生之交易成本後確認。借貸其後按攤銷成本列賬;所得款項(扣除交易成本)與贖回價值間之任何差額則於借貸期內使用實際利息法於綜合收益表內確認。

除非本集團有無條件權利於報告期 結束後將負債之結算遞延至少十二 個月,否則借貸被分類為流動負債。

#### 2.17 借貸成本

收購、建造或生產合資格資產(需要頗長時間方可作擬定用途或出售的資產)直接產生的一般及特定借貸成本會計入該等資產的成本,直至資產大致上可作擬定用途或出售為止。

所有其他借貸成本均在其產生期間 確認為損益。

#### 2.18 當期及遞延所得税

期內稅項開支包括當期及遞延稅項。 稅項將於收益表內確認,惟與於其他 全面收入或直接於權益內確認之項 目有關者除外。在此情況下,稅項亦 須分別於其他全面收入或直接於權 益內確認。

## (a) 當期所得稅

當期所得稅開支乃根據本公司附屬公司及聯營公司經營及產生應課稅收入之國家於結算日已頒佈或實質頒佈之稅務法例計算。管理層就適用稅務法例註釋所規限之情況定期評估報稅表之狀況,並在適用情況下根據預期須向稅務機關支付之稅款設定撥備。

## **BASIS OF PREPARATION AND SUMMARY** OF SIGNIFICANT ACCOUNTING POLICIES (continued)

#### 2.18 Current and deferred income tax (continued)

- Deferred income tax
  - Inside basis differences

Deferred income tax is recognised, using the liability method, on temporary differences arising between the tax bases of assets and liabilities and their carrying amounts in the consolidated financial statements. However, deferred tax liabilities are not recognised if they arise from the initial recognition of goodwill, the deferred income tax is not accounted for if it arises from initial recognition of an asset or liability in a transaction other than a business combination that at the time of the transaction affects neither accounting nor taxable profit or loss. Deferred income tax is determined using tax rates (and laws) that have been enacted or substantively enacted by the balance sheet date and are expected to apply when the related deferred income tax asset is realised or the deferred income tax liability is settled.

Deferred income tax assets are recognised only to the extent that it is probable that future taxable profit will be available against which the temporary differences can be utilised.

#### Outside basis differences

Deferred income tax is provided on temporary differences arising on investments in subsidiaries and associates, except for deferred income tax liability where the timing of the reversal of the temporary difference is controlled by the Group and it is probable that the temporary difference will not reverse in the foreseeable future.

Deferred income tax assets are recognised on deductible temporary differences arising from investments in subsidiaries, associates and joint arrangements only to the extent that it is probable the temporary difference will reverse in the future and there is sufficient taxable profit available against which the temporary difference can be utilised.

#### 編製基準及主要會計政策概要(續)

#### 2.18 當期及遞延所得稅(續)

- (b) 遞延所得税
  - 基準差異以內 (i)

遞延所得税採用負債法 就資產及負債之税基與 其在綜合財務報表之賬 面值兩者之暫時差異確 認。然而,倘遞延税項 負債乃源自商譽初步確 認,則不會確認該遞延 税項負債,而倘遞延所 得税乃源自進行交易時 不影響會計或應課税盈 利或虧損之資產或負債 之初步確認(為業務合 併以外之交易),則不會 計入遞延所得税。遞延 所得税以於結算日前實 施或大體上已實施之税 率(及税法)釐定,並預 期於相關遞延所得税資 產變現或遞延所得稅負 **債清償時應用。** 

遞延所得税資產僅就有 可能將未來應課稅溢利 與可動用之暫時差異抵 銷而確認。

基準差異以外

遞延所得税乃就附屬公 司及聯營公司投資產生 之暫時差異而撥備,惟 倘本集團可以控制暫時 差異之撥回時間,並有 可能在可預見未來不會 撥回則除外。

僅當暫時差異很可能在 未來撥回,並且有足夠 應課税溢利可用作抵銷 暫時差異時,方會就投 資於附屬公司、聯營公 司及合營安排所產生之 可扣税暫時差異確認遞 延所得税資產。

## 2 BASIS OF PREPARATION AND SUMMARY OF SIGNIFICANT ACCOUNTING POLICIES (continued)

#### 2.18 Current and deferred income tax (continued)

#### (c) Offsetting

Deferred income tax assets and liabilities are offset when there is a legally enforceable right to offset current tax assets against current tax liabilities and when the deferred income tax assets and liabilities relate to income taxes levied by the same taxation authority on either the taxable entity or different taxable entities where there is an intention to settle the balances on a net basis.

#### 2.19 Employee benefits

## (a) Pension obligations

A defined contribution plan is a pension plan under which the Group pays fixed contributions into a separate entity. The Group has no legal or constructive obligations to pay further contributions if the fund does not hold sufficient assets to pay all employees the benefits relating to employee service in the current and prior periods. A defined benefit plan is a pension plan that is not a defined contribution plan.

Typically defined benefit plans define an amount of pension benefit that an employee will receive on retirement, usually dependent on one or more factors such as age, years of service and compensation.

The liability recognised in the balance sheet in respect of defined benefit pension plans is the present value of the defined benefit obligation at the end of the reporting period. The present value of the defined benefit obligation is determined by discounting the estimated future cash outflows using interest rates of high quality corporate bonds that are denominated in the currency in which the benefits will be paid, and that have terms to maturity approximating to the terms of the related pension obligation. In countries where there is no deep market in such bonds, the market rates on government bonds are used.

## 2 編製基準及主要會計政策概要(續)

#### 2.18 當期及遞延所得稅(續)

## (c) 抵銷

遞延所得稅資產及負債在有合 法行使之權利將即期稅項資產 與即期稅項負債互相抵銷,且 遞延所得稅資產及負債乃有關 由同一稅務機關向同一應課稅 實體或不同應課稅實體徵收之 所得稅,且擬按淨額基準處理 結餘,方可互相抵銷。

#### 2.19 僱員福利

#### (a) 退休金責任

界定供款計劃為本集團向獨立 實體支付定額供款之退休金計 劃。倘該基金所持資產不足以 向所有僱員支付當前及過往期 間與僱員服務相關之福利,本 集團並無作進一步供款之法定 或推定責任。界定福利計劃為 一項不屬於界定供款計劃之退 休金計劃。

一般而言,界定福利計劃會釐 定僱員退休時將收取之退休福 利金額,有關金額一般取決於 一個或多個因素,如年齡、服 務年資及酬金。

## 2 BASIS OF PREPARATION AND SUMMARY OF SIGNIFICANT ACCOUNTING POLICIES (continued)

#### 2.19 Employee benefits (continued)

#### (a) Pension obligations (continued)

The current service cost of a defined benefit plan, recognised in the income statement in employee benefit expense, except where included in the cost of an asset, reflects the increase in the defined benefit obligation results from employee service in the current year, benefit changes, curtailments and settlements.

Past-service costs are recognised immediately in profit or loss.

Actuarial gains and losses arising from experience adjustments and changes in actuarial assumptions are charged or credited to equity in other comprehensive income in the period in which they arise.

For defined contribution plans, the Group pays contributions to publicly or privately administered pension insurance plans on a mandatory, contractual or voluntary basis. The Group has no further payment obligations once the contributions have been paid. The contributions are recognised as employee benefit expense when they are due.

## (b) Termination benefits

Termination benefits are payable when employment is terminated by the Group before the normal retirement date, or whenever an employee accepts voluntary redundancy in exchange for these benefits. The Group recognises termination benefits when it is demonstrably committed to a termination and when the entity has a detailed formal plan to terminate the employment of current employees without possibility of withdrawal. In the case of an offer made to encourage voluntary redundancy, the termination benefits are measured based on the number of employees expected to accept the offer. Benefits falling due more than 12 months after the end of the reporting period are discounted to their present value.

## 2 編製基準及主要會計政策概要(績)

#### 2.19 僱員福利(續)

#### (a) 退休金責任(續)

於收益表內之僱員福利開支確認之界定福利計劃即期服務成本(計入資產成本者除外)反映本年度僱員服務所產生之界定福利責任增加、福利變動、削減及結算。

過往服務成本即時在損益確 認。

就過往經驗作出調整及精算假 設變動所產生之精算收益及虧 損而言,乃於產生之期間內在 其他全面收益之權益中扣除或 計入。

就界定供款計劃而言,本集團 向由公營或私人機構管理之退 休保險計劃作出強制、合約或 自願性供款。於支付供款後, 本集團再無其他付款責任。供 款於到期支付時確認為僱員福 利開支。

## (b) 終止服務權益

## 2 BASIS OF PREPARATION AND SUMMARY OF SIGNIFICANT ACCOUNTING POLICIES (continued)

## 2.19 Employee benefits (continued)

#### (c) Bonus plans

The Group recognises a liability and an expense for bonuses, based on a formula that takes into consideration the profit attributable to the Company's shareholders after certain adjustments. The Group recognises a provision where contractually obliged or where there is a past practice that has created a constructive obligation.

#### (d) Employee leave entitlements

Employee entitlements to annual leave are recognised when they accrue to employees. Employee entitlements to sick leave and maternity leave are not recognised until the time of leave.

#### 2.20 Provisions

Provisions for environmental restoration, restructuring costs, and legal claims are recognised when: the Group has a present legal or constructive obligation as a result of past events; it is probable that an outflow of resources will be required to settle the obligation; and the amount has been reliably estimated. Restructuring provisions comprise lease termination penalties and employee termination payments. Provisions are not recognised for future operating losses.

Where there are a number of similar obligations, the likelihood that an outflow will be required in settlement is determined by considering the class of obligations as a whole. A provision is recognised even if the likelihood of an outflow with respect to any one item included in the same class of obligations may be small.

Provisions are measured at the present value of the expenditures expected to be required to settle the obligation using a pre-tax rate that reflects current market assessments of the time value of money and the risks specific to the obligation. The increase in the provision due to passage of time is recognised as interest expense.

## 2 編製基準及主要會計政策概要(續)

#### 2.19 僱員福利(續)

#### (c) 花紅計劃

本集團根據一條公式(考慮本公司股東應佔溢利並經若干調整後),就花紅確認負債及開支。本集團於合約規定或過往慣例產生推定責任時確認撥備。

#### (d) 僱員應享假期

僱員有關年假之權利於僱員享 有時確認。僱員之病假及分娩 假於僱員休假時方會確認。

#### 2.20 撥備

環境恢復、重組成本以及法律索賠之 撥備於以下情況確認:本集團因過往 事件而現時須負有法定或推定責任: 履行該責任可能會導致資源流出;及 金額已獲可靠估計。重組撥備包括租 賃終止罰款及終止僱用付款。不會就 未來營運虧損確認撥備。

倘有多項類似責任,其需要在償付中 流出之可能性,根據責任之類別整體 考慮。即使在同一責任類別所包含之 任何一個項目相關流出之可能性極 低,仍須確認撥備。

撥備採用税前利率按照預期需償付有關責任之開支之現值計量·該利率 反映當時市場對貨幣時間值和有關責任特定風險之評估。隨時間過去而增加之撥備確認為利息開支。

## 2 BASIS OF PREPARATION AND SUMMARY OF SIGNIFICANT ACCOUNTING POLICIES (continued)

#### 2.21 Revenue and other income recognition

Revenue is measured at the fair value of the consideration received or receivable, and represents amounts receivable for goods supplied, stated net of discounts, returns and value added taxes. The Group recognises revenue when the amount of revenue can be reliably measured; when it is probable that future economic benefits will flow to the entity; and when specific criteria have been met for each of the Group's activities, as described below. The Group bases its estimates of return on historical results, taking into consideration the type of customer, the type of transaction and the specifics of each arrangement.

#### (a) Sales of goods

Sales of goods are recognised when a Group entity has delivered products to the customer, the customer has accepted the products and has full discretion over the channel and price to sell the products, and there is no unfulfilled obligation that could affect the customer's acceptance of the products.

#### (b) Interest income

Interest income is recognised on a time-proportion basis using the effective interest method. When a loan and receivable is impaired, the Group reduces the carrying amount to its recoverable amount, being the estimated future cash flow discounted at the original effective interest rate of the instrument, and continues unwinding the discount as interest income. Interest income on impaired loan and receivables is recognised using the original effective interest rate.

## (c) Dividend income

Dividend income is recognised when the right to receive payment is established.

## 2.22 Leases (as the lessee for operating leases)

Leases in which a significant portion of the risks and rewards of ownership are retained by the lessor are classified as operating leases. Payments made under operating leases (net of any incentives received from the lessor) are charged to the consolidated income statement on a straight-line basis over the period of the lease.

## 2 編製基準及主要會計政策概要(績)

#### 2.21 確認收益及其他收入

收益按已收或應收代價之公平值計量,並為提供貨品之應收賬款項,於扣除折扣、退貨及增值稅後列值。當收益金額能可靠地衡量、未來經濟利益可能流入有關實體,以及符合下文所述本集團各業務之特定條件時,本集團會確認收益。本集團根據其過往業績估計其回報,並會考慮客戶類別、交易類別及各項安排之具體情況。

#### (a) 銷售貨物

銷售貨物收入於本集團實體已付運產品予客戶,客戶已接受產品及完全具有對銷售產品的渠道和價格的酌情權,且沒有未履行責任可影響客戶接納產品時確認。

#### (b) 利息收入

#### (c) 股息收入

在確立收取股息款項時,股息收入予以確認。

#### 2.22 和賃(作為經營和約之承和人)

凡擁有權之絕大部分風險及回報由 出租人保留之租約,均分類為經營租 約。經營租約之付款(扣減出租人給 予之任何優惠後)乃於有關租約期內 以直線法計入綜合收益表內。

## 2 BASIS OF PREPARATION AND SUMMARY OF SIGNIFICANT ACCOUNTING POLICIES (continued)

#### 2.23 Dividend distribution

Dividend distribution to the Company's shareholders is recognised as a liability in the Group's and Company's financial statements in the period in which the dividends are approved by the Company's shareholders or directors, where appropriate.

Dividends proposed or declared after the reporting period but before the consolidated financial statements are authorised for issue, are disclosed as a non-adjusting event and are not recognised as a liability at the end of the reporting period.

#### 2.24 Financial guarantees

Financial guarantee contracts under which the Group accepts significant risk from a third party by agreeing to compensate that party on the occurrence of a specified uncertain future event are accounted for in a manner similar to insurance contracts. Provisions are recognised when it is probable that the Group has obligations under such guarantees and an outflow of economic resources will be required to settle the obligations.

#### **3 FINANCIAL RISK MANAGEMENT**

#### 3.1 Financial risk factors

The Group's activities expose it to a variety of financial risks: market risk (including foreign exchange risk and cash flow and fair value interest rate risks), credit risk and liquidity risk. The Group's overall risk management programme focuses on the unpredictability of financial markets and seeks to minimise potential adverse effects on the Group's financial performance.

Risk management is carried out by a central treasury department (group treasury) under policies approved by the board of directors. Group treasury identifies and evaluates financial risks in close co-operation with the Group's operating units. The board provides principles for overall risk management, as well as policies covering specific areas, such as foreign exchange risk, interest rate risk, credit risk and investment of excess liquidity.

#### 2 編製基準及主要會計政策概要(續)

#### 2.23 分派股息

分派予本公司股東之股息在本公司股東或董事(視何者適用)批准股息之期間內,於本集團及本公司之財務報表中確認為負債。

於報告期後但於綜合財務報表獲授權刊發前建議或宣派之股息將作為 非調整事件披露,且不會於報告期末確認為負債。

#### 2.24 財務擔保

本集團透過簽訂財務擔保合同對第 三方承擔重大風險,同意當特定不確 定未來事項發生時以類似保險合同 之方式補償該第三方。當本集團有可 能根據該等保證承擔責任,並就清償 有關責任而導致經濟資源流出時,則 須確認撥備。

## 3 財務風險管理

#### 3.1 財務風險因素

本集團之業務承受各種財務風險:市場風險(包括外匯風險、現金流量及公平值利率風險)、信貸風險及流動資金風險。本集團之整體風險管理計劃集中於財務市場之不可預測性及尋求將對本集團之財務報表之潛在不利影響降至最低。

風險管理由中央財政部(集團財務部)按董事會通過的政策進行。集團財務部)按董事會通過的政策進行。集團財務部與本集團營運單位緊密合作識別及評估財務風險。董事會制定整體風險管理的原則,以及涵蓋特定範圍的政策,例如外匯風險、利率風險、信貸風險及盈餘流動資金的投資。

## 綜合財務報表附註

## **FINANCIAL RISK MANAGEMENT (continued)**

#### Financial risk factors (continued)

- (a) Market risk
  - (i) Foreign exchange risk

The Group operates internationally and is exposed to foreign exchange risk arising from various currency exposures, primarily with respect to Vietnam Dong against US\$. Foreign exchange risk arises from future commercial transactions, recognised assets and liabilities and net investments in foreign operations, which the Group does not have a foreign currency hedging policy. However, management of the Group monitors foreign exchange exposure and will consider hedging significant foreign currency exposure should the need arise.

At 31 December 2016, if the Vietnam Dong had weakened/strengthened by 5% against the US\$ with all other variables held constant, post-tax profit for the year would have been US\$1,508,000 (2015: US\$1,552,000) lower/ higher (2015: lower/higher), mainly as a result of foreign exchange losses/gains on translation of Vietnam Dong-denominated trade and other receivables, cash and cash equivalents and trade and other payables.

#### Cash flow and fair value interest rate risks (jj)

As the Group has no significant interestbearing assets apart from bank balances, the Group's income and operating cash flows are substantially independent of changes in market interest rates.

#### 財務風險管理(續)

#### 3.1 財務風險因素(續)

- (a) 市場風險
  - (i) 外匯風險

本集團於全球經營業 務,因此承受因使用不 同貨幣而產生之外匯風 險,主要為越南盾對美 元之風險。外匯風險來 自境外業務之未來商業 交易、已確認資產及負 債和投資淨額,本集團 並無有關此方面的外幣 對沖政策。然而,本集團 管理層監控外匯風險, 並將於需要時考慮對沖 重大外幣風險。

於二零一六年十二月 三十一日,倘越南盾兑 美元貶值/升值5%而所 有其他變數維持不變, 本年度除税後溢利將減 少/增加(二零一五年: 減少/增加)1,508,000 美元(二零一五年: 1,552,000美元),主要 來自換算以越南盾計算 之應收貿易賬款及其他 應收款項、現金及現金 等價物及應付貿易賬款 及其他應付款項而產生 之外匯虧損/收益。

現金流量及公平值利率 (ii) 風險

> 由於本集團除銀行結餘 外,概無重大計息資產, 因此本集團之收入及營 運現金流量大致上獨 立不受市場利率變動影 響。

## 3 FINANCIAL RISK MANAGEMENT (continued)

### 3.1 Financial risk factors (continued)

- (a) Market risk (continued)
  - (ii) Cash flow and fair value interest rate risks (continued)

The Group's interest rate risk arises from borrowings. Borrowings issued at variable rates expose the Group to cash flow interestrate risk, and borrowings issued at fixed rates expose the Group to fair value interest rate risk, which the directors consider the exposures to be insignificant. The Group does not have an interest rate hedging policy. However, management of the Group monitors interest rate exposure and will consider hedging significant interest rate exposure should the need arise.

At 31 December 2016, if interest rates on borrowings had been 50 basis points higher/ lower with all other variables held constant, post-tax profit for the year would have been US\$43,000 (2015: US\$10,000) lower/higher (2015: lower/higher), mainly as a result of higher/lower interest expense on floating rate borrowings.

## (b) Credit risk

Credit risk arises from bank deposits and bank balances, trade receivables, amount due from the non-controlling interest of a subsidiary, short-term loan to an associate and other receivables.

## 3 財務風險管理(續)

#### 3.1 財務風險因素(續)

- (a) 市場風險(續)
  - (ii) 現金流量及公平值利率 風險(續)

於二零一六年十二月 三十一日,倘借50基 本上升/下降50基 而所有其他變動維持 不變,本年度除稅二 一五年:減少/增加( 43,000美元(二零,主利 年:10,000美元),之利 是由於浮息借貸。

#### (b) 信貸風險

信貸風險來自銀行存款及銀行 結餘、應收貿易賬款、應收附 屬公司非控股權益款項、給予 聯營公司短期貸款及其他應收 款項。

## 綜合財務報表附註

#### **FINANCIAL RISK MANAGEMENT (continued)**

#### 3.1 Financial risk factors (continued)

Credit risk (continued)

The Group has policies in place to ensure that sales of products are made to customers with appropriate credit histories. The Group has policies to assess the credit quality of the customer, taking into account its financial position, past experience and other factors. Individual risk limits are set based on internal or external ratings. The utilisation of credit limits is regularly monitored.

The carrying amount of cash and cash equivalents, trade receivables, amount due from the noncontrolling interest of a subsidiary, short-term loan to an associate and other receivables included in the consolidated balance sheet represents the Group's maximum exposure to credit risk in relation to these financial assets.

For bank deposits and bank balances, the Group only uses banks and financial institutions with good reputation. As at 31 December 2016 and 2015, all the bank balances as detailed in Note 14 are held in major financial institutions, which are either state owned or with high credit quality. Management believes that the credit risk for bank deposits and bank balances is minimal.

#### 財務風險管理(續)

#### 3.1 財務風險因素(續)

(b) 信貸風險(續)

本集團所定之政策是確保僅售 貨予具備合適信貸記錄的客 戶。本集團設有政策,誘過考 慮客戶之財務狀況過往經驗以 及其他因素,評估客戶信貸質 素。本集團會按內部或外界評 級而設定個別風險上限。本集 團會定期監察所動用之信貸上 限。

綜合資產負債表包括之現金及 現金等價物、應收貿易賬款、 應收附屬公司非控股權益款 項、給予聯營公司短期貸款以 及其他應收款項之賬面值即本 集團就該等財務資產承受的最 高信貸風險。

就銀行存款及銀行結餘而言, 本集團僅利用具良好信譽之銀 行及財務機構。於二零一六年 及二零一五年十二月三十一 日,載列於附註14之全部銀行 結餘乃於國有或擁有良好信貸 質素之主要財務機構持有。管 理層相信銀行存款及銀行結餘 之信貸風險並不重大。

## 3 FINANCIAL RISK MANAGEMENT (continued)

#### 3.1 Financial risk factors (continued)

#### (b) Credit risk (continued)

As at 31 December 2016 and 2015, the amount due from the non-controlling interest of a subsidiary is neither past due nor impaired. Given that all the balance is within credit period, management are of opinion that the receivable from the non-controlling interest of a subsidiary is of low credit risk.

No impairment has been provided for other receivables as at 31 December 2016 and 2015. Other receivables do not contain impaired assets. Management are of opinion that these balances are of low credit risk.

#### (c) Liquidity risk

Due to the capital intensive nature of the Group's business, the Group ensures that it maintains sufficient cash and credit lines to meet its liquidity requirements.

Management monitors rolling forecasts of the Group's liquidity reserve which comprises undrawn borrowing facilities and cash and cash equivalents on the basis of expected cash flows. The Group's policy is to regularly monitor current and expected liquidity requirements and its compliance with lending covenants, to ensure that it maintains sufficient reserves of cash and adequate committed lines of funding from major financial institutions to meet its liquidity requirements in the short and longer term.

## 3 財務風險管理(續)

#### 3.1 財務風險因素(續)

#### (b) 信貸風險(續)

於二零一六年及二零一五年 十二月三十一日,應收附屬公 司非控股權益款項並無逾期或 減值。由於全部結餘均在信貸 期內,管理層認為應收附屬公 司非控股權益款項之信貸風險 較低。

於二零一六年及二零一五年 十二月三十一日,其他應收款 項並無作出減值撥備。其他應 收款項並不包括減值資產。管 理層認為該等結餘之信貸風險 較低。

#### (c) 流動資金風險

由於本集團業務的資本集中性 質,本集團確保其維持充足現 金及信貸額以應付其流動資金 需求。

## 綜合財務報表附註

## **FINANCIAL RISK MANAGEMENT (continued)**

## 3.1 Financial risk factors (continued)

(c) Liquidity risk (continued)

The table below analyses the Group's financial liabilities into relevant maturity groupings based on the remaining period at the balance sheet date to the contractual maturity date. The amounts disclosed in the table are the contractual undiscounted cash flows.

## 財務風險管理(績)

## 3.1 財務風險因素(續)

(c) 流動資金風險(續)

下列表格按結算日至合約到期 日餘下期間將本集團之財務負 債分為相關到期組別進行分 析。於表格中披露之金額為合 約未折現現金流量。

Group 本集團

			Between	Between		
		Less than	1 and	2 and	Over	
		1 year	2 years	5 years	5 years	Total
		一年內	一年至兩年	兩年至五年	超過五年	合計
		US\$'000	US\$'000	US\$'000	US\$'000	US\$'000
		千美元	千美元	千美元	千美元	千美元
At 31 December 2016	於二零一六年					
	十二月三十一日					
Bank borrowings (Note)	銀行借貸(附註)	13,387	8,264	16,479	_	38,130
Trade payables	應付貿易賬款	18,296	_	_	_	18,296
Other payables and	其他應付款項及					
accruals	應計費用	5,469	-	_	_	5,469
Amounts due to related	應付有關連人士					
parties	款項	836	_	_	-	836
At 31 December 2015	於二零一五年					
7. ( 3 ) Becomber 2013	十二月三十一日					
Bank borrowings (Note)	銀行借貸(附註)	24,160	8,325	21,112	1,040	54,637
Trade payables	應付貿易賬款	10,686	_	-	-	10,686
Other payables and	其他應付款項及					
accruals	應計費用	5,505	_	_	_	5,505
Amounts due to related	應付有關連人士					
parties	款項	946	_	_	-	946

Note:

The balance includes interest payable on bank borrowings up to their respective maturities.

附註:

有關結餘包括截至各到期日就銀 行借貸應付之利息。

## **3 FINANCIAL RISK MANAGEMENT (continued)**

### 3.2 Capital management

The Group's objectives when managing capital are to safeguard the Group's ability to continue as a going concern in order to provide returns for shareholders and benefits for other stakeholders and to maintain an optimal capital structure to reduce the cost of capital.

In order to maintain or adjust the capital structure, the Group may adjust the amount of dividends paid to shareholders, return capital to shareholders, issue new shares or sell assets to reduce debt.

Consistent with others in the industry, the Group monitors capital on the basis of the gearing ratio. This ratio is calculated as total bank borrowings divided by owners' equity as shown in the consolidated balance sheet. Total borrowings include non-current borrowings and current borrowings.

During 2016, the Group's strategy, which was unchanged from 2015, was to maintain a reasonable gearing ratio. The gearing ratios at 31 December 2016 and 2015 were as follows:

#### 3 財務風險管理(續)

#### 3.2 資本管理

本集團管理資金之目標為保障本集 團能繼續以持續基準經營之能力,以 為股東帶來回報及為其他股權持有 人帶來利益,以及維持合適之資本結 構以減少資本成本。

為了維持或調整資本結構,本集團可能調整派付予股東之股息金額、向股東歸還資本、發行新股份或出售資產 以減輕債務。

與業內其他公司一樣,本集團以資產 負債比率為基準監察資本。該比率按 綜合資產負債表所示之總銀行借貸 除以擁有人權益計算。總借貸包括非 流動借貸及流動借貸。

於二零一六年,本集團之策略與二零 一五年所採納者貫徹一致,乃維持資 產負債比率於合理水平。於二零一六 年及二零一五年十二月三十一日之 資產負債比率如下:

		2016	2015
		二零一六年 US\$'000	二零一五年 US\$'000
		千美元	千美元
Total bank borrowings (Note 18) Owners' equity (including non-	總銀行借貸(附註18) 擁有人權益(包括列入	36,810	51,726
controlling interest in equity)	權益之非控股權益)	279,206	273,450
Gearing ratio	資產負債比率	13%	19%

## **3 FINANCIAL RISK MANAGEMENT (continued)**

#### 3.3 Fair value estimation

The carrying values less impairment provisions of trade and other receivables and trade and other payables are assumed to approximate their fair values because of their short maturities. The fair values of financial assets and liabilities for disclosure purposes are estimated by discounting the future contractual cash flows at the current market interest rate that is available to the Group for similar financial instruments.

# 4 CRITICAL ACCOUNTING ESTIMATES AND JUDGEMENTS

Estimates and judgements are continually evaluated and are based on historical experience and other factors, including expectations of future events that are believed to be reasonable under the circumstances.

The Group makes estimates and assumptions concerning the future. The resulting accounting estimates will, by definition, seldom equal the related actual results. The estimates and assumptions that have a significant risk of causing a material adjustment to the carrying amounts of assets or liabilities within the next financial year are addressed below.

#### (a) Estimated impairment of goodwill

The Group tests annually whether goodwill has suffered any impairment, in accordance with the accounting policy stated in Note 2.8. The recoverable amounts of cashgenerating units have been determined based on value-in-use calculations. These calculations require the use of estimates and judgements (Note 8).

# (b) Estimated impairment of property, plant and equipment

Property, plant and equipment (Note 7) are reviewed for impairment whenever events or changes in circumstances indicate that the carrying amount may not be recoverable. The recoverable amount of the property, plant and equipment are determined based on value-in-use calculations. These calculations and valuations require the use of judgements and estimates.

#### 3 財務風險管理(續)

#### 3.3 公平值估計

基於應收貿易賬款及其他應收款項以及應付貿易賬款及其他應收款項屬短期性質,本集團假定其賬面值減減值撥備後與公平值相若。就披露而言之財務資產及負債之公平值,乃按本集團同類金融工具現時的市場利率折現未來合約現金流量而估計。

## 4 重要會計估計及判斷

估計及判斷會不斷按照歷史經驗及其他因 素進行評估,包括在各情況下相信是合理 之未來事件預測。

本集團會就未來作出估計及假設。根據其 定義,由此得出之會計估計將甚少與相關 實際業績等同。下文討論有極大風險對下 一財政年度內資產及負債之賬面值作出重 大調整之估計及假設。

#### (a) 商譽的估計減值

本集團每年均按照附註2.8所述的會計政策的規定,測試商譽是否出現減值,而賺取現金單位的可收回金額,則按照使用價值計算。計算過程中需要作出估計及判斷(附註8)。

## (b) 物業、廠房及設備的估計減值

每當發生事件或情況有變顯示可能無法收回賬面值時,本公司將會對物業、廠房及設備(附註7)作出減值評估。物業、廠房及設備之可收回金額按照使用價值計算方法而釐定。該等計算及估值需要作出判斷及估計。

# 4 CRITICAL ACCOUNTING ESTIMATES AND JUDGEMENTS (continued)

# (c) Useful lives of property, plant and equipment and intangible assets

The Group's management determines the estimated useful lives and related depreciation and amortisation charges for its property, plant and equipment and intangible assets by reference to the estimated periods that the Group intends to derive future economic benefits from the use of these assets. These estimates are based on the historical experience of the actual useful lives of property, plant and equipment and intangible assets of similar nature and functions. Management will adjust the depreciation and amortisation charges where useful lives vary from previously estimates. Actual economic lives may differ from estimated useful lives. Periodic review could result in a change in useful lives and therefore depreciation and amortisation expense in the future periods.

#### (d) Current income taxes and deferred income taxes

The Group is subject to income taxes in the PRC, Vietnam and Taiwan. Significant judgement is required in determining the worldwide provision for income taxes. There are many transactions and calculations for which the ultimate tax determination is uncertain. The Group recognises liabilities for anticipated tax audit issues based on estimates of whether additional taxes will be due. Where the final tax outcome of these matters is different from the amounts that were initially recorded, such differences will impact the current and deferred income tax assets and liabilities in the period in which such determination is made.

Deferred income tax assets relating to certain temporary differences and tax losses are recognised as management considers it is probable that future taxable profit will be available against which the temporary differences or tax losses can be utilised. Where the expectation is different from the original estimate, such differences will impact the recognition of deferred tax assets and income tax expense in the periods in which such estimate is changed.

#### (e) Functional currency

The functional currency of each of the Group's entities has been determined based on the primary economic environment in which the entity operates, that is normally the one in which each of the Group's entities primarily generates and expends cash. The determination requires the use of judgment.

#### 4 重要會計估計及判斷(績)

## (c) 物業、廠房及設備和無形資產的使用 年期

#### (d) 當期所得税及遞延所得税

本集團須繳納中國、越南及台灣的所得稅。於確定全球所得稅稅項撥備的金額時,本集團須作出重大判斷。許多交易及計算均難以明確釐定最終的稅務結果。本集團須估計未來會繳納額外稅項,從而確認對預期稅務審核事宜之責任。倘該等事宜之最終稅務結果與起初入賬之金額不同,該等差額將影響稅務釐定期內之當期及遞延所得稅資產及負債。

倘管理層認為未來應課稅盈利可用 作對銷暫時性差異或稅項虧損可予 動用時,則會確認與若干暫時性差 異有關之遞延所得稅資產及稅項虧 損。倘預期結果與原先之估計不同, 有關差異會對有關估計出現變動之 期間內遞延稅項資產及所得稅開支 之確認構成影響。

#### (e) 功能貨幣

本集團各實體之功能貨幣已經根據 該實體經營所在之主要經濟環境釐 定,普遍為本集團各實體主要產生及 耗用現金之環境。釐定時需要採取判 斷。

#### **SEGMENT INFORMATION**

The chief operating decision-maker has been identified as the Executive Directors collectively. The Directors review the Group's policies and information for the purposes of assessing performance and allocating resources. The Group presents its operating segment results (below), based on the information reviewed by the chief operating decision-maker, and used to make strategic decisions. This information includes segment revenue, segment capital expenditure, segment assets, segment non-current assets, other than financial instruments and deferred income tax assets and segment liabilities.

The chief operating decision-maker considers the business mainly from a geographical aspect. In presenting information on the basis of operating segments, segment revenue is based on the geographical presence of customers. Segment capital expenditure, segment assets, segment non-current assets, other than financial instruments and deferred income tax assets and segment liabilities are based on the geographical location of the assets or liabilities.

The chief operating decision maker mainly assesses the performance based on revenue derived by each geographical segment and product nature. Accordingly, the segment performance is restricted to revenue information.

Revenue of approximately US\$34,126,000 (2015: US\$45,453,000) is derived from a single external customer located in Japan. This revenue is attributable to the MSG/GA segment.

#### (a) Segment revenue

分部資料

主要營運決策者已確定為全體執行董事。 董事審閱本集團之政策及資料以評核表現 及分配資源。本集團根據主要營運決策者 所審閱並用於制定策略決定之資料呈列營 運分部業績(見下文)。此等資料包括分部 收益、分部資本支出、分部資產、分部非流 動資產(金融工具及遞延所得税資產除外) 及分部負債。

主要營運決策者主要從地理層面分析其業 務。以營運分部呈報資料時,分部收益以 客戶所在地區劃分。分部資本支出、分部 資產、分部非流動資產(金融工具及遞延 所得税資產除外)及分部負債則以資產或 負債所在地劃分。

主要營運決策者主要根據各地區分部所產 生之收益及產品性質評估表現。因此,分 部表現僅限於收益資料。

收益中約有34,126,000美元(二零一五 年:45,453,000美元)為源自日本之單一 外部客戶。是項收益來自味精/谷氨酸分 部。

#### 分部收益 (a)

		2016	2015
		二零一六年	二零一五年
		US\$'000	US\$'000
		千美元	千美元
Vietnam	越南	160,615	169,527
Japan	日本	66,793	64,176
The PRC	中國	31,853	34,480
America	美國	19,042	11,031
Taiwan	台灣	10,649	12,765
ASEAN member countries (other than	東盟成員國		
Vietnam)	(不包括越南)	32,422	28,992
Other regions	其他地區	6,266	6,850
		327,640	327,821

## **5 SEGMENT INFORMATION (continued)**

## 5 分部資料(續)

## (a) Segment revenue (continued)

## (a) 分部收益(續)

		<b>2016</b> 二零一六年	2015 二零一五年
		US\$'000 千美元	US\$'000 千美元
MSG/GA		228,893	230,344
Modified starch/Native starch	變性澱粉/天然澱粉	40,393	38,628
Specialty chemicals	特化產品	22,518	22,557
Fertiliser and feed products	肥飼料產品	15,613	19,782
Others	其他	20,223	16,510
		327,640	327,821

## (b) Capital expenditures

#### (b) 資本支出

		2016	2015
		二零一六年	二零一五年
		US\$'000	US\$'000
<u></u>		千美元	千美元
Vietnam	越南	11,903	13,145
The PRC	中國	250	151
		12,153	13,296

Capital expenditures are attributed to segments based on where the assets are located.

資本支出乃根據資產所在地而分配 至各分部。

Capital expenditures comprise additions of property, plant and equipment, land use rights and intangible assets.

資本支出包括添置物業、廠房及設備、土地使用權及無形資產。

## **SEGMENT INFORMATION (continued)**

## 分部資料(績)

## (c) Assets

## (c) 資產

		2016 二零一六年 US\$'000	2015 二零一五年 US\$'000
		千美元	千美元_
Vietnam	越南	285,341	298,634
The PRC	中國	42,710	45,608
Hong Kong	香港	28,211	10,784
Taiwan	台灣	384	1,511
Singapore	新加坡	144	92
Total assets per consolidated	綜合資產負債表所示	256 700	256 620
balance sheet	資產總值 ————————————————————————————————————	356,790	356,629

Total assets are attributed to segments based on where the assets are located.

資產總值乃根據資產所在地而分配 至各分部。

Property, plant and equipment are monitored by the management at the operating segment level. The following is a summary of amortisation, depreciation, impairment of non-current assets, income tax expense and share of loss of an associate for each operating segment.

物業、廠房及設備由管理層於營運分 部層面監察。以下為各營運分部的非 流動資產攤銷、折舊、減值、所得税 開支和應佔聯營公司虧損的概要。

		Amortisation and depreciation 攤銷及折舊	Impairment 減值	Income tax expense 所得税開支	Share of loss from an associate 應佔聯營 公司虧損
		US\$'000	US\$'000	US\$'000	US\$'000
<u></u>		千美元	千美元	千美元	千美元
2016	二零一六年				
Vietnam	越南	17,438	2,882	6,117	15
The PRC	中國	1,231	-	82	-
Others	其他	-	_	44	-
		18,669	2,882	6,243	15
2015	二零一五年				
Vietnam	越南	19,615	1,790	3,989	28
The PRC	中國	1,527	_	12	_
Others	其他	-	=	47	-
		21,142	1,790	4,048	28

# 5 SEGMENT INFORMATION (continued)

## 5 分部資料(績)

- (d) Non-current assets, other than financial instruments, by location:
- (d) 按位置劃分之非流動資產(金融工具 除外):

		2016	2015
		二零一六年	二零一五年
		US\$'000	US\$'000
		千美元	千美元
Vietnam	越南	135,101	146,704
The PRC	中國	19,160	21,620
Total	總計	154,261	168,324

(e) Liabilities (e) 負債

		2016 二零一六年 US\$'000 千美元	2015 二零一五年 US\$'000 千美元
Vietnam		67,856	69,951
The PRC	中國	4,617	3,880
Hong Kong	香港	3,726	7,689
Taiwan	台灣	1,339	1,613
Singapore	新加坡	46	46
Total liabilities per consolidated balance sheet	綜合資產負債表所示負債 總額	77,584	83,179

#### **LAND USE RIGHTS**

## The Group's interests in land use rights represent prepaid operating lease payments and their net book values are analysed as follows:

## 土地使用權

本集團於土地使用權之權益指經營租約之 預付款項,其賬面淨值分析如下:

		<b>2016</b> 二零一六年	2015 二零一五年
		US\$'000	US\$'000
		千美元	千美元_
,	於一月一日 土地使用權攤銷	2,544	2,767
	(附註22)	(61)	(66)
Exchange differences	匯兑差額	(162)	(157)
At 31 December	於十二月三十一日	2,321	2,544

In respect of the Group's land use rights, Xiamen Vedan Foods Co. Ltd ("Xiamen Vedan"), Shandong Vedan Snowflake and Shanghai Vedan Enterprise Co. Ltd ("Shanghai Vedan"), subsidiaries established and operating in the PRC, have each been granted rights to use the land by the relevant authority for 50 years, which will expire in 2042, 2056 and 2060 respectively.

Amortisation of land use rights has been charged in administration expenses.

就本集團之土地使用權而言,於中國成立 及經營之附屬公司廈門味丹食品有限公司 (「廈門味丹」)、山東味丹雪花及上海味丹 企業有限公司(「上海味丹」)已各自獲有 關當局授予為期五十年的土地使用權,分 別將於二零四二年、二零五六年及二零六 零年屆滿。

土地使用權攤銷已於行政開支中扣除。

## 7 PROPERTY, PLANT AND EQUIPMENT

## 7 物業、廠房及設備

		Construction- in-progress 在建工程 US\$'000 千美元	Properties 物業 US\$'000 千美元	Plant and machinery 廠房及機器 US\$'000 千美元	Motor vehicles 汽車 US\$'000 千美元	Office equipment 辦公室設備 US\$'000 千美元	<b>Total</b> 合計 US\$'000 千美元
At 1 January 2015	於二零一五年一月一日						
Cost	成本	60,753	110,414	409,469	9,263	30,404	620,303
Accumulated depreciation	累計折舊	-	(69,119)	(336,123)	(7,064)	(28,952)	(441,258)
Accumulated impairment	累計減值		(2,634)	(9,169)	_	(22)	(11,825)
Net book amount	賬面淨值	60,753	38,661	64,177	2,199	1,430	167,220
Year ended 31 December 2015	截至二零一五年 十二月三十一日止年度						
Opening net book amount	年初賬面淨值	60,753	38,661	64,177	2,199	1,430	167,220
Additions	添置	11,722	42	762	420	199	13,145
Transfer	轉讓	(68,401)	10,377	57,081	609	334	-
Disposals (Note 30)	出售(附註30)	-	(111)	(341)	(28)	(17)	(497)
Depreciation (Note 22)	折舊(附註22) 減停(附註21)	-	(4,490)	(15,313)	(517)	(438)	(20,758)
Impairment (Note 21) Exchange differences	減值(附註21) 匯兑差額	-	- (471)	(1,790) (198)	(30)	(18)	(1,790) (717)
Closing net book amount	年末賬面淨值	4,074	44,008	104,378	2,653	1,490	156,603
At 31 December 2015	於二零一五年						
Cost	十二月三十一日 成本	4,074	117,874	439,366	9,119	19,439	589,872
Accumulated depreciation	累計折舊	4,074	(72,766)	(330,113)	(6,466)	(17,927)	(427,272)
Accumulated impairment	累計減值	-	(1,100)	(4,875)	-	(22)	(5,997)
Net book amount	<b>賬面淨值</b>	4,074	44,008	104,378	2,653	1,490	156,603
Year ended 31 December 2016	截至二零一六年						
Opening net book amount	十二月三十一日止年 <b>度</b> 年初賬面淨值	4,074	44,008	104,378	2,653	1,490	156,603
Additions	添置	9,054	202	1,862	605	298	12,021
Transfer	轉讓	(5,883)	258	5,625	_	_	-
Disposals (Note 30)	出售(附註30)	-	(64)	(150)	(16)	(8)	(238)
Depreciation (Note 22)	折舊(附註22)	-	(4,202)	(13,284)	(582)	(407)	(18,475)
Impairment (Note 21) Transfer to non-current assets	減值(附註21) 轉撥至持作出售之	_	(1,990)	(772)	(43)	(77)	(2,882)
held for sale	特放主付1F山台之 非流動資產	_	(3,091)	_		_	(3,091)
Exchange differences	匯	(2)	(463)	(173)	(24)	(13)	(675)
Closing net book amount	年末賬面淨值	7,243	34,658	97,486	2,593	1,283	143,263
At 31 December 2016	於二零一六年						
C4	十二月三十一日	7.242	100 705	420.422	0.046	10.045	E04.002
Cost Accumulated depreciation	成本 累計折舊	7,243	109,735	439,123	9,046	18,945	584,092
Accumulated impairment	累計減值	-	(73,977) (1,100)	(338,552) (3,085)	(6,453)	(17,640) (22)	(436,622) (4,207)
Net book amount	賬面淨值	7,243	34,658	97,486	2,593	1,283	143,263

#### PROPERTY, PLANT AND EQUIPMENT (continued)

Depreciation expense of US\$17,143,000 (2015: US\$19,418,000) has been charged in cost of sales, US\$286,000 (2015: US\$305,000) in selling and distribution expenses and US\$1,046,000 (2015: US\$1,035,000) in administrative expenses, respectively.

During the year, the Group has capitalised borrowing costs amounting to US\$25,000 (2015: US\$133,000) on qualifying assets.

Impairment of property, plant and equipment of US\$2,882,000 (2015: US\$1,790,000) related to the Group's Ha Tinh plant which is located in central-northern part of Vietnam, has been charged in other losses – net (Note 21). The impairment was due to the underutilisation of the production capacity as a result of the lack of supply of raw materials for production.

On 22 February 2017, Vedan (Vietnam) Enterprise Corporation Limited entered into an agreement with an independent third party, to dispose of its property, plant and equipment of Ha Tinh plant for US\$3,091,000. The relevant property, plant and equipment were presented as non-current assets held for sale as at 31 December 2016

#### 物業、廠房及設備(續)

折舊開支17,143,000美元(二零一五年: 19,418,000美元)、286,000美元(二零 一五年:305,000美元)及1,046,000美元 (二零一五年:1,035,000美元)已分別於 銷售成本、銷售及分銷開支以及行政開支 中扣除。

年內,本集團已就合資格資產25,000美元 (二零一五年:133,000美元)的借貸成本 撥充資本。

有關本集團位於越南中北部之河靜廠之物 業、廠房及設備減值2,882,000美元(二零 一五年:1,790,000美元)已於其他虧損-淨 額中列支(附註21)。有關減值乃由於生 產所用原材料供應短缺,導致產能不足所

於二零一七年二月二十二日,味丹(越南) 股份有限公司與一名獨立第三方訂立一項 協議,以3,091,000美元的代價出售河靜廠 的物業、廠房及設備。相關物業、廠房及設 備已呈列為於二零一六年十二月三十一日 持有待售之非流動資產。

## 8 INTANGIBLE ASSETS

## 8 無形資產

		Goodwill 商譽	Software and licence 軟件及牌照	Trademarks 商標	Total 合計
		US\$'000	US\$'000	US\$'000	US\$'000
		千美元	千美元	千美元	千美元
At 1 January 2015	於二零一五年一月一日				
Cost	成本	9,019	1,748	12,089	22,856
Accumulated amortisation	累計攤銷	_	(1,146)	(11,888)	(13,034)
Net book amount	賬面淨值	9,019	602	201	9,822
Year ended 31 December 2015	截至二零一五年 十二月三十一日止年度				
Opening net book amount	年初賬面淨值	9,019	602	201	9,822
Additions	添置	_	151	-	151
Amortisation charge (Note 22)	攤銷開支(附註22)	-	(117)	(201)	(318)
Exchange differences	匯兑差額	(478)	_		(478)
Closing net book amount	年末賬面淨值	8,541	636		9,177
At 31 December 2015	於二零一五年 十二月三十一日				
Cost	成本	8,541	1,899	12,089	22,529
Accumulated amortisation	累計攤銷	-	(1,263)	(12,089)	(13,352)
Net book amount	賬面淨值	8,541	636	_	9,177
Year ended 31 December 2016	截至二零一六年				
Once in a cast basely assessment	<b>十二月三十一日止年度</b> 年初賬面淨值	0.544	636		0.477
Opening net book amount Additions	午 初 敗 山 <i>净</i> 恒 添置	8,541	636 32	100	9,177 132
Amortisation charge (Note 22)	が具 攤銷開支(附註22)	_	(125)	(8)	(133)
Exchange differences	匯兑差額	(499)	(123)	(0)	(499)
Closing net book amount	年末賬面淨值	8,042	543	92	8,677
At 31 December 2016	於二零一六年 十二月三十一日				
Cost	成本	8,042	1,931	12,189	22,162
Accumulated amortisation	累計攤銷	·	(1,388)	(12,097)	(13,485)
Net book amount	<b>賬面淨值</b>	8,042	543	92	8,677

Amortisation charge is included in administrative expenses.

攤銷開支列入行政開支。

## 8 INTANGIBLE ASSETS (continued)

Impairment tests for goodwill:

Goodwill is attributed to the Group's CGUs according to operating segment.

#### 8 無形資產(績)

商譽減值測試:

商舉乃根據本集團營運分部分配至賺取現 金單位。

		The PRC MSG business 中國味精業務 US\$'000 千美元	Vietnam MSG business 越南味精業務 US\$'000 千美元	<b>Total</b> 合計 US\$′000 千美元
At 31 December 2016	於二零一六年十二月三十一日	7,312	730	8,042
At 31 December 2015	於二零一五年十二月三十一日	7,811	730	8,541

The recoverable amount of a CGU is determined based on value-in-use calculations. These calculations use pre-tax cash flow projections based on financial budgets approved by management covering a five years period. Cash flows beyond the five years period are extrapolated using the estimated growth rates stated below if applicable. The growth rates do not exceed the long-term average growth rates for the MSG business in which the CGU operates.

The key assumptions used for the value-in-use calculation of the goodwill in the PRC MSG operating segment are as follows. 賺取現金單位之可收回金額乃以計算使用價值之方式釐定。該等計算使用基於管理層批准之五年財政預算得出之除稅前現金流量預測進行。超出五年期之現金流量使用以下所呈列之估計增長率推算(如適用)。增長率不會高於賺取現金單位所營運之味精業務的長期平均增長率。

用以計算中國味精營運分部使用價值之主 要假設如下。

## The PRC 中國

		<b>2016</b> 二零一六年	2015 二零一五年
Growth rate in sales volume	銷售量增長率	0% - 20%	0% – 23%
Growth rate in sales price	銷售價增長率	0%	(18.7%) – 2.3%
Gross margin	毛利率	26.1% - 32.5%	23.5% - 48.7%
Other operating costs per annum	每年其他經營成本		
(US\$'000)	(千美元)	2,344	2,930
Annual capital expenditure (US\$'000)	每年資本開支		
	(千美元)	15	32
Long term growth rate	長期增長率	3%	3.5%
Discount rate	折現率	12.5%	12%

## 8 INTANGIBLE ASSETS (continued)

Growth rate of sales volume is the average annual growth rate over the five years forecast period. It is based on past performance and management's expectations of market development. Growth rate of sales price is the average annual growth rate over the five years forecast period. It is based on current industry trends and includes long term inflation forecasts.

Management determined budgeted gross margin based on past performance and its expectations of market developments. The discount rates used are pre-tax and reflect specific risks relating to the relevant operating segments.

Other operating costs are the fixed costs of the CGUs, which do not vary significantly with sales volumes or prices. Management forecasts these costs based on the current structure of the business, adjusting for inflationary increases and these do not reflect any future restructurings or cost saving measures. The amounts disclosed above are the average operating costs for the five-year forecast period.

Annual capital expenditure is the expected cash costs in the PRC MSG operating segment for addition in property, plant and equipment. This is based on the historical experience of management in the Group. No incremental revenue or cost savings are assumed in the value-in-use model as a result of this expenditure.

For the goodwill of the PRC MSG business, the recoverable amount calculated based on value in use calculations exceeds carrying value by US\$1.9 million. A decrease in annual sales volume growth rate of 3%, a decrease in annual sales price growth rate of 3%, a decrease in gross margin of 1%, an increase in annual operating costs of 12.8%, a fall in long term growth rate of 2.5% or an increase in discount rate of 1.5%, all changes taken in isolation, would remove the remaining headroom.

## 8 無形資產(績)

銷售量的增長率為五年預測期平均年增長率,是根據過往表現及管理層對市場發展的預期得出。銷售價的增長率為五年預測期的平均年增長率,是基於現時行業趨勢得出,並已計及長期通脹預測。

管理層乃根據過往業績及其對市場發展之 預期釐定預算毛利率。所用折現率乃除税 前並反映相關經營分部之特定風險。

其他經營成本乃賺取現金單位的固定成本,並不隨銷售量或銷售價大幅變動。管理層基於現時業務架構預測該等成本,並就通脹上升作出調整,但當中並無反映任何未來重組或節省成本措施。上述披露的金額乃五年預測期的平均經營成本。

年度資本開支乃於中國味精營運分部添置物業、廠房及設備的預期現金成本。此乃基於本集團過往管理經驗得出。並無由於本開支而在使用價值模型中假設收入或成本節約會增加。

就中國味精業務之商譽而言,基於計算使用價值所得可回收金額超出賬面值1.9百萬美元。年銷售量增長率降低3%、年銷售價增長率下跌3%、毛利率下降1%、年營運成本增長12.8%、長期增長率下跌2.5%或折現率增長1.5%,所有獨立發生之變更均將剔除剩餘限額。

# 綜合財務報表附註

## **SUBSIDIARIES**

## 附屬公司

The following is a list of the principal subsidiaries at 31 December 2016:

下列為於二零一六年十二月三十一日之主 要附屬公司:

Name 名稱	Place of incorporation/ establishment and kind of legal entity 註冊成立/成立地點 以及法定實體類別	Principal activities and place of operation 主要業務及營運地點	Particulars of issued/paid up share capital	Proportion of ordinary shares held by the Group 本集團持有之 普通股比例	Proportion of ordinary shares held by non-controlling interest 非控股權益持有之 普通股比例
Directly held:					
直接持有: Winball Investment Limited	Dritish Vivoin Islands	Investment helding in Hong Kong	100 Ordinary shares of	100%	
William linestment rimited	British Virgin Islands ("BVI")	Investment holding in Hong Kong	100 Ordinary shares of US\$1 each	100%	-
Winball Investment Limited	英屬處女群島 (「英屬處女群島」)	在香港投資控股	100股每股面值1美元的 普通股		
Talent Top Investment Ltd.	BVI	Investment holding in Hong Kong	100 Ordinary shares of US\$1 each	100%	-
Talent Top Investment Ltd.	英屬處女群島	在香港投資控股	100股每股面值1美元的 普通股		
Indirectly held: 間接持有:					
Burghley Enterprise Pte., Ltd.	Singapore	Investment holding in Singapore	US\$61,109,000 Ordinary shares	100%	-
Burghley Enterprise Pte., Ltd.	新加坡	在新加坡投資控股	61,109,000美元普通股		
Ordino Investments Pte., Ltd.	Singapore	Investment holding in Singapore	US\$20,177,000 Ordinary shares	100%	_
Ordino Investments Pte., Ltd.	新加坡	在新加坡投資控股	20,177,000美元普通股		
Vedan (Vietnam) Enterprise Corporation Limited	Vietnam	Manufacturing and sale of fermentation- based food additives and biochemical products and cassava starch-based industrial products including MSG, GA, modified starch, glucose syrup, soda and acid in Vietnam and for export	131,970,000 Ordinary shares of US\$1 each	99.9%	0.1%
味丹(越南)股份有限公司	越南	在越南製造及銷售發酵食品添加劑、 生化產品及木薯澱粉工業產品, 包括味精、谷氨酸、變性澱粉、 葡萄糖漿、梳打及鹽酸並銷售出口	131,970,000股每股面值 1美元的普通股		
Shandong Vedan Snowflake Enterprise Co., Ltd.	PRC, limited liability company	Manufacture and sale of MSG in the PRC	US\$17,200,000 Registered capital	70%	30%
山東味丹雪花實業有限公司	中國,有限責任公司	在中國生產及銷售味精	17,200,000美元註冊資本		
Shanghai Vedan Enterprise Co. Ltd.	PRC, limited liability company	Packaging and sale of MSG in the PRC	US\$9,800,000 Registered capital	100%	-
上海味丹企業有限公司	中國,有限責任公司	在中國包裝及銷售味精	9,800,000美元註冊資本		
Xiamen Vedan Foods Co. Ltd.	PRC, limited liability company	Packaging and sale of MSG in the PRC	US\$20,270,000 Registered capital	100%	-
廈門味丹食品有限公司	中國,有限責任公司	在中國包裝及銷售味精	20,270,000美元註冊資本		
Xiamen Darong Import & Export Trade Co., Ltd. 廈門大容進出口貿易有限公司	PRC, limited liability company 中國,有限責任公司	Trading of cassava starch-based industrial products in the PRC 在中國買賣木薯澱粉工業產品	US\$254,000 Registered capital 254,000美元註冊資本	100%	

# 10 INVESTMENT IN AN ASSOCIATE, SHORT-TERM LOAN TO AN ASSOCIATE

## (a) Investment in an associate

Movement of the investment in an associate is as follows:

## 10 於聯營公司之投資、給予聯營公司之 短期貸款

## (a) 於聯營公司之投資

於聯營公司之投資之變動如下:

		2016 二零一六年 US\$'000	2015 二零一五年 US\$'000
		千美元	千美元
As at 1 January Share of post-tax loss of an associate	於一月一日 應佔聯營公司	3,365	3,393
	除税後虧損	(15)	(28)
As at 31 December	於十二月三十一日	3,350	3,365

Nature of the investment in an associate as at 31 December 2016 and 2015:

於二零一六年及二零一五年十二月 三十一日,於聯營公司之投資性質如 下:

Name 名稱	Country of Incorporation 註冊成立國家	Particulars of issued share capital 已發行股本詳情	% interest held 持有權益%	Measurement method 計量方法
Dacin International Holdings Limited	The Cayman Islands	4,100,000 shares of US\$1 each	30	Equity
達欣國際控股有限公司	開曼群島	4,100,000股每股面值 1美元之股份	30	權益法
The associate is principally engaged in real estate development in Vietnam.		該聯營公司主要於 發展。	於越南從事房地產	
Dacin International Holdings Limited is a private company and there is no quoted market price available for its shares.		達欣國際控股有限 且其股份並無市場		
There is capital commits (2015: US\$2,632,000 investment in the assoc	D) in relation to the			營公司之投資有 ((二零一五年: 2資本承擔。

## 綜合財務報表附註

## 10 INVESTMENT IN AN ASSOCIATE, SHORT-TERM **LOAN TO AN ASSOCIATE (continued)**

## (a) Investment in an associate (continued) Reconciliation of summarised financial information

## 10 於聯營公司之投資、給予聯營公司之 短期貸款(續)

## (a) 於聯營公司之投資(續) 財務資料概要對賬

		2016	2015
		二零一六年	二零一五年
		US\$'000	US\$'000
		千美元	千美元
Net assets as at 1 January	於一月一日之資產淨值	11,217	11,309
Loss for the year	年內虧損	(51)	(92)
	1 1 3 /123 37 \	(5.7)	(32)
Net assets as at 31 December	於十二月三十一日之		
	資產淨值	11,166	11,217
Interest in an associate (30%)	於聯營公司之權益(30%)	3,350	3,365

#### (b) Short-term loan to an associate

As at 31 December 2016, there is a short-term loan to an associate of US\$120,000 (2015: \$120,000) which is unsecured, bears interest at 4% per annum, denominated in US\$ and is repayable on demand.

#### (b) 給予聯營公司之短期貸款

於二零一六年十二月三十一日,給予 聯營公司之短期貸款為120,000美元 (二零一五年:120,000美元),該款 項為無抵押,按年利率4厘計息、以 美元計值,並須按要求償還。

## 11 FINANCIAL INSTRUMENTS BY CATEGORY

## 11 按類別劃分之金融工具

		2016 二零一六年 US\$'000 千美元	2015 二零一五年 US\$'000 千美元
Loans and receivables	貸款及應收款項		
– Long-term loan and receivables	-長期貸款及應收款項		
(Note 13)	(附註13)	90	70
- Trade receivables (Note 13)	一應收貿易賬款(附註13)	27,993	29,863
– Amount due from non-controlling	一應收附屬公司		
interest of a subsidiary	非控股權益之款項	823	879
– Loan to an associate	- 給予聯營公司之貸款	120	120
– Other receivables – current portion	- 其他應收款項-即期部份	1,352	1,351
– Short-term bank deposits (Note 14)	-短期銀行存款(附註14)	33,287	19,330
– Cash and cash equivalents (Note 14)	- 現金及現金等價物		
	(附註14)	55,210	44,190
Assets as per balance sheet	資產負債表所示之資產	118,875	95,803
Financial liabilities at amortised cost	按攤銷成本計值之財務負債	40.006	10.505
– Trade payables (Note 17)	一應付貿易賬款(附註17)	18,296	10,686
– Other payables and accruals	一其他應付款項及應計費用	5,469	5,505
– Amounts due to related parties	-應付有關連人士款項(附		
(Note 33(d))	註33(d))	836	946
– Bank borrowings (Note 18)	一銀行借貸(附註18) ————————————————————————————————————	36,810	51,726
Liabilities as per balance sheet	資產負債表所示之負債	61,411	68,863

# 綜合財務報表附註

## **12 INVENTORIES**

## 12 存貨

		2016	2015
		二零一六年	二零一五年
		US\$'000	US\$'000
		千美元	千美元
Consumables	消耗品	5,186	3,775
Raw materials	原材料	28,306	31,238
Work in progress	在製品	5,005	3,971
Finished goods	製成品	26,785	41,053
		65,282	80,037

The cost of inventories of US\$196,996,000 (2015: 存貨成本為196,996,000美元(二零一五 US\$216,542,000) has been charged in cost of sales.

年:216,542,000美元)已計入銷售成本。

## 13 TRADE AND OTHER RECEIVABLES

## 13 應收貿易賬款及其他應收款項

		2016	2015
		二零一六年	二零一五年
		US\$'000	US\$'000
		千美元	千美元
Non-current trade receivables	非流動應收貿易賬款	168	_
Current trade receivables	流動應收貿易賬款	27,825	29,863
	- U 67 C CC + 1 / 4 - 4 T		
Total trade receivables	應收貿易賬款總額	27,993	29,863

## 13 TRADE AND OTHER RECEIVABLES (continued) 13 應收貿易賬款及其他應收款項(績)

		2015	2045
		2016	2015
		二零一六年	二零一五年
		US\$'000	US\$'000
		千美元	千美元_
Trade receivables from third parties Less: provision for impairment of	應收第三方貿易賬款 減:應收貿易賬款	28,379	30,216
trade receivables	減值撥備	(386)	(353)
Trade receivables – net	應收貿易賬款-淨額	27,993	29,863
		-	•
Prepayments	預付款項	11,931	9,100
Other receivables	其他應收款項	1,442	1,421
		41,366	40,384
Less: non-current portion of other	減:其他應收款項之		
receivables	非即期部份	(90)	(70)
Current portion	即期部分	41,276	40,314

The carrying values of the Group's trade and other receivables approximate their fair values.

Prepayments mainly represent advance payment for the purchase of raw materials.

本集團應收貿易賬款及其他應收款項之賬 面值與其公平值相若。

預付款項主要指就採購原材料預付的款項。

## 綜合財務報表附註

## 13 TRADE AND OTHER RECEIVABLES (continued)

The credit terms of trade receivables range from cash on delivery to 60 days. The Group may grant a longer credit period to certain customers and it is subject to the satisfactory results of credit assessment. The ageing of the trade receivables based on invoice date is as follows:

## 13 應收貿易賬款及其他應收款項(績)

應收貿易賬款之信貸期由貨到付現至60 天。本集團可向若干客戶授出較長信貸 期,而其受限於信貸評估之滿意結果。應 收貿易賬款按發票日期之賬齡分析如下:

		2016	2015
		二零一六年	二零一五年
		US\$'000	US\$'000
		千美元	千美元
0 – 30 days	0至30天	26,388	27,124
31 – 90 days	31至90天	770	1,920
91 – 180 days	91至180天	271	624
181 – 365 days	181至365天	584	166
Over 365 days	365天以上	366	382
		28,379	30,216

As at 31 December 2016, trade receivables of US\$26,187,000 (2015: US\$25,764,000) were fully performing.

As at 31 December 2016, trade receivables of US\$1,806,000 (2015: US\$4,099,000) were past due but not considered impaired. These relate to a number of independent customers for whom there is no significant financial difficulty and based on past experience, it is considered that the overdue amounts can be recovered. The ageing of those past due but not impaired receivables is as follows:

於二零一六年十二月三十一日,26,187,000 美元(二零一五年:25,764,000美元)之應 收貿易賬款全數屬良好。

於二零一六年十二月三十一日,1,806,000 美元(二零一五年:4,099,000美元)之應 收貿易賬款已到期但認為尚未減值。有關 款項與若干並無重大財政困難之獨立客戶 有關,且根據過往經驗,逾期款項被視為 可回收。該等已到期但並未減值之應收款 項之賬齡分析如下:

		2016	2015
		二零一六年	二零一五年
		US\$'000	US\$'000
		千美元	千美元
Overdue by	逾期		
0 – 90 days	0至90天	1,330	3,423
91 – 180 days	91至180天	117	585
Over 180 days	180天以上	359	91
		1,806	4,099

#### 13 TRADE AND OTHER RECEIVABLES (continued)

As at 31 December 2016, trade receivables of US\$386,000 (2015: US\$353,000) were considered impaired. The amount of the provision made was US\$386,000 as at 31 December 2016 (2015: US\$353,000). The ageing of these receivables is as follows:

#### 13 應收貿易賬款及其他應收款項(績)

於二零一六年十二月三十一日,386,000 美元(二零一五年:353,000美元)之應 收貿易賬款被視為已減值。於二零一六 年十二月三十一日作出的撥備金額為 386,000美元(二零一五年:353,000美元)。該等應收款項的賬齡分析如下:

		2016 二零一六年 US\$'000 千美元	2015 二零一五年 US\$'000 千美元
Overdue by	逾期		
0 – 90 days	0至90天	_	_
91 – 180 days	91至180天	_	_
181 – 365 days	181至365天	_	_
Over 365 days	365天以上	386	353
		386	353

The carrying amounts of the trade and other receivables are denominated in the following currencies:

應收貿易賬款及其他應收款項之賬面值按 下列貨幣計值:

		2016	2015
		二零一六年	二零一五年
		US\$'000	US\$'000
		千美元	千美元_
Vietnam Dong	越南盾	20,043	20,717
US\$	美元	15,936	11,690
New Taiwan dollar	新台幣	181	523
Renminbi	人民幣	4,437	6,816
Others	其他	769	638
		41,366	40,384

#### 綜合財務報表附註

#### 13 TRADE AND OTHER RECEIVABLES (continued)

Movements on the Group's provision for impairment of trade receivables are as follows:

#### 13 應收貿易賬款及其他應收款項(績)

本集團之應收貿易賬款減值撥備變動載列 如下:

		2016	2015
		二零一六年 US\$'000	二零一五年 US\$'000
		千美元	千美元
At 1 January	於一月一日	353	1,670
Provision for receivables impairment	應收款項減值撥備		
(Note 22)	(附註22)	33	2
Receivables written off during the year	年內無法收回並撤銷之		
as uncollectible	應收款項	-	(1,279)
Unused amounts reversed (Note 22)	已撥回未用金額		
	(附註22)	-	(40)
At 31 December	於十二月三十一日	386	353

The creation and release of provision for impaired receivables have been included in administrative expenses in the consolidated income statement (Note 22). Amounts charged to the allowance account are generally written off when there is no expectation of recovering additional cash.

The other classes within trade and other receivables do not contain impaired assets.

The maximum exposure to credit risk at the balance sheet date is the carrying value of each class of receivable mentioned above. The Group does not hold any collateral as security.

就已減值應收款項作出及撥回的減值撥備已計入綜合收益表的行政開支中(附註22)。於撥備賬扣除的金額一般於預期無法收回更多現金時撇銷。

應收貿易賬款及其他應收款項內之其他類 別並不包括已減值資產。

於結算日,最高信貸風險即上述各類別應 收賬款之賬面值。本集團並未就此持有任 何抵押品作抵押。

# 14 CASH AND CASH EQUIVALENTS, SHORT-TERM BANK DEPOSITS

The remittance of these funds out of the PRC of US\$7,933,000 (2015: US\$6,012,000) and Vietnam of US\$58,720,000 (2015: US\$50,125,000) is subject to exchange restrictions imposed by the PRC and Vietnamese governments.

#### 14 現金及現金等價物、短期銀行存款

匯出中國之資金7,933,000美元(二零 一五年:6,012,000美元)及匯出越南 之資金58,720,000美元(二零一五年: 50,125,000美元)須遵守中國及越南政府 的外匯管制措施。

		2016	2015
		二零一六年	二零一五年
		US\$'000	US\$'000
		千美元	千美元_
Short-term bank deposits with original	原到期日為超過三個月		
maturity over three months	之短期銀行存款	33,287	19,330
Cash at bank and on hand	銀行及手頭現金	55,210	44,190
		88,497	63,520

As at 31 December 2016, cash at bank of US\$55,012,000 (2015: US\$43,564,000) and bank deposits of US\$33,287,000 (2015: US\$19,330,000) were exposed to credit risk.

於二零一六年十二月三十一日,銀行現金55,012,000美元(二零一五年:43,564,000美元)及銀行存款33,287,000美元(二零一五年:19,330,000美元)面臨信貸風險。

The Group's cash and cash equivalents and short-term bank deposits are denominated in the following currencies:

本集團之現金及現金等價物及短期銀行存 款按以下貨幣計值:

		2016	2015
		二零一六年	二零一五年
		US\$'000	US\$'000
		千美元	千美元
Vietnam Dong	越南盾	28,254	27,847
US\$	美元	50,287	27,434
Renminbi	人民幣	9,681	7,940
Hong Kong dollar	港元	207	97
New Taiwan dollar	新台幣	65	200
Others	其他	3	2
		88,497	63,520

The effective interest rates per annum of the Group at the end of the reporting period were as follows.

於報告期末,本集團之實際年利率載列如下。

		<b>2016</b> 二零一六年	2015 二零一五年
Short-term bank deposits with original maturity over three months	原到期日為超過三個月之 短期銀行存款	3.1%	5.1%

#### 15 SHARE CAPITAL

#### 15 股本

		Authorised ordinary shares 法定普通股		
		Par value	Number	
		US\$	of shares	US\$'000
		面值美元	股份數目	千美元
At 1 January 2015,	於二零一五年一月一日、			
31 December 2015 and	二零一五年十二月三十一日及			
31 December 2016	二零一六年十二月三十一日	0.01	10,000,000,000	100,000
			nd fully paid ordinary 已發行及繳足普通股	shares
		Par value	Number	
		US\$	of shares	US\$'000
		面值美元	股份數目	千美元
At 1 January 2015,				
31 December 2015 and	二零一五年十二月三十一日及			
31 December 2016	二零一六年十二月三十一日	0.01	1,522,742,000	15,228

#### 16 RESERVES 16 儲備

		Share Premium	Exchange Reserve	Merger reserve (Note)	Retained earnings	Total
		股份溢價	匯兑儲備	<b>合併儲備</b> (附註)	保留盈利	總額
		US\$′000 千美元	US\$'000 千美元	US\$'000 千美元	US\$′000 千美元	US\$'000 千美元
At 1 January 2015	於二零一五年一月一日	47,358	16,844	79,994	109,705	253,901
Comprehensive income Profit for the year	全面收入本年度溢利	-	-	-	12,095	12,095
Other comprehensive income Currency translation differences	<b>其他全面收入</b> 匯兑差額	_	(2,936)	_	-	(2,936)
Total comprehensive income	全面收入總額 		(2,936)	_	12,095	9,159
Total transaction with owners Dividends paid (Note 25)	<b>與擁有人之總交易額</b> 已付股息(附註25)				(2,670)	(2,670)
At 31 December 2015	於二零一五年 十二月三十一日	47,358	13,908	79,994	119,130	260,390
At 1 January 2016	於二零一六年一月一日	47,358	13,908	79,994	119,130	260,390
Comprehensive income Profit for the year Other comprehensive income	全面收入 本年度溢利 其他全面收入	-	-	-	22,501	22,501
Currency translation differences	匯 兑 差 額	_	(2,240)	_	_	(2,240)
Total comprehensive income	全面收入總額 	-	(2,240)	-	22,501	20,261
Total transactions with owners Dividends paid (Note 25)	<b>與擁有人之總交易額</b> 已付股息(附註25)	-	<u>-</u>	-	(14,344)	(14,344)
At 31 December 2016	於二零一六年 十二月三十一日	47,358	11,668	79,994	127,287	266,307

Note:

附註:

The merger reserve of the Group represents the difference between the nominal value of the share capital and share premium of the subsidiaries acquired pursuant to the group reorganisation completed on 26 December 2002 and the nominal value of the share capital of the Company issued in exchange therefor.

本集團的合併儲備指根據於二零零二年十二月 二十六日完成的集團重組所收購附屬公司的股 本面值及股份溢價與本公司就進行交換而發行 之股本面值的差額。

## 綜合財務報表附註

#### 17 TRADE AND OTHER PAYABLES

#### 17 應付貿易賬款及其他應付款項

		2016 二零一六年 US\$′000 千美元	2015 二零一五年 US\$'000 千美元
Non-current Long-term environmental provision	<b>非即期</b> 長期環境撥備	113	
Current Trade payables Accruals Payable of construction costs Receipts in advance Other payables	<b>即期</b> 應付貿易賬款 應計費用 應付建築成本款項 預收款項 其他應付款項	18,296 8,125 222 2,581 4,709	10,686 6,656 420 2,175 4,297
		33,933	24,234
Total trade and other payables	應付貿易賬款及 其他應付款項總額	34,046	24,234

At 31 December 2016, the ageing of trade payables based on invoice date is as follows:

於二零一六年十二月三十一日,應付貿易 賬款按發票日期之賬齡分析如下:

		2016 二零一六年 US\$'000 千美元	2015 二零一五年 US\$'000 千美元
0 – 30 days	0至30天_	17,232	7,872
31 – 90 days	31至90天	1,026	2,654
91 – 180 days	91至180天	4	31
181 – 365 days	181至365天	7	99
Over 365 days	365天以上	27	30
		18,296	10,686

The carrying amounts of the Group's trade and other payables are denominated in the following currencies:

本集團之應付貿易賬款及其他應付款項之 賬面值按下列貨幣計值:

		<b>2016</b> 二零一六年	2015 二零一五年
		US\$'000	US\$'000
		千美元	千美元
Vietnam Dong	越南盾	12,813	12,045
US\$	美元	16,209	8,074
New Taiwan Dollar	新台幣	1,212	810
Renminbi	人民幣	3,694	2,929
Others	其他	118	376
		34,046	24,234

#### **18 BANK BORROWINGS**

#### 18 銀行借貸

		2016 二零一六年 US\$'000 千美元	2015 二零一五年 US\$'000 千美元
Non-current  - Long-term bank borrowings  Less: current portion of long-term bank borrowings	非即期 一銀行長期借款 減:銀行長期借款之 即期部分	31,950 (7,760)	35,818 (7,205)
		24,190	28,613
Current  - Short-term bank borrowings  - Current portion of long-term bank borrowings	<b>即期</b> 一銀行短期借款 一銀行長期借款之 即期部分	4,860 7,760	15,908 7,205
		12,620	23,113
Total bank borrowings	銀行借貸總額	36,810	51,726

At 31 December 2016, the Group's bank borrowings were repayable as follows:

於二零一六年十二月三十一日,本集團之 銀行借貸須於以下期間償還:

		2016 二零一六年 US\$'000	2015 二零一五年 US\$'000
		千美元	千美元_
Within 1 year	一年內	12,620	23,113
Between 1 and 2 years	一年至兩年	7,760	7,760
Between 2 and 5 years	兩年至五年	16,430	19,853
Over 5 years	五年以上	-	1,000
<u></u>		36,810	51,726

## 綜合財務報表附註

#### **18 BANK BORROWINGS (continued)**

The exposure of the Group's borrowings to interest rate changes and the contractual repricing dates at the end of the reporting period are as follows:

#### 18 銀行借貸(續)

於報告期末,本集團借貸所面對的利率變 動及合約重新訂價日期如下:

		2016 二零一六年 US\$'000	2015 二零一五年 US\$'000
		千美元	千美元
Within 6 months	6個月內	17,340	30,196
Between 7 and 12 months	7至12個月	2,371	2,371
Between 1 and 5 years	1至5年	17,099	18,159
Over 5 years	5年以上	-	1,000
		20.040	F4 726
		36,810	51,726

The carrying values of the Group's borrowings approximate their fair values.

本集團借貸之賬面值與其公平值相若。

The effective interest rates per annum of the Group's borrowings at the end of the reporting period were as follows:

於報告期末,本集團借貸之實際年利率如 下:

		<b>2016</b> 二零一六年	2015 二零一五年
US\$	美元	2.1%	2.0%
New Taiwan dollar	新台幣	2.0%	2.0%
RMB	人民幣	4.8%	3.3%

#### **18 BANK BORROWINGS (continued)**

#### 18 銀行借貸(績)

The carrying amounts of the Group's borrowings are denominated in the following currencies:

本集團借貸之賬面值按以下貨幣計值:

		2016 二零一六年 US\$'000 千美元	2015 二零一五年 US\$'000 千美元
US\$ New Taiwan dollar RMB	美元 新台幣 人民幣	36,296 465 49	50,901 756 69
		36,810	51,726

The Group has the following undrawn borrowing facilities:

本集團有以下未提用借貸融資:

		2016	2015
		二零一六年	二零一五年
		US\$'000	US\$'000
		千美元	千美元
Floating rate:	浮息:		
– Expiring within one year	一於一年內到期	20,044	26,018
– Expiring beyond one year	-於一年後到期	18,000	18,000
Fixed rate:	定息:		
<ul> <li>Expiring within one year</li> </ul>	一於一年內到期	76,460	68,358
– Expiring beyond one year	一於一年後到期	3,963	8,387
		118,467	120,763

As at 31 December 2016, the Group has aggregate bank facilities of approximately US\$171,219,000 (2015: US\$172,489,000) for bank borrowings, trade finance and other general banking facilities. Unutilised amount as at 31 December 2016 amounted to US\$118,467,000 (2015: US\$120,763,000).

The Group's bank borrowings of US\$30,646,000 as at 31 December 2016 (2015: US\$38,188,000) were secured by corporate guarantees.

於二零一六年十二月三十一日,本集團合共擁有為數約171,219,000美元之銀行融資(二零一五年:172,489,000美元)作為銀行借貸、貿易融資及其他一般銀行融資。於二零一六年十二月三十一日,未動用金額為118,467,000美元(二零一五年:120,763,000美元)。

本集團於二零一六年十二月三十一日 為數30,646,000美元(二零一五年: 38,188,000美元)之銀行借貸乃由公司擔 保作為抵押。

## 綜合財務報表附註

#### 19 DEFERRED INCOME TAX

Deferred income tax is calculated in full on temporary differences under the liability method using the principal tax rates prevailing in the countries in which the Group operates.

The analysis of deferred income tax liabilities is as follows:

#### 19 遞延所得稅

遞延所得稅乃根據負債法以本集團營運所 在國家當時的主要税率就所有暫時差額計 算。

遞延所得税負債之分析如下:

	2016	2015
	二零一六年	二零一五年
	US\$'000	US\$'000
	千美元	千美元
− Deferred income tax liabilities to −將於超過12個月後收回 be recovered after more than 之遞延所得税負債	1	
12 months	3,416	4,178

The gross movement on the deferred income tax account is as follows:

遞延所得税賬變動總額如下:

		2016	2015
		二零一六年	二零一五年
		US\$'000	US\$'000
		千美元	千美元
At 1 January	於一月一日	4,178	4,772
Income statement credit (Note 24)	計入收益表(附註24)	(762)	(594)
At 31 December	於十二月三十一日	3,416	4,178

The movement in deferred income tax assets and liabilities during the year, without taking into consideration the offsetting of balances within the same tax jurisdiction, is as follows:

本年度遞延所得税資產及負債(未計及抵 銷相同徵税司法權區的結餘前)的變動如 下:

#### Deferred income tax liabilities

#### 遞延所得税負債

#### Accelerated tax depreciation 加速税項折舊

	2016 二零一六年 US\$'000 千美元	二零一五年 US\$'000
At 1 January 於一月 Credited to consolidated income statement 計入約	一日     4,899       合收益表     (703	
At 31 December 於十二	月三十一日 4,196	4,899

#### 19 DEFERRED INCOME TAX (continued)

#### Deferred income tax assets

#### 19 遞延所得稅(續)

#### 遞延所得税資產

#### Other temporary differences 其他暫時差額

		2016 二零一六年 US\$'000 千美元	2015 二零一五年 US\$'000 千美元
At 1 January (Credited)/charged to consolidated	於一月一日 (計入)/扣除綜合收益表	(721)	(803)
income statement		(59)	82
At 31 December	於十二月三十一日	(780)	(721)

According to the PRC Enterprise Income Tax Law, the profits of PRC subsidiaries of the Group derived since 1 January 2008 will be subject to withholding tax at a rate of 10% upon the distribution of such profits to foreign investors. Deferred income tax liabilities of US\$799,000 (2015: US\$764,000) have not been recognised in respect of temporary differences attributable to accumulated profits of the Group's PRC subsidiaries as the Group controls the dividend policy of these PRC subsidiaries and it is probable that these temporary differences will not reverse in the foreseeable future.

Deferred income tax assets are recognised in respect of tax losses carried forward to the extent that realisation of the related tax benefit through the future taxable profits is probable. The Group has unrecognised deferred income tax assets of US\$2,085,000 (2015: US\$2,748,000) in respect of the unrecognised tax loss of US\$8,338,000 (2015: US\$10,992,000). These tax losses for PRC corporate income tax purposes will expire within five years. Tax losses of US\$2,512,000 (2015: US\$2,583,000), US\$3,732,000 (2015: US\$5,098,000), US\$2,094,000 (2015: US\$3,311,000) will expire within one year, within two years and within three to five years respectively.

#### **20 REVENUE**

The Group manufactures and sells fermentation-based food additives, biochemical products and cassava starch-based industrial products including modified starch, glucose syrup, MSG, soda and acid. Revenues recognised for the years ended 31 December 2016 and 2015 were US\$327,640,000 and US\$327,821,000 respectively.

根據中國企業所得稅法,本集團旗下中國附屬公司自二零零八年一月一日起產生的溢利,須就分派予外國投資者的溢利按10%的稅率繳納預扣稅。由於本集團控制該等中國附屬公司之股息政策,且本集團之中國附屬公司累計溢利應佔之暫時差額不大可能於可見將來撥回,故並無就該等暫時差額確認遞延所得稅負債799,000美元(二零一五年:764,000美元)。

遞延所得税資產乃於相關稅務利益可透過未來應課稅溢利變現時就所結轉的稅務虧損作出確認。本集團有關未確認稅務虧損8,338,000美元(二零一五年:10,992,000美元)之未確認遞延所得稅資產為2,085,000美元(二零一五年:2,748,000美元)。就中國企業所得稅而言之該等稅務虧損將於五年內到期。稅務虧損2,512,000美元(二零一五年:2,583,000美元)、3,732,000美元(二零一五年:5,098,000美元)、2,094,000美元(二零一五年:3,311,000美元)分別將於一年內、兩年內以及三至五年內到期。

#### 20 收益

本集團製造及銷售發酵食品添加劑、生化產品及木薯澱粉工業產品,包括變性澱粉、葡萄糖漿、味精、蘇打及鹽酸。截至二零一六年及二零一五年十二月三十一日止年度確認之收益分別為327,640,000美元及327,821,000美元。

## 綜合財務報表附註

#### 21 OTHER LOSSES - NET

#### 21 其他虧損-淨額

		2016 二零一六年 US\$'000 千美元	2015 二零一五年 US\$'000 千美元
Net exchange loss Loss on disposal of property, plant and	匯兑虧損淨額 出售物業、廠房及	(1,102)	(1,155)
equipment Impairment of property, plant and	設備之虧損物業、廠房及設備的減值	(176)	(474)
equipment (Note 7)	(附註7)	(2,882)	(1,790)
Sales of scrap materials	廢料銷售	501	608
Gain on disposal of assets held for	出售持作出售資產之收益		
sale (Note)	(附註)	-	460
Others	其他	(431)	565
		(4,090)	(1,786)

#### Note:

The assets and liabilities related to Orsan Vietnam Co., Ltd, a wholly owned subsidiary of the Group, have been presented as disposal group held for sale following the approval of the Group's management on 31 December 2014 to sell Orsan Vietnam Co., Ltd in Vietnam to a third party. The transaction has been completed during the year ended 31 December 2015.

The following table summarises the consideration received for the disposal of assets held for sale and the amounts of assets and liabilities disposed on the disposal date:

#### 附註:

於本集團管理層於二零一四年十二月三十一日 批准向第三方出售越南之Orsan Vietnam Co., Ltd後·有關本集團全資附屬公司Orsan Vietnam Co., Ltd之資產及負債已按持作出售之出售組 別呈列。有關交易已於截至二零一五年十二月 三十一日止年度內完成。

下表概述於持作出售之資產出售所獲代價及於出售日所出售資產及負債之金額:

2015

		二零一五年 US\$'000 千美元
Consideration	代價	2,386
Net asset value disposed of	出售之資產淨值	(1,926)
Gain on disposal of assets held for sale	出售持作出售之資產之收益	460
Assets and liabilities disposed:	出售之資產及負債:	
Cash and cash equivalents	現金及現金等價物	1,811
Property, plant and equipment	物業、廠房及設備	38
Other receivables	其他應收款項	77
Net asset value	資產淨值	1,926
Proceeds from disposal of assets held for sale comprise:	出售持作出售之資產之 所得款項包括:	
Cash consideration received	所得現金代價	2,333
Other receivables	其他應收款項	53
Proceeds from disposal of assets held for sale	出售持作出售之資產之所得款項	2,386

#### **22 EXPENSES BY NATURE**

#### 22 按性質分類之開支

Expenses included in cost of sales, selling and distribution expenses and administrative expenses are analysed as follows:

銷售成本、銷售及分銷開支及行政開支所包括之開支分析如下:

		2016	2015
		二零一六年	二零一五年
		US\$'000	US\$'000
		千美元	千美元
Changes in inventories and	存貨及已用消耗品變動		
consumables used (Note 12)	(附註12)	196,996	216,542
Amortisation of intangible assets (Note 8)	無形資產攤銷(附註8)	133	318
Amortisation of land use rights (Note 6)	土地使用權攤銷(附註6)	61	66
Auditor's remuneration	核數師酬金		
– Audit services	一核數服務	320	305
<ul> <li>Non-audit services</li> </ul>	一非核數服務	5	30
Depreciation on property, plant and	物業、廠房及設備折舊		
equipment (Note 7)	(附註7)	18,475	20,758
Operating leases expenses in respect of	有關租賃土地經營租約之		
leasehold land	開支	305	326
Employee benefit expenses (Note 27)	僱員福利開支(附註27)	36,973	31,364
Provision/(reversal of provision) for	應收貿易賬款減值撥備/		
impairment of trade receivables (Note 13)	(撥回)(附註13)	33	(38)
Technical support fee (Note 33(b))	技術支援費(附註33(b))	2,156	2,216
Travelling expenses	差旅開支	1,486	1,473
Transportation expenses	交通開支	8,893	8,795
Advertising expenses	廣告開支	3,147	2,989
Other expenses	其他開支	25,887	24,648
Total cost of sales, selling and distribution	銷售成本、銷售及分銷開		
expenses and administrative expenses	支及行政開支總額	294,870	309,792

#### 23 FINANCE COSTS - NET

#### 23 財政支出-淨額

		2016 二零一六年 US\$'000 千美元	2015 二零一五年 US\$'000 千美元
Finance income	財政收入	686	799
Interest expense on bank borrowings Less: amounts capitalised on qualifying assets (Note 7)	銀行借貸利息開支減:合格資產資本化款項(附註7)	(900) 25	(1,269) 133
Finance costs	財政支出	(875)	(1,136)
Finance costs – net	財政支出一淨額	(189)	(337)

## 綜合財務報表附註

#### **24 INCOME TAX EXPENSE**

Taxation on profits has been calculated on the estimated assessable profit for the year at the rates of taxation prevailing in the countries in which the Group operates.

The amount of income tax charged to the consolidated income statement represents:

#### 24 所得稅開支

溢利的税項就年內估計應課税溢利按本集 團營運所在國家之現行稅率計算。

於綜合收益表內扣除之所得稅金額包括:

		2016 二零一六年 US\$'000 千美元	2015 二零一五年 US\$'000 千美元
Enterprise income tax ("EIT") Under-provision of income tax in previous years	企業所得税	6,993	4,633
	過往年度所得税撥備不足	12	9
Total current tax	即期税項總額	7,005	4,642
Deferred income tax (Note 19)	遞延所得税(附註19)	(762)	(594)
		6,243	4,048

The income tax on the Group's profit before income tax differs from the theoretical amount that would arise using the applicable tax rate for Vietnam Vedan, which is a major subsidiary of the Group, as follows:

本集團未計所得税前溢利的所得税與倘若 採用本集團主要附屬公司越南味丹的適用 税率而計算的理論税款不同,載列如下:

		2016 二零一六年 US\$'000 千美元	2015 二零一五年 US\$'000 千美元
Profit before tax	除税前溢利	28,476	15,878
Tax calculated at domestic tax rate of 15% (2015: 15%)	按本地税率15%計算之税項 (二零一五年:15%)	4,271	2,382
Tax effects of different tax rates  Expenses not deductible for tax purposes	不同税率之税務影響 不可扣税之開支	1,249 683	894 431
Income not subject to tax Utilisation of previously unrecognised	毋須課税收入 動用之前未確認税務虧損	-	(114)
tax losses Under-provision in prior years Tax losses for which no deferred income tax	於過往年度不足撥備 並無確認遞延所得稅資產之	(220) 12	9
asset was recognised	业無確認 <u>與</u> 是用特別負售之 税務虧損	248	446
Tax charge	税項支出	6,243	4,048

#### 24 INCOME TAX EXPENSE (continued)

EIT is provided on the basis of the statutory profit for financial reporting purposes, adjusted for income and expenses items which are not assessable or deductible for income tax purposes.

#### (i) Vietnam

The applicable EIT rate for the Group's operations in Vietnam is 15%, which is an incentive tax rate offered by the Vietnam Government and is stipulated in the subsidiary's investment license.

#### (ii) The PRC

The applicable EIT rate for the Group's operation in the PRC is 25%.

#### (iii) Singapore/Hong Kong

No Singapore/Hong Kong profits tax has been provided as the Group had no estimated assessable profit arising in or derived from Singapore and Hong Kong during the year.

#### (iv) Taiwan

The applicable EIT rate for the Group's operations in Taiwan is 17%.

#### 24 所得稅開支(續)

企業所得税按財務申報的法定溢利計算, 且就所得税的毋須課税或不可扣税的收支 項目作出調整。

#### (i) 越南

按附屬公司的投資許可證所訂明,本 集團在越南的業務的適用企業所得 税率為15%,有關税率為越南政府所 結予的優惠税率。

#### (ii) 中國

本集團在中國的業務的適用企業所 得税率為25%。

#### (iii) 新加坡/香港

由於本集團於本年度並無在新加坡 及香港賺取或獲得估計應課稅溢利, 因此並無作出新加坡/香港利得稅 撥備。

#### (iv) 台灣

本集團在台灣的業務的適用企業所 得税率為17%。

#### 綜合財務報表附註

#### **25 DIVIDENDS**

A final dividend of US\$4,583,000 that relates to the year ended 31 December 2015 was declared in May 2016 and was paid in June 2016 (2015: nil).

The interim dividends paid in 2016 was US\$9,761,000 (0.641 US cents per share) (2015: US\$2,670,000, 0.175 US cents per share). A final dividend in respect of the year ended 31 December 2016 of 0.837 US cents per share, amounting to a total dividend of US\$12,740,000, is to be proposed for approval at the annual general meeting on 23 May 2017. These consolidated financial statements do not reflect this dividend payable.

#### 25 股息

有關截至二零一五年十二月三十一日止 年度之末期股息4,583,000美元已於二零 一六年五月宣派及二零一六年六月予以支 付(二零一五年:無)。

於二零一六年支付的中期股息為 9,761,000美元(每股0.641美仙)(二零 一五年:2,670,000美元(每股0.175美 仙))。將於二零一七年五月二十三日舉 行的股東周年大會上提呈以供批准的截 至二零一六年十二月三十一日止年度的 末期股息為每股0.837美仙,股息總額達 12,740,000美元。該等綜合財務報表並無 反映該應付股息。

		2016	2015
		二零一六年	二零一五年
		US\$'000	US\$'000
		千美元	千美元_
Interim dividend paid of 0.641	支付的中期股息每股		
US cents (2015: 0.175 US cents)	普通股0.641美仙		
per ordinary share	(二零一五年:		
	0.175美仙)	9,761	2,670
Proposed final dividend of 0.837	擬派末期股息每股普通股		
US cents (2015: 0.301 US cents)	0.837美仙		
per ordinary share	(二零一五年:		
	0.301美仙)	12,740	4,583
		22,501	7,253

#### **26 EARNINGS PER SHARE**

# (a) Basic

Basic earnings per share is calculated by dividing the profit attributable to owners of the Company by the weighted average number of ordinary shares in issue during the year.

#### 26 每股盈利

#### (a) 基本

每股基本盈利按本公司擁有人應佔 溢利除以年內已發行普通股的加權 平均數計算。

		<b>2016</b> 二零一六年	2015 二零一五年
Profit attributable to owners of the Company (US\$'000)	本公司擁有人應佔溢利 (千美元)	22,501	12,095
Weighted average number of ordinary shares in issue (thousands)	已發行普通股的加權平均數(千股)	1,522,742	1,522,742
Basic earnings per share (US cents per share)	每股基本盈利 (每股美仙)	1.48	0.79

#### (b) Diluted

Diluted earnings per share is same as basic earnings per share as there are no dilutive instruments for the years ended 31 December 2016 and 2015.

#### (b) 攤薄

截至二零一六年及二零一五年十二 月三十一日止年度,由於並無攤薄工 具,每股攤薄盈利與每股基本盈利相 同。

#### 27 EMPLOYEE BENEFIT EXPENSES (INCLUDING **DIRECTORS' EMOLUMENTS)**

#### 27 僱員福利開支(包括董事薪酬)

		2016	2015
		二零一六年	二零一五年
		US\$'000	US\$'000
		千美元	千美元
Wages, basic salaries and allowances	工資、底薪及津貼	29,462	25,300
Directors' bonus (Note 29)	董事花紅(附註29)	2,515	1,359
Pension costs – defined contribution plans	退休金成本-定額供款計劃	2,681	2,523
Other employee benefits	其他僱員福利	2,315	2,182
		36,973	31,364

#### **28 RETIREMENT BENEFIT OBLIGATIONS**

As stipulated by the labour laws in Vietnam, the Group operates defined benefit pension plans for its employees in Vietnam employed on or before 31 December 2008. The provision is determined based on the employees' years of services as at 31 December 2008 and their average monthly salary for the six-month period prior to the last service day.

#### 28 退休福利責任

根據越南勞動法律規定,本集團為其於二 零零八年十二月三十一日或以前僱用的越 南僱員提供定額福利退休金計劃。該等撥 備以僱員於二零零八年十二月三十一日之 服務年期及最後服務日期前六個月期間的 平均月薪作出。

		2016	2015
		二零一六年	二零一五年
		US\$'000	US\$'000
		千美元	千美元
As at 1 January	於一月一日	1,230	1,214
Current service cost	即期服務開支	253	92
Payments	付款	(97)	(76)
As at 31 December	於十二月三十一日	1,386	1,230

#### 28 RETIREMENT BENEFIT OBLIGATIONS (continued) 2

The principal actuarial assumptions used were as follows:

#### 28 退休福利責任(續)

所使用的主要精算假設如下:

		2016	2015
		二零一六年	二零一五年
		US\$'000	US\$'000
		千美元	千美元
Discount rate	折現率	9%	9%
Salary growth rate	工資增長率	3.0% - 7.9%	3.0% - 7.9%
Expected years of service remaining	預期剩餘服務年限	14-18 years年	14 –19 years年

Pursuant to the Law on Social Insurance in Vietnam effective from 1 January 2009, the Group is required to contribute to a state-sponsored employees' social insurance scheme for its employees in Vietnam. The Group has no further payment obligations once the contributions have been paid. The contributions are recognised as employee benefit expense when they are due.

根據由二零零九年一月一日起生效之越南 社會保險法,本集團須為其越南僱員向國 家管理之僱員社會保險計劃作出供款。於 作出該等供款後,本集團概無其他付款責 任。該等供款於到期支付時確認為僱員福 利開支。

綜合財務報表附註

- 29 BENEFITS AND INTERESTS OF DIRECTORS (DISCLOSURES REQUIRED BY SECTION 383 OF THE HONG KONG COMPANIES ORDINANCE (CAP. 622), COMPANIES (DISCLOSURE OF **INFORMATION ABOUT BENEFITS OF DIRECTORS) REGULATION (CAP. 622G) AND HK LISTING RULES)**
- 29 董事福利及權益(香港公司條例(第 622章)第383條,公司(披露董事利 益資料)規例(第622G章)及香港上 市規則規定披露)
- (A) Directors' and chief executive's emoluments

The remuneration of every director and the chief executive is set out below:

For the year ended 31 December 2016:

#### (A) 董事及高級行政人員之酬金

各董事及高級行政人員之薪酬載列 如下:

截至二零一六年十二月三十一日止 年度:

							Other emoluments	
							paid or	
							receivable	
							in respect	
							of director's	
							other services	
							in connection	
							with the	
							management of	
					Allowances	Employer's	the affairs of	
					and benefits	contribution to	the company or	
			Salary	Discretionary	in kind	a retirement	its subsidiary	
		Fees	(Note a)	bonuses	(Note b)	benefit scheme	undertaking	Total
							就董事擔任	
						E \ _	管理本公司或	
			# △		油肚豆瓣梅塘到	<b>僱主向</b>	其附屬公司事務的	
Name of Bloods	董事姓名	袍金	薪金 (料計)	酌情花紅	津貼及實物福利	退休福利計劃 所作供款	其他職務已付或 應收之其他酬金	合計
Name of Director	重爭姓名	他並 US\$'000	(附註a) US\$'000	到頂化紅 US\$'000	(附註b) US\$'000	所作供款 US\$'000	應收之具他罰並 US\$'000	百 US\$'000
		133 000 千美元	<b>千美元</b>	<b>133 000</b> 千美元	<b>133 000</b> 千美元	<b>千美元</b>	133 000 千美元	<b>千美元</b>
Executive Director	執行董事	1 2/0	1 2,70	1 270	1270	1 270	1 7,70	1 270
Mr. Yang, Tou-Hsiung	楊頭雄先生	1	338	750	15	_	_	1,104
Mr. Yang, Cheng	楊正先生	-	16	-	14	_	_	30
Mr. Yang, Kun-Hsiang (Note c)	楊坤祥先生(附註c)	_	374	715	15	_	_	1,104
Mr. Yang, Chen-Wen	楊辰文先生	_	179	525	15	_	_	719
Mr. Yang, Kun-Chou	楊坤洲先生	-	179	525	15	-	-	719
Non-executive Director	非執行董事							
Mr. Chou, Szu-Cheng	周賜程先生	-	_	_	14	-	-	14
Mr. Huang, Ching-Jung	黃景榮先生	1	-	-	14	-	-	15
Independent non-executive	獨立非執行董事							
Director								
Mr. Chao, Pei-Hong	趙培宏先生	2	-	-	14	-	-	16
Mr. Chen, Joen-Ray	陳忠瑞先生	2	-	-	14	-	-	16
Mr. Hsieh, Lung-Fa	謝龍發先生	1	-	-	14	-	-	15
Mr. Ko, Jim-Chen	柯俊禎先生	3	-	-	14	-	-	17
Total	總額	10	1,086	2,515	158	_	_	3,769

- 29 BENEFITS AND INTERESTS OF DIRECTORS
  (DISCLOSURES REQUIRED BY SECTION 383 OF
  THE HONG KONG COMPANIES ORDINANCE
  (CAP. 622), COMPANIES (DISCLOSURE OF
  INFORMATION ABOUT BENEFITS OF DIRECTORS)
  REGULATION (CAP. 622G) AND HK LISTING
  RULES) (continued)
- 29 董事福利及權益(香港公司條例(第 622章)第383條,公司(披露董事利 益資料)規例(第622G章)及香港上 市規則規定披露)(績)
- (A) Directors' and chief executive's emoluments (continued)

(A) 董事及高級行政人員之酬金(續)

For the year ended 31 December 2015:

截至二零一五年十二月三十一日止 年度:

Total	總額	9	1,085	1,359	136	-	-	2,58
Mr. Ko, Jim-Chen	柯俊禎先生	2	-	-	12	-	-	1
Mr. Hsieh, Lung-Fa	謝龍發先生	1	-	-	12	-	-	1
Mr. Chen, Joen-Ray	陳忠瑞先生	2	-	-	12	-	-	1
Mr. Chao, Pei-Hong	趙培宏先生	2	-	-	12	-	-	1
Independent non-executive Director	獨立非執行董事							
Mr. Huang, Ching-Jung	黃景榮先生	1	-	-	12	-	-	1
Non-executive Director Mr. Chou, Szu-Cheng	<b>非執行董事</b> 周賜程先生	=	-	-	12	-	-	1
Mr. Yang, Kun-Chou	楊坤洲先生	-	150	282	13	-	-	44
Mr. Yang, Chen-Wen	楊辰文先生	-	150	282	13	-	-	44
Mr. Yang, Kun-Hsiang (Note c)	楊坤祥先生(附註c)	-	305	392	13	-	-	71
Ar. Yang, Cheng	楊正先生	_	200	_	12	-	-	2
xecutive Director Mr. Yang, Tou-Hsiung	<b>執行董事</b> 楊頭雄先生	1	280	403	13	-	_	6
		千美元	千美元	千美元	千美元	千美元	千美元	千美
		US\$'000	US\$'000	US\$'000	US\$'000	US\$'000	US\$'000	US\$'0
Name of Director	董事姓名	袍金	薪金 (附註a)	酌情花紅	津貼及實物福利 (附註b)	退休福利計劃 所作供款	其他職務已付或 應收之其他酬金	台
			** ^		14.01.17 No.41.45.11	催主向 (日本語刊主)	其附屬公司事務的	
							管理本公司或	
		Fees	(Note a)	bonuses	(Note b)	benefit scheme	undertaking 就董事擔任	Tot
		_	Salary	Discretionary	in kind	a retirement	its subsidiary	_
					and benefits	contribution to	the company or	
					Allowances	Employer's	the affairs of	
							management of	
							with the	
							in connection	
							other services	
							of director's	
							in respect	
							receivable	
							paid or	
							Other emoluments	

#### 綜合財務報表附註

- 29 BENEFITS AND INTERESTS OF DIRECTORS (DISCLOSURES REQUIRED BY SECTION 383 OF THE HONG KONG COMPANIES ORDINANCE (CAP. 622), COMPANIES (DISCLOSURE OF **INFORMATION ABOUT BENEFITS OF DIRECTORS) REGULATION (CAP. 622G) AND HK LISTING RULES) (continued)** 
  - (A) Directors' and chief executive's emoluments (continued)
- 29 董事福利及權益(香港公司條例(第 622章)第383條,公司(披露董事利 益資料)規例(第622G章)及香港上 市規則規定披露)(續)
  - (A) 董事及高級行政人員之酬金(續)

		Aggregate emoli	iments paid to or		
Aggregate emolu	iments paid to or	receivable by dire	ctors in respect of		
receivable by dire	ctors in respect of	their other services	in connection with		
their services as di	rectors, whether of	the managemen	t of the affairs of		
the company or its su	ubsidiary undertaking	the company or its s	ubsidiary undertaking	Total	Total
董事就作為	董事之服務	董事就管理	里本公司或		
(不論為本公司或其	其附屬公司之董事)	其附屬公司	事務有關的		
已獲支付或歷	<b>態收之總酬金</b>	其他服務已獲支付	寸或應收之總酬金	合計	合計
2016	2015	2016	<b>2016</b> 2015		2015
二零一六年	二零一五年	二零一六年	二零一五年	二零一六年	二零一五年
US\$'000	US\$'000	US\$'000	US\$'000	US\$'000	US\$'000
千美元	千美元	千美元	千美元	千美元	千美元
3,769	2,589	-	-	3,769	2,589

Note:

- Salary paid to a director is generally an emolument paid (a) or receivable in respect of that person's other services in connection with the management of the affairs of the company or its subsidiary undertakings.
- (b) Allowances and benefits in kind include travelling allowance.
- The director is also the CEO of the Company, no separate disclosure in respect of the remuneration of the CEO has been made.

附註:

- 支付予一名董事的薪金通常為就 該人士提供與管理本公司或其附 屬公司事務有關的其他服務而獲 支付或應收的酬金。
- 津貼及實物福利包括差旅津貼。
- 該董事兼任本公司行政總裁,並無 就行政總裁的薪酬進行分開披露。

29 BENEFITS AND INTERESTS OF DIRECTORS
(DISCLOSURES REQUIRED BY SECTION 383 OF
THE HONG KONG COMPANIES ORDINANCE
(CAP. 622), COMPANIES (DISCLOSURE OF
INFORMATION ABOUT BENEFITS OF DIRECTORS)
REGULATION (CAP. 622G) AND HK LISTING
RULES) (continued)

#### (B) Directors' retirement benefits

During the year ended 31 December 2016, no other retirement benefits were paid to directors in respect of their services in connection with the management of the affairs of the Company or its subsidiaries undertaking (2015: same).

#### (C) Directors' termination benefits

During the year ended 31 December 2016, no termination benefits were paid to directors (2015: same).

# (D) Consideration provided to third parties for making available directors' services

During the year ended 31 December 2016, no consideration was provided to third parties for making available directors' services (2015: same)

#### (E) Information about loans, quasi-loans and other dealings in favour of directors, controlled bodies corporate by and connected entities with such directors

During the year ended 31 December 2016, no loans, quasi-loans and other dealings in favor of directors, controlled bodies corporate by and connected entities with directors (2015: same).

29 董事福利及權益(香港公司條例(第 622章)第383條,公司(披露董事利 益資料)規例(第622G章)及香港上 市規則規定披露)(績)

#### (B) 董事退休福利

於截至二零一六年十二月三十一日 止年度,並無向董事就彼等管理本公 司或其附屬公司的事務所擔任的職 務支付其他退休福利(二零一五年: 相同)。

#### (C) 終止董事服務權益

於截至二零一六年十二月三十一日 止年度,並無向董事支付終止服務權 益(二零一五年:相同)。

#### (D) 就提供董事服務而向第三方提供的 代價

於截至二零一六年十二月三十一日 止年度,並無就提供董事服務而向 第三方提供代價(二零一五年:相 同)。

#### (E) 有關以董事、受該等董事控制的法人 團體及該等董事的有關連實體為受 益人的貸款、準貸款及其他交易的資 料

於截至二零一六年十二月三十一日 止年度,並無以董事、受該等董事控 制的法人團體及該等董事的有關連 實體為受益人作出的貸款、準貸款及 其他交易(二零一五年:相同)。

# 29 BENEFITS AND INTERESTS OF DIRECTORS (DISCLOSURES REQUIRED BY SECTION 383 OF THE HONG KONG COMPANIES ORDINANCE (CAP. 622), COMPANIES (DISCLOSURE OF INFORMATION ABOUT BENEFITS OF DIRECTORS) REGULATION (CAP. 622G) AND HK LISTING RULES) (continued)

#### (F) Directors' material interests in transactions, arrangements or contracts

No significant transactions, arrangements and contracts in relation to the Group's business to which the Company was a party and in which a director of the Company had a material interest, whether directly or indirectly, subsisted at the end of the year or at any time during the year (2015: same).

#### (G) Five highest paid individuals

The five individuals whose emoluments were the highest in the Group for the year included five (2015: five) executive directors; their emoluments are reflected in the analysis presented above.

#### (H) Senior management remuneration by band

The emoluments fell within the following bands:

#### 29 董事福利及權益(香港公司條例(第 622章)第383條,公司(披露董事利 益資料)規例(第622G章)及香港上 市規則規定披露)(績)

#### (F) 董事於交易、安排或合約中的重大權 益

於本年底或本年度內任何時間,本公司並無訂立與本集團業務有關而本公司董事直接或間接擁有重大權益的任何重大交易、安排或合約(二零一五年:相同)。

#### (G) 五名最高酬金人士

本集團本年度內五名最高酬金人士 包括五名(二零一五年:五名)執行 董事,彼等的酬金已於上文之分析中 反映。

#### (H) 按範圍劃分之高級管理人員酬金 酬金處於以下範圍:

#### Number of individuals

人數

		<b>2016</b> 二零一六年	2015 二零一五年
Emolument bands (in US\$)	酬金範圍(美元)		
US\$80,001 - US\$105,000	80,001美元		
	-105,000美元	2	4
US\$105,001 - US\$130,000	105,001美元		
	-130,000美元	4	7

#### 30 CASH GENERATED FROM OPERATIONS

## 30 業務產生之現金

		2016 二零一六年 US\$′000 千美元	2015 二零一五年 US\$'000 千美元
Profit before income tax	除所得税前溢利	28,476	15,878
Adjustments for:	就以下項目調整:		
<ul><li>Finance costs – net (Note 23)</li></ul>	一財政支出一淨額		
	(附註23)	189	337
<ul> <li>Share of post tax loss of an associate (Note 10)</li> </ul>	一應佔聯營公司 除税後虧損(附註10)	15	28
Depreciation of property, plant and	-物業、廠房及設備折舊	15	20
equipment (Note 7)	(附註7)	18,475	20,758
<ul><li>Provision/(reversal of provision) for</li></ul>	一應收貿易賬款減值		·
impairment of trade receivables	撥備/(撥回)		
(Note 13)	(附註13)	33	(38)
– Amortisation of intangible assets	-無形資產攤銷(附註8)		2.10
(Note 8)  – Amortisation of land use rights (Note 6)	一土地使用權攤銷	133	318
- Amortisation of land use rights (Note 6)	(附註6)	61	66
– Impairment of property, plant and	-物業、廠房及設備減值	01	00
equipment (Note 21)	(附註21)	2,882	1,790
– Loss on disposal of property, plant and	一出售物業、廠房及		
equipment (see below)	設備之虧損(見下文)	176	474
– Gain on disposal of assets held for sale	-出售持作出售資產之		
(Note 21)	收益(附註21)	-	(460)
		50,440	39,151
Change in working capital	營運資金變動		
(excluding the effects of	(未計綜合賬目產生之		
exchange differences on consolidation)  – Inventories	匯兑差額影響) - 存貨	14,755	24,738
<ul><li>Trade receivables, prepayments and</li></ul>	一應收貿易賬款、	14,755	24,736
other receivables	預付款項及		
	其他應收款項	(1,015)	786
<ul> <li>Trade payables, accruals and other</li> </ul>	一應付貿易賬款、		
payables	應計費用及		
	其他應付款項	9,770	(8,627)
<ul> <li>Net changes in balances with related companies</li> </ul>	一與有關連公司賬項之 變動淨值	(121)	2,126
Companies	<i>又到</i> /げ且	(121)	2,120
Cash generated from operations	業務產生之現金	73,829	58,174

#### 綜合財務報表附註

#### **30 CASH GENERATED FROM OPERATIONS** (continued)

In the consolidated statement of cash flows, proceeds from sale of property, plant and equipment comprise:

#### 30 業務產生之現金(續)

在綜合現金流量表內,出售物業、廠房及 設備之所得款項如下:

		2016 二零一六年 US\$'000 千美元	2015 二零一五年 US\$'000 千美元
Net book amount (Note 7) Loss on disposal of property, plant and equipment (Note 21)	賬面淨值(附註7) 出售物業、廠房及設備之 虧損(附註21)	238 (176)	497 (474)
Proceeds from disposal of property, plant and equipment	出售物業、廠房及設備之 所得款項	62	23

#### **31 COMMITMENTS**

#### (a) Capital commitments

The Group's capital expenditure contracted for at the end of the reporting period but not yet incurred is as follows:

#### 31 承擔

(a) 資本承擔 本集團於報告期末已訂約但未產生 之資本支出如下:

		2016 二零一六年 US\$'000 千美元	2015 二零一五年 US\$'000 千美元
Contracted but not provided for Property, plant and equipment Investment in an associate	已訂約但未撥備 物業、廠房及設備 於聯營公司之投資	1,043 2,632	1,087 2,632
		3,675	3,719

#### (b) Operating lease commitments

The Group had future aggregate minimum lease payments under non-cancellable operating leases as follows:

#### (b) 經營租約承擔

本集團根據不可撤銷經營租約須於 未來支付的最低租賃款項總額如下:

	2016	2015
	二零一六年	二零一五年
	US\$'000	US\$'000
	千美元	千美元
No later than one year ——年內	305	518
Later than one year and no later than 一年後但五年內		
five years	809	1,218
Later than five years     五年後	2,138	2,442
	3,252	4,178

#### 綜合財務報表附註

#### **32 CONTINGENT LIABILITIES**

At 31 December 2016, the Company has given guarantees for bank facilities of subsidiaries amounting to US\$128,462,000 (2015: US\$122,850,000), of which US\$83,946,000 (2015: US\$84,662,000) has not been utilised.

#### 33 RELATED PARTY TRANSACTIONS

The ultimate controlling party of the Group is the Yang Family, whose members are Messrs. Yang, Tou-Hsiung, Yang, Cheng, Yang, Yung-Huang, Yang, Kun-Hsiang, Yang, Kun-Chou, Yang, Yung-Jen, Yang, Chen-Wen, Yang, Wen-Hu, Yang, Tung, Ms. Yang, Wen-Yin, Ms. Yang, Shu-Hui and Ms. Yang, Shu-Mei.

(a) The table below summarises the related parties and nature of their relationship with the Group as at 31 December 2016:

#### 32 或然負債

於二零一六年十二月三十一日,本公司為附屬公司為數128,462,000美元(二零一五年:122,850,000美元)之銀行融資提供擔保,其中83,946,000美元(二零一五年:84,662,000美元)尚未動用。

#### 33 有關連人士交易

本集團最終控股方為楊氏家族,其成員包括楊頭雄先生、楊正先生、楊永煌先生、楊 坤祥先生、楊坤洲先生、楊永任先生、楊辰 文先生、楊文湖先生、楊統先生、楊文吟女 士、楊淑惠女士及楊淑媚女士。

(a) 下表概述於二零一六年十二月 三十一日之有關連人士及其與本集 團的關係性質:

#### Related party 有關連人士

Vedan Enterprise CORP ("Taiwan Vedan") 味丹企業股份有限公司 (「台灣味丹」) Dacin International Holdings Ltd. 達欣國際控股有限公司 Capron Group Limited Capron Group Limited Relationship with the Group 與本集團的關係

A substantial shareholder of the Company 本公司的主要股東

An associate of the Group

本集團的聯營公司

A company commonly controlled by the Yang Family 一間由楊氏家族共同控制之公司

- **(b)** Significant related party transactions, which were carried out in the normal course of the Group's business are as follows:
- (b) 在本集團日常業務過程中進行的重 大有關連人士交易如下:

			2016	2015
			二零一六年	二零一五年
		Note	US\$'000	US\$'000
		附註	千美元	千美元
Sale of goods to Taiwan Vedan	向台灣味丹銷售貨品	(i)	6,164	6,729
Technical support fee paid to	向台灣味丹支付技術			
Taiwan Vedan	支援費	(ii)	2,156	2,216
Agency commission income	向台灣味丹收取的			
received from Taiwan Vedan	代理佣金收入	(ii)	6	5

#### Notes:

- In the opinion of the directors of the Company, sales to the related party were conducted in the normal course of business.
- (ii) In the opinion of the directors of the Company, the transactions were carried out in the normal course of business and the fees are charged in accordance with the terms of underlying agreements.

#### 附註:

- (i) 本公司董事認為,向有關連人士作 出之銷售為在日常業務過程中進 行。
- (ii) 本公司董事認為,該等交易在日常 業務過程中進行,並且根據相關協 議的條款收費。

#### 綜合財務報表附註

#### 33 RELATED PARTY TRANSACTIONS (continued)

#### Key management compensation

The compensation paid or payable to key management, including all executive directors and senior management, for employee services is shown below.

#### 33 有關連人士交易(續)

#### (c) 主要管理人員酬金

就僱員服務已付或應付主要管理人 員(包括所有執行董事及高級管理 層)之薪酬載列如下。

		<b>2016</b> 二零一六年	2015 二零一五年
		US\$′000 千美元	US\$′000 千美元
Salaries and other short-term employee benefits	薪酬及其他短期僱員福利	4,464	3,983

#### (d) Year-end balances with the related parties

As at 31 December 2016, the Group had the following significant balances with the related parties:

#### (d) 與有關連人士之年末結餘

於二零一六年十二月三十一日,本集 围與有關連人士之主要結餘如下:

			2016	2015
			二零一六年	二零一五年
		Note	US\$'000	US\$'000
<u></u>		附註	千美元	千美元
Current:	即期:			
Amount due to Taiwan Vedan	應付台灣味丹之款項	(i)	(806)	(934)
Short term loan to an associate	給予聯營公司之			
	短期貸款	(ii)	120	120
Amount due to Capron Group	應付Capron Group			
Limited	Limited之款項	(iii)	(30)	(12)

#### Notes:

- All balances with Taiwan Vedan are unsecured, interestfree and have no fixed terms of payment.
- The short-term loan to an associate is unsecured, bears interest at 4% per annum, denominated in US\$ and is repayable on demand.
- The balance with Capron Group Limited is unsecured, interest-free, denominated in US\$ and repayable within one year.

#### 附註:

- 台灣味丹的所有結餘均為無抵押、 免息及無固定還款期。
- 給予聯營公司之短期貸款為無抵 押、按年利率4厘計息、以美元計 值,並須按要求償還。
- Capron Group Limited之結餘為無 抵押、免息、以美元計值,並須於 一年內償還。

#### 34 BALANCE SHEET AND RESERVE MOVEMENT OF 34 本公司資產負債表及儲備變動 **THE COMPANY**

**Balance sheet of the Company** 

本公司資產負債表

As at 31 December

於十二月三十一日

		於十二月	二十一日
		2016	2015
		二零一六年	二零一五年
	Note	US\$'000	US\$'000
	附註	千美元	千美元
ASSETS	資產		
Non-current assets	非流動資產		
Investments in subsidiaries	於附屬公司之投資	166,030	166,030
Investment in an associate	於聯營公司之投資	3,788	3,788
Loan to subsidiaries	給予附屬公司之貸款	2,200	2,200
Total non-current assets	非流動資產總值	172,018	172,018
Current assets	流動資產		
Amounts due from subsidiaries	應收附屬公司款項	68,421	49,385
Short-term loan to an associate	給予聯營公司之短期貸款	120	120
Prepayments and other receivables	預付款項及其他應收款項	733	1,052
Short-term bank deposits	短期銀行存款	19,816	1,940
Cash and cash equivalents	現金及現金等價物	1,928	5,395
Total current assets	流動資產總值 	91,018	57,892
Total assets	資產總值	263,036	229,910
EQUITY	權益		
Equity attributable to owners of the	本公司擁有人應佔權益		
Company			
Share capital	股本	15,228	15,228
Reserves	儲備 (Note(a))		·
	(附註(a))	243,516	206,121
Total equity	權益總額	258,744	221,349

## 綜合財務報表附註

#### 34 BALANCE SHEET AND RESERVE MOVEMENT OF **THE COMPANY (continued)**

# 34 本公司資產負債表及儲備變動(續)

Balance sheet of the Company (continued)

本公司資產負債表(續)

As at 31 December 於十二月三十一日

Total equity and liabilities	權益及負債總額	263,036	229,910
Total current liabilities	流動負債總額 	4,292	8,561 
Current liabilities Accruals and other payables Bank borrowings Amount due to a related party	<b>負債</b> 流動負債 應計費用及其他應付款項 銀行借貸 應付有關連人士款項	3,714 465 113	2,532 5,756 273
	Note 附註	2016 二零一六年 US\$'000 千美元	2015 二零一五年 US\$'000 千美元

The balance sheet of the Company was approved by the Board of Directors on 28 March 2017 and were signed on its behalf.

本公司資產負債表已獲董事會於二零一七 年三月二十八日審批並由下列人士代表簽

Yang, Tou-Hsiung 楊頭雄

Director 董事

Yang, Kun-Hsiang

楊坤祥 Director 董事

# 34 BALANCE SHEET AND RESERVE MOVEMENT OF THE COMPANY (continued)

# 34 本公司資產負債表及儲備變動(續)

#### **Balance sheet of the Company (continued)**

本公司資產負債表(續)

Note (a) Reserve movement of the Company

附註(a)本公司儲備變動

At 1 January 2015	於二零一五年一月一日	Share premium 股份溢價 US\$'000 千美元	Exchange reserve 匯兑儲備 US\$'000 千美元	Retained earnings 保留盈利 US\$'000 千美元	Total 總額 US\$'000 千美元
Comprehensive income Profit for the year Other comprehensive income Currency translation difference	<b>全面收入</b> 本年度溢利 <b>其他全面收入</b> 匯兑差額	-	(112)	13,880	13,880
Total comprehensive income	全面收入總額	_	(112)	13,880	13,768
Dividends paid	已付股息 	_	_	(2,670)	(2,670)
At 31 December 2015	於二零一五年 十二月三十一日	194,098	(151)	12,174	206,121
At 1 January 2016	於二零一六年一月一日 	194,098	(151)	12,174	206,121
Comprehensive income Profit for the year Other comprehensive loss Currency translation difference	<b>全面收入</b> 本年度溢利 <b>其他全面虧損</b> 匯兑差額	-	- 20	51,719 -	51,719 20
Total comprehensive income	全面收入總額	_	20	51,719	51,739
Dividends paid	已付股息		- <b>-</b>	(14,344)	(14,344)
At 31 December 2016	於二零一六年 十二月三十一日	194,098	(131)	49,549	243,516

# Five-Year Financial Summary 五年財務概要

# CONSOLIDATED RESULTS FOR THE YEARS ENDED 31 截至十二月三十一日止年度綜合業績 DECEMBER

		2016 二零一六年 US\$'000 千美元	2015 二零一五年 US\$'000 千美元	2014 二零一四年 US\$'000 千美元	2013 二零一三年 US\$'000 千美元	2012 二零一二年 US\$'000 千美元
Revenue	收益	327,640	327,821	325,627	342,453	372,922
Profit/(loss) before income tax Income tax expense	除所得税前 溢利/(虧損) 所得税開支	28,476 (6,243)	15,878 (4,048)	(1,496) (1,432)	2,522 (1,794)	9,964 (3,413)
Profit/(loss) attributable to owners of the Company	本公司 擁有人 應佔溢利/ (虧損)	22,501	12,095	(2,434)	1,488	7,342

# CONSOLIDATED ASSETS AND LIABILITIES AS AT 31 於十二月三十一日綜合資產及負債 DECEMBER

		2016 二零一六年 US\$'000 千美元	2015 二零一五年 US\$'000 千美元	2014 二零一四年 US\$'000 千美元	2013 二零一三年 US\$'000 千美元	2012 二零一二年 US\$'000 千美元
Assets and liabilities Total assets Total liabilities	資產及負債 資產總值 負債總額	356,790 (77,584)	356,629 (83,179)	378,440 (111,341)	352,670 (82,513)	353,729 (82,329)
Total equity	權益總額	279,206	273,450	267,099	270,157	271,400

## **Reference for Shareholders**

#### 股東參考資料

Place of Listing : Main Board of 上市地 : 香港聯交所主板

Hong Kong Stock Exchange ("HKEx")

Stock Code

HKEx : 02317 聯交所 : 02317

Access to Bloomberg : 2317 HK Equity 彭博版面 : 2317 HK Equity

Access to Reuters: 2317.HK路透社版面: 2317.HKBoard Lot: 4,000買賣單位: 4,000Par Value: U\$\$0.01面值: 0.01美元Trading Currency: HKD交易貨幣: 港元

#### **FINANCIAL CALENDAR**

Financial year ended 31 December 2016 全年業績結算 二零一六年十二月三十一日 二零一七年三月二十八日 Full year results announced 28 March 2017 全年業績公佈 Annual general meeting 23 May 2017 股東周年大會 二零一七年五月二十三日 二零一七年八月 Interim results to be announced In the last week of 中期業績公佈 最後一個星期\* August 2017\*

· subject to change \* 有待確定

#### **SHAREHOLDER SERVICES**

For enquiries about share transfer and registration, please contact the Company's Hong Kong branch share registrar:

Tricor Tengis Limited Level 22, Hopewell Centre 183 Queen's Road East

Hong Kong

Telephone : (852) 2980 1768 Facsimile : (852) 2528 3158

Holders of the Company's shares should notify the Hong Kong branch share registrars promptly of any change of addresses.

#### 股東服務

股份代號

財務行事曆

任何有關股份過戶及登記之查詢,請聯絡本公司 之香港股份過戶登記分處:

卓佳登捷時有限公司

香港

皇后大道東183號 合和中心22樓

電話: (852) 2980 1768 傳真: (852) 2528 3158

持有本公司股份之人士,若更改地址,請盡快通 知香港股份過戶登記分處。

# **Investor Relations**

## 投資者關係

Over the years, the Group has been committed to maintaining close contact and good communication with investors in a professional and open manner to collect more information and valuable opinions, as well as providing timely disclosure of its business strategies and directions of the Group, so as to enhance corporate governance while strengthening investor confidence.

一直以來,集團致力以專業及坦誠的態度與投資 者維持緊密及良好的溝通,收集更多訊息及寶貴 意見,並及時披露有關集團的業務策略及發展方 向,以鞏固企業管治和投資者信心。

During the year under review, the management team had regular meetings and conference calls with investors in Hong Kong and was proactive in dispatching the latest information of its business to investors. Information about an environmental issue related to its Vietnam operation was relayed to investors. This is in line with the Group's commitment to keep up open and transparent communication as well as ensuring that investors fully understand its operations in order for them to make sound investment decisions.

於回顧年度內,集團管理層均定期與本港投資者 會面及進行電話會議,積極及主動向投資者發佈 最新資訊及業務消息,更就越南廠房的環保事宜 對投資者講解説明,力求保持信息的公開與透 明,讓投資者充分了解公司營運情況,作出最佳 的投資決定。

Vedan International places strong emphasis of maintaining good investor relations. During the year under review, the Group hosted a total of 31 one-on-one meetings and teleconferences with major international institutional investors including Macquarie Securities, CIMB Securities, CCB International Securities, ABCI Securities and Value Partners, among others, employing all the different important channels to nurture good investor relations.

味丹國際相當重視投資者關係。於回顧年度內, 集團管理層定期與國際知名的投資機構如麥格 理證券、聯昌証券、建銀國際證券、農銀國際證 券及惠理基金等舉行31次個別投資者會議及電 話會議,達致投資者關係目標的重要媒介。

In addition, the Group constantly interacts with investors via its corporate website. During the year, the Group has posted its announcements, annual and interim reports, and all relevant disclosures and circulars on its website promptly for the convenient access and reference by investors. The Company website address is: http://www.vedaninternational.com

另一方面,集團通過網站與投資者保持溝通。期 內集團及時更新公告、年報及中期業績報告及通 告均上載至集團網站,讓投資者充分掌握集團 的最新資訊,切合投資者的需要。公司網址為: http://www.vedaninternational.com °

Vedan welcomes all opinions and suggestions from investors. The e-mail address of its investor relations department is vdi@vedaninternational.com

味丹國際期待投資者繼續對集團提出寶貴 意見,歡迎隨時與集團的投資者關係部聯絡 vdi@vedaninternational.com °



Vedan International (Holdings) Limited 味丹國際 (控股) 有限公司

www.vedaninternational.com