

(Incorporated in the Cayman Islands with limited liability) Stock code: 01165



2016

REPORT

WORLD'S LEADING CLEAN ENERGY PROVIDER LOW-CARBON & ENERGY-SAVING INTEGRATED SOLUTIONS PROVIDER

ANNU

Energy Saving

Coal 480,818 tonne

H₂0 5,314,376 m³

Electricity Generated Year 2016 **1,328,594** MWh Year 2015 **1,016,312** MWh

Reduction of Emissions

Smoke and Dust 23,271,599 tonne

CO₂ 1,291,393 tonne

SO₂ 85,538 tonne

NO_x 42,168 tonne

Contents

2	Corporate Information
4	Chairman's Statement
8	Management Discussion and Analysis
20	Five-year Statistics
22	Corporate Governance Report
38	Biographical Details of Directors and Senior Management
41	Report of the Directors
54	Independent Auditor's Report
62	Consolidated Statement of Profit or Loss and Other Comprehensive Income
63	Consolidated Statement of Financial Position
65	Consolidated Statement of Changes in Equity
67	Consolidated Statement of Cash Flows
70	Notes to the Consolidated Financial Statements
211	Financial Summary
212	Definitions



Corporate Information

DIRECTORS

Executive Directors

Mr. Zhang Yi *(Chairman)* Mr. Luo Xin *(Chief Executive Officer)* Mr. Shi Jianmin *(Vice Chairman)* Mr. Wang Yu Mr. Lei Ting *(resigned on 2 April 2016)* Mr. Lu Bin

Independent Non-executive Directors

Mr. Tao Wenquan Mr. Zhao Yuwen Mr. Kwong Wai Sun Wilson

AUDIT COMMITTEE

Mr. Kwong Wai Sun Wilson *(Chairman)* Mr. Tao Wenquan Mr. Zhao Yuwen

REMUNERATION COMMITTEE

Mr. Kwong Wai Sun Wilson *(Chairman)* Mr. Zhang Yi Mr. Tao Wenquan Mr. Zhao Yuwen

NOMINATION COMMITTEE

Mr. Zhang Yi *(Chairman)* Mr. Kwong Wai Sun Wilson Mr. Zhao Yuwen

COMPANY SECRETARY

Mr. Tse Man Kit Keith

AUTHORIZED REPRESENTATIVES

Mr. Zhang Yi Mr. Tse Man Kit Keith

REGISTERED OFFICE

Cricket Square, Hutchins Drive P.O. Box 2681 Grand Cayman, KY1-1111 Cayman Islands

HEADQUARTER AND PRINCIPAL PLACE OF BUSINESS IN HONG KONG

Portion C, 30/F, Bank of China Tower, 1 Garden Road, Central, Hong Kong

PRINCIPAL PLACE OF BUSINESS IN CHINA

No. 12 Xinhua Road National Hi-tech Industrial Development Zone Wuxi City Jiangsu 214028, China

AUDITOR

Deloitte Touche Tohmatsu

Corporate Information (Continued)

#

LEGAL ADVISER

As to Hong Kong law Herbert Smith Freehills

CAYMAN ISLANDS PRINCIPAL SHARE REGISTRAR AND TRANSFER OFFICE

Conyers Trust Company (Cayman) Limited Cricket Square, Hutchins Drive Box 2681 Grand Cayman, KY1-1111 Cayman Islands

HONG KONG SHARE REGISTRAR

Computershare Hong Kong Investor Services Limited Shops 1712-1716, 17th Floor Hopewell Centre, 183 Queen's Road East Wanchai, Hong Kong

COMPANY WEBSITE

www.sfcegroup.com

STOCK CODE

01165

E Chairman's Statement

Dear Shareholders,

On behalf of the board (the "**Board**") of directors (the "**Directors**") of Shunfeng International Clean Energy Limited (the "**Company**"), I am pleased to present the audited results of the Company and its subsidiaries (collectively the "**Group**") for the year ended 31 December 2016.

2016 proved to be another year of both opportunities and challenges for the global renewable energy market. China continued to build up the momentum to escalate the growth of new PV installation on the base of 15GW in 2015 and the National Energy Administration (NEA) officially announced in June 2016 the annual target of 18GW new PV installation by end of 2016.

Total Power Generated Of 1,328,594 MWh by 2016

A Global Leading Clean Energy Supplier A Low-Carbon and Energy-Saving Integrated Solutions Provider

However, undeniably the world's economy has further deteriorated and is faced with many political and economic uncertainties. European members were mulling about the solutions for political and economic issues arisen by the influx of massive refugees. In the meantime Brexit (i.e. the departure of the United Kingdom of the European Union) has evoked political division to the European Union, and more profoundly Brexit has cast a cloud over the economic prospect of both Europe and the United Kingdom. While in the East, Japan and China were blown by the economic downside pressure. After years of rapid economic growth, China saw its GDP growth dropped to around 6.5% and the government reported significant decline in their fiscal revenues. In this context, the delay of subsidy payment by the PRC government and the curtailment of solar PV generation imposed by the local grid in the north-west provinces and autonomous regions continued to be the major challenges for the China's renewable industry.

Chairman's Statement (Continued)

Despite all the challenges, the PRC government has been seeking strategic economic restructuring and mulling industry upgrading fuelled by technology innovation. On 8 January 2016, one of our subsidiaries, Lattice Power Corporation (**"Lattice Power**"), won the first prize of the National Technological Invention Award for the "High Efficacy GaN-on-Si Blue LED" technology that was jointly developed by Lattice Power, Nanchang University and CECEP Lattice Lighting Co., Ltd.

With all these challenges of the new norm of economic slowdown and overall market volatility, the Group adapted to development trends and continued with its strategic transition. In the international market, the Group gradually transformed from a developer of solar products and solar power plants into a diversified service provider of comprehensive clean energy solutions. Below is a business review of 2016 and the prospect for 2017 of our Group.

BUSINESS REVIEW

For the year ended 31 December 2016, the Group recorded a revenue of RMB8,276 million, representing an increase of 17.7% from RMB7,032 million in 2015. The growth in revenue was mainly attributable to higher sales of solar products and LED products, as well as a fast increase of revenue from solar power generation.

During 2016, the Group continued to optimize solar products manufacturing operations at its subsidiaries in China, and leveraged the strong market growth opportunities, in particularly in China before the June 30. The Group achieved a 15.7% growth in revenue of solar products to RMB6,812 million to external third parties.

In 2016, the Group maintained the total scale of on-grid solar power plants and continued to maximize the solar power generation in spite of the severe curtailment in the North-West regions throughout the Year 2016. The revenue from the solar power generation reached RMB1,075 million during the Year, representing an increase of 20.2% compared to RMB895 million in 2015.

2016 was the first year for Lattice Power to be fully integrated in the Group's consolidated financial report. Lattice Power recorded revenue of RMB280 million during the Year, as the company continued to drive initiatives to optimize the commercialization of GaN-on Silicon LED technology and further cooperated with downstream manufacturers to expand indoor and outdoor market applications for GaN-on Silicon LED chips and LED packages.

FUTURE PROSPECT

Looking into 2017, global clean energy industry will continue to post strong growth momentum. The following trends will be irreversible: firstly fossil fuels will be replaced by renewable energy; secondly distributed renewable energy resources will continue to be integrated into the smart grid power system; thirdly each individual will play a role in the development of renewable energy and may have an access to the "interconnected" clean energy.

In China, the National Development and Reform Commission continues to support the development of clean energy, including the "13th Five-Year Plan" for renewable energy. Meanwhile, the Ministry of Housing and Urban-Rural Development has rolled out supporting policies on the construction of characteristic towns nationwide. With the competitive expertise in various sources of clean energy such as solar PV, LED lighting and internet monitoring systems, the Group will be in an unique position to provide the comprehensive clean energy solutions to these characteristic towns with substantial energy saving results in the same way as demonstrated in the project of Hongqiao International School in Shanghai.



Chairman's Statement (Continued



Faced with opportunities and challenges, all members of the Group will stick to the agreed business strategies. Through leveraging the powerful brand established by Shunfeng in the global market, the Group will continue to expand the businesses of solar power plant construction and operation and the manufacturing of solar products. In the meantime, the Group will deepen business consolidation and seek to explore businesses related to clean energy and resources, so as to realize diversified development and to build itself as a globally leading provider of clean energy that is committed to offering customers integrated low-carbon and energy-saving solutions.

On behalf of the Board, I would like to thank our management team and staff for their dedication and hard work, and our shareholders and business partners for their on-going trust and support. We are committed to our mission of delivering cost-effective, clean energy solutions to our customers and thus creating values for our shareholders.

Mr. Zhang Yi Chairman

28 March 2017

Management Discussion and Analysis

Management Discussion and Analysis



BUSINESS REVIEW

The Group has evolved from engaging purely in solar power business into a diversified leading integrated provider of clean energies and low-carbon and energy-saving solutions with international influences. The Group will continue to proactively explore various kinds of clean energy resources with an aim to lay a solid foundation for its development into a global leading supplier which provides low-carbon and energy-saving integrated solutions.

Solar Power Generation

During the Year, the solar power plants owned by the Group generated an aggregate of approximately 1,328,594 MWh.

	For the year ended 31 December		
	2016	2015	% of
	MWh	MWh	Changes
Power generation volume:			
PRC	1,282,217	977,192	31.2%
Overseas	46,377	39,120	18.6%
Total	1,328,594	1,016,312	30.7%

As at 31 December 2016, the Group's solar power plants successfully realized a total installed capacity of 1,600 MW of ongrid generation, with 110 MW under construction.

Management Discussion and Analysis (Continued

Manufacturing and Sales of Solar Products

As at 31 December 2016, the sales volume of solar products amounted to 2,954.6 MW, representing an increase of 672.3 MW or 29.5% from 2,282.3 MW for the year ended 31 December 2015.

	For the year ended 31 December		
	2016	2015	% of
	MW	MW	Changes
Sales volume to independent third parties:			
Wafers	55.8	91.4	-38.9%
Cells	1,465.6	887.1	65.2%
Modules	1,433.2	1,303.8	9.9%
Total	2,954.6	2,282.3	29.5%

As at 31 December 2016, our top five customers represented approximately 14.9% of our total revenue as compared to approximately 22.6% in 2015. Our largest customer accounted for approximately 5.6% of our total revenue for the Year as compared to approximately 7.7% in 2015. These changes were mainly due to our continuing efforts to optimize the customer base. We believe that product quality and cost advantage will be crucial in the upcoming era of solar energy. Our largest customer is one of the largest solar companies in the PRC, which mainly purchase solar cells from the Group and has been maintaining business relationship with the Group for more than seven years. Other major customers purchase solar products or solar power from the Group. The Group has been maintaining business relationship with such customers for one year to five years and offered them credit periods ranging from 30 days to 180 days. As at the date of this annual report, our major customers repaid their debts in accordance with the agreed commercial terms on time and the outstanding receivables were still within the credit periods granted by the Group. After conducting internal assessment by the Group, it is concluded that our major customers have good repayment history and credibility. In order to minimize the credit risk, the Directors continuously monitor the level of exposure via frequent review of the financial conditions and credibility of the major customers, so as to ensure that prompt actions will be taken to lower exposure.

In 2016, our sales to the PRC-based customers represented approximately 67.8% of the Group's total revenue, as compared to approximately 52.3% in 2015. In 2016, our sales to overseas customers represented approximately 32.2% of the Group's total revenue, as compared to approximately 47.7% in 2015. Our strong track record of product quality, advanced proprietary technology and effective cost control measures have contributed to our reputation and thus our success in optimizing our customer base. We believe that such strategic measures will continue to create strong and sustainable market demand for our products.

Management Discussion and Analysis (Continued)

The Group acquired a 63.13% equity interest in Suniva Inc. (**"Suniva**") in October 2015 and was accounted for the accounts of the Group as a joint venture. As the solar product market competition has become fierce in the United Sates during the Year, Suniva has been operating at a loss. In light of the loss incurred, the severe financial difficulty experienced by Suniva, and certain unfavourable factors expected by the management, the Directors recognized an impairment loss of RMB259,888,000 in relation to the Group's interest in Suniva as a joint venture and a provision of RMB221,466,000 on the financial guarantee expenses in respect of Suniva's additional bank borrowing and an accounts payable of RMB6,784,000 raised for the Year.

The Group strives to become a global leading supplier of clean energy and low-carbon and energy-saving integrated solutions. Apart from leveraging on the positive brand awareness of "Shunfeng" and "Suntech" established over years in the global market to continuously expand the businesses of construction and operation of global solar power plants and manufacturing of solar products, the Group also pursues other clean energy related businesses to realize diversified business development.

Solar Power Plants Operation and Services

S.A.G., a German solar power enterprise acquired by the Group in 2014, enhanced the Group's capability in solar project development, engineering, procurement and construction ("**EPC**"), solar power plant monitoring and operation and maintenance businesses on a global scale. S.A.G. offers a broad range of services within the solar industry and its wholly-owned subsidiary, meteocontrol Gmbh ("**meteocontrol**"), is one of the world's largest independent photovoltaic plant monitoring service providers. meteocontrol has extensive solar power plant monitoring, operation and maintenance experience in residential, commercial and utility sectors and has a monitoring volume of 12GW. meteocontrol offers services covering the entire process of solar power plant projects, from planning and installation to global operation and maintenance, and also provides independent consultation for the projects at every stage. In addition, meteocontrol is the only company to receive accreditation from DAkkS, a research institution authorized by the German government. During the Year, meteocontrol has brought revenue of RMB110 million (2015: approximately RMB105 million) to the Group.

Nevertheless, S.A.G. Interests recorded a loss during the Year. Due to adverse changes in market conditions subsequent to initial recognition and certain unfavourable factors expected by the management, the directors of the Company no longer expected S.A.G. Interests to bear any benefit of synergies, revenue growth, future market development and assembled workforce in the foreseeable future. As a result, the Group recognised impairment loss on goodwill of RMB107,856,000 in relation to S.A.G Interests, and partial impairment losses on intangible assets and certain interests in associates held by S.A.G. Interests of RMB35,623,000 and RMB18,944,000, respectively.

Ŧ

Production and Sales of LED Products

The Group completed the acquisition of 59% equity interest of Lattice Power in August 2015. Lattice Power is principally engaged in the development, manufacturing, marketing and sales of LED chips and LED packages for the use in general indoor and outdoor lighting, specialty lighting, LCD backlighting and related industries. During the Year, the sales of LED chips, LED packages and other LED products within the Group's production business amounted to RMB280 million while it amounted to approximately RMB146 million in 2015. Lattice Power incurred loss in the year due to severe market condition and substantial research and development expenses. In light of the loss incurred during the Year, the management assessed the recoverable amounts in relation to each cash-generating-units determined based on a value-in-use calculation, and recognized impairment losses on goodwill and intangible assets of RMB412,171,000 and RMB160,864,000 respectively, and partial impairment losses on property, plant and equipment of RMB244,891,000 in relation to Lattice Power. In addition, the Group also recognised gain of RMB254,929,000 on changes in fair value of Series E Warrants in Lattice Power during the Year.

Management Discussion and Analysis (Continued

Financing Activities

During the Year, the Group has earned continuous support from financial institutions to fund the development of solar business. In 2016, the Company has successfully issued private placement bonds and obtained loans from financial institutions. These funds serve as a significant support for enhancing liquidity and future business development.

	RMB'000
Issue of private placement bonds Loans from financial institutions	450,000 6,026,802
Total	6,476,802

FINANCIAL REVIEW

Revenue

Revenue increased by RMB1,244.1 million, or 17.7%, from RMB7,032.4 million for the year ended 31 December 2015 to RMB8,276.5 million for the Year, primarily due to the fact that most of the solar power plants of the Group that completed on-grid connection before 2016 have completed testing and commenced operation in 2016 and thus generated revenue from power generation, with power generation that has completed testing and included in revenue increasing by 27.5% from 1,013,252 MWh for the year ended 31 December 2015 to 1,291,875 MWh for the Year; the sales volume of our solar products increased by 29.5% from 2,282.3 MW for the year ended 31 December 2015 to 2,954.6 MW for the Year; revenue from solar power plants monitoring service increased by 4.8% from RMB105.0 million for the year ended 31 December 2015 to RMB110.0 million for the Year; and sales revenue from LED products amounted to RMB280.0 million.

The volume of electricity generated by the Group increased due to increase in the total on-grid scale for power generation. However, in certain provinces and regions where the power plants of the Group are located, the use of electricity continues to be limited, resulting in loss of power generation volume and approximately RMB 490 million in revenue of the Group from power generation.

Management Discussion and Analysis (Continued)

For the Year, sales of solar products accounted for 82.3% of the total revenue, of which sales of modules, cells, wafers and PV systems accounted for 49.9%, 30.1%, 0.8% and 1.5% of the total revenue, respectively; revenue from solar power generation accounted for 13.0% of the total revenue. Revenue from solar power plants monitoring service accounted for 1.3% of the total revenue while sales from LED products accounted for 3.4% of the total revenue.

Solar modules

Revenue from the sales of solar modules increased by RMB89.3 million, or 2.2%, from RMB4,042.1 million for the year ended 31 December 2015 to RMB4,131.4 million for the Year, primarily due to an increase in the Group's sales volume by 129.4 MW or 9.9% from 1,303.8 MW for the year ended 31 December 2015 to 1,433.2 MW for the Year, but was partially offset by the decrease in the average selling price of our products by 6.5% from RMB3.1 per watt for the year ended 31 December 2015 to RMB2.9 per watt for the Year.

Solar cells

Revenue from the sales of solar cells increased by RMB859.5 million, or 52.7%, from RMB1,630.7 million for the year ended 31 December 2015 to RMB2,490.2 million for the Year, and the sales volume increased by 578.5 MW or 65.2% from 887.1 MW for the year ended 31 December 2015 to 1,465.6 MW for the Year, the increase in revenue from the sales of solar cells was partially offset by the decrease in the average selling price of our products by 5.6% from RMB1.8 per watt for the year ended 31 December 2015 to RMB1.7 per watt for the Year.

Solar wafers

Revenue from the sales of solar wafers decreased by RMB27.5 million, or 30.6%, from RMB90.0 million for the year ended 31 December 2015 to RMB62.5 million for the Year, which was primarily attributable to the decrease in sales volume by 38.9% from 91.4 MW for the year ended 31 December 2015 to 55.8 MW for the Year.

Solar power generation

Revenue from solar power generation increased by RMB180.4 million, or 20.2%, from RMB894.2 million for the year ended 31 December 2015 to RMB1,074.6 million for the Year, primarily because total power generated amounted to 1,328,594.4 MWh, of which 1,291,874.9 MWh was recorded as revenue from power generation upon completion of testing.

Solar Power Plant Operation and Services

meteocontrol, as a wholly owned subsidiary of S.A.G., acquired by the Group in 2014, provides solar power plant monitoring service. The revenue from relevant service fee generated during the Year increased by RMB5.0 million or 4.8% from RMB105.0 million for the year ended 31 December 2015 to RMB110.0 million for the Year.

LED products

The Group completed the acquisition of Lattice Power in August 2015. Revenue from the sales of LED chips, LED packages and other LED products increased by RMB134 million or 91.7% from RMB146.0 million for the year ended 31 December 2015 to RMB280.0 million for the Year.

Management Discussion and Analysis (Continued

Geographical market

In terms of geographical markets from which our revenue was generated, approximately 67.8% of the total revenue for the Year was generated from sales to our PRC customers, as compared to 52.3% for the year ended 31 December 2015. The remaining portion was generated from the sales to our certain overseas customers, who are mainly based in certain Asian, North American and European countries.

Cost of sales

Cost of sales increased by RMB1,068.1 million, or 18.7%, from RMB5,706.3 million for the year ended 31 December 2015 to RMB6,774.4 million for the Year, primarily due to the increase in our total shipment volume of solar products and the increase in power generation volume of solar power generation business.

Gross profit

Gross profit increased by RMB176 million, or 13.3%, from RMB1,326.1 million for the year ended 31 December 2015 to RMB1,502.1 million for the Year.

Other income

Other income decreased by RMB93.6 million, or 38.1%, from RMB245.5 million for the year ended 31 December 2015 to RMB151.9 million for the Year, primarily due to (1) the decrease in technical advisory income by RMB41.1 million or 93% from RMB44.2 million for the year ended 31 December 2015 to RMB3.1 million for the Year, and (2) the decrease in gain on sales of raw and other materials by RMB10.4 million or 64.2% from RMB16.2 million for the year ended 31 December 2015 to RMB5.8 million for the Year. However, the decrease was partially offset by an increase in bank interest income, which increased by RMB19 million.

Other gains and losses and other expenses

Other gains and losses and other expenses recorded a significant decline of RMB2,126.7 million, or 519.8% from a net gain of RMB409.1 million for the year ended 31 December 2015 to a net loss of RMB1,717.6 million for the Year, which was primarily due to (1) the increase in recognition of doubtful debts for trade and other receivables of RMB791.0 million or 199.3%, from a net gain of RMB396.8 million for the year ended 31 December 2015 to a net loss of RMB394.2 million for the Year, (2) the increase in impairment loss on solar power plants by RMB204.7 million, or 1,218.5% from a net loss of RMB16.8 million for the year ended 31 December 2015 million for the Year primarily due to expiration of certain construction permits and cessation of the construction of the relevant solar plants, (3) impairment loss on goodwill of RMB520 million for the Year (for the year ended 31 December 2015: nil), (4) impairment loss on interest in a joint venture of RMB259.9 million for the Year (for the year ended 31 December 2015: nil) and (5) impairment loss on intangible assets of RMB196.5 million for the Year (for the year ended 31 December 2015: nil). However, the effect were partially offset by the increase in gain on change in fair value of derivative financial liabilities, which increased by RMB328.8 million to RMB350.3 million for the Year.



Management Discussion and Analysis (Continued)

Distribution and selling expenses

Distribution and selling expenses increased by RMB68.8 million or 22.3%, from RMB308.2 million for the year ended 31 December 2015 to RMB377 million for the Year, primarily due to the increase in shipment volume for the Group's solar products.

Administrative expenses

Administrative and general expenses decreased by RMB8.9 million, or 1.3%, from RMB673.8 million for the year ended 31 December 2015 to RMB664.9 million for the Year.

Research and development expenses

Research and development expenses increased by RMB47.1 million, or 36.1%, from RMB130.5 million for the year ended 31 December 2015 to RMB177.6 million for the Year, primarily due to the increase in the expenses on research and development investment and related material costs.

Share of losses of associates

Share of losses of associates for the year decreased by RMB63.3 million, or 90.7%, from RMB69.8 million for the year ended 31 December 2015 to RMB6.5 million for the Year.

Share of losses of a joint venture

Share of losses of a joint venture for the Year amount to RMB82.6 million, which was attributable to Suniva, a joint venture acquired in October 2015.

Finance costs

Finance costs increased by RMB332.2 million, or 47.5%, from RMB699.6 million for the year ended 31 December 2015 to RMB1,031.8 million for the Year, primarily due to (1) the increase in interest on borrowings by RMB184.5 million, or 31.3% to RMB774.1 million and (2) the increase in effective interest on bond payables by RMB52.1 million, or 828.2% to RMB58.4 million.

Loss before tax

Due to the above reasons, profit before tax decreased by RMB2,489.9 million from the profit before tax of RMB85.8 million for the year ended 31 December 2015 to the loss before tax of RMB2,404.1 million for the Year.

Management Discussion and Analysis (Continued

Income tax credit

Income tax expense decreased by RMB32.5 million, or 116.9%, from income tax expense of RMB27.8 million for the year ended 31 December 2015 to income tax credit of RMB4.7 million for the Year, primarily due to the increase in deferred tax credit for the Year.

Loss for the Year

As a result of the reasons stated above, profit for the Year decreased by RMB2,457.4 million, from the profit of RMB58 million for the year ended 31 December 2015 to the loss of RMB2,399.4 million for the Year.

Inventory turnover days

The inventories of the Group mainly comprise raw materials, work-in-progress and finished goods. The decrease in inventories was mainly due to increase in demand for our solar products. Included in the balance of the inventories as at 31 December 2016 was a write-down of inventories of RMB73.5 million (31 December 2015: RMB97.6 million), which was mainly attributable to inventories bought in previous years at higher price. The inventory turnover days as at 31 December 2016 was 38.5 days (31 December 2015: 54.4 days), and the decrease in inventory turnover days was mainly attributable to the increase in demand of our solar products.

Trade receivables turnover days

The trade receivables turnover days as at 31 December 2016 was 99.7 days (31 December 2015: 85.4 days). The increase in turnover days was mainly due to new addition of overseas customers and the Group has not yet realized part of the tariff subsidy, while the trade receivables turnover days as at 31 December 2016 was still within the credit period (normally 30 to 180 days) which the Group granted to its customers.

Trade payables turnover days

The trade payables turnover days as at 31 December 2016 was 56 days (31 December 2015: 57.7 days). Given the established business relationship and the change in overall market environment, the Group paid to the suppliers in due course based on the credit terms during the Year.

Indebtedness, liquidity, gearing ratio and capital structure

The Group's principal sources of working capital included cash flow from operating activities, bank and other borrowings. As at 31 December 2016, the Group's current ratio (current assets divided by current liabilities) was 0.82 (31 December 2015: 0.82) and it was in a negative net cash position.

Management Discussion and Analysis (Continued)

The Group has always adopted a prudent treasury management policy. The Group places strong emphasis on having funds readily available and accessible and is in a stable liquidity position with sufficient funds in standby banking facilities to cope with daily operations and meet our future development demands for capital. As at 31 December 2016, the Group was in a negative net cash position of RMB13,950.7 million (31 December 2015: RMB10,553.7 million), which included cash and cash equivalents of RMB912.6 million (31 December 2015: RMB1,854.4 million), bank and other borrowings of RMB11,425.2 million (31 December 2015: RMB9,631.8 million), convertible bonds of RMB2,279.2 million (31 December 2015: RMB2,056.3 million), bond payables of RMB1,012.1 million (31 December 2015: RMB539.2 million) and obligations under finance leases of RMB146.8 million (31 December 2015: RMB180.8 million).

The Group's borrowings were mainly denominated in RMB and HKD while its cash and bank balances, restricted bank deposits and pledged bank deposits were mainly denominated in RMB, HKD, USD and Euro. The Group's net debts to equity ratio (net debt divided by shareholders' equity) increased from 129.1% as at 31 December 2015 to 229.0% as at 31 December 2016.

During the Year, the Group did not enter into any financial instrument for hedging purposes nor did the Group have any currency borrowings and other hedging instruments to hedge against foreign exchange risks (31 December 2015: Nil).

Contingent liabilities and guarantees

As at 31 December 2016, the Group provided guarantees to independent third parties and a joint venture with a total amount of RMB354.3 million (31 December 2015: RMB126.1 million), of which RMB307.7 million (31 December 2015: RMB79.4 million) has been provided and recognized as provision in the statement of financial position. As at 31 December 2016, save as disclosed above, the Group had no significant contingent liabilities.

Charges on the Group's assets

As at 31 December 2016, the Group had pledged certain trade and other receivables with carrying amount of RMB1,117.1 million (31 December 2015: RMB984.8 million) and certain property, plant and equipment, prepaid lease payments and solar power plants with carrying amount of approximately RMB11,762.7 million (31 December 2015: RMB10,417.9 million) to various banks for securing loans and general credit facilities granted to the Group.

As at 31 December 2016, the Group pledged cash deposits and restricted bank deposits in an aggregate amount of approximately RMB2,156.6 million (31 December 2015: RMB1,474.9 million) to banks to secure banking credit facilities granted to the Group.

Save as disclosed above, as at 31 December 2016 and 31 December 2015, none of the other assets of the Group were pledged in favor of any financial institution.

Management Discussion and Analysis (Continued

Exposure to the fluctuation in exchange rates

Certain bank balances and cash, restricted bank deposits and pledged bank deposits, trade and other receivables, trade and other payables and borrowings are denominated in currencies other than RMB, which exposes the Group to foreign exchange risks. The Group currently does not have a foreign currency hedging policy. However, the Directors closely monitor the foreign exchange risk profile and control exchange exposure through arrangement of foreign currency forward contracts, and will consider hedging significant foreign currency exposure should the need arise.

Significant investments held and material acquisitions or disposals

As at the date of this annual report, the Group completed various acquisitions of equity interests in independent third party entities. For details of such projects, please refer to the section entitled "Management Discussion and Analysis – Business Review".

Save as disclosed in the consolidated financial statements, there was no other substantial acquisition of subsidiaries or associates by the Group during the Year.

Human resources

As at 31 December 2016, the Group had 6,921 employees (31 December 2015: 7,039). The remuneration packages for the existing employees include basic salaries, discretionary bonuses and social security contributions. Pay levels of the employees are commensurate with their responsibilities, performance and contribution.

Final dividend

The Board has resolved not to declare final dividend for the Year.

Five-year Statistics

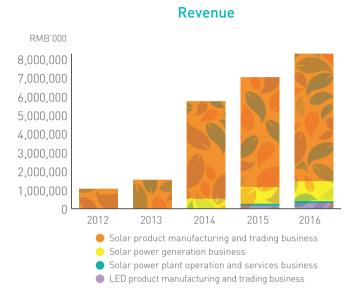
Year	2012	2013	2014	2015	2016
Financial performance					
Turnover growth (%)	[46.3%]	44.4%	275.6%	22.4%	17.7%
Gross profit margin (%)	6.1%	9.9%	22.1%	18.9%	18.1%
Net profit margin (%)	(25.6%)	(118.8%)	22.7%	0.8%	(29.0%)
EBITDA (in RMB thousands)	(115,833)	(1,664,108)	2,313,772	1,747,158	(274,000)
Adjusted EBITDA (in RMB thousands)*	86,124	151,890	1,321,748	1,763,997	1,682,352
Adjusted EBITDA margin (%)*	8.1%	9.9%	23.0%	25.1%	20.3%
EPS (in RMB cents)	(11.95)	(110.48)	56.98	1.33	(49.72)
Total indebtedness (in RMB thousands)	951,977	3,318,937	8,785,684	12,408,035	14,863,270
Gearing ratio (%)	68.4%	63.6%	56.2%	56.4%	
Interest coverage (times)	[2.6]	(39.8)	5.5	1.1	(1.3)
Trade receivable turnover (in days)	75.3	35.8	43.9	85.4	99.7
Trade payable turnover (in days)	68.7	38.6	37.5	57.7	56.0
Inventory turnover (in days)	20.3	11.6	39.6	54.4	38.5
Operation performance					
Power Generation Volume	_	-	607,793 MWh	1,016,312 MWh	1,328,594 MWh
Sales volume					
Manufacturing business					
Solar wafers	_	_	66.9 MW	91.4 MW	23.3 MW
Monocrystalline solar cells	115.9 MW	107.7 MW	143.7 MW	116.2 MW	361.42 MW
Multicrystalline solar cells	257.5 MW	372.8 MW	669.8 MW	679.1 MW	931.81 MW
Solar modules	_	_	645.1 MW	995.8 MW	1,119.25 MW
Trading business					
Solar wafers	2.7 MW	314.8 MW	524.4 MW	_	32.5 MW
Monocrystalline solar cells	_	_	_	1.6 MW	78.27 MW
Multicrystalline solar cells	_	_	56.1 MW	90.3 MW	94.07 MW
Solar modules	13.4 MW	22.0 MW	37.8 MW	308.0 MW	314.02 MW

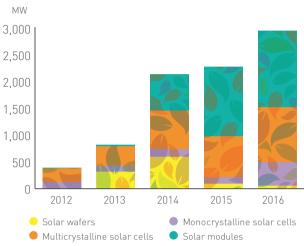
* Adjusted EBITDA excluded finance costs, income tax, depreciation, amortization and impairment loss on property, plant and equipment, goodwill, intangible assets, solar power plants, interests in a joint venture and associates, trade and other receivables and prepayments to suppliers.

Annual Report 2016

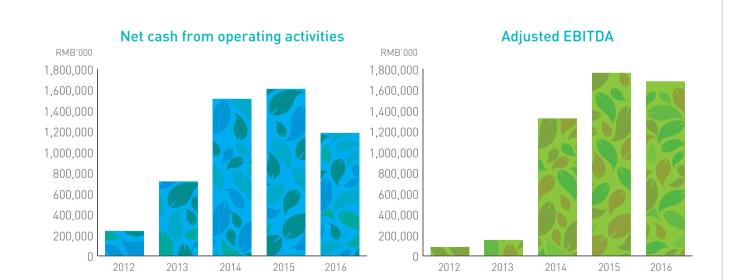
Five-year Statistics (Continued)







Sales volume





Corporate Governance Report

Corporate Governance Report

Good corporate governance is conducive to enhancing overall performance, transparency and accountability and is essential in modern corporate administration. The Board continuously observes the principles of good corporate governance in the interests of Shareholders and devotes considerable effort to identifying and formalizing best practice.

CORPORATE GOVERNANCE CODE

Save for Code Provision A.6.7 of the Corporate Governance Code, the Company has complied with all applicable code provisions under the Corporate Governance Code as set out in Appendix 14 to the Listing Rules for the Year. For further details, please refer to the section headed "(e) Shareholders' Rights" below.

In accordance with the requirement of the Listing Rules, the Company has established an audit committee with defined terms of reference and appointed a chief financial officer to oversee the financial reporting procedures and internal control of the Group. The Company has also established a nomination committee and a remuneration committee with defined terms of reference.

(a) Corporate Governance Functions

The Board is responsible for determining the policy for the corporate governance of the Company and performing the corporate governance duties as below:

- (i) to develop and review the Group's policies and practices on corporate governance and make recommendations;
- to review and monitor the training and continuous professional development of Directors and senior management;
- (iii) to review and monitor the Group's policies and practices on compliance with all legal and regulatory requirements (where applicable);
- (iv) to develop, review and monitor the code of conduct and compliance manual (if any) applicable to the employees and directors of the Group; and
- (v) to review the Group's compliance with Corporate Governance Code and disclosure requirements in the corporate governance report.

(b) Board of Directors

The overall management of the Company's operation is vested in the Board.

The Board takes overall responsibility to oversee all major matters of the Group, including the formulation and approval of all policy matters, overall strategic development of the Group, monitoring and controlling the Group's operation and financial performance, internal control and risk management systems, and monitoring of the performance of the senior management. The Directors have to make decisions objectively in the interests of the Company.

The day-to-day management, administration and operation of the Company are delegated to the chief executive officer and the senior management of the Company. The delegated functions and work tasks are periodically reviewed.

Corporate Governance Report (Continued

As at the date of this annual report, the Board comprised a total of eight Directors, including five Executive Directors, namely, Mr. Zhang Yi (Chairman), Mr. Luo Xin (Chief Executive Officer), Mr. Shi Jianmin (Vice Chairman), Mr. Wang Yu and Mr. Lu Bin; and three Independent Non-Executive Directors, namely, Mr. Tao Wenquan, Mr. Zhao Yuwen and Mr. Kwong Wai Sun Wilson. Biographical information of the Directors are set out in the section headed "Biographical Details of Directors and Senior Management" of this annual report.

Model Code

The Company has also adopted the Model Code set out in Appendix 10 of the Listing Rules as its code of conduct regarding securities transactions by the Directors. Having made specific enquiry with all Directors, all Directors confirmed that they have complied with the required standard set out in the Model Code and the Company's code of conduct regarding directors' securities transactions during the Year.

Chairman and Chief Executive Officer

Under provision A.2.1 of the Corporate Governance Code, the roles of the Chairman of the Board and the chief executive should be separate and should not be performed by the same individual. The Company has complied with the requirement of separation of these two roles under the Corporate Governance Code with Mr. Zhang Yi acting as the Chairman of the Board and Mr. Luo Xin acting as the Chief Executive Officer of the Company. To the best knowledge of the Company, there is no other financial, business or family relationship between the members and Chairman of the Board and the Chief Executive Officer.

Independent Non-Executive Directors

Independent Non-Executive Directors have played a significant role in the Board by bringing their independent judgment at the Board meeting and scrutinizing the Group's performance. Their views carry significant weight in the Board's decision, in particular, they bring an impartial view to bear on issues of the Group's strategy, performance and control. All Independent Non-Executive Directors possess extensive academic, professional and industry expertise and management experience and have provided their professional advices to the Board. The Independent Non-Executive Directors provide independent advice on the Group's business strategy, results and management so that all interests of Shareholders can be taken into account, and the interests of the Company and Shareholders can be protected.

During the Year, the Board had three Independent Non-Executive Directors with Mr. Kwong Wai Sun Wilson possessing appropriate professional accounting qualifications and financial management expertise in compliance with the requirements set out in Rule 3.10(1) and (2) of the Listing Rules.

The term of each Independent Non-Executive Director is three years.

The Company has received annual confirmations of independence from each of the existing Independent Non-Executive Directors in accordance with Rule 3.13 of the Listing Rules. The Company considers that all the Independent Non-Executive Directors are independent in accordance with the Listing Rules.

Corporate Governance Report (Continued)

Training and Support for Directors

All Directors must keep abreast of their collective responsibilities. Any newly appointed Director would receive an induction package covering the Group's businesses and the statutory regulatory obligations of a director of a listed company. The Group also provides briefings and other training to develop and refresh the Directors' knowledge and skills.

According to the records maintained by the Company, the Directors received the following training with an emphasis on the roles, functions and duties of a director of a listed company in compliance with the Corporate Governance Code on continuous professional development during the Year:

		Corporate Governances/Updates on laws, rules and regulations		
	Note	Read materials	Attend workshops	
Executive Directors				
Mr. Zhang Yi		1/1	1/1	
Mr. Luo Xin		1/1	1/1	
Mr. Shi Jianmin		1/1	1/1	
Mr. Wang Yu		1/1	1/1	
Mr. Lu Bin		1/1	1/1	
Mr. Lei Ting	1	0/1	0/1	
Independent non-executive Directors				
Mr. Tao Wenguan		1/1	1/1	
Mr. Zhao Yuwen		1/1	1/1	
Mr. Kwong Wai Sun Wilson		1/1	1/1	

Note:

1. Resigned on 2 April 2016

Corporate Governance Report (Continued

Meetings

The Board meets to discuss the overall strategy as well as the operation and financial performance of the Group from time to time. Directors may participate either in person or through electronic means of communications. The number of the meetings held and the attendance of each Director at these meetings for the Year have been set out as follows:

	Note	Board Meeting
No. of meetings held		4
No. of meetings attended		
<i>Executive Directors</i> Mr. Zhang Yi Mr. Luo Xin Mr. Shi Jianmin Mr. Wang Yu Mr. Lu Bin Mr. Lei Ting	1	4/4 3/4 4/4 4/4 4/4 0/4
<i>Independent non-executive Directors</i> Mr. Tao Wenguan Mr. Zhao Yuwen Mr. Kwong Wai Sun Wilson		4/4 4/4 4/4

Note:

1. Resigned on 2 April 2016

All Directors are provided with relevant materials relating to the matters brought before the meetings. They have separate and independent access to the senior management of the Company and the company secretary at all time and may seek independent professional advice at the Company's expense. Where queries are raised by Directors, steps would be taken to respond as promptly and fully as possible. All Directors have the opportunity to include matters in the agenda for Board meetings. Notices of at least 14 days of Board meetings are given to the Directors and Board procedures comply with the articles of association of the Company (the "**Articles**"), as well as relevant rules and regulations.



Corporate Governance Report (Continued)

Appointments, Re-election and removal of Directors

Each of the Directors has entered into a service contract with the Company for a specific term, and is subject to retirement by rotation and re-election at an annual general meeting at least once every three years in accordance with the articles of association of the Company. The articles of association of the Company provide that any Director appointed by the Board to fill a casual vacancy in the Board shall hold office until the first general meeting of the Company after his/her appointment and be subject to re-election at such meeting, and any Director appointed by the Board as an addition to the existing Board shall hold office only until the next following annual general meeting of the Company and shall then be eligible for re-election.

Board Committees

The Board has established (i) audit committee; (ii) remuneration committee; and (iii) nomination committee, with defined terms of reference. The terms of reference of the board committees which explain their respective role and the authority delegated to them by the Board are available upon request. The board committees are provided with sufficient resources to perform their duties and, upon reasonable request, are able to seek independent professional advice and other assistance in appropriate circumstances, at the Company's expenses.

Audit Committee

The audit committee was established in May 2011 with written terms of reference. The primary duties of the audit committee are to make recommendations to the Board on the appointment, re-appointment and removal of the external auditor, review and monitor the external auditor's independence and objectivity and the effectiveness of the audit process in accordance with applicable standards and develop and implement policy on engaging an external auditor to supply non-audit services. Their written terms of reference are in line with the Corporate Governance Code provisions. During the Year, the audit committee consisted of three members, namely Mr. Kwong Wai Sun Wilson, Mr. Tao Wenquan and Mr. Zhao Yuwen all of whom are Independent Non-Executive Directors. Mr. Kwong Wai Sun Wilson is the chairman of the audit committee.

The audit committee monitors the integrity of financial statements of the Company and its annual report and accounts, and has reviewed the Group's consolidated financial statements for the Year, including the accounting principles and practice adopted by the Group.

During the Year, two meetings were held by the audit committee. At the meeting, the annual report for the year ended 31 December 2015 and the interim report for the six months ended 30 June 2016 were reviewed in accordance with the terms of reference and other applicable policies and standards.

The attendance record of the committee members at the meeting was as follows:

	Note Meeting
No. of meetings held	2
No. of meetings attended	
Mr. Kwong Wai Sun Wilson Mr. Tao Wenguan Mr. Zhao Yuwen	2/2 2/2 2/2

#

Corporate Governance Report (Continued

Remuneration Committee

HK\$3,000,000 to HK\$3,500,000

The remuneration committee was established in May 2011 with written terms of reference. The primary duties of the remuneration committee are to make recommendations to the Board on the Company's policies and structure for all remuneration of Directors and senior management and make recommendations to the Board of the remuneration of Non-Executive Directors. Such model is consistent with Rule B.1.2(c)(ii) of the Corporate Governance Code and the Committee's written terms of reference are in line with the Corporate Governance Code provisions. During the Year, the remuneration committee consisted of four members, namely, Mr. Kwong Wai Sun Wilson (Independent Non-Executive Director), Mr. Tao Wenquan (Independent Non-Executive Director), Mr. Zhao Yuwen (Independent Non-Executive Director) and Mr. Zhang Yi (Executive Director). Mr. Kwong Wai Sun Wilson is the chairman of the remuneration committee.

During the Year, the remuneration committee held one meeting to discuss the remuneration policy and annual remuneration package of each Director and senior management of the Company.

	Committee Meeting
No. of meetings held	1
No. of meetings attended	
Mr. Kwong Wai Sun Wilson Mr. Tao Wenguan Mr. Zhao Yuwen Mr. Zhang Yi	1/1 1/1 1/1 1/1

Pursuant to code provision B.1.5 of the Corporate Governance Code, the remuneration of the five highest paid individuals (including Directors) by band for the Year is set out below:

Remuneration band	No. of individuals
HK\$2,000,001 to HK\$2,500,000	4

Further particulars regarding Directors' emoluments and the five highest paid employees as required to be disclosed

pursuant to Appendix 16 to the Listing Rules are set out in note 11 to the consolidated financial statements.

1

Corporate Governance Report (Continued)

Nomination Committee

The Company established a nomination committee on 28 March 2012 with written terms of reference. The primary duties of the nomination committee are to review the structure, size and composition of the Board at least annually and identify individuals suitably qualified to become Board members and select or make recommendations to the Board on the selection of individuals nominated for directorships. In identifying suitable director candidates and making such recommendations to the Board, the nomination committee would also take into account various aspects of a candidate, including but not limited to his/her education background, professional experience, experience with the relevant industry and past directorships. Their written terms of reference are in line with the Corporate Governance Code provisions. During the Year, the nomination committee consisted of three members, namely, Mr. Zhang Yi (Chairman), Mr. Zhao Yuwen (Independent Non-Executive Director) and Mr. Kwong Wai Sun Wilson (Independent Non-Executive Director). Mr. Zhang Yi is the chairman of the nomination committee.

During the Year, the nomination committee held one meeting to discuss matters relating to nomination committee responsibility and operating mechanism as well as areas to further utilize its functions.

	Committee Meeting
No. of meetings held	1
No. of meetings attended	
Mr. Zhang Yi Mr. Zhao Yuwen Mr. Kwong Wai Sun Wilson	1/1 1/1 1/1

(c) Financial Reporting

The Directors, supported by the chief financial officer and the finance department, acknowledge their responsibility for the preparation of the financial statements of the Company and the Group for each financial year which shall give a true and fair view of the financial position, performance and cash flow of the Company and its subsidiaries for that period. As set out in note 1(B) to the consolidated financial statements, the Directors have given careful consideration to the going concern of the Group in light of the fact that the Group reported as at 31 December 2016 and as of that date, the current liabilities exceeded its current assets by RMB1,959,950,000. In addition as at 31 December 2016, the Group had capital commitments, contracted for but not provided in the consolidated financial statements.

Corporate Governance Report (Continued

As at 31 December 2016, the available unconditional banking facilities amounted to RMB159,792,000 and the unutilized conditional facilities which was subject to approval on a project-by-project basis amounted to RMB37,610,420,000. The Directors are confident that the Group would be successful in obtaining approval in respect of the conditional facilities. Taking into account the above factors, the Directors are of the opinion that, together with the presently available banking facilities, and the internal financial resources of the Group, the Group has sufficient working capital for its present requirements, that is for at least the next 12 months commencing from the date of the consolidated financial statements. Hence, the consolidated financial statements have been prepared on a going concern basis.

The responsibility of the Board is to present a balanced, clear and comprehensive assessment of the Group's performance, position and prospects, and extends to the annual and interim reports of the Group, other price sensitive announcements and other financial disclosures required under the Listing Rules, and reports to regulators as well as to information required to be disclosed pursuant to statutory requirement.

The responsibilities of Deloitte Touche Tohmatsu, the Company's external auditors, on the financial statements are set out in the section headed "Independent Auditors' Report" in this annual report.

External Auditor's Remuneration

The Company engaged Deloitte Touche Tohmatsu as its external auditor. Details of the fees paid/payable to Deloitte Touche Tohmatsu during the Year are as follows:

RMB'000

Audit services

18,498



Corporate Governance Report (Continued)

(d) Risk Management and Internal Controls

It is the responsibility of the Board to maintain effective risk management and internal control systems in order to protect the overall interests of the Company and its shareholders. However, the systems are designed to manage but not eliminate all the risks the Group is exposed to. They do not provide an absolute shield against unpredictable risks and uncontrollable events such as natural catastrophes, fraud, and errors of judgement. It can only provide reasonable but not absolute assurance against material misstatement or loss.

The Group established an Enterprise Risk Management (the "**ERM**") framework to implement effective risk management. The ERM framework mainly comprises of two parts: (1) risk management structure and (2) risk management process.

RISK MANAGEMENT STRUCTURE

Board

As a body in charge of the Group's risk management and internal control systems, the Board is responsible for the setting up of clear ERM framework and risk management policies, the purposes of which are to assess and evaluate the business strategies of the Group and its degree of risk tolerance. With the assistance of the Audit Committee, whose authority has been delegated by the Board, the Board maintains constant monitoring of the risk management and internal control systems of the Group, as well as conducting review at least once a year to ensure its effectiveness.

Audit Committee

As the highest body, second only to the Board, being responsible for the risk management and internal control systems, the Audit Committee provides advices and supports to the Board in respect of all risk-related matters, including monitoring the implementation of the overall risk management procedure of the Group, conducting review on the risk register of the Group, review and approve the internal control review plan and its results.

Management

The management of the Group is responsible for identifying and continuous monitoring of the Group's exposure to risks in relation to strategy, operation, finance, reporting and compliance during the daily operations of the Group. It reports to the Board and the Audit Committee regarding the risks and their changes, formulates a set of internal control measures to mitigate the risks, collects through various channels the deficiencies of the internal control system and conducts rectifications in a timely manner.

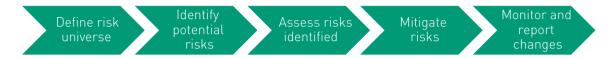
Third Party Professional Internal Control Advisers

In order to ensure the independency of the internal control review, the Group has outsourced its internal audit function to the third party professional internal control advisers (the "Internal Control Advisers") who are responsible for reviewing our risk management process and the effectiveness of our internal control system. The internal control review conducted by the Internal Control Advisers is based on the risk assessment and it will be submitted to the Audit Committee for review and approval. The Internal Control Advisers will also directly report the review results to the Audit Committee.

Corporate Governance Report (Continued

RISK MANAGEMENT PROCESS

The ERM framework has been set up by the Group so as to manage the Group's risk exposures in an effective manner. The framework defines the procedures to identify, evaluate, response and monitor risks and any change thereof. Through periodic internal discussion, the risk management knowledge of different departments will be enriched, which enables better understanding and timely reporting of risks by all staff, thereby strengthening the Group's risk management capability.



When identifying risks, the management will communicate with different operational departments and collect information of significant risk factors in various aspects such as strategy, operations and finance, reporting and compliance in a bottom up approach. Upon specifying areas of risk assessment, the management will evaluate the importance of risks based on their potential impact and the possibility of occurrence and set up internal control measures to mitigate the risks. On-going monitoring and reporting of any change of risks will also be conducted.

MAIN FEATURES OF RISK MANAGEMENT AND INTERNAL CONTROL SYSTEMS

Maintaining an effective internal control system (Operational Level)

- Definite internal control policies and procedures are in place to enable clear segregation of responsibilities, authority and accountability of different departments and positions;
- Code of conducts have been formulated to promote integrity and ethical conducts to the staff;
- Whistleblowing system is set up to encourage employees to report any misconduct or fraud;
- Appropriate IT system access restrictions have been set to avoid disclosure of price sensitive information;
- Policies regarding insider information disclosure are established, which involve reporting channels;
- The person in charge of the information disclosure will be responsible for answering external enquiries and seek consultation from professional financial consultants or Hong Kong Stock Exchange when necessary.

During the Year, the Board had reviewed the effectiveness of the internal control policies and procedures, including the procedures regarding financial reporting and those as stipulated under the Listing Rules. When carrying out review on the risk management and internal control procedures, the Board had taken into consideration the adequacy of resources for accounting, internal audit and financial reporting, the qualifications and experience of the staff, trainings to be provided to the staff and the relevant budget.

Upon such review, the Board is of the view that the Company has complied with the risk management and internal control systems.

Corporate Governance Report (Continued)

Ongoing monitoring of risks (Risk management level)

Based on the ERM framework and risk management policies as formulated by the Board, the management will communicate with different operational departments and collect information of significant risk factors which will affect the Group in a bottom up approach and consistently monitor changes in risks. Risks which have been identified will be recorded in a risk register. Regular assessment will be carried out on the potential impact to the Group and the possibility of occurrence of each major risk so as to lay down relevant internal control measures. The internal risk management and control system is reviewed regularly throughout the year to ensure adequacy and effectiveness of such system.

During the Year, the management had reviewed risk management structure and procedures and had submitted to the Board and the Audit Committee a risk assessment report and a three-year plan of internal control review, so that the Board and the Audit Committee can enable effective monitoring of the Group's major risk and better understanding of how the management handle and mitigate the risks.

Independent review

The Group has outsourced its internal audit function to the Internal Control Advisers who are responsible for conducting independent review¹ on risk management and internal control systems of the Group so as to assess the effectiveness. A report of internal control review is submitted to the Audit Committee.

During 2016, the internal audit team had completed review on internal control for the year, period of reviews covered transactions carried out from 1 January 2016 to 31 December 2016 and covered the effectiveness of internal control initiatives in respect of enterprise level and operation level. The management had implemented rectifications and remediated internal control weaknesses identified. The internal audit team had report the review results to the Audit Committee.

Nothing has come to the Audit Committee's or the Board's attention to believe that the risk management and internal control systems of the Group are inadequate or ineffective.

The internal control review conducted by the Internal Control Advisers engaged by the Group does not constitute the audit or review defined in Hong Kong Standards on Auditing, Hong Kong Standards on Review Engagements or Hong Kong Standards on Auditing Engagements issued by the Hong Kong Institute of Certified Public Accountants.

Ħ

Corporate Governance Report (Continued

(e) Shareholders' Rights

Communications with Shareholders

The Board recognizes the importance of maintaining clear, timely and effective communication with Shareholders and investors. Therefore, the Group is committed to maintaining a high degree of transparency to ensure the investors and the Shareholders receiving accurate, clear, comprehensive and timely information of the Group by the publication of annual reports, announcements and circular. The Company also publishes the corporate correspondence on the Company's website www.sfcegroup.com. The Board maintains regular communications with institutional investors and analysts from time to time to keep them informed of the Group's strategy, operations, management and plans. Members of the Board and of the various board committees would attend the annual general meeting of the Company and answer questions raised during the meeting. Separate resolutions would be proposed at the general meeting on each substantially separate issue.

The chairman of the general meetings of the Company would explain the procedures for conducting poll before putting a resolution to vote. The results of the voting by poll would be declared at the meeting and published on the websites of the Hong Kong Stock Exchange and the Company respectively.

Corporate Governance Report (Continued)

Shareholders and the investment community may at any time make a request for the Company's information to the extent such information is publicly available through the following means:

By post: Portion C, 30/F, Bank of China Tower, 1 Garden Road, Central, Hong Kong

By telephone: (852) 2363 9138

By email: ir@sfcegroup.com

In respect of code provision A.6.7 of the Corporate Governance Code, the following lists out the individual attendance of each Director to the annual general meeting of the Company which was held on 23 June 2016:

	Note	Meeting
No. of meetings held		1
No. of meetings attended		
Executive Directors		
Mr. Zhang Yi		1/1
Mr. Luo Xin		1/1
Mr. Shi Jianmin		0/1
Mr. Wang Yu		0/1
Mr. Lu Bin		1/1
Mr. Lei Ting	1	0/1
Independent non-executive Directors		
Mr. Tao Wenguan		0/1
Mr. Zhao Yuwen		0/1
Mr. Kwong Wai Sun Wilson		1/1
Note:		

1. Resigned on 2 April 2016

Ħ

Corporate Governance Report (Continued

Code provision A.6.7 of the Corporate Governance Code provides that the Independent Non-Executive Directors and Non-Executive Director should attend general meetings of the Company. Due to prior business engagements, certain Independent Non-Executive Directors were not able to attend the annual general meeting of the Company held on 23 June 2016.

Procedures for Shareholders to Convene an Extraordinary General Meeting of the Company ("EGM")

Any one or more Shareholders holding at the date of deposit of the requisition not less than one-tenth of the paid up capital of the Company carrying the right of voting at general meetings of the Company shall at all times have the right, by written requisition to the Board or the secretary of the Company, to require an extraordinary general meeting to be called by the Board for the transaction of any business specified in such requisition; and such meeting shall be held within two months after the deposit of such requisition. If within 21 days of such deposit the Board fails to proceed to convene such meeting, the requisitionist(s) himself (themselves) may do so in the same manner, and all reasonable expenses incurred by the requisitionist(s) as a result of the failure of the Board shall be reimbursed to the requisitionist(s) by the Company.

Procedures for Shareholders to Put Forward Proposals at a General Meeting

There are no provision allowing Shareholders to move new resolution at general meetings under the Cayman Islands Companies Law (2012 revision) or the articles of association of the Company. Shareholders who wish to move a resolution may request the Company to convene a general meeting following the procedures set out in the preceding section headed "Procedures for Shareholders to Convene an Extraordinary General Meeting of the Company".

Procedures for Shareholders to Propose a Person for Election as a Director

Details of the procedures had been made available online in the website of the Company (http://www.sfcegroup. com).

(f) Constitutional Documents

Pursuant to the amended Listing Rules effective 1 April 2012, the Company had published online its Articles that was resolved and adopted by the Shareholders on 23 May 2011 in the websites of the Company and the Hong Kong Stock Exchange. During the Year, no amendment to the Articles was made therein.



Biographical Details of Directors and Senior Management

DIRECTORS

Executive Directors

Mr. Zhang Yi (張懿), aged 54, is an Executive Director of our Company, the Chairman of the Board, a member of the remuneration committee and a member and the Chairman of the nomination committee. Mr. Zhang has over 34 years of working experience. He was a section chief of The Peoples Bank of China; the General Manager of financial planning department of the Shanghai Municipal Branch of Industrial and Commercial Bank of China Limited; an Assistant General Manager, a Deputy General Manager, a Director, an Alternate Chief Executive and a Deputy General Manager of Industrial and Commercial Bank of China (Asia) Limited; an Executive Director, as well as Deputy Chairman and the Chief Financial Officer of Hopson Development Holdings Limited (stock code: 754). Mr. Zhang obtained a master degree in money and banking from Shanghai University of Finance and Economics in July 1995 and Mr. Zhang is qualified as a senior economist in the PRC.

Mr. Luo Xin (#**ab)**, aged 51, is an Executive Director and the Chief Executive Officer of our Company, Mr. Luo worked as the Chief Executive Officer of Wuxi Suntech Power Co., Ltd. from February 2014 to December 2014. Mr. Luo has over 23 years of management experience. Mr. Luo worked as General Manager of Thomson Consumer Electronics Inc., Global Head of Strategic Sourcing and General Manager of Nortek Inc. (a company listed on NASDAQ) and a Senior Vice President of Suntech Power Holdings Co., Ltd. from October 2010 to January 2014. Mr. Luo obtained a Bachelor degree of Economics from Hangzhou College of Commerce in 1988 and an MBA degree from Michigan State University in 2000.

Mr. Shi Jianmin (史建敏), aged 49, is an Executive Director of our Company and the Vice Chairman of the Board. Mr. Shi is responsible for financial management of the Company. Mr. Shi has over 29 years of working experience, over 11 years of which is management experience. Mr. Shi was previously President of Guanghua Sub-branch of ICBC Changzhou, General Manager of the electronic bank department of ICBC Changzhou and deputy General Manager of Zhenjiang Runfeng Real Estate Development Co., Ltd. Mr. Shi obtained a qualification certificate of specialty and technology in financial economics approved and issued by Ministry of Personnel of the PRC on 7 November 1999 and he obtained a diploma in business administration through an online four-year degree program from the E-learning College, Shanghai Jiao Tong University on 1 July 2007.

Mr. Wang Yu (王宇), aged 46, is an Executive Director of our Company. Mr. Wang has over 20 years of management experience. Mr. Wang worked as the General Manager Assistant of Treasury Department of Hong Kong CADTIC (Group) Co., Ltd., the General Manager of investment and management department of Shenzhen Yangguang Fund Management Co., Ltd., the President of Shenzhen Fenghua Telecom Co., Ltd., a Director of Shenzhen New Top Founder Fund Management Co., Ltd., a Vice General Manager of Hong Kong Huangshan Company Anhui Co., Ltd. and a partner of Tianjin Jasmine Fund Management Co., Ltd., since July 2012. Mr. Wang studied in Renmin University of China majoring in economics from 1988 to 1990 and studied in Florida State University majoring in finance from 1991 to 1993 as well as obtained an EMBA degree from Hong Kong University of Science and Technology in 2003.

Ħ

Biographical Details of Directors and Senior Management (Continued

Mr. Lu Bin (盧斌), aged 47, is an Executive Director of our Company. Mr. Lu has over 20 years of working experience. Mr. Lu worked as a teacher of Shanghai International Studies University, an investigator of Inland Revenue Department of New Zealand and as a director of China Energy Oil Investment Limited. Mr. Lu obtained a bachelor degree in English and American literature from Shanghai International Studies University, a master degree in teaching English as a foreign language from Reading University and a master degree in business administration from Webster University. Mr. Lu also obtained a bachelor degree in commerce (double major in financing and accounting) from Auckland University and a graduate diploma in commerce from Auckland University. Mr. Lu is a chartered accountant of New Zealand Institute of Chartered Accountants and a member of the Hong Kong Institute of Certified Public Accountants.

Independent Non-Executive Directors

Mr. Tao Wenquan (陶文銓), aged 78, is an Independent Non-Executive Director of our Company and a member of the audit committee and the remuneration committee of our Company. Mr. Tao has been an academician of the Chinese Academy of Science since 2005. In addition, Mr. Tao is currently a member of the Advisory Board of Numerical Heat Transfer, an associate editor of International Journal of Heat & Mass Transfer and an Associate Editor of International Communications in Heat & Mass Transfer. Mr. Tao has been an Independent Director of THT Heat Transfer Technology, Inc. (a company listed on the Nasdaq Stock Market). Mr. Tao is also an Independent Director of Beijing Shouhang Resources Saving Co., Ltd. (北京 首航艾啟威節能技術股份有限公司) (a company listed on the Shenzhen Stock Exchange). Mr. Tao completed undergraduate studies in power machinery engineering from Xian Jiaotong University in 1962 and postgraduate studies in heat transfer science from Xian Jiaotong University in 1966.

Mr. Zhao Yuwen (趙玉文), aged 77, is an Independent Non-Executive Director of our Company and a member of the nomination committee, the remuneration committee and the audit committee of our Company. He is the Vice President of China Solar Energy Association, which changed its name to Chinese Renewable Energy Society in 2007, and Director of its Photovoltaic Solar Committee. Mr. Zhao represented Beijing Solar Energy Research Institute to participate in the World Conference on Photovoltaic Energy Conversion ("**WCPEC**") as a member of the advisory committee. In 2005, Mr. Zhao was awarded the International Photovoltaic Science and Engineering Achievement Award at the 15th International Photovoltaic Conference. He was granted the State Council Special Allowance for Experts in recognition of his immense contribution to scientific research and development in China in 1998 and was certified as a qualified professional researcher in 1994. Mr. Zhao has been appointed Independent Director of JA Solar Holdings Co., Ltd. [晶澳太陽能有限公司] (a company listed on the Nasdaq Stock Market) since 2009. Mr. Zhao completed undergraduate studies in electrochemistry production engineering from the chemical engineering department of Tianjin University in 1964.

Mr. Kwong Wai Sun Wilson (鄭偉信), aged 51, is an Independent Non-Executive Director of our Company, a member of the audit committee. Mr. Kwong obtained a bachelor degree in Arts from University of Cambridge, England in 1987, is currently an associate member of the Institute of Chartered Accountants in England and Wales, the Hong Kong Institute of Certified Public Accountants and the Hong Kong Institute of Chartered Secretaries. Mr. Kwong previously worked at a number of investment banks in Hong Kong, having 12 years of experience in corporate finance and equity capital markets in Asia. From 2002 to 2003, Mr. Kwong was Director and the Head of Equity Capital Markets for Cazenove Asia Limited, an investment bank. From 2004 to 2006, Mr. Kwong held the position as the Head of Hong Kong and China equity capital markets at CLSA Equity Capital Markets Limited, and was the Managing Director of investment banking. Mr. Kwong iscurrently an Executive Director of C.banner International Holdings Limited (千百度國際控股有限公司) [stock code: 1028) and China Outfitters Holdings Limited (中國服飾控股有限公司) [stock code: 1146], being companies listed on the Hong Kong Stock Exchange.



Biographical Details of Directors and Senior Management (Continued)

SENIOR MANAGEMENT

Mr. Tse Man Kit Keith (謝文傑), aged 43, is the Chief Financial Officer and Company Secretary of our Company. Mr. Tse has over 19 years of working experience in accounting and financial management. Prior to joining the Company, he was a qualified accountant of Fosun International Limited (a company listed on the Main Board of the Hong Kong Stock Exchange) (stock code: 656). He is an independent non-executive director of Beijing Enterprises Medical And Health Industry Group Limited (a company listed on the Main Board of the Hong Kong Stock Exchange) (stock code: 2389) since September 2014 and an independent non-executive director of ASR Logistics Holdings Limited (a company listed on the Main Board of the Hong Kong Stock Exchange) (stock Exchange) (stock code: 1803) since January 2016. He has been a member of Certified Practicing Accountant of CPA Australia and a member of Hong Kong Institute of Certified Public Accountants. He graduated from the University of Wollongong, NSW, Australia, with a bachelor degree in commerce, majoring in accountancy and finance.

Mr. Mo Ji Cai (莫繼才), aged 52, joined the Company as a Vice President since 2013. He is responsible for finance, procurement and information technology of our Company. Mr. Mo obtained an MBA degree from the Fudan University. He served as an Accountant of Finance Team and a Vice Manager of Audit Department at Jiangsu Provincial Electric Power Bureau (江蘇 省電力工業局) in 1984. In 2005, he served as the General Manager of China Electric Finance Company Limited (Eastern China branch) (中國電力財務有限公司華東分公司). In 2009, Mr. Mo served as the Chief Financial Officer of Yingda Changan Insurance Brokers Group Co., Ltd. of State Grid Yingda Group (國家電網英大長安保險經紀集團有限公司).

Mr. David Hogg, aged 58, is the President of Europe of our Company. Mr. Hogg has over 31 years of experience in the clean energy sector and has over 21 years held senior executive positions at board level across three continents. Prior to joining our Company, Mr. Hogg was the Chief Executive Officer of Innotech Solar AS, a Norwegian solar module manufacturer; Chief Executive Officer of ib Vogt GmbH, a UK solar PV project developer, EPC and financier; Chief Operating Officer of Suntech Power Holdings, world's largest solar module producer at the time; Chief Executive Officer of CSG Solar AG, a thin film solar module manufacturer in Germany and Managing Director of Pacific Solar Pty Limited, a thin film R&D company in Australia.



Report of the Directors

The Board is pleased to present its report together with the audited consolidated financial statements for the Year.

PRINCIPAL ACTIVITIES

The Company and its subsidiaries are principally engaged in the business of providing clean energy and low-carbon energysaving integrated solutions.

PRINCIPAL SUBSIDIARIES

Details of the principal subsidiaries of the Group as at 31 December 2016 are set out in note 58 to the consolidated financial statements.

BUSINESS REVIEW

Detailed business review of the Group's business during the Year, including the analysis of Group's performance during the year by using the financial key performance indicators, is set out in the section of Management Discussion and Analysis on pages 8 to 19 this annual report. Future development of the Company's business is set out in the section of Future prospect in this annual report on page 6. Other than the events set out in the note 57 to the consolidated financial statements, the Directors has not identified any important events affecting the Group that have occurred subsequent to the year under review.

KEY RISKS AND UNCERTAINTIES

The Group's financial position, operations, business and prospects may be affected by the following identified risks and uncertainties.

Business risks

The Group's manufacturing and sales of solar products business is highly competitive in terms of price, quality and brand awareness. The pricing of similar products by competitors may adversely affect the pricing of the products and could result in keen competition in price, lower business' revenue and profitability level or the Group suffering from loss of market share. Price fluctuations of materials used for production including polysilicon, glass, frame and rises of labour costs could increase the costs and may adversely affect the performance of the business.

The Group's solar power generation business is mainly operating in the PRC. Any addition or amendment to existing laws and regulations or any reduction of demand in the PRC may affect the Group's financial position and performance. In addition, power output restrictions and delay in the payment of feed-in-tariff subsidies will affect the profitability of the Group.



The Group will update and monitor the risks exposures of the Group's businesses to ensure appropriate measures are implemented in a timely manner.

Customer Concentration Risk

The Group had a strong reliance on existing customers, and any loss on the customers will have adverse impact on the future performance. The Group will broaden and diversify its customer bases to avoid this risk.

Market risk

The business operations of the Group are around globe. Accordingly, the Group's operating results, financial position and prospects could be adversely affected by economic, political and legal developments in those territories. Any changes in the political and economic policies or environments of the those territories (including, but not limited to, government policies, political instability, expropriation, laws, labour activism, war, civil unrest, terrorism, and changes in interest rates, foreign exchange rates, taxation, environmental regulations and import and export duties and restrictions) may adversely affect the Group's business and results of operations as well as its ability to sustain its expansion strategies and thus future growth. The Group manages and monitors the market risks exposure to the Group's business to ensure appropriate measures are implemented in a timely manner.

Foreign exchange rates risk

The Group has asset and liabilities denominated in currencies other than its functional currency and that are subject to fluctuation in foreign exchange rate. The Group monitors the foreign exchange exposure and will consider to hedge significant foreign currency exposure should the need arise.

Operational risk

Operational risk is the risk of loss resulting from inadequate or fail internal processes, people and system, or from external events. In order to manage these risks, the Group had set a standard operational procedures, limits of authority and reporting framework and invested in human resources and equipments to manage and reduce the operational risks exposure.

Liquidity risk

Liquidity risk is the potential that our Group will not be able to meet its obligations when fall due. In order to manage the liquidity risk, the Group will continually monitor cash flows and maintain an adequate level of cash and credit facilities to ensure that the Group can meet its finance needs.



COMPLIANCE WITH RELEVANT LAWS AND REGULATION

During the Year, the Company was not aware of any material non-compliance with any relevant laws and regulations that have a significant impact to the Group.

RELATIONSHIPS WITH STAKEHOLDERS

Employees are the assets of the Group. The Group provides competitive remuneration package and a pleasant workplace environment to attract and motivate the employees. An annual performance evaluation will be conducted annually based on individual's contributions and achievements throughout the year and the Group will make necessary adjustments based on the result of the performance evaluation.

In addition to the salaries, the Group had set up a mandatory provident fund scheme ("**MPF Scheme**") in accordance with the Hong Kong Employment Ordinance and medical insurance plan for our staff in Hong Kong. The MPF Scheme is subject to regulations under the Mandatory Provident Fund Scheme Ordinance and is a defined contribution retirement plan administrated by independent trustees. The Group's staff in the PRC are entitled to national statutory social insurance under the statutory employment law of the PRC.

The Group understands the importance of maintaining a good relationship with our business partners, which including the Group's customers and suppliers. The Group believes that a healthy relationship can be build up by providing better products and enhancing services to the customers, maintaining an effective communication channel to the employees and collaborating with key suppliers.

The Group engages in professional services on investor relationship from service provider for advising and promoting professional communication with existing and potential investors.

ENVIRONMENTAL POLICY

The Group has evolved from a pure solar power business into a leading integrated clean energy provider in the PRC and around the globe. The Group encourages environmental protection, energy-saving and promote environmental awareness for our management and employees.

Our production lines in Changzhou have installed smart management system for air-conditioning and invested three advanced waste gas filtration and absorption equipment, which may save electricity consumption and reduce emission of nitrogen oxide effectively.

Wuxi Suntech was awarded Green (Excellent) Rating of Environmental Protection Credit Rating by Wuxi New District Construction and Environmental Protection Authority (無錫新區建設環保局) for recognition of its excellent performance of environmental protection during 2014.

The Group's solar power plants generated approximately 1,328,594 MWh in 2016, which saved the consumptions of coal and water for 480,818 tonne and 5,314,376 m³ respectively, and reduced emissions of smoke and dust, carbon dioxide, sulfur dioxide for 23,271,599 tonne, 1,291,393 tonne and 85,538 tonne respectively, in comparison with the equivalent volume of electricity generated by traditional coal-fired power plants.

The Group regularly reviews its environmental practice to make further improvement.

SOCIAL RESPONSIBILITY

The Group recognises the importance of social responsibility and sustainability. The Group is committed to maintain a high standard of corporate social governance and contributing to the community by encouraging the employees to participate in volunteering events.

The Group strictly prohibits child labour (child labour means any employees under the minimum legal age for child labour, in any workplace). The Group prohibits discrimination based on race, colour, age, gender, sex orientation, ethnicity, disability, pregnancy, religion, political affiliation, union membership or marital status in recruitment and employment practices.

Detailed information on the environmental, social and governance practices adopted by the Company is set out in the Environment, Social and Governance Report which will be presented in a separate report and published on the websites of the Company and the Hong Kong Stock Exchange no later than three months after the publication of this annual report.

FINANCIAL STATEMENTS

The loss of the Group for the Year and the state of the Company's and the Group's affairs as at that date are set out in the consolidated financial statements on pages 62 to 210 of this annual report.

DIVIDENDS

The Board has resolved not to declare a final dividend for the Year.

RESERVES

Details of movements in reserves of the Group are set out in the consolidated statement of changes in equity on page 65 to 66.

DISTRIBUTABLE RESERVES OF THE COMPANY

As at 31 December 2016, the Company's reserves available for distribution, calculated in accordance with the Companies Law, Chapter 22 (Law 3 of 1961, as consolidated and revised) of the Cayman Islands, amounted to approximately RMB1,923,806,000. This amount represents the Company's share premium account of approximately RMB5,360,199,000 special reserve account of approximately RMB233,968,000 and accumulated deficits of approximately RMB3,670,361,000 as at 31 December 2016.

Ħ

OPERATING RESULTS

The operating results of the Group is set out in the consolidated statement of profit or loss and other comprehensive income on page 62 of this annual report.

CHARITABLE DONATIONS

The Company did not make any charitable and other donations during the Year under review.

PROPERTY, PLANT AND EQUIPMENT AND SOLAR POWER PLANTS

Movements in property, plant and equipment and solar power plants of the Group during the Year are set out in note 15 and note 16 to the consolidated financial statements, respectively.

SHARE CAPITAL

Details of the movements in share capital of the Company during the Year are set out in note 42 to the consolidated financial statements.

DIRECTORS

The Directors during the Year and up to the date of this annual report were:

Executive Directors

Mr. Zhang Yi *(Chairman)* Mr. Luo Xin *(Chief Executive Officer)* Mr. Shi Jianmin *(Vice Chairman)* Mr. Wang Yu Mr. Lei Ting *(resigned on 2 April 2016)* Mr. Lu Bin

Independent Non-executive Directors

Mr. Tao Wenquan Mr. Zhao Yuwen Mr. Kwong Wai Sun Wilson

The Company has received annual confirmations of independence from each of the existing Independent Non-Executive Directors in accordance with Rule 3.13 of the Listing Rules. The Company considers that all the Independent Non-Executive Directors are independent in accordance with the Listing Rules.

Pursuant to Article 83(3) of the Articles, Mr. Luo Xin, Mr. Tao Wenquan and Mr. Zhao Yuwen pursuant to Article 83(3) of the Articles will retire as Directors at the annual general meeting. All of them, being eligible, offer themselves for re-election.

DIRECTORS' AND SENIOR MANAGEMENT'S BIOGRAPHIES

Biographical details of the Directors and senior management are set out on pages 38 to 40 of this annual report.

DIRECTORS' INTERESTS IN CONTRACTS

During the Year, there was no contract of significance (as defined in Appendix 16 to the Listing Rules) to which the Company or any member of the Group was a party subsisting and in which a Director is or was materially interested, whether directly or indirectly.

DIRECTORS' SERVICE CONTRACTS

No Director proposed for re-election at the forthcoming annual general meeting has an unexpired service contract which is not determinable by the Company or any of its subsidiaries within one year without payment of compensation, other than normal statutory obligations.

H)

Report of the Directors (Continued

INTERESTS AND SHORT POSITIONS OF DIRECTORS AND CHIEF EXECUTIVE OFFICER IN THE SHARES, UNDERLYING SHARES AND DEBENTURES OF THE COMPANY AND ITS ASSOCIATED CORPORATIONS

As at 31 December 2016, the interests and short positions of the Directors and the chief executive of the Company in the Shares, underlying Shares or debentures of the Company or any of its associated corporations (within the meaning of Part XV of the SFO) which were required (i) to be notified to the Company and the Hong Kong Stock Exchange pursuant to Divisions 7 and 8 of Part XV of the SFO (including interests and short positions which they were taken or deemed to have under such provisions of the SFO); or (ii) pursuant to section 352 of the SFO, to be entered in the register referred to therein; or (iii) to be notified to the Company and the Hong Kong Stock Exchange pursuant to the requirements of the Model Code were as follows:

Name of Director	Capacity	Number of Shares held	Approximate percentage of interest in total issued share capital of the Company
	oupucity		
Mr. Zhang Yi	Beneficial owner and interest of controlled corporation (note 1)	3,223,618,736 (long position) 500,000,000 (short position)	74.72% 12.25%
Mr. Shi Jianmin	Beneficial owner	20,000,000 (long position)	0.46%
Mr. Wang Yu	Beneficial owner	18,691,588 (long position)	0.43%

Note:

1. Mr. Zhang Yi is the beneficial owner of 100% shareholding in Bright Hope Global Investments Limited. In turn, Bright Hope Global Investments Limited is the beneficial owner of 44% shareholding in Partners Financial Holdings Limited, and in turn, Partners Financial Holdings Limited is the beneficial owner of 100% shareholding in Promising Sun Limited and Partners Equity Investment Fund I. Therefore, Mr. Zhang Yi is deemed to be interested in 3,223,106,736 Shares held by Promising Sun Limited and Partners Equity Investment Fund I and 500,000,000 short position in Shares held by Promising Sun Limited for the purposes of the SFO, and Mr. Zhang Yi held 512,000 Shares in his personal capacity.

Save as disclosed above, to the best knowledge of the Directors of the Company, as at 31 December 2016, none of the Directors nor the Chief Executive Officer of the Company had or was deemed to have any interests and short positions in the Shares, underlying Shares or debentures of the Company or any of its associated corporations (within the meaning of Part XV of the SFO) which were required (i) to be notified to the Company and the Hong Kong Stock Exchange pursuant to Divisions 7 and 8 of Part XV of the SFO (including interests and short positions which they were taken or deemed to have under such provisions of the SFO); or (ii) pursuant to section 352 of the SFO, to be entered in the register referred to therein; or (iii) to be notified to the Company and the Hong Kong Stock Exchange pursuant to the requirements of the Model Code.

RIGHTS TO PURCHASE SHARES OR DEBENTURES OF DIRECTORS AND CHIEF EXECUTIVE

No arrangements to which the Company, its subsidiary, its holding company or a subsidiary of its holding company is or was a party to enable the Directors and the chief executive of the Company to acquire benefits by means of acquisitions of Shares in or debentures of the Company or any other body corporate subsisted at the end of the Year or at any time during the Year.

SUBSTANTIAL SHAREHOLDERS' INTERESTS AND SHORT POSITIONS IN SHARES AND UNDERLYING SHARES

As at 31 December 2016, so far as is known to the Directors or Chief Executive Officer of the Company, the following persons (other than the Directors and the Chief Executive Officer of the Company) had, or was deemed to have, interests or short positions in the shares or underlying shares, which would fall to be disclosed to the Company and the Hong Kong Stock Exchange under the provisions of Divisions 2 and 3 of Part XV of the SFO, or the interests or short positions recorded in the register kept by the Company under section 336 of the SFO were as follows:

Name of Shareholders	Capacity	Number of Shares held	Approximate percentage of interest in total issued share capital of the Company
Peace Link Services Limited	Beneficial owner (Note 1)	3,144,049,545	72.88%
		(long position)	
		500,000,000	11.59%
		(short position)	
Asia Pacific Resources	Beneficial owner and	3,219,606,736	74.63%
Development	interest of controlled	(long position)	
Investment Limited	corporation (Note 2)	500,000,000	11.59%
		(short position)	
Mr. Cheng Kin Ming	Beneficial owner and	3,226,558,736	74.79%
	interest of controlled	(long position)	
	corporation (Note 3)	500,000,000	11.59%
		(short position)	
Coherent Gallery International	Beneficial owner	268,223,960	6.22%
Limited	(Note 4)	(long position)	
Faithsmart Limited	Interest of controlled	3,219,606,736	74.63%
	corporation (Note 5)	(long position)	
	•	500,000,000	11.59%
		(short position)	

Name of Shareholders	Capacity	Number of Shares held	Approximate percentage of interest in total issued share capital of the Company
Winnex International Investments Limited	Interest of controlled corporation (Note 6)	3,223,106,736 (long position)	74.71%
		500,000,000 (short position)	11.59%
Mr. Tang Guoqiang	Interest of controlled corporation (Note 7)	437,118,989 (long position)	10.13%

Notes:

- Peace Link Services Limited is wholly owned by Faithsmart Limited which is in turn wholly owned by Mr. Cheng Kin Ming. As at 31 December 2016, 2,397,387,743 Shares will be allotted and issued to Peace Link Services Limited upon the exercise in full of the conversion rights attaching to the convertible bonds subscribed by Peace Link Services Limited pursuant to the subscription agreement dated 31 December 2012, 28 June 2013 and 29 November 2013 entered into with the Company and the placing agreement dated 28 October 2014 entered into between the Company and the placing agent, Partners Capital Securities Limited. As Peace Link Services Limited entered into a hedging agreement with Promising Sun Limited on 29 April 2015, which is an indirect wholly-owned subsidiary of Winnex International Investments Limited, Peace Link Services Limited had 500,000,000 short position in the Shares as at 31 December 2016.
- Asia Pacific Resources Development Investment Limited is the beneficial owner of 100% shareholding in Peace Link Services Limited and, therefore, Asia Pacific Resources Development Investment Limited is deemed to be interested in 3,144,049,545 Shares and 500,000,000 short position in Shares held by Peace Link Services Limited for the purposes of the SF0. Asia Pacific Resources Development Investment Limited held 75,557,191 Shares in its personal capacity.
- 3. Mr. Cheng Kin Ming is the beneficial owner of 100% shareholding in Faithsmart Limited. In turn, Faithsmart Limited is the beneficial owner of 100% shareholding in Asia Pacific Resources Development Investment Limited, and in turn, Asia Pacific Resources Development Investment Limited is the beneficial owner of 100% shareholding in Peace Link Services Limited. Mr. Cheng Kin Ming is the beneficial owner of 100% shareholding in Winnex International Investments Limited. Therefore, Mr. Cheng Kin Ming is deemed to be interested in 3,219,606,736 Shares held by Asia Pacific Resources Investment Limited, Peace Link Services Limited and Winnex International Investments Limited and 500,000,000 short position in Shares held by Peace Link Services Limited for the purposes of the SFO, and Mr. Cheng Kin Ming held 3,452,000 Shares in his personal capacity.
- 4. Coherent Gallery International Limited is wholly owned by Mr. Tang Guoqiang.
- Faithsmart Limited is the beneficial owner of 100% shareholding in Asia Pacific Resources Development Investment Limited and, therefore, Faithsmart Limited is deemed to be interested in 3,219,606,736 Shares and 500,000,000 short position held by Asia Pacific Resources Development Investment Limited for the purposes of the SF0.
- 6. Winnex International Investments Limited is owned as to 100% by Mr. Cheng Kin Ming.
- 7. Mr. Tang Guoqiang is the beneficial owner of 100% shareholding in Coherent Gallery International Limited and, therefore, Mr. Tang Guoqiang is deemed to be interested in 268,223,960 Shares held by Coherent Gallery International Limited for the purposes of the SFO.

Save as the disclosed above, to the best knowledge of the Directors, as at 31 December 2016, no person (other than the Directors or chief executive of the Company) had any interests or short positions in the Shares or underlying Shares of the Company which would fall to be disclosed to the Company and the Hong Kong Stock Exchange under the provisions of Division 2 and 3 of Part XV of the SFO or any interest or short positions recorded in the register kept by the Company under section 336 of the SFO.

The Company has complied with the disclosure requirements in accordance with Chapter 14A of the Listing Rules in the auditors' report.

Save as disclosed above for the Year, the Company has not entered into any connected transaction (as defined by Chapter 14A of the Listing Rules). The related party transactions as set out in note 56 to the consolidated financial statement do not constitute connected transaction under the Listing Rules.

PURCHASE, SALE OR REDEMPTION OF THE COMPANY'S LISTED SECURITIES

Neither the Company nor its subsidiaries has purchased, sold or redeemed any of the Company's listed securities during the Year.

CONVERTIBLE BONDS RAISING ACTIVITIES

During the Year, no convertible bonds has been issued.

CONTRACTS WITH THE SINGLE LARGEST SHAREHOLDER

During the Year, no contract of significance has been entered into between the Company or any of its subsidiaries and the single largest Shareholder of the Company.

DIRECTORS' INTEREST IN COMPETING BUSINESS

None of the Directors is or was interested in any business apart from the Group's business, that competes or competed or is or was likely to compete, either directly or indirectly, with the Group's business at any time during the Year and up to and including the date of this annual report.

MANAGEMENT CONTRACTS

There was no contract concerning the management or administration of the whole or any substantial part of the business of the Company which was entered into or existed during the Year.

PRE-EMPTIVE RIGHTS

There are no provisions for pre-emptive rights under the Company's articles of association and the laws of Cayman Islands where the Company is incorporated which oblige the Company to offer pre-emptive rights of new shares to existing shareholders on their shareholding proportion.

H)

Report of the Directors (Continued

EMOLUMENT POLICY

The Group's emolument policies are based on the merit, qualifications and competence of individual employees and are reviewed by the remuneration committee periodically.

The emoluments of the Directors are recommended by the remuneration committee and are decided by the Board, having regard to the Group's operating results, individual performance and comparable market statistics.

Neither the chief executive nor any of the Directors waived any emoluments during the Year.

MAJOR CUSTOMERS AND SUPPLIERS

Aggregate sales attributable to the Group's largest and five largest customers were approximately 5.6% and approximately 14.9% of the Group's total sales, respectively.

Aggregate purchases attributable to the Group's largest and five largest suppliers were approximately 9.3% and approximately 22.7% of the Group's total purchases, respectively.

At no time during the Year did a Director, his/her associate(s) or a Shareholder (which to the knowledge of the Director owns more than 5% of the Company's share capital) have an interest in any of the Group's five largest customers and suppliers.

AUDITOR

Deloitte Touche Tohmatsu will retire and, being eligible, offer themselves for re-appointment. A resolution for their reappointment as auditors of the Company will be proposed at the forthcoming annual general meeting of the Company.

SUFFICIENCY OF PUBLIC FLOAT

Based on the information that is publicly available to the Company and within the knowledge of the Directors as at the date of this annual report, the Company has maintained the prescribed public float of not less than 25% of the Company's issued shares as required under the Listing Rules during the Year.

BORROWINGS

The details of borrowings of the Group for the Year are set out in note 37 to the consolidated financial statements.

COMPLIANCE WITH THE CORPORATE GOVERNANCE CODE

Save for Code Provision A.6.7 of the Corporate Governance Code, the Company has complied with all applicable code provisions under the Corporate Governance Code as set out in Appendix 14 to the Listing Rules for the Year. For further details, please refer to the section headed "(e) Shareholders' Rights" in Corporate Government Report.



COMPLIANCE WITH THE MODEL CODE

The Company has also adopted the Model Code set out in Appendix 10 of the Listing Rules as its code of conduct regarding securities transactions by the Directors. Having made specific enquiry with all Directors, all Directors confirmed that they have complied with the required standard set out in the Model Code and the Company's code of conduct regarding directors' securities transactions during the Year.

AUDIT COMMITTEE

Details of the audit committee of the Company are set out in the Corporate Governance Report on page 28 of this annual report.

PRODUCTION CAPACITY

As at the date of this annual report, the annual production capacity of solar modules and solar cells, is approximately 2,400 MW and 2,300 MW respectively, solar power generation business has grid-connected annual designed installed capacity of 1,600 MW.

SUMMARY FINANCIAL INFORMATION

A summary of the results and of the assets and liabilities of the Group for the five financial years ended 31 December 2016 is set out on page 211 of this annual report.

EVENTS AFTER THE YEAR

The following significant events took place subsequent to 31 December 2016:

On 2 March 2017, Bank of China (Hong Kong) Limited ("Bank of China"), as landlord, entered into a property leasing agreement (the "Property Leasing Agreement") with Shunfeng Photovoltaic Holdings Limited ("Shunfeng Holdings"), a directly wholly-owned subsidiary of the Company, Tiancheng International Auctioneer Limited ("Tiancheng International") and Asia Pacific Resources Development Investment Limited (collectively as the "Tenants"). Pursuant to the Property Leasing Agreement, (i) Bank of China shall lease to the Tenants certain premises in Hong Kong for a term of 3 years commencing on 15 February 2017 and expiring on 14 February 2020 for the purpose of business administration of the Tenants; (ii) Bank of China shall let and Shunfeng Holdings shall take 2,616 square feet of net lettable premises area, representing approximately 16.66% of the total net lettable premises area; and (iii) Shunfeng Holdings shall pay to Tiancheng International the rent, government rates, service and utility charges on a monthly basis, and Tiancheng International shall pay the relevant fees to Bank of China.

As at 2 March 2017, Ms. Zheng Yan, being the wife of Mr. Lu Bin (an executive Director) and the sister of Mr. Cheng Kin Ming (a substantial shareholder of the Company), holds 100% equity share of Tiancheng International. Therefore, Tiancheng International is a connected person of the Company under the Listing Rules. As such, the transaction under the Property Leasing Agreement constitutes a continuing connected transaction of the Company contemplated under Chapter 14A of the Listing Rules.

Ħ

Report of the Directors (Continued

The annual caps for the annual payment to Tiancheng International are as follows:

- For the ten and a half months ending 31 December 2017: HK\$4,257,900
- For the year ending 31 December 2018: HK\$4,866,200
- For the year ending 31 December 2019: HK\$4,866,200
- For the one and a half months ending 14 February 2020: HK\$608,300

Except Mr. Lu Bin, no Director has a material interest in the transaction contemplated under the Property Leasing Agreement. Mr. Lu Bin has abstained from voting on the resolutions of the Board for approving the Property Leasing Agreement and its annual caps.

The independent non-executive directors of the Company had reviewed and confirmed that such continuing connected transactions were:

- (i) entered into in the ordinary and usual course of business of the Company;
- (ii) entered into on normal commercial terms or on terms better than the normal commercial terms; and
- (iii) carried out in accordance with respective agreements that regulate such transactions on fair and reasonable terms and in the interest of the shareholders of the Company as a whole.

By order of the Board **Zhang Yi** *Chairman* Hong Kong

28 March 2017

Independent Auditor's Report

Deloitte.



TO THE SHAREHOLDERS OF SHUNFENG INTERNATIONAL CLEAN ENERGY LIMITED

(incorporated in the Cayman Islands with limited liability)

OPINION

We have audited the consolidated financial statements of Shunfeng International Clean Energy Limited (the "Company") and its subsidiaries (collectively referred to as the "Group") set out on pages 62 to 210, which comprise the consolidated statement of financial position as at 31 December 2016, and the consolidated statement of profit or loss and other comprehensive income, consolidated statement of changes in equity and consolidated statement of cash flows for the year then ended, and notes to the consolidated financial statements, including a summary of significant accounting policies.

In our opinion, the consolidated financial statements give a true and fair view of the consolidated financial position of the Group as at 31 December 2016, and of its consolidated financial performance and its consolidated cash flows for the year then ended in accordance with International Financial Reporting Standards ("IFRSs") and have been properly prepared in compliance with the disclosure requirements of the Hong Kong Companies Ordinance.

BASIS FOR OPINION

We conducted our audit in accordance with International Standards on Auditing ("ISAs"). Our responsibilities under those standards are further described in the Auditor's Responsibilities for the Audit of the Consolidated Financial Statements section of our report. We are independent of the Group in accordance with the International Ethics Standards Board for Accountants' Code of Ethics for Professional Accountants (the "Code"), and we have fulfilled our other ethical responsibilities in accordance with the Code. We believe that the audit evidence we have obtained is sufficient and appropriate to provide a basis for our opinion.

MATERIAL UNCERTAINTY RELATED TO GOING CONCERN

We draw attention to note 1(b) to the consolidated financial statements, which indicates that the Group's current liabilities exceeded its current assets by RMB1,959,950,000. In addition, as at 31 December 2016, the Group had capital commitments, contracted for but not provided in the consolidated financial statements, amounting to RMB3,794,424,000 as disclosed in note 51 to the consolidated financial statements. As stated in note 1(b), these conditions along with other matters as set forth in note 1(b), indicate that a material uncertainty exists that may cast significant doubt on the Group's ability to continue as a going concern. Our opinion is not modified in respect of this matter.

H.

Independent Auditor's Report (Continued)

KEY AUDIT MATTERS

Key audit matters are those matters that, in our professional judgment, were of most significance in our audit of the consolidated financial statements of the current period. These matters were addressed in the context of our audit of the consolidated financial statements as a whole, and in forming our opinion thereon, and we do not provide a separate opinion on these matters. In addition to the matter described in the *Material Uncertainty Related to Going Concern* section, we have determined the matters described below to be the key audit matters to be communicated in our report.

Key audit matter	How our audit addressed the key audit matter
Annual Impairment assessments on goodwill and interest in a joint venture	Our audit procedures in relation to management's impairment assessment included:
 interest in a joint venture <i>Refer to notes 18, 19, 20, 21 and 22</i> We identified annual impairment assessments on goodwill and interest in a joint venture as a key audit matter because the assessments and conclusions for those determined based on value-in-use calculation required significant management judgement with respect to the discount rate and assumptions adopted in the underlying cash flows of each cash-generating unit, in particular, business development plan and future revenue growth. The Group has goodwill arising from prior acquisitions of Wuxi Suntech Group (as defined in note 4(ii)(a)), Lattice Power Group (as defined in note 46), S.A.G. Interests (as defined in note 45), and Suniva (as defined in note 22), a joint venture of the Group. During the year ended 31 December 2016, except for Wuxi Suntech Group which is profit making, Lattice Power Group, S.A.G. Interests and Suniva all incurred losses, indicating their related assets maybe subject to impairment as at 31 December 2016. Hence, the directors of the Company, with the assistance of the independent professional valuer, assessed the recoverable amounts of Lattice Power Group and S.A.G. Interests in relation to these cash-generating units determined based on a value-in-use calculation, and based on which, the Group: i. recognized impairment losses in full on goodwill and intangible assets of RMB412,171,000 and RMB160,864,000 respectively and partial impairment losses on the machinery and equipment of RMB244,891,000 in relation to Lattice Power Group; and 	
 recognized impairment losses in full on goodwill of RMB107,856,000 in relation to S.A.G. Interests, and partial impairment losses on intangible assets and certain interests in associates held by S.A.G. Interests of RMB35,623,000 and RMB18,944,000, respectively. 	
In addition, in light of loss incurred, severe financial	
difficulty experienced by Suniva and certain unfavorable factors expected by the management, the directors of the Company recognized impairment loss in full of RMB259,888,000 in relation to the Group's 63.13% equity interest (including goodwill) in Suniva during the year	

	How our audit addressed the key audit matter
Impairment of long-life assets (including property, plant and equipment and solar power plants) Refer to notes 15 and 16 We identified impairment of long-life assets as a key audit matter because the amounts were significant and assessment of impairment involved significant estimation uncertainty. The management of the Group reviews the recoverable amounts of those assets (which is the higher of its value-in-use and its fair value less costs of disposal) to determine whether there is any impairment loss. The recoverable amount of those tangible assets was determined based on a value-in-use calculation required significant management judgement with respect to the discount rate and the assumptions adopted in the underlying cash flows of each asset or cash-generating unit. The recoverable amount of those tangible assets determined based on fair values less costs of disposal also required management judgement. During the year ended 31 December 2016, apart from the impairment loss of RMB244,891,000 on machinery and equipment held by Lattice Power Group, the Group recognized impairment loss of RMB4,004,000 in relation to those property plant and machinery held under a Solar Products manufacturing plant in Japan which was closed	 Our audit procedures in relation to management' impairment assessment included: Understanding the management's approach o identification of indicators on impairment of long life assets and checking whether reasonable an supportable; Assessing whether the model used by th management to calculate the value-in-us calculation of the individual cash-generating unit were in compliance with the requirements of IAS 3 Impairment of Assets; Understanding the projected cash flows, includin the assumptions relating to revenue growtl rates and market outlook and industry trend, an comparing operating margins and revenue growt against historical performance; and Understanding the management's estimation on fai value and cost of disposal, such as the disposal pla and market value of the assets, and challengin whether they are reasonable and supportable.

5

-

Key audit matter How our audit addressed the key audit matter Impairment of other assets (including trade and other Our audit procedures in relation to management's receivables, inventories, prepayments to suppliers and impairment assessment on other assets included: deposits paid for EPC of solar power plants) For trade and other receivables, understanding • Refer to notes 24, 26, 27 and 29 the Group's credit policy and the process that the management used to estimate allowance We identified impairment of other assets as a key audit for doubtful debts, reviewing the credit quality of the counterparties, including any experience of matter because the amounts were significant and the assessment of which involved significant estimation default, delay in payments and the aging analysis, the historical settlement pattern (especially on uncertainty. those overdue but not impaired balances), and During the year ended 31 December 2016, the Group checking the reasonableness of recoverability and recognized impairment loss on trade and other whether recognition of allowance for doubtful debts receivables, inventories and prepayment to suppliers, appropriate; of RMB483,781,000, RMB7,165,000 and RMB6,790,000, respectively. No impairment loss was recognized for Testing the aging analysis of the trade receivables, deposits paid for EPC of solar power plants. on a sample basis, to source documents; For inventories, understanding the approach used • by the management to determine net realizable value and assessing the management's calculation of the write-down whether appropriate and supportable; Testing on sample basis whether any items of • inventories have a market price lower than its carrying amount or are slow-moving or obsolete; and For prepayments to suppliers and deposits paid for EPC of solar power plants, understanding the approach used by the management to assess the impairment, assessing the recoverability by reference to the future order plan of raw materials from suppliers and future solar power plants development plan and progress billings to be received from the EPC contractors, and assessing the financial conditions of its suppliers and EPC contractors, whether the management's assessment on allowance is reasonable and supportable.

H.

Key audit matter	How our audit addressed the key audit matter
Valuation of warrants liabilities arising from acquisition of Lattice Power Group	Our audit procedures in relation to valuation of warrants liabilities included:
 Refer to note 39 We have identified the valuation of Series E Warrants (as defined in note 39) as at 31 December 2016 as a key audit matter because the key inputs and assumptions on which the fair value of the Series E Warrants are based involved significant estimation uncertainty. The Group subscribed warrants of Lattice Power Group in connection with the acquisition of Lattice Power Group in 2015. Series E Warrants are financial liabilities classified and designated as at fair value through profit or loss on initial recognition. The fair values of the Series E Warrants were RMB7,733,000 as at 31 December 2016, calculated using the Binomial model by the professional independent valuer. The Group engaged an independent professional valuer to assess the fair value as at 31 December 2016 and recognized gain of RMB254,929,000 on changes in fair value of Series E Warrants in profit or loss during the year ended 31 December 2016. Changes in the key inputs and assumptions on which the fair value of the Series E Warrants are based could significantly affect the Group's assessment resulting in a fair value loss being recognised. 	 Assessing the competence, capabilities and objectivity of management's independent valuer and verifying the qualifications of the valuer. In addition, discussing the scope of their worl with management and reviewing the terms of engagement to determine that there were not matters that affected their objectivity or imposed scope limitations upon them. Involving our internal valuation experts to evaluate management's judgments, including: Assessing the reasonableness of key assumptions including the applicable share value, exercise price, expected volatility, expected life, risk-free rate and expected dividend yield.

OTHER INFORMATION

The directors of the Company are responsible for the other information. The other information comprises the Chairman's Statement, Management Discussion and Analysis, Report of the Directors and Definitions which we obtained prior to the date of this auditor's report and the Corporate Information, Five-year Statistics, Corporate Governance Report, Biographical Details of Directors and Senior Management and Financial Summary, which is expected to be made available to us after the date of this auditor's report. The other information does not include the consolidated financial statements and our auditor's report thereon.

Our opinion on the consolidated financial statements does not cover the other information and we do not and will not express any form of assurance conclusion thereon.

In connection with our audit of the consolidated financial statements, our responsibility is to read the other information and, in doing so, consider whether the other information is materially inconsistent with the consolidated financial statements or our knowledge obtained in the audit or otherwise appears to be materially misstated.

If, based on the work we have performed, we conclude that there is a material misstatement of this other information, we are required to report that fact. We have nothing to report in this regard.

When we read the Corporate Information, Five-year Statistics, Corporate Governance Report, Biographical Details of Directors and Senior Management and Financial Summary, if we conclude that there is a material misstatement therein, we are required to communicate the matter to those charged with governance.

RESPONSIBILITIES OF DIRECTORS AND THOSE CHARGED WITH GOVERNANCE FOR THE CONSOLIDATED FINANCIAL STATEMENTS

The directors of the Company are responsible for the preparation of the consolidated financial statements that give a true and fair view in accordance with IFRSs and the disclosure requirements of the Hong Kong Companies Ordinance, and for such internal control as the directors determine is necessary to enable the preparation of consolidated financial statements that are free from material misstatement, whether due to fraud or error.

In preparing the consolidated financial statements, the directors are responsible for assessing the Group's ability to continue as a going concern, disclosing, as applicable, matters related to going concern and using the going concern basis of accounting unless the directors either intend to liquidate the Group or to cease operations, or have no realistic alternative but to do so.

Those charged with governance are responsible for overseeing the Group's financial reporting process.

AUDITOR'S RESPONSIBILITIES FOR THE AUDIT OF THE CONSOLIDATED FINANCIAL STATEMENTS

Our objectives are to obtain reasonable assurance about whether the consolidated financial statements as a whole are free from material misstatement, whether due to fraud or error, and to issue an auditor's report that includes our opinion solely to you, as a body, in accordance with our agreed terms of engagement, and for no other purpose. We do not assume responsibility towards or accept liability to any other person for the contents of this report. Reasonable assurance is a high level of assurance, but is not a guarantee that an audit conducted in accordance with ISAs will always detect a material misstatement when it exists. Misstatements can arise from fraud or error and are considered material if, individually or in the aggregate, they could reasonably be expected to influence the economic decisions of users taken on the basis of these consolidated financial statements.

As part of an audit in accordance with ISAs, we exercise professional judgment and maintain professional skepticism throughout the audit. We also:

- Identify and assess the risks of material misstatement of the consolidated financial statements, whether due to
 fraud or error, design and perform audit procedures responsive to those risks, and obtain audit evidence that is
 sufficient and appropriate to provide a basis for our opinion. The risk of not detecting a material misstatement
 resulting from fraud is higher than for one resulting from error, as fraud may involve collusion, forgery, intentional
 omissions, misrepresentations, or the override of internal control.
- Obtain an understanding of internal control relevant to the audit in order to design audit procedures that are appropriate in the circumstances, but not for the purpose of expressing an opinion on the effectiveness of the Group's internal control.

H

Independent Auditor's Report (Continued)


- Evaluate the appropriateness of accounting policies used and the reasonableness of accounting estimates and related disclosures made by the directors.
- Conclude on the appropriateness of the directors' use of the going concern basis of accounting and, based on the audit evidence obtained, whether a material uncertainty exists related to events or conditions that may cast significant doubt on the Group's ability to continue as a going concern. If we conclude that a material uncertainty exists, we are required to draw attention in our auditor's report to the related disclosures in the consolidated financial statements or, if such disclosures are inadequate, to modify our opinion. Our conclusions are based on the audit evidence obtained up to the date of our auditor's report. However, future events or conditions may cause the Group to cease to continue as a going concern.
- Evaluate the overall presentation, structure and content of the consolidated financial statements, including the disclosures, and whether the consolidated financial statements represent the underlying transactions and events in a manner that achieves fair presentation.
- Obtain sufficient appropriate audit evidence regarding the financial information of the entities or business activities within the Group to express an opinion on the consolidated financial statements. We are responsible for the direction, supervision and performance of the group audit. We remain solely responsible for our audit opinion.

We communicate with those charged with governance regarding, among other matters, the planned scope and timing of the audit and significant audit findings, including any significant deficiencies in internal control that we identify during our audit.

We also provide those charged with governance with a statement that we have complied with relevant ethical requirements regarding independence, and to communicate with them all relationships and other matters that may reasonably be thought to bear on our independence, and where applicable, related safeguards.

From the matters communicated with those charged with governance, we determine those matters that were of most significance in the audit of the consolidated financial statements of the current period and are therefore the key audit matters. We describe these matters in our auditor's report unless law or regulation precludes public disclosure about the matter or when, in extremely rare circumstances, we determine that a matter should not be communicated in our report because the adverse consequences of doing so would reasonably be expected to outweigh the public interest benefits of such communication.

The engagement partner on the audit resulting in the independent auditor's report is David Leung Ho Ming.



Consolidated Statement of Profit or Loss and Other Comprehensive Income

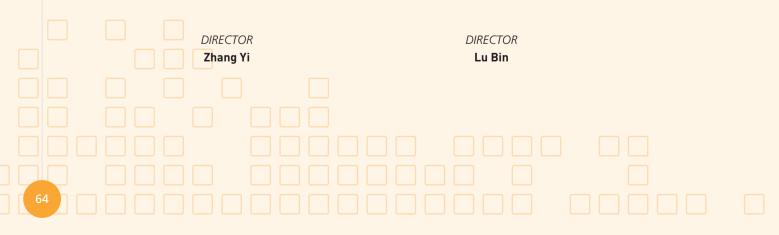
		Year ended 31 2016	December 2015	
	NOTES	RMB'000	RMB'00	
Revenue	5	8,276,499	7,032,37	
Cost of sales	0	(6,774,443)	(5,706,25	
Gross profit		1,502,056	1,326,11	
Dther income	7	151,909	245,46	
Other gains and losses and other expenses	8	(1,717,570)	409,05	
Distribution and selling expenses	Ū	(377,036)	(308,19	
Administrative expenses		(664,949)	(673,82	
Research and development expenditure		(177,645)	(130,49	
Share of loss of associates		(6,473)	(69,83	
Share of loss of joint ventures		(82,575)	(12,92	
Finance costs	9	(1,031,825)	(699,60	
Local profit before tax	10	(2,404,108)	85,76	
Loss) profit before tax ncome tax credit (expense)	10	4,713	85,76 (27,80	
Loss) profit for the year		(2,399,395)	57,96	
Share of other comprehensive income (expense) of associates and a joint venture Exchange differences on translating foreign operations		22,221 9,387	94 (25,58	
Other comprehensive income (expense) for the year		31,608	(24,64	
Fotal comprehensive (expense) income for the year		(2,367,787)	33,31	
Loss) profit for the year attributable to:				
Owners of the Company		(2,109,843)	44,80	
Non-controlling interests		(289,552)	13,15	
		(2,399,395)	57,96	
Fotal comprehensive (expense) income attributable to:				
Owners of the Company		(2,080,982)	14,18	
Non-controlling interests		(286,805)	19,13	
		(,	
		(2,367,787)	33,31	
		RMB cents	RMB cen	
Loss) earnings per share — Basic	13	(49.72)	1.3	
- Diluted	15	(49.72)	1.1	

		As at 31 De	cember
		2016	201
	NOTES	RMB'000	RMB'00
on-current assets			
Property, plant and equipment	15	3,028,112	3,592,39
Solar power plants	16	12,836,210	13,373,50
Prepaid lease payments — non-current	17	467,067	379,76
Goodwill	18	6,237	523,14
Intangible assets	19	46,357	251,60
Interests in associates	21	153,774	170,73
Interests in joint ventures	22	5,864	329,66
Available-for-sale investments	23	88,916	19,95
Other non-current assets	24	1,901,679	1,142,25
Deferred tax assets	25	261,010	250,69
		18,795,226	20,033,69
irrent assets			
Inventories	26	646,213	784,74
Trade and other receivables	27	3,698,219	2,872,99
Prepaid lease payments — current	17	16,871	10,72
Value-added tax recoverable		1,212,312	1,303,03
Prepayments to suppliers	29	554,794	497,64
Amount due from associates	30	19,953	27,28
Amount due from a joint venture	30	652	,
Pledged bank deposits	31	_	600,00
Restricted bank deposits	31	2,156,556	874,86
Bank balances and cash	31	912,611	1,854,40
		9,218,181	8,825,71
urrent liabilities			
Trade and other payables	32	5,740,695	6,253,45
Customers' deposits received	33	5,740,875 167,319	6,253,45 580,66
Amount due to a joint venture	34	107,317	J00,00
	34		/0.10
Obligations under finance leases Provisions		41,597 1.012.252	48,12
	36	1,013,353	760,75
Tax liabilities	05	9,608	17,52
Borrowings	37	3,010,351	2,473,21
Deferred income	38	11,505	8,09
Derivative financial liabilities	39	7,733	514,53
	40	1,165,695	165,53
Convertible bonds	40	1,100,070	100,00

Consolidated Statement of Financial Position (Continued)

		As at 31 De	cember	
		2016	2015	
Net current liabilities Total assets less current liabilities Capital and reserves Share capital Reserves Equity attributable to owners of the Company Non-controlling interests Total equity Non-current liabilities Deferred tax liabilities Borrowings Obligations under finance leases Deferred income Convertible bonds Bond payables	NOTES	RMB'000	RMB'000	
Net current liabilities	1(b)	(1,959,950)	(1,996,189	
Total assets less current liabilities		16,835,276	18,037,509	
Capital and reserves				
Share capital	42	34,876	32,930	
Reserves		4,777,715	6,595,247	
Equity attributable to owners of the Company		4,812,591	6,628,175	
	43	1,278,691	1,543,861	
Total equity		6,091,282	8,172,038	
Non-current liabilities				
Deferred tax liabilities	25	46,311	78,911	
Borrowings	37	8,414,876	7,158,598	
Obligations under finance leases	35	105,170	132,638	
Deferred income	38	52,056	65,391	
Convertible bonds	40	1,113,486	1,890,763	
Bond payables	41	1,012,095	539,170	
		10,743,994	9,865,471	
		16,835,276	18,037,509	

The consolidated financial statements on pages 62 to 210 were approved and authorized for issue by the board of directors on 28 March 2017 and are signed on its behalf by:



Consolidated	l St	ate	eme	ent	of	Cha	ang	es	in E	qu	ity
				Attributable	e to owners of t	he Company					
-					Convertible						
	Share capital RMB'000	Share premium RMB'000	Special reserve RMB'000 (note a)	Exchange reserve RMB'000	bonds equity reserve RMB'000 (note b)	Share-based payment reserve RMB'000 (note d)	Statutory surplus reserve RMB'000 (note e)	Accumulated deficits RMB'000	Total RMB'000	Non- controlling interests RMB'000	Tot
At 1 January 2015	22,636	2,714,189	70,530	7,688	3,861,165	-	30,744	(585,098)	6,121,854	5,144	6,126,9
Profit of the year	_	_	_	_	_	_	_	44,803	44,803	13,157	57,9
Other comprehensive (expense) income for the year	-	_	_	(30,617)	-	_	-	++,000	(30,617)	5,973	[24,64
Fotal comprehensive (expense) income for the year	-	_	_	(30,617)	_	_	_	44,803	14,186	19,130	33,3
Recognition of share-based payments of Lattice Power Group	_	-	_	_	-	14,574	-	_	14,574	9,929	24,5
dditional issue of Fifth CB (as defined in note 40(e))	-	-	-	-	107,336	-	-	-	107,336	-	107,3
Convertible bonds issue cost	-	-	-	-	(1,595)	-	-	-	(1,595)	-	(1,5
ssue of shares upon conversion of convertible bonds	7,198	1,709,756	-	-	(891,537)	-	-	-	825,417	-	825,4
Capital contribution from non-controlling shareholders	-	-	-	-	-	-	-	-	-	3,113	3,1
Acquisition of additional interests in subsidiaries (note c)	-	-	(5,971)	-	-	-	-	-	(5,971)	[3,112]	(9,0
)isposal of subsidiaries (note 49)	-	-	-	-	-	-	-	-	-	(60)	(
Acquisition of Lattice Power Group (as defined in note 46) Proposed Disposal of Jiangsu Changshun and Nine	3,096	684,261	-	-	-	-	-	-	687,357	374,736	1,062,0
Disposal Entities (as defined in note 32 (iii))	-	-	(1,134,981)	-	-	-	-	-	(1,134,981)	1,134,981	
At 31 December 2015	32,930	5,108,206	(1,070,422)	(22,929)	3,075,369	14,574	30,744	(540,295)	6,628,177	1,543,861	8,172,03
Loss for the year	-	-	_	_	-	-	-	[2,109,843]	[2,109,843]	(289,552)	(2,399,3
Other comprehensive income for the year	-	_	_	28,861	-	-	-	_	28,861	2,747	31,6
otal comprehensive income (expense) for the year	_	-	-	28,861	-	-	-	[2,109,843]	[2,080,982]	(286,805)	(2,367,7
Recognition of share-based payments of Lattice Power Group	-	_	_	_	_	34,724	_	_	34,724	23,655	58,3
ssue of shares upon conversion of convertible bonds ssue of Total Consideration Shares (as defined in note 22)	916	96,547	-	-	(25,287)	-	-	-	72,176	-	72,1
for the acquisition of Suniva completed in 2015 ransfer of loss for the year in relation to Jiangsu Changshun	1,030	155,446	-	-	-	-	-	-	156,476	-	156,4
and Nine Disposal Entities (as defined in note 32 (iiii)) to Non-controlling interests (note f)	_	_	_	_	-	_	-	2,020	2,020	(2,020)	
At 31 December 2016	34,876	5,360,199	(1,070,422)	5,932	3,050,082	49,298	30,744	[2,648,118]	4,812,591	1,278,691	6,091,28

Consolidated Statement of Changes in Equity (Continued)

Notes:

- a. Special reserves mainly include:
 - i. the special reserve arose on a group reorganization ("Group Reorganization") in preparation for listing of the Company's shares on The Stock Exchange of Hong Kong Limited (the "Hong Kong Stock Exchange") in year 2011. The shareholders of the Company made a contribution of an aggregate amount of approximately RMB233,968,000 to the Company for the purpose to acquire the entire equity interests of Jiangsu Shunfeng Photovoltaic Technology Co., Ltd. ("Jiangsu Shunfeng"). The difference between the acquisition consideration paid and the paidin capital and capital reserve of Jiangsu Shunfeng acquired of approximately RMB30,004,000 is regarded as special reserve arising on group reorganization; and
 - ii. the carrying amount of the Group's interest in relation to Jiangsu Changshun and Nine Disposal Entities in respect of the Group's 2015 Proposed Disposal transaction as detailed in notes 4(i)(b) and 32(iii) as at 18 December 2015 to non-controlling interests as to reflect the transfer of their equity interests to Chongqing Future completed on 18 December 2015.

As set out in notes 4(i)(b) and 32(iii), a Termination Agreement was entered into to terminate the 2015 Proposed Disposal with immediate effect on 21 June 2016. As at 31 December 2016, the entire equity interest of Jiangsu Changshu has not yet been transferred back to the Group, and the Group's entire interests in Jiangsu Changshun and the Nine Disposal Entities kept being accounted for as non-controlling interests.

- b. Convertible bonds equity reserve represents the value of the equity conversion component of the convertible bonds as set out in note 40.
- c. During the year ended 31 December 2015, the Group acquired additional of 5-35% interest in certain subsidiaries of the Group for cash consideration of RMB9,083,000 in aggregate. Those subsidiaries were engaged in the construction and operation of solar power plants, trading and researching and developing of solar module respectively. The surplus of the consideration over the carrying amounts of the acquired additional interest in these subsidiaries in the amount of RMB5,971,000 was debited to the special reserve.
- d. Share-based payment reserve represents the recognition of share-based payments of Lattice Power Group (as defined in note 46), being the remuneration cost for post-combination service.
- e. In accordance with relevant laws and regulations for foreign investment enterprises in the People's Republic of China (the "PRC"), the PRC subsidiaries are required to transfer 10% of their profit after taxation reported in their statutory financial statements prepared under relevant accounting principles and financial regulations applicable to enterprises established in the PRC (the "PRC GAAP") to the statutory surplus reserve. Appropriation to statutory surplus reserve shall be approved by the shareholders and may cease if the balance of the statutory surplus reserve has reached 50% of the relevant PRC subsidiaries' registered capital.

The PRC subsidiaries may, upon the approval by a resolution, convert their surplus reserve into capital in proportion to their then existing shareholdings. However, when converting the PRC subsidiaries' statutory surplus reserve into capital, the balance of such reserve remaining unconverted must not be less than 25% of the registered capital.

f. Loss for the year related to Jiangsu Changshun and the Nine Disposed Entities consolidated to the Group was transferred from the Group's accumulated losses to non-controlling interests. Although the 2015 Proposed Disposed had been terminated during the year, the legal ownership of Jiangsu Changshun and the Nine Disposed Entities still kept by Chongqing Future (as defined in note 32(iii)) had not yet been transferred back to the Group as at 31 December 2016 and in the opinion of the directors of the Company, the related profit for the current year should also be accounted for as "non-controlling interests" as at 31 December 2016, accordingly.

2016 2015

Consolidated Statement of Cash Flows

Year ended 31 December

	2016	2015
	RMB'000	RMB'000
Operating activities		
(Loss) profit before tax	(2,404,108)	85,765
Adjustments for:	(_),	00,700
Interest income	(43,180)	(24,182)
Finance costs	1,031,825	699,605
Warranty provision	12,560	16,197
Fair value change in derivative financial liabilities	(350,330)	(21,529)
Share of loss of a joint venture	82,575	12,922
Share of loss of associates	6,473	69,830
Gain on deemed disposal of an associate	_	(10,733)
Foreign exchange (gain) loss	(3)	45,282
Depreciation of property, plant and equipment	482,007	459,360
Depreciation of completed solar plants	575,908	481,467
Amortization of intangible assets	19,521	12,364
Release of prepaid lease payments	20,847	8,597
Release of deferred income related to government grants	(12,894)	(8,038)
Gain on release of financial guarantee contracts		(39,571)
Loss on disposal of property, plant and equipment	14,601	(15,041)
Gain on disposal of intangible assets		(4,335)
Allowance for inventories	7,165	17,667
Gain on disposal of available-for-sale investments	(23,445)	
Impairment loss on trade and other receivables, net	483,781	40,214
Impairment loss of property, plant and equipment	248,895	_
Impairment loss on goodwill	520,027	_
Impairment loss on intangible assets	196,487	_
Impairment loss on investment in a joint venture	259,888	_
Impairment loss on investment in associates	18,944	_
Impairment loss on prepayment to suppliers	6,790	_
Impairment loss on solar power plants	221,540	16,839
Gain on bargain purchase on acquisition of subsidiaries (note 47)		(4,686)
Gain on disposal of subsidiaries (note 49)	(41,023)	(3,758)
Guarantee contract given to Suniva	228,250	_
Recognition of share-based payments of Lattice Power Group	58,379	24,503
Operating cash flows before movements in working capital	1,621,480	1,858,739
Decrease in inventories	131,371	247,954
Increase in trade and other receivables	(444,993)	(444,885)
(Increase) decrease in prepayments to suppliers	(71,040)	45,115
Decrease in amount due from associates	7,335	312
Increase in amount due from a joint venture	(652)	_
Decrease in amount due to a joint venture	10,275	_
Increase (decrease) in trade and other payables	175,158	(181,642)
(Decrease) increase in customers' deposits received	(207,345)	69,551
Increase in provisions	9,085	43,083
Cash generated from operations	1,230,674	1,638,227
Income taxes paid	(46,962)	(31,141)
Net cash from operating activities	1,183,712	1,607,086

Consolidated Statement of Cash Flows (Continued)

	Year ended 31 December	
	2016 RMB'000	2015 RMB'000
nvesting activities		
Withdrawal of restricted bank deposits	1,409,945	498,138
Withdrawal of pledged bank deposits	600,000	-
Receipt from government grants	2,972	38,329
Interest income received	43,180	24,182
Payments of land use rights	(14,152)	(74,547
Placement of pledged bank deposits	—	(600,000
Placement of restricted bank deposits	(2,691,635)	(874,866
Payments of property, plant and equipment	(287,764)	(193,693
Payment for construction cost in respect of solar power plants	(1,734,471)	(2,955,503
Proceeds on disposal of property, plant and equipment	15,881	32,373
Proceeds on disposal of intangible assets	_	7,223
Proceeds on disposal of available-for-sale investments	20,486	250,452
Capital contribution to a joint venture	(4,900)	-
Settlement of financial products investment	_	500,000
Purchases of available-for-sale investments	(77,000)	(220,86
Purchases of intangible assets	(8,169)	(34,464
Net cash inflows arising from acquisition of S.A.G. Interests (note 45)		10,953
Cash inflow arising from acquisition of Lattice Power Group (note 46)	_	132,263
Net cash outflows arising from acquisition of other subsidiaries (note 47)	(19,702)	(604,090
Cash received from administrator of S.A.G. Interests		111,115
Loan advanced to independent third parties	(248,319)	(226,788
Loan repayment from independent third parties	3,769	52,916
Acquisition of an associate		(58,25)
Acquisition of a joint venture	_	(67,512
Repayment of consideration payable in respect of the prior acquisition of subsidiaries	(12,410)	(1,940
Repayment of consideration payable in respect of the prior		
acquisition of Suniva (note 22)	(6,495)	_
Proceeds on disposal of subsidiaries (note 49)	30,497	34,100
et cash used in investing activities	(2,978,287)	(4,220,483

Consolidated Statement of Cash Flows (Continued

	Year ended 31 December	
	2016 RMB'000	2015 RMB'000
Financing activities		
New borrowings raised (note)	6,026,802	5,745,592
Repayment of borrowings	(4,494,989)	(2,680,147
Capital contribution from a non-controlling shareholder	_	3,113
Issue of convertible bonds	_	277,778
Issue cost for convertible bonds	_	(4,167
Interest paid for convertible bonds	(112,383)	(192,637
Interest paid	(793,411)	(580,001
Issue of bond payable	450,000	550,000
Transfer of corporate bond	30,000	-
Issue cost for bond payable	(7,075)	(10,830
Repayments to advance from a shareholder	_	(56,033
Repayment of obligations under finance leases	(51,653)	(53,224
Consideration received in advance in respect of the 2015 Proposed Disposal as defined in note 32(iii)	_	650,000
Interest paid for consideration received in advance in respect		000,000
of the 2015 Proposed Disposal	(42,689)	
Repayment of consideration received in advance and related interest in respect of the	(42,007)	_
termination of the 2015 Proposed Disposal	(377,074)	
Acquisition of additional interest in a subsidiary	(377,074)	(9,083
Advance from independent third parties	227,904	50,730
Repayment to independent third parties		(105,419
Net cash from financing activities	855,432	3,585,672
Net (decrease) increase in cash and cash equivalents	(939,143)	972,275
Cash and cash equivalents at beginning of the year	1,854,409	920,655
Effect of foreign exchange rate changes	(2,655)	(38,521
Cash and cash equivalents at end of the year, represented by bank balances and cash	912,611	1,854,409

Note: Included in the new borrowings raised during the year ended 31 December 2016 was a net receipt of HKD1,797,422,000 (equivalent to RMB1,607,839,000) from Sino Alliance Capital Ltd. ("Sino Alliance"), an independent third party.

During the year ended 31 December 2016, the Group entered into a loan agreement with Sino Alliance, pursuant to which the Group will borrow HKD2,500,000,000 (equivalent to RMB2,236,250,000) from Sino Alliance, while the Group is obliged to place HKD702,528,000 (equivalent to RMB628,411,000) to Sino Alliance as a security deposit.

Agreed between both parties, Sino Alliance will make the net amount of HKD1,797,422,000 (equivalent to RMB1,607,839,000) to the Group. Since the settlement of which would be on a gross basis, respective amount of the loan balance of HKD2,500,000,000 (equivalent to RMB2,236,250,000) and security deposits of HKD702,528,000 (equivalent to RMB628,411,000) was accounted for as other borrowings and other receivables in notes 37 and 27, respectively.

Notes to the Consolidated Financial Statements

1. GENERAL AND BASIS OF PREPARATION

(a) General Information

Shunfeng International Clean Energy Limited (the "Company") is a public limited company incorporated in the Cayman Islands and its shares are listed on the Main Board of Hong Kong Stock Exchange. The addresses of registered office and principal place of business of the Company are Cricket Square, Hutchins Drive, P.O. Box 2681, Grand Cayman, KY1-1111, Cayman Islands and Portion C, 30/F., Bank of China Tower, 1 Garden Road, Central, Hong Kong, respectively. The Company and its subsidiaries (together with the Company hereinafter referred to as the "Group") are principally engaged in the business of providing clean energy and low-carbon energy-saving integrated solutions.

The consolidated financial statements are presented in Renminbi ("RMB"), which is also the functional currency of the Company.

(b) Basis of preparation

The directors of the Company have given careful consideration to the going concern of the Group in light of the fact that the Group reported as at 31 December 2016 and as of that date, the current liabilities exceeded its current assets by RMB1,959,950,000. In addition, as at 31 December 2016, the Group had capital commitments, contracted for but not provided in the consolidated financial statements, amounting to RMB3,794,424,000 disclosed in note 51 to the consolidated financial statements.

As at 31 December 2016, the available unconditional banking facilities amounted to RMB159,792,000, and the unutilized conditional facilities which was subject to approval on a project-by-project basis amounted to RMB37,610,420,000 ("Conditional Facilities"). The directors are confident that the Group would be successful in obtaining approval in respect of the Conditional Facilities. Taking into account the above factors, the directors are of the opinion that, together with the presently available banking facilities, and the internal financial resources of the Group, the Group has sufficient working capital for its present requirements, that is for at least the next 12 months commencing from the date of the consolidated financial statements. Hence, the consolidated financial statements have been prepared on a going concern basis.

During the year, due to the adverse change in market conditions, the group entities engaged in manufacturing and sales of LED products and solar plant operation and services, namely Lattice Power Group and S.A.G. Interests, incurred losses for the current year. In addition, taking into consideration of certain unfavorable factors expected by the management of the Group, the directors of the Company, with the assistance of the independent professional valuer, had conducted an impairment analysis determined based on value-in-use calculation of their cash-generating units, and based on which, the Group has recognized impairment losses on their belonging non-current assets (including goodwill, intangible assets, machinery and equipment, and certain of the interests in associates). Further details were set out in notes 15, 18, 19, 20, 21.

With respect to the Group's interest in a joint venture, Suniva, engaging in manufacturing and sales of Solar Products, as a result of adverse change in market conditions in the current year, Suniva incurred loss and resulting in a net liability position, together with certain unfavorable factors expected by the management, the directors of the Company considered that its recoverable amount would be minimal, and therefore, recognized impairment and provided financial guarantee obligation in full in respect of the Group's 63.13% equity interest in and the corporate guarantee provided to Suniva. Further details were set out in notes 22 and 36.

Lastly, the Group also recognized impairment loss on certain of the solar power plants held by the Group as a result of delay of construction progress of one solar plant under construction and termination of two incompleted solar power plants of which were located in areas with power output restriction. Further details were set out in note 16.



2. APPLICATION OF NEW AND AMENDMENTS TO INTERNATIONAL FINANCIAL REPORTING STANDARDS ("IFRSs")

Amendments to IFRSs that are mandatorily effective for the current year

The Group has applied the following amendments to IFRSs issued by International Accounting Standards Board (the IASB") for the first time in the current year:

Amendments to IFRS 11	Accounting for Acquisitions of Interests in Joint Operations
Amendments to IAS 1	Disclosure Initiative
Amendments to IAS 16 and IAS 38	Clarification of Acceptable Methods of Depreciation and Amortisation
Amendments to IAS 16 and IAS 41	Agriculture: Bearer Plants
Amendments to IFRS 10, IFRS12 and IAS 28	Investment Entities: Applying the Consolidation Exception
Amendments to IFRSs	Annual Improvements to IFRSs 2012-2014 Cycle

Except as described below, the application of the amendments to IFRSs in the current year has had no material impact on the Group's financial performance and positions for the current and prior years and/or on the disclosures set out in these consolidated financial statements.

Amendments to IAS 1 Disclosure Initiative

The Group has applied the amendments to IAS 1 Disclosure Initiative for the first time in the current year. The amendments to IAS 1 clarify that an entity need not provide a specific disclosure required by an IFRS if the information resulting from that disclosure is not material, and give guidance on the bases of aggregating and disaggregating information. However, the amendments reiterate that an entity should consider providing additional disclosures when compliance with the specific requirements in IFRS is insufficient to enable users of financial statements to understand the impact of particular transactions, events and conditions on the entity's financial position and financial performance.

In addition, the amendments clarify that an entity's share of the other comprehensive income of associates and joint ventures accounted for using the equity method should be presented separately from those arising from the Group, and should be separated into the share of items that, in accordance with other IFRSs: (i) will not be reclassified subsequently to profit or loss; and (ii) will be reclassified subsequently to profit or loss when specific conditions are met.

As regards the structure of the financial statements, the amendments provide examples of systematic ordering or grouping of the notes.

The Group has applied these amendments retrospectively. The grouping and ordering of capital risk management, financial instruments, revenue and segment information have been revised to give prominence to the areas of the Group's activities that management considers to be most relevant to an understanding of the Group's financial performance and financial position. Specifically, information to financial instruments and capital risk management was reordered to note 52 while information in relation to revenue and segment information was reordered to note 52 while information and disclosure changes, the application of the amendments to IAS 1 has not resulted in any impact on the financial performance or financial position of the Group in these consolidated financial statements.

2. APPLICATION OF NEW AND AMENDMENTS TO INTERNATIONAL FINANCIAL REPORTING STANDARDS ("IFRSs") (Continued)

New and amendments to IFRSs issued but not yet effective

The Group has not early applied the following new and amendments to IFRSs that have been issued but are not yet effective:

IFRS 9	Financial Instruments ¹
IFRS 15	Revenue from Contracts with Customers and related Amendments ¹
IFRS 16	Leases ²
IFRIC 22	Foreign Currency Transactions and Advance Consideration ¹
Amendments to IFRS 2	Classification and Measurement of Share-based Payment Transactions
Amendments to IFRS 4	Applying IFRS 9 Financial Instruments with IFRS 4 Insurance Contracts
Amendments to IFRS 10 and IAS 28	Sale or Contribution of Assets between an Investor and its Associate or Joint Venture ³
Amendments to IAS 7	Disclosure Initiative ⁴
Amendments to IAS 12	Recognition of Deferred Tax Assets for Unrealised Losses ⁴
Amendments to IAS 40	Transfers of Investment Property ¹
Amendments to IFRSs	Annual Improvements to IFRS Standards 2014-2016 Cycle ⁵

- ¹ Effective for annual periods beginning on or after 1 January 2018
- ² Effective for annual periods beginning on or after 1 January 2019
- ³ Effective for annual periods beginning on or after a date to be determined
- ⁴ Effective for annual periods beginning on or after 1 January 2017
- ⁵ Effective for annual periods beginning on or after 1 January 2017 or 1 January 2018, as appropriate



2. APPLICATION OF NEW AND AMENDMENTS TO INTERNATIONAL FINANCIAL REPORTING STANDARDS ("IFRSs") (Continued)

New and amendments to IFRSs issued but not yet effective (Continued)

Except as described below, the new and amendments to IFRSs issued but not yet effective have had no material impact on the Group's financial performance and positions for the current and prior years and/or on the disclosures set out in these consolidated financial statements.

IFRS 9 Financial Instruments

IFRS 9 introduces new requirements for the classification and measurement of financial assets, financial liabilities general hedge accounting and impairment requirements for financial assets.

Key requirements of IFRS 9 which are relevant to the Group are:

- all recognised financial assets that are within the scope of IFRS 9 are required to be subsequently measured at amortised cost of fair value. Specifically, debt investments that are held within a business model whose objective is to collect the contractual cash flows, and that have contractual cash flows that are solely payments of principal and interest on the principal outstanding are generally measured at amortised cost at the end of subsequent accounting periods. Debt instruments that are held within a business model whose objective is achieved both by collecting contractual cash flows and selling financial assets, and that have contractual terms that give rise on specified dates to cash flows that are solely payments of principal and interest on the principal amount outstanding, are generally measured at fair value through other comprehensive income ("FVTOCI"). All other debt investments and equity investments are measured at their fair value at the end of subsequent accounting periods. In addition, under IFRS 9, entities may make an irrevocable election to present subsequent changes in the fair value of an equity investment (that is not held for trading) in other comprehensive income, with only dividend income generally recognised in profit or loss.
- with regard to the measurement of financial liabilities designated as at fair value through profit or loss, IFRS 9
 requires that the amount of change in the fair value of the financial liability that is attributable to changes
 in the credit risk of that liability is presented in other comprehensive income, unless the recognition of the
 effects of changes in the liability's credit risk in other comprehensive income would create or enlarge an
 accounting mismatch in profit or loss. Changes in fair value attributable to a financial liability's credit risk are
 not subsequently reclassified to profit of loss. Under IAS 39, the entire amount of the change in the fair value
 of the financial liability designated as fair value through profit or loss is presented in profit or loss.
- in relation to the impairment of financial assets, IFRS 9 requires an expected credit loss model, as opposed to an incurred credit loss model under IAS 39. The expected credit loss model requires an entity to account for expected credit losses and changes in those expected credit losses at each reporting date to reflect changes in credit risk since initial recognition. In other words, it is no longer necessary for a credit event to have occurred before credit losses are recognised.

2. APPLICATION OF NEW AND AMENDMENTS TO INTERNATIONAL FINANCIAL REPORTING STANDARDS ("IFRSs") (Continued)

IFRS 9 Financial Instruments (Continued)

Based on the Group's financial instruments and risk management policies as at 31 December 2016, application of IFRS 9 in the future may have a material impact on the classification and measurement of the Group's financial assets. The Group's available-for-sale investments, including those currently stated at cost less impairment, will either be measured as fair value through profit or loss or be designated as FVTOCI (subject to fulfillment of the designation criteria). In addition, the expected credit loss model may result in early provision of credit losses which are not yet incurred in relation to the Group's financial assets measured at amortised cost.

In addition, the change in fair value of the Group's derivative financial liabilities designated at fair value through profit or loss that is attributable to changes in credit risk could be presented in other comprehensive income. However, it is not practicable to provide a reasonable estimate of the effect of IFRS 9 until the Group performs a detailed review.

IFRS 15 Revenue from Contracts with Customers

IFRS 15 was issued which establishes a single comprehensive model for entities to use in accounting for revenue arising from contracts with customers. IFRS 15 will supersede the current revenue recognition guidance including IAS 18 *Revenue*, IAS 11 *Construction Contracts* and the related Interpretations when it becomes effective.

The core principle of IFRS 15 is that an entity should recognise revenue to depict the transfer of promised goods or services to customers in an amount that reflects the consideration to which the entity expects to be entitled in exchange for those goods or services. Specifically, the Standard introduces a 5-step approach to revenue recognition:

- Step 1: Identify the contract(s) with a customer
- Step 2: Identify the performance obligations in the contract
- Step 3: Determine the transaction price
- Step 4: Allocate the transaction price to the performance obligations in the contract
- Step 5: Recognise revenue when (or as) the entity satisfies a performance obligation

Under IFRS 15, an entity recognises revenue when (or as) a performance obligation is satisfied, i.e. when 'control' of the goods or services underlying the particular performance obligation is transferred to the customer. Far more prescriptive guidance has been added in IFRS 15 to deal with specific scenarios. Furthermore, extensive disclosures are required by IFRS 15.

In 2016, the IASB issued clarifications to IFRS 15 in relation to the identification of performance obligations, principal versus agent considerations, as well as licensing application guidance.



2. APPLICATION OF NEW AND AMENDMENTS TO INTERNATIONAL FINANCIAL REPORTING STANDARDS ("IFRSs") (Continued)

IFRS 15 Revenue from Contracts with Customers (Continued)

The directors of the Company anticipate that the amounts reported may be affected by the application of IFRS 15 in the future. However, it is not practicable to provide a reasonable estimate of the effect of IFRS 15 until the directors of the Company perform a detailed review.

IFRS 16 Leases

IFRS 16 introduces a comprehensive model for the identification of lease arrangements and accounting treatments for both lessors and lessees. IFRS 16 will supersede IAS 17 Leases and the related interpretations when it becomes effective.

IFRS 16 distinguishes lease and service contracts on the basis of whether an identified asset is controlled by a customer. Distinctions of operating leases and finance leases are removed for lessee accounting, and is replaced by a model where a right-of-use asset and a corresponding liability have to be recognised for all leases by lessees, except for short-term leases and leases of low value assets.

The right-of-use asset is initially measured at cost and subsequently measured at cost (subject to certain exceptions) less accumulated depreciation and impairment losses, adjusted for any remeasurement of the lease liability. The lease liability is initially measured at the present value of the lease payments that are not paid at that date. Subsequently, the lease liability is adjusted for interest and lease payments, as well as the impact of lease modifications, amongst others. For The classification of cash flows, the Group currently presents upfront prepaid lease payments as investing cash flows in relation to leasehold lands for owned use while other operating lease payments are presented as operating cash flows. Under the IFRS 16, lease payments in relation to lease liability will be allocated into a principal and an interest portion which will be presented as financing and operating cash flows respectively.

Under IAS 17, the Group has already recognised an asset and a related finance lease liability for finance lease arrangement and prepaid lease payments for leasehold lands where the Group is a lessee. The application of IFRS 16 may result in potential changes in classification of these assets depending on whether the Group presents right-of-use assets separately or within the same line item at which the corresponding underlying assets would be presented if they were owned.

75

2. APPLICATION OF NEW AND AMENDMENTS TO INTERNATIONAL FINANCIAL REPORTING STANDARDS ("IFRSs") (Continued)

IFRS 16 Leases (Continued)

In contrast to lessee accounting IFRS 16 substantially carries forward the lessor accounting requirements in IAS 17, and continues to require a lessor to classify a lease either as an operating lease or a finance lease.

Furthermore, extensive disclosures are required by IFRS 16.

As at 31 December 2016, the Group has non-cancellable operating lease commitments of RMB182,435,000 as disclosed in note 50. A preliminary assessment indicates that these arrangements will meet the definition of a lease under IFRS 16, and hence the Group will recognise a right-of-use asset and a corresponding liability in respect of all these leases unless they qualify for low value or short-term leases upon the application of IFRS 16. In addition, the application of new requirements may result changes in measurement, presentation and disclosure as indicated above. However, it is not practicable to provide a reasonable estimate of the financial effect until the directors complete a detailed review.

Amendments to IAS 7 Disclosure Initiative

The amendments require an entity to provide disclosures that enable users of financial statements to evaluate changes in liabilities arising from financing activities including both changes arising from cash flows and non-cash changes. Specially, the amendments require the following changes in liabilities arising from financing activities to be disclosed: (i) changes from financing cash flows; (ii) changes arising from obtaining or losing control of subsidiaries or other businesses; (iii) the effect of changes in foreign exchange rates; (iv) changes in fair values; and (v) other changes.

The amendments apply prospectively for annual periods beginning on or after 1 January 2017 with earlier application permitted. The application of the amendments will result in additional disclosures on the Group's financing activities, specifically reconciliation between the opening and closing balances in the consolidated statement of financial position for liabilities arising from financing activities will be provided on application.

3. SIGNIFICANT ACCOUNTING POLICIES

The consolidated financial statements have been prepared in accordance with IFRSs issued by IASB. In addition, the consolidated financial statements include applicable disclosures required by the Rules Governing the Listing of Securities on The Stock Exchange of Hong Kong Limited ("Listing Rules") and by the Hong Kong Companies Ordinance ("CO").

The consolidated financial statements have been prepared on the historical cost basis, except for certain financial instruments that are measured at fair values, as explained in the accounting policies set out below.

Historical cost is generally based on the fair value of the consideration given in exchange for goods and services.

Fair value is the price that would be received to sell an asset or paid to transfer a liability in an orderly transaction between market participants at the measurement date, regardless of whether that price is directly observable or estimated using another valuation technique. In estimating the fair value of an asset or a liability, the Group takes into account the characteristics of the asset or liability if market participants would take those characteristics into account when pricing the asset or liability at the measurement date. Fair value for measurement and/or disclosure purposes in these consolidated financial statements is determined on such a basis, except for share-based payment transactions that are within the scope of IFRS 2 *Share-based Payment*, leasing transactions that are within the scope of IAS 17 *Leases*, and measurements that have some similarities to fair value but are not fair value, such as net realizable value in IAS 2 *Inventories* or value in use in IAS 36 *Impairment of Assets*.

In addition, for financial reporting purposes, fair value measurements are categorized into Level 1, 2 or 3 based on the degree to which the inputs to the fair value measurements are observable and the significance of the inputs to the fair value measurement as follows:

- Level 1 inputs are quoted prices (unadjusted) in active markets for identical assets or liabilities that the entity can access at the measurement date;
- Level 2 inputs are inputs, other than quoted prices included within Level 1, that are observable for the asset or liability, either directly or indirectly; and
- Level 3 inputs are unobservable inputs for the asset or liability.

The principal accounting policies are set out below.

3. SIGNIFICANT ACCOUNTING POLICIES (Continued)

Basis of consolidation

78

The consolidated financial statements incorporate the financial statements of the Company and entities (including structured entities) controlled by the Company and its subsidiaries. Control is achieved when the Company:

- has power over the investee;
- is exposed, or has rights, to variable returns from its involvement with the investee; and
- has the ability to use its power to affect its returns.

The Group reassesses whether or not it controls an investee if facts and circumstances indicate that there are changes to one or more of the three elements of control listed above.

When the Group has less than a majority of the voting rights of an investee, it has power over the investee when the voting rights are sufficient to give it the practical ability to direct the relevant activities of the investee unilaterally. The Group considers all relevant facts and circumstances in assessing whether or not the Group's voting rights in an investee are sufficient to give it power, including:

- the size of the Group's holding of voting rights relative to the size and dispersion of holdings of the other vote holders;
- potential voting rights held by the Group, other vote holders or other parties;
- rights arising from other contractual arrangements; and
- any additional facts and circumstances that indicate that the Group has, or does not have, the current ability to direct the relevant activities at the time that decisions need to be made, including voting patterns at previous shareholders' meetings.

Consolidation of a subsidiary begins when the Group obtains control over the subsidiary and ceases when the Group loses control of the subsidiary. Specifically, income and expenses of a subsidiary acquired or disposed of during the year are included in the consolidated statement of profit or loss and other comprehensive income from the date the Group gains control until the date when the Group ceases to control the subsidiary.

Profit or loss and each item of other comprehensive income are attributed to the owners of the Company and to the non-controlling interests. Total comprehensive income of subsidiaries is attributed to the owners of the Company and to the non-controlling interests even if this results in the non-controlling interests having a deficit balance.

Where necessary, adjustments are made to the financial statements of subsidiaries to bring their accounting policies in line with the Group's accounting policies.



3. SIGNIFICANT ACCOUNTING POLICIES (Continued)

Basis of consolidation (Continued)

All intragroup assets and liabilities, equity, income, expenses and cash flows relating to transactions between members of the Group are eliminated in full on consolidation.

Changes in the Group's ownership interests in existing subsidiaries

Changes in the Group's ownership interests in existing subsidiaries that do not result in the Group losing control over the subsidiaries are accounted for as equity transactions. The carrying amounts of the Group's relevant components of equity including reserves and the non-controlling interests are adjusted to reflect the changes in their relative interests in the subsidiaries. Any difference between the amount by which the non-controlling interests are adjusted after re-attribution of the relevant equity components, and the fair value of the consideration paid or received is recognized directly in equity and attributed to owners of the Company.

Business combinations

Acquisitions of businesses are accounted for using the acquisition method. The consideration transferred in a business combination is measured at fair value, which is calculated as the sum of the acquisition-date fair values of the assets transferred to the Group, liabilities assumed by the Group and the equity interests issued by the Group in exchange for control of the acquiree. Acquisition-related costs are generally recognized in profit or loss as incurred.

At the acquisition date, the identifiable assets acquired and the liabilities assumed are recognized at their fair value, except that:

- deferred tax assets or liabilities, and assets or liabilities related to employee benefit arrangements are recognized and measured in accordance with IAS 12 *Income Taxes* and IAS 19 *Employee Benefits* respectively;
- liabilities or equity instruments related to share-based payment arrangements of the acquiree or share-based payment arrangements of the Group entered into replace share-based payment arrangements of the acquiree are measured in accordance with IFRS 2 *Share-based Payment* at the acquisition date (see the accounting policy below); and
- assets (or disposal groups) that are classified as held for sale in accordance with IFRS 5 *Non-current Assets Held for Sale and Discontinued Operations* are measured in accordance with that standard.

Goodwill is measured as the excess of the sum of the consideration transferred, the amount of any non-controlling interests in the acquiree, and the fair value of the acquirer's previously held equity interest in the acquiree (if any) over the net amount of the acquisition-date amounts of the identifiable assets acquired and liabilities assumed as at acquisition date. If, after reassessment, the net of the acquisition-date amounts of the identifiable assets acquired and liabilities assumed exceeds the sum of the consideration transferred, the amount of any non-controlling interests in the acquiree and the fair value of the acquirer's previously held interest in the acquiree (if any), the excess is recognized immediately in profit or loss as a bargain purchase gain.

3. SIGNIFICANT ACCOUNTING POLICIES (Continued)

Business combinations (Continued)

Non-controlling interests that are present ownership interests and entitle their holders to a proportionate share of the relevant subsidiary's net assets in the event of liquidation may be initially measured either at fair value or at the non- controlling interests' proportionate share of the recognized amounts of the acquiree's identifiable net assets. The choice of measurement basis is made on a transaction-by-transaction basis. Other types of non-controlling interests are measured at their fair value.

When the consideration transferred by the Group in a business combination includes assets or liabilities resulting from a contingent consideration arrangement, the contingent consideration is measured at its acquisition-date fair value and included as part of the consideration transferred in a business combination. Changes in the fair value of the contingent consideration that qualify as measurement period adjustments are adjusted retrospectively, with the corresponding adjustments against goodwill. Measurement period adjustments are adjustments that arise from additional information obtained during the "measurement period" (which cannot exceed one year from the acquisition date) about facts and circumstances that existed at the acquisition date.

The subsequent accounting for changes in the fair value of the contingent consideration that do not qualify as measurement period adjustments depends on how the contingent consideration is classified. Contingent consideration that is classified as equity is not remeasured at subsequent reporting dates and its subsequent settlement is accounted for within equity. Contingent consideration that is classified as an asset or a liability is remeasured to fair value at subsequent reporting dates, with the corresponding gain or loss being recognized in profit or loss.

If the initial accounting for a business combination is incomplete by the end of the reporting period in which the combination occurs, the Group reports provisional amounts for the items for which the accounting is incomplete. Those provisional amounts are adjusted during the measurement period (see above), and additional assets or liabilities are recognized, to reflect new information obtained about facts and circumstances that existed at the acquisition date that, if known, would have affected the amounts recognized at that date.

Acquisition of a subsidiary not constituting a business

When the Group acquires a group of assets and liabilities that do not constitute a business, the Group identifies and recognizes the individual identifiable assets acquired and liabilities assumed by allocating the purchase price first to the financial assets and financial liabilities at the respective fair values, the remaining balance of the purchase price is then allocated to the other individual identifiable assets and liabilities on the basis of their relative fair values at the date of purchase. Such a transaction does not give rise to goodwill or bargain purchase gain.

H

Notes to the Consolidated Financial Statements (Continued

3. SIGNIFICANT ACCOUNTING POLICIES (Continued)

Goodwill

Goodwill arising on an acquisition of a business is carried at cost as established at the date of acquisition of the business less any accumulated impairment losses.

For the purpose of impairment testing, goodwill is allocated to each of the Group's cash-generating units (or groups of cash-generating units) that is expected to benefit from the synergies of the combination, which represent the lowest level at which the goodwill is monitored for internal management purposes and not larger than an operating segment.

A cash-generating unit (or group of cash-generating units) to which goodwill has been allocated is tested for impairment annually, or more frequently when there is an indication that the unit (or group of cash-generating units) may be impaired. For goodwill arising on an acquisition in a reporting period, the cash-generating unit (or group of cash-generating units) to which goodwill has been allocated is tested for impairment before the end of that reporting period. If the recoverable amount is less than the carrying amount, the impairment loss is allocated first to reduce the carrying amount of any goodwill and then to the other assets on a pro rata basis based on the carrying amount of each asset in the unit (or group of cash-generating units). Any impairment loss for goodwill is recognised directly in profit or loss. An impairment loss recognised for goodwill is not reversed in subsequent periods.

On disposal of the relevant cash-generating unit, the attributable amount of goodwill is included in the determination of the amount of profit or loss on disposal.

The Group's policy for goodwill arising on the acquisition of associates and joint ventures is described below.

Interests in associates and joint ventures

An associate is an entity over which the Group has significant influence. Significant influence is the power to participate in the financial and operating policy decisions of the investee but is not control or joint control over those policies.

A joint venture is a joint arrangement whereby the parties that have joint control of the arrangement have rights to the net assets of the joint arrangement. Joint control is the contractually agreed sharing of control of an arrangement, which exists only when decisions about the relevant activities require unanimous consent of the parties sharing control.

3. SIGNIFICANT ACCOUNTING POLICIES (Continued)

Interests in associates and joint ventures (Continued)

The results and assets and liabilities of associates or joint ventures are incorporated in these consolidated financial statements using the equity method of accounting. The financial statements of associates and joint ventures used for equity accounting purposes are prepared using uniform accounting policies as those of the Group for like transactions and events in similar circumstances. Under the equity method, an investment in an associate or a joint venture is initially recognised in the consolidated statement of financial position at cost and adjusted thereafter to recognise the Group's share of the profit or loss and other comprehensive income of the associate or joint venture. When the Group's share of losses of an associate or joint venture exceeds the Group's interest in that associate or joint venture (which includes any long-term interest that, in substance, form part of the Group's net investment in the associate or joint venture), the Group discontinues recognising its share of further losses. Additional losses are recognised only to the extent that the Group has incurred legal or constructive obligations or made payments on behalf of the associate or joint venture.

An investment in an associate or a joint venture is accounted for using the equity method from the date on which the investee becomes an associate or a joint venture. On acquisition of the investment in an associate or a joint venture, any excess of the cost of the investment over the Group's share of the net fair value of the identifiable assets and liabilities of the investee is recognised as goodwill, which is included within the carrying amount of the investment. Any excess of the Group's share of the net fair value of the identifiable assets and liabilities over the cost of the net fair value of the identifiable assets and liabilities over the cost of the net fair value of the identifiable assets and liabilities over the cost of the investment, after reassessment, is recognised immediately in profit or loss in the period in which the investment is acquired.

The requirements of IAS 39 are applied to determine whether it is necessary to recognise any impairment loss with respect to the Group's investment in an associate or a joint venture. When necessary, the entire carrying amount of the investment (including goodwill) is tested for impairment in accordance with IAS 36 *Impairment of Assets* as a single asset by comparing its recoverable amount (higher of value in use and fair value less costs of disposal) with its carrying amount. Any impairment loss recognised forms part of the carrying amount of the investment. Any reversal of that impairment loss is recognised in accordance with IAS 36 to the extent that the recoverable amount of the investment subsequently increases.

When the Group ceases to have significant influence over an associate or joint control over a joint venture, it is accounted for as a disposal of the entire interest in the investee with a resulting gain or loss being recognized in profit or loss. When the Group retains an interest in the former associate or joint venture and the retained interest is a financial asset within the scope of IAS 39, the Group measures the retained interest at fair value at that date and the fair value is regarded as its fair value on initial recognition in accordance with IAS 39. The difference between the carrying amount of the associate or joint venture at the date the equity method was discontinued, and the fair value of any retained interest and any proceeds from disposing of a part interest in the associate or joint venture is included in the determination of the gain or loss on disposal of the associate or joint venture. In addition, the Group accounts for all amounts previously recognised in other comprehensive income in relation to that associate or joint venture on the same basis as would be required if that associate or joint venture had directly disposed of the related assets or liabilities. Therefore, if again or loss previously recognised in other comprehensive income by that associate or joint venture would be reclassified to profit or loss on the disposal of the related assets or liabilities, the Group reclassifies the gain or loss from equity to profit or loss (as a reclassification adjustment) when the equity method is discontinued.

Ħ

Notes to the Consolidated Financial Statements (Continued

3. SIGNIFICANT ACCOUNTING POLICIES (Continued)

Interests in associates and joint ventures (Continued)

The Group continues to use the equity method when an investment in an associate becomes an investment in a joint venture or an investment in a joint venture becomes an investment in an associate. There is no remeasurement to fair value upon such changes in ownership interests.

When the Group reduces its ownership interest in an associate or a joint venture but the Group continues to use the equity method, the Group reclassifies to profit or loss the proportion of the gain or loss that had previously been recognized in other comprehensive income relating to that reduction in ownership interest if that gain or loss would be reclassified to profit or loss on the disposal of the related assets or liabilities.

When a group entity transacts with an associate or a joint venture of the Group (such as a sale or contribution of assets), profits and losses resulting from the transactions with the associate or joint venture are recognised in the Group's consolidated financial statements only to the extent of interests in the associate or joint venture that are not related to the Group.

Revenue recognition

Revenue is measured at the fair value of the consideration received or receivable and represents amounts receivable for goods sold, electricity supplied and services provided in the normal course of business, net of discounts and sales related taxes.

Revenue arising from the sale of electricity is recognized in the accounting period when electricity is generated and transmitted. Tariff subsidy represents subsidy received and receivable from the government authorities in respect of the Group's solar power generation business. Tariff subsidy is recognized at its fair value where there is a reasonable assurance that the additional tariff will be received and the Group will comply with all attached conditions, if any.

Revenue is recognized when the amount of revenue can be reliably measured; when it is probable that future economic benefits will flow to the Group and when specific criteria have been met for each of the Group's activities, as described below.

Revenue from the sale of goods is recognized when the goods are delivered and titles have passed.

83

3. SIGNIFICANT ACCOUNTING POLICIES (Continued)

Revenue recognition (Continued)

Service income is recognized when services are provided.

Deposits received from customers prior to meeting the above criteria on revenue recognition are included in the consolidated statement of financial position as liabilities.

Royalty income in respect of the use of the Group's trademark by the customer is recognized on an accrual basis in accordance with the terms of the agreement.

Interest income from a financial asset is recognized when it is probable that the economic benefits will flow to the Group and the amount of income can be measured reliably. Interest income is accrued on a time basis, by reference to the principal outstanding and at the effective interest rate applicable, which is the rate that exactly discounts the estimated future cash receipts through the expected life of the financial asset to that asset's net carrying amount on initial recognition.

Property, plant and equipment

Property, plant and equipment including buildings held for use in the production or supply of goods and services, or for administrative purposes (other than construction in progress and freehold land) are stated in the consolidated statement of financial position at cost less subsequent accumulated depreciation and subsequent accumulated impairment losses, if any.

Depreciation is recognized so as to write off the cost of items of property, plant and equipment (other than construction in progress and freehold land) less their residual values over their estimated useful lives, using the straight-line method. The estimated useful lives, residual values and depreciation method are reviewed at the end of each reporting period, with the effect of any changes in estimate accounted for on a prospective basis.

Properties in the course of construction for production, supply or administrative purposes are carried at cost, less any recognized impairment loss. Costs include professional fees and, for qualifying assets, borrowing costs capitalized in accordance with the Group's accounting policy. Such properties are classified to the appropriate categories of property, plant and equipment when completed and ready for intended use. Depreciation of these assets, on the same basis as other property assets, commences when the assets are ready for their intended use.

Assets held under finance leases are depreciated over their expected useful lives on the same basis as owned assets. However, when there is no reasonable certainty that ownership will be obtained by the end of the lease term, assets are depreciated over the shorter of the lease term and their useful lives.

An item of property, plant and equipment is derecognized upon disposal or when no future economic benefits are expected to arise from the continued use of the asset. Any gain or loss arising on the disposal or retirement of an item of property, plant and equipment is determined as the difference between the sales proceeds and the carrying amount of the assets and is recognized in profit or loss.

H

Notes to the Consolidated Financial Statements (Continued

3. SIGNIFICANT ACCOUNTING POLICIES (Continued)

Solar power plants

Completed solar power plants, being solar power plants held for the generation of electricity income, are stated at in the consolidated statements of financial position at cost, less subsequent accumulated depreciation and subsequent accumulated impairment losses, if any.

Solar power plants in the course of construction for generation of electricity income are carried at cost, less any recognized impairment loss. Costs include costs of solar modules, permits applied, professional fee and, for qualifying assets, borrowing costs and other costs capitalized in the course of construction. Solar power plants under construction are stated in the consolidated statement of financial position at cost less subsequent impairment losses, if any. Such solar power plants under construction are reclassified to completed solar power plants upon completion and are ready for intended use. Depreciation of these solar power plants commences when the solar power plants are successfully connected to grids and completed trial operation.

Depreciation is recognized so as to write off the cost of assets (other than solar power plants under construction) less their residual values over their estimated useful lives, using the straight-line method. The estimated useful lives, residual values and depreciation method are reviewed at the end of each reporting period, with the effect of any changes in estimate accounted for on a prospective basis.

Completed solar power plants are derecognized upon disposal or when no future economic benefit is expected to arise from the continued use of the asset. Any gain or loss arising on the disposal of completed solar power plants is determined as the difference between the sales proceeds and the carrying amount of the asset and is recognized in profit or loss.

Intangible assets

Intangible assets acquired separately

Intangible assets with finite useful lives that are acquired separately are carried at cost less accumulated amortization and accumulated impairment losses. Amortization is recognized on a straight-line basis over their estimated useful lives. The estimated useful lives and amortization methods are reviewed at the end of each reporting period, with the effect of any changes in estimate being accounted for on a prospective basis. Intangible assets with indefinite useful lives that are acquired separately are carried at cost less accumulated impairment losses.

Internally-generated intangible assets: research expenditure

Expenditure on research activities is recognized as an expense in the period in which it is incurred.

An internally-generated intangible asset arising from development activities (or from the development phase of an internal project) is recognised if, and only if, all of the following have been demonstrated:

3. SIGNIFICANT ACCOUNTING POLICIES (Continued)

Intangible assets (Continued)

Internally-generated intangible assets: research expenditure (Continued)

- the technical feasibility of completing the intangible asset so that it will be available for use or sale;
- the intention to complete the intangible asset and use or sell it;
- the ability to use or sell the intangible asset;
- how the intangible asset will generate probable future economic benefits;
- the availability of adequate technical, financial and other resources to complete the development and to use or sell the intangible asset; and
- the ability to measure reliably the expenditure attributable to the intangible asset during its development.

The amount initially recognised for internally-generated intangible asset is the sum of the expenditure incurred from the date when the intangible asset first meets the recognition criteria listed above. Where no internally-generated intangible asset can be recognised, development expenditure is recognised in profit or loss in the period in which it is incurred.

Subsequent to initial recognition, internally-generated intangible assets are reported at cost less accumulated amortisation and accumulated impairment losses, on the same basis as intangible assets that are acquired separately.

Derecognition of intangible assets

An intangible asset is derecognized on disposal, or when no future economic benefits are expected from use or disposal. Gains and losses arising from derecognition of an intangible asset, measured as the difference between the net disposal proceeds and the carrying amount of the asset, are recognized in profit or loss when the asset is derecognized.

Leasing

Leases are classified as finance leases wherever the terms of the lease transfer substantially all the risks and rewards of ownership to the lessee. All other leases are classified as operating leases.



3. SIGNIFICANT ACCOUNTING POLICIES (Continued)

Leasing (Continued)

The Group as lessee

Assets held under finance leases are recognized as assets of the Group at their fair value at the inception of the lease or, if lower, at the present value of the minimum lease payments. The corresponding liability to the lessor is included in the consolidated statement of financial position as a finance lease obligation.

Lease payments are apportioned between finance expenses and reduction of the lease obligation so as to achieve a constant rate of interest on the remaining balance of the liability. Finance expenses are recognized immediately in profit or loss, unless they are directly attributable to qualifying assets, in which case they are capitalized in accordance with the Group's policy on borrowing costs (see the accounting policy below).

Operating lease payments, including the cost of acquiring land held under operating leases, are recognized as an expense on a straight-line basis over the lease term.

Prepaid lease payments

Upfront prepayments made for the land use rights and leasehold land are initially recognized on the consolidated statement of financial position as "prepaid lease payments" and are amortized over the lease term on a straight-line basis.

Foreign currencies

In preparing the financial statements of each individual group entity, transactions in currencies other than its functional currency (foreign currency) are recorded in the respective functional currency (i.e. the currency of the primary economic environment in which the entity operates) at the rates of exchange prevailing on the dates of the transactions. At the end of the reporting period, monetary items denominated in foreign currencies are retranslated at the rates prevailing at that date. Non-monetary items that are measured in terms of historical cost in a foreign currency are not retranslated.

Exchange differences arising on the settlement of monetary items, and on the retranslation of monetary items, are recognized in profit or loss in the period in which they arise.

For the purposes of presenting the consolidated financial statements, the assets and liabilities of the Group's foreign operations are translated into the presentation currency of the Group (i.e. RMB) at the rates of exchange prevailing at the end of the reporting period, and their income and expenses are translated at the average exchange rates for the year, unless exchange rates fluctuated significantly during the period, in which case, the exchange rates prevailing at the dates of the transactions are used. Exchange differences arising, if any, are recognised in other comprehensive income and accumulated in equity under the heading of exchange reserve.

3. SIGNIFICANT ACCOUNTING POLICIES (Continued)

Foreign currencies (Continued)

Goodwill and fair value adjustments to identifiable assets acquired and liabilities assumed through acquisition of a foreign operation are treated as assets and liabilities of the foreign operation and translated at the rate of exchange prevailing at the end of each reporting period. Exchange differences arising are recognised in other comprehensive income.

Borrowing costs

Borrowing costs directly attributable to the acquisition, construction or production of qualifying assets, which are assets that necessarily take a substantial period of time to get ready for their intended use or sale, are added to the cost of those assets until such time as the assets are substantially ready for their intended use or sale. Investment income earned on the temporary investment of specific borrowings pending their expenditure on qualifying assets is deducted from the borrowing costs eligible for capitalization.

All other borrowing costs are recognized in profit or loss in the period in which they are incurred.

Government grants

Government grants are not recognized until there is reasonable assurance that the Group will comply with the conditions attaching to them and that the grants will be received.

Government grants are recognized in profit or loss on a systematic basis over the periods in which the Group recognizes as expenses the related costs for which the grants are intended to compensate. Specifically, government grants whose primary condition is that the Group should purchase, construct or otherwise acquire non-current assets are recognized as deferred income in the consolidated statement of financial position and transferred to profit or loss on a systematic and rational basis over the useful lives of the related assets. Government grants that are receivable as compensation for expenses or losses already incurred or for the purpose of giving immediate financial support to the Group with no future related costs are recognized in profit or loss in the period in which they become receivable.

Retirement benefit costs

Payments to Mandatory Provident Fund Scheme ("MPF Scheme") and state-managed retirement benefit schemes are recognized as an expense when employees have rendered service entitling them to the contributions.

Short-term employee benefits

Short-term employee benefits are recognized at the undiscounted amount of the benefits expected to be paid as and when employees rendered the services. All short-term employee benefits are recognized as an expense unless another IFRS requires or permits the inclusion of the benefit in the cost of an asset.

A liability is recognised for benefits accruing to employees (such as wages and salaries, and annual leave) after deducting any amount already paid.



3. SIGNIFICANT ACCOUNTING POLICIES (Continued)

Share-based payment arrangements

Share-based payment transactions of the acquiree in a business combination

At the acquisition date, when the outstanding equity-settled share-based payment transactions held by the employees of an acquiree are not exchanged by the Group for its share-based payment transactions, the acquiree share-based payment transactions are measured at their market-based measure at the acquisition date. If the share-based payment transactions have vested by the acquisition date, they are included as part of the non-controlling interest in the acquiree. However, if the share-based payment transactions on the acquisition date, the market-based measure of the unvested share-based payment transactions on the acquisition date is allocated to the non-controlling interest in the acquires in the acquiree based on the ratio of the portion of the vesting period completed to the greater of the total vesting period or the original vesting period of those share options. The balance is recognised as remuneration cost for post-combination service.

Taxation

Income tax expense represents the sum of the tax currently payable and deferred tax.

The tax currently payable is based on taxable profit for the year. Taxable profit differs from "(loss) profit before tax" as reported in the consolidated statement of profit or loss and other comprehensive income because it excludes items of income or expense that are taxable or deductible in other years and it further excludes items that are never taxable or deductible. The Group's liability for current tax is calculated using tax rates that have enacted or substantively enacted by the end of the reporting period.

Deferred tax is recognized on temporary differences between the carrying amounts of assets and liabilities in the consolidated financial statements and the corresponding tax bases used in the computation of taxable profit. Deferred tax liabilities are generally recognized for all taxable temporary differences. Deferred tax assets are generally recognized for all deductible temporary differences to the extent that it is probable that taxable profits will be available against which those deductible temporary differences can be utilized.

Deferred tax liabilities are recognized for taxable temporary difference associated with investments in subsidiaries and associates, and interest in a joint venture, except where the Group is able to control the reversal of the temporary difference and it is probable that the temporary difference will not reverse in the foreseeable future. Deferred tax assets arising from deductible temporary differences associated with such investments are only recognized to the extent that it is probable that there will be sufficient taxable profits against which to utilize the benefits of the temporary differences and they are expected to reverse in the foreseeable future.

The carrying amount of deferred tax assets is reviewed at the end of the reporting period and reduced to the extent that it is no longer probable that sufficient taxable profit will be available to allow all or part of the asset to be recovered.

3. SIGNIFICANT ACCOUNTING POLICIES (Continued)

Taxation (Continued)

Deferred tax assets and liabilities are measured at the tax rates that are expected to apply in the period in which the liability is settled or the asset is realized, based on tax rate (and tax laws) that have been enacted or substantively enacted by the end of the reporting period. The measurement of deferred tax liabilities and assets reflects the tax consequences that would follow from the manner in which the Group expects, at the end of the reporting period, to recover or settle the carrying amount of its assets and liabilities. Current and deferred tax is recognized in profit or loss.

Impairment losses on tangible and intangible assets other than goodwill (see the accounting policy in respect of goodwill above)

At the end of the reporting period, the Group reviews the carrying amounts of its assets to determine whether there is any indication that those assets have suffered an impairment loss. If any such indication exists, the recoverable amount of the asset is estimated in order to determine the extent of the impairment loss, if any. When it is not possible to estimate the recoverable amount of an individual asset, the Group estimates the recoverable amount of the cash-generating unit to which the asset belongs. Where a reasonable and consistent basis of allocation can be identified, corporate assets are also allocated to individual cash-generating units, or otherwise they are allocated to the smallest group of cash-generating units for which a reasonable and consistent allocation basis can be identified.

Intangible assets with indefinite useful lives are tested for impairment at least annually, and whenever there is an indication that they may be impaired.

Recoverable amount is the higher of fair value less costs of disposal and value in use. In assessing value in use, the estimated future cash flows are discounted to their present value using a pre-tax discount rate that reflects current market assessments of the time value of money and the risks specific to the asset for which the estimates of future cash flows have not been adjusted.

If the recoverable amount of an asset (or a cash-generating unit) is estimated to be less than its carrying amount, the carrying amount of the asset (or a cash-generating unit) is reduced to its recoverable amount. In allocating the impairment loss, the impairment loss is allocated first to reduce the carrying amount of any goodwill (if applicable) and then to the other assets on a pro-rata basis based on the carrying amount of each asset in the unit. The carrying amount of an asset is not reduced below the highest of its fair value less costs of disposal (if measurable), its value in use (if determinable) and zero. The amount of the impairment loss that would otherwise have been allocated to the asset is allocated pro rata to the other assets of the unit. An impairment loss is recognised immediately in profit or loss.

Where an impairment loss subsequently reverses, the carrying amount of the asset (or a cash-generating unit) is increased to the revised estimate of its recoverable amount, but so that the increased carrying amount does not exceed the carrying amount that would have been determined had no impairment loss been recognized for the asset (or a cash-generating unit) in prior years. A reversal of an impairment loss is recognized immediately in profit or loss.

A.

Notes to the Consolidated Financial Statements (Continued

3. SIGNIFICANT ACCOUNTING POLICIES (Continued)

Inventories

Inventories are stated at the lower of cost and net realizable value. Cost of inventories are calculated using the weighted average method. Net realizable value represents the estimated selling price for inventories less all estimated costs of completion and costs necessary to make the sale.

Provisions

Provisions are recognized when the Group has a present obligation (legal or constructive) as a result of a past event, it is probable that the Group will be required to settle the obligation, and a reliable estimate can be made of the amount of the obligation.

The amount recognized as a provision is the best estimate of the consideration required to settle the present obligation at the end of the reporting period, taking into account the risks and uncertainties surrounding the obligation. When a provision is measured using the cash flows estimated to settle the present obligation, its carrying amount is the present value of those cash flows (when the effect of the time value of money is material). When some or all of the economic benefits required to settle a provision are expected to be recovered from a third party, a receivable is recognized as an asset if it is virtually certain that reimbursement will be received and the amount of the receivable can be measured reliably.

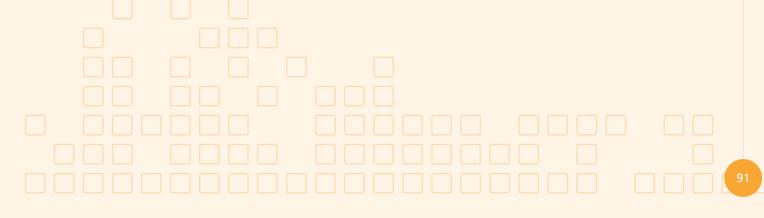
Warranties

Provisions for the expected cost of warranty obligations under the relevant sale of goods are recognized at the date of sale of the relevant products, at the directors' best estimate of the expenditure required to settle the Group's obligation.

Financial instruments

Financial assets and financial liabilities are recognized in the consolidated statement of financial position when a group entity becomes a party to the contractual provisions of the instrument.

Financial assets and financial liabilities are initially measured at fair value. Transaction costs that are directly attributable to the acquisition or issue of financial assets and financial liabilities are added to or deducted from the fair value of the financial assets or financial liabilities, as appropriate, on initial recognition. Transaction costs directly attributable to the acquisition of financial assets or financial liabilities at fair value through profit or loss ("FVTPL") are recognized immediately in profit or loss.



3. SIGNIFICANT ACCOUNTING POLICIES (Continued)

Financial instruments (Continued)

Financial assets

The Group's financial assets are classified into loans and receivables and available-for-sale financial assets. The classification depends on the nature and purpose of the financial assets and is determined at the time of initial recognition. All regular way purchases or sales of financial assets are recognized and derecognized on a trade date basis. Regular way purchases or sales are purchases or sales of financial assets that require delivery of assets within the time frame established by regulation or convention in the marketplace.

Effective interest method

The effective interest method is a method of calculating the amortized cost of a debt instrument and of allocating interest income over the relevant period. The effective interest rate is the rate that exactly discounts estimated future cash receipts (including all fees and points paid or received that form an integral part of the effective interest rate, transaction costs and other premiums or discounts) through the expected life of the debt instrument, or, where appropriate, a shorter period, to the net carrying amount on initial recognition.

Interest income is recognized on an effective interest basis for debt instruments.

Loans and receivables

Loans and receivables are non-derivative financial assets with fixed or determinable payments that are not quoted in an active market. Subsequent to initial recognition, loans and receivables (including trade and other receivables, amount due from associates/a joint venture, pledged bank deposits, restricted bank deposits and bank balances and cash) are carried at amortized cost using the effective interest method, less any identified impairment losses (see accounting policy on impairment loss on financial assets below).

Available-for-sale financial assets

Available-for-sale financial assets are non-derivatives that are either designated as available for sale or not classified as financial assets at fair value through profit or loss, loans and receivables or held-to-maturity investments. The Group designated certain equity investments as available-for-sale financial assets on initial recognition of those items. Equity and debt securities held by the Group that are classified as available-for-sale and are traded in an active market are measured at fair value at the end of each reporting period. Changes in the carrying amount of available-for-sale monetary financial assets relating to interest income calculated using the effective interest method are recognized in profit or loss. Dividends on available-for-sale equity investments are recognized in profit or loss when the Group's right to receive the dividend is established. Other changes in the carrying amount of available-for-sale financial assets are recognized in other comprehensive income and accumulated under the heading of investment revaluation reserve. When the investment is disposed of or is determined to be impaired, the cumulative gain or loss previously accumulated in the investments revaluation reserve is reclassified to profit or loss (see the accounting policy in respect of impairment loss on financial assets below).

H

Notes to the Consolidated Financial Statements (Continued

3. SIGNIFICANT ACCOUNTING POLICIES (Continued)

Financial instruments (Continued)

Financial assets (Continued)

Available-for-sale financial assets (Continued)

Available-for-sale equity investments that do not have a quoted market price in an active market and whose fair value cannot be reliably measured and derivatives that are linked to and must be settled by delivery of such unquoted equity investments are measured at cost less any identified impairment losses at the end of each reporting period (see the accounting policy in respect of impairment loss on financial assets below).

Impairment of financial assets

Financial assets are assessed for indicators of impairment at the end of the reporting period. Financial assets are considered to be impaired when there is objective evidence that, as a result of one or more events that occurred after the initial recognition of the financial asset, the estimated future cash flows of the financial assets have been affected.

Objective evidence of impairment could include:

- significant financial difficulty of the issuer or counterparty; or
- breach of contract, such as default or delinquency in interest or principal payments; or
- it becoming probable that the borrower will enter bankruptcy or financial re-organization.

For certain categories of financial assets, such as trade receivables, assets are assessed for impairment on a collective basis even if they were assessed not to be impaired individually. Objective evidence of impairment for a portfolio of receivables could include the Group's past experience of collecting payments, an increase in the number of delayed payments in the portfolio past the average credit period of the Group, as well as observable changes in national or local economic conditions that with default on receivables.

For financial assets carried at amortized cost, the amount of impairment loss recognized is the difference between the asset's carrying amount and the present value of the estimated future cash flows discounted at the financial asset's original effective interest rate.

For financial assets carried at cost, the amount of the impairment loss is measured as the difference between the asset's carrying amount and the present value of the estimated future cash flows discounted at the current market rate of return for a similar financial asset. Such impairment loss will not be reversed in subsequent periods.

The carrying amount of the financial asset is reduced by the impairment loss directly for all financial assets with the exception of trade and other receivables, where the carrying amount is reduced through the use of an allowance account. Changes in the carrying amount of the allowance account are recognized in profit or loss. When a receivable is considered uncollectible, it is written off against the allowance account. Subsequent recoveries of amounts previously written off are credited to profit or loss.

3. SIGNIFICANT ACCOUNTING POLICIES (Continued)

Financial instruments (Continued)

Financial assets (Continued)

Impairment of financial assets (Continued)

For financial assets measured at amortized cost, if, in a subsequent period, the amount of impairment loss decreases and the decrease can be related objectively to an event occurring after the impairment losses was recognized, the previously recognized impairment loss is reversed through profit or loss to the extent that the carrying amount of the asset at the date the impairment is reversed does not exceed what the amortized cost would have been had the impairment not been recognized.

When an available-for-sale financial asset is considered to be impaired, cumulative gains or losses previously recognized in other comprehensive income are reclassified to profit or loss in the period in which the impairment takes place.

Impairment losses on available-for-sale equity investments will not be reversed through profit or loss. Any increase in fair value subsequent to an impairment loss is recognized directly in other comprehensive income and accumulated in investment revaluation reserve.

Financial liabilities and equity instruments

Debt and equity instruments issued by a group entity are classified as either financial liabilities or as equity in accordance with the substance of the contractual arrangements entered into and the definitions of a financial liability and an equity instrument.

Equity instruments

An equity instrument is any contract that evidences a residual interest in the assets of the group after deducting all of its liabilities. Equity instruments issued by the Group are recognized at the proceeds received, net of direct issue costs.

Effective interest method

The effective interest method is a method of calculating the amortized cost of a financial liability and of allocating interest expense over the relevant period. The effective interest rate is the rate that exactly discounts estimated future cash payments (including all fees and points paid or received that from an integral part of the effective interest rate, transaction costs and other premiums or discounts) through the expected life of the financial liability, or, where appropriate, a shorter period, to the net carrying amount on initial recognition. Interest expense is recognized on an effective interest basis, other than those financial liabilities classified as FVTPL, of which the interest expense is included in net gains or losses.

94

H

Notes to the Consolidated Financial Statements (Continued

3. SIGNIFICANT ACCOUNTING POLICIES (Continued)

Financial instruments (Continued)

Financial liabilities and equity instruments (Continued) Financial liabilities at FVTPL

Financial liabilities are classified as at FVTPL when the financial liability is (i) held for trading, (ii) it is designated as at FVTPL or (iii) contingent consideration that may be paid by an acquirer as part of a business combination to which IFRS 3 applies.

A financial liability is classified as held for trading if:

- it has been incurred principally for the purpose of repurchasing in the near term; or
- on initial recognition it is a part of a portfolio of identified financial instruments that the Group manages together and has a recent actual pattern of short-term profit-taking; or
- it is a derivative that is not designated and effective as a hedging instrument.

A financial liability other than a financial liability held for trading may be designated as at FVTPL upon initial recognition if:

- such designation eliminates or significantly reduces a measurement or recognition inconsistency that would otherwise arise; or
- the financial liability forms part of a group of financial assets or financial liabilities or both, which is managed and its performance is evaluated on a fair value basis, in accordance with the Group's documented risk management or investment strategy, and information about the grouping is provided internally on that basis; or
- it forms part of a contract containing one or more embedded derivatives, and IAS 39 permits the entire combined contract (asset or liability) to be designated as at FVTPL.

Financial liabilities at FVTPL are measured at fair value, with any gains or losses arising on remeasurement recognised directly in profit or loss in the period in which they arise. The net gain or loss includes any interest paid on the financial liabilities and is included in fair value change on convertible bonds in profit or loss.

Other financial liabilities at amortised cost

Other financial liabilities including trade and other payables, amount due to a joint venture, borrowings, liability component of convertible bonds and bond payables are subsequently measured at amortized cost, using the effective interest method.

3. SIGNIFICANT ACCOUNTING POLICIES (Continued)

Financial instruments (Continued)

Convertible bonds

The component parts of the convertible loan notes are classified separately as financial liability and equity in accordance with the substance of the contractual arrangements and the definitions of a financial liability and an equity instrument. A conversion option that will be settled by the exchange of a fixed amount of cash or another financial asset for a fixed number of the Company's own equity instruments is an equity instrument.

At the date of issue, the fair value of the liability component (including any embedded non-equity derivatives features) is estimated by measuring the fair value of similar liability that does not have an associated equity component.

The conversion option classified as equity is determined by deducting the amount of the liability component from the fair value of the compound instrument as a whole. This is recognized and included in equity, net of income tax effects, and is not subsequently remeasured. In addition, the conversion option classified as equity will remain in equity until the conversion option is exercised, in which case, the balance recognized in equity will be transferred to share premium. Where the conversion option remains unexercised at the maturity date of the convertible note, the balance recognized in equity will be transferred to accumulated deficits. No gain or loss is recognized in profit or loss upon conversion or expiration of the conversion option.

Transaction costs that relate to the issue of the convertible bonds are allocated to the liability and equity components in proportion to the allocation of the gross proceeds. Transaction costs relating to the equity component are charged directly to equity. Transaction costs relating to the liability component are included in the carrying amount of the liability portion and amortized over the period of the convertible bonds using the effective interest method.

Derivative financial instruments

Derivatives are initially recognised at fair value at the date the derivative contracts are entered into and are subsequently re-measured to their value at the end of each reporting period. The resulting gain or loss is recognised in profit or loss immediately.



3. SIGNIFICANT ACCOUNTING POLICIES (Continued)

Financial instruments (Continued)

Financial guarantee contracts

A financial guarantee contract is a contract that requires the issuer to make specified payments to reimburse the holder for a loss it incurs because a specified debtor fails to make payments when due in accordance with the terms of a debt instrument.

Financial guarantee contracts issued by the Group are initially measured at their fair values and, if not

- designated as at FVTPL, are subsequently measured at the higher of: the amount of the obligation under the contract, as determined in accordance with IAS 37 Provisions, Contingent Liabilities and Contingent Assets; and
- the amount initially recognized less, where appropriate, cumulative amortization recognised over the guarantee period.

Derecognition

The Group derecognizes a financial asset only when the contractual rights to the cash flows from the asset expire, or when it transfers the financial asset and substantially all the risks and rewards of ownership of the asset to another entity. If the Group neither transfers nor retains substantially all the risks and rewards of ownership and continues to control the transferred asset, the Group continues to recognize the asset to the extent of its continuing involvement and recognizes an associated liability. If the Group retains substantially all the risks and rewards of ownership of a transferred financial asset, the Group continues to recognize the financial asset and also recognizes a collateralised borrowing for the proceeds received.

On derecognition of a financial asset, the difference between the asset's carrying amount and the sum of the consideration received and receivable and the cumulative gain or loss that had been recognized in other comprehensive income and accumulated in equity is recognized in profit or loss.

The Group derecognizes financial liabilities when, and only when, the Group's obligations are discharged, cancelled or expire. The difference between the carrying amount of the financial liability derecognized and the consideration paid or payable is recognized in profit or loss.

4. CRITICAL ACCOUNTING JUDGMENTS AND KEY SOURCES OF ESTIMATION UNCERTAINTY

In the application of the Group's accounting policies, which are described in note 3, the management is required to make judgements, estimates and assumptions about the carrying amounts of assets and liabilities that are not readily apparent from other sources. The estimates and underlying assumptions are based on historical experience and other factors that are considered to be relevant. Actual results may differ from these estimates.

The estimates and underlying assumptions are reviewed on an ongoing basis. Revisions to accounting estimates are recognised in the period in which the estimate is revised if the revision affects only that period, or in the period of the revision and future periods if the revision affects both current and future periods.

(i) Critical judgements in applying accounting policies

The following are the critical judgements, apart from those involving estimations (see below), that the directors have made in the process of applying the Group's accounting policies and that have the most significant effect on the amounts recognized in the consolidated financial statements.

(a) Revenue recognition on tariff subsidy on sales of electricity

Tariff subsidy represents subsidy received and receivable from the government authorities in respect of the Group's solar power generation business. Tariff subsidy is recognized at its fair value where there is a reasonable assurance that the additional tariff will be received and the Group will comply with all attached conditions, if any.

In August 2013, the National Development and Reform Commission of the PRC ("NDRC") released the New Tariff Notice (the "New Tariff Notice") to launch a new subsidizing policy for distributed solar power plants and adjust benchmark on-grid price for electricity generated by centralized solar power plants (which is known as the ground solar plants). In particular, according to the New Tariff Notice, (i) for the centralized solar plants, which will obtain on-grid approval and commence in generating electricity on or after 1 January 2014, the benchmark on-grid price will be set at RMB0.9/KWh, RMB0.95/KWh and RMB1.0/KWh for the projects in energy zones I, II and III respectively which are categorized based on local solar energy resources and generating plant construction costs; and (ii) the new standards will apply to the power stations registered after 1 September 2013 and those registered before 1 September 2013 but which did not commence in generating electricity until after 1 January 2014.

According to the New Tariff Notice, for centralized solar power plants, which obtained on-grid approval and commence in generating electricity prior to 31 December 2013, the prevailing on-grid tariff of RMB1.0/KWh still applied.

In December 2015, NDRC released another updated tariff notice (the "2015 Tariff Notice") to renew the subsidizing policy for distributed solar power plants and adjust benchmark on-grid price for electricity generated by centralized solar power plants registered after 1 January 2016 and those registered before 1 January 2016 but which did not commence in generating electricity until 30 June 2016 (the "New Solar Power Plants"). According to 2015 Tariff Notice, the benchmark on-grid price will be set at RMB0.8/KWh, RMB0.88/KWh and RMB0.98/KWh for the New Solar Power Plants in energy zones I, II and III respectively.

4. CRITICAL ACCOUNTING JUDGMENTS AND KEY SOURCES OF ESTIMATION UNCERTAINTY (Continued)

(i) Critical judgements in applying accounting policies (Continued)

(a) Revenue recognition on tariff subsidy on sales of electricity (Continued)

Pursuant to the New Tariff Notice, a set of standardized procedures for the settlement of the tariff subsidy has come into force since 2013 and approvals for the registration in the Reusable Energy Tariff Subsidy Catalogue (可再生能源電價附加資金補助目錄) (the "Catalogue") on a project-by-project basis are required before the allocation of funds to the state grid companies, which then would make settlement to the Group. Registrations to the Catalogue is an ongoing process and the Catalogue is opened for registrations on a batch by batch basis. Revenue on tariff adjustments on electricity sales of RMB713,391,000 from the state grid companies in the PRC was recognised for the year ended 31 December 2016 in which tariff adjustments amounting to RMB156,999,000 relating to certain of the on-grid solar power plants of the Group are still pending registration to the Catalogue.

In making their judgment, the directors, taking into account the legal opinion as advised by the Group's legal advisor and the fact that all previous registrations of the group entities operating the solar power plants to the Catalogue were successfully completed with reference to the requirements and conditions for the registration in the Catalogue, considered that all of the Group's solar power plants currently in operation had met the requirement and conditions as stipulated in the New Tariff Notice for the entitlement of the tariff subsidy when the electricity was delivered on grid.

In the opinion of the directors of the Company, the recognition of accrued revenue on tariff subsidy is proper based on their judgement and by reference to those previous successful registrations of the Group's operating solar power plants to the Catalogue, as well as taking into account the opinion from the Group's legal advisor, that all of the Group's operating power plants had been qualified for, and had met, all the requirements and conditions as required according to the requirements and conditions for the registration in the Catalogue. The directors of the Company are confident that all of the Group's operating power plants were able to be registered in the Catalogue in due course and the accrued revenue on tariff subsidy are fully recoverable but only subject to timing of allocation of funds from the government, after considering that there are no bad debt experiences with the state grid companies in the past and the tariff subsidy is fully funded by the PRC government.

4. CRITICAL ACCOUNTING JUDGMENTS AND KEY SOURCES OF ESTIMATION UNCERTAINTY (Continued)

(i) Critical judgements in applying accounting policies (Continued)

(b) Incomplete transaction on the 2015 Proposed Disposal of Jiangsu Changshun and Nine Disposal Entities (as defined in note 32(iii))

As set out in note 32(iii), on 18 December 2015, the Group transferred the entire equity interest of Jiangsu Changshun (as defined in note 32(iii)) and the Nine Disposal Entities to Chongqing Future (as defined in note 32(iii)). However, pursuant to the sale and purchase agreement, the Group was required to obtain necessary permits related to the development of the solar power plants, consents and approvals from the relevant government authorities in respect of the solar power plant development projects held by the Nine Disposal Entities. In addition, if a fellow subsidiary of Chongqing Future fails to obtain the consent of the relevant government authorities in respect of the 2015 Proposed Disposal and/or raise relevant funds for Chongqing Future to pay outstanding consideration to the Group by 30 September 2016, Chongqing Future would have the option to choose not to pay the second instalment of the cash consideration in the amount of RMB499,600,000, the sale and purchase agreement could be cancelled by either the Group or Chongqing Future and the legal ownership in respect of the equity interests of Jiangsu Changshun and the Nine Disposal Entities will be returned to the Group and the Group's received first installment of RMB650,000,000 would be refunded to Chongqing Future plus interest carried at People's Bank of China ("PBOC") rate in accordance with the sale and purchase agreement.

In the opinion of the Directors, the Directors considered that the eventual completion of the 2015 Proposed Disposal was subject to the fulfilment of certain conditions precedent prior to the payment due date of the second instalment of the cash consideration on 30 September 2016, the 2015 Proposed Disposal was considered as incomplete as at 31 December 2015. In addition, the Directors considered that the Group was able to exercise control over Jiangsu Changshun and the Nine Disposal Entities as at 31 December 2015 due to the Management Contract (as defined and detailed in note 32(iii) entered into between the Group and Chongqing Future, hence, the carrying amounts of net assets of Jiangsu Changqing and the Nine Disposal Entities were consolidated to the Group. However, since the Group has already transferred the legal ownership in respect of the entire equity interests of Jiangsu Changshun and the Nine Disposal Entities to Chongqing Future on 18 December 2015, in the opinion of the Directors, the Group's entire interests in them should be accounted for as non-controlling interests since then and will be subject to re-assessment upon progress of the development of the abovementioned proposed transactions.

As at 31 December 2015, the Group received cash consideration of RMB650,000,000 from Chongqing Future, which was accounted for as consideration received in advance and included in other payables, accordingly.



4. CRITICAL ACCOUNTING JUDGMENTS AND KEY SOURCES OF ESTIMATION UNCERTAINTY (Continued)

(i) Critical judgements in applying accounting policies (Continued)

(b) Incomplete transaction on the 2015 Proposed Disposal of Jiangsu Changshun and Nine Disposal Entities (as defined in note 32(iii)) (Continued)

On 21 June 2016, an agreement to terminate the 2015 Proposed Disposal (the "Termination Agreement") was entered into with immediate effect, as certain conditions precedent were expected not to be fulfilled on or before 30 June 2016. Pursuant to the Termination Agreement, the Group shall return the consideration received in advance of RMB650,000,000 together with the interest calculated at 9% per annum from 21 December 2015 within one year after execution of the Termination Agreement. The legal ownership in respect of the 100% entire equity interest of Jiangsu Changshun and the Nine Disposal Entities will be transferred back to the Group after the return of the entire amount of RMB650,000,000 together with the relevant interest by the Group to Chongqing Future, and the repayment of the borrowings of RMB500,000,000 together with the relevant interest due on 30 June 2017 by the Group to Chongqing Trust (as defined in note 32(iii)).

RMB419,763,000 including the related accumulated interest of RMB42,689,000 was returned during the year ended 31 December 2016, and the remaining RMB272,926,000 together with the unsettled accumulated interest of RMB1,774,000 accrued as at 31 December 2016 and the future interest up to the date of the said payment are expected to be returned within one year after the execution of the Termination Agreement. As at 31 December 2016, the legal ownership in respect of the entire equity interest of Jiangsu Changshun and the Nine Disposal Entities has not yet been transferred back to the Group, and the Group's entire interests in Jiangsu Changshun and the Nine Disposal Entities were continued to be accounted for as non-controlling interests and the related profit for the period had also been transferred from the Group's accumulated losses to non-controlling interests as at 31 December 2016.

(ii) Key sources of estimation uncertainty

The following are the key assumptions concerning the future, and other key sources of estimation uncertainty at the end of the reporting year, that have a significant risk of causing a material adjustment to the carrying amounts of assets and liabilities within the next twelve months after the end of the reporting year.

(a) Provision

Wuxi Suntech Power Co., Ltd ("Wuxi Suntech") and its subsidiaries (collectively referred to as the "Wuxi Suntech Group") provides warranty in terms of replacement and repairing service for defects in materials and workmanship for a period ranging from 5 to 25 years for the items sold to customers. The management of the Group has based on its best estimate of both future costs and the probability of incurring warranty claims, made the provision for warranty. When the future costs and the probability of incurring warranty claims are higher or lower than expected and where events or changes in circumstances indicate that the amount of warranty provision may not be adequate or may be excessive, such difference will impact the carrying values and warranty provision expenses in the years in which such estimate has been changed.

As at 31 December 2016, the carrying amount of warranty provision was RMB643,944,000 (2015: RMB628,684,000).

4. CRITICAL ACCOUNTING JUDGMENTS AND KEY SOURCES OF ESTIMATION UNCERTAINTY (Continued)

(ii) Key sources of estimation uncertainty (Continued)

(b) Recognition of deferred tax assets

The Group recognized deferred tax assets for all deductible temporary differences and unused tax losses to the extent that it is probable that taxable profit would be available against which the deductible temporary difference and tax losses can be utilized.

In cases where the actual future taxable profits generated are less or more than expected, or change in facts and circumstances which result in revision of future taxable profits estimation, a material reversal or further recognition of deferred tax assets may arise, which would be adjusted to the amount of goodwill during the measurement year or charged to profit or loss after the measurement year in which such a reversal or further recognition takes place.

As at 31 December 2016, the Group has recognized deferred tax asset arising from other deductible temporary differences and unused tax losses in the amount of RMB261,010,000 (2015: RMB250,691,000) as set out in note 25.

(c) Useful lives and residual values of property, plant and equipment and solar power plants

The directors of the Company determine the residual values, useful lives and related depreciation charges for the Group's property, plant and equipment and solar power plants. These estimates are based on the historical experience of the actual residual values and useful lives of plant and equipment and solar power plants of similar nature and functions. In addition, the directors of the Company assess impairment whenever events or changes in circumstances and technical innovation of solar products indicate that the carrying amount of an asset may not be recoverable (see below for details). As at 31 December 2016, the total carrying amount of the Group's property, plant and equipment and solar power plants is RMB15,864,322,000 (2015: RMB16,965,895,000).

(d) Impairment of property, plant and equipment, solar power plants and intangible assets

In assessing the impairment of property, plant and equipment, solar power plants and intangible assets, the Group is required to estimate the recoverable amount of the cash-generating units or the relevant assets. The recoverable amount, which is determined by the higher of the value-in-use calculation and fair value less cost of disposal, requires the Group to estimate the future cash flows expected to arise from the cash-generating units or the relevant assets and a suitable discount rate in order to calculate the present value. Where the actual future cash flows are less than expected, or change in facts and circumstances which result in downward revision of future cash flows, a material impairment loss/ further impairment loss may arise. As at 31 December 2016, the carrying amount of the property, plant and equipment is RMB3,028,112,000 (net of impairment of RMB248,895,000) (2015: RMB3,592,394,000 [without impairment recognized]], the carrying amount of solar power plants is RMB12,836,210,000 (net of impairment of RMB248,897,000) [2015: RMB13,373,501,000 (net of impairment of RMB16,839,000)] and the carrying amount of intangible assets is RMB46,357,000 (net of impairment of RMB196,487,000) [2015: RMB251,604,000 [without impairment recognized]].

4. CRITICAL ACCOUNTING JUDGMENTS AND KEY SOURCES OF ESTIMATION UNCERTAINTY (Continued)

(ii) Key sources of estimation uncertainty (Continued)

(e) Impairment of trade and other receivables

When there is an objective evidence of impairment loss, the Group takes into consideration the estimation of future cash flows. The amount of the impairment is measured as the difference between the asset's carrying amount and the present value of estimated future cash flows (excluding future credit losses that have not been incurred) discounted at the financial asset's original effective interest rate (i.e. the effective interest rate computed at initial recognition, where applicable). Where the actual future cash flows are less than expected, or being revised downward due to changes in facts and circumstances, a material impairment loss/further impairment loss and/or reversal of impaired receivables may arise. As at 31 December 2016, the carrying amount of trade and other receivables is RMB3,698,219,000 (net of allowance for doubtful debts of RMB540,173,000) (2015: RMB2,872,994,000 (net of allowance for doubtful debts of RMB145,873,000)).

(f) Write-down of inventories

Inventories are valued at the lower of cost and net realizable value. Also, the Group regularly inspects and reviews its inventories to identify slow-moving and obsolete inventories. When the Group identifies items of inventories which have a market price that is lower than its carrying amount or are slow-moving or obsolete, the Group would write down inventories in that period. As at 31 December 2016, the carrying amount of the Group's inventories is approximately RMB646,213,000 (net of allowance for inventories of RMB73,463,000) (2015: RMB784,749,000 (net of allowance for inventories of RMB97,613,000)].

(g) Impairment of prepayments to suppliers and deposits paid for engineering, procurement and construction ("EPC") of solar power plants

The Group makes prepayments and deposits to suppliers and EPC contractors in accordance with the purchase contracts and EPC contracts entered into with the suppliers and EPC contractors, respectively. These prepayments and deposits are to be offset against future purchases from suppliers and future progress billings received from EPC contractors, respectively.

The Group does not require collateral or other security against its prepayments to suppliers and deposits paid to EPC contractors. The Group performs ongoing evaluation of impairment of prepayments to suppliers and deposits to EPC contractors due to a change of market conditions and the financial conditions of its suppliers and EPC contractors. The evaluation also takes into account the quality, timeframe of the products and status and progress of the EPC of solar power plants to be delivered to the Group. When the prepayments and deposits would not be recovered as expected and the credit quality of the suppliers or the EPC contractors changed, the Group would impair the prepayments to suppliers and deposits paid to EPC contractors.

As at 31 December 2016, the carrying amounts of prepayments to suppliers were RMB554,794,000 (net of allowance for doubtful debts of RMB12,896,000) (2015: RMB497,648,000 (net of allowance of doubtful debts of RMB6,106,000)) and the carrying amount of deposits paid for EPC of solar power plants included in other non-current assets were RMB1,002,499,000 without allowance for doubtful debts) (2015: RMB836,382,000 (without allowance for doubtful debts).

4. CRITICAL ACCOUNTING JUDGMENTS AND KEY SOURCES OF ESTIMATION UNCERTAINTY (Continued)

(ii) Key sources of estimation uncertainty (Continued)

(h) Fair value measurements and valuation processes

Some of the Group's assets and liabilities are measured at fair value for financial reporting purposes. The Chief Financial Officer ("CFO") of the Company determines the appropriate valuation techniques and inputs for fair value measurements.

In estimating the fair value of an asset or a liability, the Group uses market-observable data to the extent it is available. Where level 1 inputs are not available, the Group engages third party qualified valuers to perform the valuation.

The CFO works closely with the qualified external valuers to establish the appropriate valuation techniques and inputs to the model. The CFO reports the findings to the board of directors at the end of each reporting year to explain the cause of fluctuations in the fair value of the assets and liabilities.

5. **REVENUE**

104

An analysis of the Group's revenue for the year from continuing operations is as follows:

	Year ended 31 December		
	2016	2015	
	RMB'000	RMB'000	
Sales of goods (comprising Solar Products (as defined in note 6)			
and LED Products (as defined in note 6)	7,091,849	6,033,129	
Revenue from plant operation and services	110,026	105,009	
Revenue from solar power generation			
(comprising sales of electricity and tariff subsidy)	1,074,624	894,236	
	8,276,499	7,032,374	

6. SEGMENT INFORMATION

During the year ended 31 December 2015, the Group commenced the business in the research, production and sale of GaN-on-Silicon substrate light-emitting diode ("LED") epitaxial wafers and chips (collectively known as "LED Products") in the PRC along with the acquisition of Lattice Power Group (as defined in note 46), and those reportable and operating segments were presented for the both years as follows:

- Manufacturing and sales of solar cells, solar modules, photovoltaic systems ("PV systems") and related products (collectively known as "Solar Products");
- (2) Solar power generation;
- (3) Solar plant operation and services, representing the operation of an internet monitoring portal which enables the generation of yield reports, solar energy forecasts, system ratings, satellite-controlled historic and current solar irradiation data, solutions for network management as well as services covering all aspects of plant operation, plant monitoring and plant optimization, and in the long-term, the repowering, dismantling and recycling of plants ("Plant operation and services"); and
- (4) Manufacturing and sales of LED Products.

6. SEGMENT INFORMATION (Continued)

Segment revenue and results

The following is an analysis of the Group's revenue and results by reportable and operating segment:

	Manufacturing and sales of Solar Products		Solar power generation		Plant operation and services		Manufacturing and sales of LED Products		Sub-total		Elimination		Total	
	2016	2015	2016	2015	2016	2015	2016	2015	2016	2015	2016	2015	2016	2015
	RMB'000	RMB'000	RMB'000	RMB'000	RMB'000	RMB'000	RMB'000	RMB'000	RMB'000	RMB'000	RMB'000	RMB'000	RMB'000	RMB'000
Revenue														
External sales Tariff subsidy	6,811,875	5,887,099 —	361,233 713,391	315,850 578,386	110,026	105,009 —	279,974	146,030 _	7,563,108 713,391	6,453,988 578,386	=	-	7,563,108 713,391	6,453,988 578,386
	6,811,875	5,887,099	1,074,624	894,236	110,026	105,009	279,974	146,030	8,276,499	7,032,374	-	-	8,276,499	7,032,374
Inter-segment sales	873,294	930,621	-	771	-	430	-	-	873,294	931,822	(873,294)	(931,822)	-	-
	7,685,169	6,817,720	1,074,624	895,007	110,026	105,439	279,974	146,030	9,149,793	7,964,196	(873,294)	(931,822)	8,276,499	7,032,374
Segment profit (loss)	482,128	602,488	(250,879)	331,452	(157,587)	14,121	(1,106,111)	45,765	(1,032,449)	993,826	-	_	(1,032,449)	993,826
Unallocated income														
 Interest income change in fair value of derivative financial liabilities 													43,180 350,330	24,182 21,529
– gain on deemed disposal of an associate														10,733
Unallocated expenses														
 Central administration costs 													(128,129)	(119,466)
– Finance costs													(1,031,825)	(699,605)
Financial guarantee expenses Share of loss of associates													(228,250) (6,473)	 (69,830)
Impairment loss on interests in associates													(18,944)	_
Share of loss of joint ventures Impairment loss on interest in a													(82,575)	(12,922
joint venture Other expenses													(259,888) (9,085)	 [62,682]
													(7,000)	(02,002)
(Loss) profit before tax													(2,404,108)	85,765

106

-


Notes to the Consolidated Financial Statements (Continued)

6. SEGMENT INFORMATION (Continued)

Segment revenue and results (Continued)

Amounts included in the measure of segment profit (loss):

	Manufacturing and sales of Solar Products		and sales of So		Solar p genera		Plant opera servic		Manufac and sales Produ	of LED	Sub-	total	Elimina	tion	Tot	al
	2016	2015	2016	2015	2016	2015	2016	2015	2016	2015	2016	2015	2016	2015		
Impairment loss on solar power plants		-	(221,540)	(16,839)	_	-		-	(221,540)	(16,839)		-	(221,540)	[16,839]		
(Recognition) reversal of doubtful debts for trade and other receivables, net	(51,369)	417.953	(199,000)	(19,249)	-	_	(143,840)	(1,886)	(394,209)	396,818		_	(394,209)	396,818		
Impairment loss on property, plant and equipment	(4,004)	-	-	-	-	-	(244,891)	-	(248,895)	-	1	-	(248,895)	-		
Impairment loss on goodwill Impairment loss on intangible	1	-	1	-	(107,856)	-	(412,171)	-	(520,027)	-	1	-	(520,027)	-		
assets Impairment loss on prepayment	1	-	1	-	(35,623)	-	(160,864)	-	(196,487)	-	1	-	(196,487)	-		
to suppliers		-	-	-		-	(6,790)	-	(6,790)	-	-	-	(6,790)	-		
Write-down of inventory	(7,165)	(14,869)	-	-	-	-		[2,798]	(7,165)	[17,667]	1	-	(7,165)	(17,667)		



6. SEGMENT INFORMATION (Continued)

Segment revenue and results (Continued)

Other Information:

The accounting policies of the operating segments are the same as the Group's accounting policies. Segment (loss) profit represents the loss incurred or profit earned by each segment without allocation of bank interest income, gain on change in fair value of derivative instrument arising from the acquisition of Suniva, central administration cost, finance costs, other expenses, share of losses of associates and joint ventures, impairment loss on interest in associates and a join venture, financial guarantee expenses and gain on deemed disposal of an associate. This is the measure reported to the chief operating decision maker for the purpose of resource allocation and performance assessment.

Segment assets and liabilities

The following is an analysis of the Group's assets and liabilities by reportable and operating segment:

	2016 RMB'000	
		Segment assets
6,121,496	7,296,613	Manufacturing and sales of Solar Products
17,372,086	16,841,321	Solar power generation
270,842	49,312	Plant operation and services
1,218,070	487,835	Manufacturing and sales of LED Products
24,982,494	24,675,081	Total segment assets
3,876,917	3,338,326	 Other unallocated assets
28,859,411	28,013,407	Consolidated assets
4,476,896	6,861,411	Segment liabilities Manufacturing and sales of Solar Products
12,319,878	11,019,166	Solar power generation
210,572	47,294	Plant operation and services
389,262	309,953	 Manufacturing and sales of LED Products
17,396,608	18,237,824	Total segment liabilities
3,290,765	3,684,301	 Other unallocated liabilities
20,687,373	21,922,125	Consolidated liabilities

H

Notes to the Consolidated Financial Statements (Continued

6. SEGMENT INFORMATION (Continued)

Segment assets and liabilities (Continued)

For the purposes of monitoring segment performances and allocating resources between segments:

- All assets are allocated to operating segments other than bank balances and cash, restricted bank deposits, available-for-sale investments, interests in associates, interests in joint ventures and amounts due from associates and a joint venture; and
- All liabilities are allocated to operating segments other than obligations under finance leases, liability component of the Group's convertible bonds, financial guarantee provision, derivative financial liabilities, amounts due to a joint venture and bonds payable liable for centralized financing of the Group.

Entity-wide disclosures

Revenue analyzed by major products

The following table sets forth a breakdown of the Group's revenue for the years ended 31 December 2016 and 2015:

	Year ended 31 December	
	2016	2015
	RMB'000	RMB'000
Sales of solar wafers	62,488	89,987
Sales of solar cells	2,490,233	1,630,663
Sales of solar modules	4,131,357	4,042,110
Sales of PV systems	100,073	77,849
Other solar products	27,724	46,490
	6,811,875	5,887,099
Sales of electricity	361,233	315,850
Tariff subsidy (note)	713,391	578,386
	1,074,624	894,236
Plant operation and services	110,026	105,009
Sales of LED Products	279,974	146,030
Total	8,276,499	7,032,374

Note: The amount represents the tariff subsidy which were approximately 54% to 84% (2015: 54% to 75%) of the total electricity sales in the PRC. The amount is subject to the allocation of funds by the relevant government authorities and was determined in accordance with the on-grid unit tariff rate approval document and the electricity supply contracts.

6. SEGMENT INFORMATION (Continued)

Geographical information

Revenue from external customers, based on locations of customers, and information about the Group's non-current assets attributable to the Group by geographic areas are as follows:

	Year ended 31 December				
	Revenue from				
	customers		Non-curren	t assets	
	2016	2015	2016	2015	
	RMB'000	RMB'000	RMB'000	RMB'000	
Mainland China	5,611,442	3,677,833	16,902,209	18,025,546	
Japan	890,982	826,112	271,118	239,143	
Germany	441,499	440,673	70,193	81,260	
India	309,801	690,410	_	_	
United Kingdom	175,688	426,763	269,583	267,522	
Korea	147,185	176,651	—	_	
United Arab Emirates	131,563	14,229	_	_	
Switzerland	74,313	35,406	13,072	13,993	
Australia	68,844	59,081	—	_	
Netherlands	35,928	57,961	—	_	
Canada	37,059	57,300	_	_	
Mexico	36,731	_	—	_	
Arab Republic of Egypt	34,849	7,110	—	_	
Hong Kong	28,237	9,921	629,881	3,361	
Singapore	22,315	16,736	—	_	
Thailand	22,061	247,654	—	_	
Czech Republic	18,706	18,380	122,354	107,700	
Israel	18,175	51,281	—	_	
Jordan	14,611	17,041	—	_	
United States ("US")	8,406	25,653	—	_	
France	4,943	19,317	—	_	
Romania	3,777	48,149	—	_	
Taiwan	3,722	3,450	—	_	
Austria	310	181	1,015	986	
Other countries (note)	135,352	105,082	—	_	

Total

Note: The customers located in other countries are mainly from certain Asian, North America and European countries in both years.

All the Group's non-current assets presented above, excluded those related to goodwill, interests in associates and joint ventures, available-for-sale investments and deferred tax assets.

8,276,499

7,032,374

18,279,425

18,739,511

H

Notes to the Consolidated Financial Statements (Continued

6. SEGMENT INFORMATION (Continued)

Information about major customers

During the years ended 31 December 2016 and 2015, there were no single customers from which the Group derived revenue accounting for 10% or more of the Group's total revenue.


7. OTHER INCOME

	Year ended 31 December		
	2016	2015	
	RMB'000	RMB'000	
Bank interest income	43,180	24,182	
Government grants (note i)	99,278	105,561	
Gain on sales of raw and other materials	5,811	16,169	
Technical advisory income (note ii)	3,097	44,240	
Others (note iii)	543	55,314	
	151,909	245,466	

Notes:

- (i) The government grants represent the amount received from the local government by the PRC operating entities of the Group. Government grants of approximately (a) RMB86,384,000 (2015: RMB97,523,000) represents unconditional incentive received in relation to activities carried out by the Group and (b) RMB12,894,000 (2015: RMB8,038,000) represents subsidy on acquisition of land use rights and machineries amortized to profit or loss.
- (ii) Technical advisory income represents the consultancy and advisory service on the design and implementation of the development of solar power plants provided to independent third parties.
- (iii) Included in the amounts for the year ended 31 December 2015 was royalty income amounting to RMB51,877,000, representing the income earned from the customers for the use of the Group's trademark, of which was acquired from the acquisition of Wuxi Suntech Group in 2014.

During the year ended 31 December 2016, due to commercial decision and an agreement entered into among the Group and the customers, the Group agreed not to charge royalty fee to its customers with effect from 1 January 2016.



8. OTHER GAINS AND LOSSES AND OTHER EXPENSES

	Year ended 31 [December
	2016	2015
	RMB'000	RMB'000
Other gains and losses		
Change in fair value of derivative financial liabilities (note 39)	350,330	21,529
Gain on disposal of subsidiaries (note 49)	41,023	3,758
Gain on disposal of available-for-sale investments	23,445	_
Impairment loss on interest in a joint venture (note 22)	(259,888)	_
Impairment loss on solar power plants (note 16)	(221,540)	(16,839
(Recognition) reversal of doubtful debts for trade and other receivables, net (note i)	(394,209)	396,818
Net foreign exchange loss	(34,945)	(45,282
Impairment loss on property, plant and equipment	(248,895)	
(Loss) gain on disposal of property, plant and equipment	(14,601)	15,041
Impairment loss on goodwill (note 18)	(520,027)	,
Impairment loss on intangible assets (note 19)	(196,487)	_
Impairment loss on interests in associates (note 21)	(18,944)	_
Impairment loss on prepayment to suppliers (note 29)	(6,790)	_
Gain on deemed disposal of an associate (note 21(a))	_	10,733
Bargain purchase gain arising from acquisition of a subsidiary (note 47)	<u> </u>	4,686
Gain on disposal of intangible assets	_	4,335
Gain on release of financial guarantee contracts (note ii)	_	39,571
Provision of financial guarantee expense (note 36(b))	(228,250)	,
Others	21,293	37,384
	(1,708,485)	471,734
Other expenses		
Provision on legal claims (note 36(c))	(9,085)	(43,083
Legal and professional fee for acquisition of businesses	_	(19,599
	(9,085)	(62,682
	(1,717,570)	409,052
		,00

8. OTHER GAINS AND LOSSES AND OTHER EXPENSES (Continued)


Notes:

- (i) Included in the amounts was a gain on reversal of bad debts previously written off amounting to RMB13,670,000 for Wuxi Suntech Group and Lattice Power Group (2015: RMB430,000,000 for Wuxi Suntech Group). On the date of acquisition of Wuxi Suntech Group and Lattice Power Group, the receivables due from certain independent third parties amounting to RMB704,368,000 and RMB54,894,000 respectively were regarded as unrecoverable and fully written off at initial recognition. Nevertheless, the management and lawyers of the Group have made relentless efforts to collect the above impaired bad debts subsequent to the acquisition. During the year ended 31 December 2016, RMB13,670,000 for Wuxi Suntech Group and Lattice Power Group (2015: RMB430,000,000 for Wuxi Suntech Group) in respect of these impaired bad debts prior to the Group's acquisition were collected in the form of cash, resulting in the reversal of doubtful debts.
- (ii) The amount represented the gain arising from the release of financial guaranteed provided by the Group in respect of banking facilities granted to independent third parties upon maturity during last year.

9. FINANCE COSTS

	Year ended 31	December
	2016	2015
	RMB'000	RMB'000
Interest on borrowings	774,064	589,457
Finance charges on discounting of bills receivable	6,586	6,790
Interest on finance leases	17,659	19,138
Effective interest on convertible bonds	407,445	442,567
Effective interest on bond payable	58,446	6,297
Interest on consideration received in advance in respect		
of the 2015 Proposed Disposal (note 32(iii))	44,463	
Total borrowing costs	1,308,663	1,064,249
Less: amounts capitalized	(276,838)	(364,644
	1,031,825	699,605

Borrowing costs capitalized during the year ended 31 December 2016 included those finance costs arising from specific bank borrowings and those from general borrowing pool of which calculated by applying a capitalization rate of 15.06% (2015: 16.01%) per annum to expenditure on qualifying assets.



10. (LOSS) PROFIT BEFORE TAX

	Year ended 31	December
	2016	2015
	RMB'000	RMB'000
(Loss) profit before tax has been arrived at after charging:		
Directors' remuneration (note 11)	9,886	12,339
Other staff costs	645,493	503,355
Other staff's retirement benefits scheme contributions	54,124	37,072
Share-based payment expenses in relation to the share		
option scheme of Lattice Power Group	58,379	24,503
Less: amount capitalised		(3,690
Total staff costs	767,882	573,579
Auditor's remuneration	18,498	14,611
Warranty provided (included in cost of sales)	44,960	40,878
Cost of inventories recognized as expense (note)	6,153,575	5,180,220
Depreciation of property, plant and equipment	482,007	459,360
Depreciation of completed solar power plants	575,908	481,467
Amortization of intangible assets	19,521	12,364
Release of prepaid lease payments	20,847	8,597
Operating lease rentals in respect of rented premises	27,014	13,265

Note: Included in cost of inventories recognized as expense were write-down of inventories to net realizable values of approximately RMB7,165,000 (2015: RMB17,667,000).

H

Notes to the Consolidated Financial Statements (Continued)

11. DIRECTORS', CHIEF EXECUTIVE OFFICER'S AND EMPLOYEES' EMOLUMENTS

(a) Directors' emoluments

The emoluments paid or payable to each of the 9 (2015: 11) directors of the Company were as follows:

	Fees RMB'000	Basic Salaries and allowance RMB'000	Retirement benefit scheme contribution RMB'000	Performance related bonus RMB'000 (note i)	Total RMB'000
For the year ended 31 December 2016					
Executive and non-executive					
directors: (note (a))					
Mr. Zhang Yi	_	1,720	39	—	1,759
Mr. Shi Jianmin	_	1,537	29	<u> </u>	1,566
Mr. Luo Xin (note ii)	—	1,821	74	—	1,895
Mr. Wang Yu	—	1,711	15	—	1,726
Mr. Lei Ting (note iii)	—	238	9	283	530
Mr. Lu Bin	—	1,711	15	-	1,726
Independent non-executive					
directors: (note (b))					
Mr. Tao Wenquan	171	_	-	_	171
Mr. Zhao Yuwen	171	_	-	_	171
Mr. Kwong Wai Sun Wilson	342	_	_	_	342
	684	8,738	181	283	9,886

Note: (i)

: (i) The performance related bonus is determined having regard to the performance of individuals and market trends.

(ii) Mr. Luo Xin was appointed as Executive Director with effect from 16 July 2014 and was appointed as Chief Executive Officer with effect from 1 January 2015. His emolument during the year ended 31 December 2016 disclosed above included those for services rendered by him as Chief Executive Officer.

(iii) This director resigned with effect from 1 April 2016.

11. DIRECTORS', CHIEF EXECUTIVE OFFICER'S AND EMPLOYEES' EMOLUMENTS (Continued)

(a) Directors' emoluments (Continued)

	Fees RMB [.] 000	Basic Salaries and allowance RMB'000	Retirement benefit scheme contribution RMB'000	Performance related bonus RMB'000 (note i)	Total RMB'000
For the year ended 31 December 2015					
Executive and non-executive					
directors: (note (a))					
Mr. Zhang Yi	_	1,616	14	_	1,630
Mr. Shi Jianmin	_	1,396	27	1,259	2,682
Mr. Luo Xin (note ii)	_	1,862	52	—	1,914
Mr. Wang Yu	_	1,607	14	_	1,621
Mr. Lei Ting	_	1,300	38	300	1,638
Mr. Lu Bin	_	1,607	14	—	1,621
Mr. Yue Yang (note iii)	_	408	21	_	429
Independent non-executive					
directors: (note (b))					
Mr. Tao Wenquan	161	—	_	_	161
Mr. Zhao Yuwen	161	_	_	_	161
Mr. Siu Wai Keung Francis (note iii)	161	_	_	_	161
Mr. Kwong Wai Sun Wilson	321	_	_		321
	804	9,796	180	1,559	12,339

Note: (i)

(i) The performance related bonus is determined having regard to the performance of individuals and market trends.

(ii) Mr. Luo Xin was appointed as Executive Director with effect from 16 July 2014 and was appointed as Chief Executive Officer with effect from 1 January 2015. His emolument during the year ended 31 December 2015 disclosed above included those for services rendered by him as Chief Executive Officer.

(iii) These directors retired with effect from 26 June 2015.



11. DIRECTORS', CHIEF EXECUTIVE OFFICER'S AND EMPLOYEES' EMOLUMENTS (Continued)

(a) Directors' emoluments (Continued)

Neither the Chief Executive Officer nor any of the Directors waived any emoluments, compensation loss and inducement to join or upon joining the Group during the years ended 31 December 2016 and 2015.

- (a) The executive and non-executive directors' emoluments shown above were paid for their services in connection with the management of the affairs of the Company and the Group and as directors of the Company on its subsidiaries, respectively.
- (b) The independent non-executive directors' emoluments shown above were paid for the services as directors of the Company.

(b) Employees' emoluments

of office.

The five highest paid individuals of the Group included four (2015: three) directors of the Company during the year ended 31 December 2016. Details of whose emoluments are set out above. The emoluments of the remaining one (2015: two) individual during the year ended 31 December 2016 were as follows:

	Year ended 31	December
	2016	2015
	RMB'000	RMB'000
Employee		
— basic salaries and allowances	2,231	3,667
 performance-related incentive bonuses 	682	346
 retirement benefit scheme contributions 	_	1,555
	2,913	5,568

Their emoluments of the five highest paid individuals (including Directors) were within the following bands:

Year ended 31 December		
2016	2015	
—	_	
4	2	
—	_	
1	2	
_	1	
_	_	

During the year ended 31 December 2016 and 2015, no emoluments were paid by the Group to the five highest paid individuals and Directors as an inducement to join or upon joining the Group or as compensation for loss

12. INCOME TAX EXPENSE

	Year ended 31 December		
	2016	2015	
	RMB'000	RMB'000	
Current tax:			
PRC Enterprise Income Tax	40,241	31,675	
Other jurisdictions	607	809	
	40,848	32,484	
(Over) under provision in prior year:			
PRC Enterprise Income Tax	(1,805)	2,251	
	39,043	34,735	
Deferred tax credit (note 25):	(43,756)	(6,930)	
Income tax (credit) expense	(4,713)	27,805	

No provision for Hong Kong Profits Tax has been made as the Group has no assessable profit for both years.

Certain subsidiaries of the Group, being enterprises engaged in public infrastructure projects, under the PRC Tax Law and its relevant regulations, are entitled to tax holidays of 3-year full exemption followed by 3-year 50% exemption commencing from their respective years in which their first operating incomes were derived. Certain subsidiaries of the Company which were engaged in the public infrastructure project had their first year with operating incomes in 2014.

Jiangsu Shunfeng renewed the "High Technology Enterprise" status for 3 years that entitles Jiangsu Shunfeng a preferential tax rate of 15% for a period of three years starting from 2014 to 2016 according to PRC Tax law.

Certain subsidiaries of the Wuxi Suntech Group renewed the "High Technology Enterprise" status for 3 years that entitles them a preferential tax rate of 15% starting from 2014 to 2016 according to PRC Tax Law. For those subsidiaries of the Company located in Japan, the corporate tax rate is 28.3%.

Certain subsidiaries of the S.A.G. Interests (as defined in note 45) were located in Switzerland, Austria, Germany, Spain and Czech Republic, of which the corporate tax rate is approximately 23%, 25%, 30%, 30% and 20%, respectively.

H.

Notes to the Consolidated Financial Statements (Continued)

12. INCOME TAX EXPENSE (Continued)

Certain subsidiaries of the Lattice Power Group (as defined in note 46) renewed the "High Technology Enterprise" status for 3 years that entitles them a preferential tax rate of 15% for a period of three years starting from 2014 to 2016 according to PRC Tax Law.

The remaining subsidiaries of the Company established in the PRC are subject to PRC Enterprise Income Tax rate of 25%.

The income tax expense for the year is reconciled to (loss) profit before tax per the consolidated statement of profit or loss and other comprehensive income as follows:

	Year ended 31 December	
	2016	2015
	RMB'000	RMB'000
(Loss) profit before tax	(2,404,108)	85,765
Tax (credit) charge at the PRC tax rate of 25% (2015: 25%)	(601,027)	21,441
Tax effect of share of loss of associates	1,618	17,458
Tax effect of share of loss of a joint venture	20,644	3,230
Tax effect of expenses not deductible for tax purpose	324,537	8,121
Tax effect of income not taxable for tax purpose	(117,225)	(19,397
Tax effect of deductible temporary differences not recognized	266,543	(72,965
(Over) under provision in prior year	(1,805)	2,251
Effect of tax losses not recognized	266,814	256,114
Utilization of temporary differences or tax losses previously not recognized	(73,966)	(115,235
Tax effect of concessions granted to PRC subsidiaries	(36,373)	(74,090
Effect of different tax rates of subsidiaries operating in other jurisdictions	5,527	(1,345
Decrease in opening deferred tax assets and liabilities resulting		
from a decrease in applicable tax rate	—	2,222
Recognition of tax loss previously not recognized	(60,000)	
Income tax expense for the year	(4,713)	27,805

13. (LOSS) EARNINGS PER SHARE — BASIC AND DILUTED

The calculation of the basic and diluted (loss) earnings per share attributable to owners of the Company is based on the following data:

	Year ended 31 December		
	2016	2015	
	RMB'000	RMB'000	
(Loss) earnings			
(Loss) profit for the year attributable to owners of the Company			
for the purposes of basic (loss) earnings per share	(2,109,843)	44,803	
Effect of dilutive potential ordinary shares:			
Interest on convertible bonds	—	10,355	
(Loss) earnings for the purposes of diluted (loss) earnings per share Number of shares	(2,109,843)	55,158	
Weighted average number of ordinary shares for the purpose			
of basic (loss) earnings per share	4,243,778,563	3,370,034,000	
Effect of dilutive potential ordinary shares:			
— convertible bonds		1,479,519,000	
Weighted average number of ordinary shares for the purposes			
of diluted (loss) earnings per share	4,243,778,563	4,849,553,000	

2016: The computation of the diluted loss per share for the current year does not assume the conversion of convertible bonds, because this would result in a decrease in the loss per share.

2015: The computation of diluted earnings per share for the year does not assume the conversion of certain convertible bonds because the conversion of such convertible bonds would be anti-dilutive.

14. DIVIDENDS

No dividend was paid or proposed during the year ended 31 December 2015 and 2016, nor has any dividend been proposed since the end of the reporting period for 2016 and 2015.

H

Notes to the Consolidated Financial Statements (Continued)

15. PROPERTY, PLANT AND EQUIPMENT

	Freehold land RMB'000	Buildings RMB [*] 000	Plant and machinery RMB'000	Motor vehicles RMB'000	Furniture, fixtures and equipment RMB'000	Construction in progress RMB'000	Tota RMB'000
COST At 1 January 2015	6,822	1,373,817	2,502,068	13,172	88,451	277,247	4,261,572
		1.010	00 505	5.0/0	40.05/	10.4.10	404.455
Additions Acquired on acquisition of Lattice Power Group (note 46)		6,842 104,819	38,537 345,524	7,240 1,111	18,874 3,065	60,162 14,710	131,655 469,229
Transfers	_	5,488	95,210		22,625	(123,323)	407,22
Disposal	_	(2,694)	(18,467)	(2,288)	(6,156)	(123,323)	(29,75
Exchange adjustment	332	1,432	901	26	588	49	3,32
At 31 December 2015	7,154	1,489,704	2,963,773	19,261	127,447	228,693	4,836,03
Additions	_	3,800	39,289	4,259	6,516	137,788	191,65
Transfers	_	78,895	66,950	-,207	12,390	(158,235)	
Disposal	_	(5,680)	(109,418)	(3,777)	(13,760)	_	(132,63
Exchange adjustment	756	3,590	1,839	68	1,152	175	7,58
At 31 December 2016	7,910	1,570,309	2,962,433	19,811	133,745	208,421	4,902,62
ACCUMULATED DEPRECIATION AND IMPAIRMENT							
At 1 January 2015	_	195,261	546,284	4,084	13,884	35,214	794,72
Provided for the year	_	96,502	333,562	3,203	26,093	_	459,36
Eliminated on disposals	-	(23)	(6,433)	(1,626)	[4,343]	-	(12,42
Exchange adjustment	_	1,013	552	20	391	_	1,97
At 31 December 2015	-	292,753	873,965	5,681	36,025	35,214	1,243,63
Provided for the year	_	87,438	373,016	4,442	17,111	_	482,00
Eliminated on disposals	-	(1,691)	(88,055)	(3,199)	[9,208]	-	(102,15
Impairment loss recognised (note)	-	1,135	247,419	44	297	-	248,89
Exchange adjustment	_	2,283	(906)	68	685	_	2,13
At 31 December 2016	_	381,918	1,405,439	7,036	44,910	35,214	1,874,51
At 31 December 2016	7,910	1,188,391	1,556,994	12,775	88,835	173,207	3,028,11
At 31 December 2015	7,154	1,196,951	2,089,808	13,580	91,422	193,479	3,592,39

21

15. PROPERTY, PLANT AND EQUIPMENT (Continued)

Note:

During the year ended 31 December 2016, in light of loss incurred by Lattice Power Group during the year and adverse change of market conditions, in the opinion of the directors, the recoverable amount of the machinery and equipment is estimated to be less than its carrying amount, and the carrying amount of the relevant machinery and equipment are reduced to the extent of its recoverable amount, with an impairment loss of RMB244,891,000 recognised accordingly.

The recoverable amounts are determined based on value in use calculations. Those calculations use cash flow projections based on financial budgets approved by management covering a 4-year period and a discount rate of 18.5% per annum.

In addition, amount of RMB4,004,000 was recognised as impairment due to the closure of a Solar Products manufacturing plant in Japan during the year ended 31 December 2016.

The above items of property, plant and equipment, other than construction in progress, are depreciated on a straight-line basis over the following estimated useful lives after taking into account the residual values:

0%
Over the shorter of the period of the respective lease
or 20 years
10 years
4–5 years
3–5 years

The freehold land is located in Japan arising from the acquisition of Wuxi Suntech Group during the year 2014.

As at 31 December 2016, the net book value of buildings of RMB1,188,391,000 (2015: RMB1,196,951,000) included an amount of RMB166,558,000 (2015: RMB179,994,000) in respect of assets held under finance leases.

Certain property, plant and equipment of the Group has been pledged as securities for securing loans and general credit facilities granted to the Group in both years as detailed in note 54.

-

Notes to the Consolidated Financial Statements (Continued)

16. SOLAR POWER PLANTS

	Solar power plants under construction RMB [°] 000	Completed solar power plants RMB'000	Total RMB [*] 000
COST			
At 1 January 2015	3,800,236	6,361,234	10,161,470
Acquired on acquisition of 2015 S.A.G. Interests (note 45)	_	136,756	136,756
Acquired on acquisition of other subsidiaries (note 47)	203,852	146,572	350,424
Additions	3,588,687	_	3,588,687
Disposal of subsidiaries (note 49)	(134,550)	(91,912)	(226,462
Transfer	(3,095,238)	3,095,238	_
Exchange adjustment	1,998	13,951	15,949
At 31 December 2015	4,364,985	9,661,839	14,026,824
Acquired on acquisition of other subsidiaries (note 47)	_	42,901	42,901
Additions	2,195,138		2,195,138
Disposal of subsidiaries (note 49)	(1,420,554)	(574,362)	(1,994,916
Transfer	(3,527,618)	3,527,618	
Exchange adjustment	974	(10,480)	(9,506
At 31 December 2016	1,612,925	12,647,516	14,260,441
ACCUMULATED DEPRECIATION			
At 1 January 2015	_	151,045	151,045
Depreciation for the year	_	481,467	481,467
Eliminated on disposal of subsidiaries (note 49)	_	(1,259)	(1,259
Impairment loss recognised (note i)	_	16,839	16,839
Exchange adjustment	_	5,231	5,231
At 31 December 2015	_	653,323	653,323
Depreciation for the year	_	575,908	575,908
Eliminated on disposal of subsidiaries (note 49)	_	(17,716)	(17,716
Impairment loss recognised (note ii)	221,540	(17,710)	221,540
Exchange adjustment		(8,824)	(8,824
At 31 December 2016	221,540	1,202,691	1,424,231
CARRYING AMOUNT At 31 December 2016	1,391,385	11,444,825	12,836,210
	1,071,000	11,444,020	12,000,210
At 31 December 2015	4,364,985	9,008,516	13,373,501

16. SOLAR POWER PLANTS (Continued)

Note:

(i) As the new solar tax will probably be introduced in Czech Republic, in the opinion of the directors, the recoverable amount of the solar power plant in Czech Republic is estimated to be less than its carrying amount, and the carrying amount of the relevant solar power plants are reduced to the extent of its recoverable amount during the year ended 31 December 2015, accordingly.

The recoverable amounts are determined based on value in use calculations. Those calculations use cash flow projections based on financial budgets approved by management covering a 15-year period and a discount rate of 15% per annum.

(ii) Due to the delay of construction progress of a solar plant under construction, in the opinion of the directors, the recoverable amount of the solar power plant is estimated to be less than its carrying amount, and the carrying amount of the relevant solar power plant was reduced to the extent of its recoverable amount, and an impairment loss of RMB167,113,000 was recognised during the year ended 31 December 2016, accordingly.

The recoverable amounts are determined based on value in use calculations. Those calculations use cash flow projections based on financial budgets approved by management covering a 20-year period and a discount rate of 7.52% per annum.

In addition, during the year ended 31 December 2016, amount of RMB54,427,000 was recognised as impairment due to termination of construction of two incompleted solar power plants as a result of the power output restrictions in certain regions of the PRC which may significantly lower the return of the Group's investment.

The solar power plants under construction would be transferred to completed solar power plants when the solar power plants complete trial operation and are successfully connected to grids and generate electricity.

Depreciation of completed solar power plants was calculated, after taken into account the estimated residual value, using the straight-line method over the estimated useful lives of 20 years for completed solar power plants.

Certain solar power plants of the Group has been pledged as securing loans and general credit facilities granted to the Group in both years as detailed in note 54.

17. PREPAID LEASE PAYMENTS

	As at 31 Dec	ember
	2016	2016 2015 RMB'000 RMB'000
	RMB'000	
Analyzed for reporting purpose as:		
Non-current assets	467,067	379,760
Current assets	16,871	10,726
	483,938	390,486


Certain prepaid lease payment, of the Group has been pledged as securities for securing loans and general credit facilities granted to the Group in both years as detailed in note 54.

The land use rights in the PRC are under medium-term lease.

18. GOODWILL

	RMB'000
COST	
At 1 January 2015	118,497
Arising on acquisition of 2015 S.A.G. Interests (note 45)	1,739
Arising on acquisition of Lattice Power Group (note 46)	412,171
Exchange adjustment	(9,265)
At 31 December 2015	523,142
Exchange adjustment	3,122
At 31 December 2016	526,264
IMPAIRMENT	
At 31 December 2015	
Impairment loss recognised	520,027
As 31 December 2016	520,027
CARRYING VALUE	
At 31 December 2016	6,237
At 31 December 2015	523,142

Particulars regarding impairment testing on goodwill are disclosed in note 20.



19. INTANGIBLE ASSETS

	Computer Software RMB'000	Technical know-how RMB'000	Trademarks RMB'000	Others RMB'000 (note i)	Total RMB'000
COST					
At 1 January 2015	19,096	4,061	22,354	70,728	116,239
Acquired on acquisition of 2015	1,10,0	1,001	22,000	, 01, 20	1101207
S.A.G. Interests (note 45)	_	_	_	151	151
Acquired on acquisition of					
Lattice Power Group (note 46)	_	97,954	56,275	_	154,229
Additions	6,873	22,293	—	5,298	34,464
Disposals	—	(3,595)	—	—	(3,595)
Write-off	—	-	-	(25,597)	(25,597)
Exchange adjustment	6,058	(196)	(843)	(2,419)	2,600
At 31 December 2015	32,027	120,517	77,786	48,161	278,491
Additions	4,766	_	_	2,653	7,419
Exchange adjustment	79	234	645	2,546	, 3,504
At 31 December 2016	36,872	120,751	78,431	53,360	289,414
ACCUMULATED AMORTISATION AND IMPAIRMENT					
At 1 January 2015	4,378	_	_	35,192	39,570
Amortization for the year	7,545	2,823	_	1,996	12,364
Eliminated on disposal	_	(707)	_	_	(707)
Write-off	_	_	_	(25,597)	[25,597]
Exchange adjustment	1,390	(36)	_	(97)	1,257
At 31 December 2015	13,313	2,080	_	11,494	26,887
Amortization for the year	7,608	10,068	_	1,845	19,521
Impairment loss recognised (note ii)		108,099	78,431	9,957	196,487
Exchange adjustment	65	, _	· —	97	162
At 31 December 2016	20,986	120,247	78,431	23,393	243,057
CARRYING VALUES					
At 31 December 2016	15,886	504	_	29,967	46,357
At 31 December 2015	18,714	118,437	77,786	36,667	251,604

Note: (i) As at 31 December 2016 and 2015, others include mainly the development costs and monitoring and other related service contracts arising from the Group's acquisition of S.A.G. interests during the year of 2014 and 2015.

(ii) As Lattice Power Group incurred loss for the year, in the opinion of the directors, the carrying amount of technical know-how and trademark in relation to manufacturing and sales of LED Products is estimated to be unrecoverable, therefore the carrying amount of the relevant technical know-how and trademark is fully impaired by RMB160,864,000 accordingly during the year ended 31 December 2016.

In addition, due to the losses incurred by S.A.G. interests in current year, in the opinion of the directors, the recoverable amount of the technical knowhow, trademark and other intangible assets in relation to solar plant operation and services is estimated to be less than its carrying amount, and the carrying amount of the relevant technical knowhow, trademark and other intangible assets was reduced to the extent of its recoverable amount, and an impairment loss of RMB35,623,000 was recognised during the year ended 31 December 2016, accordingly.

The recoverable amount was determined based on value-in-use calculation. Details of which are set out in note 20.

H

Notes to the Consolidated Financial Statements (Continued)

19. INTANGIBLE ASSETS (Continued)

The above items of intangible assets other than trademark have finite useful lives and are amortized on a straightline basis over the following periods:

Computer software	3 years
Technical know-how	10 years
Others	Over the shorter of the contracted period or 3-5 years

The Group's trademarks have a legal life of 10 years but is renewable every 10 years at minimal cost. The directors of the Company are of the opinion that the Group would renew the trademark continuously and has the ability to do so. Various studies including product life cycle studies, market, competitive and environmental trends, and brand extension opportunities have been performed by management of the Group, which supports that the trademark has no foreseeable limit to the period over the trademarked products are expected to generate net cash flow for the Group.

As a result, the trademark is considered by the management of the Group as having an indefinite useful life and will not be amortised. Instead it will be tested for impairment annually and whenever there is an indication that it may be impaired. Particulars regarding impairment testing on trademarks are disclosed in note 20.

20. IMPAIRMENT TESTING ON GOODWILL AND INTANGIBLE ASSETS WITH INDEFINITE USEFUL LIVES

For the purpose of impairment testing, goodwill and trademarks with indefinite useful lives set out in notes 18 and 19 have been allocated to three individual cash-generating units ("CGUs"), comprising the group entities of Wuxi Suntech Group in manufacturing and sales of Solar Products, S.A.G. Interests in plant operation and services, and Lattice Power Group in manufacturing and sales of LED Products. The carrying amounts of goodwill (net of accumulated impairment losses) as at 31 December 2016 allocated to these units are as follows:

	Goodwill As at 31 December		Trademarks As at 31 December	
	2016 RMB'000	2015 RMB'000	2016 RMB'000	2015 RMB'000
Wuxi Suntech Group				
Manufacturing and sales of Solar Products	6,237	6,237		_
S.A.G. Interests				
Solar plant operation and services	<u> </u>	104,734	—	21,511
Lattice Power Group				
Manufacturing and sales of LED Products		412,171	_	56,275
	6,237	523,142	_	77,786

During the year ended 31 December 2016, management of the Group determines that there is no impairment of its CGU containing goodwill in relation to Wuxi Suntech Group in manufacturing and sales of Solar Products.

The goodwill and trademark with indefinite useful lives in relation to Lattice Power Group in manufacturing and sales of LED Products and S.A.G. Interests in plant operation and services were fully impaired during the year ended 31 December 2016, in light of the loss incurred in the current year, adverse change in market conditions subsequent to initial recognition and certain unfavourable factors expected by the management, causing the benefit of synergies, revenue growth, future market development and the assembled workforce of Lattice Power Group and S.A.G. Interests were not expected in the foreseeable future.

The basis of the recoverable amounts of the above CGUs and their major underlying assumptions are summarised below:

Wuxi Suntech Group

The recoverable amounts of Wuxi Suntech Group are determined based on value in use calculations. The key assumptions for the value in use calculations relate to discount rates, growth rates, and expected changes in revenue and direct costs during the forecast period. Those calculations use cash flow projections based on financial budgets approved by management covering a five-year period and a discount rate of 19% (2015: 19%) per annum. The cash flows beyond the five-year period are extrapolated using a 3% (2015: 3%) growth rate per annum. This growth rate is based on the relevant industry growth forecasts and does not exceed the average long-term growth rate for the industry.

Cash flow projection during the budget period for the cash-generating unit is based on reasonable expected gross margins and considering the inflation in raw materials price during the budget period. The directors of the Company believe that any reasonably possible change in these key assumptions on which recoverable amount is based would not cause the aggregate carrying amount to exceed the aggregate recoverable amount of this CGU.



20. IMPAIRMENT TESTING ON GOODWILL AND INTANGIBLE ASSETS WITH INDEFINITE USEFUL LIVES (Continued)

S.A.G. Interests (as defined in note 45)

The recoverable amounts of S.A.G. Interests are determined based on value in use calculations. The key assumptions for the value in use calculations relate to discount rates, growth rates, and expected changes in revenue and direct costs during the forecast period. Those calculations use cash flow projections based on financial budgets approved by management covering a five-year period and a discount rate of 14.6% (2015: 14.6%) per annum. The cash flows beyond the five-year period are extrapolated using a 2% (2015: 2%) growth rate per annum. This growth rate is based on the relevant industry growth forecasts and does not exceed the average long-term growth rate for the industry.

Cash flow projection during the budget period for the cash-generating unit is based on reasonable service income and considering the inflation in cost including primarily staff cost during the budget period.

There was no goodwill after the impairment loss had been made as at 31 December 2016.

Lattice Power Group (as defined in note 46)

The recoverable amounts of Lattice Power Group are determined based on value in use calculations. The key assumptions for the value in use calculations relate to discount rates, growth rates, and expected changes in revenue and direct costs during the forecast period. Those calculations use cash flow projections based on financial budgets approved by management covering a five-year period and a discount rate of 18.5% (2015: 18%) per annum. Due to the adverse change in the business environment of the Lattice Power Group during the year, great uncertainty remained in estimating the cash flows beyond the four-year period. Therefore, the value in use calculation does not cover cash flows beyond the forecast period in this year's assessment. In prior year, the cash flow beyond the five-year period were extrapolated using a 3% growth rate per annum. This grow rate is based on the relevant industry growth forecasts and did not exceed the average long-term growth rate for the industry.

Cash flow projection during the budget period for the cash-generating unit is based on reasonable expected profitability and considering the inflation in raw material price during the budget period.

There was no goodwill after the impairment loss had been made as at 31 December 2016.

21. INTERESTS IN ASSOCIATES

As at 31 December		
2016	2015	
RMB'000	RMB'000	
240.567	240,567	
(67,849)	(69,830	
172,718	170,737	
(18,944)		
153,774	170,737	
	2016 RMB'000 240,567 (67,849) 172,718 (18,944)	

As 31 December 2016 and 2015, the Group had interests in the following major associates:

Name of associates	Registered capital	Place of establishment/ principal place of operation	Attributable ir to the Gro At 31 Decen	up	Principal activities
			2016	2015	
Jiangsu Guoxin Suntech Co., Ltd. ("Guoxin Suntech") [江蘇國信 尚德太陽能發電有限 公司]	RMB20,000,000 (2015: RMB20,000,000)	The PRC	49.0%	49.0%	Operation of rooftop solar power
Huadian Ningxia Suntech Ningdong Co., Ltd. ("Ningxia Suntech") [華電寧夏寧東尚德 太陽有限公司]	RMB38,000,000 (2015: RMB38,000,000)	The PRC	40.0%	40.0%	Operation of a power station
Shanghai Everpower Technology Co., Ltd ("Shanghai Everpower") (上海恒勁動力科技有限 公司) (note a)	RMB140,000,000 (2015: RMB140,000,000)	The PRC	21.9%	21.9%	Research, design and development of fuel cell technology and related new energy product and sales and
					provision of technical advisory services

H.

Notes to the Consolidated Financial Statements (Continued

21. INTERESTS IN ASSOCIATES (Continued)

Name of associates	Registered capital	Place of establishment/ principal place of operation	Attributable to the G At 31 Dec	iroup	Principal activities
			2016	2015	
Powin Corporation (2015: Powin Energy Corporation ("Power Energy")) (note (b))	USD12,500,000 (2015: USD12,500,000)	United States ("US")	15.0%	15.0%	Power storage
SSP Gut Erlasee GmbH & Co. KG (note (c))	EUR5,376,000 (2015: EUR5,376,000)	Germany	30.7%	30.7%	Operation of a roof-top power station
Orosolar ZWEI GmbH & Co. KG (note (c))	EUR5,400,000 (2015: EUR5,400,000)	France	29.6 %	29.6%	Operation of a roof-top power station
Orosolar GmbH & Co. KG (note (c))	EUR5,800,000 (2015: EUR5,800,000)	Spain	37.1%	37.1%	Operation of a roof-top power station

Notes:

- (a) During the year ended 31 December 2014, the Group acquired total 28.0% equity interest in Shanghai Everpower from independent third parties for cash consideration of RMB48,500,000 in aggregate. During the year ended 31 December 2015, a new investor injected capital into Shanghai Everpower with amount of RMB100,000,000 (including RMB60,000,000 as registered capital and RMB40,000,000 as capital reserve), and the registered capital of Shanghai Everpower increased to RMB140,000,000, which diluted the Group's equity interest in Shanghai Everpower from 28.0% to 21.9%, and resulted in a gain on deemed disposal of an associate of RMB10,733,000 recognized in "other gains and losses" for the year ended 31 December 2015.
- (b) During the year ended 31 December 2015, the Group acquired a total of 15% equity interest with voting power of 40.0% (as determined by the board seat composition) in Powin Energy Corporation ("Powin Energy") for a cash consideration of USD12,500,000 (equivalent to RMB76,614,000). During current year, Powin Energy was merged by its immediate holding company Powin Corporation, and the Group's 15% equity interest with voting power of 40.0% in Powin Energy were swapped into 15% equity interest with voting power of 28.6% in Powin Corporation (as determined by the board seat composition). As Powin Corporation was a company with no business operation and only investment holding in Powin Energy, there is no gain or loss recognised by the Group resulted from this merge.

Powin Corporation (2015: Powin Energy) is mainly engaged in design, production and operation of power storage management systems, electric motor vehicles charging stations/systems and other power storage related business, which was still at the development stage as at 31 December 2016.

- (c) These associates were acquired through the Group's acquisition of 2015 S.A.G. Interests during the year ended 31 December 2015.
- (d) During the year ended 31 December 2016, due to the financial difficulty of certain associates held by S.A.G. Interests, in the opinion of the directors, the recoverable amount of the interests in these associates is estimated to be less than its carrying amount, and the carrying amount of the interests in these associates is reduced to the extent of its estimated recoverable amount, and an impairment loss of EUR2,700,000 (equivalent to RMB18,944,000) was recognised accordingly.

21. INTERESTS IN ASSOCIATES (Continued)

The summarized financial information in respect of each of the Group's material associates is set out below, representing amounts shown in the associate's financial statements prepared in accordance with IFRSs.

All of these associates are accounted for using the equity method in these consolidated financial statements.

Guoxin Suntech

	At	At
3	l December	31 December
	2016	2015
	RMB'000	RMB'000
Current assets	2,788	4,579
Non-current assets	36,226	38,512
Current liabilities	(245)	(55)
Non-current liabilities	-	(5,500)
	Year ended	Year ended
3	l December	31 December
	2016	2015
	RMB'000	RMB'000
Revenue	4,833	4,872
Profit for the year	1,233	1,181

Reconciliation of the above summarized financial information to the carrying amount of the interest in Guoxin Suntech recognized in the consolidated financial statements:

	At	At
	31 December	31 December
	2016	2015
	RMB'000	RMB'000
Net assets of the associate	38,769	37,536
Proportion of the Group's ownership interest in the associate	49.0 %	49.0%
Carrying amount of the Group's interest in the associate	18,997	18,393

H

Notes to the Consolidated Financial Statements (Continued)


21. INTERESTS IN ASSOCIATES (Continued)

Ningxia Suntech

	At	At
	31 December	31 December
	2016	2015
	RMB'000	RMB'000
Current assets	10,739	17,581
Non-current assets	117,952	126,252
Current liabilities	(15,883)	(65,181)
Non-current liabilities	(77,000)	(45,000)
	Year ended	Year ended
	31 December	31 December
	2016	2015
	RMB'000	RMB'000
Revenue	15,529	15,713
Profit for the year	2,156	1,142

Reconciliation of the above summarized financial information to the carrying amount of the interest in Ningxia Suntech recognized in the consolidated financial statements:

	At	At
	31 December	31 December
	2016	2015
	RMB'000	RMB'000
Net assets of the associate	35,808	33,652
Proportion of the Group's ownership interest in the associate	40.0 %	40.0%
Carrying amount of the Group's interest in the associate	14,323	13,461



21. INTERESTS IN ASSOCIATES (Continued)

Shanghai Everpower

	At 31 December 2016 RMB'000	At 31 December 2015 RMB'000
Current assets Non-current assets Current liabilities Non-current liabilities	77,965 72,040 (1,814) (1,960)	128,180 38,772 (1,875) (1,960)
	Year ended 31 December 2016 RMB'000	Year ended 31 December 2015 RMB'000
Revenue	661	113
(Loss) profit for the year	(16,886)	23,866

Reconciliation of the above summarized financial information to the carrying amount of the interest in Shanghai Everpower recognized in the consolidated financial statements:

	At	At
	31 December	31 December
	2016	2015
	RMB'000	RMB'000
Net assets of the associate	146,231	163,117
Proportion of the Group's ownership interest in the associate	21.9%	21.9%
Goodwill	26,271	26,271
Carrying amount of the Group's interest in the associate	58,295	61,994

H

Notes to the Consolidated Financial Statements (Continued)

21. INTERESTS IN ASSOCIATES (Continued)

Powin Corporation

	At	At
	31 December	31 December
	2016	2015
	RMB'000	RMB'000
		00 / 00
Current assets	52,152	23,629
Non-current assets	3,046	1,120
Current liabilities	(65,021)	(2,820)
		From date of
	Year ended	acquisition to
	31 December	31 December
	2016	2015
	RMB'000	RMB'000
Revenue	2,239	1,141
Loss for the year/period	(31,835)	(29,263)
Other comprehensive income for the year/period	83	-

Reconciliation of the above summarized financial information to the carrying amount of the interest in Powin Corporation recognized in the consolidated financial statements:

	At 31 December 2016 RMB'000	At 31 December 2015 RMB'000
Net (liabilities) assets of the associate	(9,823)	21,929
Proportion of the Group's ownership interest in the associate	15%	15%
Carrying amount of the Group's interest in the associate	—	3,860

Unrecognised share of loss of Powin Corporation

	Year ended 31 December 2016 RMB'000	Year ended 31 December 2015 RMB [°] 000
The unrecognised share of loss of the associate for the year The unrecognised other comprehensive income for the year Cumulative unrecognised share of loss of the associate	(1,473)	

21. INTERESTS IN ASSOCIATES (Continued)

Aggregate information of associates that are not individually material

	2016 RMB'000	2015 RMB'000
The Group's share of result	(380)	4
mpairment loss recognised (note (c))	(18,944)	_

22. INTERESTS IN JOINT VENTURES

	At 31 December 2016 RMB'000	At 31 December 2015 RMB'000
Cost of investment in joint ventures Share of post-acquisition losses and other comprehensive expense	347,482 (81,730)	342,582 (12,922)
Less: Impairment loss recognized (note (a))	265,752 (259,888)	329,660 —
	5,864	329,660

Details of each of the Group's joint ventures as at 31 December 2015 and 2016 are as follow:

Name of entry	Paid-in capital/ registered capital	Country of incorporation/ establishment Principal place of business	ov inte	oortion of wnership rest held he Group	Proportion of voting rights held by the Group	Principal activity
			2016	2015		
Suniva (note (a))	USD12,531,219 (2015: USD12,531,219)	US	63.13%	63.13%	57.14% (note (b))	Manufacturing and sales of Solar Products
Nanjing meteocontrol Electric Power Development Co., Ltd ("Nanjing meteocontrol") ("南京旻投電力發展有限公司"	RMB5,800,000 (2015: nil)	The PRC	49%	N/A	50% (note (c))	Provision of operation and maintenance service for solar power plants

22. INTERESTS IN JOINT VENTURES (Continued)

Notes:

(a) On 12 August 2015, the Company and its subsidiaries, Success Win Global Investments Limited and Sunflower Merger Sub, Inc. ("Merger") entered into an agreement with Suniva Inc. ("Suniva"), an independent third party. Suniva is the leading American manufacturer of highefficiency, cost-competitive photovoltaics solar cells and modules.

Pursuant to the agreement, the parties conditionally agreed that Merger will merge with Suniva, and Suniva will be the surviving entity. The Group will be interested in 63.13% of the entire issued share capital of Suniva upon completion of the merge and acquisition ("Completion").

The consideration is to be settled as follows:

- (i) the Company shall make the cash contribution of USD12,000,000 upon completion of the acquisition ("Cash Contribution);
- (ii) for the remaining portion of the consideration, the Company shall allot and issue 70,928,000 new shares to the existing shareholders and management of Suniva (or their nominees) ("Fixed Consideration Shares"); and
- (iii) if the 60-day weighted-average closing price per share of the Company as quoted on the Hong Kong Stock Exchange calculated beginning on the date of Completion (excluding any day on which trading of the shares of the Company on the Hong Kong Stock Exchange is suspended) ("Average Price") is less than HKD5.00 per Share, then the total number of consideration shares shall be increased to the product of (i) 70,928,000 multiplied by (ii) a fraction, the numerator of which is HKD5.00 and the denominator of which is the Average Price, subject to a minimum price of HKD2.88 ("Adjustment Mechanism") (together with the Fixed Consideration Shares collectively referred to as the "Total Consideration Shares").

Cash Contribution of USD11,000,000 (equivalent to RMB67,512,000) was injected to Suniva as at 31 December 2015 and the remaining balance of USD1,000,000 (equivalent to RMB6,495,000) was included in consideration payable as at 31 December 2015 in note 32, which was settled and paid by the Group during the year ended 31 December 2016. The Total Consideration Shares were accounted for as contingent consideration containing derivative financial liabilities in note 39 which was measured on acquisition date and remeasured subsequently at the end of each reporting year with change in fair value recognized in profit or loss. The issue of Total Consideration Shares has been completed on 11 March 2016. Details of the issue of Total Consideration Shares are set out in notes 39 and 42.

Details of the valuation of the derivative instrument arising from the Adjustment Mechanism are set out in note 39.

The transaction was completed on 19 October 2015. Although the Group acquired 63.13% equity interest of Suniva, as decisions about the relevant activities of Suniva require the unanimous consent of both the Group and the original shareholders of Suniva, Suniva is accounted for as a joint venture of the Group, accordingly.

However, in light of loss incurred, severe financial difficulty experienced by Suniva, and certain unfavourable factors expected by the management, the directors of the Company recognized impairment loss in full of RMB259,888,000 in relation to the Group's interest in Suniva as a joint venture during the year ended 31 December 2016.

- (b) The voting power of the Group in respective joint venture is determined by the proportion of the Group's representatives in the board of directors.
- (c) Nanjing meteocontrol is a company mainly engaged in solar plant operation and services established by the Group and one of its senior management during the year. The Group injected RMB4,900,000 by cash into Nanjing meteocontrol for the 49% equity interest of Nanjing meteocontrol, while as decisions about all relevant activities of Nanjing meteocontrol require the unanimous consent of both the Group and the other shareholder of Nanjing meteocontrol, the voting power of the Group in Nanjing meteocontrol is regarded as 50% and Nanjing meteocontrol is accounted for as a joint venture of the Group, accordingly.

The joint ventures are accounted for using the equity method in these consolidated financial statements, and the summarized financial information of Suniva and Nanjing meteocontrol prepared in accordance with IFRS was set forth below:

22. INTERESTS IN JOINT VENTURES (Continued)

Suniva

	At	At
	31 December	31 December
	2016	2015
	RMB'000	RMB'000
Current assets	312,028	484,792
Non-current assets	471,882	91,612
Current liabilities	(332,199)	(197,735)
Non-current liabilities	(491,244)	(251,737)
The above amounts of assets and liabilities include the following:		
Cash and cash equivalents	51,493	185,967
Current financial liabilities (excluding trade and other payables)	—	(4,704)
Non-current financial liabilities		(102,732)
		From date of
	Year ended	acquisition to
	31 December	31 December
	2016	2015
	RMB'000	RMB'000
Revenue	448,816	110,717
Loss for the year/period	(188,272)	(20,469)
Other comprehensive income for the year/period	21,807	_
Dividend received from the joint venture during the period	_	_

	RMB'000	RMB'000
Depreciation and amortisation	(20,399)	(1,604)
Interest income	152	9
Interest expense	(48,836)	(5,782
Income tax expense	_	_



22. INTERESTS IN JOINT VENTURES (Continued)

Suniva (Continued)

Reconciliation of the above summarised financial information to the carrying amount of the interest in Suniva recognised in the consolidation financial statements:

	At	At
	31 December	31 December
	2016	2015
	RMB'000	RMB'000
Net assets of Suniva	(39,533)	126,932
Proportion of the Group's ownership interest in Suniva	63.13%	63.13%
Goodwill (note)	236,271	226,852
Effect of fair value adjustment at acquisition	23,617	22,675
Impairment loss recognised (notes (a) and 8)	(259,888)	
Carrying amount of the Group's interest in Suniva	_	329,660

Unrecognised share of loss of Suniva

	Year ended 31 December 2016 RMB'000	Year ended 31 December 2015 RMB'000
The unrecognised share of loss of Suniva for the year The unrecognised other comprehensive income for the year Cumulative unrecognised share of loss of Suniva	(35,316) 	- - -

Nanjing meteocontrol

	At
	31 December
	2016
	RMB'000
Current assets	16,961
Non-current assets	629
Current liabilities	(5,624)
The above amounts of assets and liabilities include the following:	
Cash and cash equivalents	4,089

22. INTERESTS IN JOINT VENTURES (Continued)

Nanjing meteocontrol (Continued)

	From date of
	establishment
	to 31 December
	2016
	RMB'000
Revenue	15,948
Profit for the period	1,967

The above profit for the period includes the following:

	RMB'000
Depreciation and amortisation	29
Interest income	
Interest expense	(5)
Income tax expense	(9)

Reconciliation of the above summarised financial information to the carrying amount of the interest in Nanjing meteocontrol recognised in the consolidation financial statements:

	A 31 December
	2016
	RMB'000
Net assets of Nanjing meteocontrol	11,96
Proportion of the Group's ownership interest in Nanjing meteocontrol	49.0%
Carrying amount of the Group's interest in Nanjing meteocontrol	5,86

23. AVAILABLE-FOR-SALE INVESTMENTS

	As at 31 D	As at 31 December	
	2016	2015	
	RMB'000	RMB'000	
Unlisted investments:			
Equity investments (note)	88,916	19,957	

Note: The unlisted equity investment was carried at cost less impairment because the range of reasonable fair value estimates was so significant that the directors of the Company were of the opinion that the fair value could not be measured reliably.

During the year ended 31 December 2016, the Group disposed of certain available-for-sale investments to independent third parties for total cash consideration of RMB31,486,000. On the date of disposal, the carrying amount of these investments was amounted to RMB8,041,000, resulting in a gain on disposal of RMB23,445,000 credited to "other gain and losses and other expenses" in profit or loss.

24. OTHER NON-CURRENT ASSETS

	2016	2015
	RMB'000	RMB'000
Deposits paid for:		
Acquisition of property, plant and equipment (note (a))	122,288	25,742
EPC of solar power plants (note (b))	1,002,499	836,382
Retention receivables	88,095	131,780
Acquisition of land use right (note (c))	1,832	101,979
Finance lease arrangement (note (d))	12,843	12,843
Consideration receivable for disposal of subsidiaries (note 49)	15,000	_
Secure deposit for other borrowings (note (e))	628,411	_
Other deposits	30,711	32,426
Deposits for acquisition of other subsidiaries (note 47)		1,100
	1,901,679	1,142,252

Notes:

- (a) The amount represents the partial payments made by the Group for the acquisition of property, plant and equipment. Such amount would be transferred to property, plant and equipment upon receipt by the Group.
- (b) The amount represents the deposits paid to the EPC contractors for the solar power plants. Such amount would be utilized upon receipt of the progress billings issued to the Group.
- (c) The amount represents the partial payment made by the Group for the acquisition of prepaid lease payment of certain land situated in the PRC. Such amount would be transferred to prepaid lease payment when the title of land is obtained and ready for use by the Group.
- (d) The amount represents the deposit paid to independent third parties for the arrangement of plant and machineries and certain equipment and assets that are used for the operation of solar power plants under finance lease and was refundable to the Group at the expiry of the lease term.
- (e) The amount represents security deposit placed to Sino Alliance in respect of the Group's borrowing of HKD2,500,000,000 (equivalent to RMB2,236,250,000), which was non-trade in nature, unsecured, carried interest of 5% per annum, and refundable on maturing of the respective loan.

25. DEFERRED TAX

The following is the analysis of the deferred tax balances for financial reporting purposes:

	2016 RMB'000	2015 RMB'000
Deferred tax assets	261,010	250,691
Deferred tax liabilities	(46,311)	(78,911)
	214,699	171,780

The following is the deferred tax assets (liabilities) recognized and movements thereon for the year ended 31 December 2016 and 2015:

949	6,295 - - 2,707	(44,212) (1,995) (1,771) (25,038)	39,344 	76,231 2 _	73,801 	1,649	161,706 (1,993) (1,771)
	_	(1,771)	-	-	-	-	
8,276			-	-	-	-	(1,771)
8,276	2,707	(25,038)					
			_	10,254	9,631	984	10,288
_	_	(5,072)	_	_	_	74	[4,998]
-	-	1,618	-	-	-	-	1,618
-	[2,222]	-	-	-	-	-	(2,222)
705	6,078	(1,116)	3,642	(28,546)	(4,891)	30,611	9,152
9,930	12,858	(77,586)	42,986	57,941	78,541	33,318	171,780
	-	(978)	_	_	_	141	(837)
(8,704)	(3,766)	33,445	1,970	53,669	(14,297)	(10,023)	43,756
1,226	9,092	(45,119)	44,956	111,610	64,244	23,436	214,699
	- (8,704) 1,226 resented the	[8,704] [3,766]	– – (978) (8,704) (3,766) 33,445 1,226 9,092 (45,119) resented the deferred tax assets rec	– – (978) – (8,704) (3,766) 33,445 1,970 1,226 9,092 (45,119) 44,956 resented the deferred tax assets recognized for t	 – – (978) – – – (8,704) (3,766) 33,445 1,970 53,669 1,226 9,092 (45,119) 44,956 111,610 resented the deferred tax assets recognized for the future decomposition of the future decomposition. 	 – – [978] – – – [8,704] (3,766] 33,445 1,970 53,669 (14,297] 1,226 9,092 (45,119) 44,956 111,610 64,244 resented the deferred tax assets recognized for the future deductible tempore 	(978) 141 [8,704] (3,766) 33,445 1,970 53,669 (14,297) (10,023)

H

Notes to the Consolidated Financial Statements (Continued)

25. DEFERRED TAX (Continued)

At the end of the reporting year, the Group has unrecognized tax losses of RMB3,980,637,000 (2015: RMB3,555,266,000) available for offset against future profits. No deferred tax asset has been recognized in respect of above tax losses due to the unpredictability of future profit streams. As at 31 December 2016, unrecognized tax losses of RMB65,169,000, RMB1,769,780,000, RMB1,024,453,000, RMB1,121,235,000 (2015: RMB22,924,000, RMB65,772,000, RMB272,337,000, RMB2,169,780,000, and RMB1,024,453,000) will expire from 2018 to 2021 (2015: 2016 to 2020), respectively.

At the end of the reporting year, the Group has deductible temporary differences of RMB1,297,573,000 (2015: RMB231,402,000) not been recognized as deferred tax assets as it is not probable that taxable profit will be available against which the deductible temporary differences can be utilized.

Under the Law of the People's Republic of China on Enterprise Income Tax, withholding tax is imposed on dividends declared in respect of profits earned by PRC subsidiaries from 1 January 2008 onwards. Deferred tax has not been provided for in the consolidated financial statements in respect of temporary differences attributable to accumulated profits of the PRC subsidiaries amounting to approximately RMB687,260,000 (2015: RMB884,314,000) as the Group is able to control the timing of the reversal of the temporary differences and it is probable that the temporary differences will not reverse in the foreseeable future.

26. INVENTORIES

	As at 31 December	
	2016	2015 RMB'000
	RMB'000	
Raw materials	122,014	160,279
Work-in-progress	47,054	90,201
Finished goods	477,145	534,269
	646,213	784,749

During the year, there was a write-down of inventories amounting to RMB7,165,000 (2015: RMB17,667,000) and was recognised in cost of sales.

27. TRADE AND OTHER RECEIVABLES

	As at 31 December	
	2016	2015
	RMB'000	RMB'000
Trade receivables	1,376,710	1,079,689
Less: Allowance for doubtful debts	(157,804)	(81,354
	1,218,906	998,335
Accrued revenue on tariff subsidy	1,244,513	1,057,961
Total trade receivables and accrued revenue on tariff subsidy	2,463,419	2,056,296
Bills receivables	131,973	314,808
	2,595,392	2,371,102
Other receivables		
Prepaid expenses	29,790	50,068
Receivable from EPC of power plants	—	71,70
Retention receivables	21,495	58,20
Purchase Price Adjustment Receivables (as defined in note 45)	—	1,288
Amounts due from independent third parties (note i)	336,746	256,90
Consideration receivable for disposal of available for sale investments	11,000	-
Consideration receivable for disposal of subsidiaries (note 49)	255,772	-
Amounts due from disposed subsidiaries (notes (iii) and 49)	386,782	-
Others (note ii)	61,242	63,718
	1,102,827	501,892
	3,698,219	2,872,994

Notes:

144

- (i) The amounts were non-trade in nature as at 31 December 2016, except for the amounts of RMB254,256,000 (2015: RMB225,476,400) which are unsecured, carried interest ranging from 5% to 10% (2015: ranging from 5.5% to 12%) per annum, and repayable within one year, all other balances were unsecured, interest free and repayable on demand.
- (ii) The amount for both years represents other tax recoverable, custom deposits and advances to staff for operational purpose.
- (iii) The amount was non-trade in nature, unsecured, interest-free, and repayable on demand.

H

Notes to the Consolidated Financial Statements (Continued

27. TRADE AND OTHER RECEIVABLES (Continued)

The following is an aged analysis of trade receivables and accrued revenue of tariff subsidy net of allowance for doubtful debts presented based on the goods delivery and electricity transmitted dates, which approximated the respective revenue recognition date.

	As at 31 Dec	ember
Age	2016	2015
	RMB'000	RMB'000
0 to 30 days	556,210	560,911
31 to 60 days	251,727	111,754
61 to 90 days	169,730	93,128
91 to 180 days	420,707	292,054
Over 180 days	1,065,045	998,449
	2,463,419	2,056,296

The Group normally requests prepayments from customers before delivery of goods and allows credit period of up to 180 days (2015: 180 days) to certain trade customers on a case by case basis.

The Group's trade receivables and accrued revenue on tariff subsidy from the sales of electricity are mainly receivables from the state grid companies. Generally, the trade receivables are due within 30 days from the date of billing, except for collection of the accrued revenue on tariff subsidy, representing 54% to 84% of total electricity sales, which is subject to settlement by state grid companies upon finalization of the allocation of funds by relevant government authorities to the state grid companies.

Pursuant to the New Tariff Notice, a set of standardized procedures for the settlement of the tariff subsidy has come into force since 2013 and approvals for the registration in the Reusable Energy Tariff Subsidy Catalogue (可再生能 源電價附加資金補助目錄) [the "Catalogue"] on a project-by-project basis are required before the allocation of funds to the state grid companies, which then would make settlement to the Group. Registrations to the Catalogue is an ongoing process and the Catalogue is opened for registrations on a batch by batch basis.

The directors of the Company are of the opinion that the recognition of accrued revenue on tariff subsidy is proper based on their judgement and by reference to those previous successful registrations of the Group's operating solar power plants to the Catalogue as well as taking into account the opinion from the Group's legal advisor, that all of the Group's operating power plants had been qualified for, and had met, all the requirements and conditions as required according to the requirements and conditions for the registration in the Catalogue. The directors of the Company are confident that all of the Group's operating power plants would be able to be registered in the Catalogue in due course and the accrued revenue on tariff subsidy would become fully recoverable but only subject to timing of allocation of funds from the government, after considering that there are no bad debt experiences with the state grid companies in the past and the tariff subsidy is fully funded by the PRC government.

27. TRADE AND OTHER RECEIVABLES (Continued)

The following is an aged analysis of trade receivables (which with a defined credit policy), net of allowance for doubtful debts, presented based on goods delivery and electricity transmitted dates, which approximated the respective revenue recognition date.

Age	As at 31 Dec	As at 31 December	
	2016	2015	
	RMB'000	RMB'000	
0 to 30 days	515,771	535,163	
31 to 60 days	136,747	68,088	
61 to 90 days	72,814	48,980	
91 to 180 days	192,598	94,825	
Over 180 days	300,976	251,279	
	1,218,906	998,335	

The following is an aged analysis of the Group's bills receivable presented based on issue date at the end of the reporting period:

Age	As at 31 Dec	As at 31 December	
	2016	2015	
	RMB'000	RMB'000	
0 to 30 days	45,432	10,669	
31 to 60 days	35,629	8,081	
61 to 90 days	16,727	75,265	
91 to 180 days	34,185	217,731	
Over 180 days		3,060	
	131,973	314,806	

No interest is charged on the Group's trade receivables and bills receivable. The Group did not hold any collateral over these balances. Before accepting any new customers, the Group assesses the potential customers' credit quality and defines credit limits by customer.

Included in the Group's trade receivable balance are debtors with aggregate carrying amount of RMB380,297,000 (2015; RMB146,797,000) which are past due as at the reporting date for which the Group has not provided for impairment loss. The directors of the Company have considered the credit quality of the relevant customers and subsequent settlements and concluded that the Group is not required to provide for an impairment loss.

-

Notes to the Consolidated Financial Statements (Continued)

27. TRADE AND OTHER RECEIVABLES (Continued)

Ageing of trade receivables which are past due but not impaired

	2016 RMB'000	2015 RMB'000
0 to 30 days	9,228	17,440
31 to 60 days	21,793	31,421
61 to 90 days	39,310	39,797
91 to 180 days	186,693	14,443
181 to 365 days	78,953	22,999
1 to 2 years	44,320	20,697
	380,297	146,797

Movement in the allowance for doubtful debts of trade receivables

2016	2015
IB'000	RMB'000
31,354	65,223
37,866	16,131
47,837)	_
13,636)	_
57	
57 804	81,354

Movement in the allowance for doubtful of other receivables

	2016 RMB'000	2015 RMB'000
1 January	64,519	47,468
Impairment loss recognized on other receivables	345,915	24,083
Reversal of impairment loss recognized on other receivables	(28,065)	(7,032)
31 December	382,369	64,519

27. TRADE AND OTHER RECEIVABLES (Continued)

Movement in the allowance for doubtful of other receivables (Continued)

Included in the allowance for doubtful debts are individually fully impaired trade receivables and other receivables with an aggregate balance of RMB101,084,000 (2015: RMB81,354,000) and RMB367,693,000 (2015: RMB64,519,000), respectively which have been placed under liquidation or in severe financial difficulties.

Trade and other receivables that were denominated in United States Dollar ("USD"), Hong Kong Dollar ("HKD"), EURO ("EUR") and Japanese Yen ("JPY"), foreign currencies other than functional currencies of the relevant group entities, were retranslated to RMB and stated for reporting purpose as:

	As at 31 Dec	As at 31 December	
	2016	2015	
	RMB'000	RMB'000	
USD	114,405	174,077	
HKD	1,757	1,589	
EUR	108,027	185,643	
JPY	10,737	123,267	

28. TRANSFERS OF FINANCIAL ASSETS

148

The Group has discounted certain bills receivables to banks and transferred certain bills receivables to its suppliers to settle its payables through endorsing the bills to its suppliers, both with full recourse. The Group has derecognized these bills receivables and the payables to suppliers in their entirety as in the opinion of the directors of the Company, the Group has transferred substantially all the risks and rewards of ownership of these bills and has discharged its obligation of the payables to its suppliers under the relevant PRC practice, rule and regulations. In the opinion of the directors of the Company, the Group has limited exposure in respect of the settlement obligation of these bills receivable under relevant PRC rules and regulations should the issuing banks fail to settle the bills on maturity date. The Group considered the issuing banks of the bills are of good credit quality and the non-settlement of these bills by the issuing banks on maturity is not probable.

As at 31 December 2016, the Group's maximum exposure to loss and cash outflow, which is same as the amount payable by the Group to collecting banks or the suppliers in respect of the discounted bills and endorsed bills, should the issuing banks fail to settle the bills on maturity date, amounted to RMB31,251,000 and RMB1,398,018,000 (2015: RMB15,000,000 and RMB1,107,629,000), respectively.

All the bills receivables discounted to banks or endorsed to suppliers of the Group have a maturity date of less than six months from the end of the reporting period in both years.

29. PREPAYMENTS TO SUPPLIERS

As at 31 December 2016, prepayments to suppliers included advance of RMB554,794,000 (net of allowance for doubtful debts of RMB12,896,000) (2015: RMB497,648,000 (net of allowance of doubtful debt of RMB6,106,000)) to certain suppliers as deposits for raw material purchases. The entire amount is expected to be utilized within the next twelve months after the end of the reporting year.

30. AMOUNTS DUE FROM ASSOCIATES AND A JOINT VENTURE

The amount dues from associates and a joint venture were trade related, and the credit period granted by the Group to the associates and the joint venture was 90–180 (2015: 90–180) days. Balances as at 31 December 2016 were all aged within 90 (2015: 90) days based on the invoice date and the balance as at 31 December 2015 was subsequently fully settled during the year ended 31 December 2016.

31. PLEDGED BANK DEPOSITS/RESTRICTED BANK DEPOSITS/BANK BALANCES AND CASH

Pledged bank deposits and restricted bank deposits represents deposits pledged to banks to secure short-term banking facilities granted to the Group and are therefore classified as current assets.

The ranges of interest rate of the Group's pledged bank deposits and restricted bank deposits are as follows:

	As at 31 De	As at 31 December	
	2016	2015	
	RMB'000	RMB'000	
Interest rate:			
Fixed rate	1.50%-2.00%	1.50%-3.50%	
Variable rate	0.00%-0.35%	0.00%-0.35%	

The pledged bank deposits and restricted bank deposits will be released upon the settlement of relevant bank borrowings and short-term banking facilities.

Bank balances carry interest at market rates ranging from 0.00%-0.35% (2015: 0.00% to 0.35%) per annum.

31. PLEDGED BANK DEPOSITS/RESTRICTED BANK DEPOSITS/BANK BALANCES AND CASH (Continued)

Bank balances and cash, restricted bank deposits and pledged bank deposits that were denominated in USD, HKD, EUR and JPY, foreign currencies other than functional currencies of the relevant group entities, were re-translated to RMB and stated for reporting purpose as:

	As at 31 De	As at 31 December	
	2016	2015	
	RMB'000	RMB'000	
USD	64,080	194,625	
НКD	1,352,811	30,360	
EUR	56,862	107,001	
JPY	157,316	89,235	

Certain bank balances and cash, restricted bank deposits and pledged bank deposits of the Group of approximately RMB1,406,139,000 (2015: RMB2,337,921,000) were denominated in RMB which is not freely convertible currency in the international market. The exchange of RMB is determined by the Government of the PRC and the remittance of these funds out of the PRC is subject to exchange restriction imposed by the Government of the PRC.

32. TRADE AND OTHER PAYABLES

	As at 31 December	
	2016	2015
	RMB'000	RMB'000
Trade payables	1,079,427	998,234
Bills payables	720,898	643,334
Payables for acquisition of property, plant and equipment	120,071	119,63
Payables for EPC of solar power plants (note i)	2,359,083	3,132,82
Other tax payables	22,390	21,41
Amounts due to independent third parties (note ii)	566,714	132,81
Tendering deposits received	59,266	47,24
Accrued expense	339,451	302,78
Accrued payroll and welfare	98,216	90,82
Consideration received in advance and related accrued interest (note iii)	274,700	650,00
Consideration payable for acquisition of subsidiaries (notes (iv) and 47)	55,712	68,12
Consideration payable for acquisition of Suniva (note 22)	—	6,49
Others	44,767	39,74
	5,740,695	6,253,450
		., ., .

32. TRADE AND OTHER PAYABLES (Continued)


Notes:

- (i) Amount represented payables incurred for EPC of solar power plants. The amounts would be repayable within 12 months after the end of the reporting year and such amounts were therefore classified as current liabilities at the end of the reporting year.
- (ii) Except for the amount of RMB206,000,000 (2015: nil) carried interest of 4.35% per annum, the amount is non-trade in nature and is unsecured, interest free and repayable on demand.
- (iii) On 16 December 2015, the wholly-owned subsidiaries of the Company, including Jiangxi Shunfeng Photovoltaic Investment Co. Ltd. ("Jiangxi Shunfeng"), Shanghai Shunneng Investment Co., Ltd. ("Shanghai Shunneng") Jiangsu Changshun Xinhe New Energy Co., Ltd. ("Jiangsu Changshun") and Chongqing Future Investment Co., Ltd. ("Chongqing Future"), an independent third party, entered into a sale and purchase agreement, pursuant to which the Group agreed to dispose of its entire equity interest in Jiangsu Changshun and nine subsidiaries (the "Nine Disposal Entities"), which were engaged in the construction, development and operation of different photovoltaic projects and power plants in different provinces in the PRC, to Chongqing Future for a total cash consideration of RMB1,199,600,000 to be settled in three instalments and subject to certain conditions precedent and price adjustment mechanism (the "2015 Proposed Disposal").

Further details of the Repurchase Undertaking and Profit Guarantee were set out in the Company's announcement published on 17 December 2015.

As part of the transaction, the Group also entered into a management contract with Chongqing Future ("Management Contract"), pursuant to which the management team of the Nine Disposal Entities, which continued to be appointed by the Group for a period of four years till the end of the Profit Guarantee Period, is responsible for the management and operation of the nine solar power plant projects held by the Nine Disposal Entities, (including all the decisions of their relevant activities), and the Group in return would receive a fixed amount of management fee and entitled to certain variable amount of return, determined based on the performance of the Nine Disposal Entities. In the opinion of the directors, the Group is still able to control the Nine Disposal Entities. In addition, the 2015 Proposed Disposal was also subject to the fulfilment of certain conditions precedent (including to obtain necessary permits related to the development of the solar power plants, consents and approvals from the relevant government authorities) prior to the payment due date of the second instalment of the cash consideration on 30 September 2016, the 2015 Proposed Disposal was considered as incomplete as at 31 December 2015.

Therefore, taking into account that the Group still retain the power to control Jiangsu Changshun and the Nine Disposal Entities via the Management Contract, the carrying value of the net assets of Jiangsu Changshun and the Nine Disposal Entities were still consolidated by the Group. However, since the Group has already transferred the legal ownership in respect of the entire equity interests of Jiangsu Changshun and the Nine Disposal Entities to Chongqing Future on 18 December 2015, in the opinion of the directors, the Group's entire interests in them should be accounted for as non-controlling interests since then.



32. TRADE AND OTHER PAYABLES (Continued)

Notes: (Continued)

(iii) (Continued)

As at 31 December 2015, the Group received the first instalment of RMB650,000,000 and was accounted as consideration received in advance, accordingly.

On 21 June 2016, an agreement to terminate the 2015 Proposed Disposal (the "Termination Agreement") was entered into with immediate effect, as certain conditions precedent were expected not to be fulfilled on or before 31 December 2016. Pursuant to the Termination Agreement, the Group shall return the consideration received in advance of RMB650,000,000 together with the interest calculated at 9% per annum from 21 December 2015 within one year after execution of the Termination Agreement. The legal ownership in respect of the 100% entire equity interest of Jiangsu Changshun and the Nine Disposal Entities will be transferred back to the Group after the repayment of

- (a) the entire amount of the consideration received in advance of RMB650,000,000 together with the relevant interest calculated at 9% per annum by the Group to Chongqing Future; and
- (b) the outstanding balance of the borrowings of RMB500,000,000 as at 31 December 2016, together with the relevant interest calculated at 10% per annum by the Group to Chongqing International Trust Inc. (重慶國際信託股份有限公司) ("Chongqing Trust"), a fellow subsidiary of Chongqing Future.

As at 31 December 2016, in respect of the balance of borrowings of RMB500,000,000 (2015: RMB500,000,000) obtained from Chongqing Trust, the Company, certain of its subsidiaries and a substantial shareholder of the Company have provided joint guarantee in favour of Chongqing Trust and the Group's equity interests in certain subsidiaries have also been pledged to Chongqing Trust as to secure these borrowings. The original term of such borrowings was due on 30 September 2016, and it was extended by a supplementary agreement to 30 June 2017.

RMB419,760,000 including the related accumulated interest of RMB42,689,000 was returned during the year ended 31 December 2016, and the remaining RMB272,926,000 together with the unsettled accumulated interest of RMB1,774,000 accrued as at 31 December 2016 and the future interest up to the date of the said payment are expected to be returned within one year after the execution of the Termination Agreement. As at 31 December 2016, the legal ownership in respect of the entire equity interest of Jiangsu Changshu has not yet been transferred back to the Group, and the Group's entire interests in Jiangsu Changshun and the Nine Disposal Entities were continued to be accounted for as non-controlling interests and the related loss for the period amounting to RMB2,020,000 had been transferred from accumulated losses to non-controlling interests as at 31 December 2016.

(iv) The amounts mainly resulted from the Group's acquisition of solar power plants and were unsecured, interest-free and repayable upon completion of the development of solar power plants.

The credit period on purchases of goods is 0 to 180 days (2015: 0 to 180 days) and certain suppliers allow longer credit period on a case-by-case basis.

The following is an aged analysis of the trade payable presented based on the invoice date at the end of the reporting period:

	As at 31 December	
	2016	2015
	RMB'000	RMB'000
Age		
0 to 30 days	157,834	260,398
31 to 60 days	465,352	169,998
61 to 90 days	103,403	89,684
91 to 180 days	65,381	120,820
Over 180 days	287,457	357,334
	1,079,427	998,234

32. TRADE AND OTHER PAYABLES (Continued)

The following is an aged analysis of bills payable presented based on issue date at the end of the reporting period:

	As at 31 Dec	As at 31 December	
	2016	2015	
	RMB'000	RMB'000	
Age			
0 to 30 days	139,859	100,282	
31 to 60 days	151,000	160,309	
61 to 90 days	141,690	31,657	
91 to 180 days	288,349	351,086	
	720,898	643,334	

The trade and other payables denominated in USD, HKD, JPY, EUR and GBP the foreign currencies other than functional currency of the relevant group entities, were re-translated in RMB and stated for reporting purposes as:

	As at 31 Dec	As at 31 December	
	2016	2015	
	RMB'000	RMB'000	
USD	91,644	432,975	
НКD	7,914	2,928	
JPY	103,128	71,010	
EUR	31,475	36,713	
GBP	27,488	14,763	

33. CUSTOMERS' DEPOSITS RECEIVED

Customers' deposits received are unsecured, interest-free and will be settled by the delivery of products by the Group. At the end of the reporting year, the directors of the Company estimate that the amount of customers' deposits received that is expected to be settled by the delivery of products of the agreed contract quantity in the next twelve months and therefore such amount is classified as current liabilities at the end of the reporting year.

34. AMOUNT DUE TO A JOINT VENTURE

The amount due to a joint venture was trade related, unsecured and interest-free, and the credit period on provision of solar power plant operation and maintenance services is 30 days. Balance as at 31 December 2016 was all aged within 90 days based on the invoice date.

35. OBLIGATIONS UNDER FINANCE LEASES

	As at 31 Dec	As at 31 December	
	2016	2015	
	RMB'000	RMB'000	
Analyzed for reporting purposes as:			
Current liabilities	41,597	48,123	
Non-current liabilities	105,170	132,638	
	146,767	180,761	

It is the Group's policy to lease certain of its buildings and machineries under finance leases. The original lease terms ranged from 4 to 12 year (2015: 4 to 12 years) and the corresponding interest rate is ranging from 4.62% to 9.15% (2015: 4.62% to 10.06%) per annum.

	Minimum lease As at 31 Dec		Present valı minimum lease p As at 31 Dece	payments
	2016	2015	2016	2015
	RMB'000	RMB'000	RMB'000	RMB'000
Amounts payable under finance leases:				
Repayable on demand or within one year In more than one year but not more than	52,308	62,772	41,597	48,123
two years	43,647	44,197	35,752	32,347
In more than two years but not more than				
five years	75,074	115,363	69,418	100,291
	171,029	222,332	146,767	180,761
Less: future finance charges	(24,262)	(41,571)	N/A	N/A
Present value of lease obligations	146,767	180,761	146,767	180,761
Less: Amount due for settlement within 12				
months (shown under current liabilities)			(41,597)	(48,123
Amount due for settlement after 12 months				
(shown under non-current liabilities)			105,170	132,638
The Group's obligations under finance leases a	re secured by the le	ssor's charge ov	er the leased assets.	

15



36. PROVISIONS

	Warranty provision RMB'000 (note a)	Financial guarantee RMB'000 (note b)	Provision on legal claims RMB'000 (note c)	Total RMB'000
At 1 January 2015	612,487	118,976	_	731,463
Arising on acquisition of Lattice Power Group (as defined in note 46)	_	_	9,586	9,586
Provision for the year	40,879	_	43,083	83,962
Release for the year	_	(39,571)	_	(39,571)
Utilization of provision	(24,682)		_	(24,682)
At 31 December 2015	628,684	79,405	52,669	760,758
Provision for the year	44,960	228,250	9,085	282,295
Utilization of provision	(32,400)			(32,400)
Exchange adjustments	2,700		_	2,700
At 31 December 2016	643,944	307,655	61,754	1,013,353

Notes:

(a) The Wuxi Suntech Group's standard PV modules (excluding the standard PV modules produced by Suntech Power Japan Power Co., Ltd ("Suntech Japan"), were typically sold with a five-year warranty in terms of replacement and ten years in terms of defects in materials and workmanship. The Wuxi Suntech Group's standard PV modules also contain a 5, 12, 18 and 25-year standard warranty against declines of more than 5.0%, 10.0%, 15.0% and 20.0% of initial power generation capacity, respectively. Suntech Japan's standard PV modules sold in Japan are typically sold with a 10-year warranty in terms of replacement and repairing service for defects in materials and workmanship and a 25-year warranty against declines of more than 10.0% of initial peak power.

The warranty periods of Suntech Japan's building integrated photovoltaic ("BIPV") products vary depending on the nature and specification of each BIPV product. Additionally, a few of the customers have requested post-sales obligations. These obligations primarily consisted of (i) guaranteeing minimum system output for a certain period of time, normally less than five years, which requires Wuxi Suntech to compensate the customer for losses if the system output is lower than the minimum requirement; and (ii) providing certain post-sales system quality warranty in terms of replacement and repairing service for a certain period of time, normally less than five years. The Wuxi Suntech Group accrues warranty costs when recognizing revenue and recognizes such costs as a component of cost of sales. Warranty costs primarily consist of replacement costs for parts and materials and labor costs for maintenance personnel. Based on its best estimates of both future costs and the probability of incurring warranty claims, the Wuxi Suntech Group accrues for product warranties at approximately 1% of solar module sales and BIPV products. The Wuxi Suntech Group derives its estimates from a number of factors, including (1) an analysis of actual historical costs incurred in connection with its warranty claims, (2) an assessment of competitors' accrual and claim history, (3) changes in the market price of products required to be incurred to provide the warranty service, (i.e. the PV products) and (4) results from academic research, including industry-standard accelerated testing, and other assumptions that Wuxi Suntech believes to be reasonable under the circumstances.

The Wuxi Suntech Group's warranty provision is classified as current liabilities.

- (b) Prior to 1 January 2016, the amounts represented financial guarantee contracts provided by the Wuxi Suntech Group to its former related parties and independent third parties. During the year ended 31 December 2016, the Group provided financial guarantee for Suniva and in light of loss incurred, severe financial difficulty experienced by Suniva, and certain unfavourable factors expected by the management, the Company made full provision on the financial guarantee in respect of Suniva's additional bank borrowing raised during the year amounting to USD31,925,000 (equivalent to RMB221,466,000) and accounts payable amounting to USD1,000,000 (equivalent to RMB6,784,000) respectively.
 - On 1 September 2014, an independent third party, lodged a litigation against Wuxi Suntech. On 20 July 2015, court order for the first instance was made by the Jiangsu High People's Court that Wuxi Suntech is obliged to return the vendor payment of RMB206,000,000 and estimated penalty interest and termination fee totalling RMB43,083,000. The vendor payment of RMB206,000,000 was included in other payables as at 31 December 2016. During the year ended 31 December 2016, pursuant to the court order, additional provision on legal claims of RMB9,085,000 was made in respect of the penalties and interests on the principal amount. The Group was currently in the process of making a final appeal.

37. BORROWINGS

	As at 31 December	
	2016	2015
	RMB'000	RMB'000
Bank loans	5,949,017	7,958,002
Other loans (note (a))	5,476,210	1,673,807
	11,425,227	9,631,809
Secured	11,333,093	9,246,809
Unsecured	92,134	385,000
	11,425,227	9,631,809
Fixed-rate borrowings	6,536,468	4,975,883
Variable-rate borrowings	4,888,759	4,655,926
	11,425,227	9,631,809
Carrying amount repayable (note (b)):		
Within one year	3,010,351	2,473,211
More than one year, but not exceeding two years	4,237,953	2,791,676
More than two years, but not exceeding five years	2,427,835	2,520,618
More than five years	1,749,088	1,846,304
	11,425,227	9,631,809
Less: amounts repayable within one year shown under current liabilities	(3,010,351)	(2,473,211)
Amounts shown under non-current liabilities	8,414,876	7,158,598

Notes:

(b)

(a) As at 31 December 2016, the Group had other loans from seventeen (2015: nine) independent third parties totalling RMB5,476,210,000 (2015: RMB1,673,807,000) which were secured, carried interest at fixed interest rate ranging from 5.4% to 11.8% (2015: 5.4% to 11.8%) per annum.

Specifically, as at 31 December 2016, included in the other loans was a borrowing of HKD2,500,000,000 (equivalent to RMB2,236,250,000) advanced from Sino Alliance, which was carried interest at 8.5% per annum and repayable on 21 December 2018. The Group has pledged its 100% equity interests in certain of its subsidiaries including Wuxi Suntech Power Co. Ltd., Jiangsu Shunfeng Photovoltaic Technology Co., Ltd., and Shunfeng Photovoltaic Holdings Limited, and properties, plant and equipments of Wuxi Suntech Power Co., Ltd with carrying amounts of RMB987,611,000 as to obtain this advance. In addition, the borrowing of HKD2,500,000,000 was guaranteed by the Company.

The amounts due are based on scheduled repayment dates set out in the loan agreements.

37. BORROWINGS (Continued)

The ranges of effective interest rate of the Group's interest-bearing borrowings are as follows:


	As at 31 December	
	2016	2015
	RMB'000	RMB'000
Effective interest rate:		
Fixed rate borrowings	3.50% to 11.00%	3.50% to 11.80%
Variable rate borrowings	2.90% to 8.20%	4.41% to 8.20%

At 31 December 2016 and 2015, the Group had variable-rate borrowings which carried interest based on the benchmark interest rate issued by the People's Bank of China ("PBOC"). Interest was reset every one month, three months or one year.

The unsecured bank borrowings of approximately RMB92,134,000 (2015: RMB385,000,000) at 31 December 2016 were guaranteed by independent third parties.

The borrowings denominated in HKD, EUR and JPY, the foreign currency other then functional currency of the relevant group entities, were re-translated in RMB and stated for reporting purposes as:

	As at 31 Dec	As at 31 December	
	2016	2015	
	RMB'000	RMB'000	
НКD	3,100,071	1,072,384	
EUR	103,836	138,739	
JPY	231,145	113,353	



38. DEFERRED INCOME

	As at 31 December	
	2016	2015 RMB'000
	RMB'000	
Government grants (note (a))	63,561	73,483
	63,561	73,483
Analyzed for reporting purpose as:		
Current liabilities	11,505	8,092
Non-current liabilities 52,056	52,056	65,391
	63,561	73,483

Note:

(a) During the year, the Group received a government subsidy of approximately RMB2,972,000 (2015: RMB38,329,000) mainly related to compensation for acquisition of plant and equipment. The amount is treated as deferred income and amortized to income over the useful lives of related assets upon the machineries are ready for their intended use and depreciation commences.

39. DERIVATIVE FINANCIAL LIABILITIES

	2016 RMB'000	2015 RMB'000
Derivative instrument arising from the acquisition of Suniva	_	251,877
Warrants liabilities arising from acquisition of Lattice Power Group	7,733	262,662
	7,733	514,539

For the year ended 31 December 2016, change in fair value for the derivative financial instrument arising from acquisition of Suniva and Lattice Power Group was RMB95,401,000 (2015: RMB16,825,000) and RMB254,929,000 (2015: RMB4,704,000), respectively, totalling RMB350,330,000 (2015: RMB21,529,000) credit to "other gains and losses and other expenses" in profit or loss.

H

Notes to the Consolidated Financial Statements (Continued

39. DERIVATIVE FINANCIAL LIABILITIES (Continued)

Derivative instrument arising from the acquisition of Suniva

The derivative instrument arising from the acquisition of Suniva represents the Total Consideration Shares to be issued arising from the Adjustment Mechanism as set out in note 22.

The fair values of the derivative instrument arising from the acquisition of Suniva were calculated using the Monte Carlo Simulation model. The inputs into the model on 31 December 2015 were as follows:

Valuation date	31 December 2015
Maturity Date	11 January 2016
Number of Fixed Consideration shares	70,928,000
Spot Price (HKD/share)	1.97
Trigger Price (HKD/share)	5.00
Floor Price (HKD/share)	2.88
Risk Free Rate	0.04%
Dividend Yield	0.00%
Volatility	67.55%

Expected volatility is estimated as the historical volatility of the comparable companies derived by the daily stock prices for a period with length commensurate to 6 month as of the valuation date.

On 11 March 2016, a total number of 123,138,889 new ordinary shares of the Company were allotted and issued by the Company in respect of the Total Consideration Shares. The fair value of the ordinary shares of the Company, determined using the market price as published by the Hong Kong Stock Exchange on 11 March 2016, amounted to HKD1.52 (equivalent to RMB1.27) each, totalling HKD187,171,000 (equivalent to RMB156,476,000). Upon the issue of total consideration shares on 11 March 2016, gain on changes in fair value of RMB95,401,000 during the year ended 31 December 2016 was recognized in "other gains and losses and other expenses" while the corresponding share capital and share premium was credited by RMB1,030,000 and RMB155,446,000, totalling RMB156,476,000 accordingly.

Warrants liabilities arising from acquisition of Lattice Power Group

In connection with the acquisition of Lattice Power Group by the Group as set out in note 46, the Company and certain existing shareholders of Lattice Power Corporation entered into a warrants subscription agreement pursuant to which Lattice Power Group agreed to issue, and the Company and certain existing shareholders of Lattice Power Corporation agreed to subscribe for the Series E Warrants convertible into 84,149,220 and 21,980,142 shares of Lattice Power Corporation at a nominal consideration of USD0.001 per share respectively, exercisable at the discretion of the Company and certain existing shareholders of Lattice Power Corporation.

39. DERIVATIVE FINANCIAL LIABILITIES (Continued)

Warrants liabilities arising from acquisition of Lattice Power Group (Continued)

The exercise price for the Series E Warrants shall be HKD41.56 (equivalent to RMB37.18 (2015: RMB32.80)) per share, subject to adjustment in the event of changes in the number of shares of Lattice Power Corporation by reason of share dividends, splits, recapitalisations, reclassifications, combinations or exchanges of shares, separations, reorganisations or liquidations. The Series E Warrants shall be exercisable, in whole or in part, during the term from 6 August 2015 to 5 August 2025 and was therefore classified as current liabilities, accordingly.

Series E Warrants are financial liabilities classified and designated as at fair value through profit or loss ("FVTPL") on initial recognition. The fair values of the Series E Warrants were calculated using the Binomial model. The inputs into the model on 31 December 2016 and 31 December 2015 were as follows:

Valuation date	31 December 2016	31 December 2015
Applicable share value (RMB)	21.72	30.92
Exercise price (RMB)	37.18	32.80
Expected volatility	53.54%	53.86%
Expected life	8.6 years	9.6 years
Risk-free rate	2.99%	2.82%
Expected dividend yield	0.00%	0.00%

The applicable share value was estimated based on the estimated share value of Lattice Power Corporation.

Expected volatility was determined by using the average annualised historical stock price volatilities of comparable companies as of the valuation date.

For the year ended 31 December 2016, gain on changes in fair value of RMB254,929,000 (2015: nil) in respect of these warrant liabilities was credited to "other gain and losses and other expenses" in profit or loss.



40. CONVERTIBLE BONDS

(i)

(a) First CB (as defined below)

On 28 February 2013, the Company issued convertible bonds at par to Peace Link Services Limited ("Peace Link"), with principal amount of HKD449,400,000 (equivalent to RMB356,660,000) ("First CB"). The First CB bears no interest and is denominated in HKD with a conversion period of 20 years from the issue date and can be converted into ordinary shares of the Company at HKD0.214 per share, subject to the anti-dilution adjustments and certain events such as share consolidation, share subdivision, capitalisation issue, capital distribution, rights issue and other equity or equity derivative issues.

The holder(s) has the right to require the Company to redeem the outstanding convertible bond at an amount equals to the principal amount of the First CB prior to the twentieth anniversary of the date of issue of the First CB (the "First CB Maturity Date") in the following manner:

- (i) up to 5% of the aggregate amount of the First CB, i.e. HKD22,470,000, during the period from the first anniversary of the date of issue of the First CB to the fifth anniversary of the date of issue of the First CB;
- subject to (i) above, up to 10% of the aggregate amount of the First CB, i.e. HKD44,940,000, during the period from the fifth anniversary of the date of issue of the First CB to the tenth anniversary of the date of issue of the First CB; and
- (iii) up to 100% of the aggregate amount of the First CB during the period from the date after the tenth anniversary of the date of issue of the First CB to the First CB Maturity Date.

The Company has the right to redeem the outstanding First CB at an amount equals to the principal amount of the First CB prior to the First CB Maturity Date in the following manner:

- (i) up to 5% of the aggregate amount of the First CB, i.e. HKD22,470,000, during the period from the first anniversary of the date of issue of the First CB to the fifth anniversary of the date of issue of the First CB;
- subject to (I) above, up to 10% of the aggregate amount of the First CB, i.e. HKD44,940,000, during the period from the fifth anniversary of the date of issue of the First CB to the tenth anniversary of the date of issue of the First CB; and
- (iii) up to 100% of the aggregate amount of the First CB during the period from the date after the tenth anniversary of the date of issue of the First CB to the First CB Maturity Date.

On 19 September 2013, the Company signed a supplementary agreement ("Supplementary Agreement") with the holders of the First CB, which modified the original terms of the First CB as follows:

the outstanding of the First CB would be redeemed or repaid in RMB using pre-determined fixed rate of exchange of RMB1.00 to HKD1.26; and

40. CONVERTIBLE BONDS (Continued)

(a) First CB (as defined below) (Continued)

(ii) the First CB can be converted into ordinary shares of the Company at HKD0.214 using pre-determined fixed rate of exchange of RMB1.00 to HKD1.26 while the principal extinguished upon conversion would be calculated using pre-determined fixed rate of exchange of RMB1.00 to HKD1.26.

The First CB was designated as financial liabilities at FVTPL upon initial recognition on 28 February 2013. The First CB was subsequently measured at fair value with changes in fair value recognised in profit or loss up to 19 September 2013. Upon the modification on 19 September 2013 as mentioned above, the original financial liability was extinguished and the fair value of the First CB on 19 September 2013 had been split into liability component and equity conversion component. At modification, the fair value of the liability component was calculated by using a market interest rate for an equivalent non-convertible bond while the equity conversion component was estimated using binomial option pricing model and was included in equity as "convertible bonds equity reserve". The liability component after modification was subsequently measured at amortized costs using the effective interest rate method while the equity conversion component remains in equity until the conversion option is exercised. The effective interest rate of the liability component which was measured at amortized costs was 26.31% per annum.

During the year ended 31 December 2015, principal sum of HKD350,000,000 of the First CB was converted by the bond holder to 371,028,037 ordinary shares of the Company.

The movements of the components of First CB during the current year are set out below:

	Liability component at	Convertible bonds option	
	amortised cost	reserve	Total
	RMB'000	RMB'000	RMB'000
AL 1 L 2015	10.077	1 705 000	1 70/ 00/
At 1 January 2015	60,266	1,725,830	1,786,096
Effective interest expense charged for the year	10,355	—	10,355
Converted during the year	(14,005)	(374,402)	(388,407)
At 1 January 2016	56,616	1,351,428	1,408,044
Effective interest expense charged for the year	11,939		11,939
At 31 December 2016	68,555	1,351,428	1,419,983

As at 31 December 2016, RMB17,833,000 (2015: RMB17,833,000) of the First CB was classified as current liability as the early redemption option gives the holder the right to require the Company to redeem 5% of the First CB on demand.



40. CONVERTIBLE BONDS (Continued)

(b) Second CB (as defined below)

On 19 August 2013, the Company issued convertible bonds at par to Peace Link with principal amount of HKD930,500,000 (equivalent to RMB738,492,000 as calculated using pre-determined fixed rate of exchange of RMB1.00 to HKD1.26) ("Second CB"). The Second CB bears fixed interest rate on 8% per annum with interest to be paid annually in arrears at RMB using pre-determined fixed rate of exchange of RMB1.00 to HKD1.26. The Second CB is with a conversion period of 10 years from the issue date and can be converted into ordinary shares of the Company at HKD0.922 with pre-determined fixed rate of exchange of RMB1.00 to HKD1.26, subject to the anti-dilution adjustments and certain events such as share consolidation, share subdivision, capitalization issue, capital distribution, rights issue and other equity or equity derivative issues. The principal extinguished upon conversion and the corresponding unpaid interest to be distributed would be calculated using pre-determined fixed rate of exchange of RMB1.00 to HKD1.26.


The holder(s) of the Second CB has the right to require the Company to redeem the outstanding Second CB at an amount equals to the principal amount of the Second CB prior to the tenth anniversary of the date of issue of the Second CB (the "Second CB Maturity Date") in the following manner:

- up to 20% of the aggregate amount of the Second CB, i.e. HKD186,100,000, during the period from the first anniversary of the date of issue of the Second CB to the fifth anniversary of the date of issue of the Second CB; and
- (ii) up to 100% of the aggregate amount of the Second CB during the period from the date after the fifth anniversary of the date of issue of the Second CB to the Second CB Maturity Date.

The Company has the right to redeem the outstanding Second CB at an amount equals to the principal amount of the Second CB prior to the Second CB Maturity Date in the following manner:

- up to 20% of the aggregate amount of the Second CB, i.e. HKD186,100,000, during the period from the first anniversary of the date of issue of the Second CB to the fifth anniversary of the date of issue of the Second CB; and
- (ii) up to 100% of the aggregate amount of the Second CB during the period from the date after the fifth anniversary of the date of issue of the Second CB to the Second CB Maturity Date.

The outstanding Second CB would be redeemed or repaid in RMB using pre-determined fixed rate of exchange of RMB1.00 to HKD1.26.



40. CONVERTIBLE BONDS (Continued)

(b) Second CB (as defined below) (Continued)

The Second CB contained two components, liability and equity elements. The initial fair value of the liability component and the equity conversion component was determined based on net proceeds at issuance. The fair value of the liability component was calculated by using a market interest rate for an equivalent non-convertible bond. The residual amount, representing the value of the equity conversion component, was included in equity as "convertible bonds equity reserve". The liability component was subsequently measured at amortized cost using the effective interest rate method. The effective interest rate of the Second CB is 20.67% per annum.

During the year, principal sum of HKD100,000,000 (2015: HKD362,000,000) of the second CB was converted by the bond holder to 108,459,869 (2015: 392,624,726) ordinary shares of the Company.

The movement of the components of the Second CB during the current year are set out below:

	Liability component at amortised cost RMB'000	Convertible bonds equity reserve RMB'000	Total RMB'000
Correing amount at 1 January 2015	424.074	235,295	970 140
Carrying amount at 1 January 2015 Effective interest expense charged for the year	634,874 90,021	230,270	870,169 90,021
Converted during the year	(232,331)	(91,539)	(323,870)
Coupon interest paid during the year	(110,066)	(71,337)	(110,066)
At 31 December 2015	382,498	143,756	526,254
Effective interest expense charged for the year	57,821	_	57,821
Converted during the year	(72,176)	(25,287)	(97,463)
Coupon interest paid during the year	(29,811)	_	(29,811)
At 31 December 2016	338,332	118,469	456,801

As at 31 December 2016, RMB147,699,000 (2015: RMB147,699,000) of the Second CB was classified as current liability as the early redemption option gives the holder the right to require the Company to redeem 20% of the Second CB on demand.



40. CONVERTIBLE BONDS (Continued)

(c) Third CB (as defined below)

On 16 April 2014, the Company issued convertible bonds at par to Peace Link and other independent third parties with aggregate principal amount of HKD3,580,000,000 (equivalent to RMB2,841,270,000 as calculated using pre-determined fixed rate of exchange of RMB1.00 to HKD1.26) ("Third CB"). The Third CB bears no interest with a conversion period of 10 years from the issue date and can be converted into ordinary shares of the Company at HKD3.58 with pre-determined fixed rate of exchange of RMB1.00 to HKD1.26, subject to the anti-dilution adjustments and certain events such as share consolidation, share subdivision, capitalization issue, capital distribution, rights issue and other equity or equity derivative issues. The principal extinguished upon conversion and the corresponding unpaid interest to be distributed would be calculated using pre-determined fixed rate of eXCHANGE of RMB1.00 to HKD1.26.


The holder(s) of the Third CB has the right to require the Company to redeem the outstanding Third CB at an amount equals to the principal amount of the Third CB prior to the tenth anniversary of the date of issue of the Third CB (the "Third CB Maturity Date") in the following manner:

- up to 20% of the aggregate amount of the Third CB, i.e. HKD716,000,000, during the period from the first anniversary of the date of issue of the Third CB to the fifth anniversary of the date of issue of the Third CB; and
- (ii) up to 100% of the aggregate amount of the Third CB during the period from the date after the fifth anniversary of the date of issue of the Third CB to the Third CB Maturity Date.

The Company has the right to redeem the outstanding Third CB at an amount equals to the principal amount of the Third CB prior to the Third CB Maturity Date in the following manner:

- up to 20% of the aggregate amount of the Third CB, i.e. HKD716,000,000, during the period from the first anniversary of the date of issue of the Third CB to the fifth anniversary of the date of issue of the Third CB; and
- (ii) up to 100% of the aggregate amount of the Third CB during the period from the date after the fifth anniversary of the date of issue of the Third CB to the Third CB Maturity Date.

The outstanding Third CB would be redeemed or repaid in RMB using pre-determined fixed rate of exchange of RMB1.00 to HKD1.26.



40. CONVERTIBLE BONDS (Continued)

(c) Third CB (as defined below) (Continued)

The Third CB contained two components, liability and equity elements. The initial fair value of the liability component and the equity conversion component was determined based on net proceeds at issuance. The fair value of the liability component was calculated by using a market interest rate for an equivalent non-convertible bond. The residual amount, representing the value of the equity conversion component, was included in equity as "convertible bonds option reserve". The liability component was subsequently measured at amortized cost using the effective interest rate method. The effective interest rate of the Third CB is 21.31% per annum.

The movements of components of the Third CB during the current year are set out below:

	Liability component at amortised cost RMB`000	Convertible bonds equity reserve RMB'000	Total RMB'000
Carrying amount at 1 January 2015	282,734	904,971	1,187,705
Effective interest expense charged for the year	60,264	_	60,264
At 31 December 2015	342,998	904,971	1,247,969
Effective interest expense charged for the year	73,330		73,330
At 31 December 2016	416,328	904,971	1,321,299

Note: Subsequently on 1 September 2014, each of the Third CB holders issued a commitment confirmation letter to the Company individually and confirmed that they would not exercise the early redemption right but retain the share conversion right till the Third CB Maturity Date. A deed of undertaking had also been subsequently drawn up and entered into by each of the Third CB holders confirming that all of them hereby irrevocably undertook to the Company that they would comply with the terms of the commitment confirmation letter, with effect from 1 September 2014.

Upon receipt of the commitment confirmation letter and the deed of undertaking from each of the Third CB holders on 1 September 2014, the directors of the Company considered that the expected future cash flows of the Third CB had been changed and the original estimate of the amortization period on the basis of the earliest date on which the entity can be required to pay (i.e., for a shorter period of 1 year and 5 years for the 20% and the remaining 80% of the aggregate amount of the Third CB, respectively) was no longer appropriate, and revised the estimate of the amortization period till Third CB Maturity Date (i.e., for a period of 10 years) accordingly.

The liability component of the Third CB was therefore re-measured on 1 September 2014 by discounting the revised estimated cash flows at the Third CB's original effective interest rate, and resulted in a change in carrying amount of the liability component of the Third CB by RMB992,024,000, which required the adjustment to be recognized in the profit or loss for the year ended 31 December 2014 in accordance with IAS39.



40. CONVERTIBLE BONDS (Continued)

current liability

(d) Fourth CB (as defined below)

On 16 June 2014, the Company issued convertible bonds at par to independent third parties with aggregate principal amount of HKD2,137,230,000 (equivalent to RMB1,696,214,000 as calculated using pre-determined fixed rate of exchange of RMB1.00 to HKD1.26) ("Forth CB"). The Forth CB bears interest rate of 4% per annum with interest to be paid semi-annually in arrears at RMB using pre-determined fixed rate of exchange of RMB1.00 to HKD1.26). The Forth CB") of 5 years from the issue date and can be converted into ordinary shares of the Company at HKD10.0 with pre-determined fixed rate of exchange of RMB1.00 to HKD1.26, subject to the anti-dilution adjustments and certain events such as consolidation, share subdivision, capitalisation issue, capital distribution, right issue and other equity or equity derivative issues.

The holders of the Fourth CB has the right to require the Company and the Company has the right to redeem the Fourth CB at an amount equals to the principal amount of the Fourth CB on the fifth anniversary of the date of issue of the Fourth CB.

The Forth CB would be redeemed or repaid in RMB using pre-determined fixed rate of exchange of RMB1.00 to HKD1.26.

The Fourth CB contained two components, liability and equity elements. The initial fair value of the liability component and the equity conversion component was determined based on the net proceeds at issuance. The fair value of the liability component was calculated by using a market interest rate for an equivalent non- convertible bond. The residual amount, representing the value of the equity conversion component, was included in equity as "convertible bonds equity reserve". The liability component was subsequently measured at amortized cost using the effective interest rate method. The effective interest rate of the Fourth CB is 19.72% per annum.

During the year ended 31 December 2015, principal sum of HKD842,000,000 of the Fourth CB was converted by the bond holder to 84,200,000 ordinary shares of the Company.

The movements of component of the Fourth CB during the current year are set out below:

	Liability component at amortised cost RMB'000	Convertible bonds equity reserve RMB'000	Total RMB'000
Carrying amount at 1 January 2015 Converted during the year Effective interest expense charged for the year Coupon interest paid during the year	735,308 (373,820) 89,071 (27,571)	649,777 (319,855) — —	1,385,085 (693,675) 89,071 (27,571)
At 31 December 2015	422,988	329,922	752,910
Effective interest expense charged for the year Coupon interest paid during the year	87,959 (27,572)		87,959 (27,572)
At 31 December 2016	483,375	329,922	813,297
As at 31 December 2016, RMB27,572,000 (2015: nil) of	the Fourth CB due wi	thin 12 months was	classified as

67

40. CONVERTIBLE BONDS (Continued)

(e) Fifth CB (as defined below)

On 28 November 2014, the Company issued convertible bonds at par to certain independent third parties with principal amount of HKD1,386,000,000 (equivalent to RMB1,100,000,000 as calculated using pre-determined fixed rate of exchange of RMB1.00 to HKD1.26) and on 27 January 2015, the Company issued second tranche of this convertible bonds, apart from the maturity date, with the same terms to another independent third party with principal amount of HKD350,000,000 (equivalent to RMB277,777,778 as calculated using pre-determined fixed rate of exchange of RMB1.00 to HKD1.26) (collectively referred to "Fifth CB"). The Fifth CB bears interest rate of 5% per annum with interest to be paid annually in arrears in RMB using pre-determined fixed rate of exchange of RMB1.00 to HKD1.26. The Fifth CB is with a conversion period of 3 years from the issue date and can be converted into ordinary shares of the Company at HKD7.0 with pre-determined fixed rate of exchange of RMB1.00 to HKD1.26, subject to the anti-dilution adjustments and certain events such as consolidation, share subdivision, capitalisation issue, capital distribution, right issue and other equity or equity derivative issues.

The holders of the Fifth CB has the right to require the Company and the Company has the right to redeem the Fifth CB at an amount equals to the principal amount of the Fifth CB on the third anniversary of the date of issue of the Fifth CB.

The Fifth CB would be redeemed or repaid in RMB using pre-determined fixed rate of exchange of RMB1.00 to HKD1.26.

The Fifth CB contained two components, relating to liability and equity. The initial fair value of the liability component and the equity conversion component was determined based on the net proceeds at issuance. The fair value of the liability component was calculated by using a market interest rate for an equivalent non-convertible bond. The residual amount, representing the value of the equity conversion component, was included in equity as "convertible bonds equity reserve". The liability component was subsequently measured at amortized cost using the effective interest rate method. The effective interest rate of the liability component of first tranche of the Fifth CB was 20.83%, while that of second tranche was 25.12%. Their respective maturity date was 28 November 2017 and 26 January 2018.

During the year ended 31 December 2015, principal sum of HKD350,000,000 of the Fifth CB was converted by the bond holder to 50,000,000 ordinary shares of the Company.

-

Notes to the Consolidated Financial Statements (Continued)

40. CONVERTIBLE BONDS (Continued)

(e) Fifth CB (as defined below) (Continued)

The movements of components of the Fifth CB during the current year are set out below:

	Liability component at	Convertible bonds equity	
	amortised cost	reserve	Total
	RMB'000	RMB'000	RMB'000
Carrying amount at 1 January 2015	750,730	345,292	1,096,022
Issued during the year	170,442	107,336	277,778
Issue cost	(2,572)	(1,595)	(4,167)
Converted during the year	(205,261)	(105,741)	(311,002)
Effective interest expense charged for the year	192,856	_	192,856
Coupon interest paid during the year	(55,000)	_	(55,000)
At 31 December 2015	851,195	345,292	1,196,487
Effective interest expense charged for the year	176,396	_	176,396
Coupon interest paid during the year	(55,000)	_	(55,000)
At 31 December 2016	972,591	345,292	1,317,883

As at 31 December 2016, RMB972,591,000 (2015: nil) of the Fifth CB due within 12 months was classified as current liability.

Liability component of the convertible bonds analyzed for reporting purpose as:

	As at 31 Dec	ember	
	2016	2015	
	RMB'000	RMB'000	
within one year classified as current liabilities	1,165,695	165,532	
in more than one year but not more than two years	220,414	878,767	
in more than two one year but not more than five years	428,232	630,615	
more than five years	464,840	381,381	
Total non-current liabilities	1,113,486	1,890,763	
	2,279,181	2,056,295	

41. BOND PAYABLES

On 10 November 2015, Shunfeng Photovoltaic Investment (China) Co., Ltd., a subsidiary of the Group, issued a 3-year corporate bond at par to certain independent third parties in the principal amount of RMB550,000,000. The corporate bond is unsecured but guaranteed by the Company, carried fixed interest of 7.8% (2015: 7.8%) per annum, and with the maturity date on 10 November 2018.

In addition, on 22 June 2016, Shunfeng Photovoltaic Investment (China) Co., Ltd issued a 2-year corporate bond at par to certain independent third parties in the principal amount of RMB450,000,000 and to Wuxi Suntech Power Co., Ltd, another subsidiary of the Group, in the principal amount of RMB50,000,000. The corporate bond is unsecured but guaranteed by the Company, carried fixed interest of 7.7% per annum, and with the maturity date on 22 June 2018. During the year ended 31 December 2016, principal amount of RMB30,000,000 of the corporate bond held by Wuxi Suntech Power Co., Ltd was transferred at par value to an independent financial institution.

As at 31 December 2016, an aggregate amount of arrangement fee totalling RMB17,905,000 (2015: RMB10,830,000) was included in the balance of bonds payable, and will be released to profit or loss as finance cost using the effective interest method over the bond period.

The proceeds from the bonds payable issued was used to finance the acquisition of property, plant and equipment, capital expenditure on solar power plants, and to fund working capital for general operation.

42. SHARE CAPITAL

Ordinary shares of HKD0.01 each.

Authorized:

	Number of shares	Amount HKD
At 1 January 2015, 31 December 2015 and 31 December 2016	10,000,000,000	100,000,000

H

Notes to the Consolidated Financial Statements (Continued)

42. SHARE CAPITAL (Continued)

Issued and fully paid:

	Number	
	of shares	Amount
		HKD
At 1 January 2015	2,792,392,625	27,923,927
Issue of new shares upon conversion of convertible bonds (note i and note iii) Consideration shares issued for acquisition of Lattice Power Group	897,852,763	8,978,527
(note ii and note iii)	392,307,045	3,923,070
At 31 December 2015	4,082,552,433	40,825,524
Issue of new shares upon conversion of convertible bonds (note i and note iii) Issue of Total Consideration Shares for the acquisition of Suniva	108,459,869	1,084,599
completed in 2015 (note iii and note iv)	123,138,889	1,231,389
At 31 December 2016	4,314,151,191	43,141,512
	As at 31 De	cember
	2016	2015
	RMB'000	RMB'000
Presented in the consolidated financial statements as	34,876	32,930

Notes:

 During the year, the Company issued and allotted 108,459,869 (2015: 897,852,763) ordinary shares of HKD0.01 each upon conversion of convertible bonds.

(ii) During the year ended 31 December 2015, for the acquisition of 59% equity interest in Lattice Power Group, the Company issued 392,307,045 new ordinary shares to the respective original shareholders of Lattice Power Group. Further details were set out in note 46.

(iii) The new shares issued rank pari passu with the existing shares for all respects.

(iv) During the year ended 31 December 2016, for the acquisition of 63.13% equity interest in Suniva completed in 2015, the Company issued 123,138,889 new ordinary shares in respect of the Total Consideration Shares on 11 March 2016 as set out in note 22.

43. NON-CONTROLLING INTERESTS

	Total
	RMB'000
At 1 January 2015	5,144
Total comprehensive income for the year	19,130
Recognition of share-based payment of Lattice Power Group	9,929
Arising on acquisition of Lattice Power Group (note 46)	374,736
Capital contribution from non-controlling shareholders	3,113
Eliminated on acquisition of additional interests in subsidiaries	[3,112]
Eliminated on disposal of subsidiaries	(60)
Proposed Disposal of Jiangsu Changshun and Nine Disposal Entities	1,134,981
At 31 December 2015	1,543,861
Total comprehensive expense for the year	(286,805)
Recognition of share-based payment of Lattice Power Group	23,655
Transfer of loss for the year in relation to Jiangsu Changshun and Nine Disposal Entities	
to non-controlling interests (note 32iii)	(2,020)
At 31 December 2016	1,278,691

The table below shows details of the non-wholly-owned subsidiary of the Group that has material non-controlling interests:

Nama of Cubaidiam	Principal place	interests and held by non	of ownership I voting rights -controlling	(Loss) profit	allocated to		nulated
Name of Subsidiary	of business	31/12/2016	rests 31/12/2015	non- control 31/12/2016 RMB'000	1/12/2015 RMB'000	non- control 31/12/2016 RMB'000	31/12/2015 RMB'000
Jiangsu Changshun and							
Nine Disposal Entities	The PRC	100%	100%	(2,020)	-	1,132,961	1,134,981
Lattice Power Group	The PRC	41%	41%	(289,599)	14,081	141,424	404,584

H

Notes to the Consolidated Financial Statements (Continued)

43 NON-CONTROLLING INTERESTS (Continued)

Summarised financial information in respect of Jiangsu Changshun and Nine Disposal Entities and Lattice Power Group is set out below. The summarised financial information below represents amounts before intragroup eliminations.

Jiangsu Changshun and Nine Disposal Entities	At 31 December 2016 RMB'000	At 31 December 2015 RMB'000
Current assets	1,218,482	1,137,397
Non-current assets	1,456,017	1,551,918
Current liabilities	(728,522)	(653,861)
Non-current liabilities	(813,016)	(900,473)
Equity attributable to owners of the Company	_	
Non-controlling interests	1,132,961	1,134,981
Jiangsu Changshun and Nine Disposal Entities		31 December 2016 RMB'000 (note)
Revenue		156,270
Cost of sales		(102,503)
Other income		388
Expenses		(56,175)
Loss for the year		(2,020)
Loss attributable to owners of the Company Loss attributable to the non-controlling interests		(2,020)
		(2,020)
Note: There was no significant transaction for the period from 18 December 2015, the date on v of Jiangsu Changshun and Nine Disposal Entities to Chongqing Future, to the year end presented, accordingly.		

43. NON-CONTROLLING INTERESTS (Continued)

	Year ended	
	31 December	
Jiangsu Changshun and Nine Disposal Entities (Continued)	2016	
	RMB'000	
Total comprehensive expense attributable to owners of the Company	_	
Total comprehensive expense attributable to the non-controlling interests	(2,020	
Total comprehensive expense for the period	(2,020	
Dividends paid to non-controlling interests		
Net cash inflow from operating activities	65,664	
Net cash outflow from investing activities	(560,369	
Net cash inflow from financing activities	36,238	
Net cash outflow	(458,467	

	At 31 December 2016	At 31 December 2015
Lattice Power Group	RMB'000	RMB'000
Current assets	387,059	631,924
Non-current assets	238,745	719,105
Current liabilities	(318,005)	(1,615,078)
Non-current liabilities	(32,831)	(42,430)
Equity attributable to owners of the Company	52,172	(293,672)
Non-controlling interests	222,796	(12,807)

43. NON-CONTROLLING INTERESTS (Continued)

Lattice Power Group	Year ended 31 December 2016 RMB'000	Period from 6 August 2015 to 31 December 2015 RMB'000
Revenue	279,974	146,030
Cost of sales	(281,408)	(131,023)
Other income (note)	1,289,145	76,118
Expenses	(713,136)	(56,373)
Profit for the period (note)	574,575	34,752
Profit attributable to owners of the Company Profit attributable to the non-controlling interests	341,757 232,818	20,671 14,081
	574,575	34,752
Other comprehensive income attributable to owners of the Company Other comprehensive income attributable to the non-controlling interests	4,087 2,784	8,593 5,838
Other comprehensive income for the period	6,871	14,431
Total comprehensive income attributable to owners of the Company Total comprehensive income attributable to the non-controlling interests	345,844 235,602	29,264 19,919
Total comprehensive income for the period	581,446	49,183
Dividends paid to non-controlling interests	-	_
Net cash inflow (outflow) from operating activities	61,037	(13,200)
Net cash outflow from investing activities	(56,824)	(60,977)
Net cash (outflow) inflow from financing activities	(29,700)	57,345
Effect of foreign exchange rate changes	3,371 (22,116)	14,431 (2,401)
Note: The amounts include the gain of RMB1,230,905,000 on changes in fair value of Series E Wa	arrants before intragroup elir	ninations for the year

44. INFORMATION OF THE STATEMENT OF FINANCIAL POSITION OF THE COMPANY

	As at 31 Dec	
	2016	201
	RMB'000	RMB'00
Non-current assets		
Investment in subsidiaries	326,169	994,43
Amounts due from subsidiaries	8,088,217	7,834,26
Current assets		
Other receivables	525	25
Bank balances and cash	10	51
	535	76
Current liabilities		
Convertible bonds	1,165,696	165,53
Other payables	34,904	133,47
Provision	228,250	
	1,428,850	299,01
Net current liabilities	(1,428,315)	(298,24
Total assets less current liabilities	6,986,071	8,530,45
Capital and reserves		
	34,876	
Share capital		32,93
Share capital Reserves	4,973,888	
	4,973,888 5,008,764	6,606,76
Reserves		6,606,76
Reserves Non-current liabilities	5,008,764	6,606,7 <i>6</i> 6,639,69
Reserves Non-current liabilities Convertible bonds	5,008,764	6,606,7 <i>6</i> 6,639,69
Reserves Non-current liabilities Convertible bonds	5,008,764	32,93 6,606,76 6,639,69 1,890,76
Reserves Non-current liabilities Convertible bonds	5,008,764	6,606,76 6,639,69
Reserves	5,008,764 1,113,486 863,821	6,606,7 <i>6</i> 6,639,69 1,890,76
Reserves Non-current liabilities Convertible bonds	5,008,764 1,113,486 863,821	6,606,7 <i>6</i> 6,639,69 1,890,76
Reserves Non-current liabilities Convertible bonds	5,008,764 1,113,486 863,821	6,606,7 <i>6</i> 6,639,69 1,890,76

H

Notes to the Consolidated Financial Statements (Continued)

44. INFORMATION OF THE STATEMENT OF FINANCIAL POSITION OF THE COMPANY (Continued)

The movement of the Company's reserves has set forth below:

	Convertible bonds				
	Share	Special		Accumulated	
	premium	reserve	reserve	deficits	Total
	RMB'000	RMB'000	RMB'000	RMB'000	RMB'000
At January 2015	2,714,189	233,968	3,861,165	(1,313,442)	5,495,880
Loss and total comprehensive expense for the year	_	_	_	(497,340)	(497,340)
Issue of Fifth CB (note 40(e))	_	_	107,336	_	107,336
Convertible bonds issue costs	_	_	(1,595)	_	(1,595)
Issue of shares upon conversion of					
convertible bonds (note 40(a)(b)(c)(d)(e))	1,709,756	_	(891,537)	_	818,219
Consideration shares issued for acquisition					
of Lattice Power Group	684,261	_	_	_	684,261
At 31 December 2015	5,108,206	233,968	3,075,369	(1,810,782)	6,606,761
Loss and total comprehensive expense for the year	_	_	_	(1,859,579)	(1,859,579)
Issue of shares upon conversion of					
convertible bonds (note 40(b))	96,547	_	(25,287)	_	71,260
Issue of Total Consideration Shares for the acquisition					
of Suniva completed in 2015	155,446	_	_	_	155,446
At 31 December 2016	5,360,199	233,968	3,050,082	(3,670,361)	4,973,888

45. ACQUISITION OF S.A.G. INTERESTS

On 30 August 2014, SF Suntech Deutschland GmbH ("SF Suntech"), previously known as Blitz F14-218 GmbH and a wholly-owned subsidiary of the Group, the administrator in his capacity as insolvency administrator of the S.A.G. Solarstrom AG i.I. ("S.A.G."), S.A.G. Solarstrom Vertriebsgesellschaft mbH i.I. and S.A.G. Technik GmbH i.I. (collectively referred to as the "S.A.G. Sellers"), S.A.G. Solarstrom Komplementär GmbH, a company incorporated in Germany and a general partner of SP Dortmund (collectively referred to as the "Current General Partner") and S.A.G. Solarstrom Beteiligungsgesellschaft mbH (the "Future General Partner") entered into a sale and purchase agreement, pursuant to which SF Suntech has conditionally agreed to purchase and the administrator in his capacity as insolvency administrator of the S.A.G. Sellers has conditionally agreed to sell all of the tangible and intangible assets, mobile goods and rights pertaining to the respective businesses of the S.A.G. Sellers (collectively referred as the "Sale Assets") and 17 entities in which S.A.G. has a direct interest and one entity in which S.A.G. Solarstrom Vertriebsgesellschaft mbH has a direct interest (collectively referred to as the "S.A.G. Sale Equity Interests") (Sale Assets and S.A.G. Sale Equity Interest, collectively known "S.A.G. Interests") for a cash consideration of EUR65,000,000 (equivalent to RMB502,951,000).

The acquisition of the S.A.G. Interests is expected to allow the Group to implement the global best practices in project development, engineering, procurement and construction from S.A.G., so the Group is able to improve its current solar power plant energy yield, reduce its operation and maintenance costs, lower PV plant outage frequency and achieve a better business performance.

Pursuant to the sale and purchase agreement, the consideration is also subject to the following purchase price adjustment ("Purchase Price Adjustment") mechanisms:

- (i) The consideration shall be reduced by the net present value of such solar power plants (whether an own plant of S.A.G. or a solar power plant of a S.A.G. entity) which the S.A.G. Sellers do not deliver to SF Suntech. A solar power plant shall, in principle, be deemed to have not been delivered if and to the extent that (a) certain lease agreements or loan agreements relating to the solar power plants are not able to be transferred due to the failure in obtaining the landlords' consents ("Landlords' Consents"); and (b) shares in certain of the S.A.G. Sale Entities and the loan agreements entered into by such entities are not able to be transferred or continued due to the failure in obtaining the bankers' consents ("Bankers' Consents").
- (ii) The consideration shall further be reduced by the aggregate amount of any net financial debt of meteocontrol GmbH, a wholly-owned subsidiary of S.A.G., and its subsidiaries and certain other S.A.G. entities exceeds EUR20,000.

The administrator was appointed as the insolvency administrator of the S.A.G. Sellers by an order of the Local – Insolvency – Court Freiburg, Germany dated 1 March 2014.



45. ACQUISITION OF S.A.G. INTERESTS (Continued)

For the year ended 31 December 2014

As at 31 December 2014, since certain of the acquisition of the S.A.G. Interests requires the consents from the relevant parties (including the landlords and bankers) for transfer of the lease agreements and/or loan agreements relating to the PV plants (the "Consents") and as set out in point (i) above, the acquisition of which would be completed only when the Group could exercise power over the acquired assets or equity interest. Therefore, the acquisition of the S.A.G. Interests by the Group would be completed by stages, with control and risk and rewards of each business or asset passed to the Group once the necessary Consents are obtained. In the opinion of the directors of the Company and in accordance with the sale and purchase agreement, if the Consents over the transfer of certain S.A.G. Interests could not be obtained prior to 31 January 2015, the relevant S.A.G. Interests would deem not to be transferred to the Group and would be subject to the Purchase Price Adjustment and to be refunded after the agreement reached with the administrator (the "Purchase Price Adjustment Receivables").

On 31 October 2014, the Group has already paid EUR65,000,000 (equivalent to RMB502,951,000) to the administrator. The total consideration of EUR65,000,000 has been allocated to each asset items of Sale Assets and each equity interest of S.A.G. Sale Equity Interests (the "Allocated Consideration") which had been agreed by the administrator. The Allocated Consideration in respect of those purchased S.A.G. Interests of which the acquisition completed by the Group on 31 October 2014 (the "2014 S.A.G. Interests") was amounted to EUR35,564,000 (equivalent to RMB275,184,000) (the "Allocated Consideration for 2014 Acquisition").

As at 31 December 2014, the Allocated Consideration of the respective S.A.G. Interests which were expected to complete by 31 December 2015 (the "Allocated Consideration for 2015 Acquisition") was EUR1,248,000 (equivalent to RMB9,657,000) (recorded in other non-current assets) and the amount under the application of Purchase Price Adjustment Receivables was EUR27,705,000 (equivalent to RMB214,373,000) since certain Consents had not been obtained up to the end of 2014. A final assessment as to whether and to what extent the purchase price calculation request for Purchase Price Adjustment from the Group will be successful is subject to the mutual agreement between the Group and the S.A.G. Sellers. If agreement could not be reached among the Group and the S.A.G. Sellers shall submit the disputes to the Institute of Public Auditors in Germany for appointment whose decision shall be final and binding to the Group and S.A.G. Sellers (the "Experts' Opinion").

45. ACQUISITION OF S.A.G. INTERESTS (Continued)

For the year ended 31 December 2015

During year ended 31 December 2015, a settlement agreement dated 22 June 2015 has been entered into between the Group and the S.A.G. Sellers and administrator and pursuant to which, except for the agreement on the cessation in acquisition of the 50% equity interest of Solar Stribro s.r.o. ("Solar Stribro"), a company incorporated in the Czech Republic, the Group was required to complete the acquisition of all the remaining S.A.G. Interests, including certain associates and subsidiaries (the "Remaining S.A.G. Interests") by no later than 4 months after signing this agreement.

Total allocated consideration for the acquisition of Solar Stribro is EUR12,713,000 (equivalent to RMB87,739,000) (the "Allocated Consideration of Solar Stribro"), and EUR10,000,000 (equivalent to RMB68,492,000) out of which was first refunded to the Group during year ended 31 December 2015 while the remaining EUR2,713,000 (equivalent to RMB19,247,000), subject to certain terms and conditions, would then be settled to the Group upon the completion of its disposal by the S.A.G. Sellers, with reference to the Settlement Agreement, and had been included in Purchase Price Adjustment Receivables.

The management expected that the collection of the Purchase Price Adjustment Receivables in respect of the remaining balance of EUR2,713,000 (equivalent to RMB19,247,000) arising from Solar Stribro was remote and full impairment of doubtful debts was provided for as at 31 December 2015, accordingly.

In respect of the acquisition of the Remaining S.A.G. Interests, the Group by the end of 31 December 2015 had completed the acquisition of 34 wholly-owned subsidiaries and 5 associates (collectively known as "2015 S.A.G. Interests") with total allocated consideration of EUR16,059,000 (equivalent to RMB114,717,000).

Apart from Solar Stribro, total allocated consideration for the acquisition of the Remaining S.A.G. Interests that was not completed is EUR181,000 (equivalent to RMB1,288,000), as a result of the failure in obtaining either the Bankers' Consents or the Landlords' Consents. The amounts had been included in Purchase Price Adjustment Receivables, which was expected to be settled within twelve months after 31 December 2015.

Notes to the Consolidated Financial Statements (Continued)

45. ACQUISITION OF S.A.G. INTERESTS (Continued)

For the year ended 31 December 2015, subject to the conditions as mentioned above, the Group has completed the acquisitions of certain S.A.G. Interests, by obtaining control and the risk and reward over certain solar power plants in Germany (2014: the plant and operation services conducted by meteocontrol GmbH and its subsidiaries ("meteocontrol") and certain solar power plants in Switzerland, Czech Republic and Austria on 31 October 2014). The acquisitions have been accounted for as business combination and assets and liabilities at the date of acquisition was set out below:

Assets Property, plant and equipment Solar power plants Prepaid lease payments Intangible assets Interests in associates Other non-current assets Other non-current assets Deferred tax assets Inventories Trade and other receivables Tax recoverable Cash and cash equivalents	S.A.G Interests RMB'000 (note ii)	S.A.G Interests RMB'000
Property, plant and equipment Solar power plants Prepaid lease payments Intangible assets Interests in associates Other non-current assets Other non-current assets Deferred tax assets Inventories Trade and other receivables Tax recoverable	RMB'000	
Property, plant and equipment Solar power plants Prepaid lease payments Intangible assets Interests in associates Other non-current assets Deferred tax assets Inventories Trade and other receivables Tax recoverable		RMB'000
Property, plant and equipment Solar power plants Prepaid lease payments Intangible assets Interests in associates Other non-current assets Other non-current assets Deferred tax assets Inventories Trade and other receivables Tax recoverable	(note ii)	
Property, plant and equipment Solar power plants Prepaid lease payments Intangible assets Interests in associates Other non-current assets Other non-current assets Deferred tax assets Inventories Trade and other receivables Tax recoverable		(note i)
Property, plant and equipment Solar power plants Prepaid lease payments Intangible assets Interests in associates Other non-current assets Other non-current assets Deferred tax assets Inventories Trade and other receivables Tax recoverable		
Solar power plants Prepaid lease payments Intangible assets Interests in associates Other non-current assets Deferred tax assets Inventories Trade and other receivables Tax recoverable		4,898
Prepaid lease payments Intangible assets Interests in associates Other non-current assets Deferred tax assets Inventories Trade and other receivables Tax recoverable	 136,756	4,676 157,601
Intangible assets Interests in associates Other non-current assets Deferred tax assets Inventories Trade and other receivables Tax recoverable	2,884	137,001
Interests in associates Other non-current assets Deferred tax assets Inventories Trade and other receivables Tax recoverable	151	66,312
Other non-current assets Deferred tax assets Inventories Trade and other receivables Tax recoverable	62,337	15,692
Deferred tax assets Inventories Trade and other receivables Tax recoverable		77
Inventories Trade and other receivables Tax recoverable	_	124
Trade and other receivables Tax recoverable	_	13,820
Tax recoverable	8,758	131,920
		23
	10,953	25,712
		,
	221,839	416,179
Liabilities	((07.()	
Trade and other payables	(4,374)	(77,702
	_	(542
Tax liabilities	(102.717)	(9,061
Bank borrowings	(102,716)	(142,412
Deferred tax liabilities	(1,771)	(23,538
	(108,861)	(253,255
	440.070	1/0.00/
Net assets acquired	112,978	162,924

45. ACQUISITION OF S.A.G. INTERESTS (Continued)

Notes:

- Reported on a provisional basis during the year ended 31 December 2014 as the initial accounting for the business combination of 2014 S.A.G. Interests was incomplete by that time. However, those provisional amounts were not adjusted upon expiry of the measurement period of 1 year during the year ended 31 December 2015.
- Reported on a provisional basis during the year ended 31 December 2015 as the initial accounting for the business combination of 2015 S.A.G.
 Interests was incomplete by that time. However, those provisional amounts were not adjusted upon expiry of the measurement period of 1 year during the current year.

Goodwill arising on acquisition

2015		2014	
EUR'000	RMB'000	EUR'000	RMB'000
(= 000		(5.000	500.054
		,	502,951
(35,564)	(275,184)	n/a	n/a
—	—	(1,248)	(9,657)
(181)	(1,288)	(27,705)	(214,373)
(483)	(3,737)	(483)	(3,737)
(12,713)	(87,739)	_	_
_	(20,286)	_	_
16,059	114,717	35,564	275,184
	(112,978)		(162,924)
	1 739		112,260
	EUR'000 (35,564) (181) (483) (12,713) –	EUR'000 RMB'000 65,000 502,951 (35,564) (275,184) 	EUR'000 RMB'000 EUR'000 65,000 502,951 65,000 (35,564) (275,184) n/a (1,248) (181) (1,288) (27,705) (483) (3,737) (483) (12,713) (87,739) (20,286) 16,059 114,717 35,564

Note: Goodwill arose in the acquisition of 2014 S.A.G. Interests and 2015 S.A.G. interests because the consideration paid for the combination effectively included the benefit of expected synergies, revenue growth, future market development and the assembled workforce of the S.A.G. Interests. These benefits are not recognized separately from goodwill because they do not meet the recognition criteria for identifiable intangible assets. However, in light of the loss incurred in the current year, adverse change in market conditions subsequent to initial recognition and certain unfavourable factors expected by the management, these benefits were no longer expected by the directors of the Company, and full impairment was recognised during the year ended 31 December 2016. Further details are set out in note 20.

45. ACQUISITION OF S.A.G. INTERESTS (Continued)

Net cash inflow (outflow) arising on acquisition

	2015 RMB'000	2014 RMB'000
Consideration paid in cash (note)	114,717	275,184
Less: Cash and cash equivalents acquired	(10,953)	(25,712)
	103,764	249,472

Acquisition-related costs amounting to RMB2,669,000 (2014: RMB12,142,000) have been excluded from the consideration transferred and have been recognised as an expense in year 2015's profit or loss.

Note: Cash consideration in respect of the acquired 2015 S.A.G. Interests was paid in 2014, which is included in Purchase Price Adjustment Receivables and Allocated Consideration for 2015 Acquisition as at 31 December 2014. Therefore, total cash impact arising from acquisition of 2015 S.A.G. Interests represented the cash and cash equivalents of the 2015 S.A.G. Interests amounting to RMB10,953,000, accordingly.

Impact of acquisition on the results of the Group

Included in the profit for the year ended 31 December 2015 was loss of RMB242,000 attributable to the 2015 S.A.G. Interests. Revenue for the year ended 31 December 2015 included RMB955,000 was attributable to the 2015 S.A.G. Interests.

Had the acquisition of the 2015 S.A.G. Interests been effected on 1 January 2015, the total amount of revenue of the Group for year ended 31 December 2015 would have been RMB7,037,637,000, and the amount of the profit for year ended 31 December 2015 would have been RMB59,153,000. The pro-forma information was for illustrative purposes only and was not necessarily an indication of revenue and results of operations of the Group that actually would have been achieved had the acquisition been completed on 1 January 2015, nor was it intended to be a projection of future results.

In determining the "pro-forma" information set out above, revenue and profit of the Group had the 2015 S.A.G. Interests been acquired on 1 January 2015, the directors of the Company calculated depreciation and amortization of solar power plants based on the recognized amounts of solar power plants at the date of the acquisition.

46. ACQUISITION OF LATTICE POWER GROUP

On 20 May 2015, the Company entered into share purchase agreements with the existing shareholders of and individuals holding options in Lattice Power Corporation (collectively referred to as the "Sellers") in relation to the acquisition of 59% of the equity interest in Lattice Power Corporation (together with its subsidiaries collectively referred to as the "Lattice Power Group"), for a consideration which shall be satisfied in full by the Company allotting and issuing 392,307,045 new Shares to the Sellers. Lattice Power Corporation is a company incorporated in Cayman Islands and is principally engaged in manufacturing and sales of LED products. The acquisition was completed on 6 August 2015 and Lattice Power Corporation has become an indirectly held subsidiary of the Company. The acquisition of Lattice Power Corporation has been accounted for as business combination.

One of the Sellers, Asia Pacific Resources Development Investment Limited ("AP Resources"), a limited company incorporated in the British Virgin Islands, is indirectly wholly owned by a substantial shareholder of the Company. The 9,453,921 shares acquired by the Group from AP Resources account for 11.46% of the equity interest in Lattice Power Group.

Consideration transferred

184

	RMB'000
Fair value of consideration shares issued	687,357

The fair value of the ordinary shares of the Company, determined using the market price as published by the Hong Kong Stock Exchange on the date of the acquisition, amounted to HKD2.22 (equivalent to RMB1.75) each, totalling HKD870,922,000 (equivalent to RMB687,357,000).

Acquisition-related costs amounting to RMB4,736,000 have been excluded from the consideration transferred and have been recognized as an expense in profit or loss for the year ended 31 December 2015.

AP -

Notes to the Consolidated Financial Statements (Continued)

46. ACQUISITION OF LATTICE POWER GROUP (Continued)

Consideration transferred (Continued)

Assets acquired and liabilities recognized at the date of acquisition are as follows:

	RMB'000
Assets	
Property, plant and equipment	469,229
Prepaid lease payments	62,000
Intangible assets	154,229
Available-for-sale investments	3,096
Deferred tax assets	35,326
Inventories	134,882
Trade and other receivables	234,462
Value-added tax recoverable	66,031
Prepayments to suppliers	32,598
Bank balances and cash	132,263
	1,324,116
Liabilities	
Trade and other payables	(157,392
Warrant liabilities	(267,366
Customers' deposits received	(8,851
Provisions	(9,586
Tax liabilities	(918
Borrowings	(200,154
Deferred tax liabilities	(25,038
Obligation under finance lease	(4,889
	(674,194
Net assets acquired	649,922

46. ACQUISITION OF LATTICE POWER GROUP (Continued)

Consideration transferred (Continued)

As the initial accounting for a business combination is incomplete by for the year ended 31 December 2015 in which the combination occurred, the Group reports provisional amounts for the items for which the accounting is incomplete in the year ended 31 December 2015. However, those provisional amounts were not adjusted upon the expiry of the measurement period of 1 year as no measurement period adjustments were considered necessary for the year ended 31 December 2016.

Goodwill arising on acquisition

	RMB'000
Fair value of consideration shares issued	687,357
Plus: non-controlling interests:	
— 41% in Lattice Power Group (note i)	263,357
— Outstanding share options of Lattice Power Group that are not replaced (note ii)	
- Vested portion	76,402
— Unvested portion	34,977
	374,736
Less: net assets acquired	(649,922)
Goodwill arising on acquisition (note iii)	412,171

Notes:

- (i) The non-controlling interests in Lattice Power Group recognized at the acquisition date was measured at the non-controlling interest's proportion of Lattice Power Group's identifiable net assets.
- (ii) The outstanding share options of Lattice Power Group (including both vested and unvested portions) that are not replaced were measured at the acquisition date. Details of the share-based payment transaction and the basis of valuation are set out in note 48.
- (iii) Lattice Power Group was acquired so as to expand the Group's business into the LED Products industry. The consideration paid for the combination effectively included amounts in relation to the benefit of expected synergies, revenue growth and future market development of Lattice Power Group. These benefits are included in goodwill and not recognised separately because they do not meet the recognition criteria for identifiable intangible assets. However, in light of the loss incurred in the current year, adverse change in market conditions subsequent to initial recognition and certain unfavourable factors expected by the management, these benefits were no longer expected by the directors of the Company, and full impairment was recognised during the year ended 31 December 2016. Further details are set out in note 20.

Cash inflow on acquisition of Lattice Power Corporation

	RMB'000
	132 263
Cash and cash equivalent balances acquired	132,203
Impact of acquisition on the result of the Group	

Included in the profit for the year ended 31 December 2015 was profit of RMB34,752,000 attributable to the additional business generated by Lattice Power Group. Revenue for the year ended 31 December 2015 included RMB146,030,000 generated from Lattice Power Group.



46. ACQUISITION OF LATTICE POWER GROUP (Continued)

Impact of acquisition on the result of the Group (Continued)

Had the acquisition been completed on 1 January 2015, total group revenue for the year ended 31 December 2015 would have been RMB7,168,509,000, and loss for the year ended 31 December 2015 would have been RMB17,484,000. The pro-forma information was for illustrative purposes only and was not necessarily an indication of revenue and results of operations of the Group that actually would have been achieved had the acquisition been completed on 1 January 2015, nor was it intended to be a projection of future results.

In determining the "pro-forma" revenue and profit of the Group had Lattice Power Group been acquired on 1 January 2015, the directors of the Company calculated depreciation and amortization of prepaid lease payments, property, plant and equipment and intangible assets based on the recognized amounts of prepaid lease payments, property, plant and equipment and intangible assets at the date of the acquisition, and recognized the share-based payments as remuneration cost for post-combination service based on their market-based measure at the acquisition date.

47. ACQUISITION OF OTHER SUBSIDIARIES

For the year ended 31 December 2016

As to enhance the scale of the Group's solar power plants operation, on 8 January 2016, the Group completed the acquisition of 100% equity interest in Sangri Suntech Power Co., Ltd [尚德(桑日)太陽能發電有限公司] ["Sangri Suntech"] for a cash consideration of RMB21,460,000. Sangri Suntech is operating a solar power plant in Tibet, the PRC, and has been generating solar electricity prior to the date of acquisition. The acquisition of Sangri Suntech has been accounted for as business combination.

For the year ended 31 December 2015

On 20 January 2015, the Group completed the acquisition of Shirakanesaka Mega-Solar Corporation ("Mega-Solar").

J Energy Power L.P. ("J Energy Power"), a limited partnership wholly-owned and controlled by the Group, entered into an agreement with IDI Capital Partners Limited, acting as the general partner, and an independent third party dated 9 December 2014, pursuant to which J Energy Power would acquire 100% equity interest in Mega-Solar for a cash consideration of JPY820,000,000 (equivalent to RMB42,761,000). Mega-Solar is operating a power plant in Kagoshima, Japan, and has been generating solar electricity prior to the date of acquisition. The acquisition of Mega-Solar has been accounted for as business combination. Mega-Solar was acquired so as to continue the expansion of the Group's overseas solar power generation operations.

In addition, in order to enhance the scale of the Group's solar power plants operation, during the year, the Group completed the acquisitions of the majority equity interests in 7 (2014: 38) entities from independent third parties for a total cash consideration of RMB613,638,000 (2014: RMB116,205,000). In these transactions, the Group had acquired 100% equity interests in 7 entities (In 2014, the Group had acquired 70% to 99% of equity interests in 24 entities and 100% equity interests in the remaining 14 entities). As all these entities mainly held solar power plants under development, which had not yet operated and had no integrated set of activities existed at the date of acquisitions, the acquisitions had been accounted for as acquisition of assets accordingly.

47. ACQUISITION OF OTHER SUBSIDIARIES (Continued)

Assets and liabilities at the date of acquisition was set out below:

	2016	2015		
	Sangri Suntech	Mega-Solar	Acquisition of solar power plants	Total
	RMB'000	RMB'000	RMB'000	RMB'000
A				
Assets Solar power plants	42,901	146,572	203,852	350,424
Other non-current assets	42,701	5,780	11,517	17,297
Deposits for EPC of solar power plants		5,700	11,190	11,190
Deferred tax assets		74	11,170	74
Inventories		74	14	14
Trade and other receivables	28,651	6,609	583,485	590,094
Value-added tax recoverable	21,793	0,007	10,179	
				10,179
Cash and cash equivalents	658	17,554	14,555	32,109
	94,003	176,589	834,792	1,011,381
Liabilities				
Trade and other payables	(72,543)	(5,865)	(121,154)	(127,019)
Tax liabilities	(72,040)	(353)	(121,104)	(353)
Bank and other borrowings	_	(117,852)	(100,000)	(217,852)
Deferred tax liabilities		(5,072)	(100,000)	(5,072)
		(0,072)		(0,072)
	(72,543)	(129,142)	(221,154)	(350,296)
Net assets acquired	21,460	47,447	613,638	661,085
Total consideration satisfied by:				
Cash consideration paid	20,360	42,761	593,438	636,199
Deposit paid in the previous year (note 24)	1,100	—	—	_
Consideration payable included in trade				
and other payable (note 32)	—	_	20,200	20,200
	21,460	42,761	613,638	656,399
	21,400	42,701	010,000	000,077
Net cash outflow arising on acquisition:				
Consideration paid in cash	20,360	42,761	593,438	636,199
Less: Cash and cash equivalents acquired	(658)	(17,554)	(14,555)	(32,109)
	(000)	(17,304)	(14,000)	(52,107)
	19,702	25,207	578,883	604,090

Notes to the Consolidated Financial Statements (Continued

47. ACQUISITION OF OTHER SUBSIDIARIES (Continued)

The fair value of trade and other receivables at the date of acquisition amounted to RMB28,651,000. The gross contractual amounts of those trade and other receivables acquired amounted in RMB28,651,000 at the date of acquisition. The principle is expected to be collected in the future.

Goodwill arising on acquisition:

	2016 Sangri Suntech RMB'000	2015 Mega-Solar RMB'000
Consideration transferred	21,460	42,761
Less: Recognized amount of identifiable net assets acquired	(21,460)	(47,447)
Bargain purchase gain arising from acquisition of a subsidiary (note)	_	4,686

Note: Bargain purchase gain was resulted because the Group had strong bargaining power in respect of its immediately available cash to satisfy and complete the acquisition in a short period of time.

Impact of acquisition on the results of the Group

Included in the loss for the current year is loss of RMB797,000 attributable to Sangri Suntech. Revenue for the year includes RMB14,895,000 attributable to Sangri Suntech.

Had the acquisition of Sangri Suntech been completed on 1 January 2016, total group revenue for the year would have been RMB8,276,499,000, and loss for the year would have been RMB2,399,395,000. The pro-forma information is for illustrative purposes only and is not necessarily an indication of revenue and results of operations of the Group that actually would have been achieved had the acquisition been completed on 1 January 2016, nor is it intended to be a projection of future results.

In determining the "pro-forma" financial information, revenue and profit of the Group had Sangri Suntech been acquired on 1 January 2016, the directors of the Company calculated depreciation and amortization of solar power plant based on the recognized amounts of solar power plant at the date of the acquisition.

48. SHARE-BASED PAYMENT TRANSACTIONS

Equity-settled share option scheme of Lattice Power Group:

On 18 April 2006, Lattice Power Corporation approved the 2006 Global Share Plan (the "2006 ESOP") and common shares of Lattice Power Corporation were reserved to grant to its employees, directors and consultants in certain years. As of 5 August 2015, a total number of 28,000,000 options have been granted to the employees, directors and consultants of Lattice Power Group.

48. SHARE-BASED PAYMENT TRANSACTIONS (Continued)

Equity-settled share option scheme of Lattice Power Group: (Continued)

On 6 August 2015, the date on which Lattice Power Group was acquired by the Group as set out in note 46, pursuant to the agreement entered into between the Company and the ESOP option holders (the "ESOP Sellers"), the Company acquired from the ESOP Sellers 14,280,000 common shares of Lattice Power Corporation, which were converted from 51% of the outstanding options granted (the "51% ESOP Completion").

The 2006 ESOP was terminated prior to the 51% ESOP Completion but the remaining 49% of the outstanding options, with a total number of 13,720,000 convertible shares in accordance with the original terms according to the 2006 ESOP would continue to be valid after the 51% ESOP Completion ("49% Outstanding Options").

Exercise Price

The exercise price varies depend on the time period when the options were granted:

	From June 2007 to January 2010	From March 2010 to July 2011	From November 2011 to December 2013	From January 2015 to April 2015
Exercise price	USD0.20	USD0.50	USD1.00	USD1.05

Vesting Schedule

Subject to the participant's continued status as employees through each of the applicable vesting dates and to the extent permitted by applicable law, the options are exercisable, in whole or in part, in accordance with the following schedule:

The full vesting period is 4 years since the vesting commencement date. Twenty five percent of the option shall vest on the one year anniversary of the vesting commencement date, and 1/48 of the shares shall vest each month thereafter on the same day of the month as the vesting commencement date, subject to participant continuing to be an employee through each vesting date.

As at 6 August 2015, 4,391,694 options were vested and 9,328,306 options were unvested. The vesting periods of the unvested options are from 7 August 2015 to 30 April 2019.

The exercise periods range from 1 January 2017 to 29 April 2025 and from 1 January 2016 to 29 April 2025 for the options outstanding as at 31 December 2016 and 31 December 2015 respectively. The weighted average remaining contractual terms of options outstanding as at 31 December 2016 is 6.17 years (2015: 7.17 years).

Upon termination as employees (except as provided below), the maximum time to exercise option is 3 months after termination. Upon termination as employees due to disability or death, the maximum time to exercise option is 12 months after termination. The option may only be exercised to shares that have vested as of the date of the participant's termination as a service provider and in no event may the option be exercised after the expiration date. It is the participant's responsibility to exercise the option, if the participant so desires, before it expires or terminates.

Notes to the Consolidated Financial Statements (Continued)


48. SHARE-BASED PAYMENT TRANSACTIONS (Continued)

Equity-settled share option scheme of Lattice Power Group: (Continued)

The following table discloses movements of the 49% Outstanding Options for the year ended 31 December 2016 and from 6 August 2015 (date of the Group's acquisition of Lattice Power Group) to 31 December 2015:

	Number of options	Weighted average exercise price per option
Outstanding on 6 August 2015 Exercised	13,720,000 1,960	USD0.93 USD0.52
Outstanding on 31 December 2015 and 2016	13,718,040	USD0.93
Exercisable on 31 December 2015	5,041,056	USD0.64
Exercisable on 31 December 2016	7,857,279	USD0.78

As at 6 August 2015, the outstanding share-based payment transactions of Lattice Power Corporation are not exchanged by the Group and are measured at their market-based measure at the acquisition date.



48. SHARE-BASED PAYMENT TRANSACTIONS (Continued)

Equity-settled share option scheme of Lattice Power Group: (Continued)

These fair values on 6 August 2015 were calculated using the Binomial model. The inputs into the model were as follows:

	Remeasurement of vested portion	Remeasurement of unvested portion
Applicable share value	RMB30.92	RMB30.92
Exercise price	USD0.20-USD1.05	USD1.00-USD1.05
Expected volatility	49.82%-56.49%	51.73%-56.49%
Expected life	1.82–9.73 years	6.24–9.73 years
Risk-free rate	2.53%-3.43%	3.31%-3.43%
Expected dividend yield	0.00%	0.00%
Expected forfeiture rate	0.00%	0.00%
Total fair value on 6 August 2015	RMB76,402,000	RMB235,295,000

The applicable share value was estimated based on the acquisition share price of Lattice Power Corporation.

Expected volatility was determined by using the average of industry annualised historical stock price volatilities as at 6 August 2015. The expected life used in the model has been adjusted, based on management's best estimate, for the effects of non-transferability, exercise restrictions and behavioural considerations. The estimations on expected dividend yield and forfeiture rate are based on the historical experience of Lattice Power Corporation.

The fair value of vested portion amounting to RMB76,402,000 are included as part of the non-controlling interest in Lattice Power Corporation. The market-based measure of the unvested portion of RMB34,977,000 is allocated to the non-controlling interest in Lattice Power Corporation based on the ratio of the portion of the vesting period completed to the greater of the total vesting period or the original vesting period of those share options. The balance of RMB200,318,000 in respect of the unvested portion will be recognised as remuneration cost for post-combination service.

The Group recognised total share-based payment expense of RMB58,379,000 for the year ended 31 December 2016 (2015: RMB: 24,503,000) in relation to the options granted by Lattice Power Corporation.

The Binomial model has been used to estimate the fair value of the options. The variables and assumptions used in computing the fair value of the share options are based on the directors' best estimate as assisted by an independent professional valuer.

Notes to the Consolidated Financial Statements (Continued)

49. DISPOSAL OF SUBSIDIARIES

agreement dated 18 August 2016.

During the year, the Group disposed of all of its equity interests in 5 subsidiaries (2015: 7 subsidiaries), which mainly holds 2 solar power plants under construction and 3 completed solar power plants (2015: 7 solar power plants under construction) to independent third parties for a total cash consideration of RMB315,772,000 (2015: RMB43,096,000). The net assets of the subsidiaries at the date of disposal were as follows:

Analysis of assets and liabilities over which control was lost:

	2016	2015
	RMB'000	RMB'000
Solar power plants	1,977,200	225,203
Trade and other receivables	172,240	9,843
Other non-current assets	474,997	5,007
Value-added tax recoverable	82,785	22,408
Bank balances and cash	14,503	8,996
Trade and other payables	(1,443,388)	(165,158
Amounts due to the Group	(636,782)	_
Borrowings	(366,806)	(65,102
Deferred tax liabilities	_	(1,618
Tax liabilities		(181
Net assets disposed of	274,749	39,398
Gain on disposal of subsidiaries:		
Total consideration satisfied by:	315,772	43,096
Consideration receivable for disposal of subsidiaries (note)		
– Current assets (note 27)	255,772	_
– Other non-current assets (note 24)	15,000	_
Cash consideration received	45,000	43,096
Less: net assets disposed of	(274,749)	(39,398
Add: non-controlling interests		60
Gain on disposal (note 8)	41,023	3,758
Net cash inflow (outflow) arising on disposal:		
Cash consideration	45,000	43,096
Less: bank balances and cash disposed of	(14,503)	(8,996
	30,497	34,100
Note: Pursuant to the disposal agreements, consideration receivables for disposal of subs within 12 months after 31 December 2016, while the amount of RMB15,000,000 are edue to the Group by the disposed subsidiaries are non-trade in nature, unsecured,	expected to be settled in 2019 and 20	20. The amount

RMB250,000,000 was offset with a borrowing of the Group from a fellow subsidiary of the buyer pursuant to the three-party offsetting

50. OPERATING LEASE COMMITMENTS

The Group as lessee

At the end of the reporting year, the Group was committed to make the following future minimum leases payments in respect of rented premises under non-cancellable operating leases which fall due as follows:

	As at 31 Dec	ember
	2016	2015
	RMB'000	RMB'000
Within one year	20,523	12,416
In the second to fifth years	57,286	27,895
Over five years	104,626	64,332
	182,435	104,643

Operating lease payments represented rental payable by the Group for certain of its office properties and factory premises. The leases are negotiated for an average term ranged from one year to twenty four years (2015: one year to twenty years).

51. CAPITAL COMMITMENTS

At the end of the reporting period, the Group was committed to the following capital expenditure:

	As at 31 December	
	2016	2015
	RMB'000	RMB'000
Capital expenditure in respect of acquisition of property, plant and equipment,		
EPC of solar power plants and acquisition of land leases		
- contracted for but not provided in the consolidated financial statements	3,750,324	3,973,688

The Group's share of the capital commitments made jointly with the other joint venturer relating to its joint venture, Nanjing meteocontrol, but not recognised at the end of the reporting date is as follows:

	As at 31 Decen	nber
	2016	2015
	RMB'000	RMB'000
Commitments to contribute investments in Nanjing meteocontrol	44,100	_

-

Notes to the Consolidated Financial Statements (Continued)

52. FINANCIAL INSTRUMENTS AND CAPITAL RISK MANAGEMENT

(a) Categories of financial instruments

	As at 31 De	cember
	2016	2015
	RMB'000	RMB'000
Financial assets		
Loans and receivables:		
Trade and other receivables	3,668,429	2,822,926
Amount due from associates	19,953	27,288
Amount due from a joint venture	652	-
Pledged bank deposits	_	600,000
Restricted bank deposits	2,156,556	874,866
Bank balances and cash	912,611	1,854,409
Total loans and receivables	6,758,201	6,179,489
Available-for-sale investments	88,916	19,957
Financial liabilities		
Liabilities measured at amortized costs:		
Trade and other payables	5,378,854	5,809,259
Amount due to a joint venture	10,275	_
Borrowings	11,425,227	9,631,809
Liability component of convertible bonds	2,279,181	2,056,295
Bond payables	1,012,095	539,170
	20,105,632	18,036,533
Obligations under finance leases	146,767	180,761
Derivative financial liabilities	7,733	514,539
Financial guarantee contracts	307,655	79,405

52. FINANCIAL INSTRUMENTS AND CAPITAL RISK MANAGEMENT (Continued)

(b) Financial risk management objectives and policies

The Group's major financial instruments include available-for-sale investments, trade and other receivables, amount due from associates, pledged bank deposits, restricted bank deposits, bank balances and cash, trade and other payables, amounts due from/to a joint venture, obligations under finance leases, borrowings, liability component of convertible bonds, derivative financial liabilities, bond payables and financial guarantee contracts. Details of these financial instruments are disclosed in respective notes.

The risks associated with these financial instruments include market risk (currency risk, interest rate risk and other price risk), credit risk and liquidity risk. The policies on how to mitigate these risks are set out below.

The directors of the Company manage and monitor these exposures to ensure appropriate measures are implemented on a timely and effective manner.

Currency risk

The primary economic environment which the principal subsidiaries of the Company operates is the PRC and their functional currency is RMB. However, certain transactions of the principal subsidiaries including sales of goods and purchases of machinery and equipment are denominated in foreign currencies.

Details of trade and other receivables, pledged bank deposits, restricted bank deposits, bank balances and cash, trade and other payables and borrowings that are denominated in foreign currencies, are set out in respective notes.

The Group currently does not have a foreign currency hedging policy but the directors of the Company monitor foreign exchange exposure by closely monitoring the foreign exchange risk profile and will consider hedging significant foreign currency exposure should the need arise.

The carrying amounts of the foreign currency denominated monetary assets and liabilities at the end of the reporting year are as follows:

	As at 31 Dec	ember	
	2016	2015	
	RMB'000	RMB'00	
Assets			
USD	142,409	368,70	
HKD	1,354,482	31,94	
JPY	270,808	212,50	
EUR	197,581	292,64	
Liabilities			
USD	(27,831)	(435,13	
HKD	(3,107,985)	(1,075,3	
JPY	(802,638)	(201,6	
	(40,560)	(181,8	



52. FINANCIAL INSTRUMENTS AND CAPITAL RISK MANAGEMENT (Continued)

(b) Financial risk management objectives and policies (Continued)

Currency risk (Continued)

Sensitivity analysis

This sensitivity analysis details the sensitivity to a 5% (2015: 5%) appreciation and depreciation in each relevant foreign currency against functional currency RMB. 5% (2015: 5%) is the sensitivity rate used when reporting foreign currency risk internally to key management personnel and represents management's assessment of the reasonably possible change in foreign exchange rates. The sensitivity analysis includes only outstanding foreign currencies denominated monetary items and adjusts their translation at the end of the year for a 5% (2015: 5%) change in foreign currency rates. A negative number below indicates a decrease in post-tax profit for the year and a positive number below indicates an increase in post-tax profit for the year where the relevant foreign currencies change 5% (2015: 5%) against RMB.

	Year ended 31 I	December	
	2016	2015	
	RMB'000	RMB'000	
USD impact			
— if USD strengthens against RMB	4,297	(2,159	
— if USD weakens against RMB	(4,297)	2,159	
HKD impact			
– if HKD strengthens against RMB	(65,756)	(33,909	
— if HKD weakens against RMB	65,756	33,909	
JPY impact			
— if JPY strengthens against RMB	(19,944)	352	
— if JPY weakens against RMB	19,944	(352	
EUR impact			
— if EUR strengthens against RMB	5,888	4,223	
— if EUR weakens against RMB	(5,888)	(4,223	

52. FINANCIAL INSTRUMENTS AND CAPITAL RISK MANAGEMENT (Continued)

(b) Financial risk management objectives and policies (Continued)

Interest rate risk

The Group is exposed to fair value interest rate risk in relation to fixed-rate pledged bank deposits, restricted bank deposits, borrowings, liability component of convertible bonds and bond payables (see notes 31, 37, 40 and 41 for details). The Group is also exposed to cash flow interest rate risk in relation to variable-rate pledged bank deposits, restricted bank deposits, bank balances, obligations under finance leases and borrowings (see notes 31, 35 and 37 for details). The directors of the Company monitor interest rate exposures and will consider hedging significant interest rate risk should the need arise.

Sensitivity analysis

The sensitivity analysis below has been determined based on the exposure to interest rates for financial instruments (including pledged bank deposits, restricted bank deposits, bank balances, obligations under finance leases and borrowings) at the end of the reporting year and the stipulated changes taking place at the beginning of the financial year and held constant throughout the reporting period in the case of pledged bank deposits, restricted bank deposits, restricted bank deposits, bank balances, obligations under finance leases and borrowings.

10 basis points (2015: 10 basis points) increase or decrease on variable-rate pledged bank deposits, restricted bank deposits and bank balances, and 100 basis points (2015: 100 basis points) increase or decrease on obligations under finance leases and variable-rate borrowings are used when reporting interest rate risk internally to key management personnel and represents management's assessment of the reasonably possible change in interest rates. If interest rates on variable-rate pledged bank deposits, restricted bank deposits and bank balances had been 10 basis points (2015: 10 basis points) higher/lower and all other variables were held constant, the post-tax profits for the year would increase/decrease by RMB2,302,000 (2015: RMB1,438,000).

If the interest rate on obligations under finance lease and variable-rate borrowings had been 100 basis points (2015: 100 basis points) higher/lower and all other variables were held constant, the post-tax profits for the year would decrease/increase by RMB37,766,000 (2015: RMB20,667,000).

Other price risk

Available-for-sale investments

The Group is exposed to equity price risk through its investments in unquoted equity securities. No sensitivity analysis of the other price risk of the Group's investments in these unquoted equity securities is prepared as they are measured at cost less any identified impairment losses at the end of each reporting year.

Notes to the Consolidated Financial Statements (Continued

52. FINANCIAL INSTRUMENTS AND CAPITAL RISK MANAGEMENT (Continued)

(b) Financial risk management objectives and policies (Continued)

Other price risk (Continued)

(i) Warrants liabilities arising from the acquisition of Lattice Power Group and (ii) derivative financial instruments arising from acquisition of Suniva

The Group is required to estimate the fair values of the (i) warrants liabilities arising from the acquisition of Lattice Power Group and (ii) derivative financial instruments arising from acquisition of Suniva at the end of each reporting year, which therefore exposed the Group to equity price risk as at 31 December 2016. The fair value adjustment for both of them will be affected either positively or negatively, amongst others, by the changes in risk-free rate and volatility, while the derivative financial instruments arising from acquisition of Suniva will be also affected by the Company's share price.

Details of the derivative financial liabilities in respect of warrants liabilities arising from the acquisition of Lattice Power Group and derivative financial instruments arising from acquisition of Suniva are set out in note 39.

Sensitivity analysis

The sensitivity analyses below had been determined based on the exposure to the Company's share price and volatility as of 31 December 2016 only as the directors considered that the change in risk-free rate might not have significant financial impact on the fair values of derivative financial liabilities.

Changes in share price

As at 31 December 2016, if the share price of the Company had been 10% (2015: 10%) higher/lower while all other input variables of the valuation models were held constant, the Group's profit for the year would increase (decrease) as follows:

	2016 RMB'000	2015 RMB'000
Higher by 10%		
Derivative financial liabilities		
 Derivative instrument arising from the acquisition of Suniva 	N/A	(25,186
Derivative financial liabilities — Derivative instrument arising from the acquisition of Suniva	N/A	25,169

52. FINANCIAL INSTRUMENTS AND CAPITAL RISK MANAGEMENT (Continued)

(b) Financial risk management objectives and policies (Continued)

Other price risk (Continued)

(i) Warrants liabilities arising from the acquisition of Lattice Power Group and (ii) derivative financial instruments arising from acquisition of Suniva (Continued)

Sensitivity analysis (Continued)

Changes in volatility

As at 31 December 2016, if the volatility to the valuation models had been 10% (2015: 10%) higher/lower while all other input variables of the valuation models were held constant, the Group's profit for the year would (decrease) increase as follows:

	2016 RMB'000	2015 RMB'000
Higher by 10%		
Derivative financial liabilities		
— Derivative instrument arising from the acquisition of Suniva	N/A	(59)
- Warrants liabilities arising from the acquisition of Lattice Power Group	(2,347)	(5,129)
Lower by 10%		
Derivative financial liabilities		
— Derivative instrument arising from the acquisition of Suniva	N/A	(44)
— Warrants liabilities arising from the acquisition of Lattice Power Group	2,325	6,132

In the opinion of the Directors, the sensitivity analyses were unrepresentative of the inherent market risk as the pricing model used in the fair value valuation of the derivative financial liabilities involve multiple variables and certain variables were inter-dependent.

Credit risk

200

The Group's maximum exposure to credit risk which will cause a financial loss to the Group include (i) failure to discharge an obligation by the counterparties from the carrying amount of the respective recognized financial assets as stated in the consolidated statement of financial position (ii) issuing banks fail to settle the bills transferred to collecting banks or suppliers through discounting the bills to collecting banks or endorsing the bills to suppliers with full recourse as described in note 28 and (iii) the amount of contingent liability in relation to financial guarantee issued by the Group as disclosed in note 56.

The Group's credit risk is primarily attributable to the trade and other receivables. In order to minimize the credit risk, the directors of the Company continuously monitor the credit quality and financial conditions of the customers. In this regard, the directors of the Company consider that the Group's credit risk is significantly reduced.

52. FINANCIAL INSTRUMENTS AND CAPITAL RISK MANAGEMENT (Continued)

(b) Financial risk management objectives and policies (Continued)

Credit risk (Continued)

At 31 December 2016, the credit risk of the Group is concentrated on trade receivables from ten (2015: ten) of the Group's customers, all of which were the Group's major customers engaged in the sales and manufacturing of solar cells and modules and state grid companies, which amounted to approximately RMB539,647,000 (2015: RMB379,556,000) and RMB1,112,834,000 (2015: RMB903,676,000) and accounted for approximately 16% (2015: 18%) and 33% (2015: 44%) of the Group's total trade receivables and accrued revenue on tariff subsidy. These customers have good repayment history and credit quality under internal assessment by the Group. In order to minimize the credit risk, the directors of the Company continuously monitor the level of exposure by frequent review of the credit evaluation of the financial conditions and credit qualities of its customers to ensure that prompt actions will be taken to lower exposure.

There is concentration of credit risk on pledged bank deposits, restricted bank deposits and bank balances and cash for the Group as at 31 December 2016 and 2015. As at 31 December 2016, balances deposited at ten (2015: five) banks accounted for 62% (2015: 76%) of the total pledged bank deposits, restricted bank deposits and bank balances and cash of the Group. The credit risk on liquid funds is limited because majority of counterparties are banks with high credit-ratings assigned by international credit-rating agencies and state owned banks with good reputation.

Liquidity risk management

The directors of the Company have built an appropriate liquidity risk management framework for the management of the Group's short-term and long-term funding and liquidity management requirements. The Group manages liquidity risk by closely and continuously monitoring the Group's consolidated financial position. The directors of the Company maintain the sufficiency of cashflows with availability of unutilized banking facilities and internally generated funds. The directors of the Company also review the forecasted cashflows on an on-going basis to ensure that the Group will be able to meet its financial obligations falling due and have sufficient capital for operation and expansion. Maturity of financial obligations will be renegotiated with creditors and changes on capital expansion plan will be made should the need arise.

The following tables detail the remaining contractual maturity for its non-derivative financial liabilities based on the agreed repayment terms. The table has been drawn up based on the undiscounted cash flows, include both principal and interest, on non-derivative financial liabilities based on the earliest date in which the Group can be required to pay.

The table includes both interest and principal cash flows. To the extent that interest flows are floating rate, the undiscounted amount is derived from interest rate curve at the end of the reporting year.

In addition, the following table details the Group's liquidity analysis for its derivative financial instruments. When the amount payable is not fixed, the amount disclosed has been determined by reference to the inputs as detailed in note 39. The liquidity analysis for the Group's derivative financial instruments are prepared based on the contractual maturities as the management consider that the contractual maturities are essential for an understanding of the timing of the cash flows of derivatives.

52. FINANCIAL INSTRUMENTS AND CAPITAL RISK MANAGEMENT (Continued)

(b) Financial risk management objectives and policies (Continued)

 10.58	5,378,854 10,275	_					
-		_	_				
-		-	_				
 10.58				-	_	5,378,854	5,378,854
10.58		-			_	10,275	10,275
10100	26,154	26,154	43,647	75,074	_	171,029	146,767
7.82	1,344,478	1,394,991	1,800,071	1,897,880	1,677,594	8,115,014	6,536,468
5.91	500,438	242,416	4,178,100	766,376	1,555,334	7,242,664	4,888,759
8	38 500	42 900	1 131 400	_	_	1 212 800	1,012,095
							2,279,181
			234,330		1,000,710		307,655
	220,230	70,000		50,000		554,500	
	7,877,314	2,842,375	7,407,776	3,382,166	5,068,646	26,578,277	20,560,054
-	_	_	_	_	-	_	7,733
-	-	-	-	-	-	_	7,733
	E 000 2E0					5 000 250	5,809,259
			12714	112,455			180,761
10.37	21,0/3	21,0/0	43,740	112,000	_	200,147	100,/01
7 20	1 070 000	52/, 11/,	1 400 0/1	1 /00 /05	1 000 400	5 710 410	4,820,101
							4,620,101
							4,035,720
_	72,000	_	_	_	03,/02	100,702	100,702
8.61	21 450	21 450	42 900	592 900	_	678 700	539,170
					1.903.016		2,056,295
-	-	-	90,058	36,000	-	126,058	79,405
	7,849,111	1,369,758	4,598,518	5,121,383	4,283,521	23,222,291	18,296,699
	5.91 8 20.56 — — 10.57 7.30 5.79 — 8.61 20.51	5.91 500,438 8 38,500 20.56 350,365 - 228,250 7,877,314 - - - 72,000 8.61 21,450 20.51 179,318	5.91 500,438 242,416 8 38,500 42,900 20.56 350,365 1,045,856 - 228,250 90,058 7,877,314 2,842,375 - - -	5.91 500,438 $242,416$ $4,178,100$ 8 38,500 $42,900$ $1,131,400$ 20.56 350,365 $1,045,856$ $254,558$ - 228,250 $90,058$ - 7,877,314 $2,842,375$ $7,407,776$ - - - - - - - - - - - - - - - - - - - - - - - - - - - - - - - - - - - - - - - - - - - - - - - - - - - - - - - - - - - - - - - - - - - - <td< td=""><td>5.91 500,438 $242,416$ $4,178,100$ $766,376$ 8 38,500 $42,900$ $1,131,400$ $$ 20.56 350,365 $1,045,856$ $254,558$ $606,836$ $-$ 228,250 90,058 $$ $36,000$ $7,877,314$ $2,842,375$ $7,407,776$ $3,382,166$ $-$</td><td>5.91 500,438 $242,416$ $4,178,100$ $766,376$ $1,555,334$ 8 38,500 $42,900$ $1,131,400$ - - - 20.56 350,365 $1,045,856$ 254,558 $606,836$ $1,835,718$ - 228,250 90,058 - $36,000$ - - 7,877,314 $2,842,375$ $7,407,776$ $3,382,166$ $5,068,646$ - - - - - - - 0.57 $21,873$ $21,873$ $43,746$ $112,655$ - 7.30 $1,078,080$ $534,114$ $1,688,041$ $1,409,685$ $1,008,698$ 5.79 $667,131$ $723,535$ $1,515,106$ $1,847,422$ $1,288,025$ - 72,000 - - - 83,782 8.61 $21,450$ $21,450$ $42,900$ $592,900$ - 20.51 $179,318$ $68,786$ $1,218,667$ $1,122,721$ $1,903,016$ - - - 90,058 $36,000$ - - <!--</td--><td>5.91 500,438 242,416 4,178,100 766,376 1,555,334 7,242,664 8 38,500 42,900 1,131,400 - - 1,212,800 20.56 350,365 1,045,856 254,558 606,836 1,835,718 4,093,333 - 228,250 90,058 - 36,000 - 354,308 7,877,314 2,842,375 7,407,776 3,382,166 5,068,646 26,578,277 - - - - - - - - - - - - - - - - - - - - - - - - - - - - - - - - - - - - - - - - - - - - - - - - - - - - - - - - - 10.57 21,873 21,873</td></td></td<>	5.91 500,438 $242,416$ $4,178,100$ $766,376$ 8 38,500 $42,900$ $1,131,400$ $$ 20.56 350,365 $1,045,856$ $254,558$ $606,836$ $-$ 228,250 90,058 $$ $36,000$ $7,877,314$ $2,842,375$ $7,407,776$ $3,382,166$ $ -$	5.91 500,438 $242,416$ $4,178,100$ $766,376$ $1,555,334$ 8 38,500 $42,900$ $1,131,400$ - - - 20.56 350,365 $1,045,856$ 254,558 $606,836$ $1,835,718$ - 228,250 90,058 - $36,000$ - - 7,877,314 $2,842,375$ $7,407,776$ $3,382,166$ $5,068,646$ - - - - - - - 0.57 $21,873$ $21,873$ $43,746$ $112,655$ - 7.30 $1,078,080$ $534,114$ $1,688,041$ $1,409,685$ $1,008,698$ 5.79 $667,131$ $723,535$ $1,515,106$ $1,847,422$ $1,288,025$ - 72,000 - - - 83,782 8.61 $21,450$ $21,450$ $42,900$ $592,900$ - 20.51 $179,318$ $68,786$ $1,218,667$ $1,122,721$ $1,903,016$ - - - 90,058 $36,000$ - - </td <td>5.91 500,438 242,416 4,178,100 766,376 1,555,334 7,242,664 8 38,500 42,900 1,131,400 - - 1,212,800 20.56 350,365 1,045,856 254,558 606,836 1,835,718 4,093,333 - 228,250 90,058 - 36,000 - 354,308 7,877,314 2,842,375 7,407,776 3,382,166 5,068,646 26,578,277 - - - - - - - - - - - - - - - - - - - - - - - - - - - - - - - - - - - - - - - - - - - - - - - - - - - - - - - - - 10.57 21,873 21,873</td>	5.91 500,438 242,416 4,178,100 766,376 1,555,334 7,242,664 8 38,500 42,900 1,131,400 - - 1,212,800 20.56 350,365 1,045,856 254,558 606,836 1,835,718 4,093,333 - 228,250 90,058 - 36,000 - 354,308 7,877,314 2,842,375 7,407,776 3,382,166 5,068,646 26,578,277 - - - - - - - - - - - - - - - - - - - - - - - - - - - - - - - - - - - - - - - - - - - - - - - - - - - - - - - - - 10.57 21,873 21,873

Notes to the Consolidated Financial Statements (Continued

52. FINANCIAL INSTRUMENTS AND CAPITAL RISK MANAGEMENT (Continued)

(b) Financial risk management objectives and policies (Continued)

The amounts included above for financial guarantee contracts are the maximum amounts the Group could be required to settle under the arrangement for the full guaranteed amount if that amount is claimed by the counterparty to the guarantee. Based on expectations at the end of the reporting period, the Group considers that it is more likely than not that no amount will be payable under the arrangement. However, this estimate is subject to change depending on the probability of the counterparty claiming under the guarantee which is a function of the likelihood that the financial receivables held by the counterparty which are guaranteed suffer credit losses.

The amounts included above for variable interest rate instruments for non-derivative financial liabilities is subject to change if changes in variable interest rates differ to those estimates of interest rates determined at the end of the reporting period.

In addition to the amounts shown in the above table as at 31 December 2016, the Group may also be required to settle the maximum exposure to loss arising from discounted bills and endorsed bills arrangements with full recourse which were derecognized by the Group as detailed in note 28 in the next six months, amounting to RMB31,251,000 and RMB1,398,018,000 (2015: RMB15,000,000 and RMB1,107,629,000), respectively.

The amounts included above for variable interest rate instruments for non-derivative financial liabilities is subject to change if changes in variable interest rates differ to those estimates of interest rates determined at the end of the reporting period.

As at 31 December 2016, the Group has not entered into any master netting arrangements with counterparties. The collaterals of which, such as borrowings are disclosed in the corresponding notes, which are generally not on the net basis in financial position.

(c) Fair value

The fair value of financial assets and financial liabilities at amortized cost are determined in accordance with generally accepted pricing models based on discounted cash flow analysis.

The directors of the Company consider that the carrying amounts of financial assets and financial liabilities at amortized costs (except for the liability component of the convertible bonds as described below) recognized in the consolidated financial statements approximate their fair values.

52. FINANCIAL INSTRUMENTS AND CAPITAL RISK MANAGEMENT (Continued)

(c) Fair value (Continued)

204

	2016		201	5	
	Carrying		Carrying		
	amount	Fair value	amount	Fair value	
	RMB'000	RMB'000	RMB'000	RMB'000	
Liability component of convertible bonds	2,279,181	2,145,503	2,056,295	1,970,198	

The fair value of the liability component of convertible bonds as at 31 December 2016 and 2015 is under level 3 category and was determined by the directors of the Company with reference to the valuation performed by independent professional valuers. The fair value of the liability component of convertible bonds is determined by discounted cash flow using the inputs including estimated cash flows over the remaining terms of the convertible bonds and discount rate that reflected the credit risk of the Company.

Fair value measurements recognised in the statement of financial position that are measured at fair value on a recurring basis

Some of the Group's financial liabilities are measured at fair value at the end of each reporting year. The following table gives information about how the fair values of these financial liabilities are determined (in particular, the valuation technique(s) and inputs used).

Financial liabilities	Classified as	Fair v 31/12/2016 Rmb'000	ralue as at 31/12/2015 Rmb'000	Fair value hierarchy	Basis of fair value measurement/ valuation technique(s) and key input(s)	Significant unobservable input(s)	Relationship of unobservable inputs to fair value
 Derivative financial instrument arising from acquisition of Suniva 	Derivative financial liabilities	N/A	Liabilities – 251,877	Level 3	Monte Carlo Simulation model	Share price and Volatility	Refer to sensitivity analysis in note 52(b)
(2) Warrants liabilities arising from the acquisition of Lattice Power Group	g Derivative financial liabilities	Liabilities – 7,733	Liabilities – 262,662	Level 3	Binomial model	Volatility	Refer to sensitivity analysis in note 52(b

Notes to the Consolidated Financial Statements (Continued

52. FINANCIAL INSTRUMENTS AND CAPITAL RISK MANAGEMENT (Continued)

(c) Fair value (Continued)

Fair value measurements recognised in the statement of financial position that are measured at fair value on a recurring basis (Continued)

The following table represents the changes in Level 3 derivative financial instruments during the year ended 31 December 2016.

	Warrants Liabilities arising from acquisition of Lattice Power Group RMB'000	Financial instrument arising from acquisition of Suniva RMB'000	Total RMB'000
At beginning of the year	262,662	251,877	514,539
Derecognition upon issue of Total Consideration Shares on 11 March 2016	_	(156,476)	(156,476)
Total gain recognized in profit or loss included in other gains and losses and other expenses	(254,929)	(95,401)	(350,330)
At end of the year – liabilities	7,733	_	7,733

(d) Capital risk management

The Group manages its capital to ensure that the group entities will be able to continue as a going concern while maximizing the return to stakeholders through the optimization of the debt and equity balance. The Group's overall strategy remains unchanged during the year.

The capital structure of the Group consists of pledged bank deposits, restricted bank deposits, cash and cash equivalents, obligations under finance leases, borrowings, liability component of convertible bonds, bonds payable, equity which includes capital, special reserve, convertible bonds equity reserve and accumulated deficits.

The directors of the Company review the capital structure regularly. The directors of the Company consider the cost of capital and the risks associated with each class of capital, and will balance its overall capital structure through the payment of dividends, issue of bonds, issue of convertible bonds, issue of capital as well as raising and repayment of borrowings.

53. RETIREMENT BENEFITS SCHEMES

The Group operates MPF Scheme for all qualifying employees in Hong Kong under the Mandatory Provident Fund Schemes Ordinance. The assets of the MPF Scheme are held separately from those of the Group, in funds under the control of trustee. Under the rule of the MPF Scheme, the employer and its employees are each required to make contributions to the scheme at rate specified in the rules. The only obligation of the Group with respect of MPF Scheme is to make the required contributions under the scheme. No forfeited contribution is available to reduce the contribution payable in the future years.

The employees of the subsidiaries in the PRC are members of the state-managed retirement benefits scheme operated by the PRC government. The Group is required to contribute a certain percentage of their payroll to the retirement benefits scheme to fund the benefits. The only obligation of the Group with respect to the retirement benefits scheme is to make the required contributions under the scheme.

54. PLEDGE OF ASSETS

At the end of the reporting year, saved as pledged bank deposits and restricted bank deposits as set out in note 31 and the leased asset (i.e., machineries) under finance lease as set out in note 35, the Group had pledged its 100% equity interests in Wuxi Suntech Power Co., Ltd., Jiangsu Shunfeng Photovoltaic Technology Co., Ltd. and Shunfeng Photovoltaic Holdings Limited. Meanwhile, 15 subsidiaries of the Group, which operated solar power generation, 100% equity interests and related assets were also pledged in order to obtain bank borrowing. The following assets to various financial institutions for securing loans and general credit facilities granted to the Group.

	Year ended 31	Year ended 31 December		
	2016	2015		
	RMB'000	RMB'000		
Prepaid lease payments	65,317	102,400		
Property, plant and equipment	5,202,473	6,277,927		
Solar power plants	6,494,921	4,037,533		
Trade and other receivables	1,117,130	984,797		

55. RELATED PARTY DISCLOSURES

(a) Related party transactions

Saved as disclosed elsewhere in the consolidated financial statements, during the year, the Group has the following significant transactions with related parties.

		As at 31 December
Name of related party	Nature of transaction	2016 2015 RMB'000 RMB'000
Nanjing meteocontrol	Solar power plant operation and maintenance services charges	17,339 —

-

Notes to the Consolidated Financial Statements (Continued

55. RELATED PARTY DISCLOSURES (Continued)

(a) Related party transactions (Continued)

The remuneration of directors and other members of key management of the Group during the year was as follows:

	Year ended 31 December		
	2016	2015	
	RMB'000	RMB'000	
Basic salaries and allowances	13,203	15,350	
Performance-related incentive bonuses	1,385	1,366	
Retirement benefits scheme contributions	246	1,749	
	14,834	18,465	

The remuneration of directors and key executives is determined with reference to the performance of individuals and market trends.

56. CONTINGENT LIABILITY

	2016 RMB'000	2015 RMB'000
Guarantees provided to financial institutions in respect of banking facilities granted to third parties:		
Total guaranteed amounts	354,308	126,058
Less: amounts provided as financial guarantee contracts (note 36)	(307,655)	(79,405)
Unprovided amount	46,653	46,653

In addition, on 19 August 2016, the Company received a writ of summons taken out by King Success Corporate Consulting Limited ("King Success") against Company. In the writ of summons, King Success has alleged that King Success had subscribed for convertible bonds in the principal amount of HKD1,000,000,000 issued by the Company in 2014 pursuant to a written agreement entered into with the Company's placing agent and they were induced to subscribe for such bonds by misrepresentations made over, amongst others, the return to be generated from such convertible bonds. The writ of summons did not specify the amount of damages claimed.

56. CONTINGENT LIABILITY (Continued)

The Company is currently taking legal advice over the writ of summons and intends to defend the claim under the writ of summons vigorously. The directors with the assistance from the legal counsel appointed by the Company, based on the fact and information currently collected, assessed that the relevant impact to the consolidated financial statements to be immaterial.

57. EVENT AFTER THE REPORTING PERIOD

The following significant event took place subsequent to 31 December 2016:

On 2 March 2017, Bank of China (Hong Kong) Limited ("Bank of China"), as landlord, entered into a property leasing agreement (the "Property Leasing Agreement") with Shunfeng Photovoltaic Holdings Limited ("Shunfeng Holdings"), a directly wholly-owned subsidiary of the Company, Tiancheng International Auctioneer Limited ("Tiancheng International"), a connected person of the Company and Asia Pacific Resources Development Investment Limited, a company 100% owned by a substantial shareholder of the Company and therefore a connected person of the Company (collectively as the "Tenants").

Pursuant to the Property Leasing Agreement, Bank of China shall lease to the Tenants certain premises in Hong Kong for a term of 3 years commencing on 15 February 2017 and expiring on 14 February 2020. Shunfeng Holdings shall pay to Tiancheng International the rent at HKD293,873 per month, government rates, service and utility charges on a monthly basis, and Tiancheng International shall pay the relevant fees to Bank of China.

58. PARTICULARS OF PRINCIPAL SUBSIDIARIES OF THE COMPANY

Name of subsidiary	Place and date of incorporation/ establishment	Attribut equity in of the G As at 31 De	terest roup	Proport voting rig by the Co As at 31 De	ht held mpany	Paid-in share capital/ registered capital at 31 December 2016	Principal activities
		2016	2015	2016	2015		
Shunfeng Photovoltaic Holding Limited	Hong Kong 16 August 2010	100%	100%	100%	100%	HKD500	Investment holding
S.A.G. Solar GmbH & Co. KG	Germany 9 January 2014	100%	100%	100%	100%	EUR1,000	Trading and Investment holding
meteocontrol GmbH	Germany 29 January 1998	100%	100%	100%	100%	EUR30,300	Solar power plant operation and services
Wuxi Suntech Power Co., Ltd	The PRC 22 January 2001	100%	100%	100%	100%	RMB4,607,222,516	Manufacturing and sales Solar Products
Luoyang Suntech Power Co., Ltd.	The PRC) 100%	100%	100%	100%	RMB320,000,000	Manufacturing and sales of Solar Products

58. PARTICULARS OF PRINCIPAL SUBSIDIARIES OF THE COMPANY (Continued)

Name of subsidiary	Place and date of incorporation/Attributable equity interestProportion of voting right heldof subsidiaryestablishmentof the Group As at 31 Decemberby the Company As at 31 December		equity interest of the Group		voting right heldregistereby the Company31 Dece		voting right held registered capit by the Company 31 December		Principal activities
		2016	2015	2016	2015				
Suntech Japan	Japan 31 July 1967	100%	100%	100%	100%	JPY 450,000,000	Manufacturing and sales of Solar Products		
Jiangsu Shunfeng (note (b))	The PRC 10 October 2005	100%	100%	100%	100%	RMB4,835,512,127	Manufacturing and sales of Solar Products		
Changzhou Shunfeng Photovoltaic Materials Co., Ltd. (note (a))	The PRC 21 September 2010	100%	100%	100%	100%	RMB434,731,874	Manufacturing and sales of Solar Products		
Jiangsu Shunfeng Photovoltaic Electronic Power Co., Ltd (note (b))	The PRC 29 December 2011	100%	100%	100%	100%	USD200,000,000	Manufacturing and sales of Solar Products and provision of related installation services		
Shungfeng Photovoltaic Investment (China) Co., Ltd (note (b))	The PRC 13 May 2013	100%	100%	100%	100%	USD658,000,000	Investment holding and provision of technical advisory services		
Jiangxi Shunfeng Photovoltaic Investments Co., Ltd (note (a))	The PRC 24 June 2013	100%	100%	100%	100%	RMB450,000,000	Investment holding		
Lattice Power Corporation	The Island of Grand Cayman 18 January 2006	100%	100%	100%	100%	USD84,151.16	Manufacturing and sales of LED Products		
Lattice Power (Jiangxi) Co., Ltd (note (b))	The PRC 13 February 2006	100%	100%	100%	100%	USD123,000,000	Manufacturing and sales of LED Products		
Jiangxi Latticebright Co., Ltd (note (a))	The PRC 14 March 2013	100%	100%	100%	100%	RMB60,000,000	Manufacturing and sales of LED Products		
Jiangxi Changda Optoelectronic Science & Technology Co., Ltd (note (a))	The PRC 1 December 2000	100%	100%	100%	100%	RMB19,800,000	Manufacturing and sales of LED Products		

58. PARTICULARS OF PRINCIPAL SUBSIDIARIES OF THE COMPANY (Continued)

Name of subsidiary	Place and date of incorporation/ establishment	Attribu equity in of the G As at 31 De	terest Group	Proport voting rig by the Co As at 31 Do	jht held mpany	Paid-in share capital/ registered capital at 31 December 2016	Principal activities
		2016	2015	2016	2015		
Lattice Power (Changzhou) Co., Ltd (note (b))	The PRC 27 June 2011	100%	100%	100%	100%	USD36,000,000	Manufacturing and sales of LED Products
Mega-Solar	Japan 1 August 2014	100%	100%	100%	100%	JPY820,000,000	Solar power generation
Sangri Suntech Power Co., Ltd. (note (c))	The PRC 21 April 2011	100%	N/A	100%	N/A	RMB46,000,000	Solar power generation

Notes:

210

(a) The companies are limited liability companies.

(b) The companies are wholly owned foreign enterprises.

(c) A newly acquired subsidiary, which mainly holds completed solar power plants, during the year as detailed in note 47.

Apart from that Shunfeng Photovoltaic Investment (China) Co., Ltd. Issued the 3-year 7.8% RMB550,000,000 corporate bond due by 2018 on 10 November 2015 and the 2-year 7.7% RMB500,000,000 corporate bond due by 2018 on 22 June 2016, no other subsidiaries had issued any debt securities at the end of both years.

The above table lists the subsidiaries of the Group which, in the opinion of the directors of the Company, principally affected the results or assets of the Group. To give details of other subsidiaries would, in the opinion of the directors, result in particulars of excessive length.

²⁰¹⁶

Financial Summary

		For the ye	ear ended 31 D	ecember	
	2012	2013	2014	2015	2016
Results	RMB'000	RMB'000	RMB'000	RMB'000	RMB'000
Turnover	1,059,489	1,529,676	5,745,939	7,032,374	8,276,499
(Loss) profit before interest expenses and tax	(196,788)	(1,757,774)	1,775,927	785,370	(1,372,283)
Interest expenses	(74,733)	(44,162)	(322,165)	(699,605)	(1,031,825)
(Loss) profit before tax	(271,521)	(1,801,936)	1,453,762	85,765	(2,404,108
Income tax credit (expense)	185	(15,557)	(149,733)	(27,805)	4,713
(Loss) profit for the year	(271,336)	(1,817,493)	1,304,029	57,960	(2,399,395)
Total comprehensive income (expense) for the year (Loss) profit and total comprehensive (expense)	_	—	7,675	(24,644)	31,608
income for the year	(271,336)	(1,817,493)	1,311,704	33,316	(2,367,787)
(Loss) profit for the year attributable to:					
Owner of the Company	(186,347)	(1,815,641)	1,307,878	44,803	(2,109,843)
Non-controlling interest	(84,989)	(1,852)	(3,849)	13,157	(289,552)
	(271,336)	(1,817,493)	1,304,029	57,960	(2,399,395)
(Loss) profit and total comprehensive (expense) income attributable to:					
Owners of the Company	(186,347)	(1,815,641)	1,315,566	14,186	(2,080,982)
Non-controlling interests	(84,989)	(1,852)	(3,862)	19,130	(286,805)
	(271,336)	(1,817,493)	1,311,704	33,316	(2,367,787)
		As	at 31 Decemb	er	
	2012	2013	2014	2015	2016
Assets and liabilities	RMB'000	RMB'000	RMB'000	RMB'000	RMB'000
Total assets	2,051,610	9,638,582	21,131,710	28,859,411	28,013,407
Total liabilities	(1,620,318)	(7,857,359)	(15,004,712)	(20,687,373)	(21,922,125)
	431,292	1,781,223	6,126,998	8,172,038	6,091,282
Equity attributable to owners of the Company	490,548	1,777,211	6,121,854	6,628,177	4,812,591
Non-controlling interests	(59,256)	4,012	5,144	1,543,861	1,278,691
	431,292	1,781,223	6,126,998	8,172,038	6,091,282

Definitions

In this annual report, unless the context otherwise requires, the following terms shall have the following meanings:

"Board"	the board of director(s) of the Company
"Company", "we" or "us"	Shunfeng International Clean Energy Limited
"Corporate Governance Code"	the Corporate Governance Code contained in Appendix 14 to the Listing Rules
"Director(s)"	the director(s) of the Company
"Group"	the Company and its subsidiaries
"GW"	gigawatt, which equals to one billion watt
"HKD" or "HK\$"	Hong Kong dollars, the lawful currency of Hong Kong
"Hong Kong"	the Hong Kong Special Administrative Region of the PRC
"Hong Kong Stock Exchange"	The Stock Exchange of Hong Kong Limited
"Listing Rules"	the Rules Governing the Listing of Securities on the Hong Kong Stock Exchange
"Model Code"	the Model Code for Securities Transactions by Directors of Listed Issuers contained in Appendix 10 to the Listing Rules
"MW"	megawatt, which equals to one million watt
"MWh"	megawatt hour
"PRC" or "China"	the People's Republic of China
"RMB"	Renminbi, the lawful currency of the PRC
"Share(s)"	ordinary share(s) of HK\$0.01 each in the share capital of the Company
"Shareholder(s)"	shareholder(s) of the Company
"SFO"	Securities and Futures Ordinance, Chapter 571 of the Laws of Hong Kong
"United States" or "U.S."	the United States of America
"Wuxi Suntech"	Wuxi Suntech Power Co., Ltd., a company incorporated in the PRC and a wholly-owned subsidiary of the Company
"Year"	twelve months ended 31 December 2016

