









Sustainable Growth

Annual Report FY2016/2017 年度報告





Soya/Plant Milk 大豆/ 植物奶

























































Contents 目錄

Directors and Corporate Information 02 董事及集團資料

Financial Highlights 04 財務摘要

Chairman's Statement 06 主席報告

Group Chief Executive Officer's Report/Business Review 10 集團行政總裁報告/業務回顧

Awards and Recognitions 25 嘉許及表揚

Corporate Governance Report 30 企業管治報告

Directors and Senior Management 62 董事及高層管理人員

Report of the Directors 68 董事會報告

Independent Auditor's Report 83 獨立核數師報告

Consolidated Statement of Profit or Loss 91 綜合損益表

Consolidated Statement of Profit or Loss and 93 綜合損益及其他全面收益表 Other Comprehensive Income

Consolidated Statement of Financial Position 94 綜合財務狀況表

Consolidated Statement of Changes in Equity 97 綜合權益變動表

Consolidated Cash Flow Statement 99 綜合現金流量表

Notes to the Financial Statements 101 財務報表附註

Five Year Summary 205 五年財務摘要

Directors and Corporate Information 董事及集團資料

Board of Directors

Executive Chairman

Mr. Winston Yau-lai LO

Independent Non-executive Directors

Dr. the Hon. Sir David Kwok-po LI

Mr. Jan P. S. ERLUND

Mr. Valiant Kin-piu CHEUNG (retired on 2nd September 2016)

Mr. Anthony John Liddell NIGHTINGALE

Mr. Paul Jeremy BROUGH

(appointed on 3rd September 2016)

Non-executive Directors

Ms. Myrna Mo-ching LO

Ms. Yvonne Mo-ling LO

Executive Director and Group Chief Executive Officer

Mr. Roberto GUIDETTI

Group Chief Financial Officer

Mr. Chris Kin-shing LAU

Company Secretary

Ms. Paggie Ah-hing TONG

Registered and Head Office

No. 1 Kin Wong Street, Tuen Mun, New Territories, Hong Kong

Auditors

KPMG

Principal Bankers

The Bank of East Asia, Limited

The Hongkong and Shanghai Banking Corporation Limited

The Bank of Tokyo-Mitsubishi UFJ, Limited

Citibank, N.A.

Westpac Banking Corporation

China Merchants Bank Company, Ltd.

China Construction Bank Corporation

Bank of China Limited

董事會

執行主席

羅友禮先生

獨立非執行董事

李國寶爵士

Jan P. S. ERLUND 先生

張建標先生(於二零一六年九月二日退任)

黎定基先生

Paul Jeremy BROUGH 先生

(於二零一六年九月三日獲委任)

非執行董事

羅慕貞女士

羅慕玲女士

執行董事暨

集團行政總裁

陸博濤先生

集團首席財務總監

劉健成先生

公司秘書

湯亞卿女士

註冊辦事總處

香港新界

屯門建旺街一號

核數師

畢馬威會計師事務所

主要來往銀行

東亞銀行有限公司

香港上海滙豐銀行有限公司

三菱東京UFJ銀行

花旗銀行

西太平洋銀行

招商銀行股份有限公司

中國建設銀行股份有限公司

中國銀行股份有限公司

Directors and Corporate Information

董事及集團資料

Principal Lawyer

Stephenson Harwood

Share Registrar

Computershare Hong Kong Investor Services Limited 46/F., Hopewell Centre, 183 Queen's Road East, Wanchai, Hong Kong

Investor Relations Contact

Tel: (852) 2468 9644 Fax: (852) 2465 1008 Email: ir@vitasoy.com

主要法律顧問

羅夏信律師事務所

股份過戶登記處

香港中央證券登記有限公司 香港灣仔皇后大道東183號 合和中心46樓

投資者關係聯絡

電話:(852) 2468 9644 傳真:(852) 2465 1008 電郵:ir@vitasoy.com

Key Dates 重要日期

Closure of Register of Members 暫停辦理股份過戶登記

– Annual General Meeting

1st September 2017 (Friday) to 6th September 2017 (Wednesday) 二零一七年九月一日 (星期五) 至二零一七年九月六日 (星期三)

Record Date 記錄日期

股東週年大會

6th September 2017 (Wednesday) 二零一七年九月六日 (星期三)

Proposed Final and
 Special Dividends
 建議末期及特別股息

12th September 2017 (Tuesday) to 14th September 2017 (Thursday) 二零一七年九月十二日 (星期二)至二零一七年九月十四日 (星期四)

Record Date 記錄日期

14th September 2017 (Thursday) 二零一七年九月十四日(星期四)

Annual General Meeting 股東週年大會 at 9:30 a.m., 6th September 2017 (Wednesday)

Centenary I-II, Ground Floor, Marco Polo Hongkong Hotel, No. 3 Canton Road, Harbour City,

Tsim Sha Tsui, Kowloon, Hong Kong

於二零一七年九月六日(星期三)上午九時三十分

假座香港九龍尖沙咀廣東道3號海港城,馬哥孛羅香港酒店地下百年廳I-II

Final and Special Dividends Payable on 派發末期及特別股息 26th September 2017 (Tuesday) 二零一七年九月二十六日 (星期二)

Financial Highlights 財務摘要

Year Ended 31st March 截至三月三十一日止年度

Results

業績

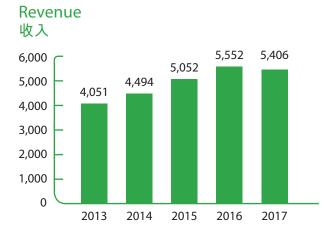
		2017 二零一七年 HK\$ million 港幣百萬元	2016 二零一六年 HK\$ million 港幣百萬元	% Change 百分比變動
Revenue	收入	5,406	5,552	-3
Gross Profit	毛利	2,873	2,826	+2
EBITDA (Earnings Before Interest Income, Finance Costs, Income Tax, Depreciation and Amortisation)	未計利息收入、融資成本、 所得税、折舊及攤銷 費用前盈利(「EBITDA」)	1,083	812	+33
Profit Attributable to Equity Shareholders of the Company	本公司股權持有人 應佔溢利	618	531	+16
Basic Earnings per Share (HK cents)	每股基本盈利(港仙)	58.9	50.9	+16
Total Dividends per Ordinary Share (HK cents)	每股普通股總股息 (港仙)	35.1*	30.3	+16

^{*} Special dividend of HK4.2 cents per ordinary share has been included in FY2016/2017.

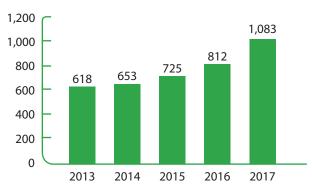
*二零一六/二零一七財政年度包括特別股息每股普通股4.2港仙。

Year Ended 31st March 截至三月三十一日止年度

HK\$ million 港幣百萬元

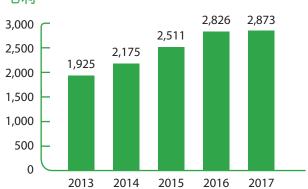


EBITDA 未計利息收入、融資成本、所得税、 折舊及攤銷費用前盈利

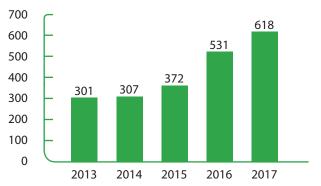


Note: In order to comply with Revised Hong Kong Accounting Standard 19, Employee benefits, that is effective for accounting period beginning on 1st January 2013, the Group adopted new accounting policies for defined benefit plans. Figure for the year FY2012/2013 has been adjusted.

Gross Profit 毛利



Profit Attributable to Equity Shareholders of the Company 本公司股權持有人應佔溢利



附註:經修訂之《香港會計準則》第19號「僱員福利」於二零 一三年一月一日開始之會計期間生效,為遵守有關規 定,本集團就界定福利計劃採納新會計政策。二零一二 /二零一三財政年度之數字已獲調整。

Financial Highlights

財務摘要

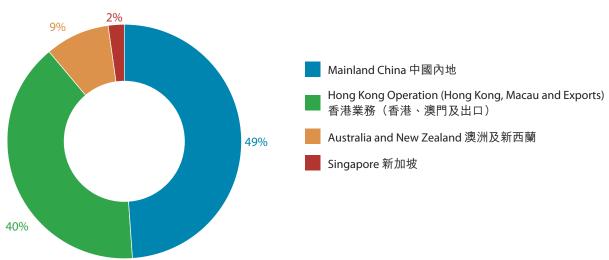
As at 31st March 於三月三十一日

Financial Position 財務狀況

		2017 二零一七年 HK\$ million 港幣百萬元	2016 二零一六年 HK\$ million 港幣百萬元	% Change 百分比變動
Total Assets	總資產	4,487	4,185	+7
Net Cash Balance/(Net Borrowing Balance)	現金淨額/(借貸淨額)	644	(77)	N/A 不適用
Total Equity Attributable to Equity Shareholders of the Company	本公司股權持有人 應佔權益總額	2,471	2,200	+12

Year Ended 31st March 2017 截至二零一七年三月三十一日止年度

Sales Analysis by Location 銷售分析(按地區)



Chairman's Statement

主席報告

Despite the challenging economic environment, the Vitasoy Group delivered another year of steady performance in FY2016/2017.



Chairman's Statement

主席報告

Due to the divestiture of the North American Mainstream and SAN SUI Business (the "North American divestiture"), the Group registered a sales decrease of 3% (flat on a constant currency basis). Excluding the impact of the North American divestiture, revenue increased by 6% year-on-year to HK\$5,360 million, and 8% on a constant currency basis. Profit attributable to equity shareholders of the Company increased by 16% to HK\$618 million, mainly due to the gain from the North American divestiture. Net of the impact of the North American divestiture, the underlying profit attributable to equity shareholders of the Company grew by 2%.

In view of the Group's business growth and healthy financial position, the Board will recommend a final dividend of HK27.1 cents per ordinary share and a special dividend of HK4.2 cents per ordinary share at the Annual General Meeting to be held on 6th September 2017. Together with the interim dividend of HK3.8 cents per ordinary share, this brings the total dividend for FY2016/2017 to HK35.1 cents per ordinary share (FY2015/2016 total dividend: HK30.3 cents per ordinary share).

Delivering Sustainable Growth

The business performance of FY2016/2017 reflects the execution of a steady "Sustainable Growth" strategy, which has weathered volatile market conditions in our core markets as well as rising competitive pressure to deliver measurable gains. The Group will continue to adhere to this proven strategy, supplemented by significant capital investments made in recent years, to deliver long-term value for our shareholders, business partners and key stakeholders.

Steady Performance Across Markets

Mainland China remained the largest contributor to the Group's revenue at 49%. During FY2016/2017, sales revenue grew by 11% to HK\$2,666 million. Adjusting for currency fluctuations by reporting in RMB, sales grew by 17%.

On a comparable basis, the Hong Kong sales remained flat and a slight drop of 1% in operating profit was recorded. After re-clustering the post-divestiture North American business under Hong Kong, revenue increased by 5% to HK\$2,168 million. Focusing on growing our main VITASOY franchise, we augmented our presence through increased distribution channels and new innovative products.

由於出售北美洲主流業務及山水品牌業務(「出售北美洲事項」),本集團銷售錄得3%減幅(按固定匯率基準計算銷售維持不變)。倘不計及出售北美洲事項的影響,收入按年增長6%至港幣5,360,000,000元,若按固定匯率基準計算則錄得8%的升幅。本公司股權持有人應佔溢利增加16%至港幣618,000,000元,增幅主要來自出售北美洲事項的收益。倘撇除出售北美洲事項的影響,本公司股權持有人應佔相關溢利則有2%的升幅。

鑒於本集團業務增長且財務狀況穩健,董事會將於二零一七年九月六日舉行的股東週年大會上建議派發末期股息每股普通股27.1港仙及特別股息每股普通股4.2港仙。連同中期股息每股普通股3.8港仙,二零一六/二零一七財政年度股息總額將達到每股普通股35.1港仙(二零一五/二零一六財政年度股息總額:每股普通股30.3港仙)。

達致可持續增長

二零一六/二零一七財政年度的業務表現反映持續執行「可持續增長」策略的成果。雖然核心市場市況越趨不穩定及競爭壓力加大,但仍可取得顯著收益。本集團將會繼續堅守此行之有效的策略,輔以近年作出的重大資本投資,為股東、業務夥伴及主要持份者締造長遠價值。

各地市場表現穩健

中國內地仍然為本集團最大的收入來源,佔49%。於二零一六/二零一七財政年度內,銷售收入增加11%至港幣2,666,000,000元。倘以人民幣呈報以調整外匯波動影響,則銷售上升17%。

香港的銷售按可比較基準計算維持不變,經營溢利則錄得1%輕微跌幅。若計算出售後重新納入香港業務的北美洲業務,則收入上升5%至港幣2,168,000,000元。我們專注發展主要的維他奶品牌產品,並透過增加分銷渠道及開發創新產品擴大我們的業務版圖。

主席報告

Australia and New Zealand delivered a satisfactory result with revenue up 12% to HK\$472 million. With a solid core business and a disciplined, well-tailored commercial strategy, we have improved in-store execution, promotion strategy, distribution and our product range to enhance our market leadership in Australia.

The past year was a year of transition for the Singapore business, with sales slowing by 5% to HK\$100.4 million as we changed to another import distributor for ambient beverages. Part of this decline was due to a planned decrease in inventories as we switched to the new distributor.

Expansion into the Philippines

The Group has formed a joint venture with Universal Robina Corporation in the Philippines to sell soya milk. Our joint venture partner is well connected in the market, and brings established distribution capabilities to the new venture. We look forward to bringing Vitasoy's high quality plant based nutrition to the health-conscious consumers in the Philippines.

Focus on Sustainability

After publishing our first Sustainability Report two years ago, we have since re-articulated our sustainable plant-based nutrition vision, identified specific areas of action in our product portfolio and our operations, and set measurable key performance indicators through 2025. With sustainability firmly integrated into the Group's corporate positioning, our third Sustainability Report, to be published in July 2017, describes our continual progress towards making the right products and making products the right way.

The Year Ahead

Going forward, Vitasoy will continue to focus on implementation and execution of our Sustainable Growth strategy. We are committed to investing in the long-term development of the business, and will maintain efforts to expand our operations and generate solid returns for our investors. Although the current and foreseeable market conditions remain challenging, the Group is well positioned to deliver disciplined growth and sustainable success.

澳洲及新西蘭取得良好業績,收入增長12%至港幣472,000,000元。憑藉穩健的核心業務以及度身訂製的嚴謹商業策略,我們的店內推廣活動、宣傳策略、分銷及產品種類均進一步完善,令我們於澳洲的市場領導地位更形穩固。

過去一年,新加坡業務因處於轉換飲品進口分銷商的過渡期,銷售下滑5%至港幣100,400,000元。 部分跌幅乃由於我們在過渡至新分銷商時刻意減少存貨量所致。

擴充業務至菲律賓

本集團與Universal Robina Corporation於菲律賓 成立合營公司銷售豆奶。合營公司夥伴擁有良好 市場網絡,能把既有的分銷能力提供給新合營公 司。我們期待將維他奶的高品質植物營養產品供 應給菲律賓當地關注健康的消費者。

專注可持續發展

繼兩年前刊發首份可持續發展報告後,我們再次重申我們提供以植物成分為主的可持續營養之願景,並在產品組合及營運方面識別了採取行動的特定範疇,訂下在二零二五年前的可量度關鍵績效指標。可持續發展已深深植根於本集團的企業定位之中,在二零一七年七月刊發的第三份可持續發展報告內,將會載述在「生產合適的產品」及「採用合適的生產方法」兩方面持續取得的進展。

展望來年

展望未來,維他奶將會繼續專注實施及執行其可 持續增長策略。我們會致力投資於業務的長遠發 展,並將繼續擴充營運,為投資者締造穩健的回 報。儘管目前及可預見將來的市況仍然充滿挑 戰,本集團已準備就緒,爭取審慎的業務增長及 可持續的成果。

Chairman's Statement

主席報告

Appreciation and Welcome

On behalf of the Board, I would like to welcome Mr. Paul Jeremy BROUGH, who joined us as an Independent Non-executive Director on 3rd September 2016. Mr. Brough brings a rich background of business and financial expertise to the Board, and has served as chairman of the Audit Committee and a member of the Remuneration and Nomination Committee since his appointment. I also wish to take this opportunity to welcome Dr. Roy Chi-ping CHUNG, Mr. Peter Tak-shing LO and Ms. May LO, who will join the Board on 24th June 2017. Our new board members bring valuable financial, business and technical expertise, knowledge and experience to Vitasoy Group as we move forward in achieving innovation, sustainability and growth.

I wish to extend my sincere thanks to the Board, the management team and our staff for their tireless dedication, enthusiasm and commitment; as well as our shareholders, customers, suppliers and business partners for their continued support.

Winston Yau-lai LO Executive Chairman 23rd June 2017

致謝及歡迎

本人謹代表董事會歡迎 Paul Jeremy BROUGH 先生於二零一六年九月三日加入董事會,出任獨立非執行董事一職。Brough 先生為董事會帶來豐富的業務經驗及財務專業知識,自獲委任以來,已開始擔任審核委員會主席以及薪酬及提名委員會成員。本人亦藉此機會歡迎鍾志平教授、羅德承先生及羅其美女士將於二零一七年六月二十四日加入董事會。我們的新董事會成員為維他奶集團帶來了寶貴的財務、商業及技術專長等知識和經驗,有助我們致力不斷地實現創新、可持續性及業務增長。

本人謹此衷心感謝董事會、管理團隊及各位員工 的不懈努力、熱誠及盡職,亦藉此感謝股東、客 戶、供應商及業務夥伴的長期支持。

羅友禮 *執行主席* 二零一七年六月二十三日

集團行政總裁報告/業務回顧

In FY2016/2017, our Group delivered another year of steady performance with our Sustainable Growth strategy in the context of rising competitive pressure and increasingly volatile economic conditions.



集團行政總裁報告/業務回顧

Overall, the Group recorded a 3% decrease in net revenue and 16% growth in profit attributable to equity shareholders of the Company due to our divestiture of the North American Mainstream and SAN SUI Business (the "North American divestiture") for a pre-tax net gain of approximately USD24.4 million during the year under review. As a result of the North American divestiture, Vitasoy USA ceased to be a local manufacturing business, and the post-divestiture business is now reported under our Hong Kong operation because the business now focuses only on driving sales growth in beverages imported from Hong Kong. For comparison purposes, the financial highlights section separately presents the business results after the impact of the North American divestiture, business results of the divested business, the transaction costs as well as the tax related to the North American divestiture).

回顧年度內,我們出售北美洲主流業務及山水品牌業務(「出售北美洲事項」)錄得税前淨收益約24,400,000美元,雖令本集團整體的淨收入減少3%,但本公司股權持有人應佔溢利卻因而錄得16%的升幅。出售北美洲事項後,維他奶美國已停止當地的生產業務,出售北美洲事項後的業務,現僅專注推動香港進口飲料的銷量增長,並已納入香港業務呈報。為作比較之用,財務務要一節會把計及出售北美洲事項影響後的業務等鎮(包括出售北美洲事項的淨收益、出售業務的環務業績、交易成本及有關出售北美洲事項的税項)分開呈列。

Net of the North American divestiture, the Group achieved a year-on-year sales growth of 6% (8% on a constant currency basis) whilst profit from operations grew 3%. The slower operating profit growth was due to our deliberate investment in building brand equity and geographical expansion – which are designed to secure the Group's long-term position in our chosen markets.

倘不計及出售北美洲事項,本集團的銷售按年增長6%,而按固定匯率基準計算則錄得8%的升幅,經營溢利則增長3%。因我們刻意投資提高品牌價值及擴闊地區市場,以鞏固本集團在選定市場上的長遠地位,經營溢利增長有所放緩。

Mainland China delivered another year of strong double digit sales growth at 17% in RMB. Hong Kong maintained its leadership position, whilst Australia also had a good year with a sales growth of 10% in AUD.

以人民幣計算,中國內地的銷售於本年度再次錄得17%的強勁雙位數增長。香港維持其一貫領導地位,若以澳元計算,澳洲的銷售錄得10%的理想增長。

During the year, the Group formed a new joint venture with Universal Robina Corporation in the Philippines, focusing on the sale of soya milk drinks. Sales will start in FY2017/2018. Although expected contributions will be modest in this first phase, this venture will help the Group explore the potential of plant-based, sustainable beverages in the Philippines, and together with our Singapore operation will enable us to scale up in the promising South East Asian market.

年內,本集團與Universal Robina Corporation於菲律賓成立新合營公司,以銷售豆奶飲品為主要業務,並將於二零一七/二零一八財政年度開始銷售。雖然預期第一階段的貢獻稍低,但該合營公司將有助本集團在菲律賓開拓以植物成分為主的可持續飲品的發展潛力,加上我們現有的新加坡業務,將會擴大我們在前景可觀的東南亞市場之業務規模。

By divesting from the North American tofu business and establishing the Philippines soya milk joint venture, we have reconfigured our Group business to be more geographically focused on the high potential Asian region and on our core category expertise.

藉着出售北美洲豆腐業務及成立菲律賓豆奶合營公司調整業務發展方向,在地區擴展方面更集中發展具龐大潛力的亞洲地區,以及我們專長的核心品類。

集團行政總裁報告/業務回顧

Infrastructure-wise, our new production facility in Wuhan, Mainland China delivered the expected benefits in efficiency and logistics. After the smooth implementation of our Enterprise Resources Planning (ERP) platform in Mainland China, we have started the rollout of ERP in Hong Kong and Macau. This ERP platform provides important analytical tools that will enable faster and more accurate decisions, as well as enhance the Group's operational efficiency across different functions.

On Sustainability, the Group is on track to deliver its Portfolio and Environment Key Performance Indicators identified in the 10 year glide path to 2025, and separately illustrated in our Sustainability Report. This area is a pillar of our corporate mission. We are thus consistently driving internal enrolment by embedding sustainability contributions into our performance management evaluation system.

The Operating Environment

The beverage industry is characterised by ever more intense competition, fragmentation in declining and accelerating segments, and higher operating costs. Our core markets of Mainland China, Hong Kong, Australia and Singapore experienced slower domestic growth, which has led to retailers' discounts and pressure on margins. Currency fluctuations against the US dollar impacted the results of some operations when converted back to the Hong Kong dollar. The Group has secured several long term contracts to mitigate the impact of increasing commodity prices, and continued to focus its efforts on delivering high quality plant-based sustainable products which meet shoppers' increased demand for health and well-being.

Financial Highlights

The financial position of the Group remains healthy. Key financial indicators including revenue, gross profit margin and return on capital employed, all reflect the solid position of the business. The following table presents the Group's key financial highlights for the years ended 31st March 2017 and 31st March 2016:

中國內地武漢的新生產設施設備完善,成功發揮預期的效率及物流優勢。繼於中國內地順利實施企業資源計劃(ERP)平台後,我們已開始於香港及澳門推行ERP。該ERP平台提供重要的分析工具,有助部門作出更快更準確的決定,同時提高本集團不同功能部門的營運效率。

可持續發展方面,本集團的產品組合及環境關鍵 績效指標,均朝向二零二五年之十年發展計劃, 而且進度理想,該等指標亦於我們的可持續發展 報告內獨立呈列。可持續發展是我們實踐企業使 命的支柱。因此,我們把對可持續發展的貢獻, 加入工作表現評核制度內,從而持續推動公司內 部參與可持續發展。

經營環境

飲品行業的競爭日益激烈,競爭者業務表現不一,且經營成本上漲。本集團各核心市場(包括中國內地、香港、澳洲及新加坡)的本土經濟均呈現增長放緩,迫使零售商提供更多折扣,令盈利率受壓。由於美元匯率出現波動,影響部分業務以港幣計算的業績。本集團已簽訂多份長期合約,以減低原材料價格日益上漲所帶來的影響。此外,本集團繼續致力提供以植物成分為主的可持續優質產品,滿足消費者對健康生活的殷切需求。

財務摘要

本集團的財務狀況保持穩健。主要財務指標,其中包括收入、毛利率和資本回報率,均反映出穩健的業務狀況。下表呈列本集團截至二零一七年三月三十一日及二零一六年三月三十一日止年度之主要財務摘要:

Group Chief Executive Officer's Report/Business Review 集團行政總裁報告/業務回顧

		Year ended 31st March 截至三月三十一日止年度		
		2017 二零一七年 HK\$ million 港幣百萬元	2016 二零一六年 HK\$ million 港幣百萬元	Change 變動
Revenue	收入	5,406	5,552	-3%
Revenue (excluding the impact of the North American divestiture)	收入 (扣除出售北美洲事項的影響)	5,360	5,072	+6%
Gross profit	毛利	2,873	2,826	+2%
Gross profit (excluding the impact of the North American divestiture)	毛利 (扣除出售北美洲事項的影響)	2,863	2,716	+5%
EBITDA (Earnings before interest income, finance costs, income tax, depreciation and amortisation)	未計利息收入、融資成本、所得税、 折舊及攤銷費用前盈利 (「EBITDA」)	1,083	812	+33%
EBITDA (excluding the impact of the North American divestiture)	EBITDA (扣除出售北美洲事項的影響)	896	848	+6%
Profit from operations	經營溢利	848	603	+41%
Profit from operations (excluding the impact of the North American divestiture)	經營溢利 (扣除出售北美洲事項的影響)	661	642	+3%
Profit attributable to equity shareholders of the Company	本公司股權持有人應佔溢利	618	531	+16%
Profit attributable to equity shareholders of the Company (excluding the impact of the	本公司股權持有人應佔溢利 (扣除出售北美洲事項的影響)			
North American divestiture)		516	504	+2%
Gearing ratio	借貸比率	8%	16%	-8% points 百分點
ROCE (Return on capital employed)	資本回報率	39%	34%	+5% points 百分點

集團行政總裁報告/業務回顧

Revenue

For the year ended 31st March 2017, the Group's revenue decreased by 3% to HK\$5,406 million (FY2015/2016: HK\$5,552 million), due to the North American divestiture. Excluding the impact of the North American divestiture, the Group achieved a revenue increase of 6% against last year in Hong Kong dollars, equivalent to an increment of 8% on a constant currency basis.

Mainland China: +11% (+17% in local currency)

Mainland China has become the Group's largest market, driven by the dedicated execution of our "Go Deep Go Wide" strategy. We remained focused on enhancing our brand equity, supported by strong marketing and in-store execution. The 5% depreciation of the Renminbi during the year has negatively impacted growth rates when reported in Hong Kong dollars.

Hong Kong Operation (Hong Kong, Macau and Exports): +5%

The Hong Kong Operation registered growth after re-clustering the post-divestiture North American business under it. Excluding Vitasoy USA, the Hong Kong Operation business has remained stable.

Australia and New Zealand: +12%

(+10% in local currency)

The Australia and New Zealand business recorded steady sales growth with our plant milk business achieving the top market leadership position in both Australia and New Zealand.

Singapore: -5%

(-5% in local currency)

The Singapore tofu business maintained a steady increase in sales, driven by vibrant export sales. Overall performance was affected by lower sales in the Imported Beverage business, as we deliberately reduced existing inventories ahead of the transition to a new distributor.

Gross Profit and Gross Profit Margin

The Group's gross profit for the year FY2016/2017 was HK\$2,873 million, up 2% (FY2015/2016: HK\$2,826 million), driven by an improvement in gross profit margin.

Gross profit margin improved to 53% in FY2016/2017 (FY2015/2016: 51%) attributable to improved manufacturing efficiency resulting from increased volume as well as favourable commodity prices particularly for milk powder, soya beans, packaging materials and crude oil. Excluding the impact of the North American divestiture, gross profit margin remained at a similar level to that of last year.

收入

截至二零一七年三月三十一日止年度,由於出售北美洲事項,本集團的收入減少3%至港幣5,406,000,000元(二零一五/二零一六財政年度:港幣5,552,000,000元)。倘不計及出售北美洲事項的影響,本集團以港幣計算的收入較去年錄得6%的增幅,若按固定匯率基準計算則錄得8%的增幅。

中國內地:+11%

(以當地貨幣計算+17%)

憑著我們致力執行「更深更廣」業務策略,中國內地業務已成為本集團最大的市場。在強勁的市場推廣及店內推廣活動執行的支持下,我們繼續專注提高品牌價值。人民幣於年內貶值5%,不利我們以港幣呈報的增長率。

香港業務(香港、澳門及出口): +5%

北美洲業務被出售並重新納入香港業務後,香港 業務錄得增長。倘不計及維他奶美國,香港業務 的表現維持穩定。

澳洲及新西蘭:+12%

(以當地貨幣計算+10%)

澳洲及新西蘭業務的銷售穩步增長,植物奶品類業務在澳洲及新西蘭的市場上均佔據領導地位。

新加坡:-5%

(以當地貨幣計算-5%)

出口銷售暢旺,令新加坡豆腐品類業務的銷售維持穩定增長。由於我們刻意在更換新分銷商前減少現有存貨量,導致進口飲料業務銷售下降,整體表現因此受到影響。

毛利及毛利率

本集團於二零一六/二零一七財政年度的毛利為 港幣 2,873,000,000 元,上升 2%(二零一五/二零 一六財政年度:港幣 2,826,000,000 元),由毛利 率上升所帶動。

毛利率於二零一六/二零一七財政年度上升至53%(二零一五/二零一六財政年度:51%),是由於產量增加令生產效率得以提升,加上原材料價格回落(尤其是奶粉、大豆、包裝物料及原油)所致。倘不計及出售北美洲事項的影響,則毛利率與去年的水平相若。

集團行政總裁報告/業務回顧

Operating Expenses

Total operating expenses remained at the same level, being HK\$2,250 million (FY2015/2016: HK\$2,254 million) for the year under review, mainly due to stringent cost management.

Marketing, selling and distribution expenses were also stable at HK\$1,492 million (FY2015/2016: HK\$1,497 million) as a result of careful cost management and savings in transportation costs. The location of the Wuhan plant has shortened product delivery distances to our customers in Central China, leading to savings in fuel and shipping costs.

Administrative expenses increased 4% to HK\$488 million (FY2015/2016: HK\$468 million), reflecting inflationary adjustments on salary; strengthened organisational capacity and capability; increased depreciation charges associated with capital investment in recent years; and higher travelling and recruitment expenses linked to the expansion of organisational capacity and capability.

Other operating expenses were HK\$270 million, versus HK\$289 million for the same period last year.

EBITDA (Earnings Before Interest Income, Finance Costs, Income tax, Depreciation and Amortisation)

EBITDA for the year was HK\$1,083 million, up 33% year-on-year. Excluding the North American divestiture, EBITDA increased by 6%, mainly driven by higher gross profit and cost savings.

The EBITDA to revenue margin for the year was 20%. Net of the North American divestiture, the EBITDA to revenue margin was 17%.

Profit From Operation

With the improvement in gross profit and the one off net gain on the North American divestiture, as well as stringent control of operating costs, profit from operations increased by 41% to HK\$848 million. Excluding the impact of the North American divestiture, profit from operations increased by 3% compared to the previous year.

Profit Before Taxation

Profit before taxation improved by 41% to HK\$844 million (FY2015/2016 HK\$599 million). Excluding the impact of the North American divestiture, profit before taxation improved by 3% – mainly due to a reduction in net finance costs as a result of prudent cash flow management, in spite of a moderate increase in depreciation and amortisation charges.

經營費用

由於採取嚴謹的成本管理措施,總經營費用於回顧年度維持相同水平,為港幣2,250,000,000元(二零一五/二零一六財政年度:港幣2,254,000,000元)。

由於審慎管理成本及節省運輸成本,市場推廣、銷售及分銷費用亦得以保持穩定,為港幣1,492,000,000元(二零一五/二零一六財政年度:港幣1,497,000,000元)。武漢廠房所在位置縮短了向華中地區客戶運送產品的距離,因而節省燃油及運輸成本。

由於薪金因應通脹而作出調整、組織能力及擴充實力的提升,加上近年資本投資相關的折舊支出上升,以及提升組織能力及擴充實力所涉及的公務旅費及招聘開支上升,行政費用增加4%至港幣488,000,000元(二零一五/二零一六財政年度:港幣468,000,000元)。

其他經營費用為港幣 270,000,000 元,去年同期則 為港幣 289,000,000 元。

未計利息收入、融資成本、所得税、 折舊及攤銷費用前盈利(「EBITDA」)

年內的EBITDA為港幣1,083,000,000元,按年上升33%。倘不計及出售北美洲事項,則EBITDA上升6%,增幅乃主要由於毛利增加及節省成本所致。

年內的EBITDA佔銷售利潤率為20%。倘扣除出售 北美洲事項,則EBITDA佔銷售利潤率為17%。

經營溢利

由於毛利增加及出售北美洲事項帶來一次性淨收益,加上嚴格控制經營成本,經營溢利增加41%至港幣848,000,000元。倘不計及出售北美洲事項的影響,則經營溢利較去年增加3%。

除税前溢利

除税前溢利上升41%至港幣844,000,000元(二零一五/二零一六財政年度:港幣599,000,000元)。倘不計及出售北美洲事項的影響,則除税前溢利上升3%一主要是由於折舊及攤銷費用溫和增長,但審慎的現金流量管理降低了融資成本淨額所致。

集團行政總裁報告/業務回顧

Taxation

Income tax charged for the year was HK\$190 million (FY2015/2016: HK\$34 million). The increase was due to the increase in operating profit and the tax expenses of HK\$84 million incurred on the North American divestiture. Income tax charged for the year (net of the impact of the North American divestiture) was HK\$106 million (FY2015/2016: HK\$100 million). Excluding the above, the effective tax rate would have remained at the same level as last year, at 16%.

Profit Attributable to Equity Shareholders of the Company

Profit attributable to equity shareholders of the Company was HK\$618 million, representing an increase of 16% compared to the previous year (FY2015/2016: HK\$531 million). Excluding the impact of the North American divestiture, profit attributable to equity shareholders of the Company increased by 2%, mainly due to improvements in operating profit and reduction in net finance costs which were partly offset by higher tax charges.

Financial Position

We finance our operations and capital expenditure primarily through internally generated cash flows as well as banking facilities provided by our principal bankers.

As at 31st March 2017, our cash and bank deposits amounted to HK\$853 million (31st March 2016: HK\$273 million). 66%, 24% and 7% of our cash and bank deposits were denominated in Hong Kong dollars (HKD), Renminbi (RMB) and United States dollars, respectively (31st March 2016: 14%, 69% and 9%).

As of 31st March 2017, the Group had a net cash balance of HK\$644 million (31st March 2016: net borrowing balance of HK\$77 million). Available banking facilities amounted to HK\$931 million (31st March 2016: HK\$1,036 million) to facilitate future cash flow needs.

The Group's borrowings (including obligations under finance leases) amounted to HK\$209 million (31st March 2016: HK\$350 million). The borrowings comprised HK\$200 million in HKD denominated borrowings and HK\$9 million in Australian dollar denominated borrowings. Fixed rate borrowings amounted to HK\$9 million, with an effective interest rate of 5.64% and 7.50% for bank loans and obligations under finance leases, respectively.

税項

年內所繳納的所得税為港幣 190,000,000元 (二零 一五/二零一六財政年度:港幣 34,000,000元)。 税項增幅是由於經營溢利增加及就出售北美洲事項產生税項費用港幣 84,000,000元所致。倘不計及出售北美洲事項的影響,則年內所繳納的所得稅為港幣 106,000,000元 (二零一五/二零一六財政年度:港幣 100,000,000元)。倘不計及以上的影響,則實際稅率為16%,與去年維持相同水平。

本公司股權持有人應佔溢利

本公司股權持有人應佔溢利為港幣618,000,000元,較去年增加16%(二零一五/二零一六財政年度:港幣531,000,000元)。倘不計及出售北美洲事項的影響,本公司股權持有人應佔溢利增加2%,主要是由於經營溢利上升、融資成本淨額減少,而其部分溢利為較高税項所抵銷所致。

財務狀況

我們主要透過動用內部現金及主要來往銀行所提 供的銀行信貸額,為營運和資本支出提供資金。

於二零一七年三月三十一日,我們的現金及銀行存款為港幣853,000,000元(二零一六年三月三十一日:港幣273,000,000元)。當中66%、24%和7%的現金及銀行存款分別以港幣、人民幣和美元計值(二零一六年三月三十一日:14%、69%和9%)。

於二零一七年三月三十一日,本集團的現金淨額 為港幣 644,000,000元(二零一六年三月三十一 日:借貸淨額港幣 77,000,000元)。可供動用的銀 行信貸額為港幣 931,000,000元(二零一六年三月 三十一日:港幣 1,036,000,000元),以滿足未來 的現金流量需要。

本集團的借貸(包括融資租賃之債務)為港幣209,000,000元(二零一六年三月三十一日:港幣350,000,000元)。借貸包括以港幣計值的港幣200,000,000元借貸及以澳元計值的港幣9,000,000元借貸。固定利率借貸為港幣9,000,000元,實際利率分別是銀行借貸的5.64%和融資租賃之債務的7.50%。

集團行政總裁報告/業務回顧

The gearing ratio (total borrowings/total equity attributable to equity shareholders of the Company) decreased to 8% (31st March 2016: 16%) as various capital expenditure projects were completed during the year and the Group started to repay borrowings using internally generated cash as well as the proceeds from the North American divestiture.

The Group's return on capital employed (ROCE) (EBITDA/average non-current debt and equity) for the year was 39% (FY2015/2016: 34%). The increase in ROCE was due to the one-off gain from the North American divestiture and efficient employment of capital to generate higher shareholder value.

Capital expenditure incurred during the year decreased to HK\$197 million (FY2015/2016: HK\$714 million). The significant drop was because the Wuhan plant construction was largely completed and installation of production lines in our Foshan plant was also completed. The capital expenditure was invested in the construction of our new plant in Wuhan, Mainland China, as well as upgrade of existing production machinery in both Hong Kong and Mainland China.

Assets with a carrying value of HK\$65 million (31st March 2016: HK\$71 million) were pledged under certain loans and lease arrangements.

Non-financial Key Performance Indicators

The Group publishes various non-financial key performance indicators (KPIs) in the "Sustainability Report 2016/2017", which will be released in July 2017 and dispatched to shareholders together with this Annual Report. The KPIs focused on product portfolio enhancements in plant-based nutrition and reduction of fat and sugar content, energy and water management, and environmental impact reduction for packaging and waste materials. There were no material changes to the Group's non-financial KPIs during FY2016/2017.

Financial Risk Management

The Group's overall financial management policy focuses on controlling and managing risks, covering transactions being directly related to the underlying businesses of the Group. For synergy, efficiency and control, the Group operates a central cash and treasury management system for all subsidiaries. Borrowings are normally taken out in local currencies by the operating subsidiaries to fund and partially hedge their investments.

The financial risks faced by the Group were mainly connected with uncertainties in interest rates and exchange rate movements. At the close of FY2016/2017, the Group entered into foreign exchange contracts to hedge against foreign currency fluctuations for the receipt of royalty income in Australian dollars from our Australian operation.

由於本年度完成多個資本支出項目,且本集團開始動用內部現金及出售北美洲事項的所得款項償還借貸,借貸比率(按借貸總額與本公司股權持有人應佔權益總額比率計算)下跌至8%(二零一六年三月三十一日:16%)。

年內本集團的資本回報率(按EBITDA/平均非流動債務及權益比率計算)為39%(二零一五/二零一六財政年度:34%)。資本回報率上升是由於出售北美洲事項的一次性收益及有效運用資本,帶來更高的股東回報。

年內錄得的資本支出減少至港幣197,000,000元(二零一五/二零一六財政年度:港幣714,000,000元)。資本支出顯著減少是由於武漢廠房已大部份完成興建工程而佛山廠房亦已完成添置新生產線。資本支出乃用於興建中國內地武漢的新廠房以及提升香港及中國內地現有的生產機器。

為若干貸款及租賃安排作抵押的資產,賬面值為 港幣65,000,000元(二零一六年三月三十一日: 港幣71,000,000元)。

非財務關鍵表現指標

本集團將於二零一七年七月刊發、並與本年報一 併寄予股東的「二零一六/二零一七年可持續發 展報告」中公佈多個非財務關鍵表現指標。關鍵 表現指標所著重的範疇包括提升以植物成分為主 的營養產品組合及減少當中脂肪及糖的含量;能 源及用水管理以及減少包裝及廢料對環境造成的 影響。於二零一六/二零一七財政年度,非財務 關鍵表現指標並無重大變動。

財務風險管理

本集團的整體財務管理政策強調管控風險,涵蓋 與本集團的相關業務直接有關的交易。為達致協 同效益、效率及監控的目的,本集團為所有附屬 公司實行中央現金及財政管理系統。各營運附屬 公司一般以當地貨幣進行借貸,為當地投資項目 提供資金及對沖部份投資風險。

本集團所面對的財務風險主要與利率及匯率波動不明朗有關。於二零一六/二零一七財政年度結束時,本集團訂立外匯合約,用以對沖來自澳洲業務所收取以澳元計值的特許權收入的外匯波動。

Sustainability Report

The Group published our first Sustainability Report two years ago, in which we described our purpose, our sustainability model and our approach. Our second Sustainability Report updated our initial efforts with a re-articulated sustainable plant-based nutrition vision, focusing on our product portfolio and operations as specific areas of action, and the integration of sustainability as a core element of our overall corporate positioning and efforts.

Our third yearly Sustainability Report shares progress made towards our sustainability goals over the past year, as well as our targeted glide path towards FY2025/2026 – which focuses on making the right products, and making products the right way. The Sustainability Report will be delivered to shareholders together with this Annual Report.

Potential Risk and Uncertainties

During the year, the Group Internal Audit and Risk Management Department implemented a phased enhancement plan to further enhance the Group's internal controls and risk management systems. The plan aims to embed a risk management process into the day-to-day operations of the Group. Through the risk management process facilitated by Group Risk Management, business entities and functional units regularly identify potential risks by evaluating their impacts and likelihood according to six clusters: reputation, strategy, market, liquidity, credit and operation. After consolidation and verification, the Group Executive examines and prioritises the key risks, and ensures that appropriate control measures are in place or in progress. A Quarterly Group Risk Management Report is provided for discussion with the Group senior executives; and significant and emerging risks, as well as the associated control measures, are communicated with the Audit Committee.

The framework was rolled-out at the Group and Company level in Hong Kong during FY2016/2017. It will be further rolled out to all subsidiaries over the coming financial year. Details of the new risk management process are covered in the Risk Management section of the Corporate Governance Report in this Annual Report.

可持續發展報告

本集團於兩年前刊發第一份可持續發展報告,當中載述了本公司的目的、可持續發展模式及所採用方針等。第二份可持續發展報告提供我們初步工作的最新資料,包括重申我們提供以植物成分為主的可持續營養為願景、在產品組合及營運方面確立特定的行動範疇,以及整合令可持續發展成為整體企業定位及工作的核心元素。

我們的第三份年度可持續發展報告發表了我們邁 向二零二五/二零二六財政年度可持續發展目標 於過去一年的進展,包括生產合適的產品及採用 合適的生產方法兩大範疇。此可持續發展報告將 連同本年報一併寄予股東。

潛在風險及不明朗因素

該風險管理架構已於二零一六/二零一七財政年度在本集團以及本集團旗下的香港公司實施,並 將於下一個財政年度在所有附屬公司推行。新風 險管理流程已詳載於本年報的企業管治報告中風 險管理一節內。

集團行政總裁報告/業務回顧

Review of Operations

Mainland China

"Go Deep Go Wide" strategy yields solid sales and profit growth

業務回顧

中國內地

「更深更廣」業務策略帶動銷售及溢利穩 步增長

		2017 二零一七年	2016 二零一六年	% Change 百分比變動	2017 二零一七年 Group Conti 佔本集團員	
Revenue from external customers (HK\$ million)	來自外間顧客之收入 (港幣百萬元)	2,666	2,404	+11	49	43
Profit from operations (HK\$ million)	經營溢利 (港幣百萬元)	317	281	+13	40	37
Revenue from external customers (RMB million)	來自外間顧客之收入 (人民幣百萬元)	2,319	1,978	+17		
Profit from operations (RMB million)	經營溢利 (人民幣百萬元)	276	232	+19		

Mainland China experienced slower gross domestic product (GDP) growth in 2016, which affected sales of consumer goods.

Continuing to execute the Group's "Go Deep Go Wide" strategy, Vitasoy China accelerated growth in the Central and Eastern regions, backed by strong support from the new Wuhan plant.

During the year under review, Vitasoy China benefited from non-recurring lower commodity costs, which helped improve our gross profit margin.

Strong brand building and innovative marketing efforts helped sustain Vitasoy China's leadership position in the soya milk segment in Guangdong province. Vitasoy China's business continued to strengthen its organisational capacity and capability, especially in marketing.

Enterprise Resources Planning (ERP) platform was implemented at all facilities across Mainland China during the year.

A 5% depreciation of the Renminbi versus the Hong Kong dollar has negatively impacted our results when reported in Hong Kong dollars. On a constant currency basis, sales and operating profit grew by 17% and 19% respectively during the year.

於二零一六年,中國內地的國內生產總值增長放緩,影響消費品的銷售。

本集團繼續執行「更深更廣」業務策略,加上新 武漢廠房的強大支持,維他奶中國於華中及華東 地區業務增長加速。

於本回顧年度內,維他奶中國因原材料價格的非經常性回落而受惠,毛利率因而有所提升。

強化品牌建立及創新的市場推廣活動有助維他奶中國維持在廣東省豆奶品類市場中的領導地位。 維他奶中國不斷加強其組織能力及擴充實力,尤 其是市場推廣部門。

年內,中國內地的所有廠房均已實施企業資源計劃(ERP)平台。

人民幣兑港幣貶值5%,對我們以港幣呈報的業績構成不利影響。按固定匯率基準計算,銷售及經營溢利於年內分別增長17%及19%。

集團行政總裁報告/業務回顧

Hong Kong Operation (Hong Kong, Macau and Exports)

Stable position in a challenging retail economy

香港業務(香港、澳門及出口)

在充滿挑戰的零售經濟環境中,表現維持穩定

		2017 二零一七年 HK\$ million 港幣百萬元	2016 二零一六年 HK\$ million 港幣百萬元	% Change 百分比變動	2017 二零一七年 Group Conti 佔本集團貢	
Revenue from external customers	來自外間顧客之收入	2,168	2,070	+5	40	37
Profit from operations	經營溢利	381	380	Flat 持平	48	50
Revenue from external customers (exclude Vitasoy USA business)	來自外間顧客之收入 (不包括維他奶 美國的業務)	2.064	2.070	Flat 持平		
Profit from operations (exclude Vitasoy USA	經營溢利 (不包括維他奶	2,004	2,070	LIGI 分十		
business)	美國的業務)	378	380	-1		

In FY2016/2017, economic conditions in Hong Kong continued to decelerate, following a 24-month declining trend in retail sales.

On a comparable basis, the results of the Hong Kong Operation remained flat compared with the previous year. We continued to leverage product innovation, introducing VITASOY Black Soya Milk, rebranding CALCI-PLUS Soya Milk under the flagship VITASOY brand in a total product packaging revamp supported by TV advertising to highlight its nutritional value, and expanding the VITA portfolio with the addition of No Sugar Jasmine Tea and No Sugar Green Tea.

Macau also suffered from a weak economy as fewer Mainland tourists visited Macau. As a result, net sales from the Macau business dropped by 1% year-on-year.

After the North American divestiture, the North American business of imported beverages from Hong Kong has been reported under the Hong Kong Operation. Hong Kong's Export business achieved good progress and profitability, building on initiatives to improve the export distributors' performance.

Vitaland Group generated 6% top-line growth year-on-year, mainly attributable to winning more tuck shop contracts and securing more lunch meals. However, labour supply shortages have resulted in higher salary demands, which impacted profitability. As a result, profit from operations decreased by 19% year-on-year.

於二零一六/二零一七財政年度,香港經濟持續放緩,零售銷售連續24個月呈現下跌趨勢。

按可比較基準計算,香港業務的業績與去年相若。我們繼續致力於產品革新,包括推出維他奶黑豆奶,將鈣思寶品牌豆奶重新納入維他奶旗艦品牌內,且換上全新包裝以重塑其品牌形象,並推出電視廣告推廣其營養價值,以及透過增添維他無糖香片茶及無糖綠茶產品,擴大維他品牌產品組合。

由於中國訪澳旅客減少,澳門亦受到經濟疲弱所 影響。因此,澳門業務的銷售淨額按年下跌1%。

出售北美洲事項完成後,北美洲由香港進口的飲料業務已納入於香港業務中呈列。在本集團著力提升出口分銷商績效的推動下,香港出口業務取得良好增長及盈利表現。

維他天地集團銷售按年錄得6%增長,主要由於 投得更多學校小食部合約及取得更多午膳訂購。 然而,勞工短缺導致薪金支出上升,繼而影響盈 利能力,導致經營溢利按年下跌19%。

集團行政總裁報告/業務回顧

Australia and New Zealand

Steady performance and market leadership

澳洲及新西蘭

業務表現穩健,穩佔市場領導地位

		2017 二零一七年	2016 二零一六年	% Change 百分比變動	2017 二零一七年 Group Cont 佔本集團』	
Revenue from external customers (HK\$ million)	來自外間顧客之收入 (港幣百萬元)	472	420	+12	9	8
Profit from operation (HK\$ million)	經營溢利 (港幣百萬元)	87	84	+4	11	11
Revenue from external customers (AUD million)	來自外間顧客之收入 (澳元百萬元)	81.0	73.6	+10		
Profit from operation (AUD million)	經營溢利 (澳元百萬元)	15.0	14.8	+1		

The Australian economy continued to grow in 2016, however wage growth has slowed down and price deflation is affecting manufacturers in the food and beverage industry. As a result, retailers continue to focus on every day value as a key driver to winning consumers.

Growth in the plant milk category remained healthy, driven by the Almond and Coconut segments. The popularity of plant milks continued to rise, with increased household penetration during the year.

Responding to market dynamics, Vitasoy Australia also increased commercial investment. As a result, Vitasoy Australia continued to hold the market leadership position in Australia.

In September 2016, Vitasoy Australia launched an organic soya bean milk product called PROTEIN-PLUS, which complements our existing VITASOY Creamy Original Soya Milk and CALCI-PLUS products. The launch was supported with TV advertising and in-store sampling at key locations in metro cities. The products have received very positive market response.

Two TV campaigns focused on Soya Milk and Almond Milk, emphasising the theme of Australian-grown plant milks for breakfast, coffee and smoothies, and a "Mix and Win" consumer promotion encouraged consumers to use Vitasoy Australia's products in smoothies.

In addition, a social media campaign encouraged target audiences to increase the intake of plant-based products in their diets.

澳洲經濟於二零一六年持續增長,但工資增長放緩,價格通縮影響食品及飲品製造商的經營。因此,零售商繼續將重點集中投放於釐訂每日價格上,作為贏取消費者惠顧的關鍵因素。

植物奶品類維持穩健增長,由杏仁及椰子飲品品類帶動。由於備受越來越多家庭追捧,植物奶品類產品於年內的受歡迎程度繼續上升。

為了應對瞬息萬變的市場環境,維他奶澳洲亦相 應增加商業投資。因此,維他奶澳洲繼續維持當 地市場領導地位。

於二零一六年九月,維他奶澳洲推出有機豆奶產品 PROTEIN-PLUS (蛋白質加),為現有的維他奶香滑原味豆奶及鈣思寶的產品系列增添新產品,更以電視廣告以及在大城市的主要地點舉辦店內試飲活動配合新產品的推出。新產品獲得市場高度的正面評價。

兩款電視廣告重點宣傳豆奶及杏仁奶,強調使用 以澳洲當地種植原材料製成的植物奶品製作早 餐、咖啡及奶昔,而「Mix and Win」推廣活動則 鼓勵消費者在製作奶昔時使用維他奶澳洲的產 品。

此外,更透過社交媒體宣傳活動鼓勵目標顧客在 日常飲食中多攝取以植物成分為主的產品。

集團行政總裁報告/業務回顧

Singapore

Maintained leadership in tofu while enhancing beverage capabilities

新加坡

維持豆腐品類的領導地位,提升飲品業務的實力

		2017 二零一七年	2016 二零一六年	% Change 百分比變動	2017 二零一七年 Group Cont 佔本集團資	
Revenue from external customers (HK\$ million)	來自外間顧客之收入 (港幣百萬元)	100.4	106.1	-5	2	2
Profit from operation (HK\$ million)	經營溢利 (港幣百萬元)	11.5	11.0	+5	1	2
Revenue from external customers (SGD million)	來自外間顧客之收入 (坡元百萬元)	17.9	18.9	-5		
Profit from operation (SGD million)	經營溢利 (坡元百萬元)	2.06	1.96	+5		

Singapore's economy grew by 1.8% in 2016, reflecting its slowest economic expansion since 2009. Consumer prices dropped by 1% year-on-year, and major retail channels, including grocery retailers, recorded further declines in sales.

Vitasoy Singapore experienced a 5% decline in revenue in FY2016/2017 as the business deliberately reduced inventory levels in preparation for the transition to a new beverage distributor.

Allowing for an initial dip as we fine-tune our working relationship with the new distributor, we expect to achieve stronger business results in the long term. Profitability has already been positively affected, as increased sales prices agreed with the new distributor have improved margins.

Our operating profit grew 5% with stringent cost management.

Our Tofu business grew and maintained clear market leadership through dedicated focus on in-store excellence and leveraging Vitasoy's brand equity in communications – resulting in an increase in VITASOY Premium Organic Tofu sales year-on-year, and enabling synergies with the VITASOY beverage business.

新加坡於二零一六年的經濟增長為1.8%,為自二零零九年以來最緩慢的經濟增長。消費價格按年下跌1%,主要零售渠道(包括超級市場零售商)的銷售額則錄得進一步下跌。

維他奶新加坡於二零一六/二零一七財政年度的 收入下跌5%,乃由於準備轉換新飲品分銷商而刻 意減少存貨量所致。

雖然因與新分銷商調整工作關係而使業務呈現初步下跌,但我們預期就長遠而言,業務表現將會再創佳績。由於與新分銷商協定增加售價,故盈利有所提升,亦為盈利能力帶來正面影響。

經營溢利受惠嚴格的成本管理而增長5%。

我們致力專注優化店內的推廣活動,並透過不同 溝通平台善用維他奶的品牌價值,令豆腐品類業 務繼續增長並維持市場領導地位 - 使維他奶高端 有機豆腐的銷售額得以按年錄得增幅,結合維他 奶飲品業務,達致協同效益。

集團行政總裁報告/業務回顧

Business Outlook

Looking forward towards FY2017/2018, we will continue to invest in growing brand equity and expanding our geographical presence while scaling up our business and growing market share in our core operating markets.

Mainland China

Vitasoy China will continue to execute its "Go Deep Go Wide" strategy and build strong brand equity.

With ERP implementation now complete throughout Mainland China, the Group will benefit from enhanced management information and operational efficiency.

The plant in Wuhan is operating smoothly, and we are growing capacity utilisation to support additional business growth.

Hong Kong Operation (Hong Kong, Macau and Exports)

Vitasoy Hong Kong will continue to define our core categories' progress via renewed efforts in brand equity building, product and marketing innovation, and improving commercial execution.

Australia and New Zealand

As innovative new entrants continue to expand product offerings in plant milk, the Group expects continued solid growth in our competitive position. As the category expands beyond soy-based drinks, Vitasoy Australia's comprehensive portfolio is well positioned to continue strengthening its market leadership.

Singapore

Following the transition to a new imported beverage distributor, the Group expects to see a return to growth in this business segment, coupled with strong growth behind VITASOY Tofu offerings.

Philippines

The Group has formed a joint venture with Universal Robina Corporation in the Philippines. Although contributions are expected to be modest in the first phase, the Group remains confident that we can expand Vitasoy's plant-based portfolio with an established local partner, providing a strong and wide platform to expand Vitasoy's business portfolio in the Philippines. We look forward to bringing Vitasoy's high quality plant-based nutrition to the health-conscious in the Philippines.

業務前景

展望二零一七/二零一八財政年度,我們將繼續投放資源,發展品牌價值及拓展地區業務,並致力在我們的核心營運市場擴大業務及市場份額。

中國內地

維他奶中國將繼續執行其「更深更廣」策略及建 立強大的品牌價值。

目前中國內地已全面採用ERP系統,有利本集團 提升管理資訊及營運效率。

武漢廠房運作順暢,我們會不斷提升產能以支持 額外的業務增長。

香港業務(香港、澳門及出口)

維他奶香港將繼續透過投入更多資源建立品牌價值、創新產品及市場推廣活動,以及改善商業執行能力,明確推展核心品類業務。

澳洲及新西蘭

面對創新的新競爭者持續推出植物奶品類的新產品,本集團預期憑藉其具競爭力的地位,將可持續錄得穩健增長。由於植物奶品類增長較豆類飲品迅速,維他奶澳洲全面的產品組合將可持續鞏固其市場領導地位。

新加坡

轉換新的進口飲品分銷商後,本集團預期飲品業 務將回復增長,同時亦預期維他奶豆腐產品將強 勁增長。

菲律賓

本集團已與Universal Robina Corporation於菲律賓成立合營公司。儘管預計初期貢獻稍低,但憑藉Universal Robina Corporation於當地的實力地位,提供強大廣闊的平台以助維他奶公司在菲律賓擴大其業務組合,因此本集團對擴大維他奶以植物成分為主的產品組合仍然充滿信心。我們期待將維他奶的高品質植物營養提供給菲律賓當地關注健康的消費者。

集團行政總裁報告/業務回顧

Conclusion

Our Group's Sustainable Growth strategy delivered solid performance in FY2016/2017. Whilst the competitive and operating environment will intensify, Vitasoy is well positioned to sustain its growth by delivering high quality, plant-based sustainable nutrition to the communities we serve.

Vitasoy's continued ability to thrive depends on the committed efforts of our people. I most sincerely thank all of our associates for their contributions and hard work during the year. I would also like to express my gratitude to our Executive Chairman and Board of Directors for their insight, guidance and support throughout the year.

總結

可持續增長策略讓本集團於二零一六/二零一七 財政年度錄得穩健表現。儘管經營環境的競爭將 更為激烈,然而,維他奶已作好充分準備,持續 為我們所服務的社區提供優質、植物成分為主的 營養產品,從而維持增長。

維他奶能夠持續獲取佳績,有賴員工的不懈努力。本人謹此衷心感謝全體同事於本年度所作出的貢獻及努力。本人亦謹此感謝執行主席及董事會過往一年所給予的灼見、指導及支持。

Roberto Guidetti Group Chief Executive Officer 23rd June 2017 陸博濤 集團行政總裁 二零一七年六月二十三日



Major Awards of Vitasoy International Holdings Limited from 1st April 2016 to the Date of this Annual Report 維他奶國際集團有限公司於二零一六 年四月一日至本年報日期止所頒獲的 主要獎項

Corporate企業

Vitasoy International Holdings Limited

維他奶國際集團有限公司

 $\hbox{``Manpower Developer'' awarded by the Employees Retraining Board.}$

獲僱員再培訓局嘉許為「人才企業」。

The Champion in Team Relay (Business Associates) Men's Section of "Walk Up Jardine House" organised by Jardine Group.

於怡和集團主辦的籌款活動「齊步上怡廈」中奪得「商業夥伴男子組冠軍」。

"Certificate of Appreciation" for contributing to the Partnership Fund for the Disadvantaged presented by Social Welfare Department.

獲社會福利署頒發參與攜手扶弱基金「嘉許狀」。

"HK50+ Award" from Christian Family Service Centre.

獲基督教家庭服務中心頒發「50+我最喜愛品牌」。

The "Consumer Caring Scheme 5 years" Logo awarded from GS1 Hong Kong.

獲香港貨品編碼協會頒發「貼心企業嘉許計劃五年賞」。

The "10 years Plus Caring Company" Logo from Hong Kong Council of Social Services.

獲香港社會服務聯會頒發「10年 Plus 商界展關懷」標誌。

"Hong Kong Green Organization (2015-2017)" from Environmental Campaign Committee and Environmental Protection Department.

獲環境運動委員會及環境保護署嘉許為「香港綠色機構(2015-2017)」。

Hong Kong

香港

Vitaland Services Limited and Hong Kong Gourmet Limited 維他天地服務有限公司及香港美食有限公司

"Green Partner Appreciation Certificate" in the "Green Monday Carnival".

獲「無綠不歡校園計劃」的「綠色夥伴感謝狀」。

"Friend of EcoPark" Certificate of Appreciation by Environment Bureau.

獲環境局頒發「環保園之友」 嘉許狀。

Corporate企業

Mainland China

中國大陸

Shenzhen Vitasoy (Guang Ming) Foods and Beverage Company Limited 深圳維他 (光明) 食品飲料有限公司

"Entry-Exit Inspection and Quarantine Enterprises with AA Grade Management" from General Administration of Quality Supervision, Inspection and Quarantine of the People's Republic of China.

獲國家質量監督檢驗檢疫總局嘉許為「出入境檢驗檢疫信用管理AA級企業」稱號。

"Guangming New District Energy Saving Award" from Guangming New District Economic Service Bureau. 於能源審計獲得光明新區經濟服務局頒贈「光明新區節能獎金」。

"2015-2016 National Outstanding Foreign Investment Enterprises" from Shenzhen Association of Foreign Investment Enterprise.

獲深圳市外商投資企業協會嘉許為「2015-2016年度全國優秀外商投資企業」。

"Guangming New District Energy Saving, Waste Reduction and Circular Economy Awards" from Guangming New District Development and Finance Bureau.

獲光明新區發展財政局頒贈「光明新區節能減排與迴圈經濟獎金」。

"3 Same (Same Production Line, Same Standard, Same Quality) Quality Certification for Food Import and Export Enterprise" from Certification and Accreditation Administration, General Administration of Quality Supervision, Inspection and Quarantine of the People's Republic of China.

獲國家質量監督檢驗檢疫總局認監委頒發食品進出口企業「三同」(同線同標同質) 資質認證。

"EcoPartner" and "EcoPioneer 3 Years +" in the "BOCHK Corporate Environmental Leadership Awards 2016" from Federation of Hong Kong Industries and Bank of China Hong Kong.

在香港工業總會及中銀香港舉辦的「中銀香港企業環保領先大獎2016」中獲嘉許為「環保傑出夥伴」及「3年 Plus環保先驅」。

Vitasoy (Foshan) Company Limited

維他奶(佛山)有限公司

"2015-2016 Foshan City Nanhai District Food Safety Model Enterprise" from Foshan City Nanhai District Food and Drug Safety Administration.

獲佛山市南海區食品藥品監督管理局頒發「2015-2016年佛山市南海區食品安全示範企業」榮譽。

"Foshan City Nanhai District Enterprise with Safe Production and Integrity" from Foshan City Nanhai District Safety Monitoring Bureau.

獲佛山市南海區安監局列入「佛山市南海區安全生產誠信企業紅名單」。

"Work Safety Advanced Enterprise" from Shishan Town Shixi Safety Monitoring Substation. 獲獅山鎮獅西安監分站評為「安全工作先進單位」。

"EcoPartner" in the "BOCHK Corporate Environmental Leadership Awards 2016" from the Federation of Hong Kong Industries and Bank of China Hong Kong.

在香港工業總會及中銀香港舉辦的「中銀香港企業環保領先大獎2016 | 中獲嘉許為「環保傑出夥伴 | 。

Corporate企業

Vitasoy (Shanghai) Company Limited

維他奶(上海)有限公司

"2015-2016 Shanghai City Food Safety Model Enterprise" from Shanghai City Food and Drug Safety Committee Office and Shanghai City Food Safety Work Federation.

獲上海市食品藥品安全委員會辦公室、上海市食品安全工作聯合會頒發「2015-2016年上海市食品安全示範企業」榮譽。

The 2nd Runner-up (Team Category) and the 1st Runner-up (Individual Category) in the "2016 Shanghai City Administration Competition for 13th Five-Year Plan Achievement" organised by Shanghai Entry-Exit Inspection and Quarantine Bureau.

獲上海出入境檢驗檢疫局頒發「2016年度上海市級機關建功『十三五』勞動競賽」團體三等獎及個人第二名榮 譽。

Vitasoy (Wuhan) Company Limited

維他奶(武漢)有限公司

"Leadership in Energy and Environmental Design (LEED) Gold Certification" under the LEED for New Construction Rating System established by U.S. Green Building Council.

通過美國綠色建築協會的領先能源與環境設計(LEED)新建築評分體系,並取得「領先能源與環境設計金級認證」。

Singapore

新加坡

Unicurd Food Company (Private) Limited

統一食品(私人)有限公司

"Food Safety Awards" from Agri-Food & Veterinary Authority of Singapore (AVA). 獲新加坡農業食品及動物安全局 (AVA) 頒發「食物安全獎」。

Brand品牌

VITASOY

維他奶

"2016 Effie Awards Hong Kong – The Brand Experience Category (Merit)" from The Association of Accredited Advertising Agencies of Hong Kong (HK4As).

於香港廣告商會主辦之「2016 EFFIE 廣告效益大獎」中榮獲「品牌體驗類優異獎」。

"Most Popular TV Commercial" in the "TVB Most Popular TV Commercial Awards 2016" organised by Television Broadcasts Limited.

在電視廣播有限公司主辦之「2016 TVB 最受歡迎電視廣告大獎」中獲頒發「最受歡迎電視廣告」。

"Top Ten Favourite Brands" in the "17th Favourite Brand Awards 2016" organised by Wellcome Supermarket. 在惠康超級市場主辦之「2016第 17 屆超市名牌選舉」中獲選為「十大超市名牌」之一。

"TOUCH Brands 2016" Award from EAST TOUCH Magazine.

獲《東Touch》雜誌頒發「Touch品牌2016」獎項。

"Superior Brand Award" in the "Park'N Shop Brands Award 2016" organised by Park'N Shop. 在百佳超級市場主辦之「百佳超卓品牌大賞 2016」中獲選為「至尊超市品牌」。

"Six-Pack VITASOY Black Soya Bean Milk" was awarded the "Money Back Beloved New Product Award" in the "Park'N Shop Super Brands Award 2016" organised by Park'N Shop.

「維他奶黑豆奶六包裝」在百佳超級市場主辦之「百佳超卓品牌大賞2016」中獲選為「易賞錢會員至愛新產品」。

"CLEO Body Awards 2017 – Best On-the-go Breakfast" from CLEO Magazine in Singapore.

獲新加坡 <<CLEO 雜誌 >> 頒發「CLEO 體態獎 2017 - 最佳外帶早餐」。

"Food Innovation Award" from Hong Kong Food Council.

獲香港食品委員會頒發「食品創意大獎」。

VITASOY CALCI-PLUS Hi-Calcium Soya Drinks was awarded the "Rising Star" in the "17th Favourite Brands Awards 2016" organised by Wellcome Supermarket.

維他奶鈣思寶高鈣大豆飲品在惠康超級市場主辦之「2016第17屆超市名牌選舉」中獲「最具潛力品牌獎」。

VITA 維他

"Top Ten Best Selling Supermarket Brands" in "Park'N Shop Super Brands Award 2016" organised by Park'N Shop. 在百佳超級市場主辦之「百佳超卓品牌大賞 2016」中獲選為「十大超卓品牌」之一。

VITA Lemon Tea and Chrysanthemum Tea was one of the "Top Ten Favourite Brands" in the "Wellcome 17th Favourite Brands Awards 2016" organised by Wellcome Supermarket.

維他檸檬茶及菊花茶在惠康超級市場主辦之「2016第17屆超市名牌選舉」中獲選為「十大超市名牌」之一。

"VLT Viral Video Campaign" was awarded "2016 The Great Wall Awards in Advertising – Brand Building Case Study" organised by China Advertising Association.

《維他檸檬茶病毒視頻傳播案》獲中國廣告協會頒發「2016中國廣告長城獎廣告主獎之品牌塑造案例」。

"Buy VLT Free VITASOY" package was awarded "Money Back Beloved Promotion Mechanic Award" in the "Park'N Shop Super Brands Award 2016" organised by Park'N Shop.

「買維他檸檬茶送維他奶」在百佳超級市場主辦之「百佳超卓品牌大賞2016」中獲選為「易賞錢會員至愛組合」。

VITA HK Style was awarded "Outstanding Category Performance Award – Drinks" in the "Wellcome 17th Favourite Brands Awards 2016" organised by Wellcome Supermarket.

維他港式系列在惠康超級市場主辦之「2016第17屆超市名牌選舉」中獲「最出類拔萃獎 - 飲品」。



Corporate Governance Report

企業管治報告

Vitasoy International Holdings Limited (the "Company") is firmly committed to a high level of corporate governance and adherence to the governance principles and practices emphasising transparency, independence, accountability, responsibility and fairness. These principles and practices are reviewed and revised regularly as appropriate to reflect the ever changing regulatory requirements and corporate governance development. The Board of Directors (the "Board") believes that the high standards of corporate governance is the essential core for sustaining Vitasoy Group's long term performance and value creation for our shareholders, the investing public and the other stakeholders.

維他奶國際集團有限公司(「本公司」)堅守高水平的企業管治,並時刻遵守注重具透明度、獨立性、問責、負責與公平之管治原則及常規。本公司定期在適當時候檢討及修訂該等原則及常規,以反映不斷轉變的監管規定及企業管治發展。董事會相信,高標準的企業管治對維他奶集團保持長遠表現,以及為各股東、公眾投資者及其他持份者創造價值而言乃不可或缺的關鍵元素。

Corporate Governance Practices

The Company has, throughout the year ended 31st March 2017, complied with the code provisions set out in the Corporate Governance Code (the "CG Code") contained in Appendix 14 of the Rules Governing the Listing of Securities on The Stock Exchange of Hong Kong Limited (the "Listing Rules").

Board of Directors

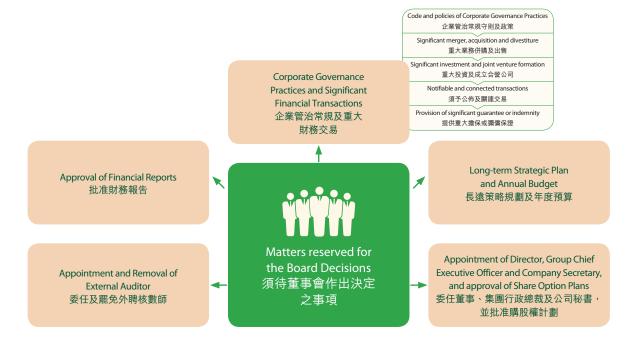
The general management of the Company's business is vested in the Board. The Board has established various committees to manage and oversee the specified affairs of the Company. The Board has delegated the day-to-day management power of the Company to the Executive Directors and Senior Management of the Company. However, full delegation is not allowed for some specific matters under the Companies Ordinance, the Listing Rules, the CG Code or other regulatory requirements, and the final decisions on those specific matters are required to be taken by the whole board. A defined schedule of matters reserved for Board decisions has been adopted by the Board as follows:

企業管治常規

本公司於截至二零一七年三月三十一日止年度 一直遵守香港聯合交易所有限公司證券上市規 則(「上市規則」)附錄十四所載之企業管治守則 (「企業管治守則」)中之守則條文。

董事會

董事會負責本公司業務之整體管理工作,並已成立不同之委員會來管理及監察本公司特定範疇之事務。董事會委任本公司之執行董事及高層管理人員負責管理本公司日常事務。然而,根據《公司條例》、上市規則、企業管治守則或其他規管要求規定,部分特定事項不允許全權委託他人負責,並須由全體董事會成員共同作出最終決定。董事會已採納如下明確之事項表,列載須待董事會作出決定之事項:



Corporate Governance Report

企業管治報告


The Board strives to achieve high standards of corporate governance practices as well as the Company's mission to creating value for our shareholders. The Board is responsible for developing the strategic directions for the Company and continuous monitoring of the performance of the general management of the Company. Strategic planning is one of the Board's important functions for aligning mission and vision and a lot of focus and attention have been devoted to such a plan. Strategic planning horizons are generally three years. The Board has formulated Three Year Strategic Plan for the fiscal years up to 2019/2020 in September of 2016. The Board takes a proactive role in reviewing and updating the Strategic Plans periodically in response to ever changes in the macro economic and competitive business environment.

董事會致力達致高標準的企業管治常規及履行本 公司為股東創造價值之使命。董事會負責制訂本 公司之策略性方向,並持續監察本公司整體管理 表現。制訂策略規劃已成為董事會實現使命和願 景的重要職能,董事會因而非常注重及關注制訂 策略規劃。策略規劃一般涵蓋三年。董事會已於 二零一六年九月制訂截至二零一九/二零二零財 政年度止之三年策略規劃。董事會因應宏觀經濟 及競爭性業務環境之不時變動,積極定期檢討及 更新策略規劃。

Board Composition



Mr. Winston Yau-lai LO 羅友禮先生 Executive Chairman 執行主席



Dr. the Hon. Sir David Kwok-po LI 李國寶爵士 Independent Non-executive Director 獨立非執行董事



董事會組成

Ms. Myrna Mo-ching LO 羅慕貞女士 Non-executive Director 非執行董事



Mr. Roberto GUIDETTI 陸博濤先生 Executive Director and Group Chief **Executive Officer** 執行董事暨集團行政總裁



Mr. Jan P. S. ERLUND Independent Non-executive Director 獨立非執行董事



Ms. Yvonne Mo-ling LO 羅慕玲女士 Non-executive Director 非執行董事



Mr. Anthony John Liddell **NIGHTINGALE** 黎定基先生 Independent Non-executive Director 獨立非執行董事



Mr. Paul Jeremy BROUGH 先生 Independent Non-executive Director 獨立非執行董事

The category, position and brief biographical information of each Director, together with the relationship amongst each other, are set out in the "Directors and Senior Management" section in this Annual Report. In addition, a list containing the names of the Directors and their roles and functions is published on the websites of The Stock Exchange of Hong Kong Limited (the "Stock Exchange") and the Company at www.vitasoy.com.

各董事所屬之類別、職位及簡歷以及彼此間之關 係載列於本年報「董事及高層管理人員」一節。 此外,載列董事姓名及彼等之角色及職能之列表 已刊登於香港聯合交易所有限公司(「聯交所」) 網站及本公司網站 www.vitasoy.com。

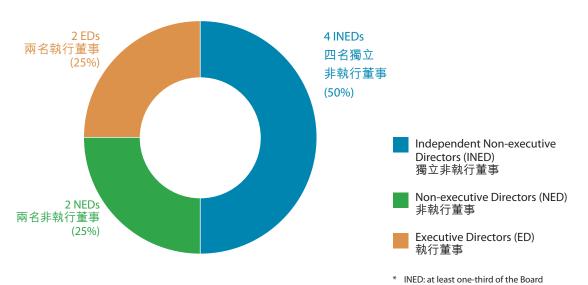
Corporate Governance Report

企業管治報告

The Independent Non-executive Directors represent half of the Board which far exceeds the Listing Rules' minimum requirement for one-third.

獨立非執行董事佔董事會人數之二分之一,遠高於上市規則規定最少三分之一的要求。

Board Composition 董事會組成



The Company has received, from each of the Independent Non-executive Directors, an annual confirmation of his independence pursuant to Rule 3.13 of the Listing Rules. The Company considers all of the Independent Non-executive Directors are independent.

Directors, including the Independent Non-executive Directors and Non-executive Directors, have brought a wide spectrum of valuable business experience, knowledge and professionalism to the Board for its efficient and effective delivery of the Board functions.

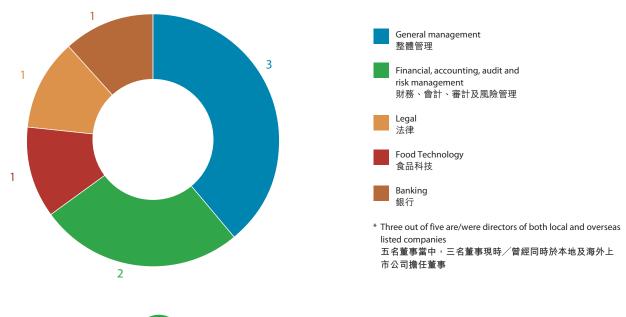
本公司已收到各獨立非執行董事根據上市規則第 3.13條就其身份之獨立性發出之週年確認書。本 公司認為各獨立非執行董事確為獨立人士。

獨立非執行董事:至少佔董事會人數之三分之一

董事(包括獨立非執行董事及非執行董事)均擁有廣泛而寶貴之商務經驗、知識及專業才能,故董事會得以有效率及高效地履行其職能。

企業管治報告

Analysis of Directors' skills, knowledge and experience 董事之技能、知識及經驗分析





Board size of eight members brings needed expertise to the Board to satisfy diversity requirements 擁有八名成員之董事會規模為董事會帶來所需專業知識,以滿足多元化規定



Number of Independent Non-executive Directors represents half of the Board members 獨立非執行董事之數目佔董事會成員人數二分之一

Board Diversity

The Board has adopted a Board Diversity Policy to set out the objectives and the factors to be considered for achieving the diversity of the Board in June 2013. The Board Diversity Policy has been published on the Company's website.

The Company recognises and embraces the benefits of having a diverse Board to enhance the quality of its performance. Board appointment has been, and will continue to be, made based on merit as well as complementing and expanding the skills, knowledge and experience of the Board as a whole, taking into account experience, professional qualification, cultural, age, gender and any other factors that the Board might consider relevant. The Remuneration and Nomination Committee has established the measurable objectives for achieving age and gender diversity for the year of 2019/2020 during the year of 2013/2014. As at the year ended 31st March 2017, progress in achieving the objectives are:

董事會成員多元化

董事會於二零一三年六月採納董事會成員多元化政策,當中載列董事會成員多元化的目的以及達致多元化的考慮因素。董事會成員多元化政策已刊登於本公司網站。

本公司認同董事會成員多元化之裨益,並認為可增強董事會之表現質素。董事之委任過往根據並將繼續按候選人之功績以及能否補充及加強董事會整體之技能、知識及經驗為準則,並會考慮候選人之個人經驗、專業資格、文化背景、年齡、性別及任何其他董事會認為相關之因素作出。薪酬及提名委員會已於二零一三/二零一四年度內制定可於二零一九/二零二零年度達致年齡及性別多元化的可計量目標。於截至二零一七年三月三十一日止年度內,達致該等目標之進度如下:

企業管治報告

Gender

Female representation during the year of 2016/2017 was 25%, comparing with the target of "more than 25%" set for the year of 2019/2020.

(According to available statistics, female representation on boards of Hong Kong listed companies is 12%. The average number of female directors per listed company is 1.)

於二零一六/二零一七年度,女性代表達到 25%,接近為二零一九/二零二零年度所設 立「高於25%」之目標。

(根據可獲取之統計數據,女性代表佔香港 上市公司董事會之12%。平均每間上市公司 擁有一名女性董事。)

Age

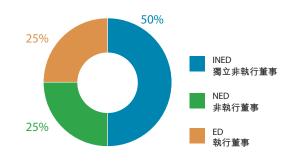
Average age of the board members during the year of 2016/2017 was 69, average age will be reduced to attain the target with the appointment of younger directors over the years.

年齡

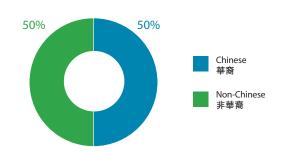
性別

於二零一六/二零一七年度,董事會成員的 平均年齡為69歲。隨著近年來委任更年輕的 董事加入董事會,預料平均年齡將會下降至 目標水平。

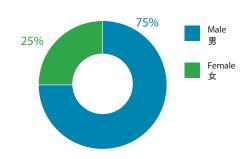
Designation 職銜



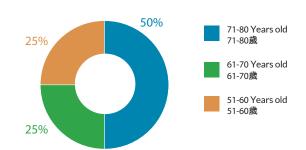
Ethnicity 種族



Gender 性別



Age Group 年齡組別





A diversified Board with both male and female representation 同時擁有男性及女性代表之多元化董事會



The Board has a diversified and balanced mix of expertise 董事會擁有多元化及均衡之專業知識組合

企業管治報告

The Company has arranged Directors' and Officers' Liability Insurance for the Directors and Officers of the Company for the period from 1st October 2016 to 30th September 2017.

Changes in Directors' Information during the year ended 31st March 2017 and up to the date of this Annual Report are set out below:

於二零一六年十月一日至二零一七年九月三十日 止期間,本公司為本公司董事及行政人員投買董 事及行政人員責任保險。

於截至二零一七年三月三十一日止年度及截至本 年報日期止之董事資料變動載列如下:

Retirement of Independent Non-executive Director

Mr. Valiant Kin-piu CHEUNG

- retired as an Independent Non-executive Director of the Company;
- ceased to be the chairman of the Audit Committee of the Company; and
- ceased to be a member of the Remuneration and Nomination Committee of the Company.

獨立非執行董事之退任

張建標先生

- 退任本公司獨立非執行董事;
- 辭任本公司審核委員會主席;及
- 辭任本公司薪酬及提名委員會成員。

Appointment of Independent Non-executive Director

Mr. Paul Jeremy BROUGH

- was appointed as an Independent Non-executive Director of the Company;
- was appointed the chairman of the Audit Committee of the Company; and
- was appointed a member of the Remuneration and Nomination Committee of the Company.

獨立非執行董事之委任

Paul Jeremy BROUGH 先生

- 獲委任為本公司獨立非執行董事;
- 獲委任為本公司審核委員會主席;及
- 獲委任為本公司薪酬及提名委員會成員。

Changes in Major Appointments and Other Directorships

Mr. Paul Jeremy BROUGH

- was appointed the executive chairman of Noble Group Limited; and
- was appointed as an independent non-executive director of The Executive Centre Limited.

主要委任及其他董事職務之變動

Paul Jeremy BROUGH 先生

- 獲委任為來寶集團之執行主席;及
- 獲委任為德事商務中心有限公司之獨立非 執行董事。

Changes in Directors' Fees

There was no change in basic directors' fees for fiscal year of 2016/2017.

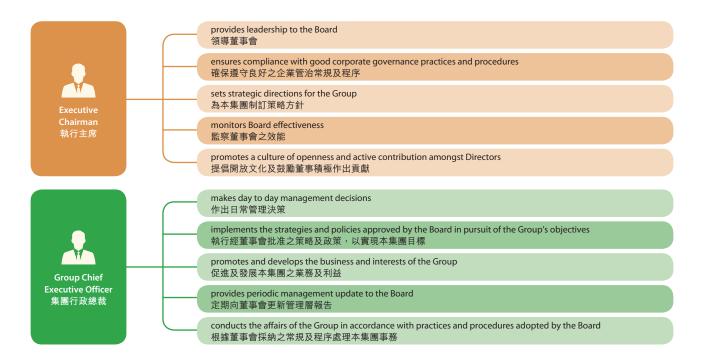
董事袍金之變動

於二零一六/二零一七財政年度之基本董事 袍金概無變動。

企業管治報告

Executive Chairman and Group Chief Executive Officer

執行主席及集團行政總裁



The roles of the Executive Chairman and Group Chief Executive Officer of the Company have been clearly defined. Mr. Winston Yau-lai LO serves as the Executive Chairman and is responsible for providing leadership in the Board to set strategies to achieve the Group's goals. With the support from the Group Chief Executive Officer and the Company Secretary, the Executive Chairman seeks to ensure that all Directors are properly informed of issues arising at Board meetings and provided with adequate and accurate information in a timely manner. The Executive Chairman promotes a culture of openness and encourages Directors to make a full and active contribution to the Board's affairs so as to contribute to the Board's functions and encourages Directors with different views to voice their opinions. The Board, under the leadership of Mr. Winston Yau-lai LO, has adopted a formal corporate governance policy, with adherence to various best practices and procedures. We have also established various communication platforms to maintain an ongoing dialogue with our shareholders and the other stakeholders so as to allow them to engage actively with the Company.

Mr. Roberto GUIDETTI, the Group Chief Executive Officer is responsible for the overall strategic planning, business development and general management of all the Group's operations. The Group Chief Executive Officer is primarily accountable to keep the Board apprised of the Company's business and financial performance, position and prospects by providing Directors with a monthly management update.

本公司之執行主席及集團行政總裁之角色已清楚區分。羅友禮先生擔任執行主席,負責領導董事會制定策略以達成本集團之目標。在集團行政部畫及公司秘書協助下,執行主席將確保全體董期適時獲提供足夠及準確之資料。執行主席提出之事項,個時發勵董事全面及積極地參與董事會之職能作出貢獻,同時鼓勵持生之,鼓勵董事會之職能作出貢獻,同時鼓勵持生之領導下,已採納正式之企業管治政策,並遵守多項最佳常規及程序。我們亦已設立多個溝通門積極理解本公司事務。

集團行政總裁陸博濤先生負責所有本集團業務之整體策略規劃、業務發展及日常管理。集團行政總裁主要負責向董事會每月更新管理層報告,讓董事會了解本公司之業務及財務表現、狀況及前景。

The roles and responsibilities of Executive Chairman and Group Chief Executive Officer are clearly defined 清楚區分執行主席及集團行政總裁之角色及職責

Board Proceedings

The Board met five times in fiscal year of 2016/2017 to discuss and approve the overall business strategies; to review and monitor the financial and operating performance of the Group and its business units respectively; and to consider and approve the strategic plan, annual budget, the financial reports and corporate governance related policies and practices for the Group.

董事會程序

董事會於二零一六/二零一七財政年度內共開會 五次,討論及批准整體業務策略;分別檢討及監 察本集團及各業務單位之財務及營運表現;並考 慮及審批本集團之策略規劃、年度預算、財務報 告及企業管治相關之政策及常規。

Major Board Decisions in FY2016/2017	二零一六/二零 一七財政年度之 主要董事會決定	June 2016 二零一六年 六月	September 2016 二零一六年 九月	November 2016 二零一六年 十一月	January 2017 二零一七年 一月	March 2017 二零一七年 三月
Approved Annual Results	批准年度業績	*				
Approved Interim Results	批准中期業績			*		
Approved Appointment of Independent Non-executive Director	批准委任獨立非 執行董事	*				
Approved Strategic Plan	批准策略規劃		*			
Approved Budget	批准預算					*
Reviewed Operation Performance	審視營運表現	*	*	*	*	*

All Directors have full and timely access to all relevant information in relation to the Company. There are established procedures for Directors to seek independent professional advice for them to discharge their duties and responsibilities, where appropriate, at the Company's expenses.

During the year, Directors have made active participation in the Board meetings, Board Committees meetings and the Annual General Meeting.

所有董事均可全面而適時地獲得有關本公司之所 有相關資料。本公司已有既定程序讓董事在適合 的情況下,為履行其職責及責任而諮詢獨立專業 意見,費用由本公司支付。

年內,董事均積極參與董事會會議、董事委員會 會議及股東週年大會。

企業管治報告

Board Committees

The Board has established a Remuneration and Nomination Committee, an Audit Committee and an Executive Committee with specific terms of reference.

董事委員會

董事會轄下已成立薪酬及提名委員會、審核委員會及執行委員會,各有特定之職權範圍。



Remuneration and Nomination Committee

薪酬及提名委員會



Terms of reference of the Remuneration and Nomination Committee are published on the websites of the Stock Exchange and the Company. The Remuneration and Nomination Committee is provided with sufficient resources, including the advice of independent professional firms, if necessary, to discharge its duties.

The Remuneration and Nomination Committee is mainly responsible to consider and approve the remuneration packages of Executive Directors and Senior Management of the Group, including salaries, benefits in kind and bonuses; bonus schemes and other long-term incentive schemes, including share option and other plans. The Remuneration and Nomination Committee also reviews the structure, size, composition and diversity (including the skills, knowledge, experience, gender and age) of the Board; Director's time commitment; policies in relation to nomination of Director and Board diversity. The Committee would identify and determine the measurable objective/s for achieving board diversity and monitor any progress made in achieving such measurable objective/s. The Committee also recommends to the Board on appointment or reappointment of and succession planning for Director and Group Chief Executive Officer.

薪酬及提名委員會之職權範圍已刊登於聯交所及本公司之網站。薪酬及提名委員會獲提供充足資源,包括獨立專業公司之意見(如需要),以履行其職責。

薪酬及提名委員會主要負責審批本集團執行董事及高層管理人員之薪酬福利條件,包括薪金、實物利益及花紅;花紅計劃及其他長期獎勵計劃,包括購股權及其他計劃。薪酬及提名委員會亦會檢討董事會之架構、規模、組成及成員多元化(包括技能、知識、經驗、性別及年齡);董事他投入的時間;有關董事提名及董事會成員多元化之政策。委員會將確認及釐定達致董事會成員多元化之可計量目標及監察達致該等可計量目標之進度;委員會亦就董事及集團行政總裁之委任或續聘及繼任計劃向董事會提出建議。

企業管治報告

The Remuneration and Nomination Committee met four times in fiscal year of 2016/2017. Each member's attendance record during the year is shown on page 45 of this Annual Report.

薪酬及提名委員會於二零一六/二零一七財政年度內共開會四次。各成員於年內出席會議之記錄載於本年報第45頁。

Summary of works done during and for the fiscal year of 2016/2017

Reviewed, discussed and approved the remuneration package of Senior Management including the Executive Directors and key executives of the Group by reference to the individuals' job responsibilities and performances, industry benchmarks and prevailing market conditions;

- Approved the discretionary bonuses and the grant of share options, having given due consideration to both the Group's financial performance and the individuals' performances during the year in accordance with the performance-based compensation policy recommended by an independent consultant;
- Reviewed and recommended to the Board for approval the letters of appointment of the Executive Chairman and one Non-executive Director;
- Reviewed the structure, size and composition (including the mix of skills, knowledge, professional qualification and experience of the Directors) of the Board;
- Nominated an Independent Non-executive Director for approval by the Board;
- Identified and selected potential candidates to become Board members;
- Reviewed the Board Succession Plan and its Road Map;
- Reviewed the measurable objectives for achieving Board diversity;
- Reviewed Director's time commitment to perform his/her duties;
- Assessed and confirmed the independence of all Independent Non-executive Directors; and
- Made recommendation to the Board for Directors' Fees for fiscal year of 2016/2017.

在年內及為二零一六/二零一七 財政年度所作之工作總結

- 檢討、討論及批准高層管理人員(包括本集團執行董事及主要行政人員)之酬金福 利條件,當中已參考個別人士之職責及表現、同業水平及現行市場環境;
- 根據獨立顧問建議,以按表現釐定之薪酬政策,在充分考慮本集團之財務表現及有關人士年內之個人表現後,批准發放酌情花紅及授出購股權;
- 審閱及建議董事會批准執行主席及一名非 執行董事之委任函;
- 檢討董事會之架構、規模及組成(包括董 事擁有之不同技能、知識、專業資格及經 驗組合);
- 提名一名獨立非執行董事供董事會批准;
- 識別及甄選潛在候選人成為董事會成員;
- 審閱董事會繼任計劃及其未來路向;
- 審閱達致董事會多元化的可計量目標;
- 審閱董事履行其職責所投入的時間;
- 評估並確認全體獨立非執行董事之獨立 性;及
- 就董事於二零一六/二零一七財政年度之 袍金向董事會提供建議。

企業管治報告

審核委員會 **Audit Committee Current Members** 現時成員 Mr. Paul Jeremy BROUGH 先生 Mr. Jan P. S. Mr. Anthony John Liddell Dr. the Hon. Sir (Chairman) David Kwok-po LI **ERLUND NIGHTINGALE** (主席) 李國寶爵士 **先**.4 黎定基先生

Terms of reference of the Audit Committee are published on the websites of the Stock Exchange and the Company. The Audit Committee is provided with sufficient resources, including the advice of independent professional firms, if necessary, to discharge its duties.

審核委員會之職權範圍已刊登於聯交所及本公司 之網站。審核委員會獲提供充足資源,包括獨立 專業公司之意見(如需要),以履行其職責。

The Audit Committee is mainly responsible for making recommendations to the Board on the appointment, reappointment and removal of the External Auditors and their audit fees; meeting with the External Auditors to discuss the nature and scope of the audit; reviewing the interim financial report and annual financial statements before they are submitted to the Board; discussing problems and reservations arising from the interim review and final audit, and any other matters the External Auditors may wish to discuss, and reviewing the External Auditors' management letter and management's response; reviewing the internal audit programs and to ensure co-ordination between the Internal and External Auditors, assessing the effectiveness of the Company's risk management and internal control systems which cover all material financial, operational and compliance controls, and ensuring that the internal audit function is adequately resourced and has appropriate standing within the Group; conducting an annual review of the adequacy of staffing of the financial reporting functions; reviewing arrangements the employees of the Company can use, in confidence, to raise concerns about the possible improprieties in financial reporting, internal control or other matters; ensuring proper arrangements are in place for fair and independent investigation of those matters and for appropriate follow up action; and acting as the key representative body for overseeing the Company's relations with the External Auditors.

審核委員會主要負責就外聘核數師之委任、重新 委任及罷免、以及彼等之核數師酬金等事宜向董 事會提供建議;與外聘核數師開會討論審核工作 之性質及範圍;在提交予董事會前,審閱中期財 務報告及全年財務報表;討論源於中期審閱及年 結審核過程所發現之問題及得出之保留意見,及 任何其他外聘核數師欲討論之事宜,以及審閱外 聘核數師之審核情況説明函件及管理層之回應; 審閱內部審核計劃並確保內部審計師及外聘核數 師間之協調,評估本公司涵蓋所有重大財務、營 運及合規監控方面的風險管理及內部監控系統之 成效;以及確保內部審計職能獲足夠資源之支援 及在本集團內保持適當之地位;對財務匯報職能 方面之員工資歷是否足夠進行年度檢討;檢討有 關本公司僱員可在保密情況下對財務報告、內部 監控或其他事項之可能不正當行為提出關注所採 取之安排;確保有適當安排對該等事宜作出公平 獨立之調查及採取適當之跟進行動;並作為監察 本公司與外聘核數師之關係之主要代表機關。

The Board has delegated the risk management responsibilities to the Audit Committee to oversee and review the adequacy and effectiveness of relevant financial, operational and compliance controls and risk management procedures that have been in place.

董事會授權審核委員會風險管理責任以監察及檢 討現有的有關財務、營運及合規監控及風險管理 程序是否足夠及有效。

企業管治報告

The Board discharges the corporate governance responsibilities through delegation to the Audit Committee the responsibilities of developing and reviewing the Company's policies and practices on corporate governance and making recommendations to the Board; reviewing and monitoring the training and continuous professional development of Directors and Senior Management; reviewing and monitoring the Company's policies and practices on compliance with legal and regulatory requirements; developing, reviewing and monitoring the code of conduct and compliance manual applicable to Directors and employees; and reviewing the Company's compliance with the CG Code and disclosure in the Corporate Governance Report.

董事會透過委派審核委員會履行企業管治之職 責,包括制定及檢討本公司之企業管治政策及常 規,並向董事會提出建議;審視及監察董事及高 層管理人員之培訓及持續專業發展;檢討及監 察本公司在遵守法律及監管規定方面之政策及常 規;制定、檢討及監察適用於董事及僱員之行為 守則及合規手冊;以及檢討本公司對企業管治守 則之遵守情況及在企業管治報告內之披露。

The Audit Committee met three times in fiscal year of 2016/2017. Each member's attendance record during the year is shown on page 45 of this Annual Report.

審核委員會於二零一六/二零一七財政年度內共 開會三次。各成員於年內出席會議之記錄載於本 年報第45頁。

Summary of works done during and for the fiscal year of 2016/2017

Reviewed the 2016/2017 interim financial report; the preliminary annual results announcement and annual financial statements with management and External Auditors, and recommended their adoption by the Board;

- Reviewed with the Internal Auditor the Company's internal control systems and the periodic audit reports prepared by the Internal Auditor and approved the 2016/2017 audit plan;
- Met with the External Auditors to discuss the nature and scope of the audit and reporting obligations prior to the commencement of the audit work;
- Reviewed and considered the terms of engagement of the External Auditors;
- Reviewed and approved/preapproved the audit and non-audit services provided by the External Auditors, together with their respective fees;
- Reviewed External Auditors' management letter and management's response;
- · Reviewed the continuing connected transactions;
- Reviewed the Group internal audit reports covering the evaluation of risk management and internal control systems of the Company;

在年內及為二零一六/二零一七 財政年度所作之工作總結<u></u>

- 連同管理層及外聘核數師審閱二零一六/ 二零一七年度之中期財務報告;初步年度 業績公告以及全年財務報表,並建議董事 會予以採納;
- 與內部審計師檢討本公司之內部監控系統 及審閱內部審計師定期編製之審計報告, 並批准二零一六/二零一七年度之審核方 案;
- 於審核工作開始前,與外聘核數師開會討 論審核工作之性質及範疇以及匯報責任;
- 審閱及考慮外聘核數師之委聘條款;
- 審閱並批准/預先批准外聘核數師提供之 審核及非審核服務及各有關收費;
- 審閱外聘核數師之審核情況説明函件及管理層之回應;
- 審閱持續關連交易;
- 審閱涵蓋本公司風險管理及內部監控系統 評估之本集團內部審計報告;

企業管治報告

Summary of works done during and for the fiscal year of 2016/2017

- Reviewed the adequacy of resources, qualifications and experience
 of the staff of the Group's accounting, financial reporting and
 internal audit functions, and their training programs and budget;
 effectiveness of the Group's internal audit function;
- Reviewed progress on the implementation of Enterprise Risk Management;
- Reviewed the training and continuous professional development of Directors and Senior Management;
- Reviewed the Company's policies and practices on compliance with legal and regulatory requirements;
- Reviewed the code of conduct and compliance manual applicable to employees and Directors;
- Reviewed the status of compliance with the Corporate Governance Code and disclosure in the Corporate Governance Report; and
- Held private session with External Auditors in the absence of Executive Directors and Senior Management.

在年內及為二零一六/二零一七 財政年度所作之工作總結

- 審閱本集團於會計、財務匯報及內部審計功能部門方面之資源、員工資歷及經驗是否足夠,以及培訓課程及有關預算;本集團內部審計職能之成效;
- 審閱企業風險管理之執行進程;
- 審閱董事及高層管理人員之培訓及持續專業發展;
- 審閱本公司在遵守法律及監管規定方面之 政策及常規;
- 審閱適用於僱員及董事之行為守則及合規 手冊;
- 審閱遵守企業管治守則之情況及企業管治 報告之披露;及
- 在執行董事及高層管理人員不在場之情況 下單獨與外聘核數師開會。

企業管治報告

The Board has approved a Whistleblowing Policy to provide employees with a more consistent reporting channel and guidance to report any serious misconduct or malpractice internally. The Audit Committee has been delegated with the overall responsibility for monitoring and reviewing the effectiveness of the Whistleblowing Policy. During the year, no incident of serious fraud or misconduct was reported from employees that had a material effect on the Company's financial position and overall operations.

The Board has adopted a Corporate Governance Policy to provide a basic framework for developing the Company's policies and practices to ensure alignment of interests and expectations from our shareholders, the investing public and other stakeholders. The Corporate Governance Policy has been published on the Company's website.

The Audit Committee reviews regularly the corporate governance structure and practices within the Company and monitors compliance fulfillment on an ongoing basis.

董事會已批准舉報政策,為僱員提供一個更為統一之舉報渠道及指引,舉報內部任何嚴重之失當或不良行為。審核委員會獲委派全權負責監察及檢討舉報政策之成效。年內,僱員概無舉報有關嚴重欺詐或失職而對本公司之財務狀況及整體營運造成重大影響之事件。

董事會已採納一份企業管治政策,為本公司在制定政策及常規方面建立了基本框架,確保能符合各股東、公眾投資者及其他持份者的利益與期望。企業管治政策已刊登於本公司網站。

審核委員會定期檢討本公司之企業管治架構及常規,並持續監察有關之遵守情況。

Executive Committee

執行委員會

Current Members 現時成員

Mr. Winston Yau-lai LO (Executive Chairman) 羅友禮先生 (執行主席) Mr. Roberto GUIDETTI (Executive Director and Group Chief Executive Officer) 陸博濤先生 (執行董事暨集團行政總裁)

Mr. Chris Kin-shing LAU (Group Chief Financial Officer) 劉健成先生 (集團首席財務總監) Ms. Rosemary Pik-ling LI (Group Senior Director, Human Resources) 李碧齡女士 (集團高級總監,人力資源)

The Executive Committee operates as a general management committee under the direct authority of the Board to deal with certain operational matters of the Group.

執行委員會如同一般管理委員會運作,直接隸屬 董事會,負責處理本集團若干營運事宜。

企業管治報告

Attendance records of the Directors at the Board Meetings, Remuneration and Nomination Committee Meetings, Audit Committee Meetings and Annual General Meeting during the fiscal year of 2016/2017 are as follows:

於二零一六/二零一七財政年度,各董事於董事 會會議、薪酬及提名委員會會議、審核委員會會 議以及股東週年大會之出席記錄表列如下:

	Meetings Attended/ Held 出席次數/會議次數					
Name	姓名	Board 董事會	Remuneration and Nomination Committee 薪酬及提名委 員會	Audit Committee 審核委員會	Annual General Meeting 股東週年大會	Overal. Attendance Rate 整體出席率
Independent Non-executive Directors	獨立非執行董事					
Dr. the Hon. Sir David Kwok-po LI	李國寶爵士	5/5	4/4 ^(b)	3/3	1/1	100%
Mr. Jan P. S. ERLUND	Jan P. S. ERLUND 先生	5/5	4/4	3/3	1/1	100%
Mr. Valiant Kin-piu CHEUNG (retired on 2nd September 2016)	張建標先生 (於二零一六年 九月二日退任)	2/2	2/2	1/1 ^(c)	1/1	100%
Mr. Anthony John Liddell NIGHTINGALE	黎定基先生	4/5	3/4	2/3	1/1	77%
Mr. Paul Jeremy BROUGH (appointed on 3rd September 2016)	Paul Jeremy BROUGH 先生 (於二零一六 年九月三日獲 委任)	3/3	2/2	2/2 ^(c)	N/A 不適用	100%
Non-executive Directors	非執行董事					
Ms. Myrna Mo-ching LO	羅慕貞女士	4/5	2/4	N/A 不適用	1/1	70%
Ms. Yvonne Mo-ling LO	羅慕玲女士	5/5	4/4	N/A 不適用	1/1	100%
Executive Directors	執行董事					
Mr. Winston Yau-lai LO (Executive Chairman)	羅友禮先生 <i>(執行主席)</i>	5/5 ^(a)	4/4 ^(e)	3/3 ^(e)	1/1 ^(d)	100%
Mr. Roberto GUIDETTI	陸博濤先生	5/5	1/1 ^(e)	3/3 ^(e)	1/1	100%
Average Attendance of the Board Members	董事會成員平均出席率					94%
Group Chief Financial Officer	集團首席財務總監					
Mr. Chris Kin-shing LAU	劉健成先生	5/5 ^(e)	N/A 不適用	3/3 ^(e)	1/1 ^(e)	N/A 不適用
Group Director, Internal Audit and Risk Management	集團內部審計及風險 管理總監					
Mr. Terence Chiu-kit CHOW	周昭傑先生	N/A 不適用	N/A 不適用	3/3 ^(e)	N/A 不適用	N/A 不適用
External Auditors	外聘核數師					
KPMG	畢馬威會計師事務所	N/A 不適用	N/A 不適用	3/3 ^(e)	1/1 ^(e)	N/A 不適用

企業管治報告

Notes:

- (a) Chairman of the Board
- (b) Chairman of the Remuneration and Nomination Committee
- (c) Chairman of the Audit Committee
- (d) Chairman of the Annual General Meeting
- (e) Attendance by invitation

The Company acknowledges the Annual General Meeting is one of the important forums to engage our shareholders. In the 2016 Annual General Meeting, all Directors, including Executive Chairman, the Chairman of the Board Committees and the External Auditors attended the meeting and answered shareholders' guestions.

During the year under review, the Executive Chairman also met with the Non-executive Directors without the presence of Executive Directors and Senior Management.

Appointment, Re-Election and Removal of Directors

The appointment of a new Director is made on the recommendation by the Remuneration and Nomination Committee of the Company or by shareholders in a general meeting. Shareholders may propose a candidate for election as Director in accordance with the Articles of Association of the Company and the Director Nomination Policy. The nomination procedures by shareholders are published on the website of the Company. Any Director who is appointed by the Board shall retire at the next General Meeting.

Subject to the re-election requirement of the Company's Articles of Association, all the Non-executive (including Independent Non-executive) Directors of the Company are appointed for a specific term of not more than three years under their letters of appointment. Pursuant to the Company's current Articles of Association, all Directors are subject to retirement by rotation at least every three years and one-third (or the number nearest to but not exceeding one-third) of Directors shall retire from office every year at the Company's Annual General Meeting.

Induction and Continuous Professional Development

Induction programs are arranged for any newly appointed Directors on the general business of the Company. On appointment, new Directors will also be given an induction program kit advising them of their responsibilities and duties as Directors under various regulatory requirements and the Board procedures, including the Terms of Reference of the Board Committees. Directors are provided with "A Guide on Directors' Duties" issued by the Companies Registry and "Guidelines for Directors" issued by Hong Kong Institute of Directors as guidelines on the general principles of duties of directors.

附註:

- (a) 董事會主席
- (b) 薪酬及提名委員會主席
- (c) 審核委員會主席
- (d) 股東週年大會主席
- (e) 應邀出席

本公司確認股東週年大會是其中一個與股東溝通的重要渠道。於二零一六年股東週年大會,全體董事(包括執行主席)、各董事委員會主席及外聘核數師均有出席該大會並回答股東之提問。

於回顧年度,執行主席亦曾在執行董事及高層管理人員不在場之情況下與非執行董事會面。

董事之委任、重選及罷免

本公司乃根據本公司薪酬及提名委員會之建議或 通過股東大會由股東委任新董事。股東可根據本 公司章程細則及董事提名政策提名候選人出選董 事。股東之提名程序在本公司之網站上刊載。凡 董事會委任之董事均須於下一屆股東大會上告 退。

在本公司章程細則有關重選規定之規限下,根據 非執行董事之委任函,本公司全體非執行董事 (包括獨立非執行董事)之特定任期不得超過三 年。根據本公司現行之章程細則,全體董事均須 最少每三年輪席告退,而每年須有三分之一(或 最接近但不能超越三分之一)之董事於本公司股 東週年大會上告退。

董事就任及持續專業發展

本公司為任何新委任董事安排就任須知,介紹本公司之業務概況。新任董事獲委任後亦會獲發一份就任須知資料,以便彼等了解董事在不同規管要求及董事會程序(包括不同董事委員會之職權範圍)下之責任及職責。此外,董事亦獲提供公司註冊處刊發之「董事責任指引」及香港董事學會刊發之「董事指引」,作為董事責任一般原則性之指引。

企業管治報告

During the year, an induction program had been organised for Mr. Paul Jeremy BROUGH, the newly appointed Independent Non-executive Director, in the headquarters office of the Company. During the induction session, Mr. Brough took part in a plant tour and met with the Executive Directors and Senior Management and has been acquainted with the vision, strategic direction and operation of the Company. The Company Secretary has provided to Mr. Brough an induction program kit immediately subsequent to his directorship appointment. The induction program kit mainly covers the Company's corporate governance framework, policies and guidelines and the current year's meetings schedule and routine agenda items.

年內,本公司已為新委任之獨立非執行董事Paul Jeremy BROUGH 先生於總公司安排就任須知。於就任簡介會上,Brough 先生不僅參觀廠房並與執行董事及高層管理人員會面,從而得悉本公司之願景、策略方針及營運。於彼獲委任為董事後,公司秘書已即時向 Brough 先生提供就任須知資料。就任須知資料主要涵蓋本公司的企業管治框架、政策及指引,以及本年度的會議時間表及常規議程事項。

The Company also arranges continuous professional development program to Directors at the expense of the Company. The Company Secretary regularly provides to Directors information about the enrollment of external training courses and seminars as well as legal alerts and articles which are relevant for Directors to keep upto-date on any legislative, regulatory and corporate governance requirements and with professional practices in a dynamic business world. The program would help refresh Directors' knowledge and skills in relation to their performance of the roles, functions and duties of directors of a listed company.

本公司亦為董事安排持續專業發展課程,有關費用由本公司支付。公司秘書定期向董事提供有關外間培訓課程及研討會之報名資料,同時亦提供法律資訊和刊物,有助董事持續掌握最新法例、監管及企業管治規定以及多變之商業領域內的專業實務。有關課程有助董事溫故知新其知識及技能,從而履行上市公司董事所應擔任之角色、職能及責任等。

During the year, the Company Secretary has organised an annual inhouse training program for Directors in September 2016, covering the topics for "Enhanced Auditor Reporting" and "ESG Reporting — Business Sustainability; and World-Class Sustainability Programs in the Food Sector".

年內,公司秘書於二零一六年九月為董事舉辦年度內部培訓課程,培訓題目包括「加強核數師報告」及「環境、社會及管治報告—業務之可持續發展;及食品行業之世界級可持續發展項目」。



企業管治報告

The Board also acknowledges the importance of continuous professional development ("CPD") to Senior Management in this highly competitive consumer product market. Senior Management is encouraged to participate in various CPD programs at the expense of the Company.

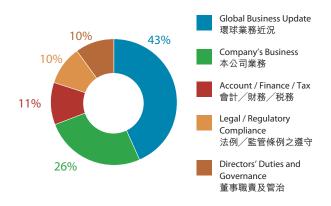
All Directors and Senior Management have provided to the Company Secretary their training records for the fiscal year of 2016/2017 which have been reviewed by the Audit Committee. Directors has received an average of 30 hours of CPD training during the year. Senior Management has received an average of 78 hours of CPD training during the year.

董事會亦明白在競爭激烈之消費產品市場上,持續專業發展對高層管理人員之重要性。本公司鼓勵高層管理人員參加各項持續專業發展課程,費用由本公司支付。

全體董事及高層管理人員已向公司秘書提供彼等於二零一六/二零一七財政年度之培訓記錄,並已經由審核委員會審閱。董事於年內接受平均30小時之持續專業發展培訓,而高層管理人員於年內接受平均78小時之持續專業發展培訓。

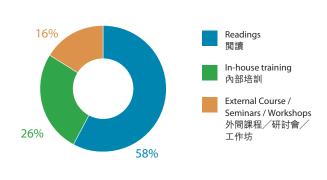
Directors' Training Records

Analysis of training attended by Directors in FY2016/2017 – by topic 董事於二零一六/二零一七財政年度參加之培訓 — 項目分析



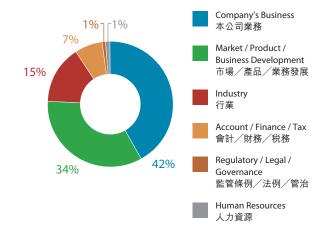
董事之培訓記錄

Analysis of training attended by Directors in FY2016/2017 – by type 董事於二零一六/二零一七財政年度參加之培訓 — 類型分析



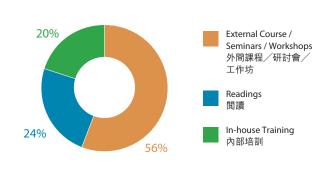
Senior Management's Training Records

Analysis of training attended by Senior Management in FY2016/2017 – by topic 高層管理人員於二零一六/二零一七財政年度 參加之培訓 — 項目分析



高層管理人員之培訓記錄

Analysis of training attended by Senior Management in FY2016/2017 – by type 高層管理人員於二零一六/二零一七財政年度 參加之培訓 — 類型分析



企業管治報告

Responsibilities of Directors

Directors acknowledge their responsibilities for preparing the financial statements of the Company. Directors are not aware of any material uncertainties relating to events or conditions that may cast significant doubt upon the Company's ability to continue as a going concern. The Annual Financial Statements for FY2016/2017 are prepared on a going-concern basis. All the new accounting standards and policies adopted by the Company have been thoroughly discussed and approved at the Audit Committee before adoption by the Board.

The Group has adopted its own Code for Securities Transactions by Directors (the "Code") on terms no less exacting than the required standards set out in the Model Code for Securities Transactions by Directors of Listed Companies (the "Model Code") contained in Appendix 10 of the Listing Rules. A similar code has also been adopted by the Group for the specified group of employees who may possess or have access to price sensitive information. Specific enquiries were made of all Directors and the specified group of employees, and all Directors and the specified group of employees have confirmed compliance with the required standard set out in the Code for the year ended 31st March 2017.

Confirmations have been received from all Directors that they have provided sufficient time and attention to the affairs of the Company during the fiscal year of 2016/2017. Directors have also disclosed to the Company their interests as director and other office in other public companies and organisation in a timely manner, and have regularly reported to the Company Secretary on any subsequent changes.

Evaluation of the Board and the Executive Chairman

The Board believes that evaluation of the Board and the Executive Chairman is an essential requirement of good corporate governance and has already adopted the Recommended Best Practice for regular Board Evaluation under the CG Code as early in the fiscal year of 2011/2012.

The objective of the Board evaluation is to review the Board effectiveness and to identify areas for improvements. The Executive Chairman has also been evaluated on whether he has adequately and effectively performed his roles and fulfilled his responsibilities as the Chairman of the Board. Such evaluation is usually conducted once a year.

董事責任

董事對編製本公司財務報表承擔責任。董事並不 知悉有任何重大不明朗之事件或情況可能會嚴重 影響本公司持續經營之能力。二零一六/二零 一七財政年度之全年財務報表乃按持續經營基準 編製。本公司採納之所有新會計準則及政策先經 由審核委員會經周詳討論後批准,然後再提交董 事會採納。

本集團已就董事之證券交易採納一套行為守則 (「守則」),其條款不比上市規則附錄十所載之 上市公司董事進行證券交易之標準守則(「標準 守則」)所載列之規定標準寬鬆。本集團亦就可 能擁有或得悉有關股價之敏感資料之特定類別員 工而採納一套類似守則。本公司已對全體董事及 特定類別員工作出具體查詢,而全體董事及特定 類別員工均確認於截至二零一七年三月三十一日 止年度已遵守守則載列之規定標準。

本公司已接獲全體董事就於二零一六/二零一七 財政年度已付出足夠時間及關注,處理本公司事 務之確認書。董事亦適時向本公司披露彼等作為 董事之利益申報及於其他公眾公司及組織之其他 職務,並已就任何其後變動定期向公司秘書匯 報。

董事會及執行主席之評核

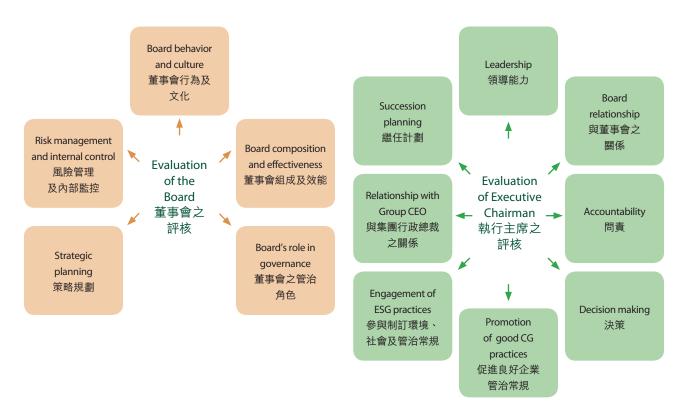
董事會相信,對董事會及執行主席進行評核,乃 良好企業管治之重要要求,並早於二零一一/二 零一二財政年度開始採納企業管治守則中之建議 最佳常規定期為董事會作出評核。

董事會之評核旨在檢討董事會之效能,並識別須予改善之地方。本公司亦就執行主席作為董事會主席是否充分及有效地執行其角色及履行其職責進行評核。有關評核一般每年進行一次。

企業管治報告

A formal evaluation of the Board and the Executive Chairman was conducted for the fiscal year of 2016/2017. During the evaluation process, questionnaire was used for collecting opinions from all the Directors. Completed evaluation forms were sent to the Company Secretary on a confidential basis. The Company Secretary has then prepared an analysis of the overall evaluation results for review and discussion in the Board meeting.

於二零一六/二零一七財政年度,本公司已就董事會及執行主席進行一次正式評核。於評核過程中,本公司採用問卷方式向全體董事收集意見。填妥之評核表格以保密形式寄發予公司秘書。公司秘書據此對整體評核結果進行分析,並呈交於董事會會議上審閱及討論。



All Directors have actively participated in the whole evaluation process. The evaluation results demonstrated that the Board has performed particularly well in the areas of "Board behavior and culture" and "Board's roles in governance". The Executive Chairman has adequately and effectively performed his roles and fulfilled his responsibilities as the Chairman of the Board. No major areas of concerns were found in the evaluation results. Directors have proposed a few constructive and valuable recommendations for continuous improvement of the Board's performance in the areas of board composition and mix of skill and knowledge; and frequency of ESG Reporting. The Executive Chairman as the leader of the evaluation process has provided the responses and actions to be taken to improve the Board performance shown from the Board evaluation results. Such responses and actions have also been reviewed by the Directors during the Board meeting.

全體董事均積極參與整個評核過程。評核結果顯示,董事會於「董事會行為及文化」及「董事會 之管治角色」方面表現尤其出色。執行主席充分 及有效地執行其身為董事會主席之角色及履行其 職責。評核結果並無發現任何須予重要關注之地 方。董事已就持續改善董事會給董事會組成以及 所具技能及知識之組合方面之表現;以及作出跟 境、社會及管治報告之次數等提出多項具建設 及寶貴之建議。執行主席領導評核過程,並按照 董事會評核結果作出回應並提出將採取之行動, 以提升董事會表現。董事亦於董事會議上審閱 有關回應及行動。

企業管治報告

Company Secretary

The Company Secretary is an employee of the Company and has been appointed by the Board. The Company Secretary is responsible for facilitating the procedures/activities of the Board and the Board Committees as well as good communication flow amongst the Board members, shareholders and Senior Management.

The appointment and removal of the Company Secretary is subject to Board approval. The Company Secretary reports to both the Executive Chairman and the Group Chief Executive Officer. The Company Secretary is accountable to the Board for matters relating to Directors' duties, such as giving advice on corporate governance developments and compliance and facilitating the professional development programme and induction programme of Directors. All members of the Board have access to the advice and service of the Company Secretary.

During the year, the Company Secretary undertook over 30 hours of external CPD training courses to keep abreast of latest legislative and regulatory changes and to refresh her skills and knowledge.

Risk Management and Internal Control

The Board acknowledges its responsibility for the risk management and internal control systems and reviewing their effectiveness. The systems are designed to manage rather than eliminate the risk of failure to achieve business objectives, and can only provide reasonable and not absolute assurance against material misstatement or loss. To achieve this, the Board ensures that there is an effective framework of risk governance and ongoing risk management process to promote the long-term success of the Company.

The Board is entrusted with the overall responsibility on an ongoing basis for ensuring that appropriate and effective risk management and internal controls are maintained to provide reasonable assurance against material misstatement of information. Main features of the risk management and internal control systems are described in the sections below:

公司秘書

公司秘書為本公司之僱員,並由董事會委任。公司秘書負責協助董事會及董事委員會之議事程序 /活動,以及維繫董事會成員、股東及高層管理 人員間之良好溝通。

公司秘書之委任及罷免須經董事會批准。公司秘書向執行主席及集團行政總裁匯報,並就有關董事職責之事宜向董事會負責,例如就企業管治發展及合規情況給予意見以及協助安排董事之專業發展課程及就任須知。董事會全體成員均可獲公司秘書提供意見及服務。

年內,公司秘書接受逾30小時之外間持續專業發展培訓課程,以瞭解最新的法律及監管法例更改,從而對其知識及技能溫故知新。

風險管理及內部監控

董事會明白其肩負風險管理及內部監控系統之責任,並檢討其成效。該系統之設計旨在管理而非消除無法達成業務目標之風險,並僅可為避免發生重大錯誤陳述或損失提供合理而非絕對之保證。為實現此一目標,董事會確保已制定有效之風險管治架構及持續風險管理程序,以達致長久的成功。

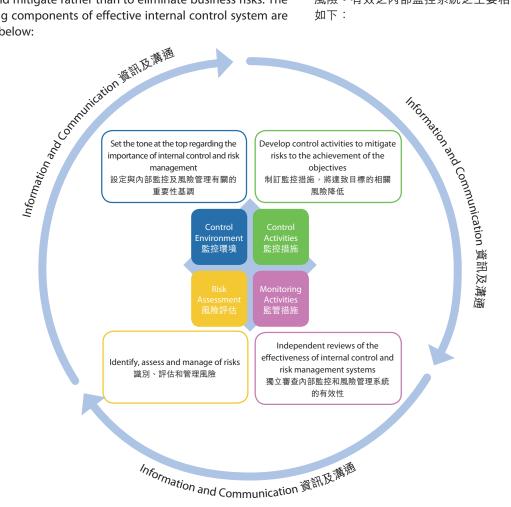
董事會一直獲委以確保維持適當及有效之風險管理及內部監控之整體職責,從而為避免發生資料之重大錯誤陳述提供合理保證。風險管理及內部 監控系統之主要特點載於下文章節:

Internal Control

The Company has had in place an internal control system, which is developed based on the Committee of Sponsoring Organisations of the Treadway Commission (COSO) components for internal controls, to manage and mitigate rather than to eliminate business risks. The key underlying components of effective internal control system are illustrated as below:

內部監控

本公司已根據Committee of Sponsoring Organisations of the Treadway Commission (COSO) 之內部監控原則制定內部監控系統,以管理及減低而非消除業務風險。有效之內部監控系統之主要相關原則載列如下:



Assessing risks and reviewing the effectiveness of internal controls is a continuing process in the Company. Our internal control system is designed to give reasonable assurance that:

- Assets are prudently safeguarded;
- Business activities are conducted in an effective and efficient manner;
- Financial reporting is accurate, timely and complete; and
- Laws and regulations relevant to the business are complied.

Under the Company's internal control system, management is charged with the responsibility to design and implement the internal controls while the Board and the Audit Committee oversee the effectiveness of the internal control system that have been put in place.

本公司持續評估風險及檢討內部監控之成效。本 公司之內部監控系統旨在合理保證:

- 資產獲得審慎保障;
- 以有效及高效之方式進行業務活動;
- 作出準確、適時及完整之財務報告;及
- 遵守與業務相關之法律及法規。

在本公司之內部監控系統下,管理層負責設計及 執行內部監控措施,而董事會及審核委員會則監 察現有內部監控系統執行之成效。

企業管治報告

Internal Audit

Group Internal Audit (a team under Group Internal Audit and Risk Management), plays a critical role in monitoring the internal governance of the Company.

Group Internal Audit act as an independent role to perform reviews over the adequacy and effectiveness of the Company's internal control and risk management systems. It also assesses the risks inherent in particular business or functional areas, including fraud or corruption, and conducts reviews or audits to provide reasonable assurance that adequate governance and controls are in place to address such risks.

Group Internal Audit operates independently from all departments, divisions and executives of the Company. The Group Director, Internal Audit and Risk Management reports functionally to the Audit Committee and administratively to Executive Chairman and Group Chief Executive Officer. The approved Internal Audit Charter granted Group Internal Audit with the authority of unrestricted access to all aspects of the Company's activities and internal controls. This helps Group Internal Audit to provide an independent and objective assurance to the Audit Committee on whether the control environments within the Company are adequate.

Group Internal Audit carries out independent review of key business processes and controls in accordance with its annual audit plan reviewed and approved by the Audit Committee. The annual audit plan is prepared using a risk assessment methodology and taking into account the Company structure, organisational change, overall materiality of each business unit, management's concern, nature and complexity of operation and operating environment. The risk assessment methodology assists in identifying business risks and determining audit frequencies. Group Internal Audit schedules its resources focusing on high risk areas.

The scope of work performed by Group Internal Audit includes review of entity wide controls, business process control review, project based operational audit review, compliance review and information technology system review. In particular, business process review focuses on financial reporting controls and control testing would be performed on assessing the operating effectiveness. Business process review is performed on a continuous basis and aim to cover all major operations of the Company and its subsidiaries on a cyclical basis. Project based operation audit review focuses on specific areas with high perceived risks and management concerns. Group Internal Audit also conducts special review, investigations, consulting and advisory services related to corporate governance and controls as required by management or the Audit Committee.

內部審計

集團內部審計(集團內部審計及風險管理轄下的團隊)肩負監察本公司內部管治的重任。

集團內部審計作為獨立角色,負責檢討本集團的內部監控及風險管理系統是否足夠及有效。其同時評估特定業務或職能領域之內在風險(包括欺詐或賄賂風險),並進行檢討或審計,以合理地確保有充分之管治及監控應對這些風險。

集團內部審計的運作獨立於本公司所有部門、分部及行政人員。集團內部審計及風險管理總監職能上向審核委員會報告,而行政上則向執行主席及集團行政總裁報告。經審批之內部審計約章授予集團內部審計權力,可無限制地獲取有關本公司活動及內部監控所有方面的資料。有關授權有助集團內部審計向審核委員會就本公司的內部監控環境是否充分提供獨立客觀之保證。

集團內部審計根據經審核委員會審批的年度審計計劃,對主要業務流程及監控進行獨立檢討。編製年度審計計劃時採用風險評估方法,並考慮本公司架構、組織變動、各業務單位的整體重要性、管理層的關注範疇、營運性質及複雜性以及經營環境。風險評估方法有助識別業務風險及釐定審計之頻率。集團內部審計安排將其資源集中處理高風險的範疇。

集團內部審計的工作範圍包括實體的整體監控檢討、業務流程監控檢討、按項目進行的營運審計檢討、合規檢討及資訊科技系統檢討。業務流程檢討尤其集中於財務報告監控,並就評估營運成效進行監控測試。業務流程檢討會持續進行,的是週期性地涵蓋本公司及各附屬公司之所有主要業務。按項目進行的營運審計檢討集中於風險區內管理層尤為關注的特定範圍。集團內部審計亦會進行特別檢討、調查、與企業管治有關之諮詢及顧問服務,以及管理層或審核委員會要求的監控。

企業管治報告

Results of audit reviews are compiled in internal audit reports and sent to Senior Management for process improvement and rectification on a timely basis. Remediation actions have been developed collaboratively by the management and operational teams to rectify the control weaknesses identified. All critical audit findings and control weaknesses are summarised and presented to the Audit Committee for their knowledge and/or attention.

審計檢討的結果會編製於內部審計報告內,並發送至高層管理人員,以及時改善程序及作出修正。管理層及營運團隊共同制訂補救行動,以修正已識別之監控弱點。所有關鍵審計結果及監控弱點的摘要會送呈審核委員會,以供知悉及/或關注。

Risk Management

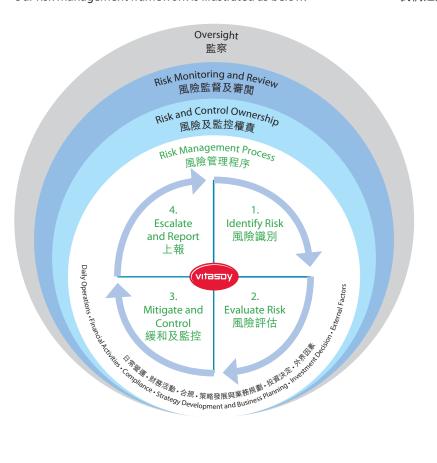
Risk management framework sets out an effective risk governance structure and risk management process. Such framework enables the Company to adopt a proactive and structured approach to identify and manage risks across the Company with ongoing monitoring and oversight.

Our risk management framework is illustrated as below:

風險管理

風險管理框架載有有效的風險管治架構及風險管 理程序。有關框架使本公司能夠採取積極及有系 統之方法,透過持續監督及監察,識別及管理本 公司所面臨之風險。

我們之風險管理框架展示如下:



Risk Governance Structure 風險管治架構

- Audit Committee
 (On behalf of the Board)
 代表董事會的審核委員會
- Group Internal Audit 集團內部審計
- Group Executives and Country Chief Executive Officers
- 集團高層管理人員及當地行政總裁
 Group Risk Management
- 集團風險管理
- Corporate Services 企業服務
- Department Heads 部門主管
- Individual Employee 個別員工

Risk Governance Structure

The risk governance structure consists of three layers of roles and responsibilities as explained below:

風險管治架構

風險管治架構包括下列三個層面之角色及職責:

Layer	Roles and Responsibilities	層面	職務及職責
Oversight	Audit Committee, acting on behalf of the Board	監察	代表董事會之 審核委員會
	 Oversee the Company's risk management and internal control on an ongoing basis. 		持續監察本公司之風險管理及內 部監控。
	 Oversee those risks that warrant the Committee's attention and supervise risk management process as part of good corporate governance. 		監察委員會需要注意之該等風險並監督風險管理程序,以配合優良之企業管治。
	Group Internal Audit		集團內部審計
	 Conduct independent review on the effectiveness of risk management and internal control systems and provide risk assurance to the Audit Committee. 		對風險管理及內部監控系統之成效進行獨立審閱,並向審核委員會提供風險保證。
Risk Monitoring and Review	Group Executives and Country Chief Executive Officers	風險監督及	集團高層管理人員及當地行政 總裁
	 Design, implement and monitor the risk management and internal control system. 	審閲	設計、實施及監督風險管理及內 部監控系統。
	 Provide assurance to the Audit Committee on the effectiveness of risk management and internal control systems. 		向審核委員會提供有關風險管理 及內部監控系統成效之保證。
	Group Risk Management , an independent team under Group Internal Audit and Risk Management		集團風險管理,為集團內部審計 及風險管理轄下之獨立團隊
	Implement risk management framework		• 執行風險管理框架
	 Report risks and controls to management and the Audit Committee continuously based on the risk reporting from Department Heads. 		就部門主管所報告之風險持續向管理層及審核委員會匯報有關風險及監控。
	 Track progress of mitigation plans and control activities of risks. 		跟進風險緩和計劃及監控活動之 進度。
	Corporate Services		企業事務
	 Advise the Board and management of the Company on matters of good corporate governance practices and changes in legislation (which impacts the Company significantly). 		就有關良好企業管治常規事宜以 及會對本公司造成重大影響之法 例變動,向本公司董事會及管理 層提供意見。
Risk and Control Ownership	Department Heads and Individual Employee	風險	部門主管及個別員工
	 Responsible for identifying and assessing risks in their respective areas of responsibility. 	及監控 權責	負責識別及評估各自職責範圍內 之風險。
	 Carry out risk management activities and reporting in their day-to-day operations. 		於日常營運進行風險管理活動及 滙報。

Risk Management Process

Our risk management process is embedded in our daily operations, financial activities, compliance, strategy development and business planning, investment decision and external factors. It involves the following key processes:

- Identify Risk: The process involves identifying potential risks that are related to different business processes and relevant to the Company's objectives. Risks are grouped into six clusters (including reputation, strategy, market, liquidity, credit and operation) to facilitate assessment and follow up appropriately.
- 2. Evaluate Risk: Each risk is analysed and ranked by management on the basis of impact and likelihood consistent with the risk appetite set by the Board. The risk impact and likelihood will be evaluated according to the historical records, statistical analyses, relevant experiences and expertise judgments by the management. Group Risk Management consolidates the inputs and calculate the risk rating of each identified risk as to identify a list of Top Risks.
- 3. *Mitigate and Control:* Risk owners are required to develop control measures including timelines and designated responsible person for addressing the risks and implementing it on an ongoing basis. The Company compiles a risk register, updates and monitors it on an ongoing basis by taking into account emerging risks or changes to the identified risks.

Group Risk Management conducts regular tracking and updates on risk status and mitigation plans by meeting risk owners at least quarterly on Top Risks. All identified risks with lower risk rating will be reviewed at least once per year. Key Risk Indicators are also introduced to facilitate risk owners on early identification of potential risk event that may be necessary to adjust the control activities.

4. Escalate and Report: A risk reporting matrix was defined with the management under the risk management framework, Group Risk Management issues timely risk alert to the Audit Committee, Group Executives and Local Management team subject to its risk rating.

A quarterly risk management report is provided to the Group Executives summarising the activities of Top Risks while a concise version is provided to the individual Department Heads to develop risk reduction plan and follow up actions to be done. Subsequent to Group Executives' review and comment on the risk management report, a quarterly group risk management report will be issued to the Audit Committee to oversee the highlights of top risks, action plans, key changes in risk register and the current risk management implementation progress.

風險管理程序

我們之風險管理程序已納入日常營運範圍、財務活動、合規、策略發展與業務規劃、投資決定及 外界因素,主要程序如下:

- 風險識別:為便於進行評估及適當跟進, 我們將風險分為六個範疇(包括信譽、策略、市場、流動資金、信貸及營運),識別 不同業務流程及與本公司目標相關之潛在 同險。
- 2. 風險評估:管理團隊按照董事會設定之風險承受能力,對每項風險的影響及可能性進行分析及排序。風險之影響及可能性將根據歷史記錄、統計分析、相關經驗及管理層之專業判斷進行評估。集團風險管理綜合數據並計算各個已識別風險之風險評分,以識別一系列之主要風險。
- 3. 緩和及監控:風險負責人須制定監控措施 (包括制定時間表及指定負責人),以處理 風險並持續實施有關措施。本公司編製風 險登記冊,因應新出現之風險或已識別風 險之變動,持續更新及監督。

集團風險管理與風險負責人至少每季會面一次,定期追蹤主要風險、更新風險狀況及緩和計劃。集團風險管理將至少每年進行一次檢討,檢討所有已識別且屬較低風險評級之風險。同時引入關鍵風險指標,協助風險負責人及早識別潛在風險變化,調整監控措施。

4. 上報:集團風險管理與管理層根據風險管理框架釐定風險報告之模式,並按照風險評級適時向審核委員會、集團高層管理人員及當地管理團隊發出風險警告。

集團風險管理向集團高層管理人員提供概述主要風險活動之季度風險管理報告,並向個別部門主管提供簡要報告,制定風險改善計劃,採取跟進行動。於集團高層管理人員審閱及評議風險管理報告後,集團風險管理報告,向審核委員會發佈季度集團風險管理報告,監察主要風險的重要變化、行動計劃、風險登記冊之重要變動及目前推行風險管理之進展情況。

企業管治報告

Risk management framework has been rolled-out at the corporate level and company-level in Hong Kong during the fiscal year of 2016/2017. Moving forward, Group Risk Management will assist other subsidiaries in roll-out of this risk management framework and continue to enhance risk management in the fiscal year of 2017/2018.

Risk Management Training

Group Risk Management held various training workshops during the fiscal year of 2016/2017, cultivating risk awareness and execution of risk management in daily operation. Around 300 participants engaged in these workshops including Group Executives, Department Heads and general staff. Furthermore, risk management articles are published via bi-monthly VITASOY News which available to all staff, aiming to strengthen staff's risk management foundation concept.

Review of Risk Management and Internal Controls Effectiveness

Group Internal Audit has conducted annual review of the effectiveness of the Company's risk management and internal control system, including those of its operating companies. The Audit Committee has reviewed the findings and impartial opinion of Group Internal Audit on the effectiveness of the Company's risk management and internal control systems.

The Board, with confirmation from management, considered the risk management and internal control systems are effective and adequate for the year ended 31st March 2017. No significant areas of concern that might affect the financial, operational and compliance issues and risk management functions of the Company were identified. The scope of this review also covered the adequacy of resources, qualification and experience of staff of the Company's accounting, financial reporting and internal audit functions and their training and budget.

風險管理框架已於二零一六/二零一七財政年度 於香港企業及公司層面實施。展望未來,集團風 險管理將協助其他附屬公司實施風險管理框架, 並於二零一七/二零一八財政年度繼續加強風險 管理。

風險管理培訓

為培養風險意識並於日常營運中執行風險管理, 集團風險管理已於二零一六/二零一七財政年度 舉行多個培訓工作坊。包括集團高層管理人員、 部門主管及一般員工在內約300名員工曾參加工 作坊。此外,為加強員工對風險管理的基礎認 識,所有員工均可透過刊登於「維他快訊」雙月 刊的文章,認識關於風險管理的資訊。

檢討風險管理及內部監控 之成效

集團內部審計已就本公司(包括其營運公司)風險管理及內部監控系統之成效進行年度檢討。審核委員會已審閱集團內部審計對本公司風險管理及內部監控系統成效之調查結果及所提供之公允意見。

經管理層確認,董事會認為,截至二零一七年三 月三十一日止年度之風險管理及內部監控系統屬 有效及充分,並無識別可能影響本公司之財務、 營運及合規事宜以及風險管理職能之重大關注範 疇。是次檢討之範圍亦涵蓋本公司於會計、財務 報告及內部審計職能方面之資源、員工資歷及經 驗是否足夠,以及彼等之培訓及有關預算。

Inside Information

With respect to procedures and internal controls for the handling and dissemination of inside information, the Company is aware of the requirements under the applicable Listing Rules and Securities and Futures Ordinance and the overriding principle that inside information should be announced as soon as reasonably practicable after such information comes to our attention unless it falls within any of the Safe Harbours provisions under the Securities and Futures Ordinance. The Company has had a system in place with established policies and procedures for complying with the Inside Information disclosure requirements under the regulatory regime. The Board has adopted a Disclosure Compliance Policy on 27th November 2012 which has further been updated on 2nd September 2016. The Policy has been formulated by reference to the "Guidelines on Disclosure of Inside Information" issued by the Securities and Futures Commission. The purpose of the Policy is to provide Directors and employees with guidelines on assessing, reporting and disseminating inside information, maintaining confidentiality and abiding shares dealing restrictions. The Company has included in its code of conduct and staff handbook a strict prohibition on the unauthorised disclosure or use of confidential and inside information.

External Auditors

KPMG has been appointed as the External Auditors of the Company by shareholders at the last Annual General Meeting. An amount of HK\$5.1 million (2015/2016: HK\$5.1 million) was charged for the fiscal year of 2016/2017 for statutory audits for the Company and subsidiaries. The amount for the other non-audit services provided by KPMG for the Company and subsidiaries during the year was HK\$5.6 million (2015/2016: HK\$0.95 million). The non-audit services mainly comprised preliminary assessment of digitisation project and tax advisory services.

The responsibilities of the External Auditors with respect to the 2016/2017 financial statements are set out in the section of "Independent Auditor's Report" on pages 83 to 90.

內幕消息

有關處理及發放內幕消息之程序和內部監控方 面,本公司知悉,根據上市規則及《證券及期貨 條例》之適用規定以及首要原則,本公司在得悉 內幕消息後,應於切實可行情況下盡快公佈有關 資料,除非有關資料屬於《證券及期貨條例》中 任何安全港條文所界定者則另當別論。為遵守監 管體系下有關內幕消息披露規定,本公司已有一 套擁有既定政策及程序之系統。董事會已於二零 一二年十一月二十七日採納披露合規政策,並於 二零一六年九月二日作進一步更新。該政策乃參 照證券及期貨事務監察委員會所頒佈之《內幕消 息披露指引》而編製。該政策旨在為董事及僱員 提供有關評估、匯報及發佈內幕消息、保密及遵 守股份交易限制之指引。本公司已於行為守則及 員工手冊內訂明嚴禁未經授權披露或使用機密及 內幕資料。

外聘核數師

畢馬威會計師事務所已於上屆股東週年大會上獲股東委聘為本公司外聘核數師,其為本公司及其附屬公司所提供之二零一六/二零一七財政年度法定審核服務之費用為港幣5,100,000元(二零一五/二零一六年:港幣5,100,000元)。畢馬威會計師事務所於年內為本公司及其附屬公司所提供之其他非審核服務費用為港幣5,600,000元(二零一五/二零一六年:港幣950,000元)。非審核服務主要包括數字化項目之初步評估及稅務顧問服務。

外聘核數師就二零一六/二零一七年度財務報表 所須承擔之責任載列於第83至90頁之「獨立核數 師報告」一節。

企業管治報告

Shareholders' Rights

Procedures for Shareholders to convene General Meeting

Pursuant to section 566 of the Hong Kong Companies Ordinance (Chapter 622 of the Laws of Hong Kong) (the "Companies Ordinance"), shareholders representing at least 5% of the total voting rights of all the shareholders having a right to vote at general meetings are entitled to send a request to the Company to convene a general meeting. Such request must state the general nature of the business to be dealt with at the meeting and may include the text of a resolution that may properly be moved and is intended to be moved at the meeting. A request may be sent to the Company Secretary at the Company's registered office in hard copy form or in electronic form to ir@vitasoy.com and must also be authenticated by the person or persons making it.

Procedures for Shareholders to request circulation of statement at General Meeting

Pursuant to section 580 of the Companies Ordinance, shareholders representing at least 2.5% of the total voting rights of all the shareholders or at least 50 shareholders, who have a relevant right to vote, can request the Company in writing to circulate to the shareholders a statement of not more than 1,000 words with respect to a matter mentioned in a proposed resolution to be dealt with at that meeting or other business to be dealt with at that meeting. A request may be sent to the Company Secretary at the Company's registered office in hard copy form or in electronic form to ir@vitasoy.com and must identify the statement to be circulated. It must be authenticated by the person or persons making it and be received by the Company at least 7 days before such meeting.

Procedures for proposing a Person for Election as a Director at General Meeting

Under the Articles of Association of the Company, if a shareholder wishes to propose a person other than a retiring Director for election as a Director at a general meeting, the shareholder should deposit a written notice of nomination which shall be given to the Company within the 7-day period commencing the day after the despatch of the notice of the meeting (or such other period as may be determined and announced by the Directors from time to time) and in no event ending no later than seven days prior to the date appointed for such meeting. The procedures for shareholders to propose a person for election as a Director are also published on the Company's website.

股東權利

股東召開股東大會之程序

根據香港《公司條例》(香港法例第 622章)(「公司條例」)第 566條,佔擁有權利於股東大會上投票之全體股東總表決權最少 5%之股東有權向本公司發送請求書,召開股東大會。該請求書必須列明將於大會上處理之事務之一般性質,及應包括將於大會上正式動議及擬動議之決議案文本。請求書之列印本可發送至本公司之註冊辦事處予公司秘書或以電子形式電郵至 ir@vitasoy.com,並須由發出請求書之人士或人等核實。

股東於股東大會上要求傳閱陳述書之 程序

根據公司條例第580條,佔全體股東總表決權最少2.5%之股東或最少50名擁有相關表決權之股東可以書面形式要求本公司向股東傳閱一份不多於1,000字之陳述書,內容有關將於該大會上提呈處理之決議案所述之事宜或其他將於該大會上提呈處理之事務。請求書之列印本可發送至本公司之註冊辦事處予公司秘書或以電子形式電郵至ir@vitasoy.com,並須識別須傳閱之陳述書。該陳述書必須由發出之人士或人等核實,並須於召開該大會最少七日前送交本公司。

於股東大會上提名一位人士參選董事 之程序

根據本公司章程細則,倘股東有意於股東大會上提名一位人士(退任董事除外)參選董事,則該股東須於寄發會議通知翌日起計七天內(或董事不時釐定及公佈之其他期間)並在任何情況下不遲於有關指定會議日期前七日,向本公司寄存一份書面之提名通知。股東提名董事候選人之程序亦已刊登在本公司之網站。

Constitutional Document

During the year, there was no change in the Company's Articles of Association. A copy of the latest consolidated version of the Articles of Association of the Company is published on the websites of the Stock Exchange and the Company.

Communications with Shareholders and Investors

We believe accountability and transparency are indispensable for ensuring good corporate governance and, in this regard, timely communication with our shareholders is crucial.

The Board has adopted a formal Shareholders Communication Policy to ensure that shareholders are provided with ready, equal and timely access to the Company's information. The Shareholders Communication Policy is posted on the Company's website.

We maintain a corporate website (www.vitasoy.com) to keep our shareholders and the investing public posted of our share price information, latest business developments, final and interim results announcements, financial reports, public announcements, corporate governance policies and practices and other relevant shareholder information.

The Company's Annual General Meeting is one of the important platforms to communicate with its shareholders. During the 2016 Annual General Meeting, the Chairman of the Board briefed shareholders the business review and the outlook of the Group and answered questions raised by shareholders. The chairman of the Remuneration and Nomination Committee and the chairman of the Audit Committee were also present to answer questions raised by shareholders. The Company's External Auditors attended the 2016 Annual General Meeting to address questions about the conduct of the audit, the preparation and content of the auditors' report, the accounting policies and auditors' independence.

Separate resolutions in respect of each substantial issue, including the appointment and re-election of Directors were proposed by the Chairman at the Annual General Meeting and were voted on by poll. The detailed procedures of conducting a poll were explained by the Chairman at the commencement of the Annual General Meeting to ensure that shareholders were familiar with such procedures. An independent scrutineer was appointed to count the votes and the poll results were posted on the websites of the Stock Exchange and the Company on the same day following the Annual General Meeting.

章程性質文件

年內,本公司之章程細則概無變動。本公司之章 程細則之最新合併本已刊登在聯交所及本公司之 網站。

與股東及投資者之溝通

我們相信問責制及具透明度乃良好企業管治不可或缺之部份,故就此與股東作適時溝通實為重要。

董事會已採納一份正式之股東通訊政策,以確保 股東能隨時、公平及適時地獲得本公司之資訊。 股東通訊政策已刊登在本公司之網站。

我們設有公司網站 (www.vitasoy.com),向股東及公眾投資者匯報本集團股價資料、最新業務發展概況、年度及中期業績公佈、財務報告、公告、企業管治政策及常規以及其他相關股東資訊。

本公司之股東週年大會為其與股東溝通之重要平台之一。於二零一六年股東週年大會上,董事會主席向股東簡報本集團之業務回顧及前景並回答股東之提問。薪酬及提名委員會主席以及審核委員會主席亦在場回應股東之提問。本公司之外聘核數師出席二零一六年股東週年大會,以便回答有關審核操守、核數師報告之編製及內容、會計政策以及核數師獨立性之問題。

股東週年大會之主席就各重要事項(包括委任及 重選董事)提呈獨立決議案,而有關決議案以投 票方式進行表決。主席於股東週年大會開始時詳 細解釋進行股份投票之程序,確保股東熟悉有關 程序。本公司並委任獨立監票人進行點票,而股 份投票結果於股東週年大會結束後即日在聯交所 及本公司之網站刊登。

企業管治報告

We manage investor relations systematically as a key part of our operations. We maintain regular bilateral, open and regular communications with existing and potential investors to ensure that the investment community has a balanced and updated view of the performance of the Company and relevant business development. As such, the Company developed and adopted a formal Investor Relations Policy as the guidelines for conducting investor relations activities. We have established a dedicated contact ir@vitasoy.com for shareholders, fund managers, analysts and the media for a two-way communications with the related stakeholders. We keep our investors abreast on the Group's latest developments and strategies through direct communications including result announcement events, group and individual face-to-face meetings, telephone conferences and email correspondences with shareholders and investors. All bilateral meetings are attended by at least two designated representatives of the Company, while always taking reference of applicable regulatory requirements and internal guidelines concerning fair disclosure of information without offering advantage to any particular investor or financial analyst. We shall also leverage media platform to update our latest corporate development. In addition, we are proactive in responding to general enquiries raised by the investing public, individual and institutional investors and analysts. In order to keep updated with the latest market practices on investor relations, the delegated persons engaged in investor relations activities often attend industry seminars or training sessions on various topics.

我們有系統地處理與投資者之關係,並視此為我 們之主要工作。我們與現有及潛在投資者保持開 放及定期之雙向溝通,以確保投資界能對本公司 之表現及相關業務發展持有平衡及最新之觀點。 因此,本公司已制訂及採納正式之投資者關係政 策,作為進行投資者關係活動之指引。我們已 設立專門之電郵郵箱 ir@vitasoy.com,方便與股 東、基金經理、分析員及媒體等有關持份者達致 雙向溝通。我們與股東及投資者直接溝通,形式 包括業績發佈活動、小組及一對一會面、電話會 議及電子郵件往來等,務求我們之投資者及時獲 取有關本集團最新發展及策略之資訊。所有雙向 性會面均由至少兩名本公司指定之代表出席,並 必須參考有關公平披露資料之適用規管要求及內 部指引,而不得優待任何個別投資者或財務分析 員。我們亦會利用媒體平台更新公司最新發展情 况。此外,我們積極回應公眾、個人及機構投資 者以及分析員等所提出之一般查詢。負責投資者 關係活動之委任代表經常參與各類專題之行業研 討會或培訓課程,以獲取有關投資者關係之市場 最新動向。



董事及高層管理人員

Board of Directors

Executive Chairman



Mr. Winston Yau-lai LO (SBS, BSc, MSc), aged 76, is the Executive Chairman of the Group. Mr. Lo was appointed a Director of the Company in 1972. Mr. Lo graduated from the University of Illinois with a Bachelor of Science degree in Food Science and gained his Master of Science degree in Food Science from Cornell University. Mr. Lo is an Honorary Court Member of the Hong Kong University of Science and Technology and life

member of Cornell University Council. Mr. Lo is a director of Ping Ping Investment Company Limited. He is also a director of The Bank of East Asia, Limited, a company listed on the Hong Kong Stock Exchange. He was a member of The National Committee of the Chinese People's Political Consultative Conference. Save as disclosed, he has not held any directorship in other listed public companies in the last three years. He is the brother of Ms. Myrna Mo-ching LO and Ms. Yvonne Mo-ling LO.

Independent Non-executive Directors



Dr. the Hon. Sir David Kwok-po LI (GBM, GBS, OBE, JP, MA Cantab. (Economics&Law), Hon. LLD (Cantab), Hon. DSc. (Imperial), Hon. LLD (Warwick), Hon. DBA (Edinburgh Napier), Hon. D.Hum.Litt. (Trinity, USA), Hon. LLD (Hong Kong), Hon. DSocSc (Lingnan), Hon. DLitt (Macquarie), Hon. DSocSc (CUHK), FCA, FCPA, FCPA (Aust.), FCIB, FHKIB, FBCS, CITP, FCIArb, Officier de l'Ordre de la Couronne, Grand Officer of the Order of the Star of Italian Solidarity, The Order of the Rising

Sun, Gold Rays with Neck Ribbon, Commandeur dans l'Ordre National de la Légion d'Honneur), aged 78, was appointed a Director of the Company in 1994. Sir David is the chairman and chief executive of The Bank of East Asia, Limited, a company listed on the Hong Kong Stock Exchange. He is a member of the Council of the Treasury Markets Association. Sir David is a director of Hong Kong Interbank Clearing Limited. He is also an independent non-executive director of Guangdong Investment Limited, The Hong Kong and China Gas Company Limited, The Hongkong and Shanghai Hotels, Limited, PCCW Limited and San Miguel Brewery Hong Kong Limited, all being companies listed in Hong Kong. Sir David is founding chairman of The Friends of Cambridge University in Hong Kong Limited, chairman of the Advisory Board of The Salvation Army, Hong Kong and Macau Command and chairman of the Executive Committee of St. James' Settlement. He was a member of the Legislative Council of Hong Kong from 1985 to 2012. He was a director of CaixaBank, S.A. (listed in Spain) and an independent non-executive director of SCMP Group Limited (now known as Great Wall Pan Asia Holdings Limited). Save as disclosed, he has not held any directorship in other listed public companies in the last three years.

董事會

執行主席

羅友禮先生 (SBS, BSc, MSc),七十六歲,本集團執行主席,於一九七二年獲委任為本公司董事。羅先生畢業於伊利諾大學,獲食物科學理學碩立。羅先生為香港科技大學顧問委員會榮譽要員及康乃爾大學校董會終身校董。羅先生為平之美有限公司董事,亦為於香港聯交所上民政治所有限公司之董事。彼曾任中國人民政治過行有限公司之董事。除已披露者外,彼於過行三年並無於其他上市公眾公司擔任任何董職務。彼為羅慕貞女士之胞弟,亦為羅慕玲女士之胞兒。

獨立非執行董事

李國寶爵士(GBM, GBS, OBE, JP, MA Cantab. (Economics & Law), Hon. LLD (Cantab), Hon. DSc. (Imperial), Hon. LLD (Warwick), Hon. DBA (Edinburgh Napier), Hon. D.Hum.Litt. (Trinity, USA), Hon. LLD (Hong Kong), Hon. DSocSc (Lingnan), Hon. DLitt (Macquarie), Hon. DSocSc (CUHK), FCA, FCPA, FCPA (Aust.), FCIB, FHKIB, FBCS, CITP, FCIArb, Officier de l'Ordre de la Couronne, Grand Officer of the Order of the Star of Italian Solidarity, The Order of the Rising Sun, Gold Rays with Neck Ribbon, Commandeur dans l'Ordre National de la Légion d'Honneur),七十八歲,於一九九四年獲委任為 本公司董事。李爵士為於香港聯交所上市之東亞 銀行有限公司之主席兼行政總裁。李爵士亦為財 資市場公會之議會成員。李爵士為香港銀行同業 結算有限公司之董事。李爵士現今出任以下香港 上市公司之獨立非執行董事,包括粵海投資有限 公司、香港中華煤氣有限公司、香港上海大酒店 有限公司、電訊盈科有限公司及香港生力啤酒廠 有限公司。李爵士為劍橋之友香港有限公司之創 立主席、救世軍港澳軍區顧問委員會主席及聖雅 各福群會執行委員會主席。李爵士曾在一九八五 年至二零一二年期間出任香港立法會議員。李爵 士曾出任CaixaBank, S.A.(於西班牙上市)之董事 及南華早報集團有限公司(現稱長城環亞控股有 限公司) 之獨立非執行董事。除已披露者外,彼 於過往三年並無於其他上市公眾公司擔任任何董 事職務。

董事及高層管理人員



Mr. Jan P. S. ERLUND, aged 78, was appointed a Director of the Company in 2006. He graduated with a Master degree in Law from the University of Aarhus and studied at the Nordic Institute for Maritime Law, the University of Oslo. Mr. Erlund was admitted to the Danish Bar in 1968 and was admitted to the Supreme Court in 1976. Mr. Erlund is now a partner in Copenhagen Chambers

focusing on Danish and international arbitration. He was a partner of Gorrissen Federspiel Kierkegaard, a law firm in Copenhagen, Denmark. He was the president of the Danish Bar and Law Association, president of the Danish Maritime Law Association and chairman of the Maritime and Transport Committee of the International Bar Association. Mr. Erlund was the chairman of the board of directors of The East Asiatic Company Ltd. A/S and Dansk Skovselskab A/S, deputy chairman of ERRIA A/S and a member of the board of directors of PSA International Pte. Ltd., all being companies listed overseas. Save as disclosed, he has not held any directorship in other listed public companies in the last three years.



Mr. Anthony John Liddell NIGHTINGALE (CMG, SBS, JP), aged 69, was appointed a Director of the Company in 2015. Mr. Nightingale graduated from Peterhouse College, University of Cambridge with a degree in Classics. Mr. Nightingale was Managing Director of the Jardine Matheson Group ("Jardine Group") from 2006 to 2012. He joined Jardine Group in 1969 and was appointed

a director in 1994. Mr. Nightingale is currently a non-executive director of Jardine Matheson Holdings Limited and of other Jardine Group companies. These include Dairy Farm, Hongkong Land, Jardine Cycle & Carriage, Jardine Strategic and Mandarin Oriental. Jardine Matheson Holdings Limited has a standard listing on the London Stock Exchange as its primary listing, with secondary listings in Bermuda and Singapore. Mr. Nightingale is also a non-executive director of Prudential plc, a company with primary listings on stock exchanges in London and Hong Kong and with secondary listings on stock exchanges in Singapore and New York (ADRs). He is also the non-executive director of Schindler Holding Limited and Shui On Land Limited, companies listed in Hong Kong or overseas, and the UK-ASEAN Business Council. Mr. Nightingale is a commissioner of PT Astra International Tbk. He is a Hong Kong representative to the Asia Pacific Economic Cooperation (APEC) Business Advisory Council and chairman of The Hong Kong-APEC Trade Policy Study Group. He is also a council member of the Employers' Federation of Hong Kong, a nonofficial member of the Commission on Strategic Development in Hong Kong, the chairman of The Sailors Home and Missions to Seamen in Hong Kong and the chairman of the Friends of Uppingham School Limited. Mr. Nightingale is the former chairman of the Hong Kong General Chamber of Commerce. Save as disclosed, he has not held any directorship in other listed public companies in the last three years.

Jan P. S. ERLUND 先生,七十八歲,於二零零六 年獲委任為本公司董事。彼畢業於奧胡斯大學, 獲法律碩士學位,其後於奧斯陸大學之北歐海事 法研究院從事研究。Erlund 先生於一九六八年獲 委任為丹麥大律師,及於一九七六年獲委任為丹 麥最高法院律師。Erlund 先生現為哥本哈根大律 師事務所(主要從事丹麥當地及國際間仲裁)之 合夥人。彼曾為Gorrissen Federspiel Kierkegaard (一間位於丹麥哥本哈根之律師行)之合夥人。彼 曾任丹麥大律師及事務律師公會主席、丹麥海事 法律師公會主席及國際大律師公會屬下海事及運 輸委員會主席。Erlund先生曾任The East Asiatic Company Ltd. A/S 及 Dansk Skovselskab A/S 之董事 會主席、ERRIA A/S之副主席及PSA International Pte. Ltd.之董事會成員,該等公司均為海外上市 公司。除已披露者外,彼於過往三年並無於其他 上市公眾公司擔任任何董事職務。

黎定基先生(CMG, SBS, JP),六十九歲,於二零 一五年獲委任為本公司董事。黎先生畢業於劍橋 大學Peterhouse書院,獲頒古典文學學位。黎先 生曾於二零零六年至二零一二年期間,擔任怡和 集團(「怡和集團」)常務董事。彼於一九六九 年加入怡和集團,並於一九九四年獲委任為董 事。黎先生現為怡和控股有限公司及怡和集團旗 下其他多間公司的非執行董事,包括牛奶國際控 股有限公司、置地控股有限公司、怡和合發有限 公司、怡和策略控股有限公司和文華東方國際有 限公司。怡和控股有限公司於倫敦證券交易所作 第一上市,並於百慕達和新加坡交易所作第二 上市。黎先生同時亦為保誠保險有限公司(「保 誠」) 之非執行董事。保誠於倫敦及香港證券交 易所作第一上市並於新加坡及紐約(預托證券) 證券交易所作第二上市,而彼亦為香港或海外上 市公司迅達控股有限公司及瑞安房地產有限公司 之非執行董事,同時亦為英國 - 東盟商務理事 會之非執行董事。黎先生為PT Astra International Tbk 的委員。彼現為亞太經合組織 (APEC) 商貿諮 詢理事會香港代表及香港 - APEC 貿易政策研究 小組主席。彼亦為香港僱主聯合會諮詢會委員、 香港策略發展委員會非官方成員、香港海員俱樂 部主席以及Friends of Uppingham School Limited 之主席。黎先生曾為香港總商會主席。除已披露 者外,彼於過往三年並無於其他上市公眾公司擔 任任何董事職務。



Mr. Paul Jeremy BROUGH, aged 60, was appointed a Director of the Company in September 2016. Mr. Brough graduated from Nottingham Trent Business School with a Bachelor's degree (Honours) in Business Studies. Mr. Brough is the executive chairman of Noble Group Limited, an independent non-executive director of GL Limited (both companies listed on the Singapore

Stock Exchange), an independent non-executive director of Habib Bank Zurich (Hong Kong) Limited, a Hong Kong restricted licence bank and an independent non-executive director of The Executive Centre Limited. Mr. Brough was an executive director of Greenheart Group Limited (listed on the Hong Kong Stock Exchange) until 4th June 2015 and an executive director and chief restructuring officer of China Fisheries Group Limited (listed on the Singapore Stock Exchange) until 30th June 2016. Mr. Brough joined KPMG Hong Kong in 1983 and held appointments as its Head of Consulting in 1995 and as Head of Financial Advisory Services in 1997. In 1999, he was appointed the Asia Pacific Head of KPMG's Financial Advisory Services business and a member of its global advisory steering group. He held the position of Regional Senior Partner of KPMG Hong Kong from April 2009 before retiring in March 2012. Mr. Brough is a member of the General Committee of The Hong Kong Club, a director of the Hong Kong Club Foundation Limited, and a director of Sailability Hong Kong Limited. Mr. Brough is also a director of Blue Willow Limited, a private limited company. Mr. Brough is an associate of the Institute of Chartered Accountants in England and Wales, an associate of the Hong Kong Institute of Certified Public Accountants and an associate of the Hong Kong Securities and Investment Institute. Save as disclosed, he has not held any directorship in other listed public companies in the last three years.

Paul Jeremy BROUGH 先生,六十歲,於二零一六 年九月獲委任為本公司董事。Brough先生畢業於 諾丁漢特倫特大學商學院,獲頒商業學榮譽學士 學位。Brough 先生現為來寶集團有限公司之執行 主席、GL Limited 之獨立非執行董事(該兩家公司 均於新加坡證券交易所上市)、香港一家受限制 持牌銀行恒比銀行蘇黎世(香港)有限公司之獨 立非執行董事以及德事商務中心有限公司之獨立 非執行董事。Brough先生曾為於香港聯交所上市 之綠森集團有限公司之執行董事至二零一五年六 月四日止,亦曾為於新加坡證券交易所上市之中 漁集團有限公司之執行董事及首席重組官至二零 一六年六月三十日止。Brough先生於一九八三年 加入畢馬威會計師事務所香港分部,於一九九五 年出任業務諮詢主管,並於一九九七年出任財務 諮詢服務主管。彼於一九九九年出任畢馬威會計 師事務所亞太區之財務諮詢服務主管,以及畢馬 威會計師事務所全球諮詢督導委員會成員。彼自 二零零九年四月起出任畢馬威會計師事務所香港 區高級合夥人,至二零一二年三月退休。Brough 先生為香港會理事會成員、Hong Kong Club Foundation Limited 之董事及 Sailability Hong Kong Limited之董事。Brough先生亦為私人有限公司 Blue Willow Limited之董事。Brough先生為英格 蘭及威爾斯特許會計師公會會員、香港會計師公 會會員以及香港證券及投資學會會員。除已披露 者外,彼於過往三年並無於其他上市公眾公司擔 任任何董事職務。

Non-executive Directors



Ms. Myrna Mo-ching LO, aged 78, was appointed a Director of the Company in 1992. Ms. Lo graduated from Oberlin College in the United States with a Bachelor of Arts degree in Music. Ms. Lo is a member of the Docent Committee and Bishop White Committee of the Royal Ontario Museum in Toronto, Canada. She does not hold/has not held any directorship in other listed public

companies currently and in the last three years. She is the sister of Mr. Winston Yau-lai LO and Ms. Yvonne Mo-ling LO.



Ms. Yvonne Mo-ling LO, aged 69, was appointed a Director of the Company in 1993. Ms. Lo received a Bachelor of Arts degree from Oberlin College, Ohio in the United States and undertook graduate studies in Urban and Regional Planning at the University of Toronto in Canada. Ms. Lo joined the Group in 1980 and was the President of Vitasoy USA Group until 2001. Ms. Lo was the president of

the Soyfoods Association of North America which represents more than 30 soyfoods companies covering the US and Canada. She does not hold/has not held any directorship in other listed public companies currently and in the last three years. She is the sister of Ms. Myrna Mo-ching LO and Mr. Winston Yau-lai LO.

非執行董事

羅慕貞女士,七十八歲,於一九九二年獲委任為本公司董事。羅女士畢業於美國歐柏林大學,獲音樂專業文學學士學位。羅女士為加拿大多倫多市皇家安大略省博物館之導賞員委員會及 Bishop White委員會成員。彼於現時或過往三年並無於其他上市公眾公司擔任任何董事職務。彼為羅友禮先生及羅慕玲女士之胞姊。

董事及高層管理人員

Executive Director



Mr. Roberto GUIDETTI, aged 54, was appointed as the Executive Director of the Company on 1st April 2014. Mr. Guidetti is currently the Group Chief Executive Officer and a member of the Executive Committee of the Company. Mr. Guidetti graduated with a Bachelor's Degree in Economics at the Bologna University in Bologna, Italy in 1987 and further obtained a Master's Degree in Business

Administration at Centro Universitario di Organizzazione Aziendale in Altavilla Vicentina, Italy in 1988. Mr. Guidetti is responsible for the overall strategic planning, business development and general management of all the Group's operations. Mr. Guidetti joined the Group as the Group Chief Executive Officer on 1st April 2013 and has fully assumed the roles and responsibilities of the former Group Chief Executive Officer on 1st August 2013. He has 24 years of proven track record in general management, strategic/business planning, marketing/commercial leadership, product innovation and new business development. He has matured his professional expertise in two of the largest global fast moving consumer goods organisations and across local, regional and global roles in Europe and Asia. He has spent the last 18 years in this field in Greater China. Mr. Guidetti is a director of Ariston Thermo Group, a private limited company incorporated in Italy. He does not hold/has not held any directorship in other listed public companies currently and in the last three years.

Senior Management

Group Senior Directors

Mr. Chris Kin-shing LAU, aged 54, Group Chief Financial Officer. Mr. Lau is responsible for the strategic planning, financial management and control, accounting, corporate finance, investor relations and corporate services of the Group. Mr. Lau joined the Group in April 2016. He has close to 30 years of solid finance management experience gained in multinationals in Asia Pacific, Greater China and the US. He also brings a wealth of experience to this role with managing start-ups, post-merger/acquisition integration, business process improvement and ERP system implementation in addition to Treasury, Tax and Credit management. Mr. Lau holds a Bachelor Degree of Economics from the Australian National University and a Graduate Diploma in Computing Studies from the University of Canberra. He is an associate member of the Hong Kong Institute of Certified Public Accountants and a Fellow of CPA Australia.

執行董事

陸博濤先生,五十四歲,於二零一四年四月一 日獲委任為本公司執行董事。陸博濤先生現為 本公司之集團行政總裁及執行委員會成員。陸 博濤先生於一九八七年畢業於意大利博洛尼亞大 學,取得經濟學學士學位,並於一九八八年在意 大利阿爾塔維拉比森蒂娜之Centro Universitario di Organizzazione Aziendale榮獲工商管理碩士學 位。陸博濤先生負責本集團所有業務之整體策略 規劃、業務發展及日常管理。陸博濤先生於二零 一三年四月一日加入本集團為集團行政總裁,並 於二零一三年八月一日起全面替代負責前任集團 行政總裁之角色及職能。彼於日常管理、策略性 及業務規劃、市場銷售及商業領導、產品革新及 新業務拓展方面擁有二十四年之豐富經驗。彼曾 於兩間大型跨國高流轉消費品企業負責歐亞市場 之本地、區域及全球性業務,累積豐富專業知 識。彼曾於大中華區內的有關行業任職十八年。 陸博濤先生現為意大利一間私人有限公司阿里斯 頓熱能集團之董事。彼於現時或過往三年並無於 其他上市公眾公司擔任任何董事職務。

高層管理人員

集團高級總監

劉健成先生,五十四歲,集團首席財務總監。劉先生負責本集團之策略規劃、財務管理及監控、會計、企業財務、投資者關係及企業事務等。劉先生於二零一六年四月加入本集團。司於亞太區、大中華區及美國之多間跨國公時國公人,於財務管理方面累積近三十年的豐富經經行,於財務管理方面累積近三十年的豐富經經行,並於財務管理新成立公司、併購後業務多一、改革業務流程以及落實執行ERP系統等學學位,並於坎培拉大學取得電腦學深造文憑、經驗。劉先生於澳洲國立大學取得經濟學學。被為香港會計師公會會員及澳洲會計師公會資深會員。

董事及高層管理人員

Ms. Rosemary Pik-ling LI, aged 60, Group Senior Director, Human Resources. Ms. Li is responsible for leading all global human resources strategies and initiatives, including organisations structure, corporate remuneration and reward programs, employee engagement, talent development, and the overall human resources policies. She continuously shaped the Group's best practices in strategic human resources management to enhance the organizational capabilities. Prior to joining the Group in 2000, she had human resources leadership experience gained from multinational corporations and sizable local organisations.

Mr. Frank Changbo SI, aged 47, Group Senior Director, Manufacturing and Project Management. Mr. Si is responsible for the formulation of the Group's manufacturing and project policy and strategy as well as the management and support of plant capital expenditure project and manufacturing performance. He joined the Group in 2012. He has extensive experience in different multi-national companies focus on quality, manufacturing and project management.

Dr. Joanna Shwu-Pyng Tzeng CHEN, aged 58, Group Senior Director, Research, Development and Quality. Dr. Chen is responsible for developing, leading and executing research and development and quality strategies to meet the business needs of local and overseas markets. She plays a strategic role in driving global product direction and innovation while assuring compliance, safety, sustainability and quality excellence. Dr. Chen joined the Group in 2010. With Advanced Food Science education training, she joined company with diversified working experiences with prominent multinational companies in the United States, Greater China and Asia Pacific region. Her expertise covers technical management and commercialisation in areas across food ingredient, food product research and development/ manufacturing, regulatory compliance and quality assurance.

Hong Kong Operation (Hong Kong, Macau and Exports)

Ms. Dorcas Shing-suet LAU, aged 47, Chief Executive Officer, Hong Kong Operation. Ms. Lau is responsible for the general management and development of the Group's operations in Hong Kong, Macau and various export markets. She joined the Group in March 2017 and has 24 years of proven track record in Customer Development, Marketing, General Management, and most recently in Digital and eCommerce in one of the largest global fast moving consumer goods company across Hong Kong, Taiwan, Mainland China and North Asia markets. In 2012, she was awarded Women To Watch by Advertising Age's in Mainland China.

李碧齡女士,六十歲,集團高級總監(人力資源)。李女士負責領導本集團之所有人力資源策略及規劃,包括組織架構、企業酬金及獎勵計劃、員工敬業度、人才發展,以及整體人力資源管理之最佳常規,以提升組織功能。彼於二零零零年加入本集團前,曾在多間跨國企業及具規模的本地機構任職,具有人力資源領導經驗。

司長波先生,四十七歲,集團高級總監(生產及項目管理)。司先生負責制定本集團之生產與項目政策及策略,以及管理及支援有關廠房資本支出項目及生產表現。彼於二零一二年加入本集團,具有於不同跨國公司工作的豐富經驗,專注於品質、生產及項目管理。

陳曾淑華博士,五十八歲,集團高級總監(研究、發展及質量)。陳博士負責發展、領導和執行產品研究和開發及質量等策略,以符合本地和海外市場的業務需求。彼於推動全球產品方面擔當著策略性角色,同時確保產品合規、安全、可持續和質量卓越。陳博士於二零一零年加入本集團。彼曾接受先進的食品科學教著培訓,並曾於美國、大中華區及亞太區多問時國公司任職,具有多元化的工作經驗。彼的專業知識包括食品成分、食品研究和開發/生產、法例合規和質量保證等技術管理及商品化的領域。

香港業務(香港、澳門及出口)

劉盛雪女士,四十七歲,香港業務行政總裁。劉女士負責管理及發展本集團之香港、澳門及多個出口市場之業務。彼於二零一七年三月加入本集團,擁有二十四年豐富工作經驗,工作領域涵蓋客戶開發、市場推廣、日常管理。近年並於一家業務橫跨香港、台灣、中國內地及北亞等市場之全球最大高流轉消費品公司,負責數字營銷及電子商貿方面的工作。在二零一二年,彼獲《廣告時代》於中國內地評選為「最值得矚目女性」。

董事及高層管理人員

Mainland China

Mr. Jack Jie YUAN, aged 47, Managing Director of Vitasoy (China) Investments Company Limited. Mr. Yuan is responsible for the general management and development of the Group's operations in Mainland China. Mr. Yuan joined the Group in 2004 as the General Manager of the Group's subsidiaries in Shenzhen and Foshan. He has extensive experience in the beverage industry and had previously worked with a number of multinational companies in Mainland China.

Australia and New Zealand

Mr. Christopher John GILLARD, aged 45, General Manager of Vitasoy Australia Products Pty. Ltd. Mr. Gillard is responsible for the general management and development of the Group's operation in Australia and New Zealand. He joined the Group in November 2014. He has extensive experience across the Asia-Pacific fast moving consumer goods industry. Based in and a native of Melbourne, he recently returned from almost a decade living and working in Greater China. He has a strong track record in Sales, Marketing and General Management.

Singapore

Mr. Christopher Lloyd MARCHANT, aged 38, General Manager of Unicurd Food Co. (Private) Ltd., the Group's tofu manufacturing company in Singapore. Mr. Marchant is responsible for the general management and development of the Group's operation in Singapore. He joined the Singapore operation in September 2016 after spending 4 years heading up the Vitasoy Australia and New Zealand Sales team. Mr. Marchant has extensive experience across the fast moving consumer goods (FMCG) industry in Asia Pacific, and is very familiar with the Singapore market having spent 14 years in the city state, where he both started his career and completed his secondary education.

中國內地

袁杰先生,四十七歲,維他奶(中國)投資有限公司之董事總經理。袁先生負責管理及發展本集團在中國內地之業務。袁先生於二零零四年加入本集團,出任本集團深圳及佛山等附屬公司之總經理。彼於飲品行業擁有豐富經驗,曾於中國內地多間跨國公司工作。

澳洲及新西蘭

Christopher John GILLARD先生,四十五歲, Vitasoy Australia Products Pty. Ltd. 之總經理。 Gillard 先生負責管理及發展本集團在澳洲及新西 蘭之業務。彼於二零一四年十一月加入本集團, 在亞太地區之高流轉消費品行業具豐富經驗。彼 最近從生活及工作近十年的大中華區回流土生土 長的墨爾本。彼於銷售、市場推廣和日常管理方 面均擁有豐富的經驗。

新加坡

Christopher Lloyd MARCHANT 先生,三十八歲,為本集團於新加坡之豆腐生產公司,統一食品(私人)有限公司之總經理。Marchant 先生負責管理及發展本集團在新加坡之業務。彼曾領導維他奶澳洲及新西蘭銷售團隊達四年時間,其後於二零一六年九月加入新加坡營運單位。Marchant 先生於亞太高流轉消費品行業擁有豐富經驗,對新加坡市場極為熟悉,因其於該城市國家居住達十四年,並在此展開職業生涯及完成中學教育。

Report of the Directors

董事會報告

The Directors have pleasure in submitting their annual report together with the audited financial statements for the year ended 31st March 2017.

董事會欣然提呈截至二零一七年三月三十一日止 年度之年報及經審核財務報表。

Principal Place of Business

Vitasoy International Holdings Limited ("the Company") is a company incorporated and domiciled in Hong Kong and has its registered office and principal place of business at No. 1 Kin Wong Street, Tuen Mun, New Territories, Hong Kong.

Principal Activities

The principal activities of the Company are the manufacture and sale of food and beverages. The principal activities and other particulars of the subsidiaries are set out in note 14 to the financial statements.

The segment analysis of the operations of the Company and its subsidiaries ("the Group") during the financial year is set out in note 3 to the financial statements.

Further discussion and analysis of these activities as required by Schedule 5 to the Companies Ordinance, including a discussion of the principal risks and uncertainties facing the Group and an indication of likely future developments in the Group's business, can be found in the Group Chief Executive Officer's Report/Business Review set out on pages 10 to 24 of this Annual Report. The environmental, employees, customers and suppliers matters that have a significant impact on the Group, are provided in the "Sustainability Report 2016/2017" to be sent out together with this Annual Report. These discussions form part of this Report of the Directors.

Major Customers and Suppliers

For the year ended 31st March 2017, the percentage of sales attributable to the Group's five largest customers was less than 30%.

The information in respect of the Group's purchases attributable to the major suppliers respectively during the financial year is as follows:

主要營業地點

維他奶國際集團有限公司(「本公司」)為成立於香港及於香港註冊成立之公司,其註冊辦事處及主要營業地點位於香港新界屯門建旺街一號。

主要業務

本公司之主要業務為製造及銷售食品及飲品。附屬公司之主要業務及其他詳情載於財務報表附註 14。

本公司及其附屬公司(「本集團」)於本財政年度 內之業務分部分析載於財務報表附註3。

按公司條例附表5規定對該等業務作出之進一步 討論及分析(包括有關本集團面對的主要風險及 不明朗因素之討論以及本集團業務日後可能發展 之顯示),載於本年報第10至24頁之集團行政 總裁報告/業務回顧。有關環境、僱員、客戶及 供應商且對本集團有重大影響之事宜載於「二零 一六/二零一七年可持續發展報告」,該報告將 連同本年報一同寄出。該等討論乃本董事會報告 之一部分。

主要客戶及供應商

於截至二零一七年三月三十一日止年度,本集團 五大客戶佔本集團之營業額少於30%。

以下所載為本財政年度主要供應商分別佔本集團 採購額之資料:

	Percentages of the Group's total Purchases 佔本集團採購總額百分比
The largest supplier 最大供應商	25%
Five largest suppliers in aggregate 首五大供應商合計	41%

At no time during the year have the Directors, their associates or any shareholder of the Company (which to the knowledge of the Directors owns more than 5% of the Company's issued shares) had any interest in these major suppliers.

各董事、彼等之聯繫人或任何據董事所知擁有本公司已發行股份超過5%之本公司股東於年內概 無擁有該等主要供應商之任何權益。

Recommended Final and Special Dividends

An interim dividend of HK3.8 cents per ordinary share (2016: HK3.8 cents per ordinary share) was paid on 29th December 2016. The Directors now recommend the payment of a final dividend of HK27.1 cents per ordinary share (2016: HK26.5 cents per ordinary share) and a special dividend of HK4.2 cents per ordinary share (2016: Nil) in respect of the year ended 31st March 2017.

Charitable Donations

Charitable donations made by the Group during the year amounted to HK\$180,000 (2016: HK\$50,000).

Bank Loans

Particulars of bank loans of the Group, as at 31st March 2017 are set out in note 21 to the financial statements.

Share Capital

Details of the movements in share capital of the Company during the year are set out in note 26(c) to the financial statements. Shares were issued during the year on exercise of share options.

There were no purchases, sales or redemptions of the Company's listed securities by the Company or any of its subsidiaries during the year.

Directors

The Directors during the financial year and up to the date of this Annual Report are set out on page 2.

Mr. Valiant Kin-piu CHEUNG retired as an Independent Non-executive Director with effect from the conclusion of the 2016 Annual General Meeting held on 2nd September 2016.

Mr. Paul Jeremy BROUGH was appointed as an Independent Non-executive Director and the chairman of the Audit Committee and the member of the Remuneration and Nomination Committee of the Company with effect from 3rd September 2016. In accordance with Article 110 of the Company's Articles of Association, Mr. Paul Jeremy BROUGH retires from the board and offers himself for re-election at the forthcoming Annual General Meeting.

In accordance with Article 104 of the Company's Articles of Association, Ms. Yvonne Mo-ling LO and Mr. Roberto GUIDETTI retire from the board by rotation at the forthcoming Annual General Meeting and, being eligible, offer themselves for re-election.

None of the Directors proposed for re-election at the forthcoming Annual General Meeting has a service contract with the Company or any of its subsidiaries which is not determinable by the Company or any of its subsidiaries within one year without payment of compensation, other than normal statutory obligations.

Non-executive Directors are appointed under the same terms for rotational retirement as other Directors, pursuant to the Articles of Association of the Company.

建議末期及特別股息

本公司已於二零一六年十二月二十九日派發中期股息每股普通股3.8港仙(二零一六年:每股普通股3.8港仙)。董事現建議派發截至二零一七年三月三十一日止年度之末期股息每股普通股27.1港仙(二零一六年:每股普通股26.5港仙)及特別股息每股普通股4.2港仙(二零一六年:無)。

慈善捐款

本集團於年內之慈善捐款共達港幣 180,000 元 (二零一六年:港幣 50,000 元)。

銀行貸款

本集團於二零一七年三月三十一日之銀行貸款詳 情載於財務報表附註 21。

股本

本公司於年內之股本變動詳情載於財務報表附註 26(c)。本公司因購股權獲行使而於年內發行股份。

本公司或其任何附屬公司於年內概無購買、出售或贖回本公司之上市證券。

董事

於本財政年度內及截至本年報之日期各董事之名 單載於第2頁。

張建標先生已於二零一六年九月二日舉行之二零 一六年股東週年大會結束時起退任獨立非執行董 事。

Paul Jeremy BROUGH 先生獲委任為本公司獨立非執行董事兼審核委員會主席和薪酬及提名委員會成員,自二零一六年九月三日起生效。根據本公司之章程細則第110條,Paul Jeremy BROUGH 先生將於應屆股東週年大會上退任董事會職務並願膺撰連任。

根據本公司之章程細則第104條,羅慕玲女士及 陸博濤先生將於應屆股東週年大會上輪值退任董 事會職務,且符合資格並願膺選連任。

擬於應屆股東週年大會上膺選連任之董事並無與 本公司或其任何附屬公司簽訂本公司或其任何附 屬公司不得於一年內終止而不作出賠償(一般法 定賠償除外)之服務合約。

根據本公司之章程細則,非執行董事乃按與其他 董事相同之輪值告退條款獲委任。

Directors of Subsidiaries

A full list of the names of the directors of the Group's subsidiaries during the financial year and up to the date of this Annual Report can be found in the Company's website at www.vitasoy.com under "Investor Relations/Corporate Governance/Board of Directors/ Directors of Subsidiaries".

Directors' Interests and Short Positions in Shares, Underlying Shares and Debentures

The Directors of the Company who held office at 31st March 2017 had the following interests in the shares of the Company and subsidiaries (within the meaning of the Securities and Futures Ordinance ("SFO")) at that date as recorded in the register of Directors' interests and short positions required to be kept under section 352 of the SFO:

(1) Interests in issued shares

附屬公司之董事

於本財政年度內及截至本年報之日期本集團附屬公司之董事詳細名單於本公司網站 (www.vitasoy.com)「投資者關係/企業管治/董事會/附屬公司董事」項下可供查閱。

董事於股份、相關股份及債權 證之權益及淡倉

按《證券及期貨條例》第352條規定備存之董事權益及淡倉登記冊記錄所載,於二零一七年三月三十一日在職之本公司董事於當日持有本公司及附屬公司(定義見《證券及期貨條例》)之股份權益如下:

(1) 於已發行股份之權益

	_	Number of ordinary shares 普通股數目										
Name	Note	Personal interests	Family interests	Trusts and similar interests	Total number of shares held	*% of total issued shares *佔已發行						
姓名	附註	個人權益	家族權益	信託及 同類權益	所持股份總數	股份總數 之百分比						
Mr. Winston Yau-lai LO 羅友禮先生	(i), (iv)	61,583,800	28,702,500	72,678,300	162,964,600	15.50%						
Dr. the Hon. Sir David Kwok-po LI 李國寶爵士		6,000,000	-	-	6,000,000	0.57%						
Mr. Jan P.S. ERLUND Jan P. S. ERLUND 先生		150,000	-	-	150,000	0.01%						
Ms. Myrna Mo-ching LO 羅慕貞女士	(ii), (iv)	-	-	100,653,000	100,653,000	9.57%						
Ms. Yvonne Mo-ling LO 羅慕玲女士	(iii), (iv)	-	-	93,344,750	93,344,750	8.88%						
Mr. Roberto GUIDETTI 陸博濤先生		1,100,000	-	-	1,100,000	0.10%						

^{*} The percentage has been compiled based on the total number of shares of the Company in issue (i.e. 1,051,691,500 ordinary shares) as at 31st March 2017.

^{*} 此百分比乃根據本公司於二零一七年 三月三十一日已發行之股份總數(即 1,051,691,500股普通股)計算。

Directors' Interests and Short Positions in Shares, Underlying Shares and

Debentures (Continued)

(1) Interests in issued shares (Continued) Notes:

- Mr. Winston Yau-lai LO is deemed to be interested in 28,702,500 shares (i) through interests of his wife.
- Ms. Myrna Mo-ching LO is interested in 27,974,700 shares held by Swift Luck Development Limited which in turn holds such shares in trust for Lo Myrna Trust.
- Ms. Yvonne Mo-ling LO is interested in 3,338,300 shares held by Yvonne Lo Charitable Remainder Unitrust, 7,890,150 shares held by Yvonne Lo Separate Property Trust and 9,438,000 shares held by Lo/ Higashida Joint Trust. Ms. Yvonne Mo-ling LO is a beneficiary of such three trusts and is therefore deemed to be interested in such shares.
- (iv) Each of Mr. Winston Yau-lai LO, Ms. Myrna Mo-ching LO and Ms. Yvonne Mo-ling LO is interested in 72,678,300 shares held by The Bank of East Asia (Nominees) Limited which holds such shares as a nominee for the K.S. Lo Foundation, a charitable trust. Each of them is a trustee of the K.S. Lo Foundation and is therefore deemed to be interested in such shares.

(2) Interests in underlying shares

Certain Directors of the Company have been granted options under the Company's share option scheme, details of which are set out in the section "Share Option Scheme" below.

All interests in the shares and underlying shares of the Company are long positions.

Apart from the foregoing, none of the Directors of the Company or any of their spouses or children under eighteen years of age has interests or short positions in the shares, underlying shares or debentures of the Company, any of its subsidiaries or other associated corporations, as recorded in the register required to be kept under section 352 of the SFO or as otherwise notified to the Company pursuant to the Model Code for Securities Transactions by Directors of Listed Companies.

董事於股份、相關股份及債權 證之權益及淡倉(續)

(1) 於已發行股份之權益(續) 附註:

- 羅友禮先生由於其妻室擁有28,702,500股股 (i) 份,故被視為擁有該等股份之權益。
- 羅慕貞女士擁有由Swift Luck Development Limited 持有之27,974,700 股股份之權益, 該公司以託管人身份為Lo Myrna Trust 持有 該等股份。
- 羅慕玲女士擁有由Yvonne Lo Charitable Remainder Unitrust 持有之3,338,300 股股份。 由Yvonne Lo Separate Property Trust持有之 7,890,150 股股份及由 Lo/Higashida Joint Trust 持有之9,438,000股股份之權益。羅慕玲女 士為該三個信託基金之受益人,故被視為 擁有該等股份之權益。
- 羅友禮先生、羅慕貞女士及羅慕玲女士均 擁有由東亞銀行受託代管有限公司以代理 人名義代 K. S. Lo Foundation 慈善基金持有 之72,678,300股股份之權益。彼等均為K.S. Lo Foundation 之受託人,故被視為擁有該 等股份之權益。

(2) 於相關股份之權益

本公司若干董事根據本公司之購股權計劃獲授購 股權,詳情載於下文「購股權計劃」一節。

於本公司股份及相關股份中之全部權益均為好 倉。

除上文所披露者外,本公司各董事或彼等之任何 配偶或未滿十八歲之子女概無在本公司、其任何 附屬公司或其他相聯法團之股份、相關股份或債 權證中擁有任何記錄在根據《證券及期貨條例》 第352條須備存之登記冊上或須根據上市公司董 事進行證券交易的標準守則另行知會本公司之權 益或淡倉。

Equity-linked Agreements

Share option scheme

(1) Share option scheme approved on 4th September 2002

On 4th September 2002, the Company adopted a share option scheme (the "2002 Share Option Scheme") under which the Directors might, at their discretion, grant options to employees and Directors of the Company or any of its subsidiaries to subscribe for ordinary shares in the Company. The 2002 Share Option Scheme was valid for 10 years ended 3rd September 2012. The purpose of this scheme was to provide incentives and rewards to employees for their contribution to the Group. The principal terms of this scheme were as follows:

- The exercise price of the options is the higher of (a) the closing price of the shares on The Stock Exchange of Hong Kong Limited (the "Stock Exchange") on the date of grant, which must be a business day; and (b) the average of the closing prices of the shares on the Stock Exchange for the five business days immediately preceding the date of grant.
- The options were exercisable for a period to be notified by the Directors to each option holder, such period not to exceed 10 years from the date of grant.
- There was no minimum period which an option must be held before it could be exercised during the vesting period, but the Directors were empowered to impose at their discretion any such minimum period at the date of offer.
- The maximum number of shares which may be issued upon exercise of all options to be granted must not exceed 10% of the shares in issue on the date of approval and adoption of the scheme.
- The maximum aggregate number of shares over which options could be granted to any one participant, when added to the number of shares issued or issuable to that participant under the share option scheme must not exceed 25% of the maximum aggregate number of shares for the time being issued and issuable under the share option scheme.
- An offer of the grant of an option remained open for acceptance by an eligible Director or employee for a period of 28 days from the date of offer or such longer or shorter period as the Directors might in their discretion determine. An eligible Director or employee had to pay HK\$10 on acceptance of the option as a consideration.
- Unless approved by shareholders of the Company in a general meeting, the total number of shares issued and which may fall to be issued upon exercise of the options granted (including exercised, cancelled and outstanding options) to any one participant in any 12-month period up to the date of grant shall not exceed 1% of the shares in issue as at the date of grant.

股票掛鈎協議

購股權計劃

(1) 於二零零二年九月四日批准之購股權計劃

於二零零二年九月四日,本公司採納一項購股權計劃(「二零零二年購股權計劃」),據此,董事可酌情向本公司或其任何附屬公司之僱員及董事授予購股權以認購本公司之普通股。二零零二年購股權計劃之有效期為十年,於二零一二年九月三日終止。該計劃旨在獎勵及回饋對本集團作出貢獻之僱員。該計劃之主要條款如下:

- 購股權之行使價為以下之較高者:(a)股份 於授出日期(當日必須為營業日)在香港聯 合交易所有限公司(「聯交所」)錄得之收 市價;及(b)股份於緊接授出日期前五個營 業日在聯交所錄得之平均收市價。
- 購股權之行使期限由董事知會每名購股權 持有人,該期限由授出日期起計不得超過 十年。
- 購股權在歸屬期內毋須先行持有一段最短期限方可行使,惟董事獲授權可酌情於要約日期時附加任何最短持有期。
- 就行使全部將授予之購股權而可予發行之 股份數目,最多不得超過批准及採納計劃 當日之已發行股份10%。
- 好予任何參與者之購股權所能認購之股份總數,在與根據購股權計劃已發行或可發行予該名參與者之股份數目合計時,最多不得超過根據購股權計劃當時已發行及可發行之股份最高總數之25%。
- 合資格之董事或僱員可於要約日期起計二十八日或董事酌情決定之較長或較短期間內接納授出購股權之要約。合資格之董事或僱員須於接納購股權時支付港幣10元作為代價。
- 除獲本公司股東於股東大會上批准外,於 截至授出日期止之任何十二個月期間內, 就行使授予任何一名參與者之購股權(包括 已行使、已註銷及未行使之購股權)而已發 行及可能須予發行之股份總數,不得超過 於授出日期之已發行股份1%。

Share option scheme (Continued)

(1) Share option scheme approved on 4th September 2002 (Continued)

The 2002 Share Option Scheme was terminated by shareholders of the Company at annual general meeting on 28th August 2012. Outstanding share options granted under the 2002 Share Option Scheme prior to such termination shall continue to be valid, and subject to the vesting schedule, exercisable in accordance with the 2002 Share Option Scheme. As at 31st March 2017, there were 6,180,000 outstanding options to be exercised under the 2002 Share Option Scheme.

(2) Share option scheme approved on 28th August 2012

On 28th August 2012, the Company adopted a new share option scheme (the "2012 Share Option Scheme"). The purpose of the 2012 Share Option Scheme is to recognise and acknowledge the contributions which the Directors, executives and employees of the Company or any of its subsidiaries ("Eligible Participants") have made or will make to the Group. It will provide the Eligible Participants with an opportunity to have a personal stake in the Company with a view to motivating the Eligible Participants to excel their performance and efficiency for the benefit of the Group; and attracting and retaining or otherwise maintaining an ongoing relationship with the Eligible Participants whose contributions are or will be beneficial to the long term growth of the Group. The Board may at its discretion grant options to any Director, executive or employee of the Company or its subsidiaries.

The principal terms of the 2012 Share Option Scheme were as follows:

- The exercise price of the options is the higher of (a) the closing price of the shares on the Stock Exchange on the date of grant, which must be a business day; and (b) the average of the closing prices of the shares on the Stock Exchange for the five business days immediately preceding the date of grant.
- The period within which the options must be exercised would be specified by the Company at the time of grant. This period must expire no later than 10 years from the relevant date of grant.
- There was no minimum period for which an option must be held nor a performance target which must be achieved before it could be exercised during the vesting period, but the Board may determine at its sole discretion any such terms on the grant of an option.
- The maximum number of shares which may be issued upon exercise of all options to be granted must not exceed 10% of the shares in issue on the date of approval and adoption of the scheme.

股票掛鈎協議(續)

購股權計劃(續)

(1) 於二零零二年九月四日批准之購股權計劃(續)

二零零二年購股權計劃由本公司股東於二零一二年八月二十八日舉行之股東週年大會上終止。於上述終止前根據二零零二年購股權計劃已授出但尚未行使之購股權仍將繼續有效,且根據歸屬安排可根據二零零二年購股權計劃予以行使。於二零一七年三月三十一日,仍有6,180,000份未行使購股權待根據二零零二年購股權計劃獲行使。

(2) 於二零一二年八月二十八日批准之 購股權計劃

本公司於二零一二年八月二十八日採納新購股權計劃(「二零一二年購股權計劃」)。二零一二年購股權計劃旨在肯定及表揚本公司或其任何附屬公司之董事、行政人員及僱員(「合資格參與者」)對本集團已作出或將作出之貢獻。該計劃將讓合資格參與者持有本公司股份,以激勵合資格參與者為本集團之利益提升其表現及效率;以及吸引及挽留所作出之貢獻對或將對本集團長類級公司之關係。董事會可酌情向本公司或其附屬公司之任何董事、行政人員或僱員授予購股權。

二零一二年購股權計劃之主要條款如下:

- 購股權之行使價為以下之較高者:(a)股份 於授出日期(當日必須為營業日)在聯交所 錄得之收市價;及(b)股份於緊接授出日期 前五個營業日在聯交所錄得之平均收市價。
- 本公司將於授予購股權時指定購股權須予 行使之期限。此屆滿期限須不遲於有關授 予日期起計十年。
- 在歸屬期內,並無購股權必須持有之最短期限或購股權可行使前必須達到之表現目標,惟董事會可就授予購股權自行酌情釐定任何有關條款。
- 就行使全部將授予之購股權而可予發行之 股份數目,最多不得超過批准及採納計劃 當日之已發行股份10%。

Share option scheme (Continued)

- (2) Share option scheme approved on 28th August 2012 (Continued)
- The overall limit on the number of shares which may be issued upon exercise of all outstanding options granted and yet to be exercised under the 2012 Share Option Scheme and any other share option schemes for the time being of the Company shall not, in aggregate, exceed such number of shares as equals 30% of the shares in issue from time to time.
- An offer of the grant of an option remained open for acceptance by an eligible participant for a period of 28 days from the date of offer or such longer or shorter period as the Directors might in their discretion determine. An eligible participant had to pay HK\$10 on acceptance of the option as a consideration.
- Unless approved by shareholders of the Company in a general meeting, the total number of shares issued and which may fall to be issued upon exercise of the options granted (including exercised, cancelled and outstanding options) to any one eligible participant in any 12-month period up to the date of grant shall not exceed 1% of the shares in issue as at the date of grant.

During the year, 5,262,000 options were granted under the 2012 Share Option Scheme. The total number of ordinary shares available for issue under the 2012 Share Option Scheme as at 31st March 2017 was 78,238,950 shares, which represented 7.44% of the ordinary shares of the Company in issue at 31st March 2017.

At 31st March 2017, the Directors and employees of the Company had the following interests in options to subscribe for ordinary shares of the Company (market value per share at 31st March 2017 was HK\$15.44) in consideration of HK\$10 for each grant under the 2002 Share Option Scheme and 2012 Share Option Scheme of the Company. As at 31st March 2017, the total grant date fair value of unexercised vested options and unvested options, measured in accordance with the accounting policy set out in note 1(q) (iv) to the financial statements, amounted to HK\$21,394,000 and HK\$35,320,000 respectively. The options are unlisted. Once vested, each option gives the holder the right to subscribe for one ordinary share of the Company. Assuming that all the options outstanding as at 31st March 2017 are exercised, the Company will receive proceeds of HK\$287,705,000.

Apart from the foregoing, at no time during the year was the Company or any of its subsidiaries a party to any arrangement to enable the Directors of the Company to acquire benefits by means of the acquisition of shares in or debentures of the Company or any other body corporate.

股票掛鈎協議(續)

購股權計劃(續)

- (2) 於二零一二年八月二十八日批准之 購股權計劃(續)
- 因行使根據二零一二年購股權計劃及本公司當時任何其他購股權計劃而獲授予但尚未行使之所有購股權而可予發行之股份數目整體限額,合共不得超過相等於不時已發行股份之30%之股份數目。
- 合資格參與者於要約日期起計二十八日或 董事酌情決定之較長或較短期間內接納授 出購股權之要約。合資格參與者須於接納 購股權時支付港幣10元作為代價。
- 除獲本公司股東於股東大會上批准外,於 截至授出日期止之任何十二個月期間內, 就任何一名合資格參與者行使獲授予之購 股權(包括已行使、已註銷及未行使之購股 權)而已發行及須予發行之股份總數,不得 超過於授出日期之已發行股份1%。

年內,根據二零一二年購股權計劃授出5,262,000份購股權。於二零一七年三月三十一日,根據二零一二年購股權計劃可供發行之普通股總數為78,238,950股,佔本公司於二零一七年三月三十一日之已發行普通股7.44%。

於二零一七年三月三十一日,本公司董事及僱員在根據本公司二零零二年購股權計劃及二零一二年購股權計劃獲授可以每份購股權代價港幣10元認購本公司普通股(於二零一七年三月三十一日之每股市值為港幣15.44元)之購股權中擁有下列權益。於二零一七年三月三十一日,根據財務報表附註1(q)(iv)所載之會計政策計量,未行使之歸屬購股權及未歸屬購股權的授出日期公允值總值分別為港幣21,394,000元及港幣35,320,000元。該等購股權均為非上市。一旦歸屬後,各份購股權會賦予持有人認購本公司一股普通股之權利。假設所有於二零一七年三月三十一日尚未行使之購股權獲行使,本公司將收取所得款項港幣287,705,000元。

除上文所披露者外,本公司或其任何附屬公司概 無於年內任何時間參與任何安排,致使本公司董 事可藉購入本公司或任何其他公司之股份或債權 證而獲益。

Share option scheme (Continued)

(2) Share option scheme approved on 28th August 2012 (Continued)

The Directors of the Company individually and other employees of the Group in aggregate had the following personal interests in options under the 2002 Share Option Scheme and 2012 Share Option Scheme to subscribe for ordinary shares of the Company during the year and at the end of the year:

股票掛鈎協議(續)

購股權計劃(續)

(2) 於二零一二年八月二十八日批准之 購股權計劃(續)

於本年度及年結時,個別本公司董事及本集團之 其他僱員在根據二零零二年購股權計劃及二零 一二年購股權計劃可認購本公司普通股之購股權 中合共擁有之個人權益如下:

Participants 参與者	Date of grant 授出日期	Period during which options are exercisable 購股權行使期	Price per share on exercise of options 行使購股權時 須付之 每股價格 HK\$ 港幣	Number of options outstanding at the beginning of the year 年初時 尚未行使之 購股權數目	Number of options granted during the year 年內授出之 購股權數目	Number of options exercised during the year 年內行使之 購股權數目	Number of options forfeited during the year 年內沒收之 購股權數目	Number of options outstanding at the end of the year 年結時 尚未行使之 購股權數目	* Market value per share at date of grant of options * 授出 購股權之日 之每股市價 HK\$	* Market value per share on exercise of options *行使 購股權時之 每股市價 HK\$ 港幣
Directors										
董事										
Mr. Winston Yau-lai LO	8/9/2011	8/9/2012 to 至7/9/2021	6.358	1,740,000	-	-	-	1,740,000	5.470	-
羅友禮先生	31/8/2012	31/8/2013 to 至30/8/2022	6.400	2,822,000	-	-	-	2,822,000	6.700	
	9/9/2013	9/9/2014 to 至8/9/2023	9.370	1,704,000	-	-	-	1,704,000	9.950	
	10/9/2014	10/9/2015 to 至9/9/2024 14/9/2016 to 至13/9/2025	10.080	1,792,000	-	-	-	1,792,000	9.890	
	14/9/2015		13.600	1,588,000	1 420 000	-	-	1,588,000	11.520	
	6/9/2016	6/9/2017 to 至5/9/2026	14.792	-	1,420,000	-	-	1,420,000	15.280	-
Mr. Roberto GUIDETTI	^e 2/4/2013	2/4/2015 to 至1/4/2023	9.090	1,900,000	-	(900,000)	-	1,000,000	8.750	15.200
陸博濤先生	28/6/2013	28/6/2014 to 至27/6/2023	9.370	1,438,000	-	-	-	1,438,000	9.180	
	2/7/2014	2/7/2015 to 至1/7/2024	10.080	1,576,000	-	-	-	1,576,000	9.890	
	26/6/2015	26/6/2016 to 至25/6/2025	13.600	1,414,000	-	-	-	1,414,000	13.620	
	24/6/2016	24/6/2017 to 至23/6/2026	14.792	-	1,278,000	-	-	1,278,000	13.960	
Eligible employees	5/6/2006	5/6/2007 to 至4/6/2016	2.900	30,000	_	(30,000)	_	_	2.850	14.860
working under	21/7/2009	21/7/2010 to 至20/7/2019	4.580	234,000	-	(234,000)	_	_	4.510	16.03
employment contracts	9/6/2010	9/6/2011 to 至8/6/2020	6.022	404,000	-	(52,000)	_	352,000	5.870	14.70
根據僱傭合約工作	15/6/2011	15/6/2012 to 至14/6/2021	6.424	992,000	-	(104,000)	-	888,000	6.180	14.70
之合資格僱員	22/6/2012	22/6/2013 to 至21/6/2022	6.274	2,231,000	-	(1,688,000)	(165,000)	378,000	6.130	14.57
	28/6/2013	28/6/2014 to 至27/6/2023	9.370	2,652,000	-	(666,000)	(402,000)	1,584,000	9.180	14.66
	2/7/2014	2/7/2015 to 至1/7/2024	10.080	2,513,000	-	(562,000)	(457,000)	1,494,000	9.890	14.55
	26/6/2015	26/6/2016 to 至25/6/2025	13.600	2,710,000	-	(126,000)	(500,000)	2,084,000	13.620	14.55
	24/6/2016	24/6/2017 to 至23/6/2026	14.792	-	2,238,000	-	(82,000)	2,156,000	13.960	
	[‡] 2/3/2017	2/3/2019 to 至1/3/2027	15.440	-	326,000	-	-	326,000	15.460	
				27,740,000	5,262,000	(4,362,000)	(1,606,000)	27,034,000		

Share option scheme (Continued)

(2) Share option scheme approved on 28th August 2012 (Continued)

The options granted to the Directors are registered under the names of the Directors who are also the beneficial owners.

- * being the closing price or the weighted average closing price of the Company's ordinary shares immediately before the dates on which the options were granted or exercised, as applicable.
- options granted to Mr. Roberto GUIDETTI was fully vested after two years from the date of grant.
- * options granted to an eligible employee was fully vested after two years from the date of grant.

All options except for options granted on 2nd April 2013 and 2nd March 2017, are exercisable progressively and the maximum percentage of the options which may be exercised is determined in stages as follows:

股票掛鈎協議(續)

購股權計劃(續)

(2) 於二零一二年八月二十八日批准之 購股權計劃(續)

授予董事之購股權以同為實益擁有人之董事之名 義登記。

- * 即本公司普通股於緊接購股權授出或獲行 使日期前一日適用之收市價或加權平均收 市價。
- 授予陸博濤先生之購股權將自授出日期兩 年後獲全部歸屬。
- # 授予合資格僱員之購股權將自授出日期兩 年後獲全部歸屬。

可予行使之所有購股權數目(除於二零一三年四月二日及二零一七年三月二日授出之購股權外)乃逐步增加,而各階段可行使購股權之百分比上限如下:

Percentage of options granted 佔獲授購股權之百分比 On or after 1st year anniversary of the date of grant 授出日期起計一週年或其後 On or after 2nd year anniversary of the date of grant 授出日期起計兩週年或其後 On or after 3rd year anniversary of the date of grant 授出日期起計三週年或其後 On or after 3rd year anniversary of the date of grant 授出日期起計三週年或其後 On or after 4th year anniversary of the date of grant 授出日期起計三週年或其後

Information on the accounting policy for share options granted and the value per option is provided in note 1(q)(iv) and note 24 to the financial statements respectively.

有關授出購股權之會計政策及每份購股權價值之 資料分別載於財務報表附註1(q)(iv)及附註24。

Substantial Shareholders' and Other Persons' Interests and Short Positions in Shares and Underlying Shares

The Company has been notified of the following interests in the Company's issued shares at 31st March 2017 amounting to 5% or more of the ordinary shares in issue. These interests are in addition to those disclosed above in respect of the Directors.

主要股東及其他人士於股份及相關股份之權益及淡倉

於二零一七年三月三十一日,本公司已獲知會下 列佔已發行普通股之5%或以上之本公司已發行 股份權益。該等權益不包括上文所披露之董事權 益。

	Number of ordinary shares 普通股數目										
Substantial shareholders	Note	Personal interests	Family interests	Corporate interests	Trusts and similar interests	Total number of shares held	*% of total issued shares *佔已發行				
主要股東	附註	個人權益	家族權益	公司權益	信託及 同類權益	所持股份總數	股份總數 之百分比				
Commonwealth Bank of Australia 澳洲聯邦銀行	(i)	-	-	126,274,000	-	126,274,000	12.01%				
Ms. Irene CHAN 陳羅慕連女士	(ii),(iii)	23,514,700	750,000	-	72,678,300	96,943,000	9.22%				
Mr. Kai-tun LO 羅開敦先生	(iii)	18,508,950	-	-	72,678,300	91,187,250	8.67%				
Mr. Peter Tak-shing LO 羅德承先生	(iii)	7,548,000	-	-	72,678,300	80,226,300	7.63%				
Wasatch Advisors, Inc.	(iv)	-	-	63,715,173	-	63,715,173	6.06%				
Arisaig Asia Consumer Fund Limited ("Arisaig") (「Arisaig」)	(v)	60,600,000	-	-	-	60,600,000	5.76%				
Arisaig Partners (Mauritius) Limited ("Arisaig Mauritius") (「Arisaig Mauritius」)	(vi)	-	-	60,600,000	-	60,600,000	5.76%				
Mr. Lindsay William Ernest COOPER 先生 ("Cooper") (「Cooper」)	(vii)	-	-	60,600,000	-	60,600,000	5.76%				

^{*} This percentage has been compiled based on the total number of shares of the Company in issue (i.e. 1,051,691,500 ordinary shares) as at 31st March 2017.

^{*} 此百分比乃根據本公司於二零一七年 三月三十一日已發行之股份總數(即 1,051,691,500股普通股)計算。

Substantial Shareholders' and Other Persons' Interests and Short Positions in Shares and Underlying Shares (Continued)

Notes:

- These interests are held by Commonwealth Bank of Australia through its wholly-owned subsidiaries.
- (ii) Ms. Irene CHAN is interested in 750,000 shares held for her daughter Alexandra CHAN who was under the age of 18.
- (iii) Each of Ms. Irene CHAN, Mr. Kai-tun LO and Mr. Peter Tak-shing LO is interested in 72,678,300 shares held by The Bank of East Asia (Nominees) Limited which holds such shares as a nominee for the K.S. Lo Foundation, a charitable trust. Each of them is a trustee of the K.S. Lo Foundation and is therefore deemed to be interested in such shares.
- (iv) These interests are held by Wasatch Advisors, Inc. in the capacity of investment manager.
- (v) These interests are held by Arisaig in the capacity of beneficial owner.
- (vi) These interests are held by Arisaig Mauritius in the capacity of investment manager of Arisaig. These interests are duplicated by the interests disclosed in Note (v) above.
- (vii) These interests represent Cooper's interests through his indirect 33% interest in Arisaig Mauritius. These interests are duplicated by the interests disclosed in Notes (v) and (vi) above.

All interests in the shares and underlying shares of the Company are long positions.

Apart from the foregoing, no other interests required to be recorded in the register kept under section 336 of the SFO have been notified to the Company.

主要股東及其他人士於股份及相關股份之權益及淡倉(續)

附註:

- 該等權益乃由澳洲聯邦銀行透過其全資附屬公司持有。
- (ii) 陳羅慕連女士擁有代其未滿十八歲女兒 Alexandra CHAN持有之750,000股股份之權 益。
- (iii) 陳羅慕連女士、羅開敦先生及羅德承先生 均擁有由東亞銀行受託代管有限公司以代 理人名義代 K. S. Lo Foundation慈善基金持 有之72,678,300 股股份之權益。彼等均為 K. S. Lo Foundation之受託人,故被視為擁有 該等股份之權益。
- (iv) 該等權益乃由Wasatch Advisors, Inc.以投資 經理身份持有。
- (v) 該等權益乃由 Arisaig 以實益擁有人身份持 有。
- (vi) 該等權益乃由 Arisaig Mauritius 以 Arisaig 之 投資經理身份持有。該等權益與上文附註 (v) 所披露者為同一份權益。
- (vii) 該等權益指Cooper透過其間接持有Arisaig Mauritius之33%權益而擁有之權益。該等 權益與上文附註(v)及(vi)所披露者為同一份 權益。

於本公司股份及相關股份中之全部權益均為好 倉。

除上文所披露者外,本公司並無獲知會有任何其 他權益須記錄在根據《證券及期貨條例》第336條 而備存之登記冊內。

Sufficiency of Public Float

Based on the information that is publicly available to the Company and within the knowledge of the Directors of the Company as at the date of this annual report, the Company has maintained the prescribed public float under the Listing Rules.

Directors' Interests in Transactions, Arrangements or Contracts

No transaction, arrangement or contract of significance to which the Company or any of its subsidiaries was a party, and in which a Director of the Company had a material interest, subsisted at the end of the year or at any time during the year.

Remuneration for Senior Management

The emoluments of the Senior Management by bands are as follows:

充足公眾持股量

根據本公司所掌握之公開資料以及就本公司董事 所知,於本年報日期,本公司一直保持上市規則 規定之公眾持股量。

董事於交易、安排或合約之權 益

本公司或其任何附屬公司概無於年結時或年內任 何時間訂立本公司董事擁有重大權益之交易、安 排或重要合約。

高層管理人員之酬金

按組別劃分之高層管理人員之酬金如下:

	Number of individuals 人數
Below HK\$2,000,000 港幣 2,000,000 元以下	3
HK\$2,000,001 to HK\$4,000,000 港幣 2,000,001 元至港幣 4,000,000 元	3
HK\$4,000,001 to HK\$6,000,000 港幣4,000,001 元至港幣6,000,000 元	2
HK\$6,000,001 to HK\$8,000,000 港幣6,000,001 元至港幣8,000,000 元	1
HK\$8,000,001 to HK\$10,000,000 港幣 8,000,001 元至港幣 10,000,000 元	1

Employees and Human Resources Policy

Details of the number and remuneration of employees, human resources policy, development and learning of the Group's employees are set out in the "Sustainability Report 2016/2017" to be sent out together with this Annual Report.

Indemnity of Directors

A permitted indemnity provision (as defined in section 469 of the Hong Kong Companies Ordinance) for the benefit of the Directors of the Company is currently in force and was in force throughout this year.

僱員及人力資源政策

本集團之僱員數目及薪酬、人力資源政策以及僱員發展及培訓之詳情載於「二零一六/二零一七年可持續發展報告」,該報告將連同本年報一同寄出。

董事之彌償保證

惠及本公司董事的獲准許彌償條文(定義見香港 《公司條例》第469條)於現時生效及於本年度一 直有效。

Directors' and officers' liability insurance

Directors' and officers' liability insurance was maintained during the year.

Related Party Transactions

Details of material related party transactions entered into by the Company in the normal course of business during the year ended 31st March 2017 are set out in note 29 to the financial statements. In respect of each related party transaction disclosed in note 29, the Company confirms that it has reviewed the transactions which are complied with the relevant requirements under the Listing Rules (if applicable). The transactions disclosed in the section "Connected Transactions" below fall into the definitions of continuing connected transactions under Rule 14A of the Listing Rules, also constitute related party transactions under the Hong Kong Financial Reporting Standards.

Connected Transaction

On 28th June 2013, the Company entered into the Distribution Agreement with LD&D Australia Pty Limited ("LION"), an associate of National Foods, which is a connected person of the Company under the Listing Rules. LION agreed to supply to the Company the dairy and juice beverage products for distribution in Hong Kong and Macau, and to grant to the Company an exclusive right to distribute the dairy and juice beverage products in Hong Kong and Macau for a period of five years from 1st July 2013 to 30th June 2018.

The estimated prices to be paid by the Company to LION for the five years ending 30th June 2014, 2015, 2016, 2017 and 2018 are approximately AUD7.2 million (approximately HK\$51.9 million), AUD8.7 million (approximately HK\$62.7 million), AUD10.1 million (approximately HK\$72.8 million), AUD10.9 million (approximately HK\$78.5 million) and AUD11.8 million (approximately HK\$85.0 million) respectively. During the year, total purchases from LION amounted to HK\$3,978,000 (2015/2016: HK\$7,497,000).

The transaction constituted continuing connected transaction under Rule 14A.76(2) of the Listing Rules, which is only subject to the reporting and announcement requirements and is exempt from the independent shareholders' approval requirement. Announcement was made by the Company on 28th June 2013 in this respect.

董事及行政人員之責任保險

本年度內,本公司已投買董事及行政人員責任保 險。

關連人士交易

本公司於截至二零一七年三月三十一日止年度透過一般業務過程訂立之重大關連人士交易詳情載於財務報表附註29。就附註29所披露之各項關連人士交易而言,本公司確認已審閱交易,而交易已遵守上市規則項下之相關規定(如適用)。在以下「關連交易」一節所披露之交易屬上市規則第14A條項下持續關連交易之定義,亦構成香港財務報告準則項下之關連人士交易。

關連交易

於二零一三年六月二十八日,本公司與LD&D Australia Pty Limited (「LION」)(National Foods之聯營公司,根據上市規則乃本公司之關連人士)訂立分銷協議。LION同意向本公司供應乳製品及果汁飲品於香港及澳門分銷,並授予本公司於香港及澳門分銷乳製品及果汁飲品之獨家權,自二零一三年七月一日起至二零一八年六月三十日止為期五年。

本公司將於截至二零一四年、二零一五年、二零一六年、二零一七年及二零一八年六月三十日止五個年度向LION支付之估計價格分別約為7,200,000澳元(約港幣51,900,000元)、8,700,000澳元(約港幣72,800,000元)、10,100,000澳元(約港幣78,500,000元)及11,800,000澳元(約港幣3,978,000元)。年內,向LION採購之貨品共值港幣3,978,000元(二零一五/二零一六年度:港幣7,497,000元)。

根據上市規則第14A.76(2)條,有關交易構成持續關連交易,並只須遵守申報及公佈規定且獲豁免獨立股東批准之規定。本公司已於二零一三年六月二十八日就此發表公佈。

Connected Transaction (Continued)

On 2nd September 2016, the Company and LION mutually agreed and entered into a termination agreement to terminate the Distribution Agreement with effect from 31st December 2016.

The Directors, including the Independent Non-executive Directors, considered that the transaction during the year ended 31st March 2017:

- (i) was entered into in the ordinary and usual course of business of the Company;
- (ii) was conducted on normal commercial terms or better; and
- (iii) was conducted in accordance with the Distribution Agreement on terms that are fair and reasonable and in the interest of the shareholders as a whole.

The Company's auditors were engaged to report on the Group's continuing connected transactions in accordance with Hong Kong Standard on Assurance Engagements 3000 (Revised) "Assurance Engagements Other Than Audits or Reviews of Historical Financial Information" and with reference to Practice Note 740 "Auditor's Letter on Continuing Connected Transactions under the Hong Kong Listing Rules" issued by the Hong Kong Institute of Certified Public Accountants. The auditors have issued their unqualified conclusion containing their findings and conclusions in respect of the continuing connected transactions set out above in accordance with Main Board Listing Rule 14A.56. A copy of the auditors' conclusion has been provided by the Company to The Stock Exchange of Hong Kong Limited.

Employee Retirement Plans

Particulars of employee retirement plans of the Group are set out in note 23 to the financial statements.

Five Year Summary

A summary of the results and of the assets and liabilities of the Group for the last five financial years is set out on pages 205 and 206 of the Annual Report.

關連交易(續)

於二零一六年九月二日,本公司及LION雙方同意 訂立終止協議,自二零一六年十二月三十一日起 終止該分銷協議。

董事(包括獨立非執行董事)認為截至二零一七年三月三十一日止年度之有關交易乃:

- (i) 在本公司之一般及日常業務過程中訂立;
- (ii) 按照一般商業條款或更佳條款進行;及
- (iii) 按分銷協議進行,而其條款公平合理,並 且符合股東之整體利益。

本公司之核數師委聘乃按照香港會計師公會頒佈之香港鑒證業務準則第3000號(經修訂)「非審核或審閱過往財務資料的鑒證工作」,並參照實務說明第740號「關於香港上市規則所述持續關連交易的核數師函件」,對本集團之持續關連交易的核數師內出據主板上市規則第14A.56條發出載有其有關上述持續關連交易發現及結論之無保留結論。本公司已將核數師結論副本呈交香港聯合交易所有限公司。

僱員退休計劃

有關本集團僱員退休計劃之詳情載於財務報表附 註23。

五年財務摘要

本集團於過去五個財政年度之業績、資產及負債 摘要載於本年報第205及206頁。

Report of the Directors

董事會報告

Auditors

KPMG retire and, being eligible, offer themselves for re-appointment. A resolution for the re-appointment of KPMG as auditors of the Company is to be proposed at the forthcoming Annual General Meeting.

核數師

畢馬威會計師事務所任滿告退,合資格並願受聘 連任。有關續聘畢馬威會計師事務所擔任本公司 核數師之決議案將於應屆股東週年大會上提呈。

By Order of the Board Winston Yau-lai LO Executive Chairman

Hong Kong, 23rd June 2017

承董事會命 羅友禮 執行主席

香港,二零一七年六月二十三日

Independent Auditor's Report

獨立核數師報告



Independent auditor's report to the members of Vitasoy International Holdings Limited (Incorporated in Hong Kong with limited liability)

Opinion

We have audited the consolidated financial statements of Vitasoy International Holdings Limited ("the Company") and its subsidiaries ("the Group") set out on pages 91 to 204, which comprise the consolidated statement of financial position as at 31st March 2017, the consolidated statement of profit or loss, the consolidated statement of profit or loss and other comprehensive income, the consolidated statement of changes in equity and the consolidated cash flow statement for the year then ended and notes to the consolidated financial statements, including a summary of significant accounting policies.

In our opinion, the consolidated financial statements give a true and fair view of the consolidated financial position of the Group as at 31st March 2017 and of its consolidated financial performance and its consolidated cash flows for the year then ended in accordance with Hong Kong Financial Reporting Standards ("HKFRSs") issued by the Hong Kong Institute of Certified Public Accountants ("HKICPA") and have been properly prepared in compliance with the Hong Kong Companies Ordinance.

Basis for opinion

We conducted our audit in accordance with Hong Kong Standards on Auditing ("HKSAs") issued by the HKICPA. Our responsibilities under those standards are further described in the *Auditor's responsibilities* for the audit of the consolidated financial statements section of our report. We are independent of the Group in accordance with the HKICPA's Code of Ethics for Professional Accountants ("the Code") and we have fulfilled our other ethical responsibilities in accordance with the Code. We believe that the audit evidence we have obtained is sufficient and appropriate to provide a basis for our opinion.

Key audit matters

Key audit matters are those matters that, in our professional judgement, were of most significance in our audit of the consolidated financial statements of the current period. These matters were addressed in the context of our audit of the consolidated financial statements as a whole, and in forming our opinion thereon, and we do not provide a separate opinion on these matters.

獨立核數師報告 致維他奶國際集團有限公司成員 (於香港註冊成立的有限公司)

意見

本核數師(以下簡稱「我們」)已審計列載於第91至204頁的維他奶國際集團有限公司(以下簡稱「貴公司」)及其附屬公司(以下統稱「貴集團」)的綜合財務報表,此財務報表包括於二零一七年三月三十一日的綜合財務狀況表與截至該日止年度的綜合損益表、綜合損益及其他全面收益表、綜合權益變動表和綜合現金流量表,以及綜合財務報表附註,包括主要會計政策概要。

我們認為,該等綜合財務報表已根據香港會計師公會頒布的《香港財務報告準則》真實而中肯地反映了 貴集團於二零一七年三月三十一日的綜合財務狀況及 貴集團截至該日止年度的綜合財務表現及綜合現金流量,並已遵照香港《公司條例》妥為擬備。

意見的基礎

我們已根據香港會計師公會頒布的《香港審計準則》進行審計。我們在該等準則下承擔的責任已在本報告「核數師就審計綜合財務報表承擔的責任」部分中作進一步闡述。根據香港會計師公會頒布的《專業會計師道德守則》(以下簡稱「守則」),我們獨立於 貴集團,並已履行守則中的其他專業道德責任。我們相信,我們所獲得的審計憑證能充足及適當地為我們的審計意見提供基礎。

關鍵審計事項

關鍵審計事項是根據我們的專業判斷,認為對本期綜合財務報表的審計最為重要的事項。這些事項是在我們審計整體綜合財務報表及出具意見時進行處理的。我們不會對這些事項提供單獨的意見。

關鍵審計事項(續)

Revenue recognition from sales to distributors and retailers 確認來自分銷商和零售商銷售的收入

Refer to note 3 to the consolidated financial statements and the accounting policies on page 119. 請參閱綜合財務報表附註3及第119頁的會計政策。

The Key Audit Matter 關鍵審計事項

The Group's revenue is principally generated from sales of food and beverages to a large number of distributors and retailers.

貴集團的收入主要源於向眾多分銷商和零售商銷售食品及 飲品。

Revenue from sales to distributors and retailers is recognised when the risks and rewards of ownership of the Group's food and beverage products have been transferred to the customers, which generally occurs when the products are delivered to the location designated by the customers.

來自分銷商和零售商銷售的收入在 貴集團的食品及飲品的擁有權之相關風險和回報已轉讓給客戶時確認,這一般 在產品送達至客戶指定地點時發生。

There are a large number of individual sales transactions each year and trade terms can vary from customer to customer both of which increase the risk of errors arising in the recognition of revenue.

貴集團每年發生大量的個別銷售交易,各個客戶的交易條 款均各不相同,這增加了收入確認出現錯誤的風險。

How the matter was addressed in our audit 我們的審計如何處理該事項

Our audit procedures to assess the recognition of revenue from sales to distributors and retailers included the following:

我們就評估有關確認來自分銷商和零售商銷售的收入的審 計程序包括以下各項:

- assessing the design, implementation and operating effectiveness of management's key internal controls over revenue recognition;
- 評估管理層有關收入確認的關鍵內部控制的設計、實施 及運行有效性;
- inspecting sales contracts with distributors and retailers, on a sample basis, to understand the trade terms agreed with individual customers and assessing the Group's revenue recognition policies with reference to the requirements of the prevailing accounting standards;
- 按樣本基準檢查與分銷商和零售商簽訂的銷售合同,以 此了解與個別客戶約定的交易條款,並參考現行會計準 則的規定評估 貴集團的收入確認政策;
- comparing, on a sample basis, sales transactions recorded during the financial reporting period with the corresponding goods delivery notes, which contained evidence of acknowledgement of the customers' receipt of the goods, and assessing if the related revenue was properly recognised in accordance with the trade terms set out in the respective sales contracts;
- 按樣本基準比較財務報告期間內記錄的銷售交易與相應的發貨單,後者包含有關客戶確認收到貨物的證明,評估相關收入是否已根據相應的銷售合同中所載的交易條款確認;

關鍵審計事項(續)

The Key Audit Matter 關鍵審計事項

We identified the recognition of revenue from sales to distributors and retailers as a key audit matter because the revenue generated therefrom accounts for the majority of the Group's revenue and involves large number of individual sales contracts and because revenue is one of the key performance indicators of the Group which increases the risk of misstatement of the timing and amount of revenue recognised by management to achieve specific performance targets or expectations.

我們把確認來自分銷商和零售商銷售的收入列為關鍵審計事項,因為其產生的收入佔 貴集團收入的絕大部分且涉及大量個別銷售合同,同時也因為收入是 貴集團的其中一項關鍵績效指標,這增加了管理層為實現特定業績目標或預期而錯誤確認收入時點和金額的風險。

How the matter was addressed in our audit 我們的審計如何處理該事項

- assessing, on a sample basis, whether specific revenue transactions recorded around the end of the financial reporting period had been recognised in the appropriate financial period by inspecting the trade terms agreed with the individual customers and the delivery status of the relevant products;
- 按樣本基準透過檢查與個別客戶所協定之交易條款以及 相關產品的交付狀態,評估在財務報告期結束前後記錄 的特定收入交易是否已在適當的財務期間內確認;
- scrutinising the sales ledger subsequent to the financial reporting period and making enquiries of management to identify significant credit notes issued and sales returns and inspecting relevant underlying documentation to assess if the related revenue had been accounted for in the appropriate financial period in accordance with the requirements of the prevailing accounting standards; and
- 審查財務報告期後的銷售賬,並詢問管理層以識別已出 具之重大的貸記單和銷售退回,同時檢查相關支持文件 以評估相關收入是否已按照現行會計準則的規定於適當 的財務期間確認;及
- inspecting significant manual adjustments to revenue during the reporting period, enquiring of management about the reasons for such adjustments and comparing details of the adjustments with relevant underlying documentation.
- 檢查財務報告期內對收入所作的重大手動調整,向管理 層查詢有關調整的理由及比較詳情與相關的支持文件。

關鍵審計事項(續)

Accounting for the gain and related income tax expenses in respect of the disposal of certain assets of Vitasoy USA Inc ("Vitasoy USA")

就出售Vitasoy USA Inc ("Vitasoy USA")若干資產所得收益及相關所得税開支的會計處理方法

Refer to note 19 to the consolidated financial statements and the accounting policies on page 121. 請參閱綜合財務報表附註19及第121頁的會計政策。

The Key Audit Matter 關鍵審計事項

On 24th March 2016, the Group entered into an agreement (the "Agreement") with Pulmuone Foods Co., Ltd (the "Purchaser"), pursuant to which the Group conditionally agreed to sell certain assets in the Group's business operations in the North America, operated by Vitasoy USA, subject to certain closing conditions ("the Disposal").

於二零一六年三月二十四日, 貴集團與Pulmuone Foods Co., Ltd(「買方」)訂立協議(「該協議」),據此, 貴集團 已有條件地同意出售 貴集團由Vitasoy USA營運之北美洲 業務之若干資產,但受限於若干交割條件(「出售事項」)。

How the matter was addressed in our audit 我們的審計如何處理該事項

Our procedures to assess the accounting for the gain and related income tax expenses in respect of the Disposal included the following:

我們就評估有關出售事項所得收益及相關所得税開支的會 計處理方法的審計程序包括以下各項:

- agreeing the consideration recorded by Vitasoy USA to the Agreement;
- 將 Vitasoy USA 記錄的代價與該協議進行核對;
- inspecting evidence of receipt of the consideration from the Purchaser and obtaining a confirmation from the escrow account agent in respect of the consideration receivable of HK\$38.8 million which was placed in an escrow account;
- 檢查有關已收取買方代價的證明,並就存放於託管賬戶的應收代價港幣38,800,000元向託管賬戶代理人取得確認書;
- inspecting the Agreement to identify any terms of accounting significance and assessing the accounting treatment thereof;
- 檢查該協議以識別具會計重要性的任何條款,並評估相關會計處理方法;
- comparing the net assets disposed of as recorded by the Group to the terms and conditions of the Agreement;
- 將 貴集團記錄之已出售淨資產與該協議的條款和條件 進行對比;
- re-performing management's calculation of the gain on the Disposal;
- 重新計算管理層有關出售事項收益的計算;

關鍵審計事項(續)

The Key Audit Matter 關鍵審計事項

The Disposal was completed on 9th May 2016 upon fulfilment of the closing conditions set out in the Agreement at a consideration of HK\$398.9 million, of which HK\$360.1 million was received during the year ended 31st March 2017 and HK\$38.8 million was held in an escrow account and recorded as other receivables. A pre-tax gain of HK\$189.6 million and related income tax expenses of HK\$84.4 million were recognised in the consolidated statement of profit or loss for the year ended 31st March 2017.

在該協議載列的交割條件履行後,出售事項於二零一六年五月九日完成,代價為港幣約398,900,000元,其中港幣約360,100,000元已於截至二零一七年三月三十一日止年度收取,而港幣約38,800,000元乃由托管賬戶持有及確認為其他應收款。除税前收益為港幣約189,600,000元及相關所得稅開支港幣約84,400,000元已於截至二零一七年三月三十一日止年度的綜合損益表內確認。

We identified accounting for the gain and related income tax expenses in respect of the Disposal as a key audit matter because of their significance to the consolidated financial statements.

我們把出售事項所得收益及相關所得稅開支的會計處理方法列為關鍵審計事項,因為其對綜合財務報表有重大影響。

How the matter was addressed in our audit 我們的審計如何處理該事項

- assessing the income tax expenses arising from the Disposal by inspecting the underlying calculation and underlying documentation;
- 通過檢查相關計算和支持文件,評估因出售事項產生的 所得税開支;
- assessing the presentation and disclosures in the consolidated financial statements in relation to the Disposal with reference to the requirements of the prevailing accounting standards.
- 參考現行會計準則的規定,評估綜合財務報表內有關出售事項的呈列方式及披露。

Information other than the consolidated financial statements and auditor's report thereon

The directors are responsible for the other information. The other information comprises all the information included in the annual report, other than the consolidated financial statements and our auditor's report thereon.

Our opinion on the consolidated financial statements does not cover the other information and we do not express any form of assurance conclusion thereon.

In connection with our audit of the consolidated financial statements, our responsibility is to read the other information and, in doing so, consider whether the other information is materially inconsistent with the consolidated financial statements or our knowledge obtained in the audit or otherwise appears to be materially misstated.

If, based on the work we have performed, we conclude that there is a material misstatement of this other information, we are required to report that fact. We have nothing to report in this regard.

綜合財務報表及其核數師報告 以外的信息

董事需對其他信息負責。其他信息包括刊載於年 報內的全部信息,但不包括綜合財務報表及我們 的核數師報告。

我們對綜合財務報表的意見並不涵蓋其他信息, 我們亦不對該等其他信息發表任何形式的鑒證結 論。

結合我們對綜合財務報表的審計,我們的責任是 閱讀其他信息,在此過程中,考慮其他信息是否 與綜合財務報表或我們在審計過程中所了解的情 況存在重大抵觸或者似乎存在重大錯誤陳述的情 況。

基於我們已執行的工作,如果我們認為其他信息存在重大錯誤陳述,我們需要報告該事實。在這方面,我們沒有任何報告。

Responsibilities of the directors for the consolidated financial statements

The directors are responsible for the preparation of the consolidated financial statements that give a true and fair view in accordance with HKFRSs issued by the HKICPA and the Hong Kong Companies Ordinance and for such internal control as the directors determine is necessary to enable the preparation of consolidated financial statements that are free from material misstatement, whether due to fraud or error.

In preparing the consolidated financial statements, the directors are responsible for assessing the Group's ability to continue as a going concern, disclosing, as applicable, matters related to going concern and using the going concern basis of accounting unless the directors either intend to liquidate the Group or to cease operations, or have no realistic alternative but to do so.

The directors are assisted by the Audit Committee in discharging their responsibilities for overseeing the Group's financial reporting process.

Auditor's responsibilities for the audit of the consolidated financial statements

Our objectives are to obtain reasonable assurance about whether the consolidated financial statements as a whole are free from material misstatement, whether due to fraud or error, and to issue an auditor's report that includes our opinion. This report is made solely to you, as a body, in accordance with section 405 of the Hong Kong Companies Ordinance, and for no other purpose. We do not assume responsibility towards or accept liability to any other person for the contents of this report.

Reasonable assurance is a high level of assurance but is not a guarantee that an audit conducted in accordance with HKSAs will always detect a material misstatement when it exists. Misstatements can arise from fraud or error and are considered material if, individually or in the aggregate, they could reasonably be expected to influence the economic decisions of users taken on the basis of these consolidated financial statements.

As part of an audit in accordance with HKSAs, we exercise professional judgement and maintain professional scepticism throughout the audit. We also:

Identify and assess the risks of material misstatement of the consolidated financial statements, whether due to fraud or error, design and perform audit procedures responsive to those risks, and obtain audit evidence that is sufficient and appropriate to provide a basis for our opinion. The risk of not detecting a material misstatement resulting from fraud is higher than for one resulting from error, as fraud may involve collusion, forgery, intentional omissions, misrepresentations or the override of internal control.

董事就綜合財務報表須承擔的 責任

董事須負責根據香港會計師公會頒布的《香港財務報告準則》及香港《公司條例》擬備真實而中肯的綜合財務報表,並對其認為為使綜合財務報表的擬備不存在由於欺詐或錯誤而導致的重大錯誤陳述所需的內部控制負責。

在擬備綜合財務報表時,董事負責評估 貴集團 持續經營的能力,並在適用情況下披露與持續經 營有關的事項,以及使用持續經營為會計基礎, 除非董事有意將 貴集團清盤或停止經營,或別 無其他實際的替代方案。

審核委員會協助董事履行監督 貴集團的財務報告過程的責任。

核數師就審計綜合財務報表承 擔的責任

我們的目標,是對綜合財務報表整體是否不存在 由於欺詐或錯誤而導致的重大錯誤陳述取得合理 保證,並出具包括我們意見的核數師報告。我們 是按照香港《公司條例》第405條的規定,僅向整 體成員報告。除此以外,我們的報告不可用作其 他用途。我們概不就本報告的內容,對任何其他 人士負責或承擔法律責任。

合理保證是高水平的保證,但不能保證按照《香港審計準則》進行的審計,在某一重大錯誤陳述存在時總能發現。錯誤陳述可以由欺詐或錯誤引起,如果合理預期它們單獨或匯總起來可能影響綜合財務報表使用者依賴財務報表所作出的經濟決定,則有關的錯誤陳述可被視作重大。

在根據《香港審計準則》進行審計的過程中,我 們運用了專業判斷,保持了專業懷疑態度。我們 亦:

識別和評估由於欺詐或錯誤而導致綜合財務報表存在重大錯誤陳述的風險,以及獲執行審計程序以應對這些風險,以及獲取充足和適當的審計憑證,作為我們意見的基礎。由於欺詐可能涉及串謀、偽造、蓄意遺漏、虛假陳述,或凌駕於內部控制之上,因此未能發現因欺詐而導致的重大錯誤陳述的風險。

Auditor's responsibilities for the audit of the consolidated financial statements

(Continued)

- Obtain an understanding of internal control relevant to the audit in order to design audit procedures that are appropriate in the circumstances but not for the purpose of expressing an opinion on the effectiveness of the Group's internal control.
- Evaluate the appropriateness of accounting policies used and the reasonableness of accounting estimates and related disclosures made by the directors.
- Conclude on the appropriateness of the directors' use of the going concern basis of accounting and, based on the audit evidence obtained, whether a material uncertainty exists related to events or conditions that may cast significant doubt on the Group's ability to continue as a going concern. If we conclude that a material uncertainty exists, we are required to draw attention in our auditor's report to the related disclosures in the consolidated financial statements or, if such disclosures are inadequate, to modify our opinion. Our conclusions are based on the audit evidence obtained up to the date of our auditor's report. However, future events or conditions may cause the Group to cease to continue as a going concern.
- Evaluate the overall presentation, structure and content of the consolidated financial statements, including the disclosures, and whether the consolidated financial statements represent the underlying transactions and events in a manner that achieves fair presentation.
- Obtain sufficient appropriate audit evidence regarding the financial information of the entities or business activities within the Group to express an opinion on the consolidated financial statements. We are responsible for the direction, supervision and performance of the group audit. We remain solely responsible for our audit opinion.

We communicate with the Audit Committee regarding, among other matters, the planned scope and timing of the audit and significant audit findings, including any significant deficiencies in internal control that we identify during our audit.

We also provide the Audit Committee with a statement that we have complied with relevant ethical requirements regarding independence and communicate with them all relationships and other matters that may reasonably be thought to bear on our independence and, where applicable, related safeguards.

核數師就審計綜合財務報表承 擔的責任(續)

- 了解與審計相關的內部控制,以設計適當 的審計程序,但目的並非對 貴集團內部 控制的有效性發表意見。
- 評價董事所採用會計政策的恰當性及作出 會計估計和相關披露的合理性。
- 評價綜合財務報表的整體列報方式、結構 和內容,包括披露,以及綜合財務報表是 否中肯反映交易和事項。
- 就 貴集團內實體或業務活動的財務信息 獲取充足、適當的審計憑證,以便對綜合 財務報表發表意見。我們負責 貴集團審 計的方向、監督和執行。我們為審計意見 承擔全部責任。

除其他事項外,我們與審核委員會溝通了計劃的 審計範圍、時間安排、重大審計發現等,包括我 們在審計中識別出內部控制的任何重大缺陷。

我們還向審核委員會提交聲明,說明我們已符合 有關獨立性的相關專業道德要求,並與他們溝通 有可能合理地被認為會影響我們獨立性的所有關 係和其他事項,以及在適用的情況下,相關的防 範措施。

Independent Auditor's Report

獨立核數師報告

Auditor's responsibilities for the audit of the consolidated financial statements

(Continued)

From the matters communicated with the Audit Committee, we determine those matters that were of most significance in the audit of the consolidated financial statements of the current period and are therefore the key audit matters. We describe these matters in our auditor's report unless law or regulation precludes public disclosure about the matter or when, in extremely rare circumstances, we determine that a matter should not be communicated in our report because the adverse consequences of doing so would reasonably be expected to outweigh the public interest benefits of such communication.

The engagement partner on the audit resulting in this independent auditor's report is Lau Tai Cheong.

KPMG

Certified Public Accountants 8th Floor, Prince's Building 10 Chater Road Central, Hong Kong 23rd June 2017

核數師就審計綜合財務報表承 擔的責任(續)

從與審核委員會溝通的事項中,我們確定哪些事項對本期綜合財務報表的審計最為重要,因而構成關鍵審計事項。我們在核數師報告中描述這些事項,除非法律法規不允許公開披露這些事項,或在極端罕見的情況下,如果合理預期在我們報告中溝通某事項造成的負面後果超過其產生的公眾利益,我們決定不應在報告中溝通該事項。

出具本獨立核數師報告的審計項目合夥人是劉大 昌。

畢馬威會計師事務所 執業會計師 香港中環 遮打道十號 太子大廈八樓 二零一七年六月二十三日

Consolidated Statement of Profit or Loss

綜合損益表

For the year ended 31st March 2017 截至二零一七年三月三十一日止年度 (Expressed in Hong Kong dollars) (以港幣計算)

	Note 附註	2017 二零一七年 \$′000 千元	2016 二零一六年 \$'000 千元
Revenue 收入	3	5,406,090	5,551,898
Cost of sales 銷售成本		(2,532,704)	(2,726,117)
Gross profit 毛利		2,873,386	2,825,781
Other income 其他收入	4	34,638	32,050
Net gain on disposal of assets and liabilities classified as held for sale 出售分類為持作出售之資產及負債之淨收益	19	189,595	-
四音刀類為特作四音之員座及員頃之序収益 Marketing, selling and distribution expenses 推廣、銷售及分銷費用		(1,491,517)	(1,496,807)
Administrative expenses 行政費用		(487,795)	(468,279)
Other operating expenses 其他經營費用		(270,273)	(289,393)
Profit from operations 經營溢利		848,034	603,352
Finance costs 融資成本	5(a)	(3,730)	(4,044)
Share of losses of joint venture 所佔合營公司虧損		(627)	-
Profit before taxation 除税前溢利	5	843,677	599,308
Income tax 所得税	6(a)	(190,383)	(34,064)
Profit for the year 本年度溢利		653,294	565,244

Consolidated Statement of Profit or Loss

綜合損益表

For the year ended 31st March 2017 截至二零一七年三月三十一日止年度 (Expressed in Hong Kong dollars) (以港幣計算)

Note 附註	2017 二零一七年 \$'000 千元	2016 二零一六年 \$'000 千元
Attributable to:		
下列人士應佔: Equity shareholders of the Company 本公司股權持有人	618,372	530,616
Non-controlling interests 非控股權益	34,922	34,628
Profit for the year 本年度溢利	653,294	565,244
Earnings per share 10 每股盈利		
Basic	58.9 Cents 仙	50.9 Cents 仙
基本 Diluted 攤薄	58.4 Cents 仙	50.4 Cents 仙

The notes on pages 101 to 204 form part of these financial statements.

第101至204頁之附註乃本財務報表之一部份。

Details of dividends payable to equity shareholders of the Company attributable to the profit for the year are set out in note 26(b).

有關本年度溢利中應付予本公司股權持有人之股息詳情載於附註 26(b)。

Consolidated Statement of Profit or Loss and Other Comprehensive Income 綜合損益及其他全面收益表

For the year ended 31st March 2017 截至二零一七年三月三十一日止年度 (Expressed in Hong Kong dollars) (以港幣計算)

	Note 附註	2017 二零一七年 \$′000 千元	2016 二零一六年 \$'000 千元
Profit for the year 本年度溢利		653,294	565,244
Other comprehensive income for the year (after tax) 本年度其他全面收益 (除税後) Items that will not be reclassified to profit or loss:	9		
其後不會被重新分類至損益之項目: Remeasurement of employee retirement benefit liabilities 僱員退休福利負債之重新計量		8,579	(11,457)
Items that may be reclassified subsequently to profit or loss: 其後可能被重新分類至損益之項目: Exchange differences on translation of financial statements of subsidiaries			
outside Hong Kong 因換算香港以外地區附屬公司之財務報表 而產生之匯兑差額		(87,588)	(41,943)
Cash flow hedge: net movement in the hedging reserve 現金流量對沖:對沖儲備淨變動		(888)	(217)
Total comprehensive income for the year 本年度全面收益總額		573,397	511,627
Attributable to: 下列人士應佔:			
Equity shareholders of the Company 本公司股權持有人		543,723	480,523
Non-controlling interests 非控股權益		29,674	31,104
Total comprehensive income for the year 本年度全面收益總額		573,397	511,627

The notes on pages 101 to 204 form part of these financial statements.

第101至204頁之附註乃本財務報表之一部份。

Consolidated Statement of Financial Position

綜合財務狀況表

At 31st March 2017 於二零一七年三月三十一日 (Expressed in Hong Kong dollars) (以港幣計算)

		20 二零-		20 二零-	
	Note 附註	一 令 - \$′000 千元	- 七平 \$′000 千元	— 令 − \$′000 千元	- 八年 \$′000 千元
Non-current assets					
非流動資產					
Property, plant and equipment 物業、廠房及設備	11(a)				
– Interests in leasehold land held for own use			40.400		47.540
under operating leases – 根據經營租賃持有作自用之租賃土地權益			62,182		67,568
Investment properties投資物業			4,614		5,140
– Other property, plant and equipment – 其他物業、廠房及設備			1,986,480		2,114,264
			2,053,276		2,186,972
Deposits for the acquisition of					
property, plant and equipment 購買物業、廠房及設備之訂金	11(g)		1,125		309
Intangible assets 無形資產	12		4,010		4,530
Goodwill 商譽	13		35,293		36,547
Interest in joint venture 合營公司之權益	15		148		-
Bank deposits	18(a)		-		1,406
銀行存款 Deferred tax assets	25(b)		56,451		101,290
遞延税項資產	(,,				
Current assets			2,150,303		2,331,054
流動資產					
Inventories 存貨	16	582,446		528,264	
Trade and other receivables 應收賬款及其他應收款	17	900,003		827,627	
Current tax recoverable 應收現期税項	25(a)	736		8,072	
Cash and bank deposits 現金及銀行存款	18(a)	853,119		271,731	
		2,336,304		1,635,694	
Assets of disposal group classified as held for sale 分類為持作出售之出售組別資產	19	-		218,078	
		2,336,304		1,853,772	

Consolidated Statement of Financial Position

綜合財務狀況表

At 31st March 2017 於二零一七年三月三十一日 (Expressed in Hong Kong dollars) (以港幣計算)

		20		20	
	Note 附註	二零- \$′000 千元	-七年 \$′000 千元	二零- \$′000 千元	-六年 \$'000 千元
Current liabilities					
流動負債					
Trade and other payables 應付賬款及其他應付款	20	1,466,904		1,286,879	
Bank loans 銀行貸款	21	7,329		139,652	
Obligations under finance leases 融資租賃之債務	22	1,221		1,135	
Current tax payable 應付現期税項	25(a)	37,781		16,675	
		1,513,235		1,444,341	
Liabilities of disposal group classified as held for sa 分類為持作出售之出售組別負債	le 19	-		26,039	
		1,513,235		1,470,380	
Net current assets 淨流動資產			823,069		383,392
Total assets less current liabilities 總資產減流動負債			2,973,372		2,714,446
Non-current liabilities 非流動負債					
Bank loans 銀行貸款	21	200,000		207,341	
Obligations under finance leases 融資租賃之債務	22	909		2,134	
Employee retirement benefit liabilities 僱員退休福利負債	23(b)	22,065		28,033	
Deferred tax liabilities 遞延税項負債	25(b)	60,692		65,075	
			283,666		302,583
NET ASSETS 淨資產			2,689,706		2,411,863

Consolidated Statement of Financial Position

綜合財務狀況表

At 31st March 2017 於二零一七年三月三十一日 (Expressed in Hong Kong dollars)(以港幣計算)

	Note 附註	17 −七年 \$′000 千元	20 二零- \$′000 千元	
CAPITAL AND RESERVES 資本及儲備			1 222 1 70	1 2 3 7 7 7
貝平及爾爾 Share capital 股本	26(c)	774,246		733,722
Reserves 儲備		1,697,123		1,466,013
Total equity attributable to equity shareholders of the Company 本公司股權持有人應佔權益總額		2,471,369		2,199,735
Non-controlling interests 非控股權益		218,337		212,128
TOTAL EQUITY 權益總額		2,689,706		2,411,863

Approved and authorised for issue by the Board of Directors on 23rd June 2017.

於二零一七年六月二十三日獲董事會批准並授權 發佈。

Winston Yau-lai Lo 羅友禮

Director 董事

Roberto GUIDETTI

陸博濤 Director 董事

The notes on pages 101 to 204 form part of these financial statements.

第101至204頁之附註乃本財務報表之一部份。

Consolidated Statement of Changes in Equity

綜合權益變動表

For the year ended 31st March 2017 截至二零一七年三月三十一日止年度 (Expressed in Hong Kong dollars) (以港幣計算)

					Attributable	e to equity sha 本公司股權	reholders of the (持有人應佔	Company					
		Share capital	Capital reserve	Surplus reserve	Other reserve	General reserve	Hedging reserve	Exchange reserve	Share-based compensation reserve 股份基礎	Retained profits	Total	Non- controlling interests	Tota equit
	Note 附註	股本 (note 26(c)(i)) (附註 26(c)(i)) \$'000 千元	資本儲備 (note 26(d)(i)) (附註 26(d)(i)) \$'000 千元	盈餘儲備 (note 26(d)(ii)) (附註26(d)(ii)) \$'000千元		一般儲備 \$'000 千元	對沖儲備 (note 26(d)(iv)) (附註 26(d)(iv)) \$'000 千元	匯兑儲備 (note 26(d)(v)) (附註26(d)(v)) \$'000千元	補償儲備 (note 26(d)(vi))	保留溢利 \$'000千元	合計 \$'000千元	非控股權益 \$'000千元	權益總客 \$'000 千才
Balance at 1st April 2015 於二零-五年四月-日結餘		677,694	51,046	48,729	(48,622)	2,261	-	30,640	26,474	1,130,863	1,919,085	205,587	2,124,67
Changes in equity for the year: 本年度之權益變動:													
Profit for the year 本年度溢利		-	-	-	-	-	-	-	-	530,616	530,616	34,628	565,24
Other comprehensive income 其他全面收益	9	-	-	-	-	-	(217)	(38,419)	-	(11,457)	(50,093)	(3,524)	(53,61
Total comprehensive income 全面收益總額		-	-	-	-	-	(217)	(38,419)	-	519,159	480,523	31,104	511,62
Transfer from retained profits to surplus reserve 自保留溢利轉撥至盈餘儲備		-	-	4,089	-	-	-	-	-	(4,089)	-	-	
Transfer from capital reserve to retained profits 自資本儲備轉撥至保留溢利	26(d)(i)	-	(4,087)	-	-	-	-	-	-	4,087	-	-	
Shares issued on exercise of share options 就行使購股權而發行股份	26(c)(ii)	56,028	-	-	-	-	-	-	(7,527)	-	48,501	-	48,5
Equity settled share-based transactions 以股份為付款基礎之交易		-	-	-	-	-	-	-	12,393	-	12,393	-	12,3
inal dividend approved in respect of the previous year 批准屬於上一年度之末期股息	26(b)(ii)	-	-	-	-	-	-	-	-	(221,111)	(221,111)	-	(221,1
nterim dividend declared in respect of the current year 宣派本年度之中期股息	26(b)(i)	-	-	-	-	-	-	-	-	(39,656)	(39,656)	-	(39,6
Dividends paid to non-controlling interests 向非控股權益派發股息		-	-	-	-	-	-	-	_	-	-	(24,563)	(24,5
Balance at 31st March 2016 於二零一六年三月三十一日結餘		733,722	46,959	52,818	(48,622)	2,261	(217)	(7,779)	31,340	1,389,253	2,199,735	212,128	2,411,8

Consolidated Statement of Changes in Equity

綜合權益變動表

For the year ended 31st March 2017 截至二零一七年三月三十一日止年度 (Expressed in Hong Kong dollars) (以港幣計算)

					Attributabl		reholders of the 持有人應佔	Company					
		Share capital	Capital reserve	Surplus reserve	Other reserve	General reserve	Hedging	Exchange reserve	Share-based compensation reserve 股份基礎	Retained profits	Total	Non- controlling interests	Tota equit
	Note 附註	股本 (note 26(c)(i)) (附註 26(c)(i)) \$'000 千元		盈餘儲備 (note 26(d)(ii)) (附註26(d)(ii)) \$'000千元		一般儲備 \$'000 千元	對沖儲備 (note 26(d)(iv)) (附註 26(d)(iv)) \$'000 千元	匯兑儲備 (note 26(d)(v)) (附註 26(d)(v)) \$'000 千元	補償儲備 (note 26(d)(vi))	保留溢利 \$'000 千元	合計 \$'000千元	非控股權益 \$'000千元	權益總客 \$'000 千ラ
Balance at 1st April 2016 於二零一六年四月一日結餘		733,722	46,959	52,818	(48,622)	2,261	(217)	(7,779)	31,340	1,389,253	2,199,735	212,128	2,411,86
Changes in equity for the year: 本年度之權益變動:													
Profit for the year 本年度溢利		-	-	-	-	-	-	-	-	618,372	618,372	34,922	653,29
Other comprehensive income 其他全面收益	9	-	-	-	-	-	(888)	(82,340)	-	8,579	(74,649)	(5,248)	(79,8
Total comprehensive income 全面收益總額		-	-	-	-	-	(888)	(82,340)	-	626,951	543,723	29,674	573,3
Transfer from retained profits to surplus reserve 自保留溢利轉撥至盈餘儲備		-	-	5,641	-	-	-	-	-	(5,641)	-	-	
Transfer from capital reserve to retained profits 自資本儲備轉發至保留溢利 Shares issued on exercise	26(d)(i)	-	(4,087)	-	-	-	-	-	-	4,087	-	-	
of share options 就行使購股權而發行股份	26(c)(ii)	40,524	-	-	-	-	-	-	(5,994)	-	34,530	-	34,5
Equity settled share-based transactions 以股份為付款基礎之交易 Final dividend approved in respect		-	-	-	-	-	-	-	11,739	-	11,739	-	11,7
of the previous year 批准屬於上一年度之末期股息	26(b)(ii)	-	-	-	-	-	-	-	-	(278,400)	(278,400)	-	(278,4
nterim dividend declared in respect of the current year 宣派本年度之中期股息	26(b)(i)	-	-	-	-	-	-	-	-	(39,958)	(39,958)	-	(39,9
Dividends paid to non-controlling interests 向非控股權益派發股息		-	-	-	-	-	-	-	-	-	-	(23,465)	(23,4
Balance at 31st March 2017 於二零一七年三月三十一日結餘		774,246	42,872	58,459	(48,622)	2,261	(1,105)	(90,119)	37,085	1,696,292	2,471,369	218,337	2,689,7

The notes on pages 101 to 204 form part of these financial statements.

第101至204頁之附註乃本財務報表之一部份。

Consolidated Cash Flow Statement

綜合現金流量表

For the year ended 31st March 2017 截至二零一七年三月三十一日止年度 (Expressed in Hong Kong dollars) (以港幣計算)

				2016 二零一六年	
	Note 附註			一 ^{令一} \$′000 千元	-八年 \$'000 千元
Operating activities 經營活動					
Cash generated from operations 經營業務所得現金 Tax paid	18(b)	1,069,628		749,478	
已繳税項 – Hong Kong Profits Tax paid		(43,906)		(43,340)	
- 已繳香港利得税- Tax paid outside Hong Kong- 已繳香港以外地區税項		(80,810)		(75,394)	
Net cash generated from operating activities 經營活動所得現金淨額			944,912		630,744
Investing activities 投資活動					
Payment for the purchase of other property,					
plant and equipment 購買其他物業、廠房及設備之款項		(250,870)		(668,543)	
Proceeds from sale of property, plant and equipment 出售物業、廠房及設備所得款項		1,016		1,682	
Government grants received for acquisition of plant and equipment 收購廠房及設備之已收政府補助		4,021		30,839	
Decrease/(increase) in long-term bank deposits 長期銀行存款減少/(增加)		1,406		(1,406)	
Net cash inflow on disposal of assets and liabilities classified as held for sale 出售分類為持作出售之資產及負債 之現金流入淨額	19	338,226		-	
Investment in joint venture 於合營公司之投資		(815)		_	
Interest received 已收利息		5,314		2,002	
Net cash generated from/(used in)					
investing activities 投資活動所得/(所用) 現金淨額			98,298		(635,426)

Consolidated Cash Flow Statement

綜合現金流量表

For the year ended 31st March 2017 截至二零一七年三月三十一日止年度 (Expressed in Hong Kong dollars)(以港幣計算)

		2017 二零一七年		2016 二零一六年	
	Note 附註			— 《 \$′000 千元	ハー \$′000 千元
Financing activities 融資活動					
Capital element of finance lease rentals paid 已付融資租賃租金之資本部份		(1,112)		(1,006)	
Proceeds from new bank loans 新增銀行貸款所得款項		-		435,114	
Repayment of bank loans 償還銀行貸款		(138,735)		(242,257)	
Interest element of finance lease rentals paid 已付融資租賃租金之利息部份		(201)		(276)	
Interest paid 已付利息		(5,544)		(5,656)	
Proceeds from shares issued on exercise of share options 就行使購股權發行股份所得款項		34,530		48,501	
Dividends paid to equity shareholders of the Company 向本公司股權持有人派發股息		(316,850)		(260,612)	
Dividends paid to non-controlling interests 向非控股權益派發股息		(23,465)		(24,563)	
Net cash used in financing activities 融資活動所用現金淨額			(451,377)		(50,755)
Net increase/(decrease) in cash and cash equivalents 現金及現金等值項目增加/(減少)淨額			591,833		(55,437)
Cash and cash equivalents at 1st April 於四月一日之現金及現金等值項目			271,245		334,580
Effect of foreign exchange rate changes 匯率變動之影響			(10,429)		(7,898)
Cash and cash equivalents at 31st March 於三月三十一日之現金及現金等值項目	18(a)		852,649		271,245

The notes on pages 101 to 204 form part of these financial statements.

第101至204頁之附註乃本財務報表之一部份。

財務報表附註

(Expressed in Hong Kong dollars unless otherwise indicated) (除另有説明外,以港幣計算)

1 Significant accounting policies

(a) Statement of compliance

These financial statements have been prepared in accordance with all applicable Hong Kong Financial Reporting Standards ("HKFRSs"), which collective term includes all applicable individual Hong Kong Financial Reporting Standards, Hong Kong Accounting Standards ("HKASs") and Interpretations issued by the Hong Kong Institute of Certified Public Accountants ("HKICPA"), accounting principles generally accepted in Hong Kong and the requirements of the Hong Kong Companies Ordinance. These financial statements also comply with the applicable disclosure provisions of the Rules Governing the Listing of Securities on The Stock Exchange of Hong Kong Limited (the "Listing rules"). A summary of the significant accounting policies adopted by the Group is set out below.

The HKICPA has issued certain new and revised HKFRSs that are first effective or available for early adoption for the current accounting period of the Group and the Company. Note 1(c) provides information on any changes in accounting policies resulting from initial application of these developments to the extent that they are relevant to the Group for the current and prior accounting periods reflected in these financial statements.

(b) Basis of preparation of the financial statements

The consolidated financial statements for the year ended 31st March 2017 comprise the Company and its subsidiaries (together referred to as the "Group") and the Group's interest in a joint venture.

The measurement basis used in the preparation of the financial statements is the historical cost basis except that derivative financial instruments are stated at fair value as explained in the accounting policies set out in note 1(t).

Non-current assets and disposal groups held for sale are stated at the lower of carrying amount and fair value less costs to sell (see note 1(x)).

The preparation of financial statements in conformity with HKFRSs requires management to make judgements, estimates and assumptions that affect the application of policies and reported amounts of assets, liabilities, income and expenses. The estimates and associated assumptions are based on historical experience and various other factors that are believed to be reasonable under the circumstances, the results of which form the basis of making the judgements about carrying values of assets and liabilities that are not readily apparent from other sources. Actual results may differ from these estimates.

1 主要會計政策

(a) 遵例聲明

本財務報表是按照所有適用之《香港財務報告準則》、香港公認會計原則及香港《公司條例》之規定而編製。《香港財務報告準則》一詞包括香港會計師公會頒佈之所有適用之個別《香港財務報告準則》、《香港會計準則》及詮釋。本財務報表亦符合香港聯合交易所有限公司證券上市規則(「上市規則」)之適用披露規定。本集團採納之主要會計政策概述如下。

香港會計師公會已頒佈若干新訂及經修訂之《香港財務報告準則》,並於本集團及本公司之當前會計期間首次生效或可供提早採納。首次應用此等適用於本集團之新訂準則所引致於當前及過往會計期間之任何會計政策變動已於本財務報表內反映,有關資料載於附註1(c)。

(b) 財務報表之編製基準

截至二零一七年三月三十一日止年度之綜合財務 報表包括本公司及其附屬公司(統稱「本集團」) 以及本集團於一間合營公司之權益。

除附註1(t)所載會計政策闡釋之衍生金融工具按公允值計算外,編製財務報表是以歷史成本作為計量基準。

非流動資產及持作出售之出售組別按其賬面值與公允值減出售成本之較低者入賬(見附註1(x))。

管理層須在編製符合《香港財務報告準則》之財務報表時作出會影響會計政策應用,以及資產、負債、收入及支出之報告金額之判斷、估計及假設。此等估計及相關假設是根據以往經驗和管理層因應當時情況認為合理之多項其他因素作出,其結果構成當管理層在無法依循其他途徑即時得知資產與負債之賬面值時所作出判斷之基礎。實際結果可能有別於估計數額。

財務報表附註

(Expressed in Hong Kong dollars unless otherwise indicated)(除另有説明外,以港幣計算)

1 Significant accounting policies (Continued)

(b) Basis of preparation of the financial statements (Continued)

The estimates and underlying assumptions are reviewed on an ongoing basis. Revisions to accounting estimates are recognised in the period in which the estimate is revised if the revision affects only that period, or in the period of the revision and future periods if the revision affects both current and future periods.

Judgements made by management in the application of HKFRSs that have significant effect on the financial statements and major sources of estimation uncertainty are discussed in note 2.

(c) Changes in accounting policies

The HKICPA has issued a number of amendments to HKFRSs that are first effective for the current accounting period of the Group. None of these developments have had a material effect on how the Group's results and financial position for the current or prior periods have been prepared or presented.

The Group has not applied any new standard or interpretation that is not yet effective for the current accounting period.

(d) Subsidiaries and non-controlling interests

Subsidiaries are entities controlled by the Group. The Group controls an entity when it is exposed, or has rights, to variable returns from its involvement with the entity and has the ability to affect those returns through its power over the entity. When assessing whether the Group has power, only substantive rights (held by the Group and other parties) are considered.

An investment in a subsidiary is consolidated into the consolidated financial statements from the date that control commences until the date that control ceases. Intra-group balances, transactions and cash flows and any unrealised profits arising from intra-group transactions are eliminated in full in preparing the consolidated financial statements. Unrealised losses resulting from intra-group transactions are eliminated in the same way as unrealised gains but only to the extent that there is no evidence of impairment.

1 主要會計政策(續)

(b) 財務報表之編製基準(續)

管理層會不斷審閱各項估計和相關假設。倘若會計估計之修訂只影響某一期間,則該修訂便會在估計修訂期間內確認,或如果修訂對當期和未來期間均有影響,則在作出修訂之期間和未來期間確認。

有關管理層在應用《香港財務報告準則》時所作 出對財務報表有重大影響之判斷,以及估計不確 定因素之主要來源之討論內容,載於附註2。

(c) 會計政策之變動

香港會計師公會頒佈了多項於本集團當前會計期間首次生效之《香港財務報告準則》修訂。該等修訂對本集團於當前或過往期間之業績及財務狀況之編製或呈列方式並無重大影響。

本集團並未採用任何於當前會計期間尚未生效之 新訂準則或詮釋。

(d) 附屬公司及非控股權益

附屬公司為本集團所控制之實體。當本集團從參與某實體之業務獲得或有權獲得可變回報,及有能力藉對實體行使其權力而影響該等回報,則本集團控制該實體。當評估本集團是否有權力時,只考慮具體權利(由本集團及其他人士持有)。

於附屬公司之投資由該控制權生效日期起至結束 日期止期間於綜合財務報表綜合入賬。集團內公司之間之結餘、交易及現金流量,以及集團內公司之間之交易所產生之任何未變現溢利,均於編 製綜合財務報表時全數撇銷。如無減值證據,集 團內公司之間之交易產生之未變現虧損按未變現 收益相同之方式撇銷。

財務報表附註

(Expressed in Hong Kong dollars unless otherwise indicated)(除另有説明外,以港幣計算)

1 Significant accounting policies (Continued)

(d) Subsidiaries and non-controlling interests

(Continued)

Non-controlling interests represent the equity in a subsidiary not attributable directly or indirectly to the Company, and in respect of which the Group has not agreed any additional terms with the holders of those interests which would result in the Group as a whole having a contractual obligation in respect of those interests that meets the definition of a financial liability. For each business combination, the Group can elect to measure any non-controlling interests either at fair value or at the non-controlling interests' proportionate share of the subsidiary's net identifiable assets.

Non-controlling interests are presented in the consolidated statement of financial position within equity, separately from equity attributable to the equity shareholders of the Company. Non-controlling interests in the results of the Group are presented on the face of the consolidated statement of profit or loss and the consolidated statement of profit or loss and other comprehensive income as an allocation of the total profit or loss and total comprehensive income for the year between non-controlling interests and the equity shareholders of the Company. Loans from holders of non-controlling interests and other contractual obligations towards these holders are presented as financial liabilities in the consolidated statement of financial position in accordance with notes 1(n) or (o) depending on the nature of the liability.

Changes in the Group's interests in a subsidiary that do not result in a loss of control are accounted for as equity transactions, whereby adjustments are made to the amounts of controlling and non-controlling interests within consolidated equity to reflect the change in relative interests, but no adjustments are made to goodwill and no gain or loss is recognised.

When the Group loses control of a subsidiary, it is accounted for as a disposal of the entire interest in that subsidiary, with a resulting gain or loss being recognised in profit or loss. Any interest retained in that former subsidiary at the date when control is lost is recognised at fair value and this amount is regarded as the fair value on initial recognition of a financial asset or, when appropriate, the cost on initial recognition of an investment in an associate or joint venture (see note 1(e)).

In the Company's statement of financial position, an investment in a subsidiary is stated at cost less impairment losses (see note 1(k)(ii)).

1 主要會計政策(續)

(d) 附屬公司及非控股權益(續)

非控股權益指非本公司直接或間接應佔之附屬公司股權,而本集團並未與有關權益持有人協定任何附加條款,令本集團整體對該等權益產生符合金融負債定義之合約義務。就各企業合併而言,本集團可選擇按公允值或非控股權益所佔附屬公司之可識別資產淨值之比例計量任何非控股權益。

非控股權益在綜合財務狀況表之權益部份內,與本公司股權持有人應佔權益分開呈列。非控股權益所佔本集團業績之權益在綜合損益表及綜合損益及其他全面收益表呈列,以顯示本年度之總溢利或虧損及全面收益總額於非控股權益與本公司股權持有人之間之分配。非控股權益持有人之貸款及該等持有人之其他合約責任乃按該筆負債之性質根據附註1(n)或(o)在綜合財務狀況表呈列為金融負債。

本集團不導致喪失控制權之附屬公司權益變動乃 以權益交易入賬,即只調整在綜合權益表內之控 股及非控股權益金額以反映相關權益變動,但不 調整商譽及確認盈虧。

當本集團喪失對附屬公司之控制權,將按出售該附屬公司之所有權益入賬,而所產生之盈虧於損益確認。任何於喪失控制權當日仍保留之該前附屬公司之權益乃按公允值確認,而此金額被視為初始確認金融資產之公允值,或(如適用)初始確認於聯營公司或合營公司之投資之成本(見附註1(e))。

本公司之財務狀況表所示於附屬公司之投資,是按成本值減去減值虧損後入賬(見附註1(k)(ii))。

(Expressed in Hong Kong dollars unless otherwise indicated) (除另有説明外,以港幣計算)

1 Significant accounting policies (Continued)

(e) Joint venture

A joint venture is an arrangement whereby the Group or Company and other parties contractually agree to share control of the arrangement, and have rights to the net assets of the arrangement.

An investment in a joint venture is accounted for in the consolidated financial statements under the equity method, unless it is classified as held for sale (or included in a disposal group that is classified as held for sale) (see note 1(x)). Under the equity method, the investment is initially recorded at cost, adjusted for any excess of the Group's share of the acquisition-date fair values of the investee's identifiable net assets over the cost of the investment (if any). Thereafter, the investment is adjusted for the post acquisition change in the Group's share of the investee's net assets and any impairment loss relating to the investment (see notes 1 (f) and (k)). Any acquisition-date excess over cost, the Group's share of the post-acquisition, post-tax results of the investees and any impairment losses for the year are recognised in the consolidated statement of profit or loss, whereas the Group's share of the post-acquisition post-tax items of the investees' other comprehensive income is recognised in the consolidated statement of profit or loss and other comprehensive income.

When the Group's share of losses exceeds its interest in the joint venture, the Group's interest is reduced to nil and recognition of further losses is discontinued except to the extent that the Group has incurred legal or constructive obligations or made payments on behalf of the investee. For this purpose, the Group's interest is the carrying amount of the investment under the equity method together with the Group's long-term interests that in substance form part of the Group's net investment in the joint venture.

Unrealised profits and losses resulting from transactions between the Group and its joint venture are eliminated to the extent of the Group's interest in the investee, except where unrealised losses provide evidence of an impairment of the asset transferred, in which case they are recognised immediately in profit or loss.

If an investment in a joint venture becomes an investment in an associate or vice versa, retained interest is not remeasured. Instead, the investment continues to be accounted for under the equity method.

In all other cases, when the Group ceases to have joint control over a joint venture, it is accounted for as a disposal of the entire interest in that investee, with a resulting gain or loss being recognised in profit or loss. Any interest retained in that former investee at the date when joint control is lost is recognised at fair value and this amount is regarded as the fair value on initial recognition of a financial asset.

In the Company's statement of financial position, investments in joint venture are stated at cost less impairment losses (see note 1(k)), unless classified as held for sale (or included in a disposal group that is classified as held for sale) (see note 1(x)).

1 主要會計政策(續)

(e) 合營公司

合營公司為本集團或本公司及其他人士按合約同 意下分配控制權及淨資產擁有權之安排。

除合營公司的投資被分類為持作出售外(或納入被分類為持作出售的出售組別)(見附註1(x)),於合營公司的投資是按權益法記入綜合財務報表,並且先以成本入賬,另調整本集團於購入後應額該投資的可辨別淨資產所超出成本之任何金額。往後,需調整在收購後本集團應佔該投資的減資值損失。任何超出收購日之成本、本集團應佔該投資的減資值與收購後和已除稅的業績及年度內的任何減值損失均在綜合損益表內確認,而本集團應佔該投資收購後和已除稅之其他全面收益項目則在綜合損益及其他全面收益表內確認。

當本集團對合營公司承擔的虧損額超過其所佔權 益時,本集團所佔權益便會減少至零,並且不再 確認額外虧損;但如本集團須履行法定或推定義 務,或代該投資作出付款則除外。就此而言,本 集團所佔權益是以按照權益法計算投資的賬面金 額,以及實質上構成本集團在合營公司投資淨額 一部分的長期權益。

本集團及其合營公司之間交易所產生的未變現損益,均按本集團於該投資所佔的權益比率抵銷; 但如有未變現虧損證明已轉讓資產出現減值,則 會即時在損益中確認。

如於一間合營公司之投資轉變為於一間聯營公司 之投資或反之亦然,其保留的權益不用重新計 量,而該投資將繼續採用權益法入賬。

在其他情況,當本集團喪失對合營公司之共同控制權,將按出售該投資之所有權益入賬,而所產生的盈虧確認於損益內。在喪失共同控制權時,保留於前度投資的任何權益按公允價值確認,而此金額被視為首次確認為金融資產的公允價值。

在本公司財務狀況表所示於合營公司的投資是按 成本減去減值虧損入賬(見附註 1(k)),惟獲分類 為持作出售(或納入分類為持作出售之出售組別) 之投資則另作別論(見附註1(x))。

財務報表附註

(Expressed in Hong Kong dollars unless otherwise indicated) (除另有説明外,以港幣計算)

1 Significant accounting policies (Continued)

(f) Goodwill

Goodwill represents the excess of:

- the aggregate of the fair value of the consideration transferred, the amount of any non-controlling interest in the acquiree and the fair value of the Group's previously held equity interest in the acquiree; over
- (ii) the net fair value of the acquiree's identifiable assets and liabilities measured as at the acquisition date.

When (ii) is greater than (i), then this excess is recognised immediately in profit or loss as a gain on a bargain purchase.

Goodwill is stated at cost less accumulated impairment losses. Goodwill arising on a business combination is allocated to each cash-generating unit, or groups of cash generating units, that is expected to benefit from the synergies of the combination and is tested annually for impairment (see note 1(k)(ii)).

On disposal of a cash generating unit during the year, any attributable amount of purchased goodwill is included in the calculation of the profit or loss on disposal.

(g) Investment properties

Investment properties are land and/or buildings which are owned or held under a leasehold interest (see note 1(j)) to earn rental income and/or for capital appreciation. These include land held for a currently undetermined future use and property that is being constructed or developed for future use as investment property.

Investment properties held under operating leases are accounted for as if they were held under a finance lease (see note 1(j)). Investment properties are stated in the statement of financial position at cost less accumulated depreciation and impairment losses (see note 1(k) (ii)).

Depreciation is calculated to write off the cost of investment properties using the straight-line method over the shorter of the unexpired term of lease and their estimated useful lives, being no more than 50 years.

The useful life of investment properties is reviewed annually.

Rental income from investment properties is accounted for as described in note 1(u)(iii).

1 主要會計政策(續)

(f) 商譽

商譽指:

- (i) 已轉讓代價之公允值、於被收購方任何非 控股權益金額與本集團先前持有被收購方 股本權益公允值之總和;超出
- (ii) 於收購日期計量之被收購方可識別資產及 負債之公允值淨額之部份。

倘第(ii)項高於第(i)項,該差額即時於損益確認為 議價收購之收益。

商譽按成本值減去累計減值虧損後列賬。企業合併產生之商譽分配至預計將會受惠於合併之協同作用之各現金產生單位或現金產生單位之組別,並於每年進行減值測試(見附註1(k)(ii))。

年內出售的現金產生單位,計算出售之損益時將 計入購入商譽之任何應佔金額。

(a) 投資物業

投資物業是指為賺取租金收入及/或為資本增值 而擁有或以租賃權益持有之土地及/或樓宇(見 附註1(j))。該等物業包括目前持有但未確定未來 用途之土地及興建中或已發展作未來投資物業用 途之物業。

根據經營租賃持有之投資物業乃按以融資租賃 (見附註1(j)) 持有般入賬。投資物業按成本值減 去累計折舊及減值虧損(見附註1(k)(ii)) 後於財務 狀況表列賬。

折舊乃將投資物業成本在未屆滿租賃期及其估計可使用年期(不超過50年)兩者中較短期間以直線法計算而撇銷。

本公司會每年檢討投資物業之可使用年期。

投資物業之租金收入乃按附註1(u)(iii)所述方式入 賬。 財務報表附註

(Expressed in Hong Kong dollars unless otherwise indicated) (除另有説明外,以港幣計算)

1 Significant accounting policies (Continued)

(h) Other property, plant and equipment

The following items of property, plant and equipment are stated in the statement of financial position at cost less accumulated depreciation and impairment losses (see note 1(k)(ii)):

- Freehold land and buildings;
- Land held under operating leases and buildings thereon, where the fair values of the leasehold interest in the land and buildings cannot be measured separately at the inception of the lease and the building is not clearly held under an operating lease (see note 1(j));
- Buildings held for own use which are situated on leasehold land, where the fair value of the building could be measured separately from the fair value of the leasehold land at the inception of the lease (see note 1(j)); and
- Other items of plant and equipment.

The cost of self-constructed items of property, plant and equipment includes the cost of materials, direct labour, the initial estimate, where relevant, of the costs of dismantling and removing the items and restoring the site on which they are located, and an appropriate proportion of production overheads and borrowing costs (see note 1(w)).

Gains or losses arising from the retirement or disposal of an item of property, plant and equipment are determined as the difference between the net disposal proceeds and the carrying amount of the item and are recognised in profit or loss on the date of retirement or disposal.

Depreciation is calculated to write off the cost of items of property, plant and equipment, less their estimated residual value, if any, using the straight line method over their estimated useful lives as follows:

- (i) Freehold land is not depreciated.
- (ii) Buildings situated on freehold land are depreciated over their estimated useful lives, being no more than 25 years.
- (iii) Leasehold land and buildings are depreciated over the shorter of the unexpired term of lease and their estimated useful lives, being no more than 50 years.
- (iv) Other plant and equipment:

Factory machinery and equipment 4-25 years Fixtures, furniture and office equipment 3-12 years Motor vehicles 4-10 years 1 主要會計政策(續)

(h) 其他物業、廠房及設備

下列物業、廠房及設備項目按成本值減去累計折舊及減值虧損(見附註1(k)(ii))後於財務狀況表列賬:

- 永久業權之土地及樓宇;
- 根據經營租賃持有之土地及建於其上之樓宇,而有關土地及樓宇之租賃權益之公允值無法於租賃開始時分開計量,以及有關樓宇並非清楚地根據經營租賃持有(見附註1(j));
- 位於租賃土地而持作自用之樓宇,而樓宇 之公允值可於租賃開始時與租賃土地之公 允值分開計量(見附註1(j));及
- 其他廠房及設備項目。

物業、廠房及設備等自建項目之成本包括材料、 直接勞工、初始估計之成本、(如相關)拆除及移 除建築物及重置建築物所在土地之成本,以及生 產成本及借貸成本之適當部份(見附註1(w))。

報廢或出售物業、廠房及設備項目所產生之盈虧 為出售該項目所得款項淨額與該項目賬面值之差 額,並於報廢或出售當日在損益內確認。

折舊乃按物業、廠房及設備項目之成本減去其估計剩餘價值(如有),在其估計可使用年期採用直線法以下列方式撇銷計算:

- (i) 永久業權之土地並無折舊。
- (ii) 於永久業權之土地上之樓宇以不超過25年 之估計可使用年期折舊。
- (iii) 租賃土地及樓宇按未屆滿租賃期及估計可 使用年期(不超過50年)兩者中之較短者折 舊。
- (iv) 其他廠房及設備:

工廠機器及設備 4-25年 裝置、傢俬及辦公室設備 3-12年 汽車 4-10年

財務報表附註

(Expressed in Hong Kong dollars unless otherwise indicated) (除另有説明外,以港幣計算)

1 Significant accounting policies (Continued)

(h) Other property, plant and equipment

(Continued)

No provision for depreciation is made for construction in progress until such time when the assets are substantially completed and ready for use.

Where parts of an item of property, plant and equipment have different useful lives, the cost of the item is allocated on a reasonable basis between the parts and each part is depreciated separately.

Both the useful life of an asset and its residual value, if any, are reviewed annually.

(i) Intangible assets (other than goodwill)

Intangible assets that are acquired by the Group are stated at cost less accumulated amortisation (where the estimated useful life is finite) and impairment losses (note 1(k)(ii)).

Amortisation of intangible assets with finite useful lives is charged to profit or loss on a straight-line basis over the assets' estimated useful lives. The following intangible assets with finite useful lives are amortised from the date they are available for use and their estimated useful lives are as follows:

Brand nameCustomer list7 years

Both the period and method of amortisation are reviewed annually.

1 主要會計政策(續)

(h) 其他物業、廠房及設備(續)

直至有關資產已大致完成及可供使用前,並無就 在建工程作出折舊撥備。

倘一項物業、廠房及設備中之各部份有不同之可 使用年期,該項目之成本將合理地分配至各部 份,而各部份則獨立計提折舊。

資產之可使用年期及其剩餘價值(如有)將於每 年檢討。

(i) 無形資產(商譽除外)

本集團收購之無形資產按成本值減去累計攤銷 (倘估計可使用年期有限)及減值虧損後列賬(附 註1(k)(ii))。

具有有限可使用年期之無形資產攤銷於資產估計可使用年期內以直線法於損益內扣除。下列具有有限可使用年期之無形資產自其可供使用當日起攤銷,其估計可使用年期如下:

- 品牌名稱 20年 - 客戶名單 7年

攤銷之期間及方法均於每年檢討。

財務報表附註

(Expressed in Hong Kong dollars unless otherwise indicated) (除另有説明外,以港幣計算)

1 Significant accounting policies (Continued)

(i) Leased assets

An arrangement, comprising a transaction or a series of transactions, is or contains a lease if the Group determines that the arrangement conveys a right to use a specific asset or assets for an agreed period of time in return for a payment or a series of payments. Such a determination is made based on an evaluation of the substance of the arrangement and is regardless of whether the arrangement takes the legal form of a lease.

(i) Classification of assets leased to the Group

Assets that are held by the Group under leases which transfer to the Group substantially all the risks and rewards of ownership are classified as being held under finance leases. Leases which do not transfer substantially all the risks and rewards of ownership to the Group are classified as operating leases, with the following exceptions:

- Property held under operating leases that would otherwise meet the definition of an investment property is classified as investment property on a property-by-property basis and, if classified as investment property, is accounted for as if held under a finance lease (see note 1(g)); and
- Land held for own use under an operating lease, the fair value of which cannot be measured separately from the fair value of a building situated thereon at the inception of the lease, is accounted for as being held under a finance lease, unless the building is also clearly held under an operating lease. For these purposes, the inception of the lease is the time that the lease was first entered into by the Group, or taken over from the previous lessee.

(ii) Assets acquired under finance leases

Where the Group acquires the use of assets under finance leases, the amounts representing the fair value of the leased assets, or, if lower, the present value of the minimum lease payments, of such assets are recognised as property, plant and equipment and the corresponding liabilities, net of finance charges, are recorded as obligations under finance leases. Depreciation is provided at rates which write off the cost of the assets over the term of the relevant lease or, over the shorter of the unexpired term of lease and their estimated useful lives, being no more than 50 years, or where it is likely the Group will obtain ownership of the asset, the life of the asset, as set out in note 1(g) and note 1(h).

Impairment losses are accounted for in accordance with the accounting policy as set out in note 1(k)(ii). Finance charges implicit in the lease payments are charged to profit or loss over the period of the leases so as to produce an approximately constant periodic rate of charge on the remaining balance of the obligations for each accounting period.

1 主要會計政策(續)

(i) 租賃資產

(倘本集團確定協議(由一宗交易或一系列交易組成)具有在協定期限內通過支付一筆或一系列款項,從而獲得使用某一特定資產或多項資產之權利,則該協議為租賃或包括租賃。該釐定乃根據安排之內容評估而作出,而不論安排是否具備租賃之法律形式。

(i) 本集團租賃資產之分類

若本集團根據租賃持有資產,而有關租賃將擁有 該資產之絕大部份風險及報酬轉予本集團,有關 資產歸類為根據融資租賃持有之資產。並未將擁 有資產之絕大部份風險及報酬轉予本集團之租 賃,則歸類為經營租賃,惟下列兩項除外:

- 以經營租賃持有但在其他方面均符合投資物業定義之物業,會按每項物業之基準歸類為投資物業,而倘若歸類為投資物業,則會如以融資租賃持有般入賬(見附註1(g));及
- 以經營租賃持有作自用,但無法在租賃開始時將土地之公允值與建於其上之樓宇之公允值分開計量之土地是按以融資租賃持有方式入賬,惟清楚地以經營租賃持有之樓宇除外。就此而言,租賃之開始時間是指本集團首次訂立租賃時,或自前承租人接收樓宇時。

(ii) 以融資租賃購入之資產

倘若本集團乃以融資租賃取得資產之使用,便會將相當於租賃資產公允值或該等資產之最低租赁付款現值(如為較低之數額)計入物業、廠房及設備,而相應負債(不計財務費用)則入賬列為融資租賃之債務。折舊乃按於相關租賃期或相關資產之未屆滿租賃期及其估計可使用年期(不超過50年)兩者之中較短者撇銷資產成本之比率作出撥備,或倘本集團有可能將獲得資產擁有權,則為資產可用年限,詳見附註1(g)及附註1(h)。

減值虧損會根據附註1(k)(ii)所載之會計政策入 賬。租賃付款內含之財務費用會自租賃期內之損 益扣除,以使每個會計期間債務餘額之定期定額 扣減比率大致上相同。

財務報表附註

(Expressed in Hong Kong dollars unless otherwise indicated) (除另有説明外,以港幣計算)

1 Significant accounting policies (Continued)

(j) Leased assets (Continued)

(iii) Operating lease charges

Where the Group has the use of assets held under operating leases, payments made under the leases are charged to profit or loss in equal instalments over the accounting periods covered by the lease term, except where an alternative basis is more representative of the pattern of benefits to be derived from the leased asset.

Lease incentives received are recognised in profit or loss as an integral part of the aggregate net lease payments made. Contingent rentals are charged to profit or loss in the accounting period in which they are incurred.

The cost of acquiring land held under an operating lease is amortised on a straight-line basis over the period of the lease term except where the property is classified as an investment property (see note 1(g)). Impairment losses are recognised in accordance with the accounting policy set out in note 1(k)(ii).

(k) Impairment of assets

(i) Impairment of financial assets

Financial assets that are stated at cost or amortised cost are reviewed at the end of each reporting period to determine whether there is objective evidence of impairment. Objective evidence of impairment includes observable data that comes to the attention of the Group about one or more of the following loss events:

- significant financial difficulty of the debtor;
- a breach of contract, such as a default or delinquency in interest or principal payments;
- it becoming probable that the debtor will enter bankruptcy or other financial reorganisation; and
- significant changes in the technological, market, economic or legal environment that have an adverse effect on the debtor.

1 主要會計政策(續)

(j) 租賃資產(續)

(iii) 經營租賃費用

倘若本集團乃以經營租賃使用資產,則根據租賃 支付之款項於租賃期所涵蓋之會計期間內,以等 額在損益內扣除,惟倘有其他基準能更清楚地反 映租賃資產所產生之收益模式則除外。

已收租賃獎勵均在損益中確認為已付租賃淨付款 總額之組成部份。或然租金於其產生之會計期間 自損益扣除。

根據經營租賃購入之土地之成本,乃以直線法按租賃期攤銷,惟物業被劃分為投資物業則除外(見附註1(g))。減值虧損根據附註1(k)(ii)所載之會計政策確認。

(k) 資產減值

(i) 金融資產減值

按成本值或攤銷成本列賬之金融資產於各報告期 末進行檢討,以確定是否出現減值之客觀證據。 減值之客觀證據包括本集團注意到以下一項或多 項虧損事項之顯著數據:

- 債務人有重大財務困難;
- 違反合約,如拖欠利息或本金還款;
- 債務人可能破產或進行其他財務重組;及
- 科技、市場、經濟或法律環境有重大改變 以致對債務人造成不利影響。

財務報表附註

(Expressed in Hong Kong dollars unless otherwise indicated) (除另有説明外,以港幣計算)

1 Significant accounting policies (Continued)

- (k) Impairment of assets (Continued)
- (i) Impairment of financial assets (Continued)

If any such evidence exists, any impairment loss is determined and recognised as follows:

For trade and other receivables carried at cost or amortised cost, the impairment loss is measured as the difference between the asset's carrying amount and the present value of estimated future cash flows, discounted at the financial asset's original effective interest rate (i.e. the effective interest rate computed at initial recognition of the assets), where the effect of discounting is material. This assessment is made collectively where these financial assets share similar risk characteristics, such as similar past due status, and have not been individually assessed as impaired. Future cash flows for financial assets which are assessed for impairment collectively are based on historical loss experience for assets with credit risk characteristics similar to the collective group.

If in a subsequent period the amount of an impairment loss decreases and the decrease can be linked objectively to an event occurring after the impairment loss was recognised, the impairment loss is reversed through profit or loss. A reversal of an impairment loss shall not result in the asset's carrying amount exceeding that which would have been determined had no impairment loss been recognised in prior years.

Impairment losses are written off against the corresponding assets directly, except for impairment losses recognised in respect of trade debtors and bills receivable included within trade and other receivables, whose recovery is considered doubtful but not remote. In this case, the impairment losses for doubtful debts are recorded using an allowance account. When the Group is satisfied that recovery is remote, the amount considered irrecoverable is written off against trade debtors and bills receivable directly and any amounts held in the allowance account relating to that debt are reversed. Subsequent recoveries of amounts previously charged to the allowance account are reversed against the allowance account. Other changes in the allowance account and subsequent recoveries of amounts previously written off directly are recognised in profit or loss.

1 主要會計政策(續)

- (k) 資產減值(續)
- (i) 金融資產減值(續)

倘有任何該等證據存在,則任何減值虧損按下列 方式釐定及確認:

- 就按成本或攤銷成本列賬之應收賬款及其 他應收款而言,如折現之影響屬重大,則 減值虧損按資產之賬面值與使用金融資產 之原訂實際利率(即初始確認該等資產時計 算之實際利率)而折現之估計未來現金流量 之現值之間之差額計量。如該等金融資產 具備類似之風險特徵,例如類似之逾期情 況及並未個別被評估為減值,則有關之評 估會共同進行。金融資產之未來現金流量 會根據與該等資產具有類似信貸風險特徵 資產之過往虧損情況共同評估減值。

> 倘減值虧損之金額於往後期間減少,而有 關減少可客觀地與確認減值虧損後發生之 事件有聯繫,則減值虧損於損益撥回。撥 回減值虧損不應引致資產之賬面值高於假 若過往年度並無確認減值虧損時原應釐定 之金額。

減值虧損直接與相應資產撇銷,惟就列於應收賬款及其他應收款中之應收賬款及應收票據所確認之減值虧損,其收回情況屬存疑而不渺茫者,則作別論。在此情況下,呆壞賬之減值虧損透過撥備賬記錄。當本集團信納收回機會渺茫,被視為無法收回之金額會直接在應收賬款及應收票據會被撥回。其後若收回之前已在撥備賬中扣除之金額,則會在撥備賬中撥回。撥備賬內之其他變動及其後收回之前已直接撇銷之金額於損益內確認。

財務報表附註

(Expressed in Hong Kong dollars unless otherwise indicated) (除另有説明外,以港幣計算)

1 Significant accounting policies (Continued)

(k) Impairment of assets (Continued)

(ii) Impairment of other assets

Internal and external sources of information are reviewed at the end of each reporting period to identify indications that the following assets may be impaired or, except in the case of goodwill, an impairment loss previously recognised no longer exists or may have decreased:

- interests in leasehold land held for own use under operating leases;
- investment properties;
- other property, plant and equipment;
- intangible assets;
- goodwill; and
- investment in subsidiaries in the Company's statement of financial position.

If any such indication exists, the asset's recoverable amount is estimated. In addition, for goodwill, the recoverable amount is estimated annually whether or not there is any indication of impairment.

Calculation of recoverable amount

The recoverable amount of an asset is the greater of its fair value less costs of disposal and value in use. In assessing value in use, the estimated future cash flows are discounted to their present value using a pre-tax discount rate that reflects current market assessments of time value of money and the risks specific to the asset. Where an asset does not generate cash inflows largely independent of those from other assets, the recoverable amount is determined for the smallest group of assets that generates cash inflows independently (i.e. a cashgenerating unit).

Recognition of impairment losses

An impairment loss is recognised in profit or loss if the carrying amount of an asset, or the cash-generating unit to which it belongs, exceeds its recoverable amount. Impairment losses recognised in respect of cash-generating units are allocated first to reduce the carrying amount of any goodwill allocated to the cash-generating unit (or group of units) and then, to reduce the carrying amount of the other assets in the unit (or group of units) on a pro rata basis, except that the carrying value of an asset will not be reduced below its individual fair value less costs of disposal (if measurable), or value in use (if determinable).

1 主要會計政策(續)

(k) 資產減值(續)

(ii) 其他資產之減值

本集團於每個報告期末檢討內部及外間資料來源,以確定下列資產有否出現減值跡象,或過往已確認之減值虧損不再存在或已減少(商譽除外):

- 根據經營租賃持有作自用之租賃土地權益;
- 投資物業;
- 其他物業、廠房及設備;
- 無形資產;
- 商譽;及
- 於本公司財務狀況表的附屬公司之投資。

倘有任何減值跡象,則會估計該項資產之可收回 金額。此外,就商譽而言,不論是否有任何減值 跡象存在,亦於每年估計其可收回金額。

- 計算可收回金額

資產之可收回金額為其公允值減去出售成本及使用價值兩者中之較高者。於評估估 用價值時,會使用除稅前折現率將估計未來現金流量折現至其現值。該折現率反映市場當時所評估之貨幣時間價值和該資產所產生之現金流入基本上不能獨立於其他資產所產生之現金流入,則就獨立產生現金流入之最小資產組合(即現金產生單位)釐定可收回金額。

- 確認減值虧損

資產或其所屬之現金產生單位之賬面值高於其可收回金額時,則會於損益確認減值虧損。就現金產生單位確認之減值虧損會首先分配予削減已分配至該現金產生單位(或一組單位)之任何商譽之賬面值,然後按比例削減該單位(或一組單位)內其他資產之賬面值,惟資產賬面值不可下調至低於其個別公允值減去出售成本(如能計量)或使用價值(如能釐定)。

財務報表附註

(Expressed in Hong Kong dollars unless otherwise indicated) (除另有説明外,以港幣計算)

1 Significant accounting policies (Continued)

(k) Impairment of assets (Continued)

- (ii) Impairment of other assets (Continued)
- Reversals of impairment losses

In respect of assets other than goodwill, an impairment loss is reversed if there has been a favourable change in the estimates used to determine the recoverable amount. An impairment loss in respect of goodwill is not reversed.

A reversal of an impairment loss is limited to the asset's carrying amount that would have been determined had no impairment loss been recognised in prior years. Reversals of impairment losses are credited to profit or loss in the year in which the reversals are recognised.

(l) Inventories

Inventories are carried at the lower of cost and net realisable value.

Cost is calculated using the first-in, first-out method and comprises all costs of purchase, costs of conversion and other costs incurred in bringing the inventories to their present location and condition.

Net realisable value is the estimated selling price in the ordinary course of business less the estimated costs of completion and the estimated costs necessary to make the sale.

When inventories are sold, the carrying amount of those inventories is recognised as an expense in the period in which the related revenue is recognised. The amount of any write-down of inventories to net realisable value and all losses of inventories are recognised as an expense in the period the write-down or loss occurs. The amount of any reversal of any write-down of inventories is recognised as a reduction in the amount of inventories recognised as an expense in the period in which the reversal occurs.

(m) Receivables

Receivables are initially recognised at fair value and thereafter stated at amortised cost using the effective interest method, less allowance for impairment of doubtful debts (see note 1(k)(i)), except where the receivables are interest-free loans made to related parties without any fixed repayment terms or the effect of discounting would be immaterial. In such cases, the receivables are stated at cost less allowance for impairment of doubtful debts.

(n) Interest-bearing borrowings

Interest-bearing borrowings are recognised initially at fair value less attributable transaction costs. Subsequent to initial recognition, interest-bearing borrowings are stated at amortised cost with any difference between the amount initially recognised and redemption value being recognised in profit or loss over the period of the borrowings, together with any interest and fees payable, using the effective interest method.

1 主要會計政策(續)

- (k) 資產減值(續)
- (ii) 其他資產之減值(續)
- 減值虧損撥回

就商譽以外之資產而言,倘用以釐定可收 回金額之估計發生有利變動,則會將減值 虧損撥回。商譽之減值虧損不可撥回。

所撥回之減值虧損僅限於倘若並無於過往 年度確認減值虧損而可釐定之資產賬面 值。所撥回之減值虧損在確認撥回之年度 內計入損益。

(I) 存貨

存貨按成本值及可變現淨值兩者中之較低者入 賬。

成本值乃以先入先出方法計算,並包括所有購貨 成本、加工成本及將存貨運往其現時地點及達至 現有狀態之其他成本。

可變現淨值指正常業務過程中之估計售價減去完成交易之估計成本及進行銷售所需之估計成本。

出售存貨時,其賬面值於有關收入確認期內確認 為開支。任何存貨金額撇減至可變現淨值及存貨 之所有虧損均於撇減或虧損之發生期內確認為開 支。倘存貨之撇減出現任何撥回,則於撥回出現 期內將費用作減額確認。

(m) 應收款

應收款之初值按公允值確認,其後則以實際利率 法按攤銷成本減去呆壞賬減值撥備(見附註1(k) (i))後所得數額入賬,惟倘若應收款為借予關連 人士且無任何固定償還年期之免息貸款,或折現 影響輕微者則除外。在該等情況下,應收款會按 成本值減去呆壞賬減值撥備後之所得數額入賬。

(n) 附息借貸

附息借貸之初值按公允值扣除應佔交易成本後確認。首次確認後,附息借貸將按攤銷成本入賬, 而最初確認金額與贖回值之間之任何差額則以實 際利率法於借貸期內連同任何應付利息及費用於 損益內確認。

財務報表附註

(Expressed in Hong Kong dollars unless otherwise indicated) (除另有説明外,以港幣計算)

1 Significant accounting policies (Continued)

(o) Payables

Payables are initially recognised at fair value. Except for financial guarantee liabilities measured in accordance with note 1(s)(i), payables are subsequently stated at amortised cost unless the effect of discounting would be immaterial, in which case they are stated at cost.

(p) Cash and cash equivalents

Cash and cash equivalents comprise cash at bank and on hand, demand deposits with banks and other financial institutions, and short-term, highly liquid investments that are readily convertible into known amounts of cash and which are subject to an insignificant risk of changes in value, having been within three months of maturity at acquisition.

(q) Employee benefits

(i) Short term employee benefits and contributions to defined contribution retirement plans

Salaries, annual bonuses, paid annual leave, contributions to defined contribution retirement plans and the cost of non-monetary benefits are accrued in the year in which the associated services are rendered by employees. Where payment or settlement is deferred and the effect would be material, these amounts are stated at their present values.

(ii) Defined benefit retirement plan obligations

The Group's net obligation in respect of defined benefit retirement plans is calculated by estimating the amount of future benefit that employees have earned in return for their services in the current and prior periods; that benefit is discounted to determine the present value and the fair value of any plan assets is deducted. The calculation is performed by a qualified actuary using the projected unit credit method.

Service cost and net interest expense/(income) on the net defined benefit liability/(asset) are recognised in profit and loss and allocated by function as part of "cost of sales", "marketing, selling and distribution expenses", "administrative expenses" or "other operating expenses". Current service cost is measured as the increase in the present value of the defined benefit obligation resulting from employee service in the current period. When the benefits of a plan are changed, or when a plan is curtailed, the portion of the changed benefit related to past service by employees, or the gain or loss on curtailment, is recognised as an expense in profit and loss at the earlier of when the plan amendment or curtailment occurs and when related restructuring costs or termination benefits are recognised. Net interest expense/(income) for the period is determined by applying the discount rate used to measure the defined benefit obligation at the beginning of the reporting period to the net defined benefit liability/(asset). The discount rate is the yield at the end of the reporting period on high quality corporate bonds that have maturity dates approximating the terms of the group's obligations.

1 主要會計政策(續)

(o) 應付款

應付款之初值按公允值確認。除根據附註1(s)(i) 計量之財務擔保負債外,應付款其後按攤銷成本 入賬,但如折現影響輕微,則按成本值入賬。

(p) 現金及現金等值項目

現金及現金等值項目包括銀行結存及庫存現金、 存於銀行及其他財務機構之活期存款及短期而高 流動性之投資,此等投資可隨時兑換為已知金額 之現金,且所須承受之價值波動風險不大,而兑 換期乃購入日起計三個月內。

(q) 僱員福利

(i) 短期僱員福利及向界定供款退休計 劃之供款

薪酬、年終花紅、有薪年假、向界定供款退休計劃之供款及非金錢福利之成本均於僱員提供有關服務之年度累計。倘延遲付款或結算並構成重大影響,則有關金額按其現值入賬。

(ii) 界定福利退休計劃承擔

本集團就界定福利退休計劃所承擔之責任淨額, 乃透過估計僱員於當前及過往期間以提供服務所 賺取之未來利益金額而計算;在釐定現值時該項 利益須予以折現,並扣除任何計劃資產之公允 值。計算工作由合資格精算師採用預計單位信貸 法進行。

界定福利負債/(資產)淨額之服務成本及利息費用/(收入)淨額於損益確認,並按功能劃撥為「銷售成本」、「推廣、銷售及分銷費用」或「其他經營費用」之一部份。現有服務成本按本期間僱員服務所產生之界定福利責任現值之增加計量。倘計劃之福利出現變動或有關縮減之盈虧於計劃作出修訂或縮減時或計劃縮減之盈虧於計劃作出修訂或縮減時或之額,則有關僱員以往服務之福利之變動或有關縮減之盈虧於計劃作出修訂或縮減時改於損益確認為開支。期內利息費用/(收較早者為)於損益確認為開支。期內利息費用/(收於)對類別逐過將計量報告期初界定福利責任所採用之抵受。折現率為優質公司債券(到期日與本集團履行責任之期限相近)於匯報日之收益率。

財務報表附註

(Expressed in Hong Kong dollars unless otherwise indicated)(除另有説明外,以港幣計算)

1 Significant accounting policies (Continued)

(q) Employee benefits (Continued)

(ii) Defined benefit retirement plan obligations (Continued)

Remeasurements arising from defined benefit retirement plans are recognised in other comprehensive income and reflected immediately in retained earnings. Remeasurements comprise actuarial gains and losses, the return on plan assets (excluding amounts included in net interest on the net defined benefit liability/ (asset)) and any change in the effect of the asset ceiling (excluding amounts included in net interest on the net defined benefit liability/ (asset)).

(iii) Long service payments obligation

The Group's net obligation in respect of lump sum long service amounts payable on cessation of employment in certain circumstances under the Hong Kong Employment Ordinance is the amount of future benefit that employees have earned in return for their services in the current and prior periods; that benefit is discounted to determine the present value and reduced by entitlements accrued under the Group's retirement plans that are attributable to contributions made by the Group. The discount rate is the yield at the end of the reporting period on high quality corporate bonds that have maturity dates approximating the terms of the Group's obligation. The obligation is calculated by a qualified actuary using the projected unit credit method.

(iv) Share-based payments

The fair value of share options granted to employees is recognised as an employee cost with a corresponding increase in the share-based compensation reserve within equity. The fair value is measured at grant date using the binomial lattice model, taking into account the terms and conditions upon which the options were granted. Where the employees have to meet vesting conditions before becoming unconditionally entitled to the options, the total estimated fair value of the options is spread over the vesting period, taking into account the probability that the options will vest.

During the vesting period, the number of share options that is expected to vest is reviewed. Any resulting adjustment to the cumulative fair value recognised in prior years is charged/credited to the profit or loss for the year of the review, unless the original employee expenses qualify for recognition as an asset, with a corresponding adjustment to the share-based compensation reserve. On vesting date, the amount recognised as an expense is adjusted to reflect the actual number of options that vest (with a corresponding adjustment to the share-based compensation reserve) except where forfeiture is only due to not achieving vesting conditions that relate to the market price of the Company's shares. The equity amount is recognised in the share-based compensation reserve until either the option is exercised (when it is included in the amount recognised in share capital for the shares issued) or the option expires (when it is released directly to retained profits).

1 主要會計政策(續)

(q) 僱員福利(續)

(ii) 界定福利退休計劃承擔(續)

界定福利退休計劃產生之重新計量於其他全面收益內確認並即時於保留盈利內反映。重新計量包括精算損益、計劃資產收益(不包括計入界定福利負債/(資產)淨額之利息淨額之金額)及資產上限引致之任何變動(不包括計入界定福利負債/(資產)淨額之利息淨額之金額)。

(iii) 長期服務金承擔

本集團就香港《僱傭條例》須在若干情況下於終止僱用僱員時一筆過支付之長期服務金所承擔之責任淨額,為僱員於當前及過往期間以提供服務所賺取之未來利益金額;在釐定現值時該項利益須予以折現,並扣除根據本集團之退休計劃累計之權益(屬於本集團作出之供款)。折現率為優質公司債券(到期日與本集團履行責任之期限相近)於匯報日之收益率。有關責任由合資格精算師採用預計單位信貸法計算。

(iv) 以股份為基礎之付款

授予僱員之購股權之公允值乃確認為僱員成本,並相應增加權益項下之股份基礎補償儲備。公允值乃於授出日期使用二項式點陣模式計量,並計及授出購股權之條款及條件。若僱員須符合歸屬條件後方可無條件享有購股權,則購股權之估計公允值總額會在歸屬期間攤分,並計及購股權將會歸屬之可能性。

於歸屬期間,本公司會檢討預期將歸屬之購股權數目。於過往年度確認之任何累計公允值調整會在檢討年度從損益扣除/計入損益(除非原有僱員開支合資格確認為資產),並相應調整以股份為基礎之補償儲備。於歸屬日期,確認為開支之數則人類,惟只因未能達到與本公司股份市價額別數則。權益金額內,惟只因未能達到與本公司股份市價額別數數,惟只因未能達到與本公司股份市價額別數數數屬條件而導致被沒收則除外。權益金額內於以股份為基礎之補償儲備確認,直至購股權獲可使(此時有關金額計入於已發行股份之股本中確認之金額)或購股權屆滿(此時有關金額直接撥至保留溢利)為止。

財務報表附註

(Expressed in Hong Kong dollars unless otherwise indicated) (除另有説明外,以港幣計算)

1 Significant accounting policies (Continued)

(r) Income tax

- (i) Income tax for the year comprises current tax and movements in deferred tax assets and liabilities. Current tax and movements in deferred tax assets and liabilities are recognised in profit or loss except to the extent that they relate to items recognised in other comprehensive income or directly in equity, in which case the relevant amounts of tax are recognised in other comprehensive income or directly in equity, respectively.
- (ii) Current tax is the expected tax payable on the taxable income for the year, using tax rates enacted or substantively enacted at the end of the reporting period, and any adjustment to tax payable in respect of previous years.
- (iii) Deferred tax assets and liabilities arise from deductible and taxable temporary differences respectively, being the differences between the carrying amounts of assets and liabilities for financial reporting purposes and their tax bases. Deferred tax assets also arise from unused tax losses and unused tax credits.

Apart from certain limited exceptions, all deferred tax liabilities and all deferred tax assets to the extent that it is probable that future taxable profits will be available against which the asset can be utilised, are recognised. Future taxable profits that may support the recognition of deferred tax assets arising from deductible temporary differences include those that will arise from the reversal of existing taxable temporary differences, provided those differences relate to the same taxation authority and the same taxable entity, and are expected to reverse either in the same period as the expected reversal of the deductible temporary difference or in periods into which a tax loss arising from the deferred tax asset can be carried back or forward. The same criteria are adopted when determining whether existing taxable temporary differences support the recognition of deferred tax assets arising from unused tax losses and credits, that is, those differences are taken into account if they relate to the same taxation authority and the same taxable entity, and are expected to reverse in a period, or periods, in which the tax loss or credit can be utilised.

The limited exceptions to recognition of deferred tax assets and liabilities are those temporary differences arising from goodwill not deductible for tax purposes, the initial recognition of assets or liabilities that affect neither accounting nor taxable profit (provided they are not part of a business combination), and temporary differences relating to investments in subsidiaries to the extent that, in the case of taxable differences, the Group controls the timing of the reversal and it is probable that the differences will not reverse in the foreseeable future, or in the case of deductible differences, unless it is probable that they will reverse in the future.

1 主要會計政策(續)

(r) 所得税

- (i) 年內所得稅包括本期稅項及遞延稅項資產 和負債之變動。本期稅項及遞延稅項資產 和負債之變動於損益中確認,惟與於其他 全面收益或直接於權益確認之項目相關者 除外,在此情況下,相關稅額分別於其他 全面收益或直接於權益中確認。
- (ii) 本期税項是按年內應課税收入以匯報日已 生效或實際上已生效之税率計算之預期應 付税項,加過往年度應付税項之任何調整。
- (iii) 遞延税項資產及負債分別由可抵扣及應課 税暫時差異產生。暫時差異是指資產及負 債按財務申報目的之賬面值與稅務基礎之 間之差異。遞延税項資產亦由未動用之稅 務虧損及未動用之稅款抵免產生。

除了若干有限之例外情況,所有遞延税項 負債及所有遞延税項資產 (只限於很可能獲 得能動用該資產來抵扣之未來應課税溢利) 均予確認。支持確認由可抵扣暫時差異所 產生遞延税項資產之未來應課税溢利包括 因撥回現有應課税暫時差異而產生之數額; 但該等撥回之差異必須與同一税務機關及 同一應課税實體有關,並預期在可抵扣暫 時差異預計撥回之同一期間或遞延税項資 產所產生稅務虧損可向後期或向前期結轉 之期間內撥回。在決定現有應課税暫時差 異是否支持確認由未動用税務虧損和抵免 所產生之遞延税項資產時,亦會採用同一 準則,即差異是否與同一稅務機關及同一 應課税實體有關,並是否預期在能夠使用 税務虧損或抵免之同一期間內撥回。

不確認為遞延税項資產和負債之暫時性差 異是產生自以下有限之例外情況:不可扣 税之商譽;不影響會計或應課税溢利之資 產或負債之初始確認(如屬企業合併之一部 份則除外);以及投資附屬公司相關之暫時 差異(如屬應課税差異,只限於本集團可以 控制撥回之時間,且差異不大可能在可預 見之將來撥回;或如屬可抵扣差異,則只 限於很可能在將來撥回之差異)。

財務報表附註

(Expressed in Hong Kong dollars unless otherwise indicated) (除另有説明外,以港幣計算)

1 Significant accounting policies (Continued)

- (r) Income tax (Continued)
- (iii) (Continued)

The amount of deferred tax recognised is measured based on the expected manner of realisation or settlement of the carrying amount of the assets and liabilities, using tax rates enacted or substantively enacted at the end of the reporting period. Deferred tax assets and liabilities are not discounted.

The carrying amount of a deferred tax asset is reviewed at the end of each reporting period and is reduced to the extent that it is no longer probable that sufficient taxable profits will be available to allow the related tax benefit to be utilised. Any such reduction is reversed to the extent that it becomes probable that sufficient taxable profits will be available.

- (iv) Additional income taxes that arise from the distribution of dividends are recognised when the liability to pay the related dividends is recognised.
- (v) Current tax balances and deferred tax balances, and movements therein, are presented separately from each other and are not offset. Current tax assets are offset against current tax liabilities, and deferred tax assets against deferred tax liabilities, if the Group has the legally enforceable right to set off current tax assets against current tax liabilities and the following additional conditions are met:
 - in the case of current tax assets and liabilities, the Group intends either to settle on a net basis, or to realise the asset and settle the liability simultaneously; or
 - in the case of deferred tax assets and liabilities, if they relate to income taxes levied by the same taxation authority on either:
 - the same taxable entity; or
 - different taxable entities, which, in each future period in which significant amounts of deferred tax liabilities or assets are expected to be settled or recovered, intend to realise the current tax assets and settle the current tax liabilities on a net basis or realise and settle simultaneously.

1 主要會計政策(續)

- (r) 所得税(續)
- (iii) (續)

已確認之遞延税項金額是按照資產及負債 賬面值之預期變現或清償方式,以匯報日 已頒佈或實際上已頒佈之税率計量。遞延 税項資產及負債均不進行折現計算。

於每個匯報日本集團會對遞延稅項資產之 賬面值作出審閱,倘預期不再有足夠應課 税溢利以實現將動用之相關稅務利益,則 有關資產賬面值將予以扣減。任何被扣減 之數額在預期可取得足夠應課稅溢利時予 以撥回。

- (iv) 股息分派產生之額外所得稅於支付相關股息負債確認時確認。
- (v) 現期税項結餘及遞延税項結餘以及其變動 會分開呈列,而且不予抵銷。現期及遞延 税項資產只會在本集團有合法可強制執行 權利以現期税項資產抵銷現期税項負債, 並且符合以下附帶條件之情況下,才可以 分別抵銷現期及遞延税項負債:
 - 就現期稅項資產及負債而言,本集團 計劃按淨額基準結算,或在變現資產 之同時清償負債;或
 - 就遞延稅項資產及負債而言,該等資 產及負債必須與同一稅務機關就以下 其中一項徵收之所得稅有關:
 - 同一應課税實體;或
 - 不同之應課税實體。該等實體 擬在預期有大額遞延稅項負債 需要清償或遞延稅項資產可以 收回之每個未來期間,按淨額 基準變現現期稅項資產及清償 現期稅項負債,或在變現資產 之同時清償負債。

財務報表附註

(Expressed in Hong Kong dollars unless otherwise indicated) (除另有説明外,以港幣計算)

1 Significant accounting policies (Continued)

(s) Financial guarantees issued, provisions and contingent liabilities

(i) Financial quarantees issued

Financial guarantees are contracts that require the issuer (i.e. the guarantor) to make specified payments to reimburse the beneficiary of the guarantee (the "holder") for a loss the holder incurs because a specified debtor fails to make payment when due in accordance with the terms of a debt instrument.

Where the Group issues a financial guarantee, the fair value of the quarantee is initially recognised as deferred income within trade and other payables. The fair value of financial guarantees issued at the time of issuance is determined by reference to fees charged in an arm's length transaction for similar services, when such information is obtainable, or is otherwise estimated by reference to interest rate differentials, by comparing the actual rates charged by lenders when the guarantee is made available with the estimated rates that lenders would have changed, had the guarantees not been available, where reliable estimates of such information can be made. Where consideration is received or receivable for the issuance of the guarantee, the consideration is recognised in accordance with the Group's policies applicable to that category of asset. Where no such consideration is received or receivable, an immediate expense is recognised in profit or loss on initial recognition of any deferred income.

The amount of the guarantee initially recognised as deferred income is amortised in profit or loss over the term of the guarantee as income from financial guarantees issued. In addition, provisions are recognised in accordance with note 1(s)(ii) if and when (i) it becomes probable that the holder of the guarantee will call upon the Group under the guarantee, and (ii) the amount of that claim on the Group is expected to exceed the amount currently carried in trade and other payables in respect of that guarantee i.e. the amount initially recognised, less accumulated amortisation.

(ii) Other provisions and contingent liabilities

Provisions are recognised for other liabilities of uncertain timing or amount when the Group has a legal or constructive obligation arising as a result of a past event, it is probable that an outflow of economic benefits will be required to settle the obligation and a reliable estimate can be made. Where the time value of money is material, provisions are stated at the present value of the expenditure expected to settle the obligation.

Where it is not probable that an outflow of economic benefits will be required, or the amount cannot be estimated reliably, the obligation is disclosed as a contingent liability, unless the probability of outflow of economic benefits is remote. Possible obligations, whose existence will only be confirmed by the occurrence or non-occurrence of one or more future events are also disclosed as contingent liabilities unless the probability of outflow of economic benefits is remote.

1 主要會計政策(續)

(s) 已發出之財務擔保、撥備及或然 負債

(i) 已發出之財務擔保

財務擔保為要求發行人(即擔保人)就擔保受益人(「持有人」)因特定債務人未能根據債務工具之條款於到期時付款而蒙受之損失,而向持有人支付特定款項之合約。

當本集團發出財務擔保,該擔保之公允值最初確認為應付賬款及其他應付款內之遞延收入。已發出之財務擔保於發出時之公允值乃參考同類服務於公平交易中所收取之費用(倘可獲得相關信息),或參考貸款人於提供擔保時收取之實際費用與貸款人在未有提供擔保時估計可能收取之實際費用(倘可就有關資料作出可靠估計)之間之利率差額估計所得。倘在發出該擔保時已收取或可收取代價,該代價則根據本集團適用於該類資產之政策確認。倘不存在已收取或應收取之代價,則於最初確認任何遞延收入時即時於損益內確認開支。

最初確認為遞延收入之擔保款額按擔保年期於損益內攤銷為所發出之財務擔保收入。此外,倘(i)擔保持有人有可能根據有關擔保向本集團提出申索;及(ii)對本集團之申索款額預期超過現時列於應付賬款及其他應付款內之擔保金額(即最初確認之金額減累計攤銷),則會根據附註1(s)(ii)確認撥備。

(ii) 其他撥備及或然負債

倘若本集團須就已發生之事件承擔法律或推定責任,履行該責任而預期會導致經濟利益流出,並可作出可靠之估計,便會就該時間或金額不定之其他負債確認撥備。如果貨幣時間價值重大,則按預計履行責任所需開支之現值計提撥備。

倘若經濟利益外流之可能性較低,或是無法對有 關金額作出可靠之估計,便會將該責任披露為或 然負債,但假如經濟利益流出之可能性渺茫則除 外。須視乎一宗或多宗未來事件是否發生才能確 定存在與否之潛在責任,亦會披露為或然負債, 但假如這類經濟利益之流出之可能性渺茫則除 外。 (Expressed in Hong Kong dollars unless otherwise indicated) (除另有説明外,以港幣計算)

1 Significant accounting policies (Continued)

(t) Cash flow hedges

Where a derivative financial instrument is designated as a hedge of the variability in cash flows of a recognised asset or liability or a highly probable forecast transaction or the foreign currency risk of a committed future transaction, the effective portion of any gains or losses on re-measurement of the derivative financial instrument to fair value is recognised in other comprehensive income and accumulated separately in equity in the hedging reserve. The ineffective portion of any gain or loss is recognised immediately in profit or loss.

If the hedging instrument is a non-derivative monetary item, which is permitted only for foreign currency risk, then the effective portion of the foreign currency gains or losses on the hedging instrument also are recognised in other comprehensive income and accumulated separately in equity in the hedging reserve. The ineffective portion of any foreign currency gains or losses are recognised immediately in profit or loss.

If a hedge of a forecast transaction subsequently results in the recognition of a non-financial asset or non-financial liability, the associated gain or loss reclassified from equity is to be included in the initial cost or other carrying amount of the non-financial asset or liability.

If a hedge of a forecast transaction subsequently results in the recognition of a financial asset or a financial liability, the associated gain or loss is reclassified from equity to profit or loss in the same period or periods during which the asset acquired or liability assumed affects profit or loss (such as when interest income or expense is recognised).

For cash flow hedges, other than those covered by the preceding two policy statements, the associated gain or loss is reclassified from equity to profit or loss in the same period or periods during which the hedged forecast transaction affects profit or loss.

When a hedging instrument expires or is sold, terminated or exercised, or the entity revokes designation of the hedge relationship but the hedged forecast transaction is still expected to occur, the cumulative gain or loss at that point remains in equity until the transaction occurs and it is recognised in accordance with the above policy. If the hedged transaction is no longer expected to take place, the cumulative unrealised gain or loss is reclassified from equity to profit or loss immediately.

1 主要會計政策(續)

(t) 現金流量對沖

金融衍生工具被指定用作對沖因已確認之資產或負債或極有可能發生之預期交易而產生之現金流量變動或因已訂約之未來交易而承擔之外匯風險,重計該等金融衍生工具之公允值而產生之任何收益或虧損,其有效部份會於其他全面收益確認,並於對沖儲備之權益中獨立累計。任何收益或虧損之非有效部份即時於損益內確認。

倘若對沖工具為僅可用作對沖外匯風險之非衍生 貨幣項目,則該對沖工具之外匯收益或虧損之有 效部份亦於其他全面收益確認,並於對沖儲備之 權益中獨立累計。任何外匯收益或虧損之非有效 部份即時於損益內確認。

若被對沖之預期交易其後導致確認非金融資產或非金融負債,由權益重新分類之相關盈虧會計入該非金融資產或負債之最初成本或其他賬面值內。

若被對沖之預期交易其後導致確認金融資產或金融負債,相關盈虧會在該購入之資產或承擔之負債影響損益之同一個或多個期間內(例如當確認利息收入或支出時)由權益重新分類至損益。

有別於上述兩個政策所涵蓋之現金流量對沖,相關盈虧會在被對沖之預期交易影響損益之同一個或多個期間內由權益重新分類至損益。

當對沖工具到期或被出售、終止或行使或該實體取消該指定對沖關係,而被對沖之預期交易預期仍會發生時,其累計盈虧會保留在權益內,直至該交易發生為止,並按上述政策確認。若被對沖之交易預期不會發生,其累計未變現盈虧會即時由權益重新分類至損益。

財務報表附註

(Expressed in Hong Kong dollars unless otherwise indicated) (除另有説明外,以港幣計算)

1 Significant accounting policies (Continued)

(u) Revenue recognition

Revenue is measured at the fair value of the consideration received or receivable. Provided it is probable that the economic benefits will flow to the Group and the revenue and costs, if applicable, can be measured reliably, revenue is recognised in profit or loss as follows:

(i) Sale of goods

Revenue is recognised when goods are delivered at the customers' premises or picked up by customers or when goods are shipped on board/arrived the designated port which are taken to be the point in time when the customer has accepted the goods and the related risks and rewards of ownership. Revenue excludes value added tax or other sales taxes and is after deduction of returns, rebates and discounts.

(ii) Service fees

Service fees are recognised when the related services are provided. Service fees exclude value added tax or other sales taxes.

(iii) Rental income from operating leases

Rental income receivable under operating leases is recognised in profit or loss in equal instalments over the periods covered by the lease term.

(iv) Interest income

Interest income is recognised as it accrues using the effective interest method.

(v) Dividend income

Dividend income from unlisted investments is recognised when the shareholder's right to receive payment is established.

(vi) Government grants

Government grants are recognised in the statement of financial position initially when there is reasonable assurance that they will be received and that the Group will comply with the conditions attaching to them. Grants that compensate the Group for expenses incurred are recognised as income in profit or loss on a systematic basis in the same periods in which the expenses are incurred. Grants that compensate the Group for the cost of an asset are deducted from the carrying amount of the asset and consequently are effectively recognised in profit or loss over the useful life of the asset by way of reduced depreciation expense.

1 主要會計政策(續)

(u) 收入確認

收入乃按已收或應收代價之公允值計量。收入只會於有關經濟利益有可能流入本集團並能可靠計算該收入及成本(如適用)之情況下,方會按下列基準於損益內確認:

(i) 貨物之銷售

收入於貨物送交客戶之處所或客戶收取貨物或當 貨物付運/到達指定港口(即客戶接納貨物及擁 有權之相關風險和回報)時確認。收入不含增值 税或其他銷售税並扣除回收貨值、回扣及折扣。

(ii) 服務費

服務費於提供有關服務時確認。服務費不含增值 税或其他銷售税。

(iii) 經營租賃之租金收入

根據經營租賃應收之租金收入會於租賃期所涵蓋 之期間內,以等額在損益內確認。

(iv) 利息收入

利息收入按實際利率法累計確認。

(v) 股息收入

來自非上市投資之股息收入乃於股東收取款項之 權利確立時確認。

(vi) 政府補助

政府補助於可合理確保本集團將收取政府補助且 將遵守其所附帶之條件時於財務狀況表初步確 認。用於補償本集團已產生開支之補助於開支產 生之同一期間有系統地於損益中確認為收入。補 償本集團資產成本之補助乃於資產之賬面值中扣 除,其後於該項資產之可使用期間以減少折舊開 支之方式於損益中實際確認。 (Expressed in Hong Kong dollars unless otherwise indicated) (除另有説明外,以港幣計算)

1 Significant accounting policies (Continued)

(v) Translation of foreign currencies

Foreign currency transactions during the year are translated at the foreign exchange rates ruling at the transaction dates. Monetary assets and liabilities denominated in foreign currencies are translated at the foreign exchange rates ruling at the end of the reporting period. Exchange gains and losses are recognised in profit or loss, except those non-derivative monetary items used to hedge foreign currency risk which are recognised in other comprehensive income (see note 1(t)).

Non-monetary assets and liabilities that are measured in terms of historical cost in a foreign currency are translated using the foreign exchange rates ruling at the transaction dates.

The results of subsidiaries outside Hong Kong are translated into Hong Kong dollars at the exchange rates approximating the foreign exchange rates ruling at the dates of the transactions. Statement of financial position items, including goodwill arising on consolidation of subsidiaries outside Hong Kong, are translated into Hong Kong dollars at the closing foreign exchange rates at the end of the reporting period. The resulting exchange differences are recognised in other comprehensive income and accumulated separately in equity in the exchange reserve.

On disposal of a subsidiary outside Hong Kong, the cumulative amount of the exchange differences relating to that subsidiary outside Hong Kong is reclassified from equity to profit or loss when the profit or loss on disposal is recognised.

Foreign exchange gains and losses arising from monetary items that in substance form part of the net investment in an operation outside Hong Kong, together with any related tax, are reclassified to equity on consolidation.

(w) Borrowing costs

Borrowing costs that are directly attributable to the acquisition, construction or production of an asset which necessarily takes a substantial period of time to get ready for its intended use or sale are capitalised as part of the cost of that asset. Other borrowing costs are expensed in the period in which they are incurred.

The capitalisation of borrowing cost as part of the cost of a qualifying asset commences when expenditure for the asset is being incurred, borrowing costs are being incurred and activities that are necessary to prepare the asset for its intended use or sale are in progress. Capitalisation of borrowing costs is suspended or ceases when substantially all the activities necessary to prepare the qualifying asset for its intended use or sale are interrupted or complete.

1 主要會計政策(續)

(v) 外幣換算

按歷史成本法以外幣計值之非貨幣資產及負債, 則按交易當日之匯率換算。

香港以外地區之附屬公司之業績以接近交易當日之匯率換算為港幣,而財務狀況表項目(包括香港以外地區之附屬公司綜合入賬時所產生之商譽)則於匯報日按收市匯率換算為港幣,由此而產生之匯兑差額於其他全面收益中確認,並於匯兑儲備之權益中獨立累計。

就出售香港以外地區之一間附屬公司而言,確認 出售產生之損益時,與該香港以外地區之附屬公 司有關之匯兑差額之累計金額會從權益重新分類 至損益。

貨幣項目產生之外匯收益及虧損(實質屬於香港以外地區業務淨投資之一部份)與任何相關稅項 乃於綜合入賬時重新分類至權益。

(w) 借貸成本

倘一項資產需較長時間才可準備就緒用作預定用 途或出售狀態,則直接歸屬於收購、興建或生產 該項資產之借貸成本將被資本化為該項資產之成 本之一部份。其他借貸成本在產生當期列作支 出。

當資產開支及借貸成本已經產生,且為使資產可用作擬定用途或可出售狀態所必要之活動已經開始,借貸成本即資本化為該合資格資產之成本之一部份。倘為使合資格資產可用作擬定用途或可出售狀態所必需之大部份活動中止或完成,借貸成本之資本化則隨之中止或停止。

財務報表附註

(Expressed in Hong Kong dollars unless otherwise indicated) (除另有説明外,以港幣計算)

1 Significant accounting policies (Continued)

(x) Non-current assets held for sale

A non-current asset (or disposal group) is classified as held for sale if it is highly probable that its carrying amount will be recovered through a sale transaction rather than through continuing use and the asset (or disposal group) is available for sale in its present condition. A disposal group is a group of assets to be disposed of together as a group in a single transaction, and liabilities directly associated with those assets that will be transferred in the transaction.

When the Group is committed to a sale plan involving loss of control of a subsidiary, all the assets and liabilities of that subsidiary are classified as held for sale when the above criteria for classification as held for sale are met, regardless of whether the Group will retain a non-controlling interest in the subsidiary after the sale.

Immediately before classification as held for sale, the measurement of the non-current assets (and all individual assets and liabilities in a disposal group) is brought up-to-date in accordance with the accounting policies before the classification. Then, on initial classification as held for sale and until disposal, the non-current assets (except for certain assets as explained below), or disposal groups, are recognised at the lower of their carrying amount and fair value less costs to sell. The principal exceptions to this measurement policy so far as the financial statements of the Group and the Company are concerned are deferred tax assets, assets arising from employee benefits and certain financial assets. These assets, even if held for sale, would continue to be measured in accordance with the policies set out elsewhere in note 1.

Impairment losses on initial classification as held for sale, and on subsequent remeasurement while held for sale, are recognised in profit or loss. As long as a non-current asset is classified as held for sale, or is included in a disposal group that is classified as held for sale, the non-current asset is not depreciated or amortised.

(y) Repair and maintenance expenditure

Repair and maintenance expenditure, including cost of overhaul, is expensed as incurred.

(z) Related parties

- (a) A person, or a close member of that person's family, is related to the Group if that person:
 - (i) has control or joint control over the Group;
 - (ii) has significant influence over the Group; or
 - (iii) is a member of the key management personnel of the Group.

1 主要會計政策(續)

(x) 持作出售之非流動資產

倘非流動資產(或出售組別)之賬面值極可能透 過銷售交易而非持續使用收回,以及該資產(或 出售組別)之現況為可供出售,則分類為持作出 售。出售組別為一組於單一交易將予出售之資產 組別,以及與將於交易轉讓之相關資產有直接關 聯之負債。

倘本集團參與涉及失去附屬公司控制權之出售計劃,該附屬公司之所有資產及負債於符合上述分類為持作出售之條件時分類為持作出售,而不論本集團會否在銷售後保留該附屬公司之非控股權益。

緊接分類為持作出售前,非流動資產及出售組別之所有獨立資產及負債於分類前根據會計政策重新計量。其後,於初步分類為持作出售及直至出售前,非流動資產(下文解釋的若干資產除外)或出售組別按其賬面值及公允值減出售成本之較低者確認。就本集團及本公司之財務報表而言,有關計量政策之主要例外,乃關於遞延税項資產、因僱員福利而產生之資產及若干財務資產。該等資產儘管持有以供出售,將繼續按附註1其他部分所載之政策計量。

於初步分類為持作出售及其後於持作出售時重新 計量之減值虧損於損益確認。只要非流動資產仍 被分類為持作出售或列入分類為持作出售之出售 組別,則非流動資產將不予折舊或攤銷。

(v) 維修及保養支出

維修及保養支出(包括檢修成本)於產生時支銷。

(z) 關連人士

- (a) 倘有關人士出現下列情況,則該人士或該 人士之近親家庭成員與本集團有關連:
 - (i) 控制或共同控制本集團;
 - (ii) 對本集團有重大影響;或
 - (iii) 為本集團之主要管理人員之一。

財務報表附註

(Expressed in Hong Kong dollars unless otherwise indicated) (除另有説明外,以港幣計算)

1 Significant accounting policies (Continued)

- (z) Related parties (Continued)
- (b) An entity is related to the Group if any of the following conditions applies:
 - The entity and the Group are members of the same group (which means that each parent, subsidiary and fellow subsidiary is related to the others).
 - (ii) One entity is an associate or joint venture of the other entity (or an associate or joint venture of a member of a group of which the other entity is a member).
 - (iii) Both entities are joint ventures of the same third party.
 - (iv) One entity is a joint venture of a third entity and the other entity is an associate of the third entity.
 - (v) The entity is a post-employment benefit plan for the benefit of employees of either the Group or an entity related to the Group.
 - (vi) The entity is controlled or jointly controlled by a person identified in (a).
 - (vii) A person identified in (a)(i) has significant influence over the entity or is a member of the key management personnel of the entity (or a parent of the entity).
 - (viii) The entity, or any member of a group of which it is a part, provides key management personnel services to the Group.

Close members of the family of a person are those family members who may be expected to influence, or be influenced by, that person in their dealings with the entity.

1 主要會計政策(續)

- (z) 關連人士(續)
- (b) 倘符合下列任何條件,則一間實體與本集 團有關連:
 - 該實體與本集團屬同一集團之成員公司(即各母公司、附屬公司及同系附屬公司彼此間有關連)。
 - (ii) 一間實體為另一實體之聯營公司或合 營公司(或另一實體為成員公司之集 團旗下成員公司之聯營公司或合營公 司)。
 - (iii) 兩間實體均為同一第三方之合營公司。
 - (iv) 一間實體為第三方實體之合營公司, 而另一實體為該第三方實體之聯營公 司。
 - (v) 該實體乃為本集團或與本集團有關連 之實體就僱員福利而設立之離職後福 利計劃。
 - (vi) 該實體受 (a) 所識別人士控制或共同控制。
 - (vii) 於(a)(i)所識別人士對該實體有重大影響力或屬該實體(或該實體之母公司) 主要管理人員之一。
 - (viii) 該實體或其所屬集團之任何成員公司 向本集團提供主要管理人員服務。

個別人士之近親家庭成員乃指在處理與實體交易 時可能對該人士施予影響或被該人士影響之親屬 成員。

財務報表附註

(Expressed in Hong Kong dollars unless otherwise indicated) (除另有説明外,以港幣計算)

1 Significant accounting policies (Continued)

(aa) Segment reporting

Operating segments, and the amounts of each segment item reported in the financial statements, are identified from the financial information provided regularly to the Group's most senior executive management for the purposes of allocating resources to, and assessing the performance of, the Group's various lines of business and geographical locations.

Individually material operating segments are not aggregated for financial reporting purposes unless the segments have similar economic characteristics and are similar in respect of the nature of products and services, the nature of production processes, the type or class of customers, the methods used to distribute the products or provide the services, and the nature of the regulatory environment. Operating segments which are not individually material may be aggregated if they share a majority of these criteria.

2 Accounting judgements and estimates

Notes 13, 23 and 24 contain information about the assumptions and their risk factors relating to goodwill impairment assessment, defined benefit retirement liabilities and the fair value of share options granted. Other key sources of estimation uncertainty are as follows:

(a) Impairment of property, plant and equipment

If circumstances indicate that the carrying values of property, plant and equipment may not be recoverable, the assets may be considered "impaired", and an impairment loss may be recognised in accordance with HKAS 36, Impairment of assets. Under HKAS 36, these assets are tested for impairment whenever events or changes in circumstances indicate that their recorded carrying amounts may not be recoverable. When such a decline has occurred, the carrying amount is reduced to recoverable amount. The recoverable amount is the greater of its fair value less costs of disposal and the value in use. In determining the value in use, expected cash flows generated by the asset are discounted to their present value, which requires significant judgement relating to level of sales volume, selling prices and amount of operating costs. The Group uses all readily available information in determining an amount that is a reasonable approximation of recoverable amount. However, actual sales volumes, selling prices and operating costs may be different from assumptions which may require a material adjustment to the carrying amount of the assets affected. Details of the nature and carrying amounts of property, plant and equipment are disclosed in note 11.

1 主要會計政策(續)

(aa) 分部報告

營運分部及本財務報表所呈報之各分部項目金額,乃根據定期向本集團高層管理人員提供之財務報告中識別。高層管理人員依據該等報告分配資源予本集團不同業務及地域以及評估該等業務及地域之表現。

就財務報告而言,個別重大營運分部不會綜合呈報,除非該等分部具有類似經濟特點及在產品及服務性質、生產程序性質、客戶類型或類別、分銷產品或提供服務所採用之方式及監管環境性質方面類似。倘個別而言並非屬重要之營運分部符合上述大部份特點,則可能綜合呈報。

2 會計判斷及估計

附註13、23及24分別載有關於商譽減值評估、 界定福利退休負債及已授出購股權之公允值之假 設及其風險因素之資料。估計不確定因素之其他 主要來源如下:

(a) 物業、廠房及設備減值

倘有情況顯示物業、廠房及設備之賬面值可能無 法收回,則該等資產可能被視為「已減值」,而減 值虧損可能會根據《香港會計準則》第36號「資產 減值」予以確認。根據《香港會計準則》第36號, 凡有事件或情況變動顯示該等資產所錄得之賬面 值可能無法收回,該等資產將進行減值測試。如 減值已出現, 賬面值將減至可收回金額。可收回 金額為其公允值減去出售成本與使用價值兩者中 之較高者。釐定使用價值時,將根據銷量、售價 及營運成本金額之水平作出重大判斷,將該資產 產生之預期現金流量貼現至其現值。本集團運用 所有可用之資料以釐定可收回金額之合理概約金 額。然而,實際銷量、售價及營運成本金額可能 有別於假設,並可能須對受影響資產之賬面值作 出重大調整。物業、廠房及設備之性質及賬面值 詳情於附註11披露。

財務報表附註

(Expressed in Hong Kong dollars unless otherwise indicated)(除另有説明外,以港幣計算)

2 Accounting judgements and estimates (Continued)

(b) Depreciation of property, plant and equipment

Property, plant and equipment (see note 11) are depreciated on a straight-line basis over their estimated useful lives, after taking into account the estimated residual values, if any. The Group reviews the estimated useful lives and the estimated residual values, if any, of the assets at least annually in order to determine the amount of depreciation expense to be recorded during any reporting period. The useful lives and residual values are based on the Group's historical experience with similar assets and taking into account anticipated technological changes. The depreciation expense for future periods is adjusted if there are significant changes from previous estimates.

(c) Impairment loss for doubtful debts

The Group maintains an allowance for doubtful debts for estimated losses resulting from the inability of the debtors to make required payments. The Group estimates the future cash flows based on the ageing of the trade receivables balance as disclosed in note 17, debtors' credit-worthiness and historical write-off experience. If the financial condition of the debtors were to deteriorate, actual write-offs would be higher than estimated.

(d) Write down of inventories

The Group performs regular reviews of the carrying amounts of inventories as disclosed in note 16 with reference to aged inventories analysis, expected future consumption and management judgement. Based on these reviews, write down of inventories will be made when the estimated net realisable value of inventories decline below the carrying amount. However, actual consumption may be different from estimation and profit or loss could be affected by differences in this estimation.

(e) Deferred tax assets

Deferred tax assets are recognised for unused tax losses and temporary deductible differences. As those deferred tax assets can only be recognised to the extent that it is probable that future taxable profit will be available against which the unused tax benefits can be utilised, management's judgements is required to assess the probability of future taxable profits. Management's assessment is constantly reviewed and additional deferred tax assets are recognised if it becomes probable that future taxable profits will allow the deferred tax assets to be recovered. Details of the nature and carrying amounts of deferred tax assets are disclosed in note 25(b).

2 會計判斷及估計(續)

(b) 物業、廠房及設備之折舊

物業、廠房及設備(見附註11)之折舊是經計及估計剩餘價值(如有)後根據該等項目之估計可使用年期以直線法計算。本集團至少每年審閱資產之估計可使用年期及估計剩餘價值(如有),以釐定在任何匯報日應被記錄之折舊費用數額。可使用年期及剩餘價值乃根據本集團以往在類似資產上之經驗而釐定,並考慮到預期發生之技術變化。倘若原來估計發生重大變化,則未來期間內之折舊費用將被調整。

(c) 呆壞賬減值虧損

本集團為債務人無力作出所需還款而產生估計虧損維持呆壞賬撥備。本集團對未來現金流量之估計是根據應收賬款餘額之賬齡(於附註17披露)、債務人之信用及以往撇賬方面之經驗而作出。倘若債務人之財務狀況惡化,實際撇賬額可能高於估計。

(d) 撇減存貨

本集團參考存貨賬齡分析、預期未來耗用量及管理層之判斷,對存貨之賬面值進行定期審閱(於附註16披露)。倘存貨之估計可變現淨值跌至低於其賬面值,則本集團會根據審閱之結果而撇減存貨之價值。然而,實際耗用量可能與估計有所不同,而此估計之出入可能影響損益。

(e) 遞延税項資產

遞延税項資產乃就未動用稅務虧損及可抵扣暫時差額而確認。由於該等遞延稅項資產只限於有可能使用未動用稅收抵免來抵銷日後應課稅溢利時才會確認,因此需要管理層判斷日後獲得應課稅溢利之可能性。本集團不斷審閱管理層之評估,倘未來應課稅溢利能使遞延稅項資產被收回,便會確認額外之遞延稅項資產。遞延稅項資產之性質及賬面值詳情於附註 25(b) 披露。

財務報表附註

(Expressed in Hong Kong dollars unless otherwise indicated) (除另有説明外,以港幣計算)

3 Revenue and segment reporting

(a) Revenue

The principal activities of the Group are the manufacture and sale of food and beverages.

Revenue represents the invoiced value of products sold, net of returns, rebates and discounts.

(b) Segment reporting

The Group manages its businesses by entities, which are organised by geography. In a manner consistent with the way in which information is reported internally to the Group's most senior executive management for the purposes of resource allocation and performance assessment, the Group has presented the following five reportable segments. No operating segments have been aggregated to form the following reportable segments.

- The Mainland China business mainly represents the manufacture and sale of soya milk, tea, juice, etc. in Mainland China;
- The Hong Kong Operation (Hong Kong, Macau and Exports)
 mainly represents the manufacture and sale of soya milk, tea,
 water, juice, tofu, etc. in Hong Kong, sale of beverages in Macau,
 export of beverages from Hong Kong and the operating of tuck
 shops and catering businesses;
- The Australia and New Zealand business mainly represents the manufacture and sale of soya milk and rice milk etc. in Australia and sale of beverages in New Zealand;
- The Singapore business mainly represents the manufacture and sale of soya related products in Singapore and sale of soya related products in overseas; and
- The North America business mainly represents the manufacture and sale of tofu and pasta and sale of imported soya milk, imported juice, imported tea, etc. in North America (see below).

The Group disposed of the majority of the assets and liabilities of Vitasoy USA Inc. on 9th May 2016 ("the Disposal"). After the Disposal, Vitasoy USA Inc. engages only in importing beverage products from Hong Kong for sale in North America which is not significant to the Group. Accordingly, the results, assets and liabilities in connection with such business are presented under the Hong Kong Operation segment for the year ended 31st March 2017. The corresponding gain on disposal of the major business of Vitasoy USA Inc. is excluded from reportable segment profit/(loss) from operations due to its non-recurrent nature.

3 收入及分部報告

(a) 收入

本集團之主要業務為製造及銷售食品及飲品。

收入指已售產品之發票價值減退貨、回扣及折 扣。

(b) 分部報告

本集團透過按地區成立之實體管理其業務。本集 團按照與向本集團最高層行政管理人員就資源配 置及表現評估之內部匯報資料一致的方式,呈報 下列五個須報告分部。本集團並無合併營運分 部,以組成以下之須報告分部。

- 中國內地業務主要指在中國內地生產及銷售豆奶、茶及果汁等產品;
- 香港業務(香港、澳門及出口)主要指在香港生產及銷售豆奶、茶、水、果汁及豆腐等產品、在澳門銷售飲料、從香港出口飲料,以及經營學校小食部及餐飲業務;
- 澳洲及新西蘭業務主要指在澳洲生產及銷售豆奶及米奶等產品,以及在新西蘭銷售飲料;
- 新加坡業務主要指在新加坡生產及銷售大豆相關產品及在海外銷售大豆相關產品;
 及
- 北美洲業務主要指在北美洲生產及銷售豆腐及麵食,以及銷售進口豆奶、進口果汁、進口茶等產品(見下文)。

本集團於二零一六年五月九日出售Vitasoy USA Inc.的大部份資產及負債(「出售事項」)。於出售事項後,Vitasoy USA Inc.僅負責於北美洲銷售自香港進口的飲料產品,此對本集團並無顯著性。因此,有關該業務的業績、資產及負債於截至二零一七年三月三十一日止年度之香港業務分部內呈列。由於其非經常性性質,相應出售Vitasoy USA Inc.的大部份業務的收益並不會包括在須報告分部之經營溢利/(虧損)內。

財務報表附註

(Expressed in Hong Kong dollars unless otherwise indicated) (除另有説明外,以港幣計算)

3 Revenue and segment reporting

(Continued)

(b) Segment reporting (Continued)

All of the Group's revenue is generated from the manufacture and sale of food and beverages.

(i) Segment results, assets and liabilities

For the purposes of assessing segment performance and allocating resources between segments, the Group's senior executive management monitors the results, assets and liabilities attributable to each reportable segment on the following bases:

Segment assets include all tangible assets, intangible assets and current assets with the exception of interest in joint venture, deferred tax assets, current tax recoverable and other corporate assets. Segment liabilities include trade creditors and bills payable attributable to the manufacture and sales activities of the individual segments, bank loans and obligations under finance leases managed directly by the segments with the exception of employee retirement benefit liabilities, current tax payable, deferred tax liabilities and other corporate liabilities.

The measure used for reporting segment profit is "profit/(loss) from operations". To arrive at "profit/(loss) from operations", the Group's profit is further adjusted for (i) items not specifically attributed to individual segments, such as share of losses of joint venture, finance costs and unallocated head office and corporate expenses and; (ii) non-recurring income or expenditure from the operating segments, such as gain/(loss) on disposal of assets and liabilities classified as held for sale. Income tax is not allocated to reporting segments. Inter-segment sales are priced at cost plus a profit margin.

3 收入及分部報告(續)

(b) 分部報告(續)

本集團之收入全部來自生產及銷售食品及飲品。

(i) 分部業績·資產及負債

就評估分部表現及各分部間之資源配置而言,本 集團高層行政管理人員根據下列基準監控各須報 告分部之業績、資產及負債:

分部資產包括全部有形資產、無形資產及流動資產,惟於合營公司之權益、遞延稅項資產、應收現期稅項及其他企業資產除外。分部負債包括個別分部之生產及銷售活動之應付賬款及應付票據、銀行貸款及由分部直接管理之融資租賃債務,惟僱員退休福利負債、應付現期稅項、遞延稅項負債及其他企業負債除外。

用於報告分部溢利之表示方法為「經營溢利/(虧損)」。為了得出「經營溢利/(虧損)」,本集團之溢利就(i)並無明確歸於個別分部之項目(如所佔合營公司虧損、融資成本及未分配之總公司及企業費用)及;(ii)營運分部之非經常性收入或開支(如出售分類為持作出售之資產及負債之收益/(虧損))作出進一步調整。所得稅並無列入報告分部。分部間銷售乃按成本加邊際利潤定價。

財務報表附註

(Expressed in Hong Kong dollars unless otherwise indicated) (除另有説明外,以港幣計算)

3 Revenue and segment reporting

(Continued)

(b) Segment reporting (Continued)

(i) Segment results, assets and liabilities (Continued)

Information regarding the Group's reportable segments as provided to the Group's most senior executive management for the purposes of resource allocation and assessment of segment performance for the years ended 31st March 2017 and 2016 is set out below:

3 收入及分部報告(續)

(b) 分部報告(續)

(i) 分部業績、資產及負債(續)

截至二零一七年及二零一六年三月三十一日止年度,有關向本集團最高層行政管理人員提供之資源配置及分部表現評估之須報告分部資料載列如下:

	Mainlan 中國		Hong Kong 香港		Australia and 澳洲及	New Zealand 新西蘭	Singa 新力			America 美洲	To 總	
	2017 二零一七年 \$'000千元	2016 二零一六年 \$'000 千元	2017 二零一七年 \$'000千元	2016 二零一六年 \$'000 千元	2017 二零一七年 \$'000千元	2016 二零一六年 \$'000千元	2017 二零一七年 \$'000千元	2016 二零一六年 \$'000千元	2017 二零一七年 \$'000千元	2016 二零一六年 \$'000千元	2017 二零一七年 \$'000 千元	2016 二零一六年 \$'000千元
Revenue from external customers 來自外間顧客之收入	2,666,244	2,404,155	2,167,552	2,069,421	471,894	419,807	100,400	106,058	-	552,457	5,406,090	5,551,898
Inter-segment revenue 分部間收入	85,012	91,920	64,307	235,609	346	281	2,004	1,279	-	-	151,669	329,089
Reportable segment revenue 須報告分部之收入	2,751,256	2,496,075	2,231,859	2,305,030	472,240	420,088	102,404	107,337	-	552,457	5,557,759	5,880,987
Reportable segment profit/(loss) from operations 須報告分部之經營溢利/(虧損)	317,197	281,494	381,012	380,350	87,214	84,199	11,522	10,993	-	(32,758)	796,945	724,278
Interest income from bank deposits 銀行存款之利息收入	765	727	4,392	1,118	156	156	1	1	-	-	5,314	2,002
Finance costs 融資成本	(961)	(109)	(745)	(728)	(2,024)	(3,137)	-	-	-	(70)	(3,730)	(4,044)
Depreciation and amortisation for the year 本年度之折舊及攤銷	(129,930)	(84,877)	(95,919)	(93,890)	(11,321)	(10,188)	(3,552)	(3,215)	-	(18,651)	(240,722)	(210,821)
Reportable segment assets 須報告分部之資產	2,049,409	2,125,058	2,950,858	2,868,189	362,806	350,193	96,439	102,129	-	263,671	5,459,512	5,709,240
Reportable segment liabilities 須報告分部之負債	1,304,623	1,394,335	721,986	774,536	105,010	116,569	11,695	16,988	-	385,193	2,143,314	2,687,621
Additions to non-current segment assets during the year 本年度新增之非流動分部資產	120,586	593,121	59,364	81,985	13,405	19,299	4,842	3,861	-	12,759	198,197	711,025

財務報表附註

(Expressed in Hong Kong dollars unless otherwise indicated) (除另有説明外,以港幣計算)

Revenue and segment reporting 3 收入及分部報告 (續) 3

(Continued)

(b) Segment reporting (Continued)

- (b) 分部報告(續)
- (ii) Reconciliations of reportable segment revenue, profit or loss, assets and liabilities
- (ii) 須報告分部收入、損益、資產及負 債之對賬

	2017 二零一七年 \$′000 千元	2016 二零一六年 \$'000 千元
Revenue 收入		
Reportable segment revenue 須報告分部之收入	5,557,759	5,880,987
Elimination of inter-segment revenue 分部間收入之撇銷	(151,669)	(329,089)
Consolidated revenue 綜合收入	5,406,090	5,551,898

	2017 二零一七年 \$′000 千元	2016 二零一六年 \$′000 千元
Profit or loss 損益		
Reportable segment profit/(loss) from operations 須報告分部之經營溢利/(虧損)	796,945	724,278
Finance costs (note 5(a)) 融資成本 (附註 5(a))	(3,730)	(4,044)
Share of losses of joint venture 所佔合營公司虧損	(627)	-
Net gain on disposal of assets and liabilities classified as held for sale (note 19) 出售分類為持作出售之資產及負債之淨收益 (附註 19)	189,595	-
Unallocated head office and corporate expenses 未分配之總公司及企業費用	(138,506)	(120,926)
Consolidated profit before taxation 綜合除税前溢利	843,677	599,308

財務報表附註

(Expressed in Hong Kong dollars unless otherwise indicated) (除另有説明外,以港幣計算)

Revenue and segment reporting 3 收入及分部報告 (續) 3

(Continued)

(b) Segment reporting (Continued)

- (b) 分部報告(續)
- (ii) Reconciliations of reportable segment revenue, profit or loss, assets and liabilities (Continued)
 - (ii) 須報告分部收入、損益、資產及負 債之對賬(續)

	2017 二零一七年 \$′000 千元	2016 二零一六年 \$′000 千元
Assets 資產		
Reportable segment assets 須報告分部之資產	5,459,512	5,709,240
Elimination of inter-segment receivables 分部間應收款之撇銷	(1,030,931)	(1,635,884)
	4,428,581	4,073,356
Interest in joint venture 合營公司之權益	148	_
Deferred tax assets 遞延税項資產	56,451	101,290
Current tax recoverable 應收現期税項	736	8,072
Unallocated head office and corporate assets 未分配之總公司及企業資產	691	2,108
Consolidated total assets 綜合總資產	4,486,607	4,184,826

	2017 二零一七年 \$′000 千元	2016 二零一六年 \$'000 千元
Liabilities 負債		
Reportable segment liabilities 須報告分部之負債	2,143,314	2,687,621
Elimination of inter-segment payables 分部間應付款之撇銷	(492,880)	(1,049,399)
	1,650,434	1,638,222
Employee retirement benefit liabilities 僱員退休福利負債	22,065	28,033
Deferred tax liabilities 遞延税項負債	60,692	65,075
Current tax payable 應付現期税項	37,781	16,675
Unallocated head office and corporate liabilities 未分配之總公司及企業負債	25,929	24,958
Consolidated total liabilities 綜合總負債	1,796,901	1,772,963

(Expressed in Hong Kong dollars unless otherwise indicated) (除另有説明外,以港幣計算)

3 Revenue and segment reporting

(Continued)

(b) Segment reporting (Continued)

(iii) Geographic information

The following table sets out information about the geographic location of the Group's property, plant and equipment, deposits for the acquisition of property, plant and equipment, intangible assets, goodwill and interest in joint venture ("specified non-current assets"). The geographic location of the specified non-current assets is based on the physical location of the asset, in the case of property, plant and equipment and deposits for the acquisition of property, plant and equipment, and the location of the operation to which they are allocated, in the case of intangible assets and goodwill and the location of operations, in the case of interest in joint venture.

3 收入及分部報告(續)

(b) 分部報告(續)

(iii) 地區資料

下表載列有關本集團物業、廠房及設備之地理位置、購置物業、廠房及設備之訂金、無形資產、商譽及於合營公司之權益(「特定非流動資產」)之資料。就物業、廠房及設備及購置物業、廠房及設備之訂金而言,特定非流動資產之地理位置乃根據該資產之實際地點確定;就無形資產及商譽而言則指其獲配置之業務所在地;就於合營公司之權益而言則指業務所在地。

	Specified non-current assets 特定非流動資產		
	2017 201 二零一七年 二零一六年 \$'000 千元 \$'000 千元		
Mainland China 中國內地	1,305,970	1,402,372	
Hong Kong Operation 香港業務	522,593	560,564	
Australia and New Zealand 澳洲及新西蘭	196,277	195,363	
Singapore 新加坡	68,864	70,059	
Other country 其他國家	148	-	
	2,093,852	2,228,358	

The revenue from external customers and specified non-current assets of the Group attributed to Hong Kong, the Group's place of domicile, amounted to \$1,859,082,000 (2016: \$1,863,386,000) and \$516,296,000 (2016: \$552,901,000) respectively.

香港(本集團所在地) 佔本集團來自外間顧客之收入及本集團特定非流動資產分別為1,859,082,000元(二零一六年:1,863,386,000元)及516,296,000元(二零一六年:552,901,000元)。

財務報表附註

(Expressed in Hong Kong dollars unless otherwise indicated) (除另有説明外,以港幣計算)

4 Other income

4 其他收入

	2017 二零一七年 \$′000 千元	2016 二零一六年 \$′000 千元
Government grants (note)	7,917	8,283
政府補助 (附註) Interest income	5,314	2,002
利息收入 Rental income	3,406	4,191
租金收入 Scrap sales 廢料銷售	1,637	8,611
Reversal of long outstanding other payables 長期未償還其他應付款撥回	1,970	1,720
Sundry income 雜項收入	14,394	7,243
	34,638	32,050

Note:

Government grants mainly relate to value-added tax refunded and other financial assistance received from the government of the People's Republic of China ("PRC"). Other government grants received in relation to the acquisition of plant and equipment were netted off against the cost of the related assets (note 11(a)).

附註:

政府補助主要指中華人民共和國(「中國」)政府 退回之增值税及從其收取之其他財務資助。就購 置廠房及設備收取之其他政府補助已從相關資產 之成本扣除(附註11(a))。

財務報表附註

(Expressed in Hong Kong dollars unless otherwise indicated) (除另有説明外,以港幣計算)

5 Profit before taxation

5 除税前溢利

Profit before taxation is arrived at after charging/(crediting):

除税前溢利已扣除/(計入):

	2017 二零一七年 \$′000 千元	2016 二零一六年 \$'000 千元
(a) Finance costs: 融資成本:		
Interest on bank loans 銀行貸款之利息	5,544	5,656
載打具款と利息 Finance charges on obligations under finance leases 融資租賃債務之財務費用	201	276
Less: interest expense capitalised into property,	5,745	5,932
plant and equipment* 減:被資本化為物業、廠房及設備之利息支出*	(2,015)	(1,888)
	3,730	4,044

^{*} The borrowing costs have been capitalised at a rate of 1.43% per annum (2016: 1.47%).

被資本化的借貸成本按每年1.43%之息率計 算(二零一六年:1.47%)。

	2017 二零一七年 \$′000 千元	2016 二零一六年 \$'000 千元
(b) Staff costs: 員工成本:		
Contributions to defined contribution retirement plans 界定供款退休計劃之供款 Net expenses recognised in respect of:	66,219	64,015
以下項目之已確認費用淨額: – retirement gratuities (note 23(c)(v)) – 退休金(附註23(c)(v))	4,159	4,036
– long service payments – 長期服務金	579	457
Total retirement costs 總退休成本	70,957	68,508
Equity settled share-based payment expenses (note 24) 以股份為付款基礎之費用 (附註 24)	11,739	12,393
Salaries, wages and other benefits 薪金、工資及其他福利	1,173,232	1,197,248
	1,255,928	1,278,149

財務報表附註

(Expressed in Hong Kong dollars unless otherwise indicated) (除另有説明外,以港幣計算)

5 Profit before taxation (Continued)

5 除税前溢利(續)

Profit before taxation is arrived at after charging/(crediting): (Continued)

除税前溢利已扣除/(計入):(續)

(c) Other items: 真他項目: Amortisation of interests in leasehold land held for own use under operating leases			
(c) Other items: 其他項目: 其他項目: 其他項目: 其他項目: 和mortisation of interests in leasehold land held for own use under operating leases			
(c) Other items: 其他項目: Amortisation of interests in leasehold land held for own use under operating leases			
其他項目: Amortisation of interests in leasehold land held for own use under operating leases		\$′000 千元	\$′000 千元
own use under operating leases 根據經營租賃持有作自用之租賃土地權益之攤銷 Amortisation of intangible assets 無形資產之攤銷 Depreciation 折舊 - Investment properties - 投資物業 - Assets acquired under finance leases - 以融資租賃購入之資產 - Other assets - 其他資產 Recognition of impairment losses on trade and other receivables 和ditors' remuneration 核數師酬金 - Audit services - 審核服務 - Provision for the current year - 从记代年度之股備不足 - Tax services - 其他服務 - Quber of the current year - 以任年度之股備不足 - Tax services - 其他服務 Operating lease charges; minimum lease payments 經營租賃費用:最低租賃付款 - Hire of properties - 租用工廠機器及股佈 - Under-provision and equipment - 和用工廠機器及股份 - Under of properties - 租用工廠機器及股份 - Contingent rent - Quantingent rent - Quantingent rent - 可以在月度之股份有一定 - 可以在月度之股份有定 - 可以在月度之股份有定 - 可以在月度之股份有足 - 可以在月度分数 - Under-provision in respect of prior year - 以在月度之股份有足 - 可以在月度之股份有足 - 可以在月度分数 - 可以在月度			
根據經營租賃持有作自用之租賃土地權益之攤銷 Amortisation of intangible assets 無形資產之攤銷 Depreciation 折舊 — Investment properties — 526 — 526 — 526 — 526 — 投資物業 — Assets acquired under finance leases — 254 — 248 — 以嚴預租賃購入之資產 — 20ther assets — 238,055 — 208,073 — 240資產 Recognition of impairment losses on trade and other receivables — 4,186 — 141 權認應收賬款及其他應收款之滅值虧損 — Recognition of impairment losses on property, plant and equipment — 1,631 — 679 權認物業、廠房及股備之滅值虧損 — Auditors' remuneration 核數師酬金 — Audit services — 審核服務 — Provision for the current year — 5,075 — 5,121 — 本年度之股備 — Under-provision in respect of prior year — 146 — 56 — 以往年度之撥備 — Under-provision in respect of prior year — 146 — 56 — 以往年度之撥備不足 — 20 — 138 — 20 — 138 — 20 — 148 — 255 — 2 — 148 — 255 — 2 — 148 — 255 — 2 — 148 — 256 — 2 — 25		1 520	1 607
無形資產之攤銷 Depreciation 折舊 — Investment properties — 投資物業 — Assets acquired under finance leases — 以融資租賃購入之資產 — Other assets — 具他資產 Recognition of impairment losses on trade and other receivables 在認應收賬款及其他應收款之滅值虧損 Recognition of impairment losses on property, plant and equipment 在認應收賬款及其他應收款之滅值虧損 Recognition of impairment losses on property, plant and equipment 在認應收賬款及其他應收款之滅值虧損 Auditors' remuneration 核數師酬金 — Audit services — 毒核服務 — Provision for the current year — 本年度之撥備 — Under-provision in respect of prior year — 以往年度之撥備 — Under-provision in respect of prior year — 以往年度之撥備不足 — Tax services — 視務服務 — Other services — 現他服務 Operating lease charges: minimum lease payments 經營租賃費用:最低租賃付款 — Hire of factory machinery and equipment — 租用工廠機器及設備 — Contingent rent — 或然租金 — Other assets — J性資產 Net loss on disposal of property, plant and equipment 出售物業、廠房及設備之虧損淨額	根據經營租賃持有作自用之租賃土地權益之攤銷		
打舊 Investment properties 日次音物業 Assets acquired under finance leases 日次音句	無形資產之攤銷	367	307
- 投資物業 - Assets acquired under finance leases - 以融資租賃購入之資產 - Other assets - 其他資產 Recognition of impairment losses on trade and other receivables and other receivables Recognition of impairment losses on property, plant and equipment diazione with spin wi	折舊		
- 以融資租賃購入之資産 - Other assets 238,055 208,073 - 其他資産 Recognition of impairment losses on trade and other receivables 信認應收賬款及其他應收款之減值虧損 Recognition of impairment losses on property, plant and equipment 信認物業、廠房及設備之減值虧損 Auditors' remuneration 核數師酬金 - Audit services - 審核服務 - Provision for the current year - 本年度之撥備 - Under-provision in respect of prior year - 以往年度之撥備不足 - 以往年度之撥備不足 - Tax services - 其他服務 - Other services - 其他服務 Operating lease charges: minimum lease payments 經營租賃費用:最低租賃付款 - Hire of properties - 租用工廠機器及設備 - Contingent rent - 或然租金 - Other assets - 其他資產 Net loss on disposal of property, plant and equipment 出售物業、廠房及設備之虧損淨額		526	526
- Other assets - 其他資産 Recognition of impairment losses on trade and other receivables 福認應 收賬款及其他應收款之減值虧損 Recognition of impairment losses on property, plant and equipment 確認物業、廠房及設備之減值虧損 Auditors' remuneration 核數師酬金 - Audit services - 審核服務 - Provision for the current year - 本年度之撥備 - Under-provision in respect of prior year - 以往年度之撥備不足 - Tax services - 現代務服務 - Other services - 其他服務 Operating lease charges: minimum lease payments 經營租賃費用: 最低租賃付款 - Hire of properties - 租用物業 - Hire of factory machinery and equipment - 或然租金 - Other assets - 其他資產 Net loss on disposal of property, plant and equipment 出售物業、廠房及設備之虧損淨額		254	248
Recognition of impairment losses on trade and other receivables 4,186 fe tize we kny the tize with the tize we kny the tize with the tize we kny the tize with the tize we kny tize with the tize we kny tize with the tize we kny tize with tize we kny tize we kny tize with tize we kny tize with tize with tize with tize we kny tize with	– Other assets	238,055	208,073
Recognition of impairment losses on property, plant and equipment 確認物業、廠房及設備之減值虧損 Auditors' remuneration 核數師酬金 - Audit services - 審核服務 - Provision for the current year - 本年度之撥備 - Under-provision in respect of prior year - 以往年度之撥備不足 - 以往年度之撥備不足 - Tax services - 220 193 - 税務服務 - Other services - 146 755 - 140 755 -	Recognition of impairment losses on trade and other receivables	4,186	141
確認物業、廠房及設備之減值虧損 Auditors' remuneration 核數師酬金 - Audit services - 審核服務 - Provision for the current year - 本年度之撥備 - Under-provision in respect of prior year - 以往年度之撥備不足 - Tax services - Tax services - Tax services - Under-provision in respect of prior year - 以往年度之撥備不足 - Tax services - Under-provision in respect of prior year - 以往年度之撥備不足 - Tax services - Under-provision in respect of prior year - Under-provision in respect of provision in respect of prior year - Under-provision in respect of prior year - Under-provision in respect of prior year - Under-provision in respect of prio	Recognition of impairment losses on property,	1,631	679
- Audit services - 審核服務 - Provision for the current year - 本年度之撥備 - Under-provision in respect of prior year - 以往年度之撥備不足 - Tax services - 税務服務 - Other services - 其他服務 Operating lease charges: minimum lease payments 經營租賃費用:最低租賃付款 - Hire of properties - 租用物業 - Hire of factory machinery and equipment - 和用工廠機器及設備 - Contingent rent - 或然租金 - Other assets - 其他資產 Net loss on disposal of property, plant and equipment 出售物業、廠房及設備之虧損淨額	確認物業、廠房及設備之減值虧損		
- 審核服務 - Provision for the current year - 本年度之撥備 - Under-provision in respect of prior year - 以往年度之撥備不足 - Tax services - 税務服務 - Other services - 其他服務 Operating lease charges: minimum lease payments 經營租賃費用:最低租賃付款 - Hire of properties - 租用物業 - Hire of factory machinery and equipment - 型然和金 - Other assets - 其他資產 Net loss on disposal of property, plant and equipment 出售物業、廠房及設備之前長淨額			
- 本年度之撥備 - Under-provision in respect of prior year - 以往年度之撥備不足 - Tax services - Tax services - 税務服務 - Other services - 其他服務 Operating lease charges: minimum lease payments 經營租賃費用:最低租賃付款 - Hire of properties - 租用物業 - Hire of factory machinery and equipment - 租用工廠機器及設備 - Contingent rent - 或然租金 - Other assets - 其他資產 Net loss on disposal of property, plant and equipment 出售物業、廠房及設備之虧損淨額	- 審核服務	5 075	5 121
- 以往年度之撥備不足 - Tax services 220 193 - 税務服務 - Other services 5,404 755 - 其他服務 Operating lease charges: minimum lease payments 經營租賃費用:最低租賃付款 - Hire of properties 101,419 86,088 - 租用物業 - Hire of factory machinery and equipment 979 858 - 租用工廠機器及設備 - Contingent rent 780 203 - 或然租金 - Other assets 361 1,056 - 其他資產 Net loss on disposal of property, plant and equipment 2,634 5,110 出售物業、廠房及設備之虧損淨額	- 本年度之撥備		
- 税務服務 - Other services - 其他服務 Operating lease charges: minimum lease payments 經營租賃費用:最低租賃付款 - Hire of properties - 租用物業 - Hire of factory machinery and equipment - 在租用工廠機器及設備 - Contingent rent - 可然租金 - Other assets - 其他資產 Net loss on disposal of property, plant and equipment 出售物業、廠房及設備之虧損淨額	- 以往年度之撥備不足		
- 其他服務 Operating lease charges: minimum lease payments 經營租賃費用:最低租賃付款 - Hire of properties - 租用物業 - Hire of factory machinery and equipment - 租用工廠機器及設備 - Contingent rent - 或然租金 - Other assets - 其他資産 Net loss on disposal of property, plant and equipment 出售物業、廠房及設備之虧損淨額	- 税務服務		
經營租賃費用:最低租賃付款 - Hire of properties 101,419 86,088 - 租用物業 - Hire of factory machinery and equipment 979 858 - 租用工廠機器及設備 - Contingent rent 780 203 - 或然租金 - Other assets 361 1,056 - 其他資產 Net loss on disposal of property, plant and equipment 出售物業、廠房及設備之虧損淨額	- 其他服務	5,404	/55
- 租用物業 - Hire of factory machinery and equipment 979 858 - 租用工廠機器及設備 - Contingent rent 780 203 - 或然租金 - Other assets 361 1,056 - 其他資產 Net loss on disposal of property, plant and equipment 2,634 5,110 出售物業、廠房及設備之虧損淨額	經營租賃費用:最低租賃付款		
-租用工廠機器及設備	- 租用物業	101,419	86,088
- 或然租金 - Other assets - 其他資產 Net loss on disposal of property, plant and equipment 出售物業、廠房及設備之虧損淨額 361 1,056 5,110		979	858
- 其他資產 Net loss on disposal of property, plant and equipment 出售物業、廠房及設備之虧損淨額		780	203
Net loss on disposal of property, plant and equipment 2,634 5,110 出售物業、廠房及設備之虧損淨額	– Other assets	361	1,056
	Net loss on disposal of property, plant and equipment	2,634	5,110
外匯虧損/(收益)淨額	Net foreign exchange loss/(gain) 外匯虧損/(收益)淨額	612	(3,875)
Net (gain)/loss on forward exchange contracts not designated as hedging instruments (124) 2,190		(124)	2,190
非指定為對沖工具之遠期外匯合約之淨(收益)/虧損 Cost of inventories (note 16(b)) 2,808,139	非指定為對沖工具之遠期外匯合約之淨(收益)/虧損		·
存貨成本 (附註 16(b))			_,= =,= =,= =

財務報表附註

(Expressed in Hong Kong dollars unless otherwise indicated)(除另有説明外,以港幣計算)

6 Income tax in the consolidated statement of profit or loss

6 綜合損益表之所得税

- (a) Taxation in the consolidated statement of profit or loss represents:
- (a) 綜合損益表之税項如下:

	2017 二零一七年 \$′000 千元	2016 二零一六年 \$′000 千元
Current tax – Hong Kong Profits Tax 現期税項 – 香港利得税		
Provision for the year 年內撥備	51,941	50,095
Over-provision in respect of prior years 以往年度之高估撥備	(13)	(54)
	51,928	50,041
Current tax – Outside Hong Kong 現期税項 – 香港以外地區		
Provision for the year 年內撥備	103,465	55,984
(Over)/under-provision in respect of prior years 以往年度之(高估撥備)/撥備不足	(1,987)	61
	101,478	56,045
Deferred tax 遞延税項	36,977	(72,022)
	190,383	34,064

Notes:

- (i) The provision for Hong Kong Profits Tax for 2017 is calculated at 16.5% (2016: 16.5%) of the estimated assessable profits for the year.
- (ii) In accordance with the relevant PRC corporate income tax laws, regulations and implementation guidance notes, the statutory income tax rate applicable to the Company's subsidiaries in Shenzhen, Foshan, Shanghai and Wuhan is 25%.

In addition, the Group is subject to withholding tax at the rate of 10% (unless reduced by treaty) on distribution of profits generated after 31st December 2007 from the Group's foreign-invested enterprises in the PRC. As more than 25% of the capital of all the Group's foreign-invested enterprises in the PRC is owned by a Hong Kong incorporated subsidiary, a rate of 5% is applicable in the calculation of this withholding tax. Deferred tax liabilities have been provided for in this regard based on the expected dividends to be distributed from the foreign-invested enterprises in the PRC in the foreseeable future in respect of the profits generated after 31st December 2007.

(iii) Taxation for subsidiaries outside Hong Kong and Mainland China is charged at the appropriate current rates of taxation ruling in the relevant tax jurisdictions.

附註:

- (i) 二零一七年之香港利得税撥備是按年內之 估計應課税溢利以16.5%(二零一六年: 16.5%)之税率計算。
- (ii) 根據相關中國企業所得稅法律、法規及實施指引註釋,適用於本公司之深圳、佛山、上海及武漢附屬公司之法定所得稅率為25%。

此外,除非獲條約減免,否則本集團須就本集團中國外資企業以於二零零七年十二月三十一日後產生之溢利作出之分派按10%稅率繳納預扣稅。由於本集團所有中國外資企業中有逾25%資本由一間於香港註冊成立之附屬公司擁有,故計算此預扣稅所適用之稅率為5%。本集團已就此根據中國外資企業於可預見未來預計以於二零七年十二月三十一日後產生之溢利分派之股息計提遞延稅項負債。

(iii) 香港及中國內地以外地區之附屬公司之税項則按有關稅項司法管轄區之現行適用稅率計算。

(Expressed in Hong Kong dollars unless otherwise indicated) (除另有説明外,以港幣計算)

- 6 Income tax in the consolidated statement of profit or loss (Continued)
- 6 綜合損益表之所得税(續)
- (b) Reconciliation between tax expense and accounting profit at applicable tax rates:
- (b) 税項支出與會計溢利以適用税率 計算之對賬:

	2017 二零一七年 \$′000 千元	2016 二零一六年 \$'000 千元
Profit before taxation 除税前溢利	843,677	599,308
Notional tax on profit before taxation, calculated at the rates applicable to profits in the tax jurisdictions concerned 按有關稅項司法管轄區適用之利得稅稅率計算除稅前 溢利之名義稅項	212,089	117,733
Tax effect of non-deductible expenses 不可扣減支出之税項影響	2,519	2,960
Tax effect of non-taxable revenue 非課税收入之税項影響	(1,613)	(1,620)
Withholding tax of PRC subsidiaries 中國附屬公司之預提税項	3,858	4,024
Tax effect of current year's unused tax losses not recognised 本年度未確認之未使用税務虧損之税務影響	1,790	2,763
Tax effect of current year's deductible temporary differences not recognised 本年度未確認之可扣減暫時差異之税務影響	-	8,514
Tax effect of recognition of tax loss not previously recognised 確認先前未確認之税務虧損之税務影響	(3,029)	(54,156)
Tax effect of utilisation of temporary differences not previously recognised 就使用先前未確認之暫時差異之税務影響	(8,055)	(38,439)
Net (over)/under-provision in respect of prior years 以往年度之(高估撥備)/撥備不足淨額	(2,000)	7
Others 其他	(15,176)	(7,722)
Actual tax expense 實際税項支出	190,383	34,064

(Expressed in Hong Kong dollars unless otherwise indicated) (除另有説明外,以港幣計算)

7 Emoluments of Directors

Directors' emoluments disclosed pursuant to section 383(1) of the Hong Kong Companies Ordinance and Part 2 of the Companies (Disclosure of Information about Benefits of Directors) Regulation are as follows:

7 董事之酬金

根據香港《公司條例》第383(1)條及《公司(披露董事利益資料)規例》第2部披露之董事酬金如下:

				2017 二零一七年			
	Directors' fees 董事袍金	Salaries, allowances and benefits in kind 薪金、津貼 及實物福利	Discretionary bonuses 酌情 發放之花紅	Retirement scheme contributions 退休 計劃供款	Sub-total 小計	Share- based payments 以股份為 基礎之付款 (note) (附註)	Total 總計
	\$′000 千元	\$′000 千元	\$′000千元	\$′000千元	\$′000 千元	\$′000千元	\$′000 千元
Executive Directors 執行董事							
Mr. Winston Yau-lai LO 羅友禮先生	231	5,041	3,702	328	9,302	4,106	13,408
Mr. Roberto GUIDETTI 陸博濤先生	116	7,597	3,616	226	11,555	3,582	15,137
Non-executive Directors 非執行董事							
Ms. Myrna Mo-ching LO 羅慕貞女士	131	-	-	-	131	-	131
Ms. Yvonne Mo-ling LO 羅慕玲女士	131	-	-	-	131	-	131
Independent Non-executive Directors 獨立非執行董事							
Dr. The Hon. Sir David Kwok-po Ll 李國寶爵士	413	-	-	-	413	-	413
Mr. Valiant Kin-piu CHEUNG (retired on 2nd September 2016) 張建標先生	176	-	-	-	176	-	176
(於二零一六年九月二日退任) Mr. Jan P.S. ERLUND	414	-	-	-	414	-	414
Jan P.S. ERLUND 先生 Mr. Anthony John Liddell NIGHTINGALE 黎定基先生	402	-	-	-	402	-	402
Mr. Paul Jeremy BROUGH (appointed on 3rd September 2016) Paul Jeremy BROUGH先生 (於二零一六年九月三日獲委任)	238	-	-	-	238	-	238
	2,252	12,638	7,318	554	22,762	7,688	30,450

財務報表附註

(Expressed in Hong Kong dollars unless otherwise indicated) (除另有説明外,以港幣計算)

7 Emoluments of Directors (Continued)

Directors' emoluments disclosed pursuant to section 383(1) of the Hong Kong Companies Ordinance and Part 2 of the Companies (Disclosure of Information about Benefits of Directors) Regulation are as follows: (Continued)

7 董事之酬金(續)

根據香港《公司條例》第383(1)條及《公司(披露董事利益資料)規例》第2部披露之董事酬金如下:(續)

		Salaries,		2016 二零一六年			
	Directors' fees 董事袍金	allowances and benefits in kind 薪金、津貼 及實物福利	Discretionary bonuses 酌情 發放之花紅	Retirement scheme contributions 退休 計劃供款	Sub-total 小計	Share- based payments 以股份為 基礎之付款	Total 總計
	\$′000 千元	\$′000千元	\$′000 千元	\$′000千元	\$′000千元	(note) (附註) \$'000 千元	\$′000 千元
Executive Directors 執行董事							
Mr. Winston Yau-lai LO 羅友禮先生	231	4,904	3,808	314	9,257	3,532	12,789
Mr. Roberto GUIDETTI 陸博濤先生	116	6,089	3,676	216	10,097	3,309	13,406
Non-executive Directors 非執行董事							
Ms. Myrna Mo-ching LO 羅慕貞女士	131	-	-	-	131	-	131
Ms. Yvonne Mo-ling LO 羅慕玲女士	131	-	-	-	131	-	131
Independent Non-executive Directors 獨立非執行董事							
Dr. The Hon. Sir David Kwok-po LI 李國寶爵士	413	-	-	-	413	-	413
Mr. Valiant Kin-piu CHEUNG 張建標先生	426	-	-	-	426	-	426
Mr. Jan P.S. ERLUND Jan P.S. ERLUND 先生	402	-	-	-	402	-	402
Mr. Anthony John Liddell NIGHTINGALE 黎定基先生	307	-	-	-	307	-	307
	2,157	10,993	7,484	530	21,164	6,841	28,005

Note: These represent the estimated value of share options granted to the Directors under the Company's share option scheme. The value of these share options is measured according to the Group's accounting policies for share-based payment transactions as set out in note 1(q)(iv) and, in accordance with that policy, includes adjustments to reverse amounts accrued in previous years where grants of equity instruments are forfeited prior to vesting.

The details of these benefits in kind, including the principal terms and number of options granted, are disclosed under the paragraph "Share option scheme" in the directors' report and note 24.

附註:以股份為基礎之付款指根據本公司之購股權計劃授予董事之購股權之估計價值。此等購股權之價值乃根據附註 1(q)(iv)所載本集團就以股份為付款基礎之交易採用之會計政策而計量,而按照該政策,包括對過往年度累計而所授出的股本工具在歸屬前已被沒收之撥回金額所作之調整。

此等實物福利之詳情(包括已授出之購股權之主要條款及數目)於董事會報告「購股權計劃」一段及附註24中披露。

three) individuals are as follows:

(Expressed in Hong Kong dollars unless otherwise indicated) (除另有説明外,以港幣計算)

8 Individuals with highest emoluments

Of the five individuals with the highest emoluments, two (2016: two) are Directors whose emoluments are disclosed in note 7. The aggregate of the emoluments in respect of the other three (2016:

8 最高酬金人士

在五名最高酬金人士中,兩名(二零一六年:兩名)為董事,彼等之酬金於附註7中披露。其餘三名(二零一六年:三名)人士之酬金總額如下:

	2017 二零一七年 \$′000 千元	2016 二零一六年 \$'000 千元
Salaries and other emoluments 薪金及其他酬金	13,018	11,771
Retirement scheme contributions 退休計劃供款	614	533
Discretionary bonuses	4,199	4,413
酌情發放之花紅 Share-based payments 以股份為基礎之付款	4,029	4,368
	21,860	21,085

The emoluments of the three (2016: three) individuals with the highest emoluments are within the following bands:

三名(二零一六年:三名)最高酬金人士之酬金介乎以下組別:

	2017 二零一七年 Number of Individuals 人數	2016 二零一六年 Number of individuals 人數
\$5,000,001 to \$5,500,000	1	-
5,000,001 元至 5,500,000 元 \$6,000,001 to \$6,500,000	_	1
6,000,001 元至 6,500,000 元 \$6,500,001 to \$7,000,000	1	1
6,500,001 元至 7,000,000 元 \$7,500,001 to \$8,000,000	-	1
7,500,001 元至 8,000,000 元 \$9,500,001 to \$10,000,000 9,500,001 元至 10,000,000 元	1	-

財務報表附註

(Expressed in Hong Kong dollars unless otherwise indicated) (除另有説明外,以港幣計算)

Other comprehensive income

- (a) Tax effects relating to each component of (a) 有關其他全面收益各部份之税務 other comprehensive income:
- 9 其他全面收益
 - 影響:

		2017 二零一七年		2016 二零一六年			
	Before-tax amount 除税前金額 \$'000 千元	Tax benefit/ (expense) 税務利益/ (費用) \$'000 千元	Net-of-tax amount 扣除税項 金額 \$'000 千元	Before-tax amount 除税前金額 \$'000 千元	Tax benefit 税務利益 \$'000 千元	Net-of-tax amount 扣除税項 金額 \$'000 千元	
Exchange differences on translation of financial statements of subsidiaries outside Hong Kong 因換算香港以外地區附屬公司之財務報表而產生的匯兑差額	(87,588)	-	(87,588)	(41,943)	-	(41,943)	
Cash flow hedge: net movement in the hedging reserve 現金流量對沖:對沖儲備淨變動	(1,063)	175	(888)	(260)	43	(217)	
Remeasurement of employee retirement benefit liabilities 僱員退休福利負債之重新計量	10,140	(1,561)	8,579	(13,704)	2,247	(11,457)	
	(78,511)	(1,386)	(79,897)	(55,907)	2,290	(53,617)	

(b) Components of other comprehensive income:

(b) 其他全面收益之部份:

	2017 二零一七年 \$′000 千元	2016 二零一六年 \$'000 千元
Cash flow hedges:		
現金流量對沖:		
Effective portion of changes in fair value of hedging instruments recognised during the year 年內確認之對沖工具公允值變動之有效部份	(6,129)	(1,114)
Amounts transferred to initial carrying amount of hedged items 轉撥至對沖項目最初賬面值之金額	5,066	854
Net deferred tax credited to other comprehensive income 計入其他全面收益之遞延税項淨額	175	43
Net movement in the hedging reserve during the year recognised in other comprehensive income 年內於其他全面收益確認之對沖儲備淨變動	(888)	(217)

(Expressed in Hong Kong dollars unless otherwise indicated) (除另有説明外,以港幣計算)

10 Earnings per share

(a) Basic earnings per share

The calculation of basic earnings per share is based on the profit attributable to equity shareholders of the Company of \$618,372,000 (2016: \$530,616,000) and the weighted average number of 1,050,283,000 ordinary shares (2016: 1,042,467,000 ordinary shares) in issue during the year, calculated as follows:

Weighted average number of ordinary shares

10 每股盈利

(a) 每股基本盈利

每股基本盈利乃根據本公司股權持有人應佔溢利618,372,000元(二零一六年:530,616,000元)及年內已發行普通股之加權平均股數1,050,283,000股(二零一六年:1,042,467,000股普通股)計算,其計算如下:

普通股之加權平均股數

	2017 二零一七年 Number of shares 股份數目 ′000 千股	2016 二零一六年 Number of shares 股份數目 ′000 千股
Issued ordinary shares at 1st April 於四月一日之已發行普通股 Effect of share options exercised 已行使購股權之影響	1,047,330 2,953	1,039,515 2,952
Weighted average number of ordinary shares at 31st March (note 10(b)) 於三月三十一日之普通股之加權平均股數(附註10(b))	1,050,283	1,042,467

(b) Diluted earnings per share

The calculation of diluted earnings per share is based on the profit attributable to equity shareholders of the Company of \$618,372,000 (2016: \$530,616,000) and the weighted average number of 1,059,023,000 ordinary shares (2016: 1,053,076,000 ordinary shares) after adjusting for the effects of all dilutive potential ordinary shares, calculated as follows:

Weighted average number of ordinary shares (diluted)

(b) 每股攤薄盈利

每股攤薄盈利乃根據本公司股權持有人應佔溢利618,372,000元(二零一六年:530,616,000元)及就所有具潛在攤薄盈利之普通股之影響而作出調整後之普通股加權平均股數1,059,023,000股(二零一六年:1,053,076,000股普通股)計算,其計算如下:

普通股之加權平均股數(攤薄)

	2017 二零一七年 Number of shares 股份數目 ′000 千股	2016 二零一六年 Number of shares 股份數目 ′000 千股
Weighted average number of ordinary shares at 31st March (note 10(a)) 於三月三十一日之普通股之加權平均股數(附註 10(a)) Effect of deemed issue of ordinary shares under the Company's share option scheme for nil consideration 假設因根據本公司之購股權計劃以無償方式發行普通股之影響	1,050,283 8,740	1,042,467 10,609
Weighted average number of ordinary shares (diluted) at 31st March 於三月三十一日之普通股之加權平均股數(攤薄)	1,059,023	1,053,076

財務報表附註

(Expressed in Hong Kong dollars unless otherwise indicated) (除另有説明外,以港幣計算)

11 Property, plant and equipment

11 物業、廠房及設備

(a) (a)

		(Other property, pla 其他物業、)						
	Land and buildings held for own use	Factory machinery and equipment	Fixtures, furniture and office equipment	Motor vehicles	Construction in progress	Sub-total	Investment properties	for own use under operating leases 根據經營	Total
	持有作 自用之 土地及樓宇 \$'000 千元	工廠機器 及設備 \$'000 千元	裝置、 傢俬及 辦公室設備 \$'000千元	汽車 \$′000 千元	在建工程 \$'000 千元	小計 \$'000 千元	投資物業 \$′000 千元	租賃持有作 自用之租賃 土地權益 \$'000千元	總計 \$'000 千元
Cost: 成本:									
At 1st April 2015 於二零一五年四月一日	913,334	2,205,689	253,741	115,014	169,097	3,656,875	22,698	80,471	3,760,044
Exchange adjustments 匯兑調整	(16,067)	(34,247)	(1,646)	(1,018)	(9,461)	(62,439)	-	(3,289)	(65,728
Additions 添置	17,654	149,279	20,000	24,454	502,953	714,340	-	-	714,340
Transfer 轉撥	14,237	290,796	4,386	-	(309,419)	-	-	-	
Disposals 出售	(777)	(37,092)	(7,832)	(8,716)	-	(54,417)	-	-	(54,41)
Classified as assets held for sale (note 19) 分類為持作出售資產 (附註 19)	(76,268)	(257,421)	(21,376)	(644)	(1,869)	(357,578)	-	-	(357,578
At 31st March 2016 於二零一六年三月三十一日	852,113	2,317,004	247,273	129,090	351,301	3,896,781	22,698	77,182	3,996,66
Accumulated amortisation, depreciation and impairment losses: 累計攤銷、折舊及減值虧損:									
At 1st April 2015 於二零一五年四月一日	385,325	1,248,259	175,313	72,226	-	1,881,123	17,032	8,372	1,906,52
Exchange adjustments 匯兑調整	(5,487)	(15,127)	(857)	(546)	-	(22,017)	-	(365)	(22,38
Charge for the year 本年度攤銷及折舊	30,980	147,539	21,569	8,233	-	208,321	526	1,607	210,45
Recognition of impairment losses 確認減值虧損	-	679	-	-	-	679	-	-	67
Written back on disposals 出售時撥回	(188)	(33,980)	(5,291)	(8,161)	-	(47,620)	-	-	(47,62
Classified as assets held for sale (note 19) 分類為持作出售資產(附註 19)	(52,024)	(164,267)	(21,158)	(520)	-	(237,969)	-	-	(237,96
At 31st March 2016 於二零一六年三月三十一日	358,606	1,183,103	169,576	71,232	-	1,782,517	17,558	9,614	1,809,689
Net book value: 賬面淨值:									
At 31st March 2016 於二零一六年三月三十一日	493,507	1,133,901	77,697	57,858	351,301	2,114,264	5,140	67,568	2,186,97

財務報表附註

(Expressed in Hong Kong dollars unless otherwise indicated) (除另有説明外,以港幣計算)

11 Property, plant and equipment (Continued) 11 物業、廠房及設備 (續)

(a) (Continued) (a) (續)

		0	ther property, pla 其他物業、	int and equipme 廠房及設備	ent			Interests in leasehold land held	
	Land and buildings held for own use 持有作自用之土地及樓宇	Factory machinery and equipment 工廠機器 及設備	Fixtures, furniture and office equipment 裝置 像俬及 辦公室設備	Motor vehicles 汽車	Construction in progress 在建工程	Sub-total 小計	Investment properties 投資物業	for own use under operating leases 根據經營 租賃持有作 自用之租債 土地權益	Total 總計
	\$'000千元		新石至政府 \$′000 千元	\$′000千元	\$′000 千元	\$′000千元	\$′000千元	\$′000 千元	\$′000 千元
Cost: 成本:									
At 1st April 2016 於二零一六年四月一日	852,113	2,317,004	247,273	129,090	351,301	3,896,781	22,698	77,182	3,996,661
Exchange adjustments 匯兑調整	(27,928)	(70,289)	(3,581)	(2,255)	(17,514)	(121,567)	-	(4,446)	(126,013)
Additions 添置	28,523	77,334	24,794	14,228	52,495	197,374	-	-	197,374
Transfer 轉撥	113,960	191,559	34,088	-	(339,607)	-	-	-	-
Disposals 出售	(75)	(27,559)	(4,960)	(6,958)	-	(39,552)	-	-	(39,552)
At 31st March 2017 於二零一七年三月三十一日	966,593	2,488,049	297,614	134,105	46,675	3,933,036	22,698	72,736	4,028,470
Accumulated amortisation, depreciation and impairment losses: 累計攤銷、折舊及減值虧損:									
At 1st April 2016 於二零一六年四月一日	358,606	1,183,103	169,576	71,232	-	1,782,517	17,558	9,614	1,809,689
Exchange adjustments 匯兑調整	(9,250)	(27,791)	(1,934)	(1,020)	-	(39,995)	-	(580)	(40,575)
Charge for the year 本年度攤銷及折舊	32,784	169,222	25,664	10,639	-	238,309	526	1,520	240,355
Recognition of impairment losses 確認減值虧損	-	1,426	-	205	-	1,631	-	-	1,631
Written back on disposals 出售時撥回	(68)	(25,359)	(3,976)	(6,503)	-	(35,906)	-	-	(35,906)
At 31st March 2017 於二零一七年三月三十一日	382,072	1,300,601	189,330	74,553	-	1,946,556	18,084	10,554	1,975,194
Net book value: 賬面淨值:									
At 31st March 2017 於二零一七年三月三十一日	584,521	1,187,448	108,284	59,552	46,675	1,986,480	4,614	62,182	2,053,276

Government grants of \$4,021,000 (2016: \$30,839,000) were received from the PRC government in relation to the acquisition of plant and equipment and were netted off against the cost of the related assets during the year.

年內從中國政府收取有關購置廠房及設備的政府補助4,021,000元(二零一六年:30,839,000元)已從相關資產之成本扣除。

財務報表附註

(Expressed in Hong Kong dollars unless otherwise indicated) (除另有説明外,以港幣計算)

11 Property, plant and equipment (Continued)

- 11 物業、廠房及設備(續)
- (b) The analysis of net book value of properties is as follows:
- (b) 物業之賬面淨值之分析如下:

	2017 二零一七年 \$′000 千元	2016 二零一六年 \$'000 千元
In Hong Kong 香港		
– medium-term leases	122,396	131,309
– 中期租約 Outside Hong Kong		
香港以外地區 - freehold	75,378	77,230
- 永久業權	75,576	77,230
– long-term leases – 長期租約	10,289	11,040
- 反列性部分 - medium-term leases	443,249	346,567
- 中期租約		
– short-term leases – 短期租約	5	69
	651,317	566,215
Representing: 代表:		
10表。		
Land and buildings held for own use 持有作自用之土地及樓宇	584,521	493,507
Investment properties	4,614	5,140
投資物業 Interests in leasehold land held for own use under operating leases	62 102	67 560
根據經營租賃持有作自用之租賃土地權益	62,182	67,568
	651,317	566,215

(c) Property, plant and equipment held under finance leases

In addition to the leasehold land classified as being held under finance leases, the Group holds factory machinery and equipment under finance leases expiring from one to seven years. None of the leases includes contingent rentals.

At the end of the reporting period, the net book value of the factory machinery and equipment held under finance leases of the Group amounted to \$3,005,000 (2016: \$3,269,000). The Group's obligations under finance leases are secured by the lessor's charge over the leased assets.

(c) 以融資租賃持有之物業、廠房及 設備

除列作以融資租賃持有之租賃土地外,本集團透 過於一至七年內到期之融資租賃,持有工廠機器 及設備。該等租賃並無包括或然租金。

於匯報日,本集團以融資租賃持有之工廠機器 及設備之賬面淨值為3,005,000元(二零一六年: 3,269,000元)。本集團根據融資租賃之債務乃以 出租人之租賃資產押記作擔保。

財務報表附註

(Expressed in Hong Kong dollars unless otherwise indicated) (除另有説明外,以港幣計算)

11 Property, plant and equipment (Continued)

(d) Property, plant and equipment leased out under operating leases

The Group leases out investment properties under an operating lease. The leases runs for an initial period of three years, with an option to renew the lease after that date at which time all terms are renegotiated. None of the leases includes contingent rentals.

The Group's total future minimum lease payments under noncancellable operating lease are receivable as follows:

11 物業、廠房及設備(續)

(d) 根據經營租賃租出之物業、廠房 及設備

本集團以經營租賃租出投資物業。該等租賃初步 為期三年,並且有權選擇在到期日後續期,屆時 所有條款均可重新商定。該等租賃並無包括或然 租金。

本集團根據不可解除之經營租賃在日後應收之最 低租賃付款總額如下:

	2017 二零一七年 \$'000 千元	2016 二零一六年 \$'000 千元
Within one year 一年內	918	833

(e) The fair value of investment properties

The fair value of investment properties at 31st March 2017 is \$61,400,000 (2016: \$53,800,000) which is estimated at their open market value by reference to recent market transactions in comparable properties (2016: same basis of valuation adopted). The valuation was carried out by an independent firm of surveyors, Roma Appraisals Limited, who have among their staff members of the Hong Kong Institute of Surveyors with recent experience in the location and category of the properties being valued.

The fair value measurement is categorised as a Level 3 valuation under the three-level fair value hierarchy as defined in HKFRS 13, Fair value measurement. The level into which a fair value measurement is classified is determined with reference to observability and significance of the inputs used in the valuation technique as follows:

- Level 1 valuations: Fair value measured using only Level 1 inputs i.e. unadjusted quoted prices in active markets for identical assets or liabilities at the measurement date;
- Level 2 valuations: Fair value measured using Level 2 inputs i.e. observable inputs which fail to meet Level 1, and not using significant unobservable inputs. Unobservable inputs are inputs for which market data are not available; and
- Level 3 valuations: Fair value measured using significant unobservable inputs.

The fair value of investment properties is determined by using direct comparison approach with reference to the market price of comparable properties and adjusted for building quality and timing of the reference transaction. The significant unobservable input in the fair value measurement is the property-specific adjusting rate, which ranged from 0.94 to 1.04 (2016: 0.95 to 1.05).

e) 投資物業之公允值

投資物業於二零一七年三月三十一日之公允值 為61,400,000元(二零一六年:53,800,000元), 此乃經參考可比較物業之近期市場交易後按公開 市場價值進行估計(二零一六年:採取同一估值 基準)。估值乃由獨立測量師行羅馬國際評估有 限公司進行,其部份職員為香港測量師學會之會 員,在所估值物業之地區及類別具有相關近期經 驗。

公允值計量根據《香港財務報告準則》第13號「公允值計量」所界定之三級公允值架構分類為第三級估值。將某公允值計量分類之等級乃經參考如下估值方法所用數據之可觀察性及重要性後釐定:

- 第一級估值:僅使用第一級輸入數據(即於 計量日同類資產或負債於活躍市場之未經 調整報價)計量之公允值;
- 第二級估值:使用第二級輸入數據(即未能達到第一級之可觀察輸入數據)且並未使用重大不可觀察輸入數據計量之公允值。不可觀察輸入數據為無市場數據之輸入數據;及
- 第三級估值:使用重大不可觀察輸入數據 計量之公允值。

投資物業之公允值乃參考可比較物業之市價使用 直接比較法釐定,並就參考交易之樓宇質素及時 間作出調整。公允值計量之重大不可觀察輸入數 據乃個別物業調整率,介乎0.94至1.04(二零一六 年:0.95至1.05)。

財務報表附註

(Expressed in Hong Kong dollars unless otherwise indicated) (除另有説明外,以港幣計算)

11 Property, plant and equipment (Continued)

(f) Property, plant and equipment pledged against bank loans

The following items of property, plant and equipment are pledged to secure certain bank loans or bank facilities granted to the Group (note 21).

11 物業、廠房及設備(續)

(f) 就銀行貸款抵押之物業、廠房及 設備

以下物業、廠房及設備項目已予抵押,以擔保本集團獲授之若干銀行貸款或銀行信貸(附註 21)。

	2017 二零一七年 \$′000 千元	2016 二零一六年 \$′000 千元
Net book value of pledged assets: 抵押資產之賬面淨值:		
Factory machinery and equipment 工廠機器及設備	62,768	67,871

(g) Deposits for the acquisition of property, plant and equipment

As at 31st March 2017, the Group paid deposits totalling \$1,125,000 (2016: \$309,000) to acquire property, plant and equipment. The remaining amount of the consideration for the acquisition is included in capital commitments (note 28(a)).

(g) 購置物業、廠房及設備之訂金

於二零一七年三月三十一日,本集團為購置物業、廠房及設備而支付訂金合共1,125,000元(二零一六年:309,000元)。購置代價之餘下金額計入資本承擔(附註28(a))。

12 Intangible assets

12 無形資產

	Brand name 品牌名稱 \$'000 千元	Customer list 客戶名單 \$′000 千元	Total 總計 \$'000 千元
Cost: 成本:			
At 1st April 2015 於二零一五年四月一日	7,399	10,958	18,357
Exchange adjustments 匯兑調整	151	-	151
At 31st March 2016 於二零一六年三月三十一日	7,550	10,958	18,508
Accumulated amortisation: 累計攤銷:			
At 1st April 2015 於二零一五年四月一日	2,590	10,958	13,548
Exchange adjustments 匯兑調整	63	-	63
Charge for the year 本年度攤銷	367	-	367
At 31st March 2016 於二零一六年三月三十一日	3,020	10,958	13,978
Net book value: 賬面淨值:			
At 31st March 2016 於二零一六年三月三十一日	4,530	-	4,530

財務報表附註

(Expressed in Hong Kong dollars unless otherwise indicated) (除另有説明外,以港幣計算)

12 Intangible assets (Continued)

12 無形資產 (續)

	Brand name 品牌名稱 \$′000 千元	Customer list 客戶名單 \$′000 千元	Total 總計 \$′000 千元
Cost: 成本:			
At 1st April 2016 於二零一六年四月一日	7,550	10,958	18,508
Exchange adjustments 匯兑調整	(259)	-	(259)
At 31st March 2017 於二零一七年三月三十一日	7,291	10,958	18,249
Accumulated amortisation: 累計攤銷:			
At 1st April 2016 於二零一六年四月一日	3,020	10,958	13,978
Exchange adjustments 匯兑調整	(106)	-	(106)
Charge for the year 本年度攤銷	367	-	367
At 31st March 2017 於二零一七年三月三十一日	3,281	10,958	14,239
Net book value: 賬面淨值:			
At 31st March 2017 於二零一七年三月三十一日	4,010	-	4,010

The amortisation charges for the year are included in "other operating expenses" in the consolidated statement of profit or loss.

本年度之攤銷費用已計入綜合損益表之「其他經 營費用」內。

財務報表附註

(Expressed in Hong Kong dollars unless otherwise indicated) (除另有説明外,以港幣計算)

13 Goodwill

13 商譽

	2017 二零一七年 \$′000 千元	2016 二零一六年 \$′000 千元
Cost: 成本:		
At 1st April 於四月一日	36,547	35,813
Exchange adjustments 匯兑調整	(1,254)	734
At 31st March 於三月三十一日	35,293	36,547

Impairment tests for cash-generating unit containing goodwill

Goodwill arose from the acquisition of the entire share capital in Unicurd Food Co. (Private) Limited ("Unicurd"). Therefore it is allocated to the Singapore segment according to the country of operation of Unicurd for impairment testing purposes.

The recoverable amount of the Unicurd operation is determined based on a value-in-use calculation. That calculation uses cash flow projections based on financial budgets approved by management covering a three-year period. Cash flows beyond the three-year period are extrapolated using an annual growth rate of 3% (2016: 3%). The growth rate does not exceed the long-term average growth rate for the business in which the Unicurd operation operate.

Key assumptions used for the value-in-use calculation:

包含商譽之現金產生單位之減值測試

商譽因收購統一食品(私人)有限公司(「統一」) 之全部股本而產生。因此,商譽按照統一經營所 在國家分配至新加坡分部以進行減值測試。

統一業務之可收回金額乃根據使用價值計算釐定。該計算使用按管理層批准之三年期財政預算得出之現金流量預測。三年期以後之現金流量則使用3%(二零一六年:3%)之年增長率推算。該增長率不超過統一業務所經營業務之長期平均增長率。

計算使用價值時採用之主要假設如下:

	2017 二零一七年	2016 二零一六年
- Gross margin - 毛利率 - Average annual sales growth rate for the three-year period - 於三年期間之平均年銷售增長率 - Pre-tax discount rate - 除税前折現率	34.8% 13.4% 14.0%	35.0% 12.0% 14.0%

Management determined the budgeted gross margin and sales growth rate based on past performance and its expectation for market development. The discount rate used is pre-tax and reflects specific risks relating to the relevant segment.

Management believes that any reasonably possible change in the key assumptions on which the recoverable amount is based would not cause the carrying amount to exceed its recoverable amount.

管理層根據過往表現及其對市場發展之預測,確 定預算毛利率及銷售增長率。所使用之折現率則 為反映相關分部特定風險之除税前折現率。

管理層認為,釐定可收回金額所依據之主要假設 出現任何合理可能變動,均不會導致賬面值超過 其可收回金額。

財務報表附註

(Expressed in Hong Kong dollars unless otherwise indicated) (除另有説明外,以港幣計算)

14 Subsidiaries

The following list contains the particulars of the subsidiaries of the Group. The class of shares held is ordinary unless otherwise stated.

All of these are controlled subsidiaries as defined under note 1(d) and have been consolidated into the Group's financial statements.

14 附屬公司

下表載有本集團附屬公司之詳情。除另有註明 外,本集團持有之股份類別均為普通股。

此等附屬公司均為附註 1(d) 所界定之受控制附屬公司, 並在本集團之財務報表內綜合計算。

Name of company 公司名稱	Place of incorporation/ establishment and operation 註冊成立/ 成立及 營業地點	Particulars of issued and paid-up capital 已發行及 繳足股本詳情	Proport ownership 擁有權權 held by the Company 本公司 持有	o interest	Principal activities 主要業務
Vitasoy USA Inc.	United States of America 美利堅合眾國	Common stock: US\$32,841,222 普通股: 32,841,222美元 Convertible series A preferred stock: US\$38,400,000 可換股 A 類 優先股: 38,400,000美元	100	_	Manufacture and sale of soya related products (note 19) 生產及銷售 豆製產品 (附註19)
Shenzhen Vitasoy (Guang Ming) Foods and Beverage Company Limited (note (i)) 深圳維他 (光明) 食品飲料 有限公司 (附註(i))	The PRC 中國	RMB80,000,000 人民幣 80,000,000 元	85	-	Manufacture and sale of beverages 生產及 銷售飲品
Vitasoy (China) Investments Company Limited 維他奶 (中國) 投資有限公司	Hong Kong 香港	2 shares 2 股股份	100	-	Investment holding 投資控股

財務報表附註

(Expressed in Hong Kong dollars unless otherwise indicated) (除另有説明外,以港幣計算)

14 Subsidiaries (Continued)

14 附屬公司(續)

Name of company 公司名稱	Place of incorporation/ establishment and operation 註冊成立/ 成立及 營業地點	Particulars of issued and paid-up capital 已發行及 繳足股本詳情	ownershi 擁有權材 held by the Company 本公司 持有	tion of p interest 輩益比率 held by a subsidiary 附屬公司 持有	
			%	%	
Vitasoy (Shanghai) Company Limited (note (ii)) 維他奶(上海)有限公司 (附註 (ii))	The PRC 中國	HK\$219,461,176 港幣 219,461,176 元	-	100	Manufacture and sale of beverages 生產及 銷售飲品
Vita International Holdings Limited 維他國際集團有限公司	Hong Kong 香港	2 shares 2 股股份	100	-	Investment holding 投資控股
Vitasoy Australia Products Pty. Ltd. ("VAP") (「VAP」)	Australia 澳洲	V class shares: A\$8,925,000 V類股: 8,925,000澳元 N class shares: A\$8,575,000 N類股: 8,575,000澳元	-	51	Manufacture and sale of beverages 生產及 銷售飲品
Vitasoja (Macau) Limitada 維他奶 (澳門) 有限公司	Macau 澳門	MOP100,000 澳門幣 100,000 元	100	-	Distribution of beverages 分銷飲品
Produtos De Soja Hong Kong (Macau) Limitada 香港荳品 (澳門) 有限公司	Macau 澳門	MOP10,000 澳門幣 10,000 元	-	100	Dormant 暫無營業
Vitaland Services Limited 維他天地服務有限公司	Hong Kong 香港	300,000 shares 300,000 股股份	100	-	Operation of tuck shops and concessions 經營學校小食部 及小食攤位
Hong Kong Gourmet Limited 香港美食有限公司	Hong Kong 香港	2 shares 2 股股份	-	100	Provision of catering services 提供餐飲服務

(Expressed in Hong Kong dollars unless otherwise indicated) (除另有説明外,以港幣計算)

14 Subsidiaries (Continued)

14 附屬公司(續)

Name of company	Place of incorporation/ establishment and operation	Particulars of issued and paid-up capital	Propor ownershi 擁有權 權	p interest 〖益比率	Principal activities
公司名稱	註冊成立/ 成立及 營業地點	已發行及 繳足股本詳情	held by the Company 本公司 持有 %	held by a subsidiary 附屬公司 持有 %	
The Hong Kong Soya Bean Products Company, Limited 香港荳品有限公司	Hong Kong 香港	2 shares 2 股股份	100	-	Property investment 物業投資
Vitasoy Distributors (Singapore) Pte. Ltd.	Singapore 新加坡	S\$2,500,000 2,500,000 坡元	100	-	Dormant 暫無營業
Vitasoy Investment Holdings Limited 維他奶投資控股有限公司	Hong Kong 香港	1 share 1 股股份	100	-	Investment holding 投資控股
Vitasoy Holdings (Malta) Limited	Malta 馬爾他	Ordinary shares: HK\$20,257 普通股: 港幣 20,257 元 Deferred share: HK\$7 遞延股份: 港幣 7 元	-		ales of beverages and exploitation of intellectual rights of property 銷售飲品及 運用知識產權
Vitasoy International Investment Limited 維他奶國際投資有限公司	Hong Kong 香港	1 share 1 股股份	100	-	Investment holding 投資控股
Vitasoy Investment (Singapore) Pte. Ltd.	Singapore 新加坡	S\$10,000 10,000 坡元	-	100	Investment holding 投資控股
Unicurd Food Co. (Private) Limited 統一食品(私人)有限公司	Singapore 新加坡	S\$1,800,000 1,800,000 坡元	-	100	Manufacture and sale of soya related products 生產及銷售 豆製產品
Vitasoy (China) Holdings Limited 維他奶 (中國) 控股有限公司	Hong Kong 香港	1 share 1 股股份	100	-	Investment holding 投資控股

財務報表附註

(Expressed in Hong Kong dollars unless otherwise indicated) (除另有説明外,以港幣計算)

14 Subsidiaries (Continued)

14 附屬公司(續)

Name of company	Place of incorporation/ establishment and operation	Particulars of issued and paid-up capital	Propor ownershi _l 擁有權權	o interest	Principal activities
公司名稱	註冊成立/ 成立及 營業地點	已發行及 繳足股本詳情	held by the Company 本公司 持有 %	held by a subsidiary 附屬公司 持有 %	主要業務
Vitasoy (Foshan) Company Limited (note (iii)) 維他奶(佛山)有限公司 (附註 (iii))	The PRC 中國	RMB200,000,000 人民幣 200,000,000 元	-	85	Manufacture and sale of beverages 生產及銷售飲品
Vitasoy (Wuhan) Company Limited (note (iv)) 維他奶 (武漢) 有限公司 (附註 (iv))	The PRC 中國	RMB170,000,000 人民幣 170,000,000 元	-	100	Manufacture and sale of beverages 生產及銷售飲品

Notes:

- (i) Shenzhen Vitasoy (Guang Ming) Foods and Beverage Company Limited ("Shenzhen Vitasoy") is a sino-foreign equity joint venture established in the PRC and is to be operated up to 2049.
- (ii) Vitasoy (Shanghai) Company Limited is a wholly foreign owned subsidiary established in the PRC and is to be operated up to 2045.
- (iii) Vitasoy (Foshan) Company Limited ("Vitasoy Foshan") is a sino-foreign equity joint venture established in the PRC and is to be operated up to 2049.
- (iv) Vitasoy (Wuhan) Company Limited is a wholly foreign owned subsidiary established in the PRC and is to be operated up to 2064.

附註:

- (i) 深圳維他(光明)食品飲料有限公司(「深圳維他奶」)為於中國成立之中外合資合營公司,經營期至二零四九年止。
- (ii) 維他奶(上海)有限公司為於中國成立之全 外資附屬公司,經營期至二零四五年止。
- (iii) 維他奶(佛山)有限公司(「佛山維他奶」) 為於中國成立之中外合資合營公司,經營 期至二零四九年止。
- (iv) 維他奶(武漢)有限公司為於中國成立之全 外資附屬公司,經營期至二零六四年止。

(Expressed in Hong Kong dollars unless otherwise indicated) (除另有説明外,以港幣計算)

14 Subsidiaries (Continued)

The following table lists out the information relating to Shenzhen Vitasoy, Vitasoy Foshan and VAP, the subsidiaries of the Group which have material non-controlling interests ("NCI"). The summarised financial information presented below represents the amounts before any inter-company elimination.

14 附屬公司(續)

下表載列有關擁有重大非控股權益(「非控股權益」)之本集團附屬公司深圳維他奶、佛山維他奶及VAP之資料。下文呈列之財務資料概要指作出任何公司間撇銷前之金額。

	Shenzhei 深圳絲		Vitasoy 佛山維		VA	NP .
	2017	2016	2017	2016	2017	2016
	二零一七年 \$′000 千元	二零一六年 \$′000千元	二零一七年 \$′000 千元	二零一六年 \$′000 千元	二零一七年 \$′000 千元	二零一六年 \$'000千元
NCI percentage 非控股權益百分比	15%	15%	15%	15%	49%	49%
Current assets 流動資產	107,601	189,525	131,925	141,795	166,669	156,264
Non-current assets 非流動資產	182,800	216,695	561,370	640,058	196,277	197,353
Current liabilities 流動負債	(42,997)	(126,692)	(103,607)	(422,533)	(105,240)	(106,794)
Non-current liabilities 非流動負債	-	-	(219,130)	-	(1,293)	(9,475)
Net assets 淨資產	247,404	279,528	370,558	359,320	256,413	237,348
Carrying amount of NCI 非控股權益之賬面值	37,111	41,929	55,584	53,898	125,642	116,301
Revenue 收入	469,157	626,322	767,265	585,794	472,240	420,088
Profit for the year 本年度溢利	42,172	60,568	68,074	50,511	37,520	36,665
Total comprehensive income 全面收益總額	42,172	60,568	68,074	50,511	37,748	35,078
Profit allocated to NCI 分配至非控股權益 之溢利	6,326	9,085	10,211	7,577	18,385	17,966
Dividend paid to NCI 向非控股權益派發股息	8,951	6,991	5,385	10,499	9,129	7,073
Cash flows generated						
from operating activities 經營活動所得現金流量	70,300	67,049	63,008	164,890	71,522	38,914
Cash flows used in investing activities	(4,437)	(47,818)	(22,073)	(251,076)	(13,506)	(20,941)
投資活動所用現金流量 Cash flows (used in)/						
generated from financing activities 融資活動(所用)/ 所得現金流量	(57,598)	(47,295)	(37,761)	70,290	(51,731)	(31,122)

財務報表附註

(Expressed in Hong Kong dollars unless otherwise indicated) (除另有説明外,以港幣計算)

15 Interest in joint venture

Details of the Group's interest in the joint venture, which is accounted for using the equity method in the consolidated financial statements, are as follows:

15 於合營公司之權益

本集團於合營公司之權益(其採用權益法於綜合 財務報表內入賬)詳情如下:

				F	Proportion of ov 擁有權材	vnership intere 霍益比率	est
Name of joint venture 合營公司名稱	Form of business structure 業務架構形式	Place of incorporation and business 註冊成立及營業地點	Particular of issued and paid-up capital 已發行及 繳足股本詳情	Group's effective interest 本集團之 實際權益 %	Held by the Company 本公司 持有 %	Held by a subsidiary 附屬公司 持有 %	Principal activity 主要業務
Vitasoy-URC, Inc.	Incorporated 註冊成立	The Republic of the Philippines ("the Philippines") 菲律賓共和國 (「菲律賓」)	Registered capital of PHP10,000,000 註冊資本 10,000,000 披索	50	-	50	Sale of beverages (note 1) 銷售飲品 (附註 1)

Note 1: Vitasoy-URC, Inc. was established by the Company with a major branded consumer food and beverage company in the Philippines, the other investor to this joint venture, for sales of the Group's plant-based beverages in the Philippines. Vitasoy-URC, Inc. is mainly engaged in the sale of beverages.

附註1: Vitasoy-URC, Inc.由本公司與一家菲律賓 主要品牌消費飲品食品公司(為該合營 公司之另一名投資者)成立,以於菲律 賓銷售本集團以植物成分為主之飲品。 Vitasoy-URC, Inc.主要從事飲品銷售。

16 Inventories

(a) Inventories in the consolidated statement of financial position comprise:

16 存貨

(a) 綜合財務狀況表中之存貨包括:

	2017 二零一七年 \$′000 千元	2016 二零一六年 \$'000 千元
Raw materials 原材料 Finished goods 製成品	329,754 252,692	317,051 211,213
	582,446	528,264

財務報表附註

(Expressed in Hong Kong dollars unless otherwise indicated) (除另有説明外,以港幣計算)

16 Inventories (Continued)

(b) The analysis of the amount of inventories recognised as an expense and included in profit or loss is as follows:

16 存貨(續)

(b) 已於損益內確認為開支之存貨金額分析如下:

	2017 二零一七年 \$′000 千元	2016 二零一六年 \$'000 千元
Carrying amounts of inventories sold 已售存貨之賬面值 Write down of inventories 撇減存貨	2,530,493 5,664	2,789,077 19,062
	2,536,157	2,808,139

17 Trade and other receivables

17 應收賬款及其他應收款

	2017 二零一七年 \$′000 千元	2016 二零一六年 \$'000 千元
Trade debtors and bills receivable 應收賬款及應收票據 Less: Allowance for doubtful debts (note 17(b)) 減:呆壞賬撥備 (附註 17(b))	677,129 (3,375)	637,940 (1,227)
Other debtors, deposits and prepayments 其他應收款、按金及預付款項	673,754 226,249 900,003	636,713 190,914 827,627

The amount of the Group's other debtors, deposits and prepayments expected to be recovered or charged as expense after more than one year is \$37,634,000 (2016: \$29,691,000). All of the other trade and other receivables are expected to be recovered or recognised as expense within one year.

(a) Ageing analysis

As of the end of the reporting period, the ageing analysis of trade debtors and bills receivable (which are included in trade and other receivables), based on the invoice date and net of allowance for doubtful debts, is as follows:

本集團預期於超過一年後收回或扣除為開支之其 他應收款、按金及預付款項為37,634,000元(二 零一六年:29,691,000元)。所有其他應收賬款及 其他應收款預期於一年內收回或確認為開支。

(a) 賬齡分析

於匯報日,應收賬款及應收票據(已包括於應收 賬款及其他應收款內)按發票日期及扣除呆壞賬 撥備之賬齡分析如下:

財務報表附註

(Expressed in Hong Kong dollars unless otherwise indicated) (除另有説明外,以港幣計算)

17 Trade and other receivables (Continued)

17 應收賬款及其他應收款(續)

(a) Ageing analysis (Continued)

(a) 賬齡分析(續)

	2017 二零一七年 \$′000 千元	2016 二零一六年 \$'000 千元
Within three months 三個月內	648,675	620,989
Three to six months 三至六個月	23,270	14,154
Over six months 六個月以上	1,809	1,570
	673,754	636,713

Trade receivables are due within one to three months from the date of billing. Further details on the Group's credit policy are set out in note 27(a).

應收賬款於發票日期起計一至三個月內到期。有 關本集團信貸政策之進一步詳情載於附註 27(a)。

(b) Impairment of trade debtors and bills receivable

Impairment losses in respect of trade debtors and bills receivable are recorded using an allowance account unless the Group is satisfied that recovery of the amount is remote, in which case the impairment loss is written off against trade debtors and bills receivable directly (see note 1(k)(i)).

The movement in the allowance for doubtful debts during the year is as follows:

(b) 應收賬款及應收票據之減值

除非本集團信納收回該筆款項之可能性渺茫,否 則應收賬款及應收票據之減值虧損使用撥備賬記 錄。若可收回之可能性渺茫,有關減值虧損直接 於應收賬款及應收票據中撇銷(見附註1(k)(i))。

呆壞賬撥備於年內之變動如下:

	2017 二零一七年 \$′000 千元	2016 二零一六年 \$'000 千元
At 1st April 於四月一日	1,227	1,287
Exchange adjustments 匯兑調整	(34)	(4)
Impairment losses recognised	4,186	141
確認減值虧損 Uncollectible amounts written off 不可收回金額之撇銷	(2,004)	(197)
At 31st March 於三月三十一日	3,375	1,227

(Expressed in Hong Kong dollars unless otherwise indicated) (除另有説明外,以港幣計算)

17 Trade and other receivables (Continued)

(b) Impairment of trade debtors and bills receivable (Continued)

At 31st March 2017, the Group's trade debtors and bills receivable of \$3,375,000 (2016: \$1,227,000) were individually determined to be impaired. The individually impaired receivables related to customers that were in financial difficulties. The Group does not hold any collateral over these balances.

(c) Trade debtors and bills receivable that are not impaired

The ageing analysis of trade debtors and bills receivable that are neither individually nor collectively considered to be impaired are as follows:

17 應收賬款及其他應收款(續)

(b) 應收賬款及應收票據之減值(續)

於二零一七年三月三十一日,本集團之應收賬款及應收票據3,375,000元(二零一六年:1,227,000元)乃個別釐定為已減值。該等已個別減值之應收款與有財務困難之客戶有關。本集團並無就此等結餘持有任何抵押品。

(c) 並無減值之應收賬款及應收票據

並無個別或集體被視作已減值之應收賬款及應收 票據之賬齡分析如下:

	2017 二零一七年 \$′000 千元	2016 二零一六年 \$'000 千元
Neither past due nor impaired 無逾期亦無減值	557,823	507,616
Less than one month past due 逾期少於一個月	106,488	108,832
One to three months past due 逾期一至三個月	8,398	15,966
More than three months but less than twelve months past due 逾期超過三個月但少於十二個月	1,042	4,237
超射超過三個月ピラドイー個月 More than twelve months past due 逾期超過十二個月	3	62
Amounts past due 逾期金額	115,931	129,097
	673,754	636,713

Receivables that were neither past due nor impaired relate to a wide range of customers for whom there was no recent history of default.

Receivables that were past due but not impaired relate to a number of independent customers that have a good track record with the Group. Based on past experience, management believes that no impairment allowance is necessary in respect of these balances as there has not been a significant change in credit quality and the balances are still considered fully recoverable. The Group does not hold any collateral over these balances.

無逾期亦無減值之應收款,均為與近期並無拖欠 還款紀錄之廣泛客戶有關。

逾期但並無減值之應收款與多名獨立客戶有關, 該等客戶與本集團間之信貸紀錄良好。根據過往 經驗,由於其信貸質素並無重大變動,管理層相 信毋須就該等結餘作出減值撥備,同時認為該等 結餘仍可全數收回。本集團並無就該等結餘持有 任何抵押品。

財務報表附註

(Expressed in Hong Kong dollars unless otherwise indicated) (除另有説明外,以港幣計算)

18 Cash and bank deposits

18 現金及銀行存款

(a) Cash and bank deposits comprise:

(a) 現金及銀行存款包括:

	2017 二零一七年 \$′000 千元	2016 二零一六年 \$'000 千元
Cash at bank and in hand 銀行結存及庫存現金 Bank deposits maturing within three months when placed 存款期於三個月內之銀行存款	258,387 594,262	221,088 50,157
Cash and cash equivalents in the consolidated cash flow statement 綜合現金流量表內之現金及現金等值項目 Bank deposits maturing after three months 存款期超過三個月之銀行存款	852,649 470	271,245 486
Cash and bank deposits in the consolidated statement of financial position 綜合財務狀況表內之現金及銀行存款 Long-term bank deposits 長期銀行存款	853,119 -	271,731 1,406
	853,119	273,137

At 31st March 2017, certain Renminbi ("RMB") and United States dollars bank balances totalling \$122,785,000 (2016: \$55,921,000 for RMB) were designated as a hedge against the foreign currency risk on future purchase of raw materials. The loss on re-translation of these bank balances at the exchange rate ruling at the end of the reporting period was included in other comprehensive income.

於二零一七年三月三十一日,若干以人民幣及美元計值之銀行結存合共122,785,000元(二零一六年以人民幣計值之銀行結存:55,921,000元)被指定用作對沖日後購買原材料之外匯風險。按匯報日之匯率重新換算該等銀行結存之虧損已計入其他全面收益。

財務報表附註

(Expressed in Hong Kong dollars unless otherwise indicated) (除另有説明外,以港幣計算)

18 Cash and bank deposits (Continued)

(b) Reconciliation of profit before taxation to (b) 除税前溢利與經營業務所得現金 cash generated from operations:

18 現金及銀行存款(續)

之對賬:

		2017	2016
		二零一七年	二零一六年
	Note 附註	\$′000 千元	\$′000 千元
Profit before taxation 除税前溢利		843,677	599,308
Adjustments for: 調整:			
– Share of losses of joint venture – 應佔合營公司虧損		627	-
 Net gain on disposal of assets and liabilities held for sale 出售持作出售之資產及負債之淨收益 	19	(189,595)	-
– Depreciation of property, plant and equipment – 物業、廠房及設備之折舊	5(c)	238,309	208,321
- Depreciation of investment properties - 投資物業之折舊	5(c)	526	526
- Amortisation of interests in leasehold land held			
for own use under operating leases – 根據經營租賃持有作自用之租賃土地權益之攤銷	5(c)	1,520	1,607
- Amortisation of intangible assets - 無形資產之攤銷	5(c)	367	367
 Recognition of impairment losses on property, 			
plant and equipment - 確認物業、廠房及設備之減值虧損	5(c)	1,631	679
- Interest on bank loans - 銀行貸款之利息	5(a)	3,529	3,768
- Finance charges on obligations under finance leases - 融資租賃債務之財務費用	5(a)	201	276
- Interest income - 利息收入	4	(5,314)	(2,002)
Net loss on disposal of property, plant and equipment出售物業、廠房及設備之虧損淨額	5(c)	2,634	5,110
 Net (gain)/loss on forward exchange contracts not 			
designated as hedging instruments - 非指定為對沖工具之遠期外匯合約之淨(收益)/虧損	5(c)	(124)	2,190
- Equity settled share-based payment expenses - 以股份為付款基礎之費用	5(b)	11,739	12,393
- Foreign exchange gain - 匯兑收益		(214)	(1,393)

財務報表附註

(Expressed in Hong Kong dollars unless otherwise indicated) (除另有説明外,以港幣計算)

18 Cash and bank deposits (Continued)

(b) Reconciliation of profit before taxation to cash generated from operations: (Continued)

18 現金及銀行存款(續)

(b) 除税前溢利與經營業務所得現金 之對賬:(續)

Note 附註	2017 二零一七年 \$′000 千元	2016 二零一六年 \$'000 千元
Changes in working capital: 營運資金變動:		
– Increase in inventories – 存貨增加	(73,470)	(18,121)
- Increase in trade and other receivables - 應收賬款及其他應收款增加	(46,258)	(89,402)
- Increase in trade and other payables - 應付賬款及其他應付款增加	275,670	21,756
- 應可成款及其他應可就增加 - Increase in employee retirement benefit liabilities - 僱員退休福利負債增加	4,173	4,095
Cash generated from operations 經營業務所得現金	1,069,628	749,478

19 Disposal group held for sale

The assets and liabilities of Vitasoy USA Inc. attributable to the Disposal had been classified as a disposal group held for sale and were presented separately in the consolidated statement of financial position as at 31st March 2016. The Disposal was completed on 9th May 2016 at a consideration of US\$51.4 million (equivalent to approximately HK\$398.9 million). All the assets and liabilities held for sale were derecognised upon completion and a pre-tax gain of US\$24.4 million (equivalent to approximately HK\$189.6 million) was recognised as other income for the year ended 31st March 2017.

As at 31st March 2017, there was balance of the consideration of US\$5 million (equivalent to approximately HK\$38.8 million) held in an escrow account which was recorded in other receivables.

Vitasoy USA Inc. continues to import beverage products from Hong Kong for sale in North America after the Disposal.

19 持作出售之出售組合

Vitasoy USA Inc.有關出售事項之資產及負債已分類為持作出售組合,並於二零一六年三月三十一日之綜合財務狀況表內分開呈列。出售事項於二零一六年五月九日完成,代價為51,400,000美元(相等於約港幣398,900,000元)。於完成後,所有持作出售之資產及負債已終止確認,而24,400,000美元(相等於約港幣189,600,000元)之除稅前收益已確認為截至二零一七年三月三十一日止年度之其他收入。

於二零一七年三月三十一日,託管賬戶所持之代價結餘5,000,000美元(相等於約港幣38,800,000元)於其他應收款內入賬。

於出售事項後,Vitasoy USA Inc.繼續從香港進口 飲品產品於北美洲銷售。

財務報表附註

(Expressed in Hong Kong dollars unless otherwise indicated) (除另有説明外,以港幣計算)

19 Disposal group held for sale (Continued)19 持作出售之出售組合 (續)The details of the Disposal are as follows:出售事項之詳情如下:

The details of the Disposal are as follows:

	2017 二零一七年 \$′000 千元
Consideration received and receivable 已收代價及應收款	398,874
Net assets of disposal group as at the date of disposal 出售組別於出售日期之淨資產 Carrying amount of property, plant and equipment	(118,029)
物業、廠房及設備之賬面值 Carrying amount of inventories 存貨之賬面值	(40,046)
Carrying amount of trade and other receivables 應收賬款及其他應收款之賬面值	(54,897)
Carrying amount of trade and other payables 應付賬款及其他應付款之賬面值	25,544
Transaction costs 交易成本	(21,851)
Net gain on disposal of assets and liabilities classified as held for sale (note 3(b)) 出售分類為持作出售之資產及負債之淨收益 (附註 3(b))	189,595
Total consideration satisfied by cash 以現金支付之代價總額	398,874
Cash to be received 將收到之現金	(38,797)
	360,077
Transaction costs 交易成本	(21,851)
Net cash inflow on disposal of assets and liabilities held for sale 出售持作出售之資產及負債之現金流入淨額	338,226

(Expressed in Hong Kong dollars unless otherwise indicated) (除另有説明外,以港幣計算)

20 Trade and other payables

20 應付賬款及其他應付款

	2017 二零一七年 \$′000 千元	2016 二零一六年 \$′000 千元
Trade creditors and bills payable 應付賬款及應付票據 Accrued expenses and other payables 應計費用及其他應付款 Derivative financial instruments 衍生金融工具	497,239 969,047 618	416,294 868,395 2,190
	1,466,904	1,286,879

All of the trade and other payables are expected to be settled within one year, except for customer deposits amounting to \$15,864,000 (2016: \$15,545,000) which are expected to be settled after more than one year.

本集團預期所有應付賬款及其他應付款將於一年內償還,惟15,864,000元(二零一六年: 15,545,000元)之客戶按金則預期於超過一年後償還。

As of the end of the reporting period, the ageing analysis of trade creditors and bills payable, based on the invoice date, is as follows:

於匯報日,應付賬款及應付票據按發票日期之賬 齡分析如下:

	2017 二零一七年 \$′000 千元	2016 二零一六年 \$′000 千元
Within three months 三個月內 Three to six months	496,435 431	401,024 14,364
三至六個月 Over six months 六個月以上	373	906
	497,239	416,294

The Group's general payment terms are one to two months from the invoice date.

本集團之一般付款期限為自發票日期起計一至兩 個月。

21 Bank loans

At 31st March 2017, the bank loans were repayable as follows:

21 銀行貸款

於二零一七年三月三十一日,銀行貸款須於下列 期限償還:

	2017 二零一七年 \$′000 千元	2016 二零一六年 \$'000 千元
Within one year or on demand 一年內或按要求	7,329	139,652
After one year but within two years 一年後但於兩年內	150,000	107,341
After two years but within five years 兩年後但於五年內	50,000	100,000
	200,000	207,341
	207,329	346,993

(Expressed in Hong Kong dollars unless otherwise indicated) (除另有説明外,以港幣計算)

21 Bank loans (Continued)

At 31st March 2017, bank loans totalling \$7,329,000 (2016: \$27,986,000) are secured by charges over property, plant and equipment with net book value totalling \$62,768,000 (2016: \$67,871,000) (note 11(f)).

Certain of the Group's banking facilities are subject to the fulfilment of covenants relating to certain financial ratios, as are commonly found in lending arrangements with financial institutions. If the Group were to breach the covenants, the drawn down facilities would become payable on demand. The Group regularly monitors its compliance with these covenants. Further details of the Group's management of liquidity risk are set out in note 27(b). As at 31st March 2017 and 2016, none of the covenants relating to the drawn down facilities had been breached.

22 Obligations under finance leases

At 31st March 2017, the Group had obligations under finance leases repayable as follows:

21 銀行貸款(續)

於二零一七年三月三十一日,合共7,329,000元(二零一六年:27,986,000元)之銀行貸款乃以賬面淨值合共62,768,000元(二零一六年:67,871,000元)之物業、廠房及設備作為抵押擔保(附註11(f))。

本集團若干銀行信貸須符合與若干財務比率有關之契諾,此乃與財務機構訂立貸款安排時之常見規定。倘若本集團違反有關契諾,則須按要求償還已提取之信貸額。本集團定期監察其遵守該等契諾之情況。有關本集團管理流動資金風險之進一步詳情載於附註27(b)。於二零一七年及二零一六年三月三十一日,本集團概無違反任何有關提取信貸之契諾。

22 融資租賃之債務

於二零一七年三月三十一日,本集團根據融資租 賃須償還之債務如下:

	二 Present	2017 零一七年	 Present	2016 零一六年
	value of the minimum lease payments 最低租賃 付款之現值 \$'000 千元	Total minimum lease payments 最低租賃 付款總額 \$'000 千元	value of the minimum lease payments 最低租賃 付款之現值 \$'000 千元	Total minimum lease payments 最低租賃 付款總額 \$'000 千元
Within one year 一年內	1,221	1,340	1,135	1,342
After one year but within two years 一年後但於兩年內	909	930	1,223	1,341
After two years but within five years 兩年後但於五年內	-	-	911	933
	909	930	2,134	2,274
	2,130	2,270	3,269	3,616
Less: Total future interest expenses 減:未來利息費用總額		(140)		(347)
Present value of lease obligations 租賃債務之現值		2,130		3,269

財務報表附註

(Expressed in Hong Kong dollars unless otherwise indicated) (除另有説明外,以港幣計算)

23 Employee retirement benefits

The Group operates and participates in a number of defined contribution and defined benefit retirement plans in and outside Hong Kong.

(a) Defined contribution retirement plans

(i) The Group operates a defined contribution retirement plan, Vitasoy International Holdings Limited Staff Provident Fund, which is available for all eligible staff employed by the Group in Hong Kong and Macau before 1st August 2000. The plan is funded by contributions from employees and the Group, both of which contribute sums representing 5% – 7.5% of basic salaries. Forfeited contributions are credited to members' accounts in accordance with the rules of the plan. The plan is administered by trustees with the assets held separately from those of the Group. The employees are entitled to 100% of the employer's contributions after ten completed membership years, or at an increasing scale of between 50% to 90% after completion of five to nine membership years.

Staff employed by the Group in Hong Kong not joining the defined contribution retirement plan are required to join the Group's Mandatory Provident Fund scheme ("the MPF scheme") under the Hong Kong Mandatory Provident Fund Schemes Ordinance. The MPF scheme is a defined contribution retirement plan administered by an independent corporate trustee. Under the MPF scheme, the Group and the employees are each required to make contributions to the plan at 5% of the employees' relevant income, subject to a cap of monthly relevant income of \$30,000. Contributions to the MPF scheme vest immediately.

- (ii) Employees of the subsidiaries in the PRC are members of the central pension scheme operated by the PRC government. The Group is required to contribute a certain percentage of employees' remuneration to the central pension scheme to fund the benefits. The only obligation for the Group with respect to the central pension scheme is the associated required contribution under the central pension scheme. Contributions to the plan vest immediately.
- (iii) For employees in Australia, contributions are made by the Group to a registered superannuation fund for its employees, at 9% of the employees' salaries. The assets of the scheme are held separately by an independent administered fund. Contributions to the plan vest immediately.

23 僱員退休福利

本集團在香港及香港以外地區設立及參加多項界 定供款及界定福利退休計劃。

(a) 界定供款退休計劃

(i) 本集團為所有於二零零零年八月一日之前在香港及澳門受聘之本集團合資格員工設立一項界定供款退休計劃(維他奶國際集團有限公司職員強積金)。該計劃之資金來集團之供款。雙方供款金額為底薪之5%至7.5%。沒收供款均根據計劃之規則撥入計劃成員之賬戶。該計劃交由信託人管理,所持資產亦與本集團之資產分開處理。在參與計劃滿十年後,僱員可有全部僱主供款,而參與計劃達五至九年可享有之僱主供款百分比則由50%逐步增至90%。

受僱於本集團而並無參加界定供款退休計劃之香港員工,必須根據香港《強制性公積金計劃條例》參加本集團之強制性公積金計劃(「強制性公積金計劃」)。強制性公積金計劃為一項界定供款退休計劃,由獨立法團信託人管理。根據強制性公積金計劃,本集團及僱員各自須按僱員有關收入(有關收入之每月上限為30,000元)之5%向計劃供款。向強制性公積金計劃支付之供款即時歸屬。

- (ii) 中國附屬公司之僱員均為中國政府設立之 中央退休金計劃之成員。本集團須按僱員 酬金之若干百分比向中央退休金計劃供 款,為福利提供資金。本集團就中央退休 金計劃所須履行之唯一責任為向中央退休 金計劃作出所需之相關供款。向計劃支付 之供款即時歸屬。
- (iii) 澳洲僱員方面,本集團須按僱員薪金之 9%向一項為其僱員而設之註冊退休基金 供款。計劃資產由獨立管理之基金分開持 有。向計劃支付之供款即時歸屬。

財務報表附註

(Expressed in Hong Kong dollars unless otherwise indicated) (除另有説明外,以港幣計算)

23 Employee retirement benefits (Continued)

(b) Defined benefit retirement plans

At 31st March 2017, the Group recognised employee retirement benefit liabilities in respect of the following employee retirement benefits:

23 僱員退休福利(續)

(b) 界定福利退休計劃

於二零一七年三月三十一日,本集團就下列僱員 退休福利確認僱員退休福利負債:

	2017 二零一七年 \$′000 千元	2016 二零一六年 \$′000 千元
Employee retirement benefit liabilities 僱員退休福利負債 - retirement gratuities (note 23(c)(i)) - 退休金(附註 23(c)(i)) - long service payments (note 23(d)) - 長期服務金(附註 23(d))	16,508 5,557	22,132 5,901
	22,065	28,033

(c) Retirement gratuities

Employees of the Group in Hong Kong and Macau, who have completed a prescribed minimum period of service and joined the Group before a specific date, are entitled to retirement gratuities upon retirement age. The gratuity is based on the employee's last month's salary and the number of years of service.

A funded defined benefit retirement plan, Vitasoy International Holdings Limited Defined Benefit Scheme ("the Plan"), was established for the retirement gratuities. The Plan is administered by an independent corporate trustee, with assets held separately from those of the Group. The Plan is funded by contributions from the Group in accordance with an independent actuary's recommendation.

(c) 退休金

本集團在香港及澳門之僱員在服務年資達到一段 指定之最短期限及於指定日期之前加入本集團, 均有權在屆退休年齡時領取退休金。金額視乎僱 員最後所領月薪及服務年資而定。

本集團為退休金成立一項資助界定福利退休計劃-維他奶國際集團有限公司界定福利計劃(「該計劃」)。該計劃由獨立法團信託人管理,其資產與本集團之資產分開持有。該計劃由本集團按照獨立精算師之建議作出供款。

財務報表附註

(Expressed in Hong Kong dollars unless otherwise indicated) (除另有説明外,以港幣計算)

23 Employee retirement benefits (Continued)

(c) Retirement gratuities (Continued)

The latest actuarial valuation of the Plan was at 31st March 2017 and was prepared by independent professionally qualified actuaries at Willis Towers Watson, using the projected unit credit method. The valuation indicates that the Group's obligation under this defined benefit retirement plan is 79% (2016: 74%) covered by the plan assets held by the trustee.

(i) The amounts recognised in the consolidated statement of financial position are as follows:

23 僱員退休福利(續)

(c) 退休金(續)

該計劃之最新精算估值乃於二零一七年三月 三十一日由韋萊韜悦之獨立專業合資格精算師採 用預算單位信貸法進行。有關估值顯示本集團根 據該界定福利退休計劃所須履行之責任其中79% (二零一六年:74%)受信託人持有之計劃資產保 隨。

(i) 於綜合財務狀況表確認之金額如下:

	2017 二零一七年 \$′000 千元	2016 二零一六年 \$′000 千元
Present value of wholly funded obligations 全面資助責任之現值 Fair value of plan assets 計劃資產之公允值	79,494 (62,986)	85,403 (63,271)
Employee retirement benefit liabilities 僱員退休福利負債	16,508	22,132

A portion of the above liabilities is expected to be settled after more than one year. However, it is not practicable to segregate this amount from the amounts payable in the next twelve months, as the retirement benefit entitled by scheme members and future contributions to the plan will also depend on staff turnover and future changes in actuarial assumptions. The Group expects to pay \$160,000 in contributions to defined benefit retirement plan during the year ending 31st March 2018 (2016: \$225,000).

預期上述負債部份將於超過一年後清償。然而,由於計劃成員有權享有之退休福利及日後之計劃供款亦將視乎員工流動率及精算假設日後之變動而定,故將此款額自未來十二個月內所應支付之金額中抽離並不可行。本集團預期於截至二零一八年三月三十一日止年度向界定福利退休計劃支付供款160,000元(二零一六年:225,000元)。

財務報表附註

(Expressed in Hong Kong dollars unless otherwise indicated) (除另有説明外,以港幣計算)

23 Employee retirement benefits (Continued) 23 僱員退休福利 (續)

(c) Retirement gratuities (Continued)(ii) Plan assets consist of the following:

(c) 退休金(續) (ii) 計劃資產包括下列各項:

	2017 二零一七年 \$′000 千元	2016 二零一六年 \$′000 千元
Plan assets with quoted price in active market 於活躍市場報價之計劃資產 Equities 股票		
- Financial - 財務	12,577	14,883
- Consumer discretionary - 非必需消費品	5,266	4,772
- Industrials - 工業	4,990	4,201
- Consumer staples - 必需消費品	1,704	4,007
- Other - 其他	19,250	17,821
	43,787	45,684
Bonds 債券		
- Corporate bonds - 公司債券	6,077	9,727
- Government-related bonds - 政府相關債券	5,752	2,345
- Treasury bonds - 國債	6,177	5,237
	18,006	17,309
Money instruments 貨幣工具	1,193	278
Total quoted plan assets 已報價計劃資產總值	62,986	63,271

財務報表附註

(Expressed in Hong Kong dollars unless otherwise indicated) (除另有説明外,以港幣計算)

23 Employee retirement benefits (Continued)

25 Limployee retirement benefits (continued) 25

- (c) Retirement gratuities (Continued)
- (iii) Movements in the present value of the defined benefit obligations are as follows:

23 僱員退休福利(續)

- (c) 退休金(續)
- (iii) 界定福利責任之現值變動如下:

	2017 二零一七年 \$′000 千元	2016 二零一六年 \$′000 千元
At 1st April 於四月一日 Remeasurement: 重新計量:	85,403	83,633
 Actuarial losses arising from changes in demographic assumptions 由人口統計假設改變所致之精算虧損 Actuarial (gains)/losses arising from changes in 	147	-
financial assumptions - 由財務假設改變所致之精算(收益)/虧損	(5,503)	5,441
Benefits paid by the Plan 該計劃已付福利	(5,307)	(8,475)
Current service cost 現有服務成本	3,824	3,749
Interest cost 利息成本	930	1,055
At 31st March 於三月三十一日	79,494	85,403

The weighted average duration of the defined benefit obligation is 9 years (2016: 8 years).

界定福利責任之加權平均期限為9年(二零一六年:8年)。

(iv) Movements in fair value of plan assets are as follows:

(iv) 計劃資產之公允值變動如下:

	2017 二零一七年 \$′000 千元	2016 二零一六年 \$'000 千元
At 1st April 於四月一日	63,271	76,394
Contributions paid to the Plan 向該計劃作出之供款	192	225
回該計画作本之供款 Benefits paid by the Plan 該計劃已付福利	(5,307)	(8,475)
Administrative expenses paid from plan assets 由計劃資產支付之行政費用	(91)	(193)
Return on plan assets, excluding interest income 計劃資產回報,不包括利息收入	4,235	(5,641)
Interest income 利息收入	686	961
At 31st March 於三月三十一日	62,986	63,271

財務報表附註

(Expressed in Hong Kong dollars unless otherwise indicated) (除另有説明外,以港幣計算)

23 Employee retirement benefits (Continued)

(c) Retirement gratuities (Continued)

Net income/expenses recognised in the consolidated statement of profit or loss and other comprehensive income are as follows:

23 僱員退休福利(續)

- (c) 退休金(續)
- (v) 於綜合損益及其他全面收益表確認之收入/ 開支淨額如下:

	2017 二零一七年 \$′000 千元	2016 二零一六年 \$'000 千元
Current service cost	3,824	3,749
現有服務成本 Administrative expenses paid from plan assets	91	193
由計劃資產支付之行政費用 Net interest on net defined benefit liability 界定福利負債淨額之淨利息	244	94
Total amounts recognised in profit or loss 於損益確認之總額	4,159	4,036
Actuarial (gains)/losses 精算(收益)/虧損	(5,356)	5,441
Return on plan assets, excluding interest income 計劃資產回報,不包括利息收入	(4,235)	5,641
Total amounts recognised in other comprehensive income 於其他全面收益確認之總額	(9,591)	11,082
Total defined benefit (income)/expenses 界定福利總(收入)/開支	(5,432)	15,118

The current service cost and the net interest on net defined benefit liability are recognised in the following line items in the consolidated statement of profit or loss:

界定福利負債淨額之現有服務成本及淨利息已於 綜合損益表中按下列各項確認:

	2017 二零一七年 \$′000 千元	2016 二零一六年 \$'000 千元
Cost of sales 銷售成本	787	845
Marketing, selling and distribution expenses 推廣、銷售及分銷費用	1,172	1,112
Administrative expenses 行政費用	1,666	1,533
Other operating expenses 其他經營費用	534	546
	4,159	4,036

財務報表附註

(Expressed in Hong Kong dollars unless otherwise indicated) (除另有説明外,以港幣計算)

23 Employee retirement benefits (Continued)

(c) Retirement gratuities (Continued)

(vi) Significant actuarial assumptions and sensitivity analysis are as follows:

23 僱員退休福利(續)

- (c) 退休金(續)
- (vi) 重大精算假設及敏感性分析如下:

	2017 二零一七年	2016 二零一六年
Discount rate 折現率	1.60%	1.10%
Future salary increases 未來薪金增幅	4.0% per annum 每年4.0%	4.5% per annum 每年4.5%

The below analysis shows how the defined benefit obligations would have increased/(decreased) as a result of 0.5% change in the significant actuarial assumptions:

以下分析顯示界定福利責任因重大精算假設 0.5% 變動而上升/(下跌):

		017 一七年	2016 二零一六年			
	Increase in 0.5% 上升0.5% \$'000 千元	Decrease in 0.5% 下跌 0.5% \$'000 千元	Increase in 0.5% 上升 0.5% \$'000 千元	Decrease in 0.5% 下跌 0.5% \$'000 千元		
Discount rate 折現率	(3,137)	3,342	(3,683)	3,934		
Future salary increases 未來薪金增幅	3,366	(3,190)	3,906	(3,695)		

The above sensitivity analysis is based on the assumption that changes in actuarial assumptions are not correlated and therefore it does not take into account the correlations between the actuarial assumptions.

上述敏感性分析乃以假設精算假設之間之變動並 無直接關係為基準,因此並無計入精算假設之間 之直接關係。

(d) Long service payments

Under the Hong Kong Employment Ordinance, the Group is obliged to make lump sum payments on cessation of employment in certain circumstances to certain employees who have completed at least five years of service with the Group. The amount payable is dependent on the employees' final salary and years of service, and is reduced by entitlements accrued under the Group's retirement plans that are attributable to contributions made by the Group. The Group does not set aside any assets to fund any remaining obligations.

An actuarial valuation of long service payments was also carried out at 31st March 2017, by independent professionally qualified actuaries at Willis Towers Watson, using the projected unit credit method.

(d) 長期服務金

根據香港《僱傭條例》,本集團須在若干情況下終止僱用某些為本集團服務至少五年之僱員時向彼等支付一筆過款項。所須支付之金額視乎僱員最後所領薪金及服務年資而定,並扣減本集團退休計劃下歸屬於本集團所作供款之應計權益。本集團並未預留任何資產以就履行任何剩餘責任提供所需之資金。

長期服務金亦於二零一七年三月三十一日由韋萊 韜悦之獨立專業合資格精算師採用預算單位信貸 法進行精算估值。

財務報表附註

(Expressed in Hong Kong dollars unless otherwise indicated) (除另有説明外,以港幣計算)

23 Employee retirement benefits (Continued)

(d) Long service payments (Continued)

The amounts recognised in the consolidated statement of financial position are as follows:

23 僱員退休福利(續)

(d) 長期服務金(續)

於綜合財務狀況表確認之金額如下:

	2017 二零一七年 \$′000 千元	2016 二零一六年 \$'000 千元
Present value of unfunded obligations 無資助責任之現值	5,557	5,901

A portion of the above liabilities is expected to be settled after more than one year. However, it is not practical to segregate this amount from the amounts payable in the next twelve months, as the retirement benefit payable will also depend on staff turnover and future changes in actuarial assumptions.

預期上述負債部份將於超過一年後清償。然而, 由於應付退休福利亦將視乎員工流動率及精算假 設日後之變動而定,故將此款額自未來十二個月 內所應支付之金額中抽離並不可行。

24 Equity settled share-based transactions

The Company adopted a share option scheme on 4th September 2002 (the "2002 Share Option Scheme") whereby the Directors of the Company are authorised, at their discretion, to invite employees of the Group, including Directors of any company in the Group, to take up options to subscribe for ordinary shares in the Company. At the annual general meeting of the Company held on 28th August 2012, ordinary resolutions were passed for the adoption of a new share option scheme (the "2012 Share Option Scheme") and the termination of the 2002 Share Option Scheme. Subject to their respective exercisable periods, all outstanding options granted under the 2002 Share Option Scheme will still be valid and exercisable after the expiration of the 2002 Share Option Scheme.

The exercise price of the options is determined by the Directors of the Company and is the higher of (i) the closing price of the shares on The Stock Exchange of Hong Kong Limited (the "Stock Exchange") on the date of grant, which must be a business day; and (ii) the average of the closing prices of the shares on the Stock Exchange for the five business days immediately preceding the date of grant.

The options are exercisable for a period not to exceed 10 years from the date of grant. Each option gives the holder the right to subscribe for one share in the Company.

24 以股份為付款基礎之交易

本公司於二零零二年九月四日採納一項購股權計劃(「二零零二年購股權計劃」),據此,本公司之董事獲授權酌情邀請本集團之僱員(包括本集團旗下任何公司之董事)接納購股權以認購本公司股東週年大會上,通過了有關採納新購股權計劃(「二零一二年購股權計劃」)及終止二零零二年購股權計劃之普通決議案。根據其各自行使期限,所有根據二零零二年購股權計劃期限屆滿後將仍然有效及可予行使。

購股權之行使價由本公司董事釐定,為以下之較高者:(i)股份於授出日期(當日必須為營業日)在香港聯合交易所有限公司(「聯交所」)錄得之收市價;及(ii)股份於緊接授出日期前五個營業日在聯交所錄得之平均收市價。

購股權之行使期不得超過授出日期起計之十年。 每項購股權之持有人均有權認購一股本公司股 份。

財務報表附註

(Expressed in Hong Kong dollars unless otherwise indicated) (除另有説明外,以港幣計算)

24 Equity settled share-based transactions (Continued)

(a) The terms and conditions of the unexpired and unexercised share options at the end of the reporting period are as follows, whereby all options are settled by physical delivery of shares:

24 以股份為付款基礎之交易

(續)

(a) 於匯報日之未屆滿及未行使購股權之條款 及條件如下,所有購股權均以股份之實物 交收結算:

				20 [°] 二零-			16 -六年
Date of grant 授出日期	Exercise period 行使期	Contractual life of options 購股權之 合約年期	Exercise price 行使價	Remaining contractual life 尚餘 合約年期	Number of options 購股權之 數目	Remaining contractual life 尚餘 合約年期	Number of options 購股權之 數目
			\$ 元		′000 千股		′000 千股
5/6/2006	5/6/2007 to 4/6/2016 5/6/2007 至 4/6/2016	10 years 年	2.900	-	-	2 months 月	30
21/7/2009	21/7/2010 to 20/7/2019 21/7/2010 至 20/7/2019	10 years 年	4.580	2 years 年	-	3 years年	234
9/6/2010	9/6/2011 to 8/6/2020 9/6/2011 至 8/6/2020	10 years 年	6.022	3 years 年	352	4 years 年	404
15/6/2011	15/6/2012 to 14/6/2021 15/6/2012 至 14/6/2021	10 years 年	6.424	4 years 年	888	5 years 年	992
8/9/2011	8/9/2012 to 7/9/2021 8/9/2012 至 7/9/2021	10 years 年	6.358	4 years 年	1,740	5 years 年	1,740
22/6/2012	22/6/2013 to 21/6/2022 22/6/2013 至 21/6/2022	10 years 年	6.274	5 years 年	378	6 years 年	2,231
31/8/2012	31/8/2013 to 30/8/2022 31/8/2013 至 30/8/2022	10 years 年	6.400	5 years 年	2,822	6 years 年	2,822
2/4/2013	2/4/2015 to 1/4/2023 2/4/2015 至 1/4/2023	10 years 年	9.090	6 years 年	1,000	7 years 年	1,900
28/6/2013	28/6/2014 to 27/6/2023 28/6/2014 至 27/6/2023	10 years 年	9.370	6 years 年	3,022	7 years 年	4,090
9/9/2013	9/9/2014 to 8/9/2023 9/9/2014至8/9/2023	10 years 年	9.370	6 years 年	1,704	7 years 年	1,704
2/7/2014	2/7/2015 to 1/7/2024 2/7/2015 至 1/7/2024	10 years 年	10.080	7 years 年	3,070	8 years 年	4,089
10/9/2014	10/9/2015 to 9/9/2024 10/9/2015 至 9/9/2024	10 years 年	10.080	7 years 年	1,792	8 years 年	1,792
26/6/2015	26/6/2016 to 25/6/2025 26/6/2016 至 25/6/2025	10 years 年	13.600	8 years 年	3,498	9 years 年	4,124
14/9/2015	14/9/2016 to 13/9/2025 14/9/2016至13/9/2025	10 years 年	13.600	8 years 年	1,588	9 years 年	1,588
24/6/2016	24/6/2017 to 23/6/2026 24/6/2017 至 23/6/2026	10 years 年	14.792	9 years 年	3,434	-	-
6/9/2016	6/9/2017 to 5/9/2026 6/9/2017 至 5/9/2026	10 years 年	14.792	9 years 年	1,420	-	-
2/3/2017	2/3/2019 to 1/3/2027 2/3/2019至1/3/2027	10 years 年	15.440	10 years 年	326	-	_
					27,034		27,740

財務報表附註

(Expressed in Hong Kong dollars unless otherwise indicated) (除另有説明外,以港幣計算)

24 Equity settled share-based transactions (Continued)

(a) (Continued)

Except for the options granted on 2nd April 2013 and 2nd March 2017 which were fully vested after two years from the date of grant, all the options are exercisable progressively and the maximum percentage of the options which may be exercised is determined in stages as follows:

24 以股份為付款基礎之交易

(續)

(a) (續)

除於二零一三年四月二日及二零一七年三月二日 授出之購股權已自授出日期起計兩年後獲全部歸 屬外,所有可予行使之購股權數目乃逐步增加, 而各階段可行使購股權之百分比上限如下:

	Percentage of options granted 佔獲授購股權之 百分比
On or after 1st year anniversary of the date of grant 授出日期起計一週年或其後	25%
On or after 2nd year anniversary of the date of grant 授出日期起計兩週年或其後	another 另 25%
On or after 3rd year anniversary of the date of grant 授出日期起計三週年或其後	another 另 25%
On or after 4th year anniversary of the date of grant 授出日期起計四週年或其後	another 另 25%

During the year, 2,108,000 options (2016: 6,909,000 options) were exercised under the 2002 Share Option Scheme, and 2,254,000 options (2016: 905,000) were exercised under the 2012 Share Option Scheme.

年內,2,108,000份購股權(二零一六年:6,909,000份購股權)根據二零零二年購股權計劃已獲行使及2,254,000份購股權(二零一六年:905,000份)根據二零一二年購股權計劃已獲行使。

財務報表附註

(Expressed in Hong Kong dollars unless otherwise indicated) (除另有説明外,以港幣計算)

24 Equity settled share-based transactions (Continued)

- (b) The number and weighted average exercise prices of share options are as follows:
- 24 以股份為付款基礎之交易
- (b) 購股權之數目及加權平均行使價如下:

		017 :一七年	<u> </u>	2016 二零一六年				
	Weighted average exercise price 加權平均 行使價 \$ 元	Number of options 購股權之 數目 ′000 千股	Weighted average exercise price 加權平均 行使價 \$ 元	Number of options 購股權之 數目 ′000 千股				
Outstanding at 1st April 於四月-日尚未行使	9.431	27,740	7.789	29,842				
Exercised during the year 於年內行使	7.916	(4,362)	6.207	(7,814)				
Granted during the year 於年內授出 Forfeited on termination of employment of eligible participants	14.832	5,262	13.600	5,712				
or lapsed during the year 因合資格參與者離職而 於年內沒收或失效	10.848	(1,606)	-	-				
Outstanding at 31st March 於三月三十一日尚未行使	10.642	27,034	9.431	27,740				
Exercisable at 31st March 於三月三十一日可行使		13,871		12,747				

The weighted average share price at the date of exercise for share options exercised during the year was \$14.655 (2016: \$12.490).

(c) Fair value of share options and assumptions
The fair value of services received in return for share options
granted is measured by reference to the fair value of share options
granted. The estimate of the fair value of the share options granted
is measured based on a binomial lattice model. The contractual life of
the share option is used as an input into this model. Expectations of
early exercise are incorporated into the binomial lattice model.

已行使之購股權於年內之行使日期之加權平均股價為14.655元(二零一六年:12.490元)。

(c) 購股權之公允值及假設

本集團以授出購股權來獲得之服務之公允值,乃 參考已授出購股權之公允值計量。已授出購股權 之估計公允值以二項式點陣模式計量。購股權之 合約年期用作該模式之一項輸入參數。有關提早 行使之預期已計入二項式點陣模式之內。

財務報表附註

(Expressed in Hong Kong dollars unless otherwise indicated) (除另有説明外,以港幣計算)

24 Equity settled share-based transactions (Continued)

- (c) Fair value of share options and assumptions (Continued)
- Fair values of share options and assumptions:

- 24 以股份為付款基礎之交易
- (c) 購股權之公允值及假設(續)

購股權之公允值及假設:

	5/6/2006	21/7/2009	9/6/2010	15/6/2011	8/9/2011	22/6/2012	31/8/2012	2/4/2013	Date of g 28/6/2013	rant 授出日期 9/9/2013	2/7/2014	10/9/2014	26/6/2015	14/9/2015	24/6/2016	6/9/2016	2/3/2017
Fair value at measurement date 於計量日期之公允值	\$0.555元	\$0.627元	\$0.956元	\$0.895元	\$0.605元	\$0.953元	\$1.043元	\$1.440元	\$1.827元	\$2.244元	\$2.150元	\$2.082 T	\$3.038元	\$2.248元	\$2.795元	\$3.639元	\$3.448 元
Share price 股價	\$2.900元	\$4.580 T	\$5.950元	\$6.160 T	\$5.490元	\$6.170 T	\$6.620 T	\$9.090元	\$9.370元	\$9.950元	\$10.080元	\$9.920元	\$13.600 T	\$11.840 T	\$13.700元	\$15.220元	\$15.440 T
Exercise price 行使價	\$2.900 T	\$4.580 T	\$6.022 T	\$6.424 T	\$6.358 T	\$6.274 T	\$6.400 T	\$9.090元	\$9.370元	\$9.370元	\$10.080 T	\$10.080 T	\$13.600 T	\$13.600 T	\$14.792元	\$14.792元	\$15.440元
Expected volatility 預期波幅	30%	26%	26%	25%	25%	26%	26%	26%	26%	26%	26%	26%	26%	26%	26%	26%	24%
Expected option life 預期購股權之有效期	10 years年	10 years年	10 years年	10 years年	10 years年	10 years年	10 years年	10 years年	10 years年	10 years年	10 years年						
Expected dividends 預期股息	7.5%	7.0%	5.6%	5.5%	5.5%	5.0%	5.0%	4.9%	4.0%	4.0%	3.5%	3.5%	3.0%	3.0%	2.5%	2.5%	2.5%
Risk-free interest rate 無風險利率	4.690%	2.190%	2.120%	2.040%	1.750%	0.810%	0.620%	1.092%	1.720%	2.400%	1.870%	1.940%	1.750%	1.730%	1.050%	0.950%	1.830%

The expected volatility is based on the historic volatility, adjusted for any expected changes to future volatility based on publicly available information. Expected dividends are based on historical dividends. Changes in the subjective input assumptions could materially affect the fair value estimate.

Share options were granted under a service condition. This condition has not been taken into account in the grant date fair value measurement of the services received. There was no market conditions associated with the share option grants.

預期波幅按歷史波幅釐定,並根據公開可得資料 就未來波幅之任何預期變化予以調整。預期股息 按歷史股息釐定。主觀輸入假設之變動可對公允 值之估計產生重大影響。

購股權是根據服務條件而授出。此項條件在計量 所得服務之公允值(於授出日期)時不在考慮之 列。授出購股權並無附有市場條件。

財務報表附註

(Expressed in Hong Kong dollars unless otherwise indicated) (除另有説明外,以港幣計算)

25 Income tax in the consolidated statement of financial position

- 25 綜合財務狀況表之所得税
- (a) Current tax recoverable/(payable) in the consolidated statement of financial position represents:
- (a) 綜合財務狀況表之應收/(應付) 現期税項如下:

	2017 二零一七年 \$′000 千元	2016 二零一六年 \$'000 千元
Provision for Hong Kong Profits Tax for the year 本年度香港利得税撥備 Provisional Profits Tax paid 已繳付之預繳利得税	(51,941) 41,333	(50,095) 47,509
Taxation outside Hong Kong 香港以外地區税項	(10,608) (26,437) (37,045)	(2,586) (6,017) (8,603)

Summary 概要

	2017 二零一七年 \$′000 千元	2016 二零一六年 \$′000 千元
Current tax recoverable 應收現期税項 Current tax payable 應付現期税項	736 (37,781)	8,072 (16,675)
	(37,045)	(8,603)

(Expressed in Hong Kong dollars unless otherwise indicated) (除另有説明外,以港幣計算)

25 Income tax in the consolidated statement of financial position (Continued)

(b) Deferred tax assets/(liabilities) recognised: The components of deferred tax assets/(liabilities) recognised in the consolidated statement of financial position and the movements during the year are as follows:

25 綜合財務狀況表之所得税

(b) 已確認遞延税項資產/(負債): 於綜合財務狀況表確認之遞延税項資產/(負債) 之組成部份及年內之變動如下:

	Depreciation allowances in excess of the related depreciation 超出有關折舊	Future benefit of tax losses 税務虧損之	Employee retirement benefits 僱員	Provisions	Withholding tax on dividends	Fair value adjustment on tangible and intangible assets 有形及 無形資產之	Cash flow hedges 現金	Total
	之折舊免税額 \$'000千元	未來利益 \$′000千元	退休福利 \$′000 千元	撥備 \$′000 千元	股息預扣税 \$′000 千元	☆ル貞産と 公允值調整 \$′000 千元	流量對沖 \$′000 千元	總計 \$′000 千元
Deferred tax arising from: 來自以下各項之 遞延税項:								
At 1st April 2015 於二零一五年四月一日	(75,433)	8,452	1,475	41,249	(10,857)	(1,585)	-	(36,699)
Exchange adjustments 匯兑調整 (Charged)/credited to	(128)	(15)	-	(1,234)	-	(21)	-	(1,398)
profit or loss 於損益 (扣除) /計入	(2,048)	65,752	658	6,318	941	401	-	72,022
Credited to reserves 於儲備計入	-	-	2,247	-	-	-	43	2,290
At 31st March 2016 於二零一六年三月三十一日	(77,609)	74,189	4,380	46,333	(9,916)	(1,205)	43	36,215
Deferred tax arising from: 來自以下各項之 遞延税項:								
At 1st April 2016 於二零一六年四月一日	(77,609)	74,189	4,380	46,333	(9,916)	(1,205)	43	36,215
Exchange adjustments 匯兑調整 Credited/(charged) to	(64)	(98)	-	(1,970)	-	39	-	(2,093)
profit or loss 於損益計入/(扣除) (Charged)/credited to	16,374	(65,310)	664	10,710	184	401	-	(36,977)
reserves 於儲備 (扣除) /計入	-	-	(1,561)	-	-	-	175	(1,386)
At 31st March 2017 於二零一七年三月三十一日	(61,299)	8,781	3,483	55,073	(9,732)	(765)	218	(4,241)

財務報表附註

(Expressed in Hong Kong dollars unless otherwise indicated) (除另有説明外,以港幣計算)

25 Income tax in the consolidated statement of financial position (Continued)

(b) Deferred tax assets/(liabilities) recognised: (Continued)

Reconciliation to the consolidated statement of financial position

- 25 綜合財務狀況表之所得税
- (b) 已確認遞延税項資產/(負債):

綜合財務狀況表對賬

	2017 二零一七年 \$′000 千元	2016 二零一六年 \$'000 千元
Net deferred tax assets recognised in the consolidated statement of financial position 於綜合財務狀況表確認之遞延税項資產淨額 Net deferred tax liabilities	56,451	101,290
recognised in the consolidated statement of financial position 於綜合財務狀況表確認之遞延税項負債淨額	(60,692)	(65,075)
	(4,241)	36,215

(c) Deferred tax assets not recognised

In accordance with the accounting policy set out in note 1(r), the Group has not recognised deferred tax assets in respect of tax losses and other temporary differences of \$242,332,000 (2016: \$279,800,000) as it is not probable that future taxable profits against which the losses and other temporary differences can be utilised will be available in the relevant tax jurisdictions and entities.

Included in unrecognised tax losses is an amount of \$Nil (2016: \$10,896,000) and \$231,654,000 (2016: \$224,735,000) which can be carried forward up to five years and twenty years respectively from the year in which the loss originated. The remaining balance of \$10,678,000 (2016: \$10,586,000) does not expire under current tax legislation.

Also included in unrecognised deferred tax assets for other temporary differences is an amount of \$Nil (2016: \$33,583,000) which does not expire under current tax legislation.

(c) 未確認之遞延税項資產

根據附註 1(r)所載之會計政策,本集團並無確認有關稅務虧損及其他暫時差異 242,332,000 元 (二零一六年: 279,800,000元)之遞延稅項資產,原因在於有關稅項司法管轄區及實體不大可能產生未來應課稅溢利以抵銷可動用之有關虧損及其他暫時差異。

未確認税務虧損中有零元(二零一六年:10,896,000元)及231,654,000元(二零一六年:224,735,000元)將可分別自虧損產生之年度起結轉最多五年及二十年。其餘10,678,000元(二零一六年:10,586,000元)結餘不會根據現行税法屆滿。

此外,未確認遞延税項資產中之其他暫時差異金額為零元(二零一六年:33,583,000元)不會根據現行稅法屆滿。

財務報表附註

(Expressed in Hong Kong dollars unless otherwise indicated) (除另有説明外,以港幣計算)

26 Capital, reserves and dividends

(a) Movements in components of equity

The reconciliation between the opening and closing balances of each component of the Group's consolidated equity is set out in the consolidated statement of changes in equity. Details of the changes in the Company's individual components of equity between the beginning and the end of the year are set out below:

26 資本、儲備及股息

(a) 權益組成部份之變動

本集團綜合權益各組成部份之年初與年末結餘之 對賬載於綜合權益變動表。本公司權益個別組成 部份於年初及年末之變動詳情載列如下:

The Company 本公司

	Note 附註	Share capital 股本 \$'000 千元	Capital reserve 資本儲備 \$'000 千元	General reserve 一般儲備 \$'000 千元	Share-based compensation reserve 股份基礎 補償儲備 \$'000 千元	Hedging reserve 對沖儲備 \$'000 千元	Retained profits 保留溢利 \$'000 千元	Total equity 權益總額 \$'000千元
	ווטנפ פון הב	3000 70	3000 76	3 000 76	3000 76	3 000 1 76	3 000 76	3 000 76
Balance at 1st April 2015 於二零一五年四月一日結餘		677,694	51,046	2,261	26,474	-	831,248	1,588,723
Changes in equity for the year: 本年度之權益變動:								
Transfer from capital reserve to retained profits 自資本儲備轉撥至保留溢利	26(d)(i)	-	(4,087)	-	-	-	4,087	-
Shares issued on exercise of share options 就行使購股權而發行股份	26(c)(ii)	56,028	-	-	(7,527)	-	-	48,501
Equity settled share-based transactions 以股份為付款基礎之交易		-	-	-	12,393	-	-	12,393
Final dividend approved in respect of the previous year 批准屬於上一年度之末期股息	26(b)(ii)	-	-	-	-	-	(221,111)	(221,111)
Interim dividend declared in respect of the current year 宣派本年度之中期股息	26(b)(i)	-	-	-	-	-	(39,656)	(39,656)
旦脈や午度と中朔放忘 Total comprehensive income for the year 本年度全面收益總額	9	-	-	-	-	(217)	701,453	701,236
Balance at 31st March 2016 於二零一六年三月三十一日結餘		733,722	46,959	2,261	31,340	(217)	1,276,021	2,090,086

財務報表附註

(Expressed in Hong Kong dollars unless otherwise indicated) (除另有説明外,以港幣計算)

26 Capital, reserves and dividends 26 資本、儲備及股息 (續)

(Continued)

(a) Movements in components of equity (Continued)

(a) 權益組成部份之變動(續)

The Company (Continued)

本公司(續)

	Note 附註	Share capital 股本 \$'000 千元	Capital reserve 資本儲備 \$'000 千元	General reserve 一般儲備 \$'000 千元	Share-based compensation reserve 股份基礎 補償儲備 \$'000千元	Hedging reserve 對沖儲備 \$'000千元	Retained profits 保留溢利 \$'000 千元	Total equity 權益總額 \$'000 千元
Balance at 1st April 2016 於二零一六年四月一日結餘		733,722	46,959	2,261	31,340	(217)	1,276,021	2,090,086
Changes in equity for the year: 本年度之權益變動:								
Transfer from capital reserve to retained profits 自資本儲備轉撥至保留溢利	26(d)(i)	-	(4,087)	-	-	-	4,087	-
Shares issued on exercise of share options 就行使購股權而發行股份	26(c)(ii)	40,524	-	-	(5,994)	-	-	34,530
Equity settled share-based transactions 以股份為付款基礎之交易 Final dividend approved in respect		-	-	-	11,739	-	-	11,739
of the previous year 批准屬於上一年度之末期股息 Interim dividend declared in respect	26(b)(ii)	-	-	-	-	-	(278,400)	(278,400)
of the current year 宣派本年度之中期股息	26(b)(i)	-	-	-	-	-	(39,958)	(39,958)
Total comprehensive income for the year 本年度全面收益總額	9	-	-	-	-	(888)	341,030	340,142
Balance at 31st March 2017 於二零一七年三月三十一日結餘		774,246	42,872	2,261	37,085	(1,105)	1,302,780	2,158,139

財務報表附註

(Expressed in Hong Kong dollars unless otherwise indicated) (除另有説明外,以港幣計算)

26 Capital, reserves and dividends

(Continued)

- (b) Dividends
- (i) Dividends payable to equity shareholders of the Company attributable to the year

26 資本、儲備及股息(續)

- (b) 股息
- (i) 應付予本公司股權持有人之本年度 股息

	2017 二零一七年 \$′000 千元	2016 二零一六年 \$′000 千元
Interim dividend declared and paid of 3.8 cents per ordinary share (2016: 3.8 cents per ordinary share) 已宣派及已支付中期股息 – 每股普通股 3.8 仙(二零一六年:每股普通股 3.8 仙)	39,958	39,656
Final dividend proposed after the end of the reporting period of 27.1 cents per ordinary share (2016: 26.5 cents per ordinary share) 於匯報日後擬派之末期股息 – 每股普通股 27.1 仙(二零一六年:每股普通股 26.5 仙)	285,349	277,935
Special dividend proposed after the end of the reporting period of 4.2 cents per ordinary share (2016: nil) 於匯報日後擬派之特別股息 – 每股普通股 4.2仙(二零一六年:無)	44,224	-
	369,531	317,591

The final and special dividends proposed after the end of the reporting period are based on 1,052,947,500 ordinary shares (2016: 1,048,811,500 ordinary shares), being the total number of issued shares at the date of approval of the financial statements.

The final and special dividends proposed after the end of the reporting period have not been recognised as liabilities at the end of the reporting period.

 (ii) Dividends payable to equity shareholders of the Company attributable to the previous financial year, approved and paid during the year 於匯報日後擬派之末期及特別股息乃按批准財務報表當日已發行股份總數1,052,947,500股普通股(二零一六年:1,048,811,500股普通股)計算。

於匯報日後擬派之末期及特別股息於匯報日並未 確認為負債。

(ii) 屬於上一財政年度,並於年內批准 及支付予本公司股權持有人之應付 股息

	2017 二零一七年 \$′000 千元	2016 二零一六年 \$′000 千元
Final dividend in respect of the previous financial year, approved and paid during the year, of 26.5 cents per ordinary share (2016: 21.2 cents per ordinary share) 屬於上一財政年度,並於年內批准及支付之末期股息 - 每股普通股 26.5 仙(二零一六年:每股普通股 21.2 仙)	278,400	221,111

The final dividend approved and paid during the year is based on the total number of issued shares at the date of Annual General Meeting.

於年內批准及支付之末期股息乃按股東週年大會 當日已發行股份總數計算。

財務報表附註

(Expressed in Hong Kong dollars unless otherwise indicated) (除另有説明外,以港幣計算)

26 Capital, reserves and dividends

26 資本、儲備及股息(續)

(Continued)

(c) Share capital

(c) 股本

利。

(i) Issued share capital

(i) 已發行股本

		2017 零一七年	二: Number of	2016 零一六年
	shares 股數 '000 千股	Amount 金額 \$′000 千元	shares 股數 ′000 千股	Amount 金額 \$′000 千元
Ordinary shares, issued and fully paid: 已發行及已繳足普通股:				
At 1st April 於四月一日 Shares issued on exercise of	1,047,330	733,722	1,039,516	677,694
share options 就行使購股權而發行股份	4,362	40,524	7,814	56,028
At 31st March 於三月三十一日	1,051,692	774,246	1,047,330	733,722

The holders of ordinary shares are entitled to receive dividends as declared from time to time and are entitled to one vote per share at meetings of the Company. All ordinary shares rank equally with regard to the Company's residual assets.

(ii) Shares issued under share option schemes (ii) 根據購股權計劃發行之股份

During the year, options were exercised to subscribe for 4,362,000 ordinary shares in the Company. The net consideration of \$34,530,000 was credited to share capital. \$5,994,000 was transferred from the share-based compensation reserve to the share capital account in accordance with the policy set out in note 1(q)(iv).

(II) 依據胂及權計劃發行之股份 年內,可認購4,362,000股本公司普通股之購股權獲行使。代價淨額為34,530,000元並已撥入股本。5,994,000元已根據附註1(q)(iv)所載之政策自股份基礎補償儲備撥入股本賬。

普通股之持有人可收取不時宣派之股息,並可於

本公司之大會上就每股股份享有一票投票權。就

本公司之剩餘資產而言,所有普通股享有同等權

財務報表附註

(Expressed in Hong Kong dollars unless otherwise indicated) (除另有説明外,以港幣計算)

26 Capital, reserves and dividends

(Continued)

(d) Nature and purpose of reserves

(i) Capital reserve

As part of the restructuring of the Group in February 1994, the Company disposed of a property to a former subsidiary and consideration was received in the form of cash and another property. A total gain, representing the difference between the historical carrying value of the property disposed of and the fair value of the consideration received, resulted from such transaction.

The gain arising from this transaction was divided into realised and unrealised portions in the ratio of the amount of cash and the fair value of the property received ("the property"). The unrealised gain was taken to capital reserve and is realised on depreciation of the property. During the year, \$4,087,000 (2016: \$4,087,000) was transferred from capital reserve to retained profits.

(ii) Surplus reserve

The surplus reserve has been set up by Shenzhen Vitasoy, Vitasoja (Macau) Limitada, and Vitasoy Foshan in accordance with regulations in the PRC and Macau respectively.

(iii) Other reserve

The other reserve aroused from the equity transaction with non-controlling interest of Shenzhen Vitasoy in 2011.

(iv) Hedging reserve

The hedging reserve comprises the effective portion of the cumulative net change in the fair value of hedging instruments used in cash flow hedges pending subsequent recognition of the hedged cash flow in accordance with the accounting policy adopted for cash flow hedges in note 1(t).

(v) Exchange reserve

The exchange reserve comprises all foreign exchange differences arising from the translation of the financial statements of subsidiaries outside Hong Kong and the foreign exchange differences arising from translation of monetary items that in substance form part of the net investment in subsidiaries outside Hong Kong. The reserve is dealt with in accordance with the accounting policy set out in note 1(v).

(vi) Share-based compensation reserve

Share-based compensation reserve comprises the fair value of the actual or estimated number of unexercised share options granted to employees of the Group or the Company recognised in accordance with the accounting policy adopted for share-based payments in note 1(q)(iv).

26 資本、儲備及股息(續)

(d) 儲備之性質及用途

(i) 資本儲備

作為本集團於一九九四年二月進行之重組之一部份,本公司向一間前附屬公司出售一項物業,代價以現金及另一項物業支付。有關交易產生之總收益即所出售物業之歷史賬面值與已收代價公允值之差額。

該項交易產生之收益按已收現金及物業(「物業」)公允值之比例分為已變現及未變現部份。 未變現收益已計入資本儲備,並於計算物業折舊時變現。於年內,4,087,000元(二零一六年:4,087,000元)自資本儲備轉撥至保留溢利。

(ii) 盈餘儲備

盈餘儲備由深圳維他奶、維他奶(澳門)有限公司及佛山維他奶分別根據中國及澳門之法規設立。

(iii) 其他儲備

其他儲備產生自深圳維他奶非控股權益於二零 一一年之權益交易。

(iv) 對沖儲備

對沖儲備包括用作有待其後根據附註 1(t) 所載就 現金流量對沖採納之會計政策確認對沖現金流量 之現金流量對沖之對沖工具之公允值累計淨變動 之實際部份。

(v) 匯兑儲備

匯兑儲備包含換算香港以外地區之附屬公司之財務報表產生之所有外匯匯兑差額及換算香港以外地區之附屬公司實質構成投資淨額一部份之貨幣項目產生之外匯匯兑差額。該儲備將根據附註1(v)所載之會計政策處理。

(vi) 股份基礎補償儲備

股份基礎補償儲備包含授予本集團或本公司僱員 之實際或估計數目之尚未行使購股權之公允值, 有關購股權乃根據附註1(q)(iv)所載就以股份為基 礎之付款採納之會計政策而確認。

財務報表附註

(Expressed in Hong Kong dollars unless otherwise indicated) (除另有説明外,以港幣計算)

26 Capital, reserves and dividends

(Continued)

(e) Distributability of reserves

At 31st March 2017, the aggregate amounts of reserves available for distribution to equity shareholders of the Company, as calculated under the provisions of Part 6 of the Hong Kong Companies Ordinance, was \$1,305,041,000 (2016: \$1,278,282,000).

After the end of the reporting period the directors proposed a final dividend of 27.1 cents per ordinary share (2016: 26.5 cents per ordinary share), amounting to \$285,349,000 (2016: \$277,935,000) (note 26(b)(i)) and a special dividend of 4.2 cents per ordinary share amounted to \$44,224,000 (2016: Nil) (note 26(b)(i)). These dividends have not been recognised as liabilities at the end of reporting period.

(f) Capital management

The Group's primary objectives when managing capital are to safeguard the Group's ability to continue as a going concern, so that it can continue to provide returns for shareholders and benefits for other stakeholders, by pricing products and services commensurately with the level of risk and by securing access to finance at a reasonable cost.

The Group actively and regularly reviews and manages its capital structure to maintain a balance between the higher shareholder returns that might be possible with higher levels of borrowings and the advantages and security afforded by a sound capital position, and makes adjustments to the capital structure in light of changes in economic conditions.

Consistent with industry practices, the Group monitors its capital structure on the basis of a debt-to-adjusted capital ratio. For this purpose, the Group defines debt as the total of bank loans and obligations under finance leases, and adjusted capital as all components of equity less unaccrued proposed dividends.

During 2017, the Group's strategy, which was unchanged from 2016, was to maintain the debt-to-adjusted capital ratio below 30%. In order to maintain or adjust the ratio, the Group may adjust the amount of dividends paid to shareholders, issue new shares, return capital to shareholders, raise new debt financing or sell assets to reduce debt.

26 資本、儲備及股息(續)

(e) 可供分派儲備

於二零一七年三月三十一日,根據香港《公司條例》第6部之條文計算之可供分派予本公司股權持有人之儲備總額為1,305,041,000元(二零一六年:1,278,282,000元)。

於匯報日後,董事建議派發末期股息每股普通股27.1仙(二零一六年:每股普通股26.5仙),總數為285,349,000元(二零一六年:277,935,000元)(附註26(b)(i))及特別股息每股普通股4.2仙,總數為44,224,000元(二零一六年:無)(附註26(b)(i))。該等股息於匯報日並未確認為負債。

(f) 資本管理

本集團在管理資本時之首要目標為保障本集團能持續經營的能力,透過將產品及服務的價格訂於 與風險相稱的水平及按合理成本籌措融資,使其 能繼續為股東提供回報及為其他利益相關人士提 供利益。

本集團積極及定期對資本架構進行檢討及管理, 以在較高股東回報可能附帶較高借貸水平與雄厚 資本狀況帶來之優勢及保障間取得平衡,並因應 經濟環境之變化對資本架構作出調整。

本著業內慣例,本集團以負債對經調整資本比率 作為監控其資本架構之基準。就此目的,本集團 將負債界定為銀行貸款及融資租賃債務之總額, 經調整資本為權益之所有組成部份減非累計擬派 股息。

於二零一七年,本集團之策略與二零一六年保持不變,將負債對經調整資本比率維持於30%以下。為保持或調整有關比率,本集團或會調整向股東派付之股息金額、發行新股份、向股東退回資本、籌集新債項融資或出售資產以減低負債。

財務報表附註

(Expressed in Hong Kong dollars unless otherwise indicated) (除另有説明外,以港幣計算)

26 Capital, reserves and dividends

26 資本、儲備及股息(續)

(Continued)

(f) Capital management (Continued)

The debt-to-adjusted capital ratio at 31st March 2017 and 2016 was as follows:

(f) 資本管理(續)

於二零一七年及二零一六年三月三十一日之負債 對經調整資本比率如下:

	2017 二零一七年 \$′000 千元	2016 二零一六年 \$'000 千元
Current liabilities: 流動負債:		
Bank loans (note 21) 銀行貸款 (附註 21)	7,329	139,652
Obligations under finance leases (note 22) 融資租賃之債務 (附註 22)	1,221	1,135
	8,550	140,787
Non-current liabilities: 非流動負債:		
Bank loans (note 21) 銀行貸款(附註 21)	200,000	207,341
Obligations under finance leases (note 22) 融資租賃之債務(附註 22)	909	2,134
	200,909	209,475
Total debt 負債總額	209,459	350,262
Total equity 權益總額	2,689,706	2,411,863
Less: Proposed dividends (note 26(b)(i)) 減:擬派股息 (附註 26(b)(i))	(329,573)	(277,935)
Adjusted capital 經調整資本	2,360,133	2,133,928
Debt-to-adjusted capital ratio 負債對經調整資本比率	9%	16%

Certain of the Group's banking facilities are subject to fulfilment of covenants which include maintaining the Group's debt-to-adjusted capital ratio below a certain amount and maintaining the Group's net worth ratio above a certain amount. Except for the above, neither the Company nor any of its subsidiaries are subject to externally imposed capital requirements.

本集團若干銀行信貸須符合契諾,包括將本集團 之負債對經調整資本比率維持於若干數值以下及 將本集團之淨資產比率維持於若干數值以上。除 以上所述外,本公司及其任何附屬公司概毋須遵 守外部施加之資本規定。

財務報表附註

(Expressed in Hong Kong dollars unless otherwise indicated)(除另有説明外,以港幣計算)

27 Financial risk management and fair values of financial instruments

Exposure to credit, liquidity, interest rate and currency risks arises in the normal course of the Group's business. The Group's exposures to these risks and the financial risk management policies and practices used by the Group to manage these risks are described below.

(a) Credit risk

The Group's credit risk is primarily attributable to trade and other receivables. Management has a credit policy in place and the exposure to this credit risk is monitored on an ongoing basis.

The credit terms given to the customers vary and are generally based on the financial strength of the individual customer. In order to effectively manage the credit risks associated with customers, credit evaluations of customers are performed periodically. Trade receivables are generally due within one to three months from the date of billing. Normally, the Group does not obtain collateral from customers.

The Group's exposure to credit risk is influenced mainly by the individual characteristics of each customer. At the end of reporting period, 16.8% (2016: 17.7%) and 38.5% (2016: 36.7%) of the total trade and other receivables was due from the Group's largest customer and the five largest customers respectively.

The Group does not provide any guarantees which would expose the Group to credit risk.

The Group's cash and bank deposits are placed with financial institutions with sound credit ratings, and the management consider the Group's exposure to credit risk is low.

The Group's exposure to the credit risk and its policies for managing such risk were unchanged from the year ended 31st March 2016. Further quantitative disclosures in respect of the Group's exposure to credit risk arising from trade and other receivables are set out in note 17.

27 財務風險管理及金融工具之 公允值

本集團在一般業務過程中存在信貸、流動資金、 利率及貨幣風險。本集團面臨之有關風險及本集 團就管理該等風險所採用之財務風險管理政策與 慣例載述如下。

(a) 信貸風險

本集團之信貸風險主要來自應收賬款及其他應收款。管理層備有信貸政策,而所面臨之有關信貸 風險持續受到監控。

本集團一般因應個別客戶之財政實力給予客戶不同之信貸期。為有效地管控有關客戶之信貸風險,本集團會定期評估客戶之信貸情況。應收賬款一般於發單日起計一至三個月內到期。一般而言,本集團不會從客戶取得抵押品。

本集團面臨之信貸風險主要受各客戶之個別情況 影響。於匯報日,本集團最大客戶及五大客戶之 欠款分別佔應收賬款及其他應收款總額之16.8% (二零一六年:17.7%)及38.5%(二零一六年: 36.7%)。

本集團並無提供任何將令本集團面臨信貸風險之 擔保。

本集團之現金及銀行存款乃存放於有良好信貸評級之金融機構,管理層認為本集團面臨之信貸風險為低。

自截至二零一六年三月三十一日止年度起,本集 團面臨之信貸風險及其管理有關風險之政策概無 變動。有關本集團自應收賬款及其他應收款而產 生之信貸風險之進一步量化披露載於附註17。

27 Financial risk management and fair values of financial instruments (Continued)

(b) Liquidity risk

Individual operating entities within the Group are responsible for their own cash management for daily operation, including placing short term cash deposits and raising of loans to cover expected cash demands, subject to approval by the parent company's board when the borrowings exceed certain predetermined levels of authority. Cash surplus over operating needs are closely monitored and managed by the Group's central cash and treasury management system. The Group's policy is to regularly monitor its liquidity requirements and its compliance with lending covenants, to ensure that it maintains sufficient reserves of cash and adequate committed lines of funding from major financial institutions to meet its liquidity requirements in the short and long term. The Group's exposures to the liquidity risk and its policies for managing such risk were unchanged from the year ended 31st March 2016.

The following table shows the remaining contractual maturities at the end of the reporting period of the Group's financial liabilities, which are based on contractual undiscounted cash flows (including interest payments computed using contractual rates or, if floating, based on rates current at the end of the reporting period) and the earliest date the Group can be required to pay:

27 財務風險管理及金融工具之 公允值(續)

(b) 流動資金風險

本集團個別經營實體負責其日常運作之現金管理,包括存放短期現金存款及借入貸款以滿足預期現金需求,惟倘借貸超過若干預先釐定之授權水平,則須獲母公司董事會批准。超過營運所需之現金盈餘由本集團中央現金及財政管理制度率,以監控及管理。本集團之政策乃定期監控其流動資金需要及其遵守貸款契諾之情況,以確保本對資金需要及其遵守貸款契諾之情況,以確保本提上夠之資金,以應付其短期及長期之流動資金屬機構承諾提会需要。自截至二零一六年三月三十一日止年度起,本集團面臨之流動資金風險及其管理有關風險之政策概無變動。

下表呈列本集團之金融負債於匯報日之餘下合約期限,此乃根據合約未折現現金流量(包括按合約利率,或如屬浮息按匯報日通行之利率計算之利息付款)以及本集團須償還有關款項之最早日期作分析:

	2017 Contractual undiscounted cash outflow 二零一七年 合約未折現現金流出						
	Within 1 year or on demand 一年內或 按要求 \$'000 千元	More than 1 year but less than 2 years 一年後 但兩年內 \$'000 千元	More than 2 years but less than 5 years 兩年後 但五年內 \$'000 千元	Total 總計 \$'000 千元	Carrying amount 賬面值 \$′000 千元		
Trade and other payables (excluding receipt in advance) 應付賬款及其他應付款 (不包括預收款項)	1,185,615	-	-	1,185,615	1,185,615		
Bank loans 銀行貸款	10,665	151,776	50,382	212,823	207,329		
Obligations under finance leases 融資租賃之債務	1,340	930	-	2,270	2,130		
	1,197,620	152,706	50,382	1,400,708	1,395,074		

27 Financial risk management and fair values of financial instruments (Continued)

27 財務風險管理及金融工具之 公允值(續)

(b) Liquidity risk (Continued)

(b) 流動資金風險(續)

	2016 Contractual undiscounted cash outflow 二零一六年 合約未折現現金流出						
	Within 1 year or on demand 一年內或	More than 1 year but less than 2 years 一年後	More than 2 years but less than 5 years 兩年後	Total	Carrying amount		
	按要求 \$′000 千元	但兩年內 \$′000 千元	但五年內 \$'000 千元	總計 \$′000 千元	賬面值 \$′000 千元		
Trade and other payables (excluding receipt in advance) 應付賬款及其他應付款 (不包括預收款項)	1,035,288	-	-	1,035,288	1,035,288		
Bank loans 銀行貸款	143,537	108,940	102,118	354,595	346,993		
Obligations under finance leases 融資租賃之債務	1,342	1,341	933	3,616	3,269		
	1,180,167	110,281	103,051	1,393,499	1,385,550		

		2017			2016	
		tual undiscour		Contractual undiscounted cash		
	(outflow)/inflo	w	(outflow)/inflov	N
	-	二零一七年 f現現金 (流出	八 / 法 1	今 约丰4	二零一六年 f現現金 (流出) /法]
	ロッソヘン	More than	11/ ///////	ロッシントン	More than	/ / // // // // // // // // // // // //
	Within	1 year but		Within	1 year but	
	1 year or	less than		1 year or	less than	
	on demand	2 years	Total	on demand	2 years	Total
	一年內或	一年後		一年內或	一年後	
	按要求	但兩年內	總計	按要求	但兩年內	總計
	\$′000 千元	\$′000 千元	\$′000 千元	\$′000 千元	\$′000 千元	\$′000 千元
Desired and add and and						
Derivatives settled gross: 已結算衍生工具總額:						
6 加昇77 土土央総银 ·						
Forward foreign exchange						
contracts (note 27(d))						
遠期外匯合約(附註27(d))						
– Outflow	(19,621)	-	(19,621)	(29,939)	(5,773)	(35,712)
- 流出						
- Inflow	18,936	-	18,936	27,711	5,329	33,040
- 流入						

財務報表附註

(Expressed in Hong Kong dollars unless otherwise indicated) (除另有説明外,以港幣計算)

27 Financial risk management and fair values of financial instruments (Continued)

(c) Interest rate risk

The Group's interest rate risk arises primarily from interest-bearing borrowings. The Group monitors the level of its fixed rate and variable rate borrowings. The Group's interest rate profile as monitored by management is set out in (i) below.

(i) Interest rate profile

The following table details the interest rate profile of the Group's interest-bearing borrowings at the end of the reporting period:

27 財務風險管理及金融工具之 公允值(續)

(c) 利率風險

本集團之利率風險主要來自附息借貸。本集團監察其定息及浮息借貸水平。本集團由管理層監控 之利率資料載於下文第(i)項。

(i) 利率資料

下表詳列本集團的附息借貸於匯報日之利率資料:

		017 一七年 Amount 金額 \$′000 千元	二章 Effective interest rate 實際利率 %	2016 零一六年 Amount 金額 \$'000 千元
Fixed rate borrowings:				
<i>定息借貸:</i> Obligations under finance leases 融資租賃之債務	7.50	2,130	7.50	3,269
Bank loans 銀行貸款	5.64	7,329	2.06	146,993
		9,459		150,262
Variable rate borrowings: 浮息借貸:				
Bank loans 銀行貸款	1.64	200,000	1.43	200,000
Total borrowings 借貸總額		209,459		350,262

財務報表附註

(Expressed in Hong Kong dollars unless otherwise indicated)(除另有説明外,以港幣計算)

27 Financial risk management and fair values of financial instruments (Continued)

(c) Interest rate risk (Continued)

(ii) Sensitivity analysis

At 31st March 2017, it is estimated that a general increase/decrease of 100 basis points in interest rates, with all other variables held constant, would have decreased/increased the Group's profit after taxation and retained profits by approximately \$1,670,000 (2016: \$1,670,000).

The sensitivity analysis above indicates the instantaneous change in the Group's profit after taxation and retained profits in respect of the exposure to cash flow interest rate risk arising from floating rate instruments held by the Group at the end of the reporting period. The impact on the Group's profit after taxation and retained profits is estimated as an annualised impact on interest expense of such a change in interest rates. Management assumed that certain interest-bearing borrowings maturing during the next reporting period will be rolled over upon the maturing for daily operation purposes.

The Group does not account for any fixed rate borrowings at fair value through profit or loss, and the Group does not use derivative financial instruments to hedge its debt obligation. The fixed rate instruments of the Group are insensitive to any change in market interest rate. A change in interest rate at the end of the reporting period would not affect profit or loss.

The analysis has been performed on the same basis for the year ended 31st March 2016.

(d) Currency risk

The Group is exposed to currency risk primarily through sales, purchases and borrowings which give rise to receivables, payables, cash balances and obligations under finance leases that are denominated in a foreign currency, i.e. a currency other than the functional currency of the operations to which the transactions relate. The currencies giving rise to this risk are primarily United States dollars ("USD"), Australian dollars ("AUD"), Singapore dollars ("SGD") and Renminbi ("RMB").

27 財務風險管理及金融工具之 公允值(續)

(c) 利率風險(續)

(ii) 敏感性分析

於二零一七年三月三十一日,估計利率普遍上升 /下跌一百個基點,在所有其他可變動因素保持 不變之情況下,本集團除稅後溢利及保留溢利 將因此減少/增加約1,670,000元(二零一六年: 1,670,000元)。

上述敏感性分析顯示本集團於匯報日持有之浮動 利率工具引致本集團面臨現金流量利率風險之除 税後溢利及保留溢利之即時變動。本集團除税後 溢利及保留溢利所受影響,乃按利率變動對利息 支出之年度化影響估計。管理層假設於下一個報 告期間到期之若干附息借貸於到期後將續借以作 日常營運之用。

本集團並無將任何定息借貸按公允值計算並計入 損益,且本集團亦無使用衍生金融工具對沖其債 務責任。本集團之定息工具對任何市場利率變動 並不敏感。匯報日之利率變動並不影響損益。

截至二零一六年三月三十一日止年度之分析乃按 照相同基準進行。

(d) 貨幣風險

本集團面臨之貨幣風險主要來自因買賣及借貸而產生之應收款、應付款、現金結餘及融資租賃之債務,該等項目乃按外幣(即交易所涉業務之功能貨幣以外之貨幣)計值。產生有關風險之貨幣主要為美元(「美元」)、澳元(「澳元」)、坡元(「坡元」)及人民幣(「人民幣」)。

財務報表附註

(Expressed in Hong Kong dollars unless otherwise indicated)(除另有説明外,以港幣計算)

27 Financial risk management and fair values of financial instruments (Continued)

(d) Currency risk (Continued)

For group entities whose functional currency is Hong Kong dollars ("HKD"), all sales and purchases are denominated in either HKD or USD, except for certain transactions with group entities and purchases that are denominated in AUD, SGD and RMB. Given the HKD is pegged to the USD, management does not expect that there will be any significant currency risk associated with such USD denominated transactions.

For group entities whose functional currency is a currency other than HKD, except for certain sales and transactions with group entities and certain borrowings from group entities that are denominated in HKD, most of the other transactions are denominated in their functional currencies.

The Group's policies for managing such risk were unchanged from the year ended 31st March 2016. During the year ended 31st March 2017, the Group uses bank balances to hedge its currency risk arising from the purchase of raw materials that are denominated in foreign currency and classifies these as cash flow hedges as set out in note 18(a).

The Group has also uses forward exchange contracts to manage its currency risks.

Changes in the fair value of forward exchange contracts that economically hedge monetary assets and liabilities denominated in foreign currencies are recognised in profit or loss. The net fair value of forward exchange contracts used by the Group as economic hedges of monetary assets and liabilities denominated in foreign currencies at 31st March 2017 was liabilities of \$618,000 (2016: \$2,190,000), recognised as derivative financial instruments.

In respect of other trade receivables and payables denominated in foreign currencies, the company ensures that the net exposure is kept to an acceptable level, by buying or selling foreign currencies at spot rates where necessary to address short-term imbalances.

27 財務風險管理及金融工具之 公允值(續)

(d) 貨幣風險(續)

就功能貨幣為港幣(「港幣」)之集團實體而言,除若干與集團實體進行之交易及採購以澳元、坡元及人民幣計值外,所有買賣均按港幣或美元計值。由於港幣與美元掛鈎,管理層預期有關該等以美元計值之交易並無任何重大貨幣風險。

就功能貨幣為港幣以外之貨幣之集團實體而言,除若干出售及與集團實體進行之交易以及與集團實體之若干借貸按港幣計值外,其他大部份交易均按其功能貨幣計值。

自截至二零一六年三月三十一日止年度起,本集團管理有關風險之政策並無變動。於截至二零一七年三月三十一日止年度,本集團利用銀行結存對沖其購置以外幣計值之原材料時所產生之貨幣風險,並如附註18(a)所載將該等銀行結存分類為現金流量對沖。

本集團亦利用遠期外匯合約管理其貨幣風險。

用作經濟對沖以外幣計值之貨幣資產及負債之遠期外匯合約之公允值變動於損益內確認。於二零一七年三月三十一日,本集團用作經濟對沖以外幣計值之貨幣資產及負債之遠期外匯合約之淨公允值為618,000元(二零一六年:2,190,000元),乃確認為衍生金融工具。

就以外幣計值之其他應收賬款及應付賬款而言, 本公司在有需要時按即期匯率買賣外幣,以處理 短期失衡情況,確保淨風險乃維持於可接納水 平。

27 Financial risk management and fair values of financial instruments (Continued)

(d) Currency risk (Continued)

(i) Exposure to currency risk

The following table details the Group's significant exposure at the end of the reporting period to currency risk arising from recognised assets or liabilities denominated in a currency other than the functional currency of the entity to which they relate. For presentation purposes, the amounts of the exposure are shown in HKD, translated using the spot rates at the year end date. Differences resulting from the translation of the financial statements of subsidiaries outside Hong Kong into the Group's presentation currency, the exposure arising from the borrowings from group entities that in substance form part of the net investment in subsidiaries and the bank balances that are designated as a hedge of the Group's foreign currency risk of highly probable forecast transactions or committed future transactions are excluded.

27 財務風險管理及金融工具之 公允值(續)

(d) 貨幣風險 (續)

(i) 承受之貨幣風險

下表詳列本集團於匯報日以有關實體之功能貨幣 以外之貨幣計值之已確認資產或負債所產生之重 大貨幣風險。有關風險承擔之金額乃按年結日之 即期匯率換算為港幣作呈列之用。換算香港以外 地區附屬公司之財務報表為本集團之呈列貨幣而 產生之差額、來自集團實體之借貸(實質構成於 附屬公司之投資淨額之一部份)之風險,以及指 定用作對沖本集團預期很可能進行之交易或已承 諾進行之未來交易之外幣風險之銀行結存並不包 括在內。

		Exposure to foreign currencies (expressed in HKD) 外匯風險承擔(以港幣計算)								
			2017 二零一七 ^纪	F				2016 二零一六年		
	USD 美元 \$'000 千元	SGD 坡元 \$'000 千元	HKD 港幣 \$'000 千元	RMB 人民幣 \$'000 千元	AUD 澳元 \$'000 千元	USD 美元 \$'000 千元	SGD 坡元 \$'000千元	HKD 港幣 \$'000千元	RMB 人民幣 \$'000 千元	AUD 澳元 \$'000 千元
Cash and bank deposits 現金及銀行存款	48,199	-	8,326	74,908	6	972	-	15,535	57,050	6
Amount due from/(to) group companies 應收/(應付)集團成員公司款項	10,404	719	(160,112)	4,914	7,160	347,195	4,481	(223,423)	51,794	6,720
Trade and other receivables 應收賬款及其他應收款	-	-	-	-	-	-	619	8	-	-
Trade and other payables 應付賬款及其他應付款	(26,328)	(40)	-	(6,405)	(92)	(9,480)	(75)	-	(2,346)	(946)
Gross exposure arising from recognised assets and liabilities 已確認資產及負債產生之風險承擔總額	32,275	679	(151,786)	73,417	7,074	338,687	5,025	(207,880)	106,498	5,780
Notional amount of forward exchange contracts used as economic hedges 用作經濟對沖之遠期外匯合約名義金額	-	-	-	-	(19,621)	-	-	-	-	(35,712)
Net exposure arising from recognised assets and liabilities 已確認資產及負債產生之風險承擔淨額	32,275	679	(151,786)	73,417	(12,547)	338,687	5,025	(207,880)	106,498	(29,932)

27 Financial risk management and fair values of financial instruments (Continued)

(d) Currency risk (Continued)

(ii) Sensitivity analysis

The following table indicates the instantaneous change in the Group's profit after taxation and retained profits that would arise if foreign exchange rates to which the Group entities have significant exposure at the end of the reporting period had changed at that date, assuming all other risk variables remained constant. In this respect, it is assumed that the pegged rate between the HKD and the USD would be materially unaffected by any changes in movement in value of the USD against other currencies.

27 財務風險管理及金融工具之 公允值(續)

(d) 貨幣風險(續)

(ii) 敏感性分析

下表列示於匯報日本集團各實體面對重大風險之 匯率於該日出現變動可能導致本集團除稅後溢利 及保留溢利之即時變動(假設所有其他風險可變 動因素維持不變)。就此而言,乃假設港幣與美 元之聯繫匯率不會因美元兑其他貨幣之任何匯價 走勢變動而受到重大影響。

		D17 一七年		016 一六年
		Increase/		Increase/
	Increase/	(decrease)	Increase/	(decrease)
	(decrease)	in profit	(decrease)	in profit
	in foreign	after taxation	in foreign	after taxation
	exchange	and retained	exchange	and retained
	rates	profits	rates	profits
		除税後溢利		除税後溢利
	匯率	及保留溢利	匯率	及保留溢利
	上升/	上升/	上升/	上升/
	(下跌)	(下跌)	(下跌)	(下跌)
		\$′000 千元		\$′000 千元
USD	5%	(35)	5%	(95)
美元	(5)%	35	(5)%	95
SGD	5%	28	5%	210
坡元	(5)%	(28)	(5)%	(210)
		(-)		(=)
HKD	5%	(7,773)	5%	(5,839)
港幣	(5)%	7,773	(5)%	5,839
DMD	F 0/	2.004	50/	4.706
RMB	5%	2,991	5%	4,796
人民幣	(5)%	(2,991)	(5)%	(4,796)
AUD	5%	(522)	5%	241
		(533)		
澳元 ————————————————————————————————————	(5)%	533	(5)%	(241)

財務報表附註

(Expressed in Hong Kong dollars unless otherwise indicated) (除另有説明外,以港幣計算)

27 Financial risk management and fair values of financial instruments (Continued)

(d) Currency risk (Continued)

(ii) Sensitivity analysis (Continued)

Results of the analysis as presented in the above table represent an aggregation of the instantaneous effects on each of the Group entities' profit after taxation measured in the respective functional currencies, translated into HKD at the exchange rate ruling at the end of the reporting period for presentation purposes.

The sensitivity analysis assumes that the change in foreign exchange rates had been applied to re-measure those financial instruments held by the Group which expose the Group to foreign currency risk at the end of the reporting period, including inter-company payables and receivables within the Group which are denominated in a currency other than the functional currencies of the lender or the borrower. The analysis excludes differences that would result from the translation of the financial statements of subsidiaries outside Hong Kong into the Group's presentation currency, the exposure arising from the borrowings from group entities that in substance form part of the net investment in subsidiaries and the bank balances that are designated as a hedge of the Group's foreign currency risk of highly probable forecast transactions or committed future transactions. The analysis has been performed on the same basis for the year ended 31st March 2016.

(e) Fair value measurement

(i) Financial assets and liabilities measured at fair value Fair value hierarchy

The following table presents the fair value of the Group's consolidated financial instruments measured at the end of the reporting period on a recurring basis, categorised into the three-level fair value hierarchy as defined in HKFRS 13, *Fair value measurement*. The level into which a fair value measurement is classified is determined with reference to the observability and significance of the inputs used in the valuation technique as follows:

 Level 1 valuations: Fair value measured using only Level 1 inputs i.e. unadjusted quoted prices in active markets for identical assets or liabilities at the measurement date.

27 財務風險管理及金融工具之 公允值(續)

(d) 貨幣風險(續)

(ii) 敏感性分析(續)

上表呈述之分析結果顯示本集團各實體以各自功 能貨幣計算之除稅後溢利,按匯報日通行之匯率 換算為港幣以作呈報之總體即時影響。

敏感性分析乃假設匯率變動應用於重新計量本集團於匯報日持有令本集團面對外匯風險之該等金融工具,包括本集團公司間以貸款人或借款人。功能貨幣以外之貨幣計值之應付款及應收款。分析不包括因換算香港以外地區附屬公司之財務不包括因換算香港以外地區附屬公司之財務不包括因換算香港以外地區附屬公司之財資淨而產生之差額、來自集團之借貸(實質構成於附屬公司之投資淨額之一部份)而產生之風險,以及指定用作對沖本來更預期很可能進行之交易或已承諾進行之未來交易之外幣風險之銀行結存。截至二零一六年三月三十一日止年度之分析乃按照相同基準進行。

(e) 公允值計量

(i) 按公允值計量之金融資產及負債 公允值架構

下表載列定期於匯報日計量之本集團綜合金融工 具公允值,並分類為《香港財務報告準則》第13 號「公允值計量」所界定之三級公允值架構。將 公允值計量分類之等級乃經參考如下估值方法所 用之輸入數據之可觀察性及重要性後釐定:

第一級估值:僅使用第一級輸入數據(即於 計量日同類資產或負債於活躍市場之未經 調整報價)計量之公允值。

27 Financial risk management and fair values of financial instruments (Continued)

- (e) Fair value measurement (Continued)
- (i) Financial assets and liabilities measured at fair value (Continued)

Fair value hierarchy (Continued)

- Level 2 valuations: Fair value measured using Level 2 inputs i.e. observable inputs which fail to meet Level 1, and not using significant unobservable inputs. Unobservable inputs are inputs for which market data are not available.
- Level 3 valuations: Fair value measured using significant unobservable inputs.

The fair value of forward exchange contracts is measured using Level 2 inputs. The fair value is determined by discounting the contractual forward price and deducting the current spot rate. The discount rate used is derived from the relevant government yield curve as at the end of the reporting period plus an adequate constant credit spread.

(ii) Fair values of financial instruments carried at other than fair value

All other financial instruments of the Group carried at costs or amortised costs are not materially different from their fair values as at 31st March 2017 and 2016.

28 Commitments

(a) Capital commitments outstanding at 31st March 2017 not provided for in the financial statements were as follows:

27 財務風險管理及金融工具之 公允值(續)

- (e) 公允值計量(續)
- (i) 按公允值計量之金融資產及負債 (續)

公允值架構(續)

- 第二級估值:使用第二級輸入數據(即未能達到第一級之可觀察輸入數據)且並未使用重大不可觀察輸入數據計量之公允值。不可觀察輸入數據為無市場數據之輸入數據。
- 第三級估值:使用重大不可觀察輸入數據 計量之公允值。

遠期外匯合約之公允值乃採用第二級輸入數據計量,並透過貼現合約遠期價格及扣減現有即期匯率釐定。所採用之貼現率按於匯報日之相關政府收益率曲線,另加足夠之固定信貸息差得出。

(ii) 並非按公允值列賬之金融工具之公 允值

於二零一七年及二零一六年三月三十一日,本集 團所有其他按成本或攤銷成本列賬之金融工具與 其公允值並無重大差異。

28 承擔

(a) 於二零一七年三月三十一日,未在財務報表中撥備之未付資本承擔如下:

	2017 二零一七年 \$′000 千元	2016 二零一六年 \$'000 千元
Contracted for 已訂約 Authorised but not contracted for 已授權但未訂約	101,993 448,555	113,622 633,957
	550,548	747,579

As at 31st March 2017, the Group is committed to certain contracts for the acquisition and construction of plant and machinery and buildings.

於二零一七年三月三十一日,本集團承諾履行若干收購及建造廠房、機器及樓宇之合約。

財務報表附註

(Expressed in Hong Kong dollars unless otherwise indicated) (除另有説明外,以港幣計算)

28 Commitments (Continued)

(b) At 31st March 2017, the total future minimum lease payments under non-cancellable operating leases are payable as follows:

28 承擔(續)

(b) 於二零一七年三月三十一日,根據不可解 除之經營租賃在日後應付之最低租賃付款 總額如下:

		2017 《一七年	2016 二零一六年		
		Factory machinery and		Factory machinery and	
	Properties 物業 \$′000 千元	equipment 工廠機器 及設備 \$′000 千元	Properties 物業 \$'000 千元	equipment 工廠機器 及設備 \$'000 千元	
Within one year 一年內	97,126	3,196	89,571	4,030	
After one year but within five years 一年後但五年內	76,550	1,106	109,996	4,045	
After five years 五年後	18,780	-	24,626	-	
	192,456	4,302	224,193	8,075	

The Group leases a number of properties and items of factory machinery and equipment under operating leases. The leases run for an initial period of one to six years, with an option to renew each lease upon expiry when all terms are renegotiated.

Some of the leases of the Group include contingent rentals determinable at certain fixed rates on the turnover of the relevant concessions in periods in which the leases relate to.

本集團根據經營租賃租用多個物業及多項工廠機器及設備。該等租賃初步為期一年至六年,並且有權於各租賃屆滿後選擇續期,屆時所有條款均可重新商定。

本集團部份租賃計及按相關小食攤位於租賃期間 之營業額之若干固定比率釐定之或然租金。

29 Material related party transactions

In addition to the transactions and balances disclosed elsewhere in these financial statements, the Group entered into the following material related party transactions.

(a) Transactions with related parties

- (i) The products of the Group are distributed in Australia by a related party (non-controlling interests of the Company's subsidiary) and a management fee is charged for the provision of services. The management fee is calculated based on a pre-determined percentage of the gross sales of products distributed by the related party. Total management fees charged by the related party for the year amounted to \$23,838,000 (2016: \$21,681,000). The amount due to the related party as at 31st March 2017 amounted to \$5,852,000 (2016: \$5,806,000).
- (ii) On 28th June 2013, the Group entered into a distribution agreement with a related party (non-controlling interests of the Company's subsidiaries) in Australia pursuant to which the related party agreed to supply to the Group the dairy and juice beverage products for distribution in Hong Kong and Macau, and to grant to the Group an exclusive right to distribute the products in Hong Kong and Macau. The unit price of the dairy and juice beverage products was pre-determined in an agreement entered into between the Group and the related party, and would be revised by reference to the prevailing market price of same products sold by a related party to other distributors. Total purchases from the related party amounted to \$3,978,000 (2016: \$7,497,000). The amount due to the related party as at 31st March 2017 amounted to Nil (2016: \$782,000).

On 2nd September 2016, the Company and the related party mutually agreed and entered into a termination agreement to terminate the above distribution agreement.

(iii) On 29th July 2013, the Group entered into a distribution agreement with a related party (non-controlling interests of the Company's subsidiaries) in New Zealand pursuant to which the related party agreed to distribute the products of the Group in New Zealand. A management fee is charged for the provision of services. The management fee is calculated based on a pre-determined percentage of the gross sales of products distributed by the related party. Total management fee charged by the related party for the year amounted to \$5,895,000 (2016: \$5,063,000). The amount due to the related party as at 31st March 2017 amounted to \$1,446,000 (2016: \$1,290,000).

29 重大關連人士交易

除該等財務報表另有披露之交易及結餘外,本集 團已訂立以下重大關連人士交易。

(a) 與關連人士之交易

- (i) 本集團之產品由一名關連人士(本公司附屬公司之非控股權益)於澳洲分銷,該人士就提供服務收取管理費用。管理費用按該關連人士分銷產品銷售總額之預先釐定百分比計算。年內,該關連人士收取之管理費用合共為23,838,000元(二零一六年:21,681,000元)。於二零一七年三月三十一日應付予該關連人士之款項為5,852,000元(二零一六年:5,806,000元)。

於二零一六年九月二日,本公司及該關連 人士雙方同意訂立終止協議以終止上述分 銷協議。

(iii) 於二零一三年七月二十九日,本集團與一名關連人士(本公司附屬公司之非控股權益)於新西蘭訂立一項分銷協議,據此,該關連人士同意於新西蘭分銷本集團之產品。該關連人士就提供服務收取管理費用。管理費用按該關連人士分銷產品,該關連人士收取之管理費用合共為5,895,000元(二零一六年:5,063,000元)。於二零一七年三月三十一日應付予該關連人士之款項為1,446,000元(二零一六年:1,290,000元)。

財務報表附註

(Expressed in Hong Kong dollars unless otherwise indicated) (除另有説明外,以港幣計算)

29 Material related party transactions

(Continued)

(a) Transactions with related parties (Continued)

The related party transaction in respect of (ii) above constitute continuing connected transaction as defined in Chapter 14A of the Listing Rules. The disclosures required by Chapter 14A of the Listing Rules are provided in section "Connected Transaction" of the Report of the Directors.

The related party transactions in respect of (i) and (iii) above constitute continuing connected transactions as defined in Chapter 14A of the Listing Rules. However they are exempt from the disclosure requirements in Chapter 14A of the Listing Rules as they are below the de minimis threshold under Rule 14A.76(1).

(b) Key management personnel remuneration

Remuneration for key management personnel of the Group, including amounts paid to the Company's Directors as disclosed in note 7 and certain of the highest paid employees as disclosed in note 8, is as follows:

29 重大關連人士交易(續)

(a) 與關連人士之交易(續)

上述有關第(ii)項之關連人士交易構成上市規則第 14A章所界定之持續關連交易。上市規則第14A 章之披露規定載於董事會報告「關連交易」一節。

上述有關第(i)及(iii)項之關連人士交易構成上市規則第14A章所界定之持續關連交易。然而,由於該等交易低於第14A.76(1)條最低門檻,因此獲豁免遵守上市規則第14A章之披露規定。

(b) 關鍵管理人員之酬金

本集團關鍵管理人員之酬金(包括附註7所披露 向本公司董事支付之款項以及附註8所披露向若 干最高薪僱員支付之款項)如下:

	2017 二零一七年 \$′000 千元	2016 二零一六年 \$'000 千元
Short-term employee benefits 短期僱員福利	38,604	37,685
Post-employment benefits 離職後福利	1,113	1,147
Equity compensation benefits 股本補償福利	11,387	10,806
	51,104	49,638

Total remuneration is included in "staff costs" (see note 5(b)).

總酬金已計入「員工成本」(見附註5(b))。

(Expressed in Hong Kong dollars unless otherwise indicated) (除另有説明外,以港幣計算)

30 Company-level statement of financial 30 公司層面之財務狀況表 position

			9017 - 七年	2016 二零一六年	
	Note 附註	▼ \$′000 千元	\$′000 千元		\$′000 千元
Non-current assets					
非流動資產 Property, plant and equipment					
物業、廠房及設備 – Investment properties			4,613		5,140
- 投資物業 - Other property, plant and equipment			414,773		447,797
- 其他物業、廠房及設備			419,386		452,937
Interest in subsidiaries			961,532		1,124,984
於附屬公司之權益 Deposits for the acquisition of					
property, plant and equipment 購買物業、廠房及設備之訂金			190		309
Current assets			1,381,108		1,578,230
流動資產 Inventories		182,079		173,160	
存貨 Trade and other receivables		435,239		394,882	
應收賬款及其他應收款					
Amounts due from subsidiaries 應收附屬公司款項		276,175		720,923	
Cash and bank deposits 現金及銀行存款		664,744		66,729	
		1,558,237		1,355,694	
Current liabilities 流動負債					
Trade and other payables 應付賬款及其他應付款		446,202		407,586	
Bank loans 銀行貸款		-		95,000	
Amounts due to subsidiaries 應付附屬公司款項		60,139		64,896	
Current tax payable 應付現期税項		11,231		2,958	
		517,572		570,440	
Net current assets 淨流動資產			1,040,665		785,254
Total assets less current liabilities 總資產減流動負債			2,421,773		2,363,484

財務報表附註

(Expressed in Hong Kong dollars unless otherwise indicated) (除另有説明外,以港幣計算)

30 Company-level statement of financial 30 公司層面之財務狀況表 (續) position (Continued)

			017 一七年	2016 二零一六年	
	Note 附註	\$′000 千元	\$′000 千元	\$′000 千元	\$′000千元
Non-current liabilities 非流動負債					
Bank loans 銀行貸款		200,000		200,000	
Employee retirement benefit liabilities 僱員退休福利負債		18,134		23,443	
Deferred tax liabilities 遞延税項負債		45,500		49,955	
			263,634		273,398
NET ASSETS 淨資產			2,158,139		2,090,086
CAPITAL AND RESERVES 資本及儲備					
Share capital 股本	26(a)		774,246		733,722
Reserves 儲備			1,383,893		1,356,364
TOTAL EQUITY 權益總額			2,158,139		2,090,086

Approved and authorised for issue by the Board of Directors on 23rd June 2017.

於二零一七年六月二十三日獲董事會批准並授權 發佈。

Winston Yau-lai Lo 羅友禮 *Director* 董事 Roberto GUIDETTI 陸博濤 *Director* 董事

31 Non-adjusting events after the reporting period

Subsequent to the end of the reporting period, the Directors proposed a final dividend and a special dividend. Further details are disclosed in note 26(b).

32 Possible impact of amendments, new standards and interpretations issued but not yet effective for the year ended 31st March 2017

Up to the date of issue of these financial statements, the HKICPA has issued a number of amendments and new standards which are not yet effective for the year ended 31st March 2017 and which have not been adopted in these financial statements. These include the following which may be relevant to the Group.

31 毋須作出調整之匯報日後事 項

董事於匯報日後建議派發末期及特別股息。進一步詳情於附註 26(b) 中披露。

32 已頒佈但尚未於截至二零 一七年三月三十一日止年度 生效之修訂、新訂準則及詮 釋可能構成之影響

截至該等財務報表刊發之日,香港會計師公會已頒佈截至二零一七年三月三十一日止年度尚未生效,亦無在該等財務報表採用之數項修訂及新訂準則,當中包括下列可能與本集團相關之修訂及新訂準則。

	Effective for accounting periods beginning on or after 於下列日期或 之後開始 之會計期間生效
HKFRS 9, Financial instruments	1 January 2018
《香港財務報告準則》第9號「金融工具」	二零一八年一月一日
HKFRS 15, Revenue from contracts with customers	1 January 2018
《香港財務報告準則》第15號「客戶合約收入」	二零一八年一月一日
Amendments to HKFRS 2, Share-based payment: Classification and measurement of share-based payment transactions 《香港財務報告準則》第2號「以股份為基礎之付款:以股份為付款基礎之交易之分類及計量」之修訂	1 January 2018 二零一八年一月一日
HKFRS 16, <i>Leases</i>	1 January 2019
《香港財務報告準則》第 16 號 <i>「租賃」</i>	二零一九年一月一日

The Group is in the process of making an assessment of what the impact of these amendments and new standards is expected to be in the period of initial application. So far the Group has identified some aspects of the new standards which may have a significant impact on the consolidated financial statements. Further details of the expected impacts are discussed below. As the Group has not completed its assessment, further impacts may be identified in due course and will be taken into consideration when determining whether to adopt any of these new requirements before their effective date and which transitional approach to take, where there are alternative approaches allowed under the new standards.

本集團現正評估該等修訂及新訂準則預期於應用初期產生之影響。本集團迄今已識別新訂準則之若干方面可能會對綜合財務報表構成重大影響。有關預期影響之進一步詳情於下文討論。由於本集團尚未完成其評估,故進一步影響可於適當時候予以識別,並將於釐定是否於任何該等新規定之生效日期前採納該等新規定及採用何種過渡方法(倘新訂準則項下允許使用替代方法)時予以考慮。

財務報表附註

(Expressed in Hong Kong dollars unless otherwise indicated) (除另有説明外,以港幣計算)

32 Possible impact of amendments, new standards and interpretations issued but not yet effective for the year ended 31st March 2017 (Continued)

HKFRS 9, Financial instruments

HKFRS 9 will replace the current standard on accounting for financial instruments, HKAS 39, *Financial instruments: Recognition and measurement.* HKFRS 9 introduces new requirements for classification and measurement of financial assets, calculation of impairment of financial assets and hedge accounting. On the other hand, HKFRS 9 incorporates without substantive changes the requirements of HKAS 39 for recognition and derecognition of financial instruments and the classification of financial liabilities. Based on a preliminary assessment, the Group has identified impairment of financial assets to be an area that may be affected by the adoption of HKFRS 9.

The new impairment model in HKFRS 9 replaces the "incurred loss" model in HKAS 39 with an "expected credit loss" model. Under the expected credit loss model, it will no longer be necessary for a loss event to occur before an impairment loss is recognised. Instead, an entity is required to recognise and measure expected credit losses as either 12-month expected credit losses or lifetime expected credit losses, depending on the asset and the facts and circumstances. This new impairment model may result in an earlier recognition of credit losses on the Group's trade receivables and other financial assets. However, a more detailed analysis is required to determine the extent of the impact.

HKFRS 9 does not fundamentally change the requirements relating to measuring and recognising ineffectiveness under HKAS 39. However, greater flexibility has been introduced to the types of transactions eligible for hedge accounting. The Group preliminarily assesses that its current hedge relationships will qualify as continuing hedges upon the adoption of HKFRS 9 and therefore it expects that the accounting for its hedging relationships will not be significantly impacted.

32 已頒佈但尚未於截至二零 一七年三月三十一日止年度 生效之修訂、新訂準則及詮 釋可能構成之影響(續)

《香港財務報告準則》第9號「金融工具/

《香港財務報告準則》第9號將取代有關金融工具會計處理之現有準則《香港會計準則》第39號「金融工具:確認及計量」。《香港財務報告準則》第9號引入分類及計量金融資產、計算金融資產減值及對沖會計處理之新規定。另一方面,《香港財務報告準則》第9號納入且並無大幅改動《香港的務報告準則》第39號有關確認及終止確認金融工具及金融負債分類之規定。根據初步評估,本集團已將金融資產減值識別為可能因採納《香港財務報告準則》第9號而受到影響之範疇。

《香港財務報告準則》第9號之新減值模式以「預期信貸虧損」模式取代《香港會計準則》第39號之「已產生虧損」模式。根據預期信貸虧損模式,其將不再需要在確認減值虧損前發生虧損事件。相反,一間實體須將預期信貸虧損確認並計量為十二個月之預期信貸虧損或可使用年期內之預期信貸虧損,惟視乎資產、事實及情況而定。此項新減值模式可能導致提早確認有關本集團應收賬款及其他金融資產之信貸虧損。然而,釐定影響之程度須進行更詳細之分析。

《香港財務報告準則》第9號並無從根本上改變《香港會計準則》第39號項下有關計量及確認無效性之規定。然而,對符合對沖會計處理之交易類別已引入更大靈活性。本集團初步評估,於採納《香港財務報告準則》第9號後,其當前之對冲關係將合資格繼續進行對冲,因此預期其對冲關係之會計處理將不會受到重大影響。

32 Possible impact of amendments, new standards and interpretations issued but not yet effective for the year ended 31st March 2017 (Continued)

HKFRS 15, Revenue from contracts with customers

HKFRS 15 establishes a comprehensive framework for recognising revenue from contracts with customers. HKFRS 15 will replace the existing revenue standards, HKAS 18, *Revenue*, which covers revenue arising from sale of goods and rendering of services, and HKAS 11, *Construction contracts*, which specifies the accounting for revenue from construction contracts. The Group is currently assessing the impacts of adopting HKFRS 15 on its financial statements. Based on the preliminary assessment, the Group has identified the following area which may be affected:

(a) Timing of revenue recognition

The Group's revenue recognition policies are disclosed in note 1(u). Currently, revenue arising from the provision of services is recognised over time, whereas revenue from the sale of goods is generally recognised when the risks and rewards of ownership have passed to the customers.

Under HKFRS 15, revenue is recognised when the customer obtains control of the promised good or service in the contract. HKFRS 15 identifies 3 situations in which control of the promised good or service is regarded as being transferred over time:

- (a) When the customer simultaneously receives and consumes the benefits provided by the entity's performance, as the entity performs;
- (b) When the entity's performance creates or enhances an asset (for example work in progress) that the customer controls as the asset is created or enhanced;
- (c) When the entity's performance does not create an asset with an alternative use to the entity and the entity has an enforceable right to payment for performance completed to date.

If the contract terms and the entity's activities do not fall into any of these 3 situations, then under HKFRS 15 the entity recognises revenue for the sale of that good or service at a single point in time, being when control has passed. Transfer of risks and rewards of ownership is only one of the indicators that will be considered in determining when the transfer of control occurs.

32 已頒佈但尚未於截至二零 一七年三月三十一日止年度 生效之修訂、新訂準則及詮 釋可能構成之影響(續)

《香港財務報告準則》第15號「客戶合 約收入/

《香港財務報告準則》第15號建立一個確認客戶 合約收入之綜合框架。《香港財務報告準則》第15 號將取代現有之收入準則(即《香港會計準則》第 18號「收入」,當中涵蓋自出售貨物及提供服務產 生之收入,以及《香港會計準則》第11號「建築 合約」,當中指明建築合約之收入會計處理)。本 集團目前正在評估於其財務報表中採納《香港財 務報告準則》第15號之影響。根據初步評估,本 集團識別以可能受到影響之範疇:

(a) 收入確認之時間

本集團之收入確認政策於附註1(u)中披露。目前,自提供服務產生之收入確認乃隨時間予以確認,而自出售貨物所得之收入一般於所有權風險及回報已轉移至客戶時予以確認。

根據《香港財務報告準則》第15號,收入乃於客戶取得合約中所承諾貨物及服務之控制權時予以確認。《香港財務報告準則》第15號識別所承諾貨物及服務之控制權被視為隨時間予以轉移之三種情況:

- (a) 當實體履約時,客戶同時接受及消費實體 履約所提供之利益;
- (b) 當實體之履約行為創建或改良一項其於被 創建或改良時受客戶控制之資產(例如在製 品);
- (c) 當實體之履約行為並無創造一項對實體有替代用途之資產,且實體對至今已完成之履約行為獲得付款擁有可強制執行權利。

倘合約條款及實體行為並不屬於任何該等三種情況,則根據《香港財務報告準則》第15號,實體於某一時間點(即於控制權轉移時)就銷售貨物或服務確認收入。所有權風險及回報轉移僅為於釐定控制權轉移發生時將予以考慮之其中一項指標。

財務報表附註

(Expressed in Hong Kong dollars unless otherwise indicated) (除另有説明外,以港幣計算)

32 Possible impact of amendments, new standards and interpretations issued but not yet effective for the year ended 31st March 2017 (Continued)

HKFRS 15, *Revenue from contracts with customers* (Continued)

(a) Timing of revenue recognition (Continued)

As a result of this change from the risk-and-reward approach to the contract-by-contract transfer-of-control approach, it is possible that once the Group adopts HKFRS 15 some of the Group's contracts that are currently recognised at a point in time may meet the HKFRS 15 criteria for revenue recognition over time. This will depend on the terms of the sales contract and the enforceability of any specific performance clauses in that contract, which may vary depending on the jurisdiction in which the contract would be enforced. It is also possible that for the remainder of the Group's contracts the point in time when revenue is recognised may be earlier or later than under the current accounting policy. However, further analysis is required to determine whether this change in accounting policy may have a material impact on the amounts reported in any given financial reporting period.

HKFRS 16, Leases

As disclosed in note 1(j)(iii), currently the Group classifies leases into operating leases.

HKFRS 16 is not expected to impact significantly on the way that lessors account for their rights and obligations under a lease. However, once HKFRS 16 is adopted, lessees will no longer distinguish between finance leases and operating leases. Instead, subject to practical expedients, lessees will account for all leases in a similar way to current finance lease accounting, i.e. at the commencement date of the lease the lessee will recognise and measure a lease liability at the present value of the minimum future lease payments and will recognise a corresponding "right-of-use" asset. After initial recognition of this asset and liability, the lessee will recognise interest expense accrued on the outstanding balance of the lease liability, and the depreciation of the right-of-use asset, instead of the current policy of recognising rental expenses incurred under operating leases on a systematic basis over the lease term. As a practical expedient, the lessee can elect not to apply this accounting model to short-term leases (i.e. where the lease term is 12 months or less) and to leases of low-value assets, in which case the rental expenses would continue to be recognised on a systematic basis over the lease term.

32 已頒佈但尚未於截至二零 一七年三月三十一日止年度 生效之修訂、新訂準則及詮 釋可能構成之影響(續)

《香港財務報告準則》第15號「客戶合約收入」(續)

(a) 收入確認之時間(續)

隨著風險及回報法已改為個別合約之控制權轉移法,一旦本集團採納《香港財務報告準則》第15號,本集團目前於某一時間點予以確認之部份合約或會符合《香港財務報告準則》第15號之標準隨時間確認收入。這將取決於銷售合約條款及可強制執行性,其可能視乎將會強制執行合約之司法管轄區而有所區別。就本集團餘下之合約而言,確認收入支制。就本集團餘下之合約而言,確認收入時間點亦可能早於或遲於現有會計政策之時間點。然而,釐定會計政策之變動會否對任何指定財務報告期內所報告金額產生重大影響須進行進一步分析。

《香港財務報告準則》第16號「租賃」 誠如附註1(j)(iii)所披露,本集團現時將租賃分類 為經營租賃。

《香港財務報告準則》第16號預期將不會對出租 人於其租賃項下之權利及義務進行入賬之方式造 成重大影響。然而,一旦採納《香港財務報告準 則》第16號,承租人將不再區分融資租賃及經營 租賃。相反,在可行權宜方法之規限下,承租人 將按與現有融資租賃會計處理相若之方式對所有 租賃進行入賬,即於租賃開始日期,承租人將按 未來最低租賃付款之現值確認及計量租賃負債, 並將確認相應之「使用權」資產。初步確認該資 產及負債後,承租人將確認租賃負債未付結存所 產生之利息費用及使用權資產折舊,以取代於租 期內按系統化基準確認經營租賃項下所產生之租 金費用之現有政策。作為可行權宜方法,承租人 可選擇不以此項會計模式應用於短期租賃(即租 期為十二個月或以下)及低價值資產之租賃,於 該等情況下,租金費用將繼續於租期內按系統化 基準予以確認。

財務報表附註

(Expressed in Hong Kong dollars unless otherwise indicated) (除另有説明外,以港幣計算)

32 Possible impact of amendments, new standards and interpretations issued but not yet effective for the year ended 31st March 2017 (Continued)

HKFRS 16, Leases (Continued)

HKFRS 16 will primarily affect the Group's accounting as a lessee of leases for properties which are currently classified as operating leases. The application of the new accounting model is expected to lead to an increase in both assets and liabilities and to impact on the timing of the expense recognition in the statement of profit or loss over the period of the lease. As disclosed in note 28(b), at 31 March 2017 the Group's future minimum lease payments under non-cancellable operating leases amount to \$192,456,000 and \$4,302,000 for properties and other assets respectively, the majority of which is payable either within 1 year or between 1 and 5 years after the reporting date. Some of these amounts may therefore need to be recognised as lease liabilities, with corresponding right-of-use assets, once HKFRS 16 is adopted. The Group will need to perform a more detailed analysis to determine the amounts of new assets and liabilities arising from operating lease commitments on adoption of HKFRS 16, after taking into account the applicability of the practical expedient and adjusting for any leases entered into or terminated between now and the adoption of HKFRS 16 and the effects of discounting.

The Group is considering whether to adopt HKFRS 16 before its effective date of 1 January 2019. However, early adoption of HKFRS 16 is only permitted if this is no earlier than the adoption of HKFRS 15. It is therefore unlikely that HKFRS 16 will be adopted before the effective date of HKFRS 15, being 1 January 2018.

32 已頒佈但尚未於截至二零 一七年三月三十一日止年度 生效之修訂、新訂準則及詮 釋可能構成之影響(續)

《香港財務報告準則》第16號「租賃」

《香港財務報告準則》第16號將主要影響本集團 作為承租人就物業租賃(目前劃分為經營租賃) 之會計處理。應用新會計模式預期將導致資產及 負債有所增加,並影響租賃期間於損益表確認費 用之時間。誠如附註28(b)所披露,分別就物業 及其他資產而言,於二零一七年三月三十一日, 集團於不可解除之物業及其他資產經營租賃項 下之未來最低租賃付款分別為192,456,000元及 4,302,000元,而當中大部份須於報告日期後一年 內或一至五年內支付。因此,一旦採納《香港財 務報告準則》第16號,部份該等款項或須確認為 租賃負債,並附帶相應之使用權資產。經考慮可 行權宜方法之適用性以及調整現時至採納《香港 財務報告準則》第16號期間已訂立或終止之任何 租賃及貼現影響後,本集團將須進行更詳細之分 析,以釐定於採納《香港財務報告準則》第16號 時經營租賃承擔所產生之新資產及負債金額。

本集團正在考慮是否於《香港財務報告準則》第 16號之生效日期(即二零一九年一月一日)前採納該準則。然而,《香港財務報告準則》第16號 僅可於《香港財務報告準則》第15號後方可提前 採納。因此,《香港財務報告準則》第16號將不 大可能於《香港財務報告準則》第15號之生效日 期(即二零一八年一月一日)前予以採納。

Five Year Summary 五年財務摘要

(Expressed in Hong Kong dollars)(以港幣計算)

	2017	2016	2015	2014	2013
	二零一七年 \$'000 千元	二零一六年 \$'000 千元	二零一五年 \$'000 千元	二零一四年 \$'000 千元	二零一三年 \$'000 千元 (Restated) (重列)
Results 業績					
Revenue 收入	5,406,090	5,551,898	5,051,827	4,493,885	4,051,248
Profit from operations 經營溢利	848,034	603,352	529,264	469,669	444,160
Finance costs 融資成本	(3,730)	(4,044)	(5,655)	(13,068)	(21,102)
Share of losses of joint venture 所佔合營公司虧損	(627)	-	-	-	-
Profit before taxation 除税前溢利	843,677	599,308	523,609	456,601	423,058
Income tax 所得税	(190,383)	(34,064)	(114,888)	(115,845)	(88,742)
Profit for the year 本年度溢利	653,294	565,244	408,721	340,756	334,316
Attributable to: 下列人士應佔: – Equity shareholders of					
the Company - 本公司股權持有人	618,372	530,616	372,079	306,693	301,104
– Non-controlling interests – 非控股權益	34,922	34,628	36,642	34,063	33,212
Profit for the year 本年度溢利	653,294	565,244	408,721	340,756	334,316
Assets and liabilities 資產及負債					
Property, plant and equipment 物業、廠房及設備	2,053,276	2,186,972	1,853,517	1,566,688	1,533,116
Other non-current assets 其他非流動資產	97,027	144,082	77,016	94,304	67,558
Net current assets 淨流動資產	823,069	383,392	304,702	443,197	384,096
Total assets less current liabilities 總資產減流動負債	2,973,372	2,714,446	2,235,235	2,104,189	1,984,770
Non-current liabilities 非流動負債	(283,666)	(302,583)	(110,563)	(146,877)	(166,925)
NET ASSETS 淨資產	2,689,706	2,411,863	2,124,672	1,957,312	1,817,845

Five Year Summary

五年財務摘要

(Expressed in Hong Kong dollars)(以港幣計算)

	2017 二零一七年 \$′000 千元	2016 二零一六年 \$'000 千元	2015 二零一五年 \$′000 千元	2014 二零一四年 \$′000 千元	2013 二零一三年 \$'000 千元 (Restated) (重列)
Capital and reserves 資本及儲備					
Share capital 股本	774,246	733,722	677,694	655,299	256,746
放平 Reserves 儲備	1,697,123	1,466,013	1,241,391	1,094,362	1,366,129
Total equity attributable to equity shareholders of					
the Company 本公司股權持有人 應佔權益總額	2,471,369	2,199,735	1,919,085	1,749,661	1,622,875
Non-controlling interests 非控股權益	218,337	212,128	205,587	207,651	194,970
TOTAL EQUITY 權益總額	2,689,706	2,411,863	2,124,672	1,957,312	1,817,845
Earnings per share 每股盈利					
- Basic - 基本	58.9 cents 仙	50.9 cents 仙	35.9 cents仙	29.8 cents 仙	29.4 cents 仙
- 墨平 - Diluted - 攤薄	58.4 cents 仙	50.4 cents 仙	35.5 cents仙	29.4 cents 仙	29.1 cents仙

Note: In order to comply with Revised Hong Kong Accounting Standard 19, *Employee benefits*, that is effective for accounting period beginning on 1st January 2013, the Group adopted new accounting policies for defined benefit plans. Figures for the year FY2012/2013 have been adjusted and it is not practicable to restate earlier years for comparison purposes. 附註:經修訂之《香港會計準則》第19號「僱員福利」於 二零一三年一月一日開始之會計期間生效,為遵守有關 規定,本集團就界定福利計劃採納新會計政策。二零 一二/二零一三年財政年度之數字已獲調整,惟就比較 用途而重列更早年度之數字並不可行。







www.vitasoy.com

Vitasoy International Holdings Limited No.1, Kin Wong Street, Tuen Mun New Territories, Hong Kong

維他奶國際集團有限公司 香港新界屯門建旺街一號

Tel 電郵:(852) 2466 0333 Fax 傳真:(852) 2456 3441

