

Stock Code 股份代號: 1788



2018

ANNUAL REPORT 年報



Contents

Corporate Profile	63
Milestones	64
Financial Highlights	65
Five Years Financial Summary	66
Awards in 2018	68
Chairman's Statement	70
Management Discussion and Analysis	74
Risk Management Report	84
Corporate Governance Report	90
Biographies of the Directors and	102
Senior Management	
Report of the Directors	106
Corporate Information	119
Independent Auditor's Report	121
Consolidated Statement of Profit or Loss and	129
Other Comprehensive Income	
Consolidated Statement of Financial Position	130
Consolidated Statement of Changes in Equity	133
Consolidated Statement of Cash Flows	135
Notes to Financial Statements	137



Corporate Profile

Established in Hong Kong, one of the world's most vibrant global metropolises, Guotai Junan International Holdings Limited ("Guotai Junan International" or "the Company" or "We") (stock code: 1788.HK) serves as a bridge to connect enterprises and investors in China and the world. The Company provides a range of innovative financial products and services to facilitate investment opportunities for mainland Chinese and overseas companies and investors.

Guotai Junan International is the first Chinese securities brokerage house with China Securities Regulatory Commission approval to list its shares through initial public offering on the Main Board of the Stock Exchange of Hong Kong Limited (the "Stock Exchange"). Established in Hong Kong in 1995, we have core businesses including brokerage, corporate finance, asset management, loans and financing, financial products, market making and investments. The Company has diversified its business lines in recent years due to rapid and successful development of corporate finance, loans and financing, fixed income, structured products and market-making businesses, and has shifted its focus from the traditional brokerage to wealth management with a wide range of tailored financial products and services to create attractive returns for investors. Our team of dedicated professionals, who have in-depth knowledge and understanding of capital markets, has established a solid reputation for providing high quality financial services and tailored financial products to investors in Hong Kong, China and across the world.

By means of a sophisticated online platform, we provide our clients with comprehensive services in number of markets for securities, derivatives and leveraged foreign exchange trading, IPO subscriptions, margin financing, stock quotes, market news and research reports, etc.. Our powerful online trading tools, including mobile application, support online trading in 8 major global stock markets and over 20 futures and options markets, as well as leveraged foreign exchange trading with 9 major currency pairs and 29 associated combinations.

The Company operates an effective risk management system for all lines of business to minimize risks and maximize returns for shareholders and investors. Guotai Junan International has been assigned "Baa2/Prime-2" and "BBB+/A-2" rating from Moody's and Standard & Poor's respectively, which were the highest ratings among the Chinese securities houses in Hong Kong.

Guotai Junan International was also awarded with the "Securities House of the Year 2018" by Asia Risk Magazine. Despite the turbulence in the stock market and the economic slowdown in recent years, Guotai Junan International has maintained a steady growth, outperforming competitors in terms of return on equity and remaining at the very top of the industry.

Our controlling shareholder, Guotai Junan Securities Co., Ltd. ("Guotai Junan") (Shanghai Stock Exchange stock code: 601211. SS; the Stock Exchange stock code: 2611.HK) is the comprehensive financial service provider with a long-term sustainable and overall leading position in securities industry in China. Backed by our parent company's strong support in terms of brand name advantages, client network and significant capital, we play a major role in the international development strategy of Guotai Junan, serving as the gateway for its expansion.

Looking into the future, we will continue to expand and invest in our existing platform and customer profiles, and become a major regional financial services and products enterprise.

With our effective risk management system and wide range of financial services and innovative products, we will commit ourselves to provide high-quality services for clients with integrity, focus, expertise and innovation.

Milestones

Seeking continuous improvement with our rich experience

1995	Incorporated in Hong Kong
2009	Launched its online platform for United States securities trading
2010	 Successfully listed on the Mainboard of the Hong Kong Stock Exchange with stock code 1788.HK Started its leveraged foreign exchange trading service
2012	 Launched its online platform for Hong Kong securities trading Commenced its debt underwriting business, providing debt financing and advisory services
2015	Commenced business in Singapore market
2016	 Assigned with rating of "Baa2/Prime-2" and "BBB/A-2" by Moody's and S&P respectively Commenced its equity derivatives business, providing customized financial products for institutional clients
2017	 S&P upgraded the long-term issuer rating of the Company to "BBB+", along with "Baa2" rating assigned by Moody's, achieved the highest ratings among the Chinese financial institutions in Hong Kong Completed the H shares IPO project for our parent company, Guotai Junan Securities with stock code 2611.HK
2018	 Being included in Hang Seng SCHK High Dividend Low Volatility Index Our wealth management center officially opened for business

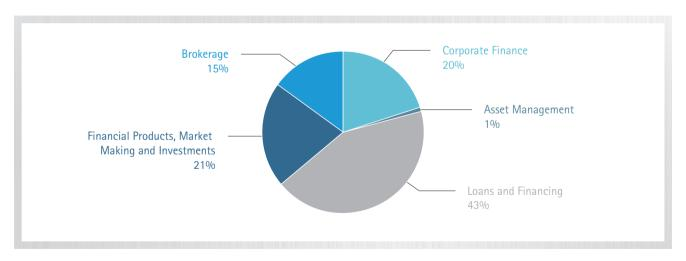
Well-prepared to unleash the potential of the Guotai Junan wealth management platform

Achievements	2019 and going forward
With 24 years brand value of "Guotai Junan" in HK, built strong professional investors and institutional client base Developed comprehensive product line, as the onestop financial service platform Transformed to a unique Chinese investment bank with leading position in debt underwriting business Provided competitive equity derivatives product, well received by financial institutions and high-net-worth clients S&P rated "BBB+" with "stable" outlook, Moody's rated "Baa2" with "stable" outlook — highest credit ratings among Chinese financial institutions in Hong Kong Continuously optimized finance costs and stepped up as the industry leader Emphasized sound risk management system, improved overall net asset quality by introducing interest rates	 Prospects: More diversified investment products More extensive sales network and specialized investment consultants Attract quality clients and invest in quality assets Increase commission and fee based income Further improve the stability of the Group's earnings Provide more attractive returns to shareholders

Financial Highlights

	For the	For the year ended 31 December				
	2018	2017	Change			
	HK\$'000	HK\$'000	0/0			
Fee and commission income						
- brokerage	454,962	517,118	-12.0%			
- corporate finance	594,970	683,526	-13.0%			
- asset management	16,716	29,792	-43.9%			
Income from loans and financing	1,307,294	1,288,777	1.4%			
Gain from financial products, market making and investments	638,266	613,180	4.1%			
Revenue	3,012,208	3,132,393	-3.8%			
Profit attributable to ordinary equity holders of the Company	796,835	1,228,174	-35.1%			
Return on average net assets	8.2%	14.6%	-6.4ppt			
Basic earnings per share (HK cents)	10.5	17.7	-40.7%			
Diluted earnings per share (HK cents)	10.5	17.6	-40.3%			
Dividend per share (HK cents)	5.3	9.0	-41.1%			
Dividend payout ratio	51%	51%	same			
Equity per ordinary share (HK\$) (Note)	1.42	1.24	14.5%			

2018 Revenue mix



Note:

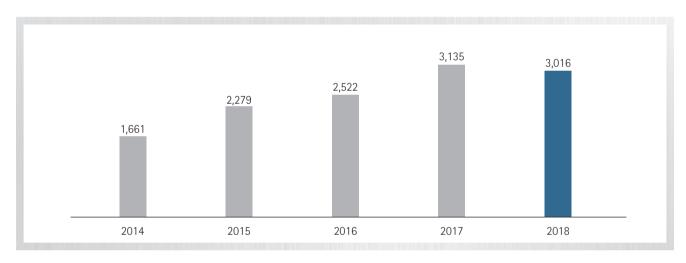
Based on 7,652,256,690 shares (2017: 6,943,880,085 shares) as at 31 December 2018, being 7,715,673,090 shares issued and fully paid less 63,416,400 shares held under the Company's share award scheme (2017: 7,005,680,485 shares issued and fully paid less 61,800,400 shares held under the Company's share award scheme).

Five Years Financial Summary

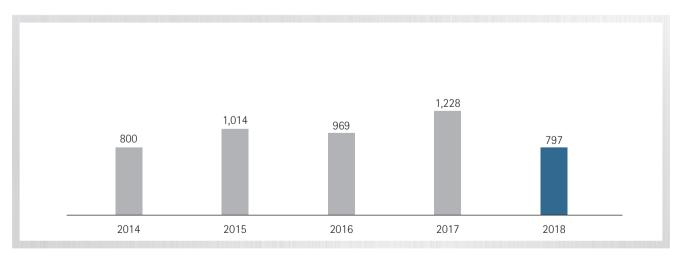
A summary of the published results and assets and liabilities of the Group for the last five financial years is set out below:

	For the year ended 31 December							
	2018 2017 2016 2015							
	HK\$'000	HK\$'000	HK\$'000	HK\$'000	HK\$'000			
Revenue and other income	3,016,140	3,134,792	2,521,795	2,278,507	1,661,041			
Profit before tax	969,590	1,559,112	1,188,607	1,168,122	929,216			
Profit for the year	835,786	1,334,491	1,026,087	1,015,433	801,915			
Profit attributable to ordinary equity								
holders of the Company	796,835	1,228,174	969,139	1,013,541	799,791			

Revenue and other income (HK\$mil)



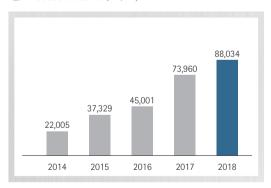
Profit attributable to ordinary equity holders of the Company (HK\$mil)



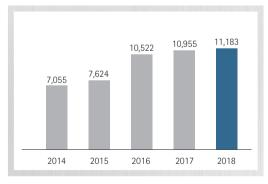
ASSETS AND LIABILITIES

	As at 31 December					
	2018 HK\$'000	2017 HK\$'000	2016 HK\$'000	2015 HK\$'000	2014 HK\$'000	
Loans and advances to customers Financial assets at fair value through profit	12,275,375	15,583,573	14,538,144	12,375,857	9,099,164	
or loss	15,019,421	8,924,271	5,888,774	2,197,965	1,353,089	
Financial products	32,842,048	28,246,491	7,424,551	2,429,123	_	
Receivable from reverse repurchase						
agreements	3,109,006	1,513,177	480,782	509,695	_	
Derivative financial instruments	76,832	110,461	122,001	24,952	1,766	
Cash and cash equivalents	4,105,672	2,212,502	1,964,398	2,408,666	889,286	
Client trust bank balances	14,319,985	12,348,012	12,400,917	14,662,991	9,009,909	
Other current assets	5,675,775	4,475,149	1,671,466	2,199,578	1,130,166	
Other non-current assets	610,177	546,748	509,712	520,608	521,501	
*						
Total assets	88,034,291	73,960,384	45,000,745	37,329,435	22,004,881	
Bank borrowings	(9,441,083)	(13,781,721)	(8,911,433)	(7,855,662)	(4,462,719)	
Debt securities in issue	(25,999,272)	(16,363,891)	(5,823,241)	(2,358,088)	(171,123)	
Financial liabilities at fair value through	(0.440.000)	(0,000,770)	(0.405.500)	(505.040)		
profit or loss	(8,413,380)	(9,008,776)	(3,485,520)	(505,340)	_	
Obligations under repurchase agreements	(13,156,517)	(6,244,957)	(930,958)	(400,517)	(1.700)	
Derivative financial instruments	(23,620)	(27,722)	(130,083)	(29,766)	(1,766)	
Other liabilities	(19,488,400)	(17,541,891)	(15,185,676)	(18,544,805)	(10,304,059)	
Non-controlling interests	(329,304)	(36,546)	(11,951)	(11,693)	(9,801)	
Shareholders' fund	11,182,715	10,954,880	10,521,883	7,623,564	7,055,413	

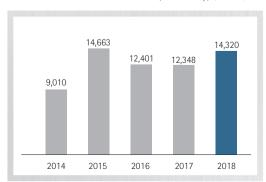
Asset structure (HK\$mil)



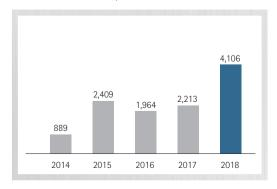
◆ Shareholders' fund (HK\$mil)



Client trust bank balances (cash only) (HK\$mil)



Cash and cash equivalents (HK\$mil)



Awards in 2018









High recognition on our operational excellence

In 2018, our corporate philosophy of comprehensive development and professional service are widely recognized by our clients and peers. During the year, the Group was awarded 19 awards from prestigious media and professional organizations in respect of numerous areas such as bond issuance, derivatives providers, wealth management, corporate governance, risk management and investor relations.

- The Most Competitive Wealth Management Institution

 Phoenix Net Finance
- 2/3 Financial Institution Awards 2018:
 Excellence Award in Risk Management
 Excellence Award in Corporate Finance
 Outstanding Award in Derivative Provider
 of the Year

Bloomberg Businessweek

Outstanding Contribution Award for Mainland Brokers on FIC product Hong Kong Stock Exchange

- The Best Investor Relations Management Award Sina Finance
- Securities House of the Year AsiaRisk
- 7 Hong Kong Outstanding Enterprise Economic Digest Magazine













- The Corporate Awards 2018:
 Gold Award
 The Asset
- 9 Best Information Disclosure Award roadshowchina.cn
- 10/11 Asia's Best CEO
 Best Investor Relations Company
 Corporate Governance Asia

Others Best Hong Kong Deal Finance Asia

Junding Awards in Excellent Chinese Wealth Management Institutions
Securities Times

Excellence in Investor Relations

Quam Finance 2017

Golden Winner (Financial Sector — Capital Market)
Top 60 Reports China
Top 80 Reports Asia-Pacific Region
LACP 2017 Vision Awards (for annual report)

Bronze Award — The Best Annual Report ARC Awards 2018

Chairman's Statement



Dear Shareholders.

I am pleased to report to you that in 2018, with prudent assessment of the market situation, the Group has been proactive and strived to achieve high quality growth amidst the complicated and volatile market environment. The Group prioritized the growth quality, rather than scale of the business as the development goal and endeavored to increase return on equity (ROE), and especially to increase the risk-adjusted return on capital so as to create value for shareholders in a sustainable way.

Hong Kong capital market fluctuated sharply during the year due to the influences and impacts of global market liquidity tightening led by the US dollar interest rate hike, Sino-US trade friction, the slowdown of economic growth in PRC, deleveraging measures and industrial restructuring. Hang Seng Index fell 14% for the year. Inevitably, the Group's income and profits were also affected under such condition.

The Company has taken active measures and responded to the complicated situations effectively. In 2018, our return on equity of ordinary equity holders remained in a leading position in the industry. The overall revenue of the Group during the year under review, excluding the effect of income arising from the listing of our parent company in 2017, increased by 5% year-on-year and maintained a continuous growth.

However, impacted by three negative factors, namely, the lower risk appetite of investors due to the significant fluctuation of the market, high income base effect caused by the listing project of our parent company in 2017, and the Group's proactive increase of risk provision to deal with potential market fluctuation, as at the end of 2018, the Group's total income decreased year-on-year by 4%, while profit attributable to shareholders dropped by 35% to HK\$800 million as compared to the previous year. The company's listing income) decreased year-on-year by 20%. Basic earnings per share of the Group decreased by 40.7% to HK\$0.105 as compared to the previous year.

The Board has recommended the payment of a final dividend of HK\$0.020 per share. Together with the interim dividend of HK\$0.033 per share, the aggregate dividend for the year will amount to HK\$0.053 per share, representing a payout ratio of 51%. The Group has maintained a steady dividend policy for years so as to deliver substantial cash returns with sustained growth while we endeavored to create capital returns for shareholders and investors.

Results Review

In 2018, the global economy continued its reviving trend. However, under the political ideology and policy of "America First" under the Trump's government in the United States, the global political and economic landscape has undergone great adjustments and changes. While trade conflicts escalated, all the emerging markets currencies were under pressure and the global risk appetite decreased.

Subsequent to the China National People's Congress and the Chinese People's Political Consultative Conference, the PRC government further deepened the financial reform and the financial regulatory system reform, to establish a new financial regulatory framework known as "One Committee, One Bank, Two Commissions", and significantly contained the phenomenon of shadow banking, regulatory arbitrage and illegal financing activities. Meanwhile, regulatory authorities enhanced the macro-prudential of cross-border financing and capital flow activities, and the regulation of capital remittance of foreign exchange became more and more tough. Under the sound and neutral monetary policy implemented by the People's Bank of China and the further implementation of the deleveraging policy and measures, market liquidity has been tightened, financing difficulties of private companies has been greater and the overall level of leverage has dropped, while credit breach occurred more frequently.

In 2018, MSCI, FTSE Russell and S&P Dow Jones Indices successively announced the inclusion of A shares into their index system, prompting the integration of A shares into the global capital market. Upon the amendment of the Main Board Listing Rules of the Hong Kong Stock Exchange came into effect in April 2018, the "Weighted Voting Rights" structure was implemented and became a catalyst for the speeding up of the IPO market in Hong Kong.

However, the global stock markets, including the Hong Kong market, have weakened due to the recurring Sino-US trade friction and the ups and downs of Sino-US relations. At the end of 2018, the total market capitalization of the Hong Kong securities market amounted to HK\$29.9 trillion, down 12% from HK\$34.0 trillion in the same period of last year. The Hang Seng Index closed at 25,845 points at the end of December 2018, down 14% for the year with a volatility of 8,944 points.

In 2018, the daily average stock turnover of the Hong Kong securities market achieved a record high of HK\$107.4 billion, up 22% from HK\$88.2 billion in 2017. There were 218 new companies listed during the year, representing 25% increase as compared to 174 in 2017. Funds raised by way of initial public offerings amounted to HK\$286.5 billion, representing an increase of 123% as compared with HK\$128.5 billion in 2017, while total funds raised amounted to HK\$541.7 billion, down 7% year-on-year.

By leveraging on the favorable market trend this year, the Group was committed to optimizing risk capital management, improving capital allocation efficiency, and increasing resources in fixed income securities, financial products, and wealth management business, and we have achieved satisfactory operating results. The income generated by issuing and underwriting fixed income securities this year significantly increased by 38%. The income from financial products enjoyed a year-on-year increase of 111%. The aggregate amount of assets under management (AUM) of wealth management business also achieved rapid growth and major breakthroughs. The business growth related to wealth management was conducive to the increase of risk neutral income, which laid a solid foundation for the improvement of risk-adjusted return on capital.

Chairman's Statement

While pursuing higher revenue, the Group continued to strengthen its cost control and expenses management. We were at a leading position in the industry in terms of cost-expense-ratio and profit-per-capita.

On the other hand, in 2018, the Group deepened its credit risk management, adjusted the proportion of small and medium-cap stocks financing to the total loan balance, reduced the LTV ratio for small and medium-cap stocks, lowered the concentration of single stock and single customer loans, and set repayment limits for specific customers or forced liquidation. We carried out risk control measures, such as tiered interest rate pricing based on internal rating, and the launching of risk-pricing-based interest rate quotation system for large loans, which was also applied to our bond business. Consequently, we practically improved customer structure, improved the quality of collaterals, and optimized the credit portfolio, effectively reduced the overall credit risk, and significantly optimized income structure and risk structure. Additionally, facing the headwinds of the escalation of Sino-US trade dispute, the PRC's deleveraging policy and liquidity crunch in securities market caused by directional unleashing of risks, the Group proactively made a larger amount of expected loss provisions in 2018, effectively increasing the level of risk buffering and enhancing the Group's risk tolerance in the future.

The Group deems effective risk management as our core competence. In response to the complicated and ever-changing market conditions, we improved our risk control by continuous implementing the global risk management framework, policies and systems. In 2018, Moody's Investors Service and S&P Global Ratings, the major international credit rating agencies, maintained the Group's long-term issuer rating at Baa2 and BBB+ respectively, which were the highest ratings among the Chinese securities houses in Hong Kong. The ratings not only effectively lowered the weighted average cost of capital, but also represented the broad recognition and appreciation of the market as well as the rating agencies on the Group's outstanding risk management capabilities, our effective leadership and core competitiveness in the industry.

Prospect

In 2019, under the influence of geopolitical factors including the continuous Sino-US trade dispute, the unsettled North Korea's nuclear issue and the Britain's Brexit predicament, the global market will experience fluctuations. The overall market development will turn upward.

As the interest rate hike in the US dollar slows down and Sino-US trade talks on progress, we believe that the fundamental economy in China will be gradually stabilized and improved, but the growth rate is still affected by the back and forth of Sino-US trade negotiations. It is expected that the monetary policy in China will be fine-tuned and promising under a sound and neutral tone, and the introduction of positive financial policies, such as structural tax reduction, will facilitate the market recovery.

In 2019, our business will be benefited by many favorable factors. The main revenue drivers include the increase of A-shares in the MSCI index, the rising demand of overseas financing and risk management for Chinese enterprises, the growing demand of high-net-worth individuals in the Mainland China for overseas assets allocation, the launch of Guangdong-Hong Kong-Macao Greater Bay Area development plan and the promising breakthrough of "Belt and Road Initiative".

As the major overseas business platform of our parent company Guotai Junan Securities Co.,Ltd., the Group will capitalize on our advantages of integration labeled as "One Guotai Junan", cooperate closely with the parent company in China, and provide holistic and diversified overseas financial products and high quality comprehensive financial services for our corporate, institutional and high-net-worth individual clients.

The Group will strive to enhance the overall business strength to explore large and medium-sized clients, boost the wealth management services, propel risk management services, enrich product and service matrix to increase growth drivers. We will accelerate the exploration in Southeast Asia region such as Vietnam, extend service coverage, and expand customer base to drive revenue growth. The risk adjusted return on capital will be enhanced by strengthening risk capital management and optimizing performance evaluation system. We will continue to capitalize on our outstanding risk management ability, transparent corporate governance, symmetric information disclosure, and optimal incentive mechanism, so as to empower the Group to achieve stable, reliable and sustainable business growth, constantly create values, and bring more returns to our shareholders, investors, counter parties, staff members and the society.

Dr. YIM Fung, JP Chairman

18 March 2019

Management Discussion and Analysis



Market Review

2018 is a tough year for the global economy and financial market. On one hand, four rounds of interest rate hikes of the United States ("US") Federal Reserve have led to a sharp tightening of liquidity of the emerging markets and restrained the recovery of the global economy. On the other hand, the trade friction initiated by the US has dragged the major exporting countries into difficult economic situations. As a result, the economic growth of many countries has slowed down or even resorted to a technical recession. In the People's Republic of China ("PRC"), the economy was under the dual pressures of the decline in external demand and the "de-leveraging" policies implemented to reduce financial risks, the demand for consumption and investment was restrained, while the demand for corporate financing has experienced a slowdown, credit risks appeared gradually, and market risks increased prominently.

Under the circumstances, while adhering to the stable and neutral monetary policy, the People's Bank of China adopted more flexible approaches to enhance counter-cyclical adjustments, by carrying out four rounds of the reductions in reserve requirement ratio and initiating certain measures to facilitate medium term loans. The Ministry of Finance and Administration of Taxation also introduced tax cut and fee reduction measures to support the development of enterprises, especially private enterprises, by reducing operation cost, expanding financing channels, reducing financing cost and alleviating risk of share pledge. The annual gross domestic product (GDP) achieved a steady growth of 6.6% year-on-year, first exceeding RMB90 trillion, which was beyond the market expectation.

In 2018, the Hong Kong capital market also experienced certain degree of downward adjustment due to the impacts of external factors, such as the interest rate hikes of the US dollar and the Sino-US trade friction. Both Hong Kong Hang Seng Index and China Enterprises Index declined by nearly 14% during the year. Driven by the factors such as the first inclusion of A-share by MSCI index in the first half of the year, and the uncertainties brought by the Sino-US trade friction in the second half of the year, Hang Seng Index and market turnover experienced a boom first then followed by a fall during the year. Although the average daily trading volume increased by 22% year-on-year to HK\$107.41 billion during the year, the stock market turnover showed a significant decline of 30% in the second half of the year as compared with the first half.

In the primary market, under the implementation of preferential listing policies for companies of "Weighted Voting Rights", there were 218 newly listed companies in Hong Kong in 2018, representing an increase of 25% as compared to the last year, and funds raised by initial public offerings amounted to HK\$286.5 billion, representing an increase of 123% as compared to the last year. However, the total amount of funds raised (including funds raised by initial listing) was HK\$541.7 billion, representing a decrease of 7% as compared to the last year.

In the bond market, under the increasing macro-economic uncertainties, corporate bond financing activities were hampered in 2018. The secondary market was affected by various factors, such as the tightened market liquidity and the decline of risk appetites, resulting in a wider credit spread in US dollar-denominated bonds issued by the Chinese corporates and an increase in bond yield. At the end of the year, due to the expected slowdown of US dollar interest rate hike, the US dollar-denominated high yield bonds issued by the Chinese corporates became more attractive in terms of allocation value, driving the repatriation of funds, and hence the development trend of the bond market improved.

Business Review

Being the first Chinese securities brokerage house rooted its operations in Hong Kong, Guotai Junan International adhered to its business philosophies of prudence, pragmatism and ambition. We maintained our focus on value of client service-oriented and market-oriented, continuously provided one-stop financing, investment, trading, asset management and wealth management services with support of innovative technology. We also offered competitive customized financial products and comprehensive financial service solutions.

During the year under review, the Group emphasized the sound risk management as the core competitiveness and foundation of business development, aimed for a better risk-income ratio with pragmatic asset quality improvement, business portfolio adjustment, customer composition optimization and income structure optimization, thereby achieving high quality and sustainable development.

Wealth management business rapidly growing, financial products highly received. With over 20 years of the brand value of "Guotai Junan", diversified financial products with strong competitiveness and rich experience in comprehensive cross-border financial services with its strong client base, the Group focused on developing high-net-worth clients and providing clients with customized and differentiated global asset allocation and other wealth management services. In 2018, the Group further improved and enhanced its services for high-net-worth clients and expanded its network with a new wealth management center, the number of our high-net-worth clients increased by approximately 40% year-on-year. Meanwhile, the Group has put an immense effort in expanding the financial product lines for high-net-worth clients, the penetration rate of customized financial products against the investment of high-net-worth clients has been increasing, representing a significant increase of proportion in their investment portfolio. The strong market competitiveness of such financial products brought in a considerable increment in asset value, the overall scale of the assets under management has thus significantly increased.

Debt capital market business reached a new high, securing the leading position in the industry. The Company's debt capital market ("DCM") underwriting business maintained its leading position in the industry in 2018. Although the macro liquidity was tightened in 2018 and the blockage of financing channels became more severe as compared to previous years, the Group's DCM business made a remarkable achievement in terms of both "quality" and "quantity". A total of 142 bond underwriting projects were completed during the year, while the amount of funds raised increased by 28% year-on-year to HK\$319.7 billion, representing a historic breakthrough, laying a solid foundation in terms of business and clients for the Group's fixed income, currencies and commodities ("FICC") market making and investments business.

Risk management facilitating the improvement of asset quality and laying a solid foundation for future growth. The high-quality growth has always been the Group's development strategy. In 2018, the Group further enhanced our risk management system to improve overall asset quality by proactively adjusting our customer structure, identifying and releasing risks. The Group significantly lowered the proportion of loan business with the stocks of middle to small cap or low liquidity as collaterals and implemented interest rates by tiers for all new loan products, which enabled the Group successfully overcome the credit risk rise cycle caused by the significant fluctuations of the market. Our customer structure, collateral structure and credit asset structure have been effectively optimized, significantly improved quality of assets. Moreover, the Company has made sufficient risk related provision in advance, effectively managed its risk tolerance, laying a firm foundation for a healthy and sustainable growth in future.

Leading global asset allocation platform, providing one-stop integrated financial services. Guotai Junan International bases itself in Hong Kong as a leading global asset allocation platform in the industry to provide individual, institutional and corporate clients with comprehensive customized financial products, global asset allocation strategies, one-stop integrated financial services and all-round investment and financing solutions. In 2018, the Group launched an integrated wealth management service platform for high-net-worth clients and upgraded the mobile trading platform with innovative technology to improve clients' overall trading and investment experience.

Proactively exploring Southeast Asian markets, accelerating the pace of international development. In 2018, the Group proactively explored the Southeast Asian markets and initiated an acquisition of the majority interest in a financial service institution in Vietnam. This is an important initiative for the Group to further deepen its presence in Southeast Asia after Singapore. It is also an important step of internationalization of Guotai Junan. Upon the completion of the acquisition, the Group will become the first Chinese brokerage firm entering into Vietnam market, engineering the development momentum for the Group's business growth.

Results Overview

The Group reports to the shareholders of the Company ("Shareholder(s)") that total profit attributable to equity holders of the Company ("Profit Attributable to Shareholders") amounted to approximately HK\$800 million (2017: HK\$1,230 million) for the year ended 31 December 2018, representing a decrease of approximately 35% as compared with last year. Excluding the effect of income (on brokerage and corporate finance businesses) arising from the listing of our parent company, Guotai Junan Securities Co., Ltd. (stock code: 2611.HK/601211.SS) in 2017, the Profit Attributable to Shareholders decreased by 20% year-on-year.

The board of directors of the Company (the "Board") recommends the payment of a final dividend of HK\$0.020 per share of the Company ("Share(s)") for the year ended 31 December 2018 (2017: a final dividend of HK\$0.045 per Share), subject to the approval by Shareholders at the annual general meeting of the Company ("AGM"). Together with the interim dividend of HK\$0.033 per Share which was paid on 26 September 2018, the total dividends for the year ended 31 December 2018 will amount to HK\$0.053 per Share (2017: HK\$0.090).

Revenue Breakdown

	For the year ended 31 December					
	2018		2017			
	HK\$'000	%	HK\$'000	%		
Fee and commission income						
– brokerage	454,962	15.1%	517,118	16.5%		
- corporate finance	594,970	19.7%	683,526	21.8%		
– asset management	16,716	0.6%	29,792	1.0%		
Income from loans and financing	1,307,294	43.4%	1,288,777	41.1%		
Gain from financial products, market making and						
investments	638,266	21.2%	613,180	19.6%		
Total	3,012,208	100.0%	3,132,393	100.0%		

For the year ended 31 December 2018, the Group recorded a total revenue of approximately HK\$3.01 billion (2017: HK\$3.13 billion), lowered by approximately 4% as compared with last year. Among the total revenue, loans and financing business, financial products, market making and investments business as well as corporate finance business contributed approximately 43%, 21% and 20%, respectively. Despite the market fluctuations, income from the Group's financial products and debt capital market businesses continued to grow rapidly and recorded the historic high, rising by 111% year-on-year to HK\$640 million and 38% year-on-year to HK\$480 million respectively. Excluding the effect of income (on brokerage and corporate finance businesses) arising from the listing of our parent company in 2017, the overall revenue of the Group increased by approximately 5% year-on-year during the year under review, still maintaining a steady growth in the fluctuating market.

Brokerage Business

	For the year ended 31 December				
	2018		2017		
	HK\$'000	%	HK\$'000	%	
Securities	366,654	80.6%	430,129	83.2%	
Futures and options	28,488	6.3%	25,095	4.8%	
Handling income	49,803	10.9%	47,966	9.3%	
Insurance	7,658	1.7%	11,185	2.2%	
Leveraged foreign exchange	2,359	0.5%	2,743	0.5%	
Total	454,962	100.0%	517,118	100.0%	
Total (excluding income arising from the listing					
of our parent company in 2017)	454,962	_	421,358	_	

Management Discussion and Analysis

In 2018, the Group's brokerage business recorded a revenue of approximately HK\$450 million (2017: approximately HK\$520 million). Excluding the effect of income arising from the listing of our parent company in 2017, brokerage income increased by 8% year-on-year.

The Hong Kong stock market experienced significant fluctuations during the year under review as Hang Seng Index was decreased by 14% year-on-year. However, our competitive financial products and advanced services and platform such as the "Jun Hong Wealth Management Club" (君弘財富管理俱樂部) and the upgraded mobile trading platform "Tradego" (交易寶) attracted many high-quality customers. During the year, the number of professional investors ("PI", i.e. customers with investible assets of over US\$1 million) of the Company increased steadily by approximately 40% year-on-year.

During the year under review, excluding the effect of income arising from the listing of our parent company in 2017, securities brokerage commission income increased by 10% year-on-year to approximately HK\$370 million, of which 76% of brokerage commissions arising from transactions conducted through the online trading system and 72% of brokerage commissions arising from individual investors.

The stock market fluctuations led to an increase in trading volumes of futures and options. During the year under review, income arising from futures and options brokerage commission increased by 14% to approximately HK\$28.5 million (2017: approximately HK\$25.1 million).

Corporate Finance

	Fo 2018			
	HK\$'000	%	HK\$'000	%
Placing, underwriting and sub-underwriting commissions				
 debt capital markets 	483,303	81.2%	350,269	51.3%
 equity capital markets 	78,219	13.2%	244,920	35.8%
Consultancy and financial advisory fees	33,448	5.6%	88,337	12.9%
Total	594,970	100.0%	683,526	100.0%
Total (excluding income arising from the listing				
of our parent company in 2017)	594,970	_	507,222	_

Debt capital market

During the year under review, despite the market adjustments, the income arising from the Group's debt capital market business still increased by 38% year-on-year to approximately HK\$480 million (2017: approximately HK\$350 million). Our debt securities underwriting team has participated in a total of 142 debt issuance activities throughout the year (2017: 101 debt issuances). Although the scale of the issuance of the Asian (ex-Japan) G3 Currency Market decreased by approximately 20% year-on-year, the Group successfully assisted corporations raising fund of nearly HK\$319.72 billion in the bond market during the year, up 28% year-on-year. We continued to maintain the leading position in Chinese US dollar-denominated bond issuance market, during the year under review, we ranked second in the Asia (ex-Japan) G3 Currency Corporate High-Yield Bond Underwritten League (亞洲地區 (除日本) G3貨幣企業高收益債券承銷排行榜) in terms of number and amount underwritten.

Equity capital market

During the year under review, the Group's income derived from equity capital market decreased by 68% year-on-year to approximately HK\$80 million (2017: approximately HK\$240 million). The decrease was due to the high income base caused by the listing of our parent company in 2017 and the adjustment of our business strategies in 2018 by gradually shifting our focus to medium and large-size enterprise clients. In 2018, the Group's equity capital market team completed 18 equity financing projects, including the Bank of Gansu Co., Ltd. (2139.HK), which ranked top ten in terms of capital raised, and the Xiaomi Corporation (1810.HK), which was the largest private enterprise listing project recorded in Hong Kong.

Loans and Financing

	For the year ended 31 December			
	2018 HK\$'000	%	2017 HK\$'000	0/0
Margin loans	779,207	59.6%	968,661	75.1%
Banks and others	293,302	22.4%	173,878	13.5%
Term loans	137,946	10.6%	107,035	8.3%
Securities borrowing and lending	56,410	4.3%	21,545	1.7%
IPO loans	10,430	0.8%	12,314	1.0%
Reverse repurchase agreements	29,999	2.3%	5,344	0.4%
Total:	1,307,294	100.0%	1,288,777	100.0%

In 2018, the Group's overall income arising from loans and financing business increased by 1% to approximately HK\$1,310 million (2017: approximately HK\$1,290 million). Among which, apart from the decrease of interest income of margin financing as expected, the income from majority of the other financing products increased significantly year-on-year.

During the year under review, the Group continued its effort to adjust the proportion of margin financing with small and medium-cap stocks as collateral, and due to the continuous fluctuation of the Hong Kong stock market, some of our customers' demand for financing diminished, resulting in 20% decrease in margin loan financing interest year-on-year to HK\$780 million. The management considered that the decline in margin financing income was within expectation.

Management Discussion and Analysis

During the year under review, the stability of our overall income was further strengthened by the Company's diversified financing products. Interest income arising from term loans and securities borrowing and lending business increased significantly year-on-year. Since the demand of customers grew steadily, interest income from the Group's term loans increased by 29% to approximately HK\$140 million (2017: approximately HK\$110 million). At the same time, the fluctuation of the financial market accelerated customers' securities borrowing and short selling activities, interest income from securities borrowing and lending business increased by 162% year-on-year to approximately HK\$60 million (2017: approximately HK\$20 million). With the increase of bank interest rate during the year under review, interest income from banks and others increased correspondingly by 69% to HK\$290 million.

Financial Products, Market Making and Investments

During the year under review, overall income derived from the Group's financial products, market making and investments increased by 4% year-on-year to approximately HK\$640 million (2017: approximately HK\$610 million).

During the year, our financial products business achieved another historic breakthrough, with interest and handling fee income increased by 111% year-on-year to HK\$640 million (2017: approximately HK\$300 million). Leveraging on its leading credit ratings as well as well-established cooperation with major international financial institutions, the Group continued to refine its product competitiveness so as to broaden its customer coverage. In view of Chinese enterprises' investment and financing needs in overseas countries, the Group made every effort to provide diversified and tailor-made financial products for corporations, institutions and high-net-worth clients.

During the year under review, due to fluctuations of the global financial markets, the Group's market-making income was approximately HK\$50 million (2017: approximately HK\$160 million), while the Group's investment recorded a loss of HK\$50 million (2017: profit of approximately HK\$140 million).

Financial Position

As at 31 December 2018, the Group's total assets increased by 19% to approximately HK\$88,030 million (2017: approximately HK\$73,960 million) and the Group's total liabilities increased by 22% to HK\$76,520 million (2017: approximately HK\$62,970 million).

The equity attributable to Shareholders of ordinary Shares increased by 26% to approximately HK\$10,830 million as at 31 December 2018 (2017: approximately HK\$8,610 million). The leverage ratio (defined as total assets less accounts payable to clients divided by total equity) was 6.36 times as at 31 December 2018 (2017: 5.53 times).

Liquidity, Financial Resources and Capital Structure

As at 31 December 2018, the current assets of the Group increased by 16% to HK\$85,090 million (2017: HK\$73,380 million). As at 31 December 2018, the Group's current ratio was 1.11 times (2017: 1.17 times) and gearing ratio (defined as the sum of bank borrowings and debt securities in issue at amortised cost divided by total equity) was 1.40 times (2017: 1.79 times).

For the year ended 31 December 2018, the Group had a net cash inflow of HK\$1,890 million (2017: HK\$250 million). As at 31 December 2018, the Group had bank balance of HK\$4,110 million (2017: HK\$2,210 million), and outstanding bank borrowings of HK\$9,440 million (2017: HK\$13,780 million).

On 6 February 2018, the Company allotted and issued 700,000,000 ordinary Shares at a subscription price of HK\$2.85 per Share, resulting in additional share capital of approximately HK\$1,990 million, being the proceeds of the above-mentioned ordinary Shares issuance less issuing expenses of HK\$8.1 million.

The Company through its subsidiary maintained a US\$5 billion Guaranteed Structured Note Programme under which unlisted notes denominated in a currency determined by the issuer may be issued from time to time. On 3 July 2018, the Company also successfully renewed the Medium Term Note Programme of up to HK\$15 billion (or the equivalent in other currencies at the date of issue), pursuant to which both listed and unlisted notes may be issued. The structured notes and the medium term notes issued as at 31 December 2018 amounted to HK\$19.28 billion (2017: HK\$10.48 billion) and HK\$6.72 billion (2017: HK\$5.89 billion), respectively.

Taking into account the un-utilized facilities obtained from various financial institutions and a sufficient un-issued portion of the abovementioned note programmes, we believe the Group's operating cash flow is adequate and sufficient to finance our recurring working capital requirements and to meet any investment opportunities that may arise in the near future.

The Group monitors its capital structure from time to time to ensure the compliance of the capital requirements under the Securities and Futures (Financial Resources) Rules (Cap. 571N) for its licensed subsidiaries and to support the development of new business. All licensed corporations within the Group have complied with their respective liquid capital requirements during the year and up to the date of this report.

Save as disclosed above, there were no other equity or debt instruments issued by the Group for the year ended 31 December 2018.

Material Acquisitions, Disposals and Significant Investments

For the year ended 31 December 2018, the Group had not made any material acquisitions and disposals of subsidiaries and associated companies. As at 31 December 2018, the Group did not hold any significant investments.

Charges on the Group's Assets

No asset of the Group was subject to any charge as at 31 December 2018 and 2017.

Operating Lease Commitments, Capital Commitments, Other Commitments and Contingent Liabilities

Details of operating lease commitments, capital commitments and other commitments of the Group are set out in note 36 to the financial statements. The Group did not have any material contingent liabilities as at 31 December 2018.

Prospects

In 2019, the Group will come across many development opportunities. We expect improvements to the Sino-US trade condition and more relaxed monetary policies from the central bank of the major countries around the world as compared to 2018. The US' sluggish economic growth and the US Federal Reserve's slower pace of interest rate hike will lead to decline in the exchange rate of US dollar and the yield of US dollar-denominated bonds. After a sharp adjustment in asset prices in emerging markets in 2018, it is expected that the value of investment will go up and drive the repatriation of funds from Europe and the US. China is expected to boost its economy by further cutting the reserve requirement ratio and tax and increasing investment in infrastructure, the scale of corporate financing will be recovered gradually and the risk appetite of investors will be improved to certain extent, resulting in a stable GDP growth. Policies and ancillary measures on the development of the Greater Bay Area will be introduced and implemented step-by-step and the construction projects under the "One Belt, One Road" initiative are also anticipated to achieve a further progress. Thereby, demands for cross-border investment and financing will be boosted greatly, which will bring us with important development opportunities.

In 2019, the Group will fully grasp the opportunities for business development brought by the Chinese government's efforts on the supply-and-demand reform of the financial industry, increment of direct financing, relaxation measures for releasing financing difficulties of private enterprises, etc.. By leveraging the brand influence of "Guotai Junan" and years of experience in cross-border financial services, we will continue to strengthen our corporate finance business, expand our wealth management business and improve our credit business. With the aid of innovative technology, we are fully committed to become an integrated financial service provider and a global leading investment bank with strong competitiveness. The Group will always adhere to its customer-oriented principle and will, upon the satisfaction of customers' demand, aim for higher-level of customer service and relationship management. We will provide differentiated, diversified, customized financial products and all-round, high-quality professional financial services, establishing long-term partnership with customers and grow stronger with them. On product side, the Group will substantially enhance its financial product lines in terms of quality and quantity to serve diversified customer needs. On sales side, we will continue to build our sales team, expand sales channels and enhance cross-selling activities. On customer side, the Group will strengthen its precise marketing activities and explore the investment and financing demands from potential customers by initiating an "Account Re-activation Program", so as to further strengthen our customer base.

For debt securities business, we expect that domestic corporate demand for overseas debt financing will rise sharply in 2019 and investors' demand for the US dollar-denominated bonds will remain strong. With our leading position among the Chinese firms in US dollar-denominated bonds issuance business in Hong Kong, the Group has its strength to seize the opportunities from the financing cycle of the debt market and further expand its debt underwriting business. As high-networth clients pay closer attention to the bond market, it is expected that the growth of the debt underwriting business will boost the trading volume of related products, thereby fueling the rapid growth of wealth management income.

The Group has been rated with "Baa2" and "BBB+" by the global credit rating agencies Moody's and Standard & Poor's respectively, which are the highest credit rating among the Chinese financial institutions in Hong Kong. In 2019, we will keep up with the efforts and maintain a strong and steady operation. We will continue to optimize our pioneer and comprehensive risk management system to strengthen risk control, further deepen the business cooperation with major international financial institutions with a view to actively exploring and developing diversified financing channels, maintain our advantage of lower funding cost, leverage on our key competitive strengths and fully grasp market opportunities, so as to strengthen our leading position in the industry. Our core objective is to increase risk adjusted return on capital and reward our clients and investors for their long-term support with a steady, sustained and high compound growth.

Employees and Remuneration Policies

Staff is an integral part of the success of the Company. Competitive remuneration packages are offered to employees by reference to prevailing market rate and individual merits. As at 31 December 2018, we had 488 employees in total (excluding our self-employed account executives). Salaries are reviewed on an annual basis and discretionary bonus is paid on an annual basis with reference to the Group's performance and individual performance. Share options and Share award have been granted to the directors of the Company (the "Directors") and employees in recognition and acknowledgement of their contribution made or to be made to the Group. Other benefits offered by the Group include mandatory provident fund scheme and medical and dental insurance. Details of the remuneration of employees are set out in note 6 to the financial statements in this report.



Risk Management

The Group believes that risk management capabilities are essential to its core competitiveness as a financial services provider. Given our business diversification in recent years, the Group is exposed to growing types of risk, including credit risk, market risk, liquidity risk, operational risk, strategic risk, concentration risk, legal and compliance risk, reputational risk and unknown risk. The Company attaches an equally high degree of importance to the prevention, management and handling of risks in all aspects.

Our Company has established a multi-level risk management organizational structure in accordance with business development. The Board is the top level of risk management organizational structure and is responsible for overseeing the firm-wide risk framework and risk management policy. The Board has established and delegated the Risk Committee to facilitate the enforcement of risk framework, review and approve the Group's risk management strategies, risk appetite, risk tolerance and important risk limits. The Company sets top-down risk limits system covering various business financial risks to reflect the company's different level of authorization, risk appetite and risk tolerance. The management-tier committees, such as the Risk Management Committee, the Asset Liability and Investment Committee ("ALCO") and the Credit Committee, shall report to the Risk Committee on all potential material risks that identified, changes and the respective risk mitigation actions taken to enhance the risk management process. The Risk Committee holds meeting at least twice each year to review the effectiveness of the overall risk management structure and policies and material risk issues. The management will, when necessary, report to the Board at any time on the material risk matters which may affect the Group's performance. The Risk Management Department is the key department for independent risk management and responsible for identifying, assessing, monitoring and reporting risks in the business activities of our Company. Risk Management Department measures and quantifies the business risks through the risk management systems and internal risk measurement models, including the value at risk (VaR), stress testing, sensitivity analysis, internal rating.

Credit Risk

There is credit risk when the Group commits to, or enters into, an agreement with any borrower or counterparty.

The Group manages credit risk by conducting risk assessment on any borrower or counterparty, which may include assessing their repayment sources, underlying collaterals, and the expected impact of current and future economy on the borrower or counterparty.

The Risk Committee has designated ALCO to set the total loan and credit limits and approving significant transactions, whereas the Credit Committee to oversee the margin financing business and the Risk Management Committee to provide independent supervision of all credit risk metrics and limits.

The Risk Management Department is responsible for formulating credit risk policies, designing risk metrics, setting key risk thresholds, approving credit transactions, and performing independent risk monitoring and limit management. The Risk Management Department assesses the key credit risk exposure under both normal and stress scenarios, and manages credit risk by establishing and monitoring loan exposure/credit limits, internal credit ratings and the hierarchical approval system reflects the different level of authorization and reporting mechanisms from top to bottom.

Should borrowers and counterparties fail to fulfill their obligations, the Group would take immediate action to reduce losses. Detailed procedures for recovery of losses are set forth in each business department's operational manual. Where losses are unlikely to be recovered and provisions for impairment of expected losses are required pursuant to relevant accounting standards, such provisions for impairment would be set out in the financial statements of the Group.

Debt Securities Credit Rating

The carrying amounts of debt securities at the end of the reporting period are categorised by rating distribution as follows:

Financial assets held for trading — debt securities		As at 2018 December 31 HKD'000
AAA to A-	15%	2,032,451
BBB+ to BBB-	26%	3,572,389
BB+ to BB-	29%	3,974,326
B+ and below	14%	2,015,979
No Rating	16%	2,197,289
Total	100%	13,792,434

Risk Management Report

Note:

- a) The Group refers the credit ratings of its debt securities to the credit ratings of the debt securities or the debt issuers granted by Moody's, Standard & Poor's and Fitch rating agencies.
- b) The bond rating is chosen as the lowest of the ratings granted by Moody's, Standard & Poor's and Fitch Ratings (if any); "No Rating" is recorded when no rating has been granted by any of the three agencies. Of which, "AAA to A-" represents products with ratings of Aaa~A3 by Moody's, AAA~A- by Standard & Poor's and Fitch Ratings; "BBB+ to BBB-" represents products with ratings of Baa1~Baa3 by Moody's, BBB+~BBB- by Standard & Poor's and Fitch Ratings; "BB+ to BB-" represents products with ratings of Ba1~Ba3 by Moody's, BB+~BB- by Standard & Poor's and Fitch Ratings; "B+ and below" represents products with ratings of B1 and below by Moody's and B+ and below by Standard & Poor's and Fitch Ratings.
- c) The aggregate credit ratings of debt securities investment portfolio included listed and unlisted debt investments.

Margin and Term Loans Credit Rating

Please refer to note 16 to the financial statements in this report for details of margin and term loans analysis by the Group's internal rating and the total value of securities pledged as collateral in respect of the margin loans.

Market Risk

The Group is exposed to market risk, which refers to the risk on the changes of fair value or future cash flows of a financial instrument due to market price fluctuations. Market risk is originated from open positions which are exposed to the volatility of general and specific market movements such as interest rates, foreign exchange rates and securities prices.

In response to this risk, the Risk Committee is responsible for reviewing and approving the overall risk management strategies, risk appetite, risk tolerance, important risk limits and the risk management policy of our Company. The Company sets appropriate risk limits based on the nature of different businesses, such as transaction limits, VaR limits, concentration limits, sensitivity limits and stop loss limits. The Risk Management Department is responsible for day-to-day identification, measurement, monitoring, control the overall market risk, and report to the Risk Management Committee and Risk Committee on a regular basis. The Group has established policies and procedures for monitoring and controlling the market risk which is originated from the ordinary and usual course of business. Stress tests are conducted on a regular and case by case basis. The Group's interest rate risk mainly sources from the volatility of fair value of financial instruments held by the Group which are sensitive to the interest rate risk, resulting from market interest rate negative fluctuation. Other price risk is the risk that the fair value or future cash flows of a financial instrument may fluctuate because of change in market price. The Group adopts sensitivity analysis to measure the interest rate risk and other price risk. Please refer to note 42 to the financial statements in this report for details of interest rate sensitivity and price sensitivity analysis.

Operational Risk

Operational risk refers to losses resulting from inadequate or ineffective internal processes, personnels and systems, or from other events. Since operational risk is embodied in every activities within the Group, the Group relies on all employees to maintain an effective internal control environment and manage operational risk within their respective roles. Operational risk must be managed by all employees as part of our day-to-day activities.

The Risk Management Committee, the management-tier committee, is responsible of defining the group-wide operational risk strategy, approving and periodically reviewing the corporate Operational Risk Management Framework, and ensuring the operational risks are managed properly. Each business line and supporting function is responsible of identifying, assessing, monitoring, controlling, mitigating, reporting and escalating operational risks specific to its business, products and activities under the Group's Operational Risk Framework. The Risk Management Department assists the management in discharging their responsibilities for understanding and managing operational risk and ensuring the development and consistent application of operational risk policies, processes and procedures throughout the Group.

Liquidity Risk

The Group considers that liquidity risk is originated from the Company's inability to meet contractual or contingent financial obligations when they fall due. Such risk also involves all operations and activities. Hence, ALCO is designated to oversee liquidity risk and the Risk Management Department, Finance Department and Treasury Department are designated to perform daily monitoring and control of liquidity position.

The primary objective of risk management is to ensure that the Group can meet all contractual and contingent financial obligations. The Group has asset and liability management measures in place in managing its liquidity through its diversified sources of funding (both short-term and long-term), such as bank loans, perpetual securities issuance, rights issue, placement, and medium term note program, etc.. The Group's licensed subsidiaries are subject to specific statutory liquidity requirements as prescribed in the Securities and Futures (Financial Resources) Rules (Cap.571N of the Laws of Hong Kong). The Group has put in place a monitoring system to ensure that it maintains sufficient liquidity to fund its financial obligations. As a safeguard measure, the Group has also maintained stand-by banking facilities to meet any emergent operational needs.

Please refer to note 42 to the financial statements in this report for details of the maturity profile of the Group's financial liabilities, based on the contractual and undiscounted cash flows.

Risk Management Report

Legal and Compliance Risks

Legal risk includes the financial and reputational impacts on the Company which is originated from (1) defective contracts, documents or deal structures which may lead to contractual or legal claims against the Group; (2) the inability or failure to manage litigation or other dispute proceedings effectively; and (3) legal consequences of compliance risk. This risk may also be caused by change of laws.

Compliance risk refers to the risk of impairment of our integrity. It is originated from failure to comply with our values and compliance risk-related laws, regulations and standards relating to specific financial services provided by the business units, which may damage our reputation and lead to legal or regulatory sanctions and/or financial losses.

The Group manages legal and compliance risks through a comprehensive set of control systems and procedures to deal with external and internal risks. Business and operational departments are responsible for proactive identification and management of legal and compliance risks within the Group. Legal Department and Compliance Department are responsible for setting policies and procedures for the Company and providing independent supervision on and guidance to business departments. The Risk Committee is the primary body to oversee the legal and compliance risks, while Legal Department and Compliance Departments prepare reports on key risks regularly for the Risk Committee's and the Board's review.

Concentration Risk

Concentrations may arise with respect to specific exposures, industries, countries, geographic regions, products, asset classes, and any other category that within the Group's definition of concentration risk (such as tenor, currency, funding source or issuer). The Group manages concentration risk across all business lines, including brokerage, margin financing, financial products, corporate finance, asset management, and sales and trading.

The Risk Management Department monitors the key and relevant concentration risk regularly and reports the material ones to the Risk Committee. Risk appetite and tolerance are set for relevant and material concentrations and concentration risk is identified, measured, monitored and controlled continuously and effectively.

Strategic Risk

Strategic risk refers to factors which may affect the development direction, corporate culture, competitiveness or corporate efficiency of an enterprise as a whole. Such risk is embedded in every operating unit while other key types of risk may also affect strategic risk. We manage strategic risk by the following principles: (1) proactively consider strategic risk during the strategic planning process; (2) set strategies within the context of our overall risk appetite; and (3) monitor the performance of our strategic plan and analyses the yearly progress.

Our strategic plan, capital plan, financial operating plan and risk appetite are reviewed and approved annually by the Board. Major strategic actions, such as capital activities, material acquisitions and disposals must be reviewed and approved by the Board.

Reputational Risk

Reputational risk refers to negative public opinions or comments in relation to the Company's operations, management and other behaviors or external events, which cause/may cause damage of, and have adverse impact on, the Company's reputation and brand image ultimately.

The Group will continue to proactively optimize its policies, systems and process of reputational risk management by adhering to the principles of comprehensiveness, transparency, prospective and effectiveness. By inclusion of reputational risk management into its comprehensive risk management system, the Company ensures preventive approach and contingency plan of reputational risk are in place. The Company applies accurate identification, prudent assessment, dynamic monitoring, promptly response and fully control on reputational risk in terms of management and operations, with an aim to prevent any incidents that may affect the reputation of the Company.

Unknown Risk

Unknown risk refers to a situation where we are unable to identify or not even aware of certain risks which we are exposed to. Such risks are generally referred to as "unknown unknowns" and the Company requires to continuously review and examine its risk identification and assessment ability, and cultivate a robust risk culture (i.e. managing risk is everyone's duties) and encourage discussions and recommendations on risk management.

Corporate Governance Report

The Company is committed to maintaining a high standard of corporate governance. The Board strongly believes that good corporate governance is essential for effective management, a healthy corporate culture, sustainable business growth and enhancing Shareholders' value. The Company adopted all principles and code provisions of the Corporate Governance Code set out in Appendix 14 (the "CG Code") to the Rules Governing the Listing of Securities (the "Listing Rules") on The Stock Exchange of Hong Kong Limited (the "Stock Exchange") as its own code of corporate governance. Throughout the year 2018, the Company has complied with all principles and code provisions of the CG Code, except for code provision A.2.1, details of which are set out in the paragraph headed "Chairman and Chief Executive Officer" in this Corporate Governance Report.

Looking ahead, we will keep our corporate governance practices under continual review to ensure consistent application, make updates and improvements following the developments of the CG Code.

Board Composition

The Board currently comprises four executive directors (the "Executive Director(s)"), being Dr. YIM Fung ("Chairman"), Mr. WONG Tung Ching, Ms. QI Haiying, Mr. LI Guangjie, two non-executive directors (the "Non-executive Director(s)"), being Dr. XIE Lebin and Mr. LIU Yiyong and four independent non-executive directors (the "Independent Non-executive Director(s)"), being Dr. FU Tingmei, Dr. SONG Ming, Mr. TSANG Yiu Keung and Professor CHAN Ka Keung Ceajer. There is a balanced composition of executive and non-executive Directors (including independent non-executive Directors) with a strong independent element on the Board, non-executive Directors constitute more than half of the Board and independent non-executive Directors constitute not less than one-third.

The Company has received from each Independent Non-executive Director a confirmation of his independence pursuant to the criterion set out in Rule 3.13 of the Listing Rules and considers that all Independent Non-executive Directors are independent.

None of the Directors has any financial, business, family or other material/relevant relationship with each other. Brief biographical particulars of the Directors are set out from page 102 to 105 of this annual report.



Responsibilities and Delegation

The Board, under the leadership of Chairman, is accountable to Shareholders and the Company as a whole, and primarily responsible for formulating overall strategic plans and key policies of the Group, supervising business and financial performance, and ensuring effective corporate governance practices with appropriate risk and control measures in place so as to enhance Shareholders' value. The Board has delegated certain of the functions to its committees, namely Audit Committee, Nomination Committee, Remuneration Committee and Risk Committee, while the duties of managing daily operations of the Group are vested in Executive Directors and senior management. Matters such as approval of financial statements, declaration of dividend, capital restructure and issuance of securities, merger and acquisitions, major investments, connected transactions, appointment and removal of directors and auditors, remuneration of directors and senior management, etc. are specifically reserved to the Board.

The Company has arranged Directors' & Officers' Liability Insurance for its directors and officers in respect of legal proceedings and other claims against them arising from their office and execution of their powers, duties and responsibilities. The directors and officers shall not be indemnified where there is any negligence, fraud, breach of duty or breach of trust proven against them.

Appointment and Re-election of Directors

All Directors, including Non-executive Directors, have a specific term of appointment which is not more than three years. Each of the Directors has entered into a service agreement or a letter of appointment with the Company and shall be subject to retirement by rotation for re-election at the AGM at least once every three years. In accordance with the articles of association of the Company ("Articles of Association"), one-third of the Directors (if the number is not three or a multiple of three, then the number nearest to one-third) shall retire from office at each AGM and be eligible for re-election by Shareholders. The retiring Directors should be those who have been the longest in the office since their last re-election. In addition, any Director appointed either to fill a casual vacancy or as an addition to the Board shall hold the office only until the next following AGM and shall then be eligible for re-election by Shareholders.

Chairman and Chief Executive Officer

Dr. YIM Fung has been performing both of the roles of Chairman and Chief Executive Officer of the Company since 24 August 2012. Code provision A.2.1 of the CG Code stipulates that the roles of chairman and chief executive should be separate and should not be performed by the same individual. The Directors believe that Dr. YIM can provide strong and consistent leadership in the development and execution of the Group's business strategies which is beneficial to the Group. Notwithstanding the roles of Chairman and Chief Executive Officer are vested in the same individual, all major decisions are either made by the Board or in consultation with the Board and the senior management of the Company. As there are four Independent Non-executive Directors in the Board, the Directors consider that there is sufficient balance of power and the current arrangement maintains a competitive position of the Company.

Board Meetings

The Board meets at least four times a year and at about quarterly interval. Notice of at least 14 days is given for a regular Board meeting so as to give all Directors an opportunity to attend. Agenda accompanying board papers are circulated to all Directors normally a week before the meeting and in any event not less than 3 days before the meeting. Draft and final version of minutes of each Board meeting are circulated to Directors for their comment and record respectively.

All Board members have separate and independent access to management, and are provided with full and timely information about the Group for them to perform their duties and responsibilities. Besides, all Board members are provided with monthly management updates and accounts which contain periodic financials with summaries of key events, outlook and business related matters of the Group. All Directors are entitled to seek independent professional advice on performing their duties at the Company's expense.

Attendance Record at Board Meetings, Board Committee Meetings and General Meetings

The number of meetings of the Board, its committees and general meetings held in 2018 and the attendance record of each Director at the meetings is set out below:

	Board Meeting	Audit Committee Meeting	Nomination Committee Meeting	Remuneration Committee Meeting	Risk Committee Meeting	Annual General Meeting	Extraordinary General Meeting
No. of meetings held	4	3	2	2	2	1	1
Executive Directors							
Dr. YIM Fung	4/4	-	2/2	-	2/2	1/1	1/1
Mr. WONG Tung Ching	4/4	-	-	-	-	1/1	1/1
Ms. QI Haiying	4/4	-	-	-	2/2	1/1	1/1
Mr. Ll Guangjie	4/4	-	-	-	-	1/1	1/1
Non-executive Directors							
Dr. XIE Lebin	4/4	-	-	2/2	-	1/1	1/1
Mr. LIU Yiyong	4/4	-	-	-	2/2	1/1	1/1
Independent Non-executive Directors							
Dr. FU Tingmei	4/4	3/3	-	2/2	2/2	1/1	1/1
Dr. SONG Ming	3/4	3/3	2/2	2/2	1/2	0/1	1/1
Mr. TSANG Yiu Keung	4/4	3/3	2/2	2/2	2/2	1/1	1/1
Professor CHAN Ka Keung Ceajer Note	2/2	0/0	0/0	0/0	0/0	0/0	0/0

Note: Professor CHAN was appointed as an Independent Non-executive Director on 22 August 2018 and nominated as a member of Audit Committee, Nomination Committee, Remuneration Committee and Risk Committee on 14 December 2018 respectively.

In addition to the above-mentioned meetings, the Chairman of the Board also had a meeting with the Non-executive Directors and the Independent Non-executive Directors without Executive Directors present.

Directors' Training and Professional Development

Each newly appointed Director is provided with a comprehensive and tailored induction training which covers, among others, information about the Group's operations and business, the roles and responsibilities of the Board and its key Committees, the Company's governance structure and practices, and relevant rules and regulations. On an ongoing basis, all Directors are encouraged to participate in continuous professional development to develop and refresh their knowledge and skills. The Company also updates the Directors from time to time on the development of the Listing Rules and other applicable laws, rules and regulations, news on corporate governance issues and development trend of corporate governance, in order to enhance their awareness of good corporate governance practices. During the year, the Company has arranged an in-house training for the Directors covering the topics of recent regulatory trend and approaches in relation to directors' duties and responsibilities and Listing Rules updates.

A summary of the training record received from each Director for the year ended 31 December 2018 is set out below:

Name of Director	Type Reading materials ⁽¹⁾	of training Attending seminars/ workshops/forums/ conferences ⁽²⁾
Executive Directors		
Dr. YIM Fung	✓	✓
Mr. WONG Tung Ching	✓	✓
Ms. QI Haiying	✓	✓
Mr. LI Guangjie	✓	✓
Non-executive Directors		
Dr. XIE Lebin	✓	✓
Mr. LIU Yiyong	✓	✓
Independent Non-executive Directors		
Dr. FU Tingmei	✓	✓
Dr. SONG Ming	✓	✓
Mr. TSANG Yiu Keung	✓	✓
Professor CHAN Ka Keung Ceajer	✓	✓

Notes:

- (1) Reading materials relevant to the industry, regulatory updates and monthly management reports. etc.
- (2) Attending seminars/workshops/forums/conferences relevant to the industry, business and directors' duties.

Corporate Governance Functions

The Board is responsible for, and has reviewed and performed during the year, the corporate governance duties, including:

- (a) to develop and review the Company's policies and practice on corporate governance;
- (b) to review and monitor the training and continuous professional development of Directors and senior management;
- (c) to review and monitor the Company's policies and practice on compliance with legal and regulatory requirements;
- (d) to develop, review and monitor the code of conduct and compliance manual which applicable to employees and Directors; and
- (e) to review the Company's compliance with the CG Code and disclosure in this report.

Board Committees

Under the Board, there are four board committees, namely Audit Committee, Remuneration Committee, Nomination Committee and Risk Committee. All these committees perform their distinct roles in accordance with their respective terms of reference.

Nomination Committee

The Nomination Committee comprises four Directors, including one Executive Director, being Dr. YIM Fung and three Independent Non-executive Directors, being Dr. SONG Ming (chairman), Mr. TSANG Yiu Keung and Professor CHAN Ka Keung Ceajer.

Under its terms of reference, which has been amended on 14 December 2018, the duties of the Nomination Committee include, but not limited to, setting out the nomination procedures and the process and criteria to select and recommend candidates for directorship, reviewing the structure and size and composition of the Board, assessing the independence of independent non-executive directors, and making recommendations to the Board on the selection of individuals nominated for directorships. The full terms of reference of the Nomination Committee are available on website of the Company and the Stock Exchange.

The meeting attendance of each member of the Nomination Committee is set out in the paragraph headed "Attendance Record at Board Meetings, Board Committee Meetings and General Meetings" of this report.

The major work performed by the Nomination Committee during the year included, among other things, made recommendations to the Board on the appointment of Professor CHAN Ka Keung Ceajer as an Independent Non-executive Director. The Nomination Committee had taken into account a number of factors including size and composition of the Board, a balance of skills and experience of the Board as well as its diversity in setting its appointment criteria. The Nomination Committee also reviewed and made recommendations to the Board on the amendments to its terms of reference and the adoption of the nomination policy during the year.

Nomination Policy

The Board has adopted the nomination policy on 14 December 2018. With a view to give an adequate consideration on a balanced composition of the Board, the policy sets out the ways to identify potential candidates, selection criteria, selection process and appointment or re-appointment procedures with regard to the nomination and appointment of directors. The selection criteria in assessing the suitability of potential candidates includes, but not limited to, their professionalism and personal ethics, board experience, expertise, time commitment, measurable objectives set out in the board diversity policy. The Nomination Committee may use any process it considers appropriate for evaluating and shortlisting candidates, which may include, personal interviews, background checks, written submission by the candidates and third party references. The selection process for each of their appointments shall be evaluated using a substantially similar process and shall be fair and transparent. The Nomination Committee is responsible for reviewing this policy to ensure the effectiveness of this policy.

Board Diversity

The Board has adopted the board diversity policy, which is available on the Company's website. The Company recognises the benefits of having a diverse Board to enhance the quality of its performance. With a view to achieving a sustainable and balanced development, the Company seeks to achieve board diversity with number of aspects includes, but not limited to gender, age, cultural and educational background, ethnicity, professional experience, skills, knowledge and length of service. All Board appointments shall be based on meritocracy, and candidates shall be considered against objective criteria, having due regard for the benefits of diversity of the Board. The Nomination Committee is responsible for reviewing this policy to ensure the effectiveness of this policy.

Remuneration Committee

The Committee comprises five Directors, including four Independent Non-executive Directors, being Dr. FU Tingmei (chairman), Dr. SONG Ming, Mr. TSANG Yiu Keung, Professor CHAN Ka Keung Ceajer and one Non-executive Director, being Dr. XIE Lebin.

The Company adopted the model whereby the Remuneration Committee is responsible for determining, with delegated responsibility, the remuneration package of individual executive directors and senior management according to the terms of its terms of reference. Under its terms of reference, which has been amended on 18 March 2019, the duties of the Remuneration Committee also include, but not limited to, making recommendation to the Board on the remuneration matters for non-executive directors, setting up of formal and transparent procedure for developing remuneration policy. The full terms of reference of the Remuneration Committee are available on website of the Company and the Stock Exchange.

No Director or any of his/her associates is allowed to determine his/her own remuneration. In determining the remuneration of Executive Directors and senior management, the Remuneration Committee shall consider factors such as salaries paid by comparable companies, time commitment and their responsibilities, employment conditions, desirability of performance-based remuneration and the performance of the Company as well as the individual Executive Director or senior management.

The meeting attendance of each member of the Remuneration Committee is set out in the paragraph headed "Attendance Record at Board Meetings, Board Committee Meetings and General Meetings" of this report.

The major work performed by the Remuneration Committee during the year included:

- (a) reviewed and approved the proposal for 2018 remuneration of Executive Directors and senior management;
- (b) made recommendation to the Board on the remuneration of Non-executive Directors;
- (c) reviewed and made recommendation to the Board the granting of share options to Executive Directors and employees; and
- (d) reviewed and made recommendation to the Board the directors' fee of Professor CHAN Ka Keung Ceajer as an Independent Non-executive Director.

The remuneration of senior management by band for the year ended 31 December 2018 is set out below:

Remuneration Bands	Number of individuals
HK\$10,000,000 or below	3
HK\$10,000,001 to HK\$15,000,000	2

The particulars regarding Directors' and chief executives' emoluments are set out in note 37 to the financial statements.

Corporate Governance Report

Audit Committee

The Audit Committee comprises four Independent Non-executive Directors, namely Mr. TSANG Yiu Keung (chairman), Dr. FU Tingmei, Dr. SONG Ming and Professor CHAN Ka Keung Ceajer, all of them are equipped with commercial and financial skills and experiences required for understanding of accounting information. The Chairman of the Audit Committee has professional accounting qualification.

Under its terms of reference, which has been amended on 22 August 2018, the duties of the Audit Committee include, but not limited to, making recommendations on the appointment of external auditor and monitoring the independence and objectivity of external audit, overseeing the integrity of financial information and financial reporting system, supervising the internal control system and internal audit functions and ensuring such functions are adequately resources. The full terms of reference of the Audit Committee are available on website of the Company and the Stock Exchange.

The meeting attendance of each member of the Audit Committee is set out in the paragraph headed "Attendance Record at Board Meetings, Board Committee Meetings and General Meetings" of this report.

The major work performed by the Audit Committee during the year included:

- (a) reviewed the 2017 annual results (including annual financial statements, annual report and final results announcement) and 2018 interim results (including interim financial statements, interim report and interim results announcement) and recommended the same to the Board for approval;
- (b) reviewed reports submitted by external auditor on their statutory audit of the 2017 annual financial statements and their review of the 2018 interim financial statements, and made recommendations on the control matters in relation to accounting, internal audit, financial reporting functions;
- (c) reviewed the external auditor's statutory audit plan for 2018, reporting obligations and its engagement letters;
- (d) reviewed the independence and objectivity of the external auditor, the scope and nature of audit and non-audit services and related audit and non-audit fees;
- (e) reviewed the representation letters submitted by each departments on effectiveness of internal control functions;
- (f) reviewed reports submitted by internal auditor on the efficiency of internal control system of the Group, including the audit findings and recommendations, and the implementation status of related audit recommendations;
- (g) reviewed the adequacy on staffing and resources of the internal audit functions and the internal audit plan for 2019;
- (h) reviewed the adequacy on staffing and resources, staff qualifications and experience, training programmes and budget of the accounting and financial reporting function;
- (i) reviewed the continuing connected transactions undertaken by the Group and letter on continuing connected transactions issued by the external auditor; and
- (i) reviewed the amendments to its terms of reference.

Internal Control

The Board acknowledges its responsibility of overseeing the Group's systems on risk management and internal control and reviews their effectiveness through meetings of the Risk Committee and the Audit Committee at least twice a year and at least three times a year respectively. To facilitate the effective and efficient operations and to ensure compliance with relevant laws and regulations, the Group emphasizes the importance of a sound internal control system which is also indispensable for mitigating the Group's risk exposures. The Group's system of internal control is designed to provide a reasonable, but not absolute, assurance against material misstatement or loss and to manage and eliminate risks of failure in operational systems and fulfillment of the business objectives. The internal control system is reviewed on an ongoing basis by the Board in order to make it practical and effective in providing reasonable assurance in relation to protection of material assets and identification of business risks. The Group is committed to the identification, monitoring and management of risks associated with business activities and has implemented a practical and effective control system which includes a defined management structure with limits of authority, a sound risk management system and periodic review of the Group's performance by the Audit Committee and the Risk Committee of the Board.

Internal Audit

The Company has an independent internal audit team, which plays an important role in providing objective assurance to the Board that a sound internal control system is maintained and operated by management. The head of the internal audit team directly reports to the Audit Committee on audit matters. By adopting a risk-based approach to evaluate risk level on control environment, the internal audit team makes their audit schedules annually in consultation with, but independent of, the management, and the audit plan is submitted to the Audit Committee for approval. The head of the internal audit team shall periodically present audit reports and express opinion to the Audit Committee on the internal control of the audit units. The annual audit work plan covers major activities and processes of the Group's operating business. Moreover, special reviews shall be conducted on requested by the Audit Committee and management.

The Audit Committee has reviewed the adequacy of resources, qualifications and experience of staff of the internal audit functions, and their training programmes and budget, and considered that the staffing is adequate and the staffs are competent to carry out their roles and responsibilities, and the performance of the internal audit function for the year under review was efficient.

External Auditor

During the year ended 31 December 2018, Ernst & Young was appointed as the external auditor of the Group. The remuneration paid/payable to the external auditor is set out as follows:

Services rendered	Fees paid/payable HK\$'000
Audit services	2,613
Interim review	760
Tax and other consultancy services	1,759
	5,132

Corporate Governance Report

Risk Committee

The Risk Committee comprises seven Directors, including two Executive Directors, being Dr. YIM Fung (chairman) and Ms. QI Haiying, and one Non-executive Director, being Mr. LIU Yiyong, and four Independent Non-executive Directors, being Dr. FU Tingmei, Dr. SONG Ming, Mr. TSANG Yiu Keung and Professor CHAN Ka Keung Ceajer.

Under its terms of reference, which has been amended on 14 December 2018, the duties of the Risk Committee include, but not limited to, overseeing management in design, implementation and monitoring of risk management system and ensuring it has an effective system, advising the Board on the Group's overall risk appetite and principles, approving the Group's risk policies and risk tolerance, and reviewing major investigation findings on risk management matters as well as significant risk control failing or weakness where identified.

The meeting attendance of each member of the Risk Committee is set out in the paragraph headed "Attendance Record at Board meetings, Board Committee Meetings and General Meetings" of this report.

During the year, the Risk Committee has discussed with management to ensure that management has performed its duty to have effective risk management system, including the changes, since last review, the nature and extent of significant risks faced by the Group and its ability to respond to the changes.

Risk Management

The Board has overall responsibility of evaluating and determining the risk appetite and risk tolerance that the Group is willing to take in achieving its strategic objectives, maintaining a sound risk management system and reviewing its effectiveness on regular basis.

The Risk Committee has approved the risk framework of the Group, which sets out the risk culture and governance, defining the risk appetite and risk limit, key risk types and overall risk management process. The risk framework serves as an outline of the Group's overall risk management system and process, which facilitates the Board to identify and assess the nature and extent of significant risks, the Group's ability to respond to changes in its business and the external environment, as well as the scope and quality of management's ongoing risk monitoring and related internal control measures.

The Group's risk management framework is embodied by the two-tier system, the Risk Committee, which delegated by the Board, being the first-tier level, whereas the Risk Management Committee, the Asset Liability and Investment Committee and the Credit Committee, composed of management members from frontline and internal control functions, being the second-tier level, who shall report to the Risk Committee through the Chief Risk Officer on all significant risks, material changes and the associated mitigating actions to enhance the accountability and quality of risk management process. For details, please refer to the section headed "Risk Management Report" in this annual report.

Review of Risk Management and Internal Control Effectiveness

For the year ended 31 December 2018, the Board has conducted reviews of the effectiveness of the Group's risk management and internal control systems through the Risk Committee twice a year and the Audit Committee three times a year respectively, covering all material controls, including financial, operational and compliance controls, and is of the view that the Group's risk management and internal control systems are effective and adequate to safeguard the interests of Shareholders and the Company as a whole.

Whistleblowing

The Company has its internal complaint handling policy sets out in the compliance manual which provides employees with reporting channels and guidance to raise concerns about possible improprieties in any matter related to the Company.

Handling and Dissemination of Inside Information

For the purpose of handling and disseminating inside information in accordance with the Listing Rules and the Securities and Futures Ordinance (Cap 571 of the Laws of Hong Kong) ("SFO"), the Group has a policy on disclosure of inside information with various procedures and measures, including arousing the awareness to preserve confidentiality of inside information within the Group, sending blackout period and securities dealing restrictions notification to the Directors and relevant employees, and disseminating information to specific persons on a need-to-know basis. In all cases, great care is taken to ensure that no inside information is disclosed to selected outsiders.

Directors' Securities Transactions

The Company has adopted the Model Code for Securities Transactions by Directors of Listed Issuers ("Model Code") sets out in Appendix 10 of the Listing Rules as its code of conduct regarding securities transactions by the Directors. On specific enquiry made by the Company, all Directors confirmed that they have complied with the required standards as set out in the Model Code throughout the year of 2018.

Company Secretary

The Company Secretary, Ms. FENG Zheng Yao Helen was appointed by the Board. She is an employee of the Company and responsible for facilitating the Board's processes and communications among Board members, Shareholders and management. She has confirmed her compliance with the requirements of at least 15 hours of relevant professional training under Rule 3.29 of the Listing Rules during the year of 2018.

Communication with Shareholders

The Board recognises the importance of effective communication with Shareholders and maintains an on-going dialogue to ensure Shareholders are provided with timely information about the Company. Shareholders are encouraged to active participation in communication with the Company and exercise their Shareholders' rights in an informed manner.

We also encourage two-way communications with both Shareholders and investors through WeChat, LinkedIn as well as Facebook, while the Company's general meetings remain the most traditional platform for face-to-face communication between the Board and Shareholders. Separate resolutions are proposed on each motion at the general meetings.

The Company endeavors to disclose all material information to public in a timely manner. The Company maintains a corporate website (www.gtjai.com) where important information about its activities such as annual and interim reports, announcements, business development and operations, corporate governance practices and other information are available for public's access. The Company has adopted its investor relations policy which sets out the communication methods to facilitate its relationship with investors, media and the public.

Dividend Policy

The Company endeavors to reward Shareholders with stable dividend income whist retain adequate reserves for its future development. We aim to distribute to Shareholders with regular dividends semi-annually with a certain percentage of net profit after tax of the Group and may be supplemented by special dividends from special income. From 2015 to 2018, the annual dividend payments amounted to 50% to 53% of net profit after tax of the Group, the Board considers that it would be appropriate to target a payout ratio between 30% and 50%, and subject to the economic conditions as well as the Company's position.

Constitutional Documents

There was no change to the constitutional documents of the Company during the year 2018.

Directors' Responsibilities on Financial Statements

The Directors acknowledge their responsibilities of supervising the preparation of financial statements of each financial period which shall consistently adopt suitable accounting policies and to comply with the accounting standards issued by the Hong Kong Institute of Certified Public Accountants and to reflect the financial position, the results and cash flow of the Company during the year in a true and fair manner.

Shareholders' Rights

Subject to applicable laws and regulations, including but not limited to the Companies Ordinance (Chapter 622 of the Laws of Hong Kong) (the "CO"), the Listing Rules, and the Articles of Association as amended from time to time, Shareholder(s) may call general meeting, put forward proposals at AGM and direct enquiries to the Board in accordance with the following procedures:

Convening an Extraordinary General Meeting by Shareholders

Shareholder(s) holding at the date of the deposit of the requisition not less than one-twentieth of the paid up capital of the Company may request the Directors to convene an extraordinary general meeting pursuant to Section 566 to 568 of the CO.

In accordance with sections 566 of the CO, the Directors are required to call a general meeting if the Company has received requests to do so from Shareholder(s) representing at least 5% of the total voting rights of all the Shareholders having a right to vote at general meeting. Such requests must state the general nature of the business to be dealt with at the meeting; and may include the text of a resolution that may properly be moved and is intended to be moved at the meeting. Such requests may be sent to the Company and attention to the Board or the Company Secretary in hard copy form (by depositing at the registered office of the Company at 27/F., Low Block, Grand Millennium Plaza, 181 Queen's Road Central, Hong Kong) or in electronic form (by fax: 2509–0030); and must be authenticated by the person or persons making it. In accordance with Section 567 of the CO, the Directors must call a meeting within 21 days after the date on which they become subject to the requirement under Section 566 of the CO and such meeting must be held on a date not more than 28 days after the date of the notice convening the meeting.

Putting Forward Proposals at AGM

To put forward a resolution at AGM, Shareholder(s) is/are requested to follow the requirements and procedures set out in Section 615 and 616 of the CO.

Section 615 of the CO provides that the Company must give notice of a resolution if it has received requested to do so from (a) the Shareholder(s) representing at least 2.5% of the total voting rights of all the Shareholders who have a right to vote on the resolution at the AGM to which the requests relate; or (b) at least 50 Shareholders who have the rights to vote on the resolution at the AGM to which the requests relate.

Such requests (a) may be sent to the Company and attention to the Board or the Company Secretary in hard copy form (by depositing at the registered office of the Company at 27/F., Low Block, Grand Millennium Plaza, 181 Queen's Road Central, Hong Kong) or in electronic form (by fax: 2509–0030); (b) must identify the resolution of which notice is to be given; (c) must be authenticated by the person or persons making it; and (d) must be received by the Company not later than (i) 6 weeks before the AGM to which the requests relate; or (ii) if later, the time at which notice is given of that meeting. Section 616 of the CO provides that the Company that is required under Section 615 of the CO to give notice of a resolution must send a copy of it at the Company's own expense to each Shareholder entitled to receive notice of the AGM (a) in the same manner as the notice of the meeting; and (b) at the same time as, or as soon as reasonably practicable after, it gives notice of the meeting.

The procedures for Shareholders to propose a person for election as a Director can be found on the website of the Company at www.gtjai.com.

Procedures for Directing Shareholders' Enquiries to the Board

Enquiries to the Board

Shareholders may at any time send their enquiries and concerns to the Board in writing through the Company Secretary at the contact details below:

Registered office: 27/F., Low Block, Grand Millennium Plaza, 181 Queen's Road Central, Hong Kong

Email: comsec@gtjas.com.hk

Tel: (852) 2509-9118 Fax: (852) 2509-0030

Share Registration Related Matters

For share registration related matters, such as share transfer and registration, change of name or address, loss of share certificates or dividend warrants, Shareholders can contact the Share Registrar, at the contact details below:

Name: Computershare Hong Kong Investor Services Limited

Address: Shops 1712-1716, 17th Floor, Hopewell Centre, No. 183 Queen's Road East, Wanchai, Hong Kong

Email: hkinfo@computershare.com.hk

Tel: (852) 2862-8555 Fax: (852) 2865-0990

Biographies of the Directors and Senior Management

Executive Directors

Dr. YIM Fung, JP, aged 56, the Chairman of the Company since August 2012 and an Executive Director and the Chief Executive Officer of the Company since March 2010. He was the vice-chairman of the Company during the period from March 2010 to August 2012. Dr. YIM is concurrently the chairman of the Risk Committee and a member of the Nomination Committee of the Company. Dr. YIM is also a director of various subsidiaries of the Company, a director of Guotai Junan Holdings Limited and Guotai Junan Financial Holdings Limited, both are the controlling shareholders of the Company. Dr. YIM joined the Group in 1993. He has over 27 years experience in the securities industry. Dr. YIM is a Senior Economist and holds a doctorate degree in Economics from the Graduate School of the Chinese Academy of Social Sciences and a bachelor's degree in Environmental Engineering from the Tsinghua University. Dr. YIM is currently an independent non-executive director of Beijing Urban Construction Design & Development Group Co., Limited (stock code: 1599.HK) and Shenzhen International Holdings Limited (stock code: 152.HK). At present, he is a member of the 13th National Committee of the Chinese People's Political Consultative Conference. In addition, he is also a member of the Election Committee of the Government of the HKSAR, a deputy director of the International Strategy Committee of Securities Association of China, a member of HKTDC Mainland Business Advisory Committee, the vice chairman of the Hong Kong Chinese Enterprises Association, the president of Hong Kong China Chamber of Commerce, the honorary life president of the Chinese Securities Association of Hong Kong, a standing committee member of the Chinese General Chamber of Commerce, Hong Kong and a life president of Tsinghua Alumni Association of Hong Kong.

Mr. WONG Tung Ching, aged 47, an Executive Director since March 2010 and the Deputy Chief Executive Officer of the Company since December 2013. He is responsible for overall business and management of corporate finance, equity capital markets and institutional business of the Group. Mr. WONG is also a director of various subsidiaries of the Company. Mr. WONG joined the Group in 2000. He obtained a master's degree in Business Administration from the University of Lincolnshire & Humberside (now known as the University of Lincoln) in 2001 and a higher diploma in International Trading from the Shenzhen University in 1992.

Ms. QI Haiying, aged 37, an Executive Director and the Deputy Chief Executive Officer of the Company since March 2015 and is responsible for the overall operation of the fixed income, currencies and commodities business, equity derivatives business, asset management and Singapore business of the Group. In addition, Ms. QI is concurrently a member of the Risk Committee of the Company and a director of various subsidiaries of the Company. Between 2004 and 2012, Ms. QI worked for Shenzhen Supervision Bureau of the China Securities Regulatory Commission and was responsible for regulatory supervision of securities companies and listed companies. In 2012, Ms. QI joined Guotai Junan Securities Company Limited (stock code: 2611.HK; 601211.SS), the parent of the Company, and held the positions as deputy general manager in Compliance Department and Strategic Management Department respectively and subsequently joined the Group in March 2015. Ms. QI holds a master's degree in Financial Economics from the London School of Economics and Political Science (LSE) and a bachelor's degree in International Economics and Trade from the University of International Business and Economics (UIBE) in China. At present, Ms. QI is a director and vice president of the Chinese Securities Association of Hong Kong Company Limited, the vice chairman of the Hong Kong Chinese Enterprises Association Youth Committee, a member of the 3rd committee of All-China Financial Youth Federation, a member of the Chinese Financial Association of Hong Kong, a committee member of the Tianjin Youth Federation and a member of Shaanxi Overseas Friendship Association.

Mr. LI Guangjie, aged 50, an Executive Director since March 2010 and the Chief Financial Officer of the Company since December 2017. Mr. LI is also a director of various subsidiaries of the Company. Mr. LI joined the Group in 2001. Mr. LI used to work for Shenzhen Jinpeng Certified Public Accountants as the deputy head of appraisal department. He has over 27 years experience in accounting, audit, taxation and asset appraisal. Mr. LI holds a master's degree in Economics from the Central University of Finance and Economics and a bachelor's degree in Economics from the Shenzhen University. He is an Economist and a member of the Chinese Institute of Certified Public Accountants and the Chinese Certified Tax Agents Association.



Dr. XIE Lebin, aged 51, a Non-executive Director since June 2017. Dr. XIE is concurrently a member of Remuneration Committee of the Company. At present, Dr. XIE is also the chief risk officer, the chief financial officer and the general manager of the Planning and Finance Department of Guotai Junan Securities Co., Ltd (stock code: 2611.HK/601211.SS)("Guotai Junan Securities"), the parent of the Company. Since 2012, he was also appointed as a director of Guotai Junan Innovation Investment Co., Ltd, a subsidiary of Guotai Junan Securities. Dr. XIE used to work at the Investment Banking Department of Wanguo Securities Co., Ltd. from 1993 to 1995 and served as an executive director of the Investment Banking Department of J&A Securities Co., Ltd from 1995 to 1999, respectively. He held various positions at Guotai Junan Securities since 1999, including as a deputy general manager of the Shanghai Investigation and Auditing Department, a deputy general manager, an executive deputy general manager and the general manager of the Investigation and Auditing Headquarters and as the deputy chief financial officer and the general manager of the Planning and Finance Department, respectively.

Dr. XIE obtained a doctorate degree and a master's degree in Economics from the East China Normal University in Shanghai in 2010 and 1993 respectively, and a bachelor's degree in Economics from the Shanghai Fisheries University (currently known as the Shanghai Ocean University) in 1990. Dr. XIE was accredited the International Certified Internal Auditors' Certificate by the International Institute of Internal Auditors in 2009.

Mr. LIU Yiyong, aged 55, a Non-executive Director since June 2017. Mr. LIU is also a member of Risk Committee of the Company. At present, Mr. LIU is the general manager of the Compliance Department of Guotai Junan Securities Co., Ltd (stock code: 2611.HK/601211.SS) ("Guotai Junan Securities"), the parent of the Company. Mr. LIU served as a senior staff member of the Securities Supervisory Division of Shenzhen Branch of the People's Bank of China from 1994 to 1997, a principal staff member of the Non-bank Financial Institutions Department of Shenzhen Branch of the People's Bank of China from 1997 to 1998, a principal staff member of the Institutions Inspection Office of Shenzhen Supervision Bureau of China Securities Regulatory Commission from 1998 to 2002, and a staff member of the Market Division II of China Foreign Exchange Trade System from 2006 to 2009, respectively. Since 2009, Mr. LIU held various positions at Guotai Junan Securities, including a deputy general manager, an executive deputy general manager and the general manager of the Compliance Department, respectively.

Mr. LIU studied in the Graduate School of the People's Bank of China from 1991 to 1994 and obtained a master's degree in Economics. Mr. LIU subsequently obtained a master's degree in Public Administration from the Columbia University in 2003.

Independent Non-executive Directors

Dr. FU Tingmei, aged 52, an Independent Non-executive Director since June 2010. Dr. FU is also the chairman of the Remuneration Committee as well as a member of the Audit Committee and Risk Committee of the Company. Dr. FU has extensive experiences in investment, finance, law and business management. Between 1992 and 2003, he conducted many corporate finance transactions in several investment banking firms based in Hong Kong, including serving as a director of Peregrine Capital Limited, and a deputy managing director and subsequently a managing director of BNP Paribas Peregrine Capital Limited. Dr. FU is currently engaged in private investment business. Presently, he is also an independent non-executive director of CPMC Holdings Limited (stock code: 906.HK), Postal Savings Bank of China Co., Ltd (stock code: 1658. HK), China Resources Pharmaceutical Group Limited (stock code: 3320.HK) and COFCO Meat Holdings Limited (stock code: 1610.HK). He was an independent non-executive director of Beijing Enterprises Holdings Limited (stock code: 392.HK) from 2008 to 22 June 2017. Dr. FU graduated from the University of London with a doctorate degree and a master's degree in Law in 1993 and 1989, respectively.

Dr. SONG Ming, aged 57, an Independent Non-executive Director since June 2010. Dr. SONG is also the chairman of the Nomination Committee and a member of the Audit Committee, the Remuneration Committee and the Risk Committee of the Company. Dr. SONG has over 24 years experiences in research of banking regulations and management, financial market, and macroeconomics. Dr. SONG is currently the dean of the School of Economics and Management at the Wuhan University. He is also an independent non-executive director of The United Laboratories International Holdings Limited (Stock code: 3933.HK), Wuzhou International Holdings Limited (stock code: 1369.HK), Great Wall Pan Asia Holdings Limited (formerly known as Armada Holdings Limited) (stock code: 583.HK), and an independent director of Tande Co., Ltd (stock code: 600665.SS), respectively. Dr. SONG holds a doctorate degree in Economics from the Ohio State University, a master's degree of Science in Mathematics from the Huazhong University of Science and Technology and a bachelor's degree of Science in Mathematics from the Zhejiang University.

Mr. TSANG Yiu Keung, aged 65, an Independent Non-executive Director since June 2010. Mr. TSANG is also the chairman of the Audit Committee and a member of the Remuneration Committee, Nomination Committee and the Risk Committee of the Company. Mr. TSANG joined KPMG in 1975 and retired as a senior banking partner in 2003. At present, Mr. TSANG is an independent non-executive director of L. K. Technology Holdings Limited (stock code: 558.HK). Mr. TSANG was an independent non-executive director of China CITIC Bank International Limited, a licensed bank in Hong Kong, and CITIC International Financial Holdings Limited, from 2004 to 2017. Mr. TSANG holds a higher diploma in Accountancy from the Hong Kong Polytechnic University. He is also a fellow member of the Hong Kong Institute of Certified Public Accountants, the Association of Chartered Certified Accountants and the Institute of Chartered Secretaries and Administrators.

Professor CHAN Ka Keung Ceajer, *GBS*, *SBS*, *JP*, aged 62, an Independent Non-executive Director since 22 August 2018. Professor CHAN is concurrently a member of the Audit Committee, the Remuneration Committee, the Nomination Committee and the Risk Committee of the Company. At present, He is also an adjunct professor and the senior advisor to the Dean of the Business School of the Hong Kong University of Science and Technology ("HKUST"). He was appointed as the Secretary for Financial Services and the Treasury of the Government of the Hong Kong Special Administrative Region from 2007 to June 2017. Prior to that, he was the Dean of the HKUST Business School. Before joining the HKUST in 1993, Professor CHAN taught for nine years at the Ohio State University in the United States. Professor CHAN was a non-executive director of MTR Corporation Limited (stock code: 66.HK) from 2007 to July 2017. He is currently a senior advisor of WeLab Holdings Limited, an independent non-executive director of Langham Hospitality Investments and Langham Hospitality Investments Limited (stock code: 1270.HK), a non-executive director of The Hong Kong Mortgage Corporation Limited and a member of the Competition Commission of Hong Kong.

Professor CHAN holds a bachelor's degree in economics from the Wesleyan University and followed by M.B.A. and Ph.D. in finance from the University of Chicago. He has expertise in asset pricing analysis, trading strategy evaluation and market efficiency and has published numerous articles on these topics.

Senior Management

Mr. LAI Changhua, aged 52, the Chief Risk Officer of the Company since December 2017 and is responsible for overall risk management of the Group (including compliance and legal matters). He joined our Group in October 2015. Before that, Mr. LAI held a management role in the risk management departments of several international investment banks, with over 20 years' experience in financial markets and risk management. Mr. LAI holds a master degree in Economics from the Nankai University, a master degree in Business Administration from the Western Sydney University, and a bachelor degree in Engineering from the Sichuan University. He is also a certified FRM (Financial Risk Manager) and PRM (Professional Risk Manager).



The Directors have pleasure in presenting to Shareholders their annual report together with the audited consolidated financial statements of the Group for the year ended 31 December 2018.

Principal Activities and Business Review

The Company is an investment holding company and its subsidiaries are principally engaged in brokerage, corporate finance, asset management, loans and financing, financial products, market making and investments. There were no significant changes in the nature of the Group's principal activities during the year.

Further discussion and analysis of the business review as required by Schedule 5 of the CO, including a description of the principal risks and uncertainties facing the Group and an indication of likely future development in the Group's business are set out in the sections of "Chairman's Statement", "Management Discussion and Analysis", "Risk Management Report" and "Notes to the Financial Statements" in this annual report.

Results and Dividends

The results of the Group for the year ended 31 December 2018 are set out in the Consolidated Statement of Profit or Loss and Other Comprehensive Income on page 129 of this annual report.

The Board recommended the payment of a final dividend of HK\$0.020 per Share for the year ended 31 December 2018 (2017: a final dividend of HK\$0.045 per Share), which subject to the approval by Shareholders at the forthcoming AGM, and are payable on Thursday, 20 June 2019 to Shareholders whose names appear on the register of members of the company on Wednesday, 5 June 2019. Together with the interim dividend of HK\$0.033 per Share which was paid on 26 September 2018, the total dividend for the year ended 31 December 2018 will amount to HK\$0.053 per Share (2017: HK\$0.090).

Segment Information

Detailed segment information of the Group's revenue and segment results is showed in note 4 to the financial statements of this annual report.

Summary of Financial Information

A summary of the published results, assets, liabilities and non-controlling interests of the Group for the last five financial years, as extract from the audited financial statements as appropriate, is set out on pages 66 and 67 of this annual report. This summary is not part of the audited financial statements.

Particular of Subsidiaries

Particulars of the Company's subsidiaries are set out in note 1 to the financial statements of this annual report.

Share Capital

Details of movements in share capital of the Company during the year are set out in note 31 to the financial statements of this annual report.

Distributable Reserves

As at 31 December 2018, the Company's reserves available for distribution, calculated in accordance with the provisions of Sections 291, 297 and 299 of the CO, amounted to HK\$281,710,000 of which HK\$154,313,000 has been proposed as final dividend for the year. Details of movements in the reserves of the Group during the year are set out in the Consolidated Statement of Changes in Equity on page 133 to 134.

Donations

During the year, the Group made charitable donations amounting to HK\$150,000.

Major Customers and Suppliers

In the year under review, both the aggregate sales attributable to the Group's five largest customers and the aggregate purchases attributable to the Group's five largest suppliers were less than 30% of the Group's total sales and purchases respectively.

Purchase, Sale or Redemption of the Company's Securities

On 24 May 2018, the Company had accepted all the subordinate perpetual securities (the "Securities") valid tenders for purchase of an aggregate principal amount of US\$255,000,000, the price payable per US\$1,000 principal amount of the Securities equals to US\$1,000 together with accrued distribution payments. As at the date of this report, an aggregate principal amount of US\$45,000,000 of the Securities is outstanding.

Report of the Directors

On 8 November 2018, the Company redeemed all of its outstanding 2.8% senior notes due 2018 with an aggregate principle amount of US\$450,000,000, the redemption price equals to 100% of the principle amount plus accrued and unpaid interest.

Save as disclosed above, neither the Company nor any of its subsidiaries had purchased, sold or redeemed any of the Company's listed securities during the year ended 31 December 2018 other than act as an agent for the trustee of the share award scheme of the Company (the "Share Award Scheme").

Directors

The list of the Directors is set out under the section of "Corporate Information" on page 119 of this annual report.

On 22 August 2018, Professor CHAN Ka Keung Ceajer was appointed as an Independent Non-executive Director as an addition to the Board. In accordance with Article 90 of the Articles of Association, Professor CHAN will hold the office only until the forthcoming AGM and being eligible and offers himself for re-election.

In accordance with Article 99(A) of the Articles of Association, Mr. WONG Tung Ching, Dr. FU Tingmei and Mr. TSANG Yiu Keung will retire by rotation at the forthcoming AGM, all of them being eligible, and offer themselves for re-election.

Directors' and Senior Management Biographies

Biographical details of the Directors and senior management of the Company are set out on page 102 to 105 of this report.

Emoluments of Directors and Chief Executives and the Five Highest Paid Employees

Details of the Directors' and chief executives' emoluments and the five highest paid employees of the Group are set out in notes 37 and 40 to the financial statements respectively.

Directors of Subsidiaries

The names of directors who have served on the boards of the subsidiaries of the Company for the year ended 31 December 2018 and up to the date of this annual report are set out below:

(in alphabetical order)

CHAN Ka Wah LI Guangjie WANG Junhong CHAN Lap Tak Jeffrey LO Kwong Shun Wilson WONG Anthony CHIU Simon Siu Hung NG Pui Nee WONG George Ka Kui DAI Bo OFI Su Chi lan WONG Tung Ching DUANMU Zhenyu ONG Wei Hiam YAU Deirdre GUO Rui** QI Haiying YEUNG Tze Fung LAI Changhua SIN Hau Yi YIM Fung LAI Kai Hung TAN Koon Seng* ZHANG Gaobo LEE Ming Chuan Eric TAY Shu Wei Yvonne ZHANG Jinhui

Notes:

- * no longer the director(s) of the subsidiaries of the Company as at 31 December 2018.
- ** no longer the director(s) of the subsidiaries of the Company as at the date of this annual report.

Change of Information of Directors

There is no other information required to be disclosed pursuant to Rule 13.51B(1) of the Listing Rules since last published report.

Directors' Service Contracts

None of the Directors has a service contract with the Company which is not determinable by the Company within one year without payment of compensation, other than statutory compensation.

Directors' Material Interests in Transaction, Arrangement, Contract

None of the Directors or his/her connected entity had a material interest, whether directly or indirectly, in any transactions, arrangements, or contracts of significance in relation to the business of the Group where were entered into by the Group and subsisting during, or at the end of, the year.

Directors' Interest in Competing Businesses

None of the Directors and their associates had any interest in an entity whose business competes or is likely compete, either directly or indirectly, with the Group's business during the year.

Management Contracts

No contracts concerning the management and administration of the whole or any substantial part of business of the Company or its subsidiaries were entered into or existed during the year.

Directors' and Chief Executives' Interest in the Shares and Underlying Shares of the Company or Any Associated Corporation

As at 31 December 2018, the interests and short positions of the Directors and chief executives of the Company in the Shares, underlying shares and debentures of the Company or any of its associated corporations (within the meaning of Part XV of the SFO which have been notified to the Company and the Stock Exchange pursuant to Divisions 7 and 8 of Part XV of the SFO, or which were recorded in the register required to be kept pursuant to Section 352 of the SFO or as otherwise notified to the Company and the Stock Exchange pursuant to the Model Code were as follows:

Long position in the Shares and underlying shares of the Company

Name of Directors	Capacity	Number of Shares	Number of awarded Shares (Note 1)	Number of underlying shares in relation to share options	Total	Percentage of Shares in issue (Note 3)
YIM Fung WONG Tung Ching QI Haiying (Note 2)	Personal interest Personal interest Personal interest	66,917,955 11,958,564 3,136,000	1,700,000 1,717,000 1,438,000	1,300,000 1,300,000 1,300,000 9,000,000 ^(Note 2) (Cancelled on 30/01/2019)	69,917,955 14,975,564 14,874,000	0.91% 0.19% 0.19%
LI Guangjie FU Tingmei SONG Ming TSANG Yiu Keung	Personal interest Personal interest Personal interest Personal interest	8,470,970 1,512,096 1,512,096 1,512,096	1,012,000 - - -	1,300,000 - - -	10,782,970 1,512,096 1,512,096 1,512,096	0.14% 0.02% 0.02% 0.02%

Report of the Directors

Notes:

- The awarded Shares were unvested and held by the trustee of the Share Award Scheme. Details are set out in paragraph headed "Share Award Scheme" under this section and note 33 to the financial statements.
- 2. 9,000,000 share options (being the adjusted number after the bonus issue) granted on 11 June 2015 were cancelled on 30 January 2019. As at the date of this annual report, 1,300,000 share options were held by Ms. QI Haiying.
- 3. The percentage was calculated based on 7,715,673,090 Shares in issue on 31 December 2018.

Save as disclosed above, as at 31 December 2018, none of the Directors or chief executives of the Company had any interests or short positions in the Shares, underlying shares or debentures of the Company or any of its associated corporations which would have to be notified to the Company and the Stock Exchange pursuant to Divisions 7 and 8 of Part XV of the SFO or which were required, pursuant to Section 352 of the SFO, to be recorded in the register referred to therein or which were required, pursuant to the Model Code, to be notified to the Company and the Stock Exchange.

Shared-based Compensation Scheme

The Company operates two equity-settled share-based compensation schemes including a share option scheme (the "Share Option Scheme") and a Share Award Scheme. Details of which are set out in the paragraphs below.

Share Option Scheme

The Company adopted the Share Option Scheme on 19 June 2010. The purpose of the Share Option Scheme is to provide the people working for the interests of the Group with an opportunity to obtain equity interest in the Company, thus linking their interests of the Group and thereby providing them with an incentive to work better for the interests of the Group.

The participants of the Share Option Scheme are the directors (whether executive or non-executive and whether independent or not) and employee of the Group who, in the absolute opinion of the Board, have contributed to the Company or the Group.

The total number of Shares that may be issued upon exercise of all share options granted and to be granted must not in aggregate exceed 10% of the Shares in issue at the date of adoption of the Share Option Scheme (i.e. 164,000,000 Shares). As at the date of this annual report, the total number of Shares available for issue under the Share option Scheme was 79,227,696 (of which options to subscribe for 65,844,303 Shares had been granted and were outstanding), representing approximately 1.03% of the Shares in issue.

The maximum number of Shares issued and to be issued upon exercise of share options granted and to be granted (including both exercised, cancelled and outstanding options) pursuant to the Share Option Scheme and any other share option schemes to: (A) each participant in the 12-month period up to and including the date of grant, shall not exceed 1% of the total number of Shares in issue; and (B) a participant who is a substantial shareholder or an independent non-executive director, or any of their respective associates in the 12-month period up to and including the date of grant (i) representing in aggregate shall not exceed 0.1% of the total number of Shares in issue; and (ii) having an aggregate value, based on the closing price of the Shares as stated in the Stock Exchange's daily quotations sheet on the date of each grant, shall not in excess of HK\$5,000,000. Any further grant of share options in excess of the above limits is subject to shareholder approval in general meeting.

The exercise period of share option granted under the Share Option Scheme is determined by the Board at its absolute discretion, and shall expire no later than the 10th anniversary of date on which the share option is granted.

There is neither any minimum period for which a share option must be held, nor any performance target which required to be achieved before the share option can be exercised unless otherwise determined by the Board and specified at the time of the offer.

The consideration of HK\$1 for the acceptance of the grant shall be remitted in favour of the Company within 28 days from the date of offer or other period as may be determined by the Board.

The exercise price of share options is determined by the Board in its absolute discretion, and shall be at least the higher of (i) the closing price of the Shares as stated in the daily quotations sheet issued by the Stock Exchange on the date of offer; and (ii) the average closing price of the Shares as stated in the daily quotations sheets issued by the Stock Exchange for the five consecutive days on which Shares are traded on the Stock Exchange immediately preceding the date of offer.

The Share Option Scheme shall be valid and effective for a period of 10 years from the date of adoption (i.e. 18 June 2020) unless otherwise terminated in accordance with the terms stipulated therein.

Movements of the share options under the Share Option Scheme for the year ended 31 December 2018 are set out as follows, details of which are set out in note 32 of the financial statements:

			Number of s	hare options	;				
Name of participants	At 1 January 2018	Granted during the year	Exercised during the year	Cancelled during the year	Lapsed during : the year	At 31 December 2018	Exercise price (HK\$)	Date of grant	Exercise period
Directors									
YIM Fung	800,000		-	-	-	800,000	2.440	13/07/2017	13/07/2018-12/07/2027
		500,000				500,000	1.720	04/07/2018	04/07/2019-03/07/2028
WONG Tung Ching	800,000	-	_	-	_	800,000	2.440	13/07/2017	13/07/2018-12/07/2027
		500,000				500,000	1.720	04/07/2018	04/07/2019-03/07/2028
QI Haiying	9,000,000 (Note 1)	-	_	-	-	9,000,000 (Cancelled on 30/01/2019)	4.854 (Note 1)	11/06/2015	11/06/2016-10/06/2025
						(Note 3)			
	800,000	_	_	_	_	800,000	2.440	13/07/2017	13/07/2018-12/07/2027
		500,000				500,000	1.720	04/07/2018	04/07/2019-03/07/2028
LI Guangjie	800,000	-	_	_	_	800,000	2.440	13/07/2017	13/07/2018-12/07/2027
		500,000				500,000	1.720	04/07/2018	04/07/2019-03/07/2028
		(Note 2)							
	12,200,000	2,000,000		_		14,200,000			
Employees (in aggregate)	6,920,960 (Note 1)	-	(3,324,192) (Note 5)	-	-	3,596,768	0.827 (Note 1)	24/04/2012	10/06/2012-09/06/2021
	40,465,948 (Note 1)	-	(6,668,413) (Note 6)	-	-	33,797,535	1.264 (Note 1)	10/01/2014	10/01/2015-09/01/2024
	4,500,000 (Note 1)	-	_	-	(4,500,000)	_	4.854 (Note 1)	11/06/2015	11/06/2016-10/06/2025
	6,800,000	-	_	_	(400,000)	6,400,000	2.440	13/07/2017	13/07/2018-12/07/2027
		8,000,000 (Note 2)			(150,000)	7,850,000	1.720	04/07/2018	04/07/2019-03/07/2028
	58,686,908	8,000,000	(9,992,605)	-	(5,050,000)	51,644,303			
Total	70,886,908	10,000,000	(9,992,605)	_	(5,050,000)	65,844,303			

Report of the Directors

Notes:

- 1. The number of outstanding share options and the exercise price may be subject to adjustment in case of reorganization of the capital structure of the Company. Pursuant to the announcements dated 29 September 2014 and 9 July 2015, the Company adjusted respectively the number of outstanding share options and the exercise price with reference to the terms of the Share Option Scheme and the supplementary guidance attached to the letter of the Stock Exchange relating to share option scheme dated 5 September 2005.
- The closing share price was HK\$1.660 per Share on 3 July 2018, being the date immediately before the day on which such options were granted.
- 3. 9,000,000 share options (being the adjusted number after the bonus issue) granted on 11 June 2015 were cancelled on 30 January 2019.

 As at the date of this annual report, 1,300,000 share options were held by Ms. QI Haiying.
- 4. In respect of the share options granted on 24 April 2012, one-third of the share options has been vested evenly on 10 June 2012, 10 June 2013 and 10 June 2014 and exercisable until 9 June 2021.

In respect of the share options granted on 10 January 2014, one-third of the share options has been vested evenly on 10 January 2015, 10 January 2016 and 10 January 2017 and exercisable until 9 January 2024.

In respect of the share options granted on 11 June 2015, one-third of the share options has been vested evenly on 11 June 2016, 11 June 2017 and 11 June 2018 and exercisable until 10 June 2025.

In respect of the share options granted on 13 July 2017, one-third of the share options shall be vested evenly on 13 July 2018, 13 July 2019 and 13 July 2020 and exercisable until 12 July 2027.

In respect of the share options granted on 4 July 2018, one-third of the share options shall be vested evenly on 4 July 2019, 4 July 2020 and 4 July 2021 and exercisable until 3 July 2028.

- 5. The weighted average closing price of the shares immediately before the date on which the options were exercised during the year was HK\$2.41.
- 6. The weighted average closing price of the shares immediately before the date on which the options were exercised during the year was HK\$2.39.

Share Award Scheme

The Company adopted the Share Award Scheme on 27 October 2011 (as amended on 30 October 2014 and 25 November 2015 subsequently) and shall be valid until 26 October 2021 unless otherwise terminated by the Board.

The purpose of the Share Award Scheme are (i) to recognise the contributions by certain employees and directors of any member of the Group and to give incentives in order to retain them for the continuing operation and development of the Group; and (ii) to attract suitable personnel for further development of the Group.

The maximum number of Shares which can be awarded under the Share Award Scheme is 10% of the Shares in issue as at the adoption date (i.e. 164,000,000 Shares), and the maximum number of the Shares which may be awarded to a grantee in the 12-month period up to and including the date of award shall not in aggregate exceed 1% of the Shares in issue on the adoption date (i.e. 16,400,000 Shares).

When a grantee has satisfied all vesting conditions, which might include performance, operating and financial targets and other criteria, as determined by the Board at the time of making the award and become entitled to the Shares forming the subject of the award, the trustee shall then transfer respective awarded Shares to that employee or director at no cost.

No payment to purchase Shares shall be made, and no instruction to acquire Shares shall be given, to the trustee of the Share Award Scheme where any Director is in possession of inside information in relation to the Company or where dealing in securities by Directors are prohibited under any codes or rules and applicable laws from time to time.

Before the Shares are transferred to the grantee, the voting rights and powers of any Shares held by the trustee shall be exercised by the trustee who shall abstain from voting.

As of 31 December 2018, the Company had awarded in aggregate of 126,619,000 Shares since 27 October 2011, representing 77.2% of the limit of the Share Award Scheme.

During the year, 34,804,000 Shares were awarded and 3,908,000 Shares were lapsed and 26,063,000 Shares were vested. As at 31 December 2018, 28,926,000 Shares were unvested. Details of the Share Award Scheme are set out in note 33 to the financial statements of this annual report.

Equity-Linked Agreements

Save as the Share Option Scheme as disclosed above, no equity-linked agreements that will or may result in the Company issuing Shares or that require the Company to enter into any agreements that will or may result in the Company issuing Shares were entered into by the Company during the year or subsisted at the end of the year.

Directors' Rights to Acquire Shares or Debenture

Save as the Share Option Scheme and the Share Award Scheme disclosed above, for the year ended 31 December 2018, none of the Company or any of its subsidiaries was a party to any arrangement to enable Directors to acquire benefits by means of acquisition of Shares in, or debt securities (including debentures) of, the Company or its associated corporations and none of the Directors, their spouses or children under the age of 18 had any rights to subscribe for equity or debt securities of the Company or its associated corporations, or had exercised any such rights.

Substantial Shareholders' Interests and Short Positions in Shares and Underlying Shares

So far as is known to any Director or chief executive of the Company, as at 31 December 2018, the following persons (not being a Director) who had interests or short positions in the Shares or underlying shares of the Company which had been disclosed to the Company under the provisions of Division 2 and 3 of Part XV of the SFO, or which were recorded in the register required to be kept by the Company under Section 336 of the SFO were as follows:—

Name of Shareholders	Capacity	Number of Shares (Long positions)	Percentage of Shares in issue (Note 2)
Guotai Junan Holdings Limited	Beneficial owner	5,119,508,800	66.35%
Guotai Junan Financial Holdings Limited (Note 1)	Interested in controlled corporation	5,119,508,800	66.35%
Guotai Junan Securities Company Limited	Interested in controlled corporation	5,119,508,800	66.35%

Notes:

- Guotai Junan Holdings Limited is a wholly-owned subsidiary of Guotai Junan Financial Holdings Limited, which in turn is a wholly-owned subsidiary of Guotai Junan Securities Company Limited and accordingly, Guotai Junan Financial Holdings Limited and Guotai Junan Securities Company Limited are deemed to be interested in these 5,119,508,800 Shares.
- 2. The percentage was calculated based on 7,715,673,090 Shares in issue on 31 December 2018.

Report of the Directors

Save as disclosed above, as at 31 December 2018, the Company has not been notified by any persons (other than the Directors or the chief executives of the Company) who had interests or short positions in the Shares or underlying shares of the Company which would fall to be disclosed to the Company under the provisions of Division 2 and 3 of Part XV of the SFO, or which were recorded in the register required to be kept by the Company under Section 336 of the SFO.

Continuing Connected Transactions

On 6 April 2016, the Company entered into a master services agreement ("2016 Master Services Agreement") with Guotai Junan Securities Company Limited ("GTJA"), a controlling shareholder of the Company, pursuant to which the Company and GTJA agreed that each of them may, and may procure the Company (and its members, collectively referred to as the "Group") and GTJA (and its members, collectively referred to as the "GTJA Group") respectively, to provide services of 1) brokerage transactions, 2) investment management and advisory service transactions, 3) consulting service transactions, and 4) corporate finance transactions, to each other in accordance with the terms of the 2016 Master Services Agreement for a term of 3 years from 1 January 2016 to 31 December 2018. The 2016 Master Services Agreement was superseded by the New Master Services Agreement during the year (as described herein below).

On 19 March 2018, the Company entered into a new master services agreement ("New Master Services Agreement") with GTJA, pursuant to which the Company and GJTA agreed that each of them may, and may procure the Group and GTJA Group respectively, to provide services of 1) brokerage transactions, 2) investment management and advisory services transactions, 3) consulting services transactions, 4) corporate finance transactions, and 5) investment and finance transactions, to each other in accordance with the terms of the New Master Services Agreement for a term of 3 years from 1 January 2018 to 31 December 2020. The annual caps and categories of services covered in the 2016 Master Services Agreement had been revised in the New Master Services Agreement to cater the business needs of the Company. As GTJA is a controlling shareholder of the Company and therefore is a connected person of the Company, the transactions contemplated under the New Master Services Agreement constitute continuing connected transactions of the Company and are expected to be of a recurrent nature and may occur on a regular and continuous basis in the ordinary and usual course of business of the Group. The transactions contemplated under the New Master Services Agreement are subject to reporting, announcement, annual review and independent Shareholders' approval requirement as one of the applicable percentage ratios exceeds 5% under the Listing Rules. The New Master Services Agreement and the transactions contemplated thereunder were approved by the independent Shareholders on 16 April 2018. For further details, please refer to circular dated 26 March 2018.

The Group and GTJA Group shall, from time to time during the term of the New Master Services Agreement, enter into separate operational agreements in respect of the provision of any services, provided that such operational agreements and their terms shall be subject to and shall not exceed the terms of the New Master Services Agreement.

The annual caps in respect of continuing connected transactions contemplated under the New Master Services Agreement for three financial years ended 31 December 2018, and ending 31 December 2019 and 2020 are shown as below:

		Financial year ended 31 December 2018 (HK\$ million)	Financial year ending 31 December 2019 (HK\$ million)	Financial year ending 31 December 2020 (HK\$ million)
An	nual caps in respect of income attributable to the Gro	up arising from:		
1	Brokerage services provided to GTJA Group	19	26	35
2	Investment management and advisory services provided			
	to GTJA Group	2	3	4
3	Consulting services provided to GTJA Group	2	2	2
4	Corporate finance services provided to GTJA Group	17	19	21
	Total	40	50	62
An	nual caps in respect of expenses incurred by the Group	arising from:		
1	Brokerage services from GTJA Group	20	23	25
2	Investment management and advisory services provided			
	by GTJA Group	18	34	59
3	Consulting services from of GTJA Group	29	38	51
4	Corporate finance services provided by GTJA Group	32	38	45
	Total	99	133	180

		Financial year ended 31 December 2018 (HK\$ billion)	Financial year ending 31 December 2019 (HK\$ billion)	Financial year ending 31 December 2020 (HK\$ billion)
	nual caps in respect of principal-to-principal investmen GTJA Group:	t and finance tra	nsactions between	the Group and
1	Bonds traded	2.7	3.6	4.1
2	Structured products sold by the Group	3.9	5.9	10.6
3	Structured products purchased by the Group	1.6	1.6	1.6
	Total	8.2	11.1	16.3

Report of the Directors

Details of the related party transactions undertaken by the Group in the normal course of business are set out in note 41 to the financial statements, some of those transactions constituted non-exempted continuing connected transactions under the Listing Rules, for which the Company has complied with applicable disclosure requirement in accordance with Chapter 14A of the Listing Rules.

The Independent Non-executive Directors have reviewed and confirmed that the aforesaid continuing connected transactions were entered into (i) in the ordinary and usual course of business of the Group; (ii) on normal commercial terms or better; and (iii) in accordance with the relevant agreements governing them on terms that are fair and reasonable and in the interests of the Shareholders as a whole.

The Directors engaged the auditor of the Company to report on the aforesaid continuing connected transactions in accordance with Hong Kong Standard on Assurance Engagement 3000 (Revised) "Assurance Engagements Other Than Audits or Reviews of Historical Financial Information" ("HKSAE 3000") and with reference to Practice Note 740 "Auditor's letter on Continuing Connected Transactions under the Hong Kong Listing Rules" ("PN740") issued by the Hong Kong Institute of Certified Public Accountants.

The auditor has reported to the Directors in accordance with HKSAE 3000 and with reference to PN740 that the transactions (i) had been approved by the Board of the Company; (ii) were in accordance with the pricing policies of the Company; (iii) had been entered into in accordance with the relevant agreements governing such transactions; and (iv) had not exceeded the relevant CAPs.

Disclosure Pursuant to Rule 13.21 of the Listing Rules

On 21 August 2017, the Company (as guarantor) and Guotai Junan (Hong Kong) Limited, a wholly-owned subsidiary of the Company (as borrower), entered into a facility agreement with a group of financial institutions (as lenders) (the "Lenders") in respect of a HK\$/US\$ dual currency revolving loan facility in an aggregate amount equal to HK\$8,000 million (the "Loan") for a term of 3 years (the "Facility Agreement"). Under the Facility Agreement, it will be an event of default if Guotai Junan Securities Co., Ltd., the controlling shareholder of the Company, is not, or ceases (directly or indirectly) to be the single largest legal and beneficial holder of Shares or does not, or cease to, control the Company. In case of an event of default occurred, the Lenders may, by notice to borrower: (i) cancel all or part of the Loan; and/or (ii) declare all or part of the Loan, together with accrued interest, and all other amounts accrued or outstanding under the Facility Agreement be immediately due and payable; and/or (iii) declare that all or part of the Loan become payable on demand.

Use of Placing Proceeds

To obtain further capital for the Group's business development, on 29 January 2018, the Company placed a total of 700,000,000 ordinary Shares held by Guotai Junan Holdings Limited ("GJH"), the controlling shareholder of the Company, to not less than six independent third party placees at a placing price of HK\$2.85 per Share under the top-up placing, and then on 6 February 2018, the Company allotted and issued a total of 700,000,000 new ordinary Shares to GJH at a subscription price of HK\$2.85 per Share (the "Subscription Price") under the general mandate (the "Placing"). The net proceeds from the Placing received by the Company were approximately HK\$1,987 million, equivalent to a net Subscription Price of approximately HK\$2.84 per Share. The closing price of the Shares was HK\$3.09 per Share as quoted on the Stock Exchange on 23 January 2018, being the last full trading day immediately prior to the signing of the documents in connection with the Placing.

As at 31 December 2018, the net proceeds of the Placing had been utilised as follows:

	Amount of net proceeds (HK\$ million)	Amount utilized as at 31 December 2018 (HK\$ million)
General working capital	1,987	_
- Market making and investment in debt securities	_	1,550
- Loans and advances to customers		437
Total	1,987	1,987

Permitted Indemnity

Subject to the CO and under the Articles of Association, every Director is entitled to be indemnified out of the assets of the Company against all losses and liabilities which he or she may sustain or incur in or about the execution or discharge of his or her duties and/or the exercise of his or her powers and/or otherwise in connection with his or her duties, powers or office. In addition, the Company has maintained appropriate directors and officers liability insurance in respect of relevant legal actions against the Directors and officers.

Sufficiency of Public Float

Based on information that is publicly available to the Company and within the knowledge of the Directors, at least 25% of the total number of issued Shares was held by the public throughout the year ended 31 December 2018 and up to the date of this report.

Corporate Governance

The Company's corporate governance principles and practices are set out in the Corporate Governance Report on pages 90 to 101 of this report.

Compliance with Laws and Regulations

The major laws and regulations that have a significant impact on the Group's business include the CO, the SFO, the Antimoney Laundering and Counter-terrorist Financing (Financial Institutions) Ordinance (Cap. 615 of the Laws of Hong Kong) and the Listing Rules. Throughout the year of 2018 and as at the date of this report, as far as the Board and management are aware, there was no material breach of, or non-compliance with, the applicable laws and regulations by the Group that has a significant impact on its businesses and operations.

Report of the Directors

Environmental, Social and Corporate Responsibility

The Group is committed to discharging its corporate social responsibility and enhancing its ability on environmental, social and governance issues. In order to preserve our environment, we have consistently implemented different measures in day-to-day business and we are granted with the "Green Office and Eco-Healthy Workplace" label.

The participation of stakeholders is essential for the development of the Group. The Group has attached great importance to the expectations and needs of various stakeholders and strengthened the existing communication mechanism. This year, we have engaged an independent consultant to collect advices from our stakeholders (such as employees, clients, service providers, business partners, non-profit organizations and general public) by way of online survey. For details, please refer to the "2018 Environmental, Social and Governance Report" to be issued by the Company.

Auditors

The consolidated financial statements of the Group for the year ended 31 December 2018 have been audited by Ernst & Young, who will retire, and being eligible and offer themselves for re-appointment at the forthcoming AGM.

By order of the Board Dr. YIM Fung, JP Chairman

Hong Kong, 18 March 2019

Corporate Information

Board of Directors

Executive Directors

Dr. YIM Fung (Chairman)

Mr. WONG Tung Ching

Ms. QI Haiying

Mr. LI Guangjie

Non-executive Directors

Dr. XIE Lebin

Mr. LIU Yiyong

Independent Non-executive Directors

Dr. FU Tingmei

Dr. SONG Ming

Mr. TSANG Yiu Keung

Professor CHAN Ka Keung Ceajer

(appointed on 22 August 2018)

Members of Audit Committee

Mr. TSANG Yiu Keung (Chairman)

Dr. FU Tingmei

Dr. SONG Ming

Professor CHAN Ka Keung Ceajer

(appointed on 14 December 2018)

Members of Remuneration Committee

Dr. FU Tingmei (Chairman)

Dr. SONG Ming

Mr. TSANG Yiu Keung

Dr. XIE Lebin

Professor CHAN Ka Keung Ceajer

(appointed on 14 December 2018)

Members of Nomination Committee

Dr. SONG Ming (Chairman)

Dr. YIM Fung

Mr. TSANG Yiu Keung

Professor CHAN Ka Keung Ceajer

(appointed on 14 December 2018)

Members of Risk Committee

Dr. YIM Fung (Chairman)

Ms. QI Haiying

Dr. FU Tingmei

Dr. SONG Ming

Mr. TSANG Yiu Keung

Mr. LIU Yiyong

Professor CHAN Ka Keung Ceajer

(appointed on 14 December 2018)

Company Secretary

Ms. FENG Zheng Yao Helen

Registered Office

27/F, Low Block

Grand Millennium Plaza

No. 181 Queen's Road Central

Hong Kong

Auditors

Ernst & Young

Certified Public Accountants

Share Registrar

Computershare Hong Kong Investor Services Limited

17M Floor, Hopewell Centre

No. 183 Queen's Road East

Wanchai, Hong Kong

Principal Bankers

Bank of China (Hong Kong) Limited

Standard Chartered Bank (Hong Kong) Limited

The Hongkong and Shanghai Banking Corporation Limited

Stock Code

The Stock Exchange of

Hong Kong Limited

Bloomberg

1788 HK

01788

Reuters

1788.HK

ISIN

HK0000065869

SEDOL

B3W1335 HK

Company's Website

www.gtjai.com

Investor Relations Contact

enquiry@gtjas.com.hk



Financial Statements 財務報表



Ernst & Young 22/F, CITIC Tower 1 Tim Mei Avenue Central, Hong Kong 安永會計師事務所 香港中環添美道1號 中信大廈22樓 Tel 電話: +852 2846 9888 Fax 傳真:+852 2868 4432

ey.com

TO THE MEMBERS OF

GUOTAI JUNAN INTERNATIONAL HOLDINGS LIMITED

(Incorporated in Hong Kong with limited liability)

Opinion

We have audited the consolidated financial statements of Guotai Junan International Holdings Limited (the "Company") and its subsidiaries (the "Group") set out on pages 129 to 288, which comprise the consolidated statement of financial position as at 31 December 2018, and the consolidated statement of profit or loss and other comprehensive income, the consolidated statement of changes in equity and the consolidated statement of cash flows for the year then ended, and notes to the consolidated financial statements, including a summary of significant accounting policies.

In our opinion, the consolidated financial statements give a true and fair view of the consolidated financial position of the Group as at 31 December 2018, and of its consolidated financial performance and its consolidated cash flows for the year then ended in accordance with Hong Kong Financial Reporting Standards ("HKFRSs") issued by the Hong Kong Institute of Certified Public Accountants ("HKICPA") and have been properly prepared in compliance with the Hong Kong Companies Ordinance.

Basis for opinion

We conducted our audit in accordance with Hong Kong Standards on Auditing ("HKSAs") issued by the HKICPA. Our responsibilities under those standards are further described in the *Auditor's responsibilities for the audit of the consolidated financial statements* section of our report. We are independent of the Group in accordance with the HKICPA's *Code of Ethics for Professional Accountants* (the "Code"), and we have fulfilled our other ethical responsibilities in accordance with the Code. We believe that the audit evidence we have obtained is sufficient and appropriate to provide a basis for our opinion.

致國泰君安國際控股有限公司成員:

(於香港註冊成立的有限公司)

意見

我們已審計列載於第129頁至第288頁的國泰君安國際控股有限公司(「貴公司」及其附屬公司(以下統稱「貴集團」)的綜合財務報表,此綜合財務報表包括於二次一日的綜合財務以上年度的綜合損益及其他全面收益表,以及綜合財務報表附註,包括主要會計政策概要。

我們認為,該等綜合財務報表已根據香港會計師公會頒佈的《香港財務報告準則》真實而中肯地反映了貴集團於二零一八年十二月三十一日的綜合財務狀況及截至該日止年度的綜合財務表現及綜合現金流量,並已遵照香港《公司條例》妥為擬備。

意見的基礎

我們已根據香港會計師公會頒佈的《香港審計準則》進行審計。我們在該等準則下承擔的責任已在本報告「核數師就計綜合財務報表承擔的責任」部分會領述。根據香港會計師公會獨一步闡述。根據香港會計師公會稱「守則」),我們獨立於貴集團,並已履行守則」),我們獨立於貴集團,並已履行守則則中的其他專業道德責任。我們相當地為我們所獲得的審計意見提供基礎。

Key audit matters

Key audit matters are those matters that, in our professional judgement, were of most significance in our audit of the consolidated financial statements of the current period. These matters were addressed in the context of our audit of the consolidated financial statements as a whole, and in forming our opinion thereon, and we do not provide a separate opinion on these matters. For each matter below, our description of how our audit addressed the matter is provided in that context.

We have fulfilled the responsibilities described in the *Auditor's responsibilities* for the audit of the consolidated financial statements section of our report, including in relation to these matters. Accordingly, our audit included the performance of procedures designed to respond to our assessment of the risks of material misstatement of the consolidated financial statements. The results of our audit procedures, including the procedures performed to address the matters below, provide the basis for our audit opinion on the accompanying consolidated financial statements.

關鍵審計事項

關鍵審計事項是根據我們的專業判斷,認為對本期綜合財務報表的審計最為重要的事項。這些事項是在對綜合財務報表整體進行審計並形成意見的背景下進行處理的,我們不對這些事項提供單獨的意見。我們對下述每一事項在審計中是如何應對的描述也以此為背景。

我們已經履行了本報告「核數師就審計綜合財務報表承擔的責任」部分闡述的的責任,包括與這些關鍵審計事項相關的責任。相應地,我們的審計工作包括與兩份的綜合財務報表重大錯誤內方。我們執行的實際的結果,包括應對下述關鍵審計程序的結果,包括應對下述關鍵審計項所執行的程序,為綜合財務報表整體發表審計意見提供了基礎。

Key audit matter 關鍵審計事項

Impairment assessment on loans and advances to customers 給予客戶的貸款及墊款的減值評估

As at 31 December 2018, gross loan and advances to customers and its related impairment allowance amounted to HK\$12,851 million and HK\$575 million respectively. Impairment allowance for credit exposures at Stage 3 amounted to HK\$562 million.

於二零一八年十二月三十一日,給予客戶的貸款及墊款 總額及相關減值撥備分別為12,851百萬港元及575百萬 港元。第3階段信貸風險減值撥備為562百萬港元。 How our audit addressed the key audit matter 關鍵審計事項在審計中是如何應對的

We obtained an understanding of the Group's credit risk management and practices, and assessed the Group's impairment provisioning policy in accordance with the requirements of HKFRS 9, including an evaluation of management judgement on i) the level of disaggregation of portfolios for impairment assessment; ii) the use of reasonable and supportable credit risk information that is available without undue cost or effort; and iii) the staging criteria for determining if a significant increase in credit risk has occurred.

我們已了解貴集團的信貸風險管理及慣例,並根據香港財務報告準則第9號的規定評估貴集團的減值撥備政策,包括評估以下方面的管理層判斷:i)用於兼職評估的投資組合的分列水平;ii)於不造成不必要成本或負擔的前提下使用合理及支持性信貸風險資料;及iii)釐定信貸風險是否大幅增加的階段劃分標準。

Key audit matters (continued)

關鍵審計事項(續)

Key audit matter 關鍵審計事項

How our audit addressed the key audit matter 關鍵審計事項在審計中是如何應對的

Impairment assessment on loans and advances to customers (continued) 給予客戶的貸款及墊款的減值評估(續)

The assessment of impairment for loans and advances to customers and accounts receivable involves significant management judgements and estimates on the amount of expected credit loss at the reporting date.

給予客戶的貸款及墊款及應收款項的減值評估涉及管理層對報告日期已產生的虧損金額作出重大判斷及估計。

At each reporting date, the Group assesses whether there has been a significant increase in credit risk since initial recognition by comparing the risk of default occurring over the expected life between the reporting date and the date of initial recognition. The Group considers reasonable and supportable information that is relevant and available without undue cost or effort for this purpose. This includes quantitative and qualitative information and also, forward-looking analysis.

於報告日期,貴集團比較報告日期與初始確認日期的預計年期內違約風險,以此評估信貸風險是否自初始確認以來已大幅增加。為此目的,貴集團於不造成不必要成本或負擔的前提下,考慮相關並可得的合理及支持性資料,括定量及定性資料,以及前瞻性分析。

For assessment of impairment allowance as of 31 December 2018:

就二零一八年十二月三十一日的減值撥備評估而言:

- We tested the appropriateness of the Group's determination of significant increase in credit risk and the basis for classification of exposures into the 3 stages. Our testing included the checking to loan overdue information, loan-to-value percentage or other related information, and considering the stage classification determined by the Group;
- 我們已測試貴集團釐定信貸風險大幅增加及將敞口劃分為第3階段的基準的適當性。我們的測試包括核對貸款逾期資料、貸款與價值百分百或其他相關資料,以及考慮貴集團釐定的階段分類;
- For loans and advances to customers classified at stage 1, we evaluated the Group's estimation methodology of expected credit losses, and checked the parameters to external data sources where available, including the price volatility of selected underlying collateral used in multiple scenario analysis;
- 就分類為第1階段的給予客戶的貸款及墊款而言, 我們已評估貴集團的預期信用損失估計方法,並 將相關參數與可得的外部數據來源進行核對,包 括多重情境分析所使用的選定相關抵押品的價格 波幅;
- For loans and advances to customers classified at stage 3, in assessing the impairment allowance made by the Group, we checked the valuation of the collateral and other sources of cash flows, and developed a reasonable range of expected cash shortfall for comparison with the Group's assessment.
- 就分類為第3階段的給予客戶的貸款及墊款而言, 於評估貴集團作出的減值撥備時,我們已核對抵 押品的估值及現金流量的其他來源,並得出預期 現金缺額的合理範圍,以與貴集團的評估進行比 較。

We also evaluated the Group's disclosures in relation to credit risk in note 16 and note 42 to the consolidated financial statements.

我們亦已評估綜合財務報表附註16及附註42所載貴集 團有關信貸風險的披露資料。

Key audit matters (continued)

關鍵審計事項(續)

Key audit matter 關鍵審計事項

How our audit addressed the key audit matter 關鍵審計事項在審計中是如何應對的

Valuation of financial instruments 金融工具的估值

The Group has applied valuation techniques to determine the fair value of financial instruments that are not quoted in active markets. These valuation techniques, in particular those that include significant unobservable inputs, involve significant management judgements and assumptions.

貴集團運用估值方法釐定並無活躍市場報價的金融工 具的公平值。該等估值方法(尤其是包含重大無法觀察 參數者)涉及重大管理層判斷及假設。

As at 31 December 2018, the Group's financial assets and liabilities measured at fair value and categorised within Level 3 amounted to HK\$5,919 million and HK\$6,342 million respectively, representing 12% and 23% of the Group's financial assets and liabilities measured at fair value.

於二零一八年十二月三十一日,貴集團按公平值計量並 分類為第3級的金融資產及負債分別達5,919百萬港元及 6,342百萬港元,分別佔貴集團按公平值計量金融資產 及負債的12%及23%。 We obtained an understanding of the Group's policy on the valuation of financial instruments, including independent price verification, independent model validation and approval.

我們已了解貴集團有關金融工具估值的政策,包括獨立 價格核實、獨立模型驗證及審批。

We focused on the valuation methodologies and assumptions of financial instruments that were classified as Level 3 in the fair value hierarchy. We involved our valuation specialists in evaluating the valuation techniques, inputs and assumptions through comparison with the valuation techniques that are commonly used in the market, the validation of observable inputs using external market data, and comparison with valuation outcomes obtained from a number of pricing sources.

我們主要關注分類為第3級公平值等級的金融工具的估值方法及假設。我們委派估值專家,透過對比市場常用的估值方法、利用外部市場數據驗證可觀察參數及對比從多個定價來源獲得的估值結果,評估估值方法、參數及假設。

We have also assessed the adequacy of the Group's disclosure on the fair value hierarchy and related disclosures in note 42 to the consolidated financial statements.

我們亦已評估貴集團有關公平值等級的披露及綜合財務報表附註42的相關披露是否充分。

Other information included in the Annual Report

The directors of the Company are responsible for the other information. The other information comprises the information included in the Annual Report, other than the consolidated financial statements and our auditor's report thereon.

Our opinion on the consolidated financial statements does not cover the other information and we do not express any form of assurance conclusion thereon.

In connection with our audit of the consolidated financial statements, our responsibility is to read the other information and, in doing so, consider whether the other information is materially inconsistent with the consolidated financial statements or our knowledge obtained in the audit or otherwise appears to be materially misstated. If, based on the work we have performed, we conclude that there is a material misstatement of this other information, we are required to report that fact. We have nothing to report in this regard.

Responsibilities of the directors for the consolidated financial statements

The directors of the Company are responsible for the preparation of the consolidated financial statements that give a true and fair view in accordance with HKFRSs issued by the HKICPA and the Hong Kong Companies Ordinance, and for such internal control as the directors determine is necessary to enable the preparation of consolidated financial statements that are free from material misstatement, whether due to fraud or error.

In preparing the consolidated financial statements, the directors of the Company are responsible for assessing the Group's ability to continue as a going concern, disclosing, as applicable, matters related to going concern and using the going concern basis of accounting unless the directors of the Company either intend to liquidate the Company or to cease operations or have no realistic alternative but to do so.

The directors of the Company are assisted by the Audit Committee in discharging their responsibilities for overseeing the Group's financial reporting process.

刊載於年度報告內其他信息

董事需對其他信息負責。其他信息包括 刊載於年度報告內的信息,但不包括綜 合財務報表及我們的核數師報告。

我們對綜合財務報表的意見並不涵蓋其 他信息,我們亦不對該等其他信息發表 任何形式的鑒證結論。

結合我們對綜合財務報表的審計,我們 的責任是閱讀其他信息,在此過程中,考 慮其他信息是否與綜合財務報表或我們在審計過程中所瞭解的情況存在重大錯誤陳述的情況。 基於我們已執行的工作,如果我們認認 其他信息存在重大錯誤陳述,我們需要 其他信息存在重方面,我們沒有任何 報告。

董事就綜合財務報表須承擔的 責任

董事須負責根據香港會計師公會頒佈的《香港財務報告準則》及香港《公司條例》擬備真實而中肯的綜合財務報表,並對其認為為使綜合財務報表的擬備不存在由於欺詐或錯誤而導致的重大錯誤陳述所需的內部控制負責。

在擬備綜合財務報表時,貴公司董事負責評估貴集團持續經營的能力,並在適用情況下披露與持續經營有關的事項,以及使用持續經營為會計基礎,除非貴公司董事有意將貴公司清盤或停止經營,或別無其他實際的替代方案。

審計委員會協助貴公司董事履行職責, 監督貴集團的財務報告過程。

Auditor's responsibilities for the audit of the consolidated financial statements

Our objectives are to obtain reasonable assurance about whether the consolidated financial statements as a whole are free from material misstatement, whether due to fraud or error, and to issue an auditor's report that includes our opinion. Our report is made solely to you, as a body, in accordance with section 405 of the Hong Kong Companies Ordinance, and for no other purpose. We do not assume responsibility towards or accept liability to any other person for the contents of this report.

Reasonable assurance is a high level of assurance, but is not a guarantee that an audit conducted in accordance with HKSAs will always detect a material misstatement when it exists. Misstatements can arise from fraud or error and are considered material if, individually or in the aggregate, they could reasonably be expected to influence the economic decisions of users taken on the basis of these consolidated financial statements.

As part of an audit in accordance with HKSAs, we exercise professional judgement and maintain professional scepticism throughout the audit. We also:

- Identify and assess the risks of material misstatement of the consolidated financial statements, whether due to fraud or error, design and perform audit procedures responsive to those risks, and obtain audit evidence that is sufficient and appropriate to provide a basis for our opinion. The risk of not detecting a material misstatement resulting from fraud is higher than for one resulting from error, as fraud may involve collusion, forgery, intentional omissions, misrepresentations, or the override of internal control.
- Obtain an understanding of internal control relevant to the audit in order to design audit procedures that are appropriate in the circumstances, but not for the purpose of expressing an opinion on the effectiveness of the Group's internal control.
- Evaluate the appropriateness of accounting policies used and the reasonableness of accounting estimates and related disclosures made by the directors.

核數師就審計綜合財務報表承 擔的責任

我們的目標,是對綜合財務報表整體是否不存在由於欺詐或錯誤而導致的重大錯誤陳述取得合理保證,並出具包括我們意見的核數師報告。我們遵照香港《公司條例》第405條僅對全體成員作出報告,除此以外,本報告並無其他用途。我們不會就核數師報告的內容向任何其他人十負上或承擔任何責任。

合理保證是高水平的保證,但不能保證 按照《香港審計準則》進行的審計,在某 一重大錯誤陳述存在時總能發現。錯誤 陳述可以由欺詐或錯誤引起,如果會 預期它們單獨或滙總起來可能影響綜合 財務報表使用者依賴綜合財務報表所作 出的經濟決定,則有關的錯誤陳述可被 視作重大。

在根據《香港審計準則》進行審計的過程中,我們運用了專業判斷,保持了專業懷疑態度。我們亦:

- 瞭解與審計相關的內部控制,以設計於有關情況下適當的審計程序,但目的並非對貴集團內部控制的有效性發表意見。
- 評價董事所採用會計政策的恰當性 及作出會計估計和相關披露的合理 性。

Auditor's responsibilities for the audit of the consolidated financial statements (continued)

- Conclude on the appropriateness of the directors' use of the going concern basis of accounting and, based on the audit evidence obtained, whether a material uncertainty exists related to events or conditions that may cast significant doubt on the Group's ability to continue as a going concern. If we conclude that a material uncertainty exists, we are required to draw attention in our auditor's report to the related disclosures in the consolidated financial statements or, if such disclosures are inadequate, to modify our opinion. Our conclusions are based on the audit evidence obtained up to the date of our auditor's report. However, future events or conditions may cause the Group to cease to continue as a going concern.
- Evaluate the overall presentation, structure and content of the consolidated financial statements, including the disclosures, and whether the consolidated financial statements represent the underlying transactions and events in a manner that achieves fair presentation.
- Obtain sufficient appropriate audit evidence regarding the financial information of the entities or business activities within the Group to express an opinion on the consolidated financial statements. We are responsible for the direction, supervision and performance of the group audit. We remain solely responsible for our audit opinion.

We communicate with the Audit Committee regarding, among other matters, the planned scope and timing of the audit and significant audit findings, including any significant deficiencies in internal control that we identify during our audit.

We also provide the Audit Committee with a statement that we have complied with relevant ethical requirements regarding independence and to communicate with them all relationships and other matters that may reasonably be thought to bear on our independence, and where applicable, related safeguards.

核數師就審計綜合財務報表承 擔的責任(續)

- 評價綜合財務報表的整體列報方式、結構和內容,包括披露,以及綜合財務報表是否中肯反映交易和事項。
- 就貴集團內實體或業務活動的財務信息獲取充足、適當的審計憑證, 以便對綜合財務報表發表意見。我們負責貴集團審計的方向、監督和執行。我們為審計意見承擔全部責任。

除其他事項外,我們與審計委員會溝通 了計劃的審計範圍、時間安排、重大審 計發現等,包括我們在審計中識別出內 部控制的任何重大缺陷。

我們還向審計委員會提交聲明,說明我們已符合有關獨立性的相關專業道德要求,並與他們溝通有可能合理地被認為會影響我們獨立性的所有關係和其他事項,以及在適用的情況下,相關的防範措施。

Auditor's responsibilities for the audit of the consolidated financial statements (continued)

From the matters communicated with the Audit Committee, we determine those matters that were of most significance in the audit of the consolidated financial statements of the current period and are therefore the key audit matters. We describe these matters in our auditor's report unless law or regulation precludes public disclosure about the matter or when, in extremely rare circumstances, we determine that a matter should not be communicated in our report because the adverse consequences of doing so would reasonably be expected to outweigh the public interest benefits of such communication.

The engagement partner on the audit resulting in this independent auditor's report is Kwong Chun Kit.

Certified Public Accountants Hong Kong 18 March 2019

核數師就審計綜合財務報表承 擔的責任(續)

從與審計委員會溝通的事項中,我們確定哪些事項對本期綜合財務報表項。因而構成關鍵審計事項,因而構成關鍵審計事項,除主律法規不允許公開披露這些事預,除非法律法規不允許公別下,如果合理預期,在極端罕見的情況下,如果合理預期後不在極端罕見的情況下,如果合理預過產生的公眾利益,我們決定不應在報告中溝通該事項。

出具本獨立核數師報告的審計項目合夥 人是鄺俊傑。

執業會計師 香港 二零一九年三月十八日

Consolidated Statement of Profit or Loss and Other Comprehensive Income 綜合損益及其他全面收益表

Year ended 31 December 2018 截至二零一八年十二月三十一日止年度

		Notes 附註	2018 二零一八年 HK\$'000 千港元	2017 二零一七年 HK\$'000 千港元
Revenue	收益	5	3,012,208	3,132,393
Other income Revenue and other income Staff costs Commission to account executives Depreciation Other operating expenses Operating profit Finance costs	其他收入 收益及其他收入 員工成本 客戶主任佣金 折舊 其他經營開支 經營溢利 融資成本	6	3,932 3,016,140 (642,853) (68,894) (36,541) (584,508) 1,683,344 (713,754)	2,399 3,134,792 (676,031) (61,947) (38,736) (405,196) 1,952,882 (393,770)
Profit before tax Income tax expense	除税前溢利 所得税開支	8 9	969,590 (134,098)	1,559,112 (223,073)
Profit for the year Other comprehensive income for the year, net of tax — Exchange difference on translation of	年內溢利 年內其他全面收益, 扣除税項 - 外匯匯兑		835,492	1,336,039
foreign exchange Total comprehensive income for the year	差額 年內全面收益 總額		294 835,786	(1,548) 1,334,491
Profit for the year attributable to: Owners of the parent: — Holders of ordinary shares — Holders of other equity instrument Non-controlling interests	應佔年內溢利 : 母公司擁有人 — 普通股持有人 — 其他權益工具 持有人 非控股權益		848,651 796,835 51,816 (13,159)	1,333,336 1,228,174 105,162 2,703
			835,492	1,336,039
Total comprehensive income for the year attributable to: Owners of the parent - Holders of ordinary shares - Holders of other equity	應佔年內全面收益 總額: 母公司擁有人 — 普通股持有人 — 其他權益工具		848,945 797,129	1,331,788 1,226,626
instrument	持有人		51,816	105,162
Non-controlling interests	非控股權益		(13,159)	2,703
Earnings per share attributable to ordinary equity holders of the parent — Basic (in HK cents)	母公司普通股股東 應佔每股盈利 - 基本(以港仙計)	11(a)	835,786	1,334,491
Diluted (in HK cents)	- 攤薄(以港仙計)	11(b)	10.5	17.6

Consolidated Statement of Financial Position 綜合財務狀況表

As at 31 December 2018 於二零一八年十二月三十一日

			2018	2017
			二零一八年	二零一七年
		Notes	HK\$'000	HK\$'000
		附註	千港元	千港元
Non-current assets	非流動資產			
Property, plant and equipment	物業、廠房及設備	12	471,644	480,006
Intangible assets	無形資產	13	3,195	2,823
Other assets	其他資產	14	5,531	13,174
Deferred tax assets	遞延税項資產	15	129,807	50,745
Loans and advances to customers	給予客戶的貸款及墊款	16	2,338,830	29,918
Total non-current assets	非流動資產總額		2,949,007	576,666
Current assets	流動資產			
Loans and advances to customers	給予客戶的貸款及墊款	16	9,936,545	15,553,655
Accounts receivable	應收款項	18	5,347,223	4,347,402
Prepayments, deposits and	預付款項、按金及			
other receivables	其他應收款項	19	322,421	120,252
Financial assets at fair value through	按公平值計入損益的			
profit or loss	金融資產	20	47,861,469	37,170,762
 Financial assets held for trading and 	- 持作買賣及投資的			
investments	金融資產		15,019,421	8,924,271
 Financial assets products 	- 金融資產產品		32,842,048	28,246,491
Derivative financial instruments	衍生金融工具	21	76,832	110,461
Receivable from reverse repurchase	反向回購協議			
agreements	應收款項	22	3,109,006	1,513,177
Tax recoverable	可收回税項		6,131	7,495
Client trust bank balances	客戶信託銀行結餘	23	14,319,985	12,348,012
Cash and cash equivalents	現金及現金等價物	23	4,105,672	2,212,502
Total current assets	流動資產總額		85,085,284	73,383,718

Consolidated Statement of Financial Position 綜合財務狀況表

As at 31 December 2018 於二零一八年十二月三十一日

		Notes 附註	2018 二零一八年 HK\$'000 千港元	2017 二零一七年 HK\$'000 千港元
Current liabilities	流動負債			
Accounts payable	應付款項	24	(18,883,841)	(16,952,250)
Other payables and	其他應付款項及			
accrued liabilities	應計負債	25	(537,400)	(473,094)
Derivative financial instruments	衍生金融工具	21	(23,620)	(27,722)
Bank borrowings	銀行借款	26	(9,441,083)	(13,781,721)
Debt securities in issue	已發行債務證券	27	(25,999,272)	(16,363,891)
At amortised cost	- 按攤銷成本		(6,721,259)	(5,885,015)
 Designated at fair value through 	- 指定按公平值			
profit or loss	計入損益		(19,278,013)	(10,478,876)
Financial liabilities at fair value through	按公平值計入損益的			
profit or loss	金融負債	28	(8,413,380)	(9,008,776)
Obligations under repurchase agreements	回購協議債項	29	(13,156,517)	(6,244,957)
Tax payable	應付税項		(67,159)	(94,899)
Total current liabilities	流動負債總額		(76,522,272)	(62,947,310)
Net current assets	流動資產淨值		8,563,012	10,436,408
Total assets less current liabilities	資產總值減流動負債		11,512,019	11,013,074
Non-current liabilities	非流動負債			
Deferred tax liabilities	遞延税項負債	15	_	(21,648)
			_	(21,648)
Net assets	資產淨值		11,512,019	10,991,426

Consolidated Statement of Financial Position 綜合財務狀況表

As at 31 December 2018 於二零一八年十二月三十一日

		Notes 附註	2018 二零一八年 HK\$'000 千港元	2017 二零一七年 HK\$'000 千港元
Equity	權益			
Share capital	股本	31	8,125,856	6,118,060
Other reserve	其他儲備	35	(1,236,460)	(1,236,460)
Currency translation reserve	貨幣換算儲備		(655)	(949)
Share-based compensation	以股份為基礎的			
reserve	補償儲備		66,186	64,973
 Share option reserve 	- 購股權儲備	32	37,816	40,769
 Share award reserve 	- 股份獎勵儲備	33	28,370	24,204
Shares held under the	股份獎勵計劃項下			
share award scheme	持有的股份	34	(142,051)	(181,281)
Retained profits	保留溢利		4,019,055	3,843,743
Equity attributable to holders of	 普通股持有人			
the ordinary shares	應佔權益		10,831,931	8,608,086
Equity attributable to holders of	其他權益工具持有人			, ,
other equity instrument	應佔權益	30	350,784	2,346,794
Equity attributable to	 母公司擁有人			
owners of the parent	應佔權益		11,182,715	10,954,880
Non-controlling interests	非控股權益		329,304	36,546
Total equity	權益總額		11,512,019	10,991,426

Dr. YIM Fung 閻峰博士 Director 董事 Mr. LI Guangjie 李光杰先生 Director 董事

Consolidated Statement of Changes in Equity 綜合權益變動表

Year ended 31 December 2018 截至二零一八年十二月三十一日止年度

				Equ		ible to owner 司擁有人應任	rs of the pare ち權益	nt				
		Share capital	Other reserve	Currency translation reserve	Share option reserve	Share award reserve	Shares held under the share award scheme 股份獎勵	Retained profits	Other equity instrument	Total	Non- controlling interests	Total equity
		股本 HK\$'000 千港元	其他儲備 HK\$'000 千港元	貨幣換算 儲備 HK\$'000 千港元	購股權 儲備 HK\$'000 千港元	股份獎勵 儲備 HK\$'000 千港元	計劃項下 持有的 股份 HK\$'000 千港元	保留溢利 HK\$'000 千港元	其他 權益工具 HK\$'000 千港元	總計 HK\$'000 千港元	非控股 權益 HK\$'000 千港元	權益 總額 HK\$'000 千港元
Balance at	於二零一七年		,				,					
1 January 2017 HKFRS 9 adjustment on retained earnings	一月一日的結餘 根據香港財務報告 準則第9號對 保留盈利的調整	6,054,025	(1,236,460)	599	48,266	40,636	(214,323)	3,482,455	2,346,685	10,521,883	11,951	10,533,834
Total comprehensive income for the year	年內全面收益總額	_	_	(1,548)	_	_	_	1,228,174	105,162	1,331,788	2,703	1,334,491
Capital contribution from minority	少數股東權益注資	_	_	(1,010)	_	_	_	-	-	-	21,892	21,892
Recognition of equity-settled share-based payments	確認以權益計算以股份為基礎的付款										21,002	21,002
(Notes 32 and 33) Purchase of shares held under the share award scheme	(附註32及33) 購買股份獎勵計劃 項下持有的股份	-	-	-	7,611	70,801	-	-	-	78,412	-	78,412
(Notes 33 and 34) Vesting of shares for	(附註33及34) 股份獎勵計劃	-	-	-	-	-	(72,786)	-	-	(72,786)	-	(72,786)
the share award scheme (Notes 33 and 34) Shares issued upon exercise of	歸屬股份 (附註33及34) 購股權計劃項下行使	-	-	-	-	(87,233)	105,828	(23,430)	-	(4,835)	-	(4,835)
share options under the share option scheme (Notes 31 and 32)	購股權而發行 的股份 (附註31及32)	64,035	_	_	(15,108)	_	_	_	_	48,927	_	48,927
Perpetual securities distribution Final dividend for 2016	永續證券分派 支付二零一六年末期	-	-	-	_	-	-	-	(105,053)	(105,053)	-	(105,053)
(Note 10) Interim dividend for 2017	股息(附註10) 支付二零一七年中期	-	-	-	-	-	-	(311,380)	-	(311,380)	-	(311,380)
(Note 10) Balance at 31 December 2017 and at 1 January 2018	股息(附註10) 於二零一七年 十二月三十一日及	-	-	-	-	-	-	(311,803)	-	(311,803)	-	(311,803)
	二零一八年 一月一日的結餘	6,118,060	(1,236,460)	(949)	40,769	24,204	(181,281)	3,843,743	2,346,794	10,954,880	36,546	10,991,426

133

Consolidated Statement of Changes in Equity 綜合權益變動表

Year ended 31 December 2018 截至二零一八年十二月三十一日止年度

			Equity attributable to owners of the parent 母公司擁有人應佔權益									
		Share capital	Other reserve	Currency translation reserve	Share option reserve		Shares held under the share award scheme 股份獎勵	Retained profits	Other equity instrument	Total	Non- controlling interests	Total equity
		股本 HK \$' 000 千港元	其他儲備 HK\$'000 千港元	貨幣換算 儲備 HK\$'000 千港元	購股權 儲備 HK\$'000 千港元	股份獎勵 儲備 HK\$'000 千港元	計劃項下 持有的 股份 HK\$'000 千港元	保留溢利 HK \$ '000 千港元	其他權益 工具 HK \$ '000 千港元	總計 HK \$ '000 千港元	非控股 權益 HK\$'000 千港元	權益 總額 HK\$'000 千港元
Balance at 31 December 2017 and at 1 January 2018	於二零一七年 十二月三十一日及 二零一八年											
Total comprehensive income for the year	一月一日的結餘 年內全面收益總額	6,118,060	(1,236,460)	(949) 294	40,769	24,204	(181,281)	3,843,743 796,835	2,346,794 51,816	10,954,880 848.945	36,546 (13,159)	10,991,426 835,786
Shares issued upon placement	配售股份而發行的	1 000 040		201				7 30,033	31,010	,.		
of shares (Note 31) Capital contribution from minority	股份(附註31) 少數股東權益	1,992,848	_	_	_	_	_	_	_	1,992,848	_	1,992,848
interests	注資	-	-	-	-	-	-	-	-	-	305,917	305,917
Recognition of equity-settled share-based payments	確認以權益計算以 股份為基礎的付											
(Notes 32 and 33) Purchase of shares held	款(附註32及33) 購買股份獎勵計劃	-	-	-	5,297	69,471	-	-	-	74,768	-	74,768
under the share award scheme	項下持有的股份											
(Notes 33 and 34)	(附註33及34)	-	-	-	-	-	(52,579)	-	-	(52,579)	-	(52,579)
Vesting of shares for the share award scheme	股份獎勵計劃 歸屬股份											
(Notes 33 and 34)	(附註33及34)	-	-	-	-	(65,305)	91,809	(30,364)	-	(3,860)	-	(3,860)
Shares issued upon exercise of share options under the	購股權計劃項下 行使購股權而											
share option scheme	發行的股份											
(Notes 31 and 32) Transfer of share option reserve upon the	(附註31及32)	14,948	-	-	(3,771)	-	-	-	-	11,177	-	11,177
forfeiture of share options	無収惟大双川特議 購股權儲備	_	_	_	(4,479)	_	_	4,479	_	_	_	_
Perpetual securities distribution	永續證券分派	_	_	_	_	_	-	_	(66,731)	(66,731)	_	(66,731)
Perpetual securities redemption	永續證券贖回	-	-	-	-	-	-	-	(1,981,095)	(1,981,095)	-	(1,981,095)
Final dividend for 2017	支付二零一七年末期							(((
(Note 10) Interim dividend for 2018	股息(附註10)	-	-	-	-	_	-	(343,960)	_	(343,960)	-	(343,960)
(Note 10)	支付二零一八年中期 股息(附註10)	_	_	_	_	_	_	(251,678)	_	(251,678)	_	(251,678)
Balance at 31 December 2018	於二零一八年十二月											
	三十一日的結餘	8,125,856	(1,236,460)	(655)	37,816	28,370	(142,051)	4,019,055	350,784	11,182,715	329,304	11,512,019

Consolidated Statement of Cash Flows 綜合現金流量表

Year ended 31 December 2018 截至二零一八年十二月三十一日止年度

		Notes 附註	2018 二零一八年 HK\$'000 千港元	2017 二零一七年 HK\$'000 千港元
Net cash flows used in operating activities	經營活動所用現金 流量淨額	38	(2,984,199)	(14,495,045)
Cash flows from investing activities	投資活動現金流量			
Purchases of property,	購買物業、			
plant and equipment	廠房及設備	12	(28,186)	(25,135)
Net cash flows used in	投資活動所用現金			,
investing activities	流量淨額		(28,186)	(25,135)
Cash flows from financing activities	融資活動現金流量			
Net (repayment of)/proceeds from	銀行借款(還款)/			
bank borrowings	所得款項淨額		(4,340,638)	4,870,288
Proceeds from issuance of debt securities	發行債務證券所得款項		39,728,637	19,256,195
Repayment of debt securities	償還債務證券 RRA 在 R		(30,093,256)	(8,715,545)
Net proceeds from issuance of shares upon			4 000 040	
placement of shares	所得款項淨額		1,992,848	_
Repurchase of other equity instrument	購回其他權益工具 B # # # # # # # # # # # # # # # # # # #		(1,981,095)	_
Net proceeds from issuance of shares upon		22	11177	40.027
exercise of share options	股份所得款項淨額 其他權益工具分派	32	11,177	48,927
Distribution on other equity instrument Dividend paid to shareholders	支付股東股息		(66,731) (599,498)	(105,053) (628,018)
Capital contribution from	少數股東權益		(555,456)	(020,010)
minority interest shareholders	シ		305,917	21,892
Purchase of shares held under the	購買股份獎勵計劃項下		303,317	21,032
share award scheme	持有的股份	34	(52,579)	(72,786)
Net cash flows from	融資活動所得		(=======	(
financing activities	現金流量淨額		4,904,782	14,675,900
Net increase in cash and	現金及現金等價物			
cash equivalents	党立及党立		1,892,397	155,720
Cash and cash equivalents at	年初現金及		1,032,337	133,720
beginning of year	現金等價物		2,108,512	1,954,398
Effect of foreign exchange rate	匯率變動的影響		2,.00,012	.,000,1000
changes, net	淨額		301	(1,596)
Effect of impairment allowance on	減值撥備對現金及			(.,,=50)
cash and cash equivalents, net	現金等價物的			
	影響淨額		(12)	(10)
Cash and cash equivalents at	年末現金及			
end of year	現金等價物		4,001,198	2,108,512

Consolidated Statement of Cash Flows

綜合現金流量表

Year ended 31 December 2018 截至二零一八年十二月三十一日止年度

		Notes 附註	2018 二零一八年 HK\$'000 千港元	2017 二零一七年 HK\$'000 千港元
Analysis of balances of cash and cash equivalents	現金及現金等價物的 結餘分析			
Cash and bank balances	現金及銀行結餘	23	3,896,502	2,108,512
Non-pledged time deposits with	回收時原到期日不足			
original maturity of less than	三個月的未抵押			
three months when acquired	定期存款	23	104,696	
Cash and cash equivalents as stated in the statement of cash flows	現金流量表所列之 現金及現金等價物		4,001,198	2,108,512
Non-pledged time deposits with original maturity more than	回收時原到期日超過 三個月之未抵押			
three months when acquired	定期存款	23	104,474	103,990
Cash and cash equivalents as stated	財務狀況表所列之			
in the statement of financial position	現金及現金等價值物		4,105,672	2,212,502

31 December 2018 二零一八年十二月三十一日

1. Corporate and group information

Guotai Junan International Holdings Limited (the "Company") was incorporated on 8 March 2010 in Hong Kong with limited liability under the Hong Kong Companies Ordinance and its shares were listed on the Main Board of The Stock Exchange of Hong Kong Limited (the "Stock Exchange") on 8 July 2010. The registered office address of the Company is 27th Floor, Low Block, Grand Millennium Plaza, 181 Queen's Road Central, Hong Kong. The Company is an investment holding company and its subsidiaries are principally engaged in brokerage, corporate finance, asset management, loans and financing, financial products, market making and investments.

The Company's immediate holding company and ultimate holding company are Guotai Junan Holdings Limited ("GJHL") incorporated in the British Virgin Islands and Guotai Junan Securities Company Limited ("Guotai Junan") incorporated in the People's Republic of China, respectively.

Particulars of the principal subsidiaries as at 31 December 2018 are as follows:

1. 公司及集團資料

本公司的直接控股公司及最終控股公司分別為於英屬處女群島註冊成立的國泰君安控股有限公司(「國泰君安控股」)及於中華人民共和國註冊成立的國泰君安証券股份有限公司(「國泰君安」)。

於二零一八年十二月三十一日,主要附屬公司的詳情如下:

	Place of incorporation and business		Percentage of attributable to the 本公司應佔股權[Company	
Company name 公司名稱	註冊成立及 經營地點	Share capital 股本	Direct 直接	Indirect 間接	Principal activities 主要業務
Guotai Junan (Hong Kong) Limited ("GJHK")	Samoa/Hong Kong	HK\$6,330,989,070	100%	-	Investment holding and provision of general administration and support services to its subsidiaries
國泰君安(香港)有限公司 (「國泰君安香港」)	薩摩亞/香港	6,330,989,070港元			投資控股及向其附屬公司提供 一般管理及支援服務
Guotai Junan International (Singapore) Holdings Pte Limited	Singapore	SG\$300,000	100%	-	Investment holding and provision of general administration and support services to its subsidiaries
	新加坡	300,000新加坡元			投資控股及向其附屬公司提供 一般管理及支援服務

31 December 2018 二零一八年十二月三十一日

1. Corporate and group information (continued)

Particulars of the principal subsidiaries as at 31 December 2018 are as follows: *(continued)*

1. 公司及集團資料(續)

於二零一八年十二月三十一日,主 要附屬公司的詳情如下:(續)

	Place of incorporation and business	Percentage of equity attributable to the Company 本公司應佔股權百分比			
Company name 公司名稱	註冊成立及 經營地點	Share capital 股本	Direct 直接	Indirect 間接	Principal activities 主要業務
Guotai Junan International Asset Management (Singapore) Pte Limited	Singapore	SG\$1,000,000	-	100%	Asset management
, 31 /	新加坡	1,000,000新加坡元			資產管理
Guotai Junan International Securities (Singapore) Pte Limited	Singapore	SG\$500,000	-	100%	Securities brokerage and other financial services
r te Emilieu	新加坡	500,000新加坡元			證券經紀及其他金融服務
Guotai Junan Securities (Hong Kong) Limited	Hong Kong	HK\$7,500,000,000	-	100%	Securities dealing and broking and provision of wealth management services
國泰君安證券(香港) 有限公司	香港	7,500,000,000港元			證券買賣及經紀以及 提供財富管理服務
Guotai Junan Futures (Hong Kong) Limited	Hong Kong	HK\$50,000,000	-	100%	Futures dealing and broking
國泰君安期貨(香港) 有限公司	香港	50,000,000港元			期貨買賣及經紀
Guotai Junan Finance (Hong Kong) Limited	Hong Kong	HK\$300,000,000	-	100%	Money lending and trading in securities
國泰君安財務(香港) 有限公司	香港	300,000,000港元			借貸及證券買賣
Guotai Junan Capital Limited	Hong Kong	HK\$50,000,000	_	100%	Provision of consultancy and financial services
國泰君安融資有限公司	香港	50,000,000港元			提供諮詢及財務服務

31 December 2018 二零一八年十二月三十一日

1. Corporate and group information (continued)

Particulars of the principal subsidiaries as at 31 December 2018 are as follows: *(continued)*

1. 公司及集團資料(續)

於二零一八年十二月三十一日,主要附屬公司的詳情如下:(續)

	Place of incorporation and business		Percentage o attributable to t 本公司應佔股村	he Company	
Company name 公司名稱	註冊成立及 經營地點	Share capital 股本	Direct 直接	Indirect 間接	Principal activities 主要業務
Guotai Junan Assets (Asia) Limited	Hong Kong	HK\$50,000,000	-	100%	Asset management
國泰君安資產管理(亞洲) 有限公司	香港	50,000,000港元			資產管理
Guotai Junan Fund Management Limited ¹	Hong Kong	HK\$10,000,000	-	50%	Asset management and trading in securities
國泰君安基金管理 有限公司1	香港	10,000,000港元			資產管理及證券買賣
Guotai Junan Financial Products Limited	Hong Kong	HK\$1,000,000	-	100%	Trading in securities
國泰君安金融產品有限公司	香港	1,000,000港元			證券買賣
Guotai Junan FX Limited	Hong Kong	HK\$30,000,000	-	100%	Leveraged foreign exchange dealing and broking
國泰君安外匯有限公司	香港	30,000,000港元			槓桿式外匯交易及經紀

Note 1: The Group considers that it has the ability to govern the financial and operating policies of the entity as the Group has the power to appoint or remove the majority of the members of its board of directors.

The above table lists the subsidiaries of the Company which, in the opinion of the directors, principally affected the results for the year or formed a substantial portion of the net assets of the Group. To give details of other subsidiaries would, in the opinion of the directors, result in particulars of excessive length.

These financial statements were approved and authorised for issue by the board of directors on 18 March 2019.

附註1: 由於本集團有權力委任或罷免 董事會大多數成員,故本集團 認為其有能力監管該實體的財 務及營運政策。

上表載列董事認為對本年度業績產生主要影響或構成本集團資產淨值主要部分之本公司附屬公司。董事認為,列出其他附屬公司之資料會導致篇幅過於冗長。

該等財務報表已於二零一九年三月十八日獲董事會批准及授權刊發。

31 December 2018 二零一八年十二月三十一日

2.1 Basis of preparation

These financial statements have been prepared in accordance with Hong Kong Financial Reporting Standards ("HKFRSs") (which include all applicable HKFRSs, Hong Kong Accounting Standards ("HKASs") and Interpretations) issued by the Hong Kong Institute of Certified Public Accountants ("HKICPA"), accounting principles generally accepted in Hong Kong and the Hong Kong Companies Ordinance. They have been prepared under the historical cost convention, except for financial assets and financial liabilities at fair value through profit or loss, debt securities in issue designated at fair value through profit or loss and derivative financial instruments which have been measured at fair value.

These financial statements are presented in Hong Kong dollars and all values are rounded to the nearest thousand except when otherwise stated.

Basis of consolidation

The consolidated financial statements include the financial statements of the Company and its subsidiaries (collectively referred to as the "Group") for the year ended 31 December 2018. A subsidiary is an entity (including a structured entity), directly or indirectly, controlled by the Company. Control is achieved when the Group is exposed, or has rights, to variable returns from its involvement with the investee and has the ability to affect those returns through its power over the investee (i.e., existing rights that give the Group the current ability to direct the relevant activities of the investee).

2.1 編製基準

除非另有説明,該等財務資料乃以 港元呈列,且所有數值已約整至最 接近之千位數。

綜合基準

31 December 2018 二零一八年十二月三十一日

2.1 Basis of preparation (continued)

Basis of consolidation (continued)

When the Company has, directly or indirectly, less than a majority of the voting or similar rights of an investee, the Group considers all relevant facts and circumstances in assessing whether it has power over an investee, including:

- (a) the contractual arrangement with the other vote holders of the investee;
- (b) rights arising from other contractual arrangements; and
- (c) the Group's voting rights and potential voting rights.

The financial statements of the subsidiaries are prepared for the same reporting period as the Company, using consistent accounting policies. The results of subsidiaries are consolidated from the date on which the Group obtains control, and continue to be consolidated until the date that such control ceases.

Profit or loss and each component of other comprehensive income are attributed to the owners of the parent of the Group and to the non-controlling interests, even if this results in the non-controlling interests having a deficit balance. All intra-group assets and liabilities, equity, income, expenses and cash flows relating to transactions between members of the Group are eliminated in full on consolidation.

The Group reassesses whether or not it controls an investee if facts and circumstances indicate that there are changes to one or more of the three elements of control described above. A change in the ownership interest of a subsidiary, without a loss of control, is accounted for as an equity transaction.

2.1 編製基準(續)

綜合基準(續)

倘本公司直接或間接擁有被投資公司不足構成大多數的投票權或類似權利,則本集團於評估其是否擁有對被投資公司的權力時會考慮一切相關事實及情況,包括:

- (a) 與被投資公司其他投票權持 有人的合約安排;
- (b) 其他合約安排所產生的權利; 及
- (c) 本集團的投票權及潛在投票權。

附屬公司的財務報表乃與本公司於 相同申報期間採納一致的會計政策 編製。附屬公司業績自本集團取得 控制權當日起綜合入賬,並將一直 綜合入賬直至該控制權終止當日。

損益及其他全面收益的各組成部 分乃屬本集團母公司擁有人及非控 股權益所有,即使此舉將導致非控 股權益產生虧絀餘額。有關本集團 成員公司間交易之全部集團內公司 間資產及負債、權益、收入、開支 及現金流量將於綜合入賬時悉數抵 銷。

本集團將於有事實及情況顯示上述 三個控制要素中的一個或多個出現 變動時重估是否控制被投資公司。 附屬公司之擁有權變動(並無失去 控制權)將計入股權交易。

31 December 2018 二零一八年十二月三十一日

2.2 Changes in accounting policies and disclosures

The Group has adopted the following new and revised HKFRSs for the first time for the current year's financial statements.

Classification and Measurement Amendments to HKFRS 2 of Share-based Payment

Transactions

Amendments to HKFRS 4 Applying HKFRS 9 Financial

Instruments with HKFRS 4

Insurance Contracts

HKFRS 15 Revenue from Contracts with

Customers

Amendments to HKFRS 15 Clarifications to HKFRS 15 Revenue

from Contracts with Customers

Amendments to HKAS 40 Transfers of Investment Property

HK(IFRIC)-Int 22 Foreign Currency Transactions and

Advance Consideration

Annual Improvements Amendments to HKFRS 1 and

2014-2016 Cycle HKAS 28 2.2 會計政策變動及披露

本集團亦已就本年度財務資料首次 採納以下新訂及經修訂香港財務報 告準則:

以股份為基礎付 香港財務報 告準則第2號 款的交易的分類

及計量 (修訂本)

香港財務報告 應用香港財務報 準則第4號 告準則第9號

(修訂本) 金融工具與香

港財務報告準 則第4號保險

合約

香港財務報告 客戶合約收益

準則第15號

香港財務報告 香港財務報告 準則第15號 準則第15號客戶 (修訂本) 合約收益的

澄清

香港財務報告 轉撥至投資物業

準則第40號

(修訂本)

香港(國際財 外幣交易及

務報告詮釋 預付代價

委員會)-詮 釋第22號

二零一四年至 香港財務報告

二零一六年

準則第1號及

香港會計準則 週期的年度 改進

第28號的修訂

31 December 2018 二零一八年十二月三十一日

2.2 Changes in accounting policies and disclosures

(continued)

Except for the amendments to HKFRS 4 and *Annual Improvements to HKFRSs 2014–2016 Cycle*, which are not relevant to the preparation of the Group's financial statements, the nature and the impact of the new and revised HKFRSs are described below:

(a) Amendments to HKFRS 2 address three main areas: the effects of vesting conditions on the measurement of a cash-settled share-based payment transaction; the classification of a sharebased payment transaction with net settlement features for withholding a certain amount in order to meet an employee's tax obligation associated with the share-based payment; and accounting where a modification to the terms and conditions of a share-based payment transaction changes its classification from cash-settled to equity-settled. The amendments clarify that the approach used to account for vesting conditions when measuring equity-settled share-based payments also applies to cash-settled share-based payments. The amendments introduce an exception so that a share-based payment transaction with net share settlement features for withholding a certain amount in order to meet the employee's tax obligation is classified in its entirety as an equity-settled share-based payment transaction when certain conditions are met. Furthermore, the amendments clarify that if the terms and conditions of a cash-settled sharebased payment transaction are modified, with the result that it becomes an equity-settled share-based payment transaction, the transaction is accounted for as an equity-settled transaction from the date of the modification. The amendments have had no impact on the financial position or performance of the Group as the Group does not have any cash-settled share-based payment transactions and has no share-based payment transactions with net settlement features for withholding tax.

2.2 會計政策變動及披露(續)

除香港財務報告準則第4號修訂本及二零一四年至二零一六年週期之年度改進與本集團的財務報表之編製無關外,各新及已修訂香港財務報告準則的性質及影響概述如下:

(a) 香港財務報告準則第2號修訂 本闡述三大範疇:歸屬條件 對計量以現金結算以股份為 基礎之付款交易之影響;為 僱員履行與以股份為基礎付 款相關之税務責任而預扣若 干金額以股份為基礎之付款 交易(附有股份淨額結算特質) 之分類;以及修改以股份為基 礎之付款交易之條款及條件 令其分類由現金結算改為權 益結算時之會計處理方法。 該等修訂本釐清計量以權益 結算以股份為基礎付款時歸 屬條件之入賬方法亦適用於 以現金結算以股份為基礎之 付款。該等修訂本引入一個 例外情況,致使當符合若干 條件時,為僱員履行税務責 任而預扣若干金額以股份為 基礎之付款交易(附有股份淨 額結算特質),將整項分類為 以權益結算以股份為基礎之 付款交易。再者,該等修訂 本釐清,倘以現金結算以股 份為基礎之付款交易之條款 及條件有所修改,令其成為 以權益結算以股份為基礎之 付款交易,則該交易自修改 日期起作為以權益結算之交 易入賬。由於本集團概無任 何以現金結算的股份支付之 交易亦無預扣税項的具有淨 額結算特質的股份支付之交 易,該等修訂本概無對本集 團之財務狀況或經營業績造 成任何重大影響。

31 December 2018 二零一八年十二月三十一日

2.2 Changes in accounting policies and disclosures

(continued)

HKFRS 15 and its amendments replace HKAS 11 Construction (b) Contracts, HKAS 18 Revenue and related interpretations and it applies, with limited exceptions, to all revenue arising from contracts with customers. HKFRS 15 establishes a new fivestep model to account for revenue arising from contracts with customers. Under HKFRS 15, revenue is recognised at an amount that reflects the consideration to which an entity expects to be entitled in exchange for transferring goods or services to a customer. The principles in HKFRS 15 provide a more structured approach for measuring and recognising revenue. The standard also introduces extensive qualitative and quantitative disclosure requirements, including disaggregation of total revenue, information about performance obligations, changes in contract asset and liability account balances between periods and key judgements and estimates. The disclosures are included in note 5 to the financial statements. As a result of the application of HKFRS 15, the Group has changed the accounting policy with respect to revenue recognition in note 2.4 to the financial statements.

The Group has adopted HKFRS 15 using the modified retrospective method of adoption. Under this method, the standard can be applied either to all contracts at the date of initial application or only to contracts that are not completed at this date. The Group has elected to apply the standard to contracts that are not completed as at 1 January 2018.

The adoption of HKFRS 15 does not have any material impact on the financial statements.

2.2 會計政策變動及披露(續)

(b) 香港財務報告準則第15號及 其修訂本取代香港會計準則 第11號建築合約、香港會計 準則第18號收入及相關詮釋, 其適用於客戶合約所產生的 所有收入(例外情況有限)。 香港財務報告準則第15號建 立新的五步模式, 將客戶合約 產生之收入入賬。根據香港 財務報告準則第15號,收入 按能反映實體預期就向客戶 轉讓貨品或服務而有權換取 之代價金額確認。香港財務 報告準則第15號之原則為計 量及確認收入提供更結構化 之方法。該準則亦引入廣泛 之定性及定量披露規定,包 括分拆收入總額,關於履約 責任、不同期間之間合約資 產及負債賬目結餘變動以及 主要判斷及估計之資料。該 等披露載於財務報表附註5。 由於應用香港財務報告準則 第15號,本集團已變更收益確 認相關會計政策,並於財務 報表附註2.4體現。

> 本集團以經修訂追溯法採納香港財務報告準則第15號。根據本方法,準則可於首首次應用日期應用於全部完成約 應用日期應用於該日尚未完成的自然。本集團已選擇將準則應用於2018年1月1日尚未完成的合約。

> 採納香港財務報告準則第15 號對本集團財務報表概無任 何重大影響。

31 December 2018 二零一八年十二月三十一日

2.2 Changes in accounting policies and disclosures

(continued)

- (c) Amendments to HKAS 40 clarify when an entity should transfer property, including property under construction or development, into or out of investment property. The amendments state that a change in use occurs when the property meets, or ceases to meet, the definition of investment property and there is evidence of the change in use. A mere change in management's intentions for the use of a property does not provide evidence of a change in use. The amendments have had no impact on the financial position or performance of the Group.
- (d) HK(IFRIC)-Int 22 provides guidance on how to determine the date of the transaction when applying HKAS 21 to the situation where an entity receives or pays advance consideration in a foreign currency and recognises a non-monetary asset or liability. The interpretation clarifies that the date of the transaction for the purpose of determining the exchange rate to use on initial recognition of the related asset, expense or income (or part of it) is the date on which an entity initially recognises the nonmonetary asset (such as a prepayment) or non-monetary liability (such as deferred income) arising from the payment or receipt of the advance consideration. If there are multiple payments or receipts in advance of recognising the related item, the entity must determine the transaction date for each payment or receipt of the advance consideration. The interpretation has had no impact on the Group's financial statements as the Group's accounting policy for the determination of the exchange rate applied for initial recognition of non-monetary assets or nonmonetary liabilities is consistent with the guidance provided in the interpretation.

2.2 會計政策變動及披露(續)

- 香港(國際財務報告詮釋委員 會)一詮釋第22號在應用香港 會計準則第21號時為在實體 以外幣收取或支付預付代價 及確認非貨幣性資產或負債 的情況下如何釐定交易日期 提供指引。該詮釋澄清,就 釐定於初步確認有關資產、 開支或收入(或其中部分)所用 的匯率時,交易日期為實體初 步確認因支付或收取預付代 價而產生的非貨幣性資產(如 付款)或非貨幣性負債(如遞 延收入)之日。倘確認有關項 目前存在多筆預付款或預收 款,實體應就每筆付款或預 收代價釐定交易日期。由於 本集團在非貨幣資產及非貨 幣負債初始計量時應用的匯 率認定的會計政策與該詮釋 之指引一致,該詮釋並無對 本集團的財務狀況或經營業 績產生任何影響。

31 December 2018 二零一八年十二月三十一日

2.3 Issued but not yet effective Hong Kong Financial Reporting Standards

The Group has not applied the following new and revised HKFRSs, that have been issued but are not yet effective, in these financial statements.

Amendments to HKFRS 3 Definition of a Business 2

Amendments to HKFRS 9 Prepayment Features with Negative

Compensation 1

Amendments to HKFRS 10 and Sale or Contribution of Assets HKAS 28 (2011) between an Investor and its

Associate or Joint Venture 4

HKFRS 16 Leases 1

HKFRS 17 Insurance Contracts 3

Amendments to HKAS 1 Definition of Material 2

and HKAS 8

Amendments to HKAS 19 Plan Amendment, Curtailment or

Settlement 1

Amendments to HKAS 28 Long-term Interests in Associates

and Joint Ventures 1

HK(IFRIC)-Int 23 Uncertainty over Income Tax

Treatments 1

Amendments to HKFRS 3, HKFRS 11, Annual Improvements 2015-2017 Cycle

HKAS 12 and HKAS 23 ¹

2.3 已頒佈但尚未生效的香港 財務報告準則

> 本集團尚未於該等財務報表中採用 以下已頒佈但尚未生效的新訂及經 修訂香港財務報告準則。

香港財務報告準則 業務之定義 2

第3號(修訂本)

香港財務報告準則 具有負補償之預付款 第9號(修訂本) 項特點 1

香港財務報告準則 投資者與其聯營公司 第10號及香港 或合營企業之間之

資產出售或出資 4

會計準則第28號 (二零一一年)

修訂本

香港財務報告 租賃1

準則第16號

香港財務報告 保險合約3

準則第17號

香港會計準則第1號 重要性之定義 2

及香港會計準則 第8號(修訂本)

香港會計準則 計劃修訂、

第19號(修訂本) 縮減或結付1 香港會計準則 於聯營公司及

第28號 合營企業之 (修訂本) 長期權益1

香港(國際財務報告 所得税處理之 詮釋委員會) 不確定性

因素 1 - 詮釋第23號

二零一五年至二零 香港財務報告準則 一七年週期的年 第3號、香港財務

度改進 報告準則第11號、

香港會計準則第12 號及香港會計準則 第23號的修訂1

Effective for annual periods beginning on or after 1 January 2019

Effective for annual periods beginning on or after 1 January 2020

Effective for annual periods beginning on or after 1 January 2021

No mandatory effective date yet determined but available for adoption

於二零一九年一月一日或之後開始 的年度期間生效

於二零二零年一月一日或之後開始 的年度期間生效

於二零二一年一月一日或之後開始 的年度期間生效

尚未釐定強制生效日期,惟可供採 納

31 December 2018 二零一八年十二月三十一日

2.3 Issued but not yet effective Hong Kong Financial Reporting Standards (continued)

Further information about those HKFRSs that are expected to be applicable to the Group is described below.

Amendments to HKFRS 3 clarify and provide additional guidance on the definition of a business. The amendments clarify that for an integrated set of activities and assets to be considered a business, it must include, at a minimum, an input and a substantive process that together significantly contribute to the ability to create output. A business can exist without including all of the inputs and processes needed to create outputs. The amendments remove the assessment of whether market participants are capable of acquiring the business and continue to produce outputs. Instead, the focus is on whether acquired inputs and acquired substantive processes together significantly contribute to the ability to create outputs. The amendments have also narrowed the definition of outputs to focus on goods or services provided to customers, investment income or other income from ordinary activities. Furthermore, the amendments provide guidance to assess whether an acquired process is substantive and introduce an optional fair value concentration test to permit a simplified assessment of whether an acquired set of activities and assets is not a business. The Group expects to adopt the amendments prospectively from 1 January 2020. The amendments are not expected to have any significant impact on the Group's financial statements.

Amendments to HKFRS 10 and HKAS 28 (2011) address an inconsistency between the requirements in HKFRS 10 and in HKAS 28 (2011) in dealing with the sale or contribution of assets between an investor and its associate or joint venture. The amendments require a full recognition of a gain or loss when the sale or contribution of assets between an investor and its associate or joint venture constitutes a business. For a transaction involving assets that do not constitute a business, a gain or loss resulting from the transaction is recognised in the investor's profit or loss only to the extent of the unrelated investor's interest in that associate or joint venture. The amendments are to be applied prospectively. The previous mandatory effective date of amendments to HKFRS 10 and HKAS 28 (2011) was removed by the HKICPA in January 2016 and a new mandatory effective date will be determined after the completion of a broader review of accounting for associates and joint ventures. However, the amendments are available for adoption now. The amendments are not expected to have any significant impact on the Group's financial statements.

2.3 已頒佈但尚未生效的香港 財務報告準則(續)

預期將適用於本集團之有關香港財務報告準則之進一步資料如下。

香港財務報告準則第3號修訂本澄 清及就業務的定義引入額外指引。 該等修訂本澄清,就將被視為一項 業務的一組活動和資產而言,其須 至少包括一項輸入及一個共同對創 造輸出的能力作出重大貢獻的實際 過程。一項業務的存在要素無須包 括創造輸出所需的所有輸入及過 程。該等修訂本移除了市場參與者 是否能夠收購業務及繼續生產輸 出的評估。相反,重點在於所收購 輸入及所收購實際過程是否共同 對創造輸出的能力作出重大貢獻。 該等修訂本亦將輸出的定義縮小至 專注於向客戶提供的商品或服務、 投資收入或日常活動的其他收入。 此外,該等修訂本為評估一項已收 購過程是否屬實際提供指引,並引 入備用公允值集中測試,以允許對 一項已收購一組活動及資產是否並 非一項業務進行簡化評估。本集團 預期即將自二零二零年一月一日起 採納該等修訂本。該等修訂本預期 不會對本集團的財務報表造成任何 重大影響。

香港財務報告準則第10號及香港會 計準則第28號(二零一一年)修訂本 處理了香港財務報告準則第10號及 香港會計準則第28號(二零一一年) 之間就處理投資者與其聯營公司 或合資公司之間的資產出售或注資 兩者規定的不一致性。該等修訂規 定,當投資者與其聯營公司或合資 公司之間的資產出售或注資構成一 項業務時,須全數確認收益或虧 損。當交易涉及不構成一項業務的 資產時,由該交易產生的收益或虧 損於該投資者的損益內確認,惟 僅以不相關投資者於該聯營公司或 合資公司的權益為限。該等修訂即 將應用。香港財務報告準則第10號 及香港會計準則第28號(二零一一 年)修訂本之先前強制生效日期由 香港會計師公會於二零一六年一月 剔除,而新的強制生效日期將於聯 營公司或合資公司的更廣泛會計審 閱完成後釐定。然而,該等修訂本 目前可採納。該等修訂本預期不會 對本集團的財務報表造成任何重 大影響。

31 December 2018 二零一八年十二月三十一日

2.3 Issued but not yet effective Hong Kong Financial Reporting Standards (continued)

Amendments to HKAS 1 and HKAS 8 provide a new definition of material. The new definition states that information is material if omitting, misstating or obscuring it could reasonably be expected to influence decisions that the primary users of general purpose financial statements make on the basis of those financial statements. The amendments clarify that materiality will depend on the nature or magnitude of information. A misstatement of information is material if it could reasonably be expected to influence decisions made by the primary users. The Group expects to adopt the amendments prospectively from 1 January 2020. The amendments are not expected to have any significant impact on the Group's financial statements.

Amendments to HKAS 28 clarify that the scope exclusion of HKFRS 9 only includes interests in an associate or joint venture to which the equity method is applied and does not include long-term interests that in substance form part of the net investment in the associate or joint venture, to which the equity method has not been applied. Therefore, an entity applies HKFRS 9, rather than HKAS 28, including the impairment requirements under HKFRS 9, in accounting for such long-term interests. HKAS 28 is then applied to the net investment, which includes the long-term interests, only in the context of recognising losses of an associate or joint venture and impairment of the net investment in the associate or joint venture. The Group does not have any investment in associate or joint venture, and therefore the Group expects the amendments have had no impact in the financial position or performance of the Group.

2.3 已頒佈但尚未生效的香港 財務報告準則(續)

香港會計準則第28號的修訂本澄清 香港財務報告準則第9號的範圍豁 免僅包括應用權益法的聯營企業或 合營企業之權益,且不包括實質上 構成聯營企業或合營企業投資淨額 一部分的長期權益(其中尚未實施 權益法)。因此,計算此類長期利 益時,實體應用香港財務報告準則 第9號(包括香港財務報告準則第9 號下的減值要求)而非香港會計準 則第28號。只有在確認聯營企業或 合營企業的虧損及聯營企業或合營 企業淨投資減值的情況下,香港會 計準則第28號才應用於淨投資(包 括長期權益)。本集團並無任何聯 營公司或合營企業投資,因此本集 **国預期該等修訂本預期不會對本集** 團的財務狀況或表現造成任何影 響。

31 December 2018 二零一八年十二月三十一日

2.3 Issued but not yet effective Hong Kong Financial Reporting Standards (continued)

HKFRS 16 replaces HKAS 17 Leases, HK(IFRIC)-Int 4 Determining whether an Arrangement contains a Lease, HK(SIC)-Int 15 Operating Leases — Incentives and HK(SIC)-Int 27 Evaluating the Substance of Transactions Involving the Legal Form of a Lease. The standard sets out the principles for the recognition, measurement, presentation and disclosure of leases and requires lessees to recognise assets and liabilities for most leases. The standard includes two elective recognition exemptions for lessees - leases of low-value assets and short-term leases. At the commencement date of a lease, a lessee will recognise a liability to make lease payments (i.e., the lease liability) and an asset representing the right to use the underlying asset during the lease term (i.e., the right-of-use asset). The right-of-use asset is subsequently measured at cost less accumulated depreciation and any impairment losses unless the right-of-use asset meets the definition of investment property in HKAS 40, or relates to a class of property, plant and equipment to which the revaluation model is applied. The lease liability is subsequently increased to reflect the interest on the lease liability and reduced for the lease payments. Lessees will be required to separately recognise the interest expense on the lease liability and the depreciation expense on the right-of-use asset. Lessees will also

2.3 已頒佈但尚未生效的香港財務報告準則(續)

香港財務報告準則第16號取代香港 會計準則第17號「和賃」、香港(國 際財務報告詮釋委員會)-詮釋第 4號「釐定安排是否包括租賃」、香 港(準則詮釋委員會)- 詮釋第15號 「經營租賃-優惠」及香港(準則詮 釋委員會)一詮釋第27號「評估涉及 和 賃 法律形式交易之內容 |。該準 則載列確認、計量、呈列及披露租 賃之原則,並要求承租人就大多數 租賃確認資產及負債。該準則包括 給予承租人兩項可選擇的租賃確 認豁免-低價值資產租賃及短期租 賃。於租賃開始日期,承租人將確 認於租賃期內支付租賃款項之負債 (即租賃負債)及代表相關資產使用 權之資產(即使用權資產)。除非使 用權資產符合香港會計準則第40 號內投資物業之定義,或與者重估 模型適用的一類物業、廠房及設備 有關,否則使用權資產其後按成 本減累計折舊及任何減值虧損計 量。租賃負債其後會就反映租賃負 債利息而增加及因支付租賃款項而 減少。承租人將須分別確認租賃 負債之利息開支及使用權資產之折 舊開支。承租人亦須於若干事件發 生時重新計量租賃負債,例如由於

31 December 2018 二零一八年十二月三十一日

2.3 Issued but not yet effective Hong Kong Financial Reporting Standards (continued)

be required to remeasure the lease liability upon the occurrence of certain events, such as change in the lease term and change in future lease payments resulting from a change in an index or rate used to determine those payments. Lessees will generally recognise the amount of the remeasurement of the lease liability as an adjustment to the right-of-use asset. Lessor accounting under HKFRS 16 is substantially unchanged from the accounting under HKAS 17. Lessors will continue to classify all leases using the same classification principle as in HKAS 17 and distinguish between operating leases and finance leases. HKFRS 16 requires lessees and lessors to make more extensive disclosures than under HKAS 17. Lessees can choose to apply the standard using either a full retrospective or a modified retrospective approach. The Group will adopt HKFRS 16 from 1 January 2019. The Group plans to adopt the transitional provisions in HKFRS 16 and will not restate the comparatives. In addition, the Group plans to apply the new requirements to contracts that were previously identified as leases applying HKAS 17 and measure the lease liability at the present value of the remaining lease payments, discounted using the Group's incremental borrowing rate at the date of initial application. The rightof-use asset will be measured at the amount of the lease liability, adjusted by the amount of any prepaid or accrued lease payments relating to the lease recognised in the statement of financial position immediately before the date of initial application. The Group plans to use the exemptions allowed by the standard on lease contracts whose lease terms end within 12 months as of the date of initial application. During 2018, the Group has performed a detailed assessment on the impact of adoption of HKFRS 16. The Group has estimated that rightof-use assets of HK\$53,060,000 and lease liabilities of HK\$51,106,000 will be recognised at 1 January 2019.

2.3 已頒佈但尚未生效的香港 財務報告準則(續)

租賃期變更或用於釐定未來租賃 款項之一項指數或比率變更而引致 該等款項變更。承租人普遍將重新 計量租賃負債之金額確認為對使 用權資產之調整。香港財務報告 準則第16號下之出租人會計法與香 港會計準則第17號下之會計法相比 並無重大變動。出租人將繼續利 用香港會計準則第17號內之同一分 類原則將所有租賃分類,並會區分 經營租賃及融資租賃。香港財務報 告準則第16號要求承租人及出租人 作出較香港會計準則第17號所規定 者更為全面的披露。承租人可選擇 運用全面追溯或經修訂追溯法應 用該準則。本集團將自二零一九年 一月一日起採納香港財務報告準則 第16號。本集團計劃採納香港財務 報告準則第16號的過渡規定,以及 不會重列比較數字。此外,本集團 計劃將新規定應用於先前已應用香 港會計準則第17號而識別為租賃的 合約,並按剩餘租賃付款的現值計 量租賃負債,以及使用本集團於首 次應用日期的增量借貸利率貼現。 使用權資產將按租賃負債金額計 量,並按緊接首次應用日期前在財 務狀況表中確認與租賃相關的任 何預付或應計租賃付款金額進行 調整。本集團計劃使用準則就租期 於初始採納日期將在12個月內完結 的租賃合約所允許的豁免。於二零 一八年,本集團已對採納香港財務 報告準則第16號的影響進行詳盡評 估。本集團估計於二零一九年一月 一日將確認使用權資產53.060.000 港元及租賃負債51,106,000港元。

31 December 2018 二零一八年十二月三十一日

2.3 Issued but not yet effective Hong Kong Financial Reporting Standards (continued)

HK(IFRIC)-Int 23 addresses the accounting for income taxes (current and deferred) when tax treatments involve uncertainty that affects the application of HKAS 12 (often referred to as "uncertain tax positions"). The interpretation does not apply to taxes or levies outside the scope of HKAS 12, nor does it specifically include requirements relating to interest and penalties associated with uncertain tax treatments. The interpretation specifically addresses (i) whether an entity considers uncertain tax treatments separately; (ii) the assumptions an entity makes about the examination of tax treatments by taxation authorities; (iii) how an entity determines taxable profits or tax losses, tax bases. unused tax losses, unused tax credits and tax rates; and (iv) how an entity considers changes in facts and circumstances. The interpretation is to be applied retrospectively, either fully retrospectively without the use of hindsight or retrospectively with the cumulative effect of application as an adjustment to the opening equity at the date of initial application, without the restatement of comparative information. The Group expects to adopt the interpretation from 1 January 2019. The interpretation is not expected to have any significant impact on the Group's financial statements.

2.3 已頒佈但尚未生效的香港 財務報告準則(續)

香港(國際財務報告詮釋委員會)-詮釋第23號處理倘税項處理涉及 影響香港會計準則第12號的應用的 不確定性(通常指「不確定的税務狀 况」) 時的所得税會計處理方法。該 詮釋不適用於香港會計準則第12號 範圍外的税項或徵税,及尤其亦不 包括與不確定税項處理相關的權 益及處罰相關規定。詮釋具體處理 (i) 實體是否考慮不確定稅項進行單 獨處理;(ii)實體對稅務機關的稅項 處理檢查所作的假設;(iii)實體如 何釐定應課税利潤(或税項虧損)、 税基、未動用税項虧損、未動用税 收抵免及税率;及(iv) 實體如何考 慮事實及情況變動。該詮釋可毋須 採用事後確認全面追溯應用或未經 重述比較資料,基於應用之累計效 應追溯應用,作為對初次應用日期 初期權益之調整。本集團預期自二 零一九年一月一日起採納該詮釋。 該詮釋預期將不會對本集團財務 報表產生任何重大影響。

31 December 2018 二零一八年十二月三十一日

2.3 Issued but not yet effective Hong Kong Financial Reporting Standards (continued)

Amendments under Annual Improvements to HKFRSs 2015–2017 Cycle

Annual Improvements to HKFRSs 2015–2017 Cycle sets out amendments to HKFRS 3, HKFRS 11, HKAS 12 and HKAS 23. The Group expects to adopt the amendments from 1 January 2019. None of the amendments are expected to have a significant financial impact on the Group. Details of the amendments are as follows:

- HKFRS 3 Business Combinations: Clarifies that, when an entity obtains control of a business that is a joint operation, it must apply the requirements for a business combination achieved in stages and remeasure its entire previously held interest in the joint operation at fair value.
- HKFRS 11 Joint Arrangements: Clarifies that when an entity that participates in (but does not have joint control of) a joint operation obtains joint control over that joint operation that is a business, it does not remeasure the interest it previously held in that joint operation.
- HKAS 12 *Income Taxes*: Clarifies that an entity recognises all income tax consequences of dividends in profit or loss, other comprehensive income or equity, depending on where the entity recognised the originating transaction or event that generated the distributable profits giving rise to the dividends.
- HKAS 23 Borrowing Costs: Clarifies that an entity treats as part
 of general borrowings any specific borrowing originally made to
 develop a qualifying asset, and that is still outstanding, when
 substantially all of the activities necessary to prepare that asset
 for its intended use or sale are complete.

2.3 已頒佈但尚未生效的香港 財務報告準則(續)

「香港財務報告準則二零一五年至二零一七年週期之年度改進 | 下之修訂

香港財務報告準則二零一五年至二零一七年週期之年度改進載列香港財務報告準則第3號、香港財務報告準則第11號、香港會計準則第12號及香港會計準則第23號的修訂。本集團預期將自二零一九年一月一日起採納該等修訂本。該等修訂本預期概不會對本集團產生重大財務影響。修訂詳情如下:

- 香港財務報告準則第3號業務 合併:該準則澄清,當實體取 得共同經營業務的控制權時, 其須對分階段實現的業務合 併應用該等規定,並按公平 值重新計量其先前於共同經 營業務中持有的全部權益。
- 香港財務報告準則第11號共同 安排:該準則澄清,當實體參 與(而非共同控制)共同經營 業務時,若取得對該項共同 經營業務的共同控制權,則 其不重新計量其先前於該共 同經營業務中持有的權益。
- 香港會計準則第12號所得稅: 該準則澄清,實體於損益、 其他全面收益或權益內確認 股息的所有所得稅後果取決 於該實體於何處確認產生可 分派溢利而引致股息的原交 易或事件。
- 香港會計準則第23號借貸成 本:該準則澄清,當籌備資 產作其擬定用途或銷售所需 的絕大部分活動完成時,實 體將原為開發合資格資產而 作出且仍尚未償還的任何特 定借貸視作一般借貸的一部 分。

31 December 2018 二零一八年十二月三十一日

2.4 Summary of significant accounting policies

Fair value measurement

The Group measures its financial assets and financial liabilities at fair value through profit or loss, debt securities in issue designated at fair value through profit or loss and derivative financial instruments, fund investments, debt investments and equity investments at fair value at the end of each reporting period. Fair value is the price that would be received to sell an asset or paid to transfer a liability in an orderly transaction between market participants at the measurement date. The fair value measurement is based on the presumption that the transaction to sell the asset or transfer the liability takes place either in the principal market for the asset or liability, or in the absence of a principal market, in the most advantageous market for the asset or liability. The principal or the most advantageous market must be accessible by the Group. The fair value of an asset or a liability is measured using the assumptions that market participants would use when pricing the asset or liability, assuming that market participants act in their economic best interest.

A fair value measurement of a non-financial asset takes into account a market participant's ability to generate economic benefits by using the asset in its highest and best use or by selling it to another market participant that would use the asset in its highest and best use.

The Group uses valuation techniques that are appropriate in the circumstances and for which sufficient data are available to measure fair value, maximising the use of relevant observable inputs and minimising the use of unobservable inputs.

All assets and liabilities for which fair value is measured or disclosed in the financial statements are categorised within the fair value hierarchy, described as follows, based on the lowest level input that is significant to the fair value measurement as a whole:

- Level 1 based on quoted prices (unadjusted) in active markets for identical assets or liabilities
- Level 2 based on valuation techniques for which the lowest level input that is significant to the fair value measurement is observable, either directly or indirectly
- Level 3 based on valuation techniques for which the lowest level input that is significant to the fair value measurement is unobservable

2.4 主要會計政策概要

公平值計量

本集團於各報告期末按公平值計 量其按公平值計入損益的金融資產 及金融負債、指定為按公平值計入 損益之已發行債務證券、衍生金融 工具、基金投資、債務投資及股本 投資。公平值為市場參與者於計量 日期在有序交易中出售資產所收取 的價格或轉讓負債所支付的價格。 公平值計量乃基於出售資產或轉讓 負債的交易於資產或負債主要市場 或(在無主要市場情況下)最具優勢 市場進行的假設而作出。主要或最 具優勢市場須為本集團可進入之市 場。資產或負債的公平值乃採用市 場參與者於資產或負債定價時會採 用的假設計量,並假定市場參與者 以其最佳經濟利益行事。

非金融資產的公平值計量須計及市場參與者透過最大限度使用該資產達致最佳用途,或將該資產出售予將最大限度使用該資產達致最佳用途的其他市場參與者,以產生經濟效益的能力。

本集團採納適用於不同情況且具備 充分數據以供計量公平值的估值方 法,以盡量使用相關可觀察參數及 盡量減少使用無法觀察參數。

所有於財務報表計量或披露公平值 的資產及負債乃基於對公平值計量 整體而言屬重大的最低層參數按以 下公平值等級分類:

- 第1級 基於相同資產或負債於 活躍市場的報價(未經 調整)
- 第2級 基於對公平值計量而言 屬重大的最低層參數可 觀察(直接或間接)的估 值方法
- 第3級 基於對公平值計量而言 屬重大的最低層參數無 法觀察的估值方法

31 December 2018 二零一八年十二月三十一日

2.4 Summary of significant accounting policies (continued)

Fair value measurement (continued)

For assets and liabilities that are recognised in the financial statements on a recurring basis, the Group determines whether transfers have occurred between levels in the hierarchy by reassessing categorisation (based on the lowest level input that is significant to the fair value measurement as a whole) at the end of each reporting period.

Impairment of non-financial assets

Where an indication of impairment exists, or when annual impairment testing for an asset is required (other than financial assets), the asset's recoverable amount is estimated. An asset's recoverable amount is the higher of the asset's or cash-generating unit's value in use and its fair value less costs of disposal, and is determined for an individual asset, unless the asset does not generate cash inflows that are largely independent of those from other assets or groups of assets, in which case the recoverable amount is determined for the cash-generating unit to which the asset belongs.

An impairment loss is recognised only if the carrying amount of an asset exceeds its recoverable amount. In assessing value in use, the estimated future cash flows are discounted to their present value using a pre-tax discount rate that reflects current market assessments of the time value of money and the risks specific to the asset. An impairment loss is charged to profit or loss in the period in which it arises in those expense categories consistent with the function of the impaired asset.

An assessment is made at the end of each reporting period as to whether there is an indication that previously recognised impairment losses may no longer exist or may have decreased. If such an indication exists, the recoverable amount is estimated. A previously recognised impairment loss of an asset is reversed only if there has been a change in the estimates used to determine the recoverable amount of that asset, but not to an amount higher than the carrying amount that would have been determined (net of any depreciation) had no impairment loss been recognised for the asset in prior years. A reversal of such an impairment loss is credited to profit or loss in the period in which it arises.

2.4 主要會計政策概要(續)

公平值計量(續)

就按經常性基準於財務報表確認 的資產及負債而言,本集團透過於 各報告期末重新評估分類(基於對 公平值計量整體而言屬重大的最低 層參數)確定是否發生不同等級轉 移。

非金融資產減值

減值虧損僅於資產的賬面值超過 其可收回金額時確認。評估使用價 值時,估計未來現金流量會以反映 現時市場對該資產的貨幣時間價 及特定風險評估的稅前折現產生期 現至其現值。減值虧損於產生期間 內在損益賬中與已減值資產功能一 致的支出類別內扣除。

31 December 2018 二零一八年十二月三十一日

2.4 Summary of significant accounting policies (continued)

Property, plant and equipment and depreciation
Property, plant and equipment are stated at cost less accumulated depreciation and any impairment losses. The cost of an item of property, plant and equipment comprises its purchase price and any directly attributable costs of bringing the asset to its working condition and location for its intended use.

Expenditure incurred after items of property, plant and equipment have been put into operation, such as repairs and maintenance, is normally charged to profit or loss in the period in which it is incurred. In situations where the recognition criteria are satisfied, the expenditure for a major inspection is capitalised in the carrying amount of the asset as a replacement. Where significant parts of property, plant and equipment are required to be replaced at intervals, the Group recognises such parts as individual assets with specific useful lives and depreciates them accordingly.

Depreciation is calculated on the straight-line basis to write off the cost of each item of property, plant and equipment to its residual value over its estimated useful life. The principal annual rates used for this purpose are as follows:

Leasehold land Shorter of the remaining under finance leases lease term and the useful life of the buildings

Buildings25–40 yearsLeasehold improvements3 yearsOffice equipment3 yearsFurniture and fixtures3 yearsMotor vehicles3 years

Where parts of an item of property, plant and equipment have different useful lives, the cost of that item is allocated on a reasonable basis among the parts and each part is depreciated separately. Residual values, useful lives and the depreciation method are reviewed, and adjusted if appropriate, at least at each financial year end.

An item of property, plant and equipment including any significant part initially recognised is derecognised upon disposal or when no future economic benefits are expected from its use or disposal. Any gain or loss on disposal or retirement recognised in profit or loss in the year the asset is derecognised is the difference between the net sales proceeds and the carrying amount of the relevant asset.

2.4 主要會計政策概要(續)

物業、廠房及設備與折舊 物業、廠房及設備乃以成本減累計 折舊及任何減值虧損後列賬。物 業、廠房及設備項目成本包括其購 買價及使該項資產處於現行運作 狀況及運送至其預期使用位置的 直接應佔成本。

物業、廠房及設備項目乃按直線 法,就其估計可使用年期,撇銷成 本至其剩餘價值計算折舊。就此而 採用的主要年率如下:

融資租約下的 樓宇的剩餘租賃 租賃土地 年期及可使用年期 (以較短者為準)

 樓宇
 二十五至四十年

 租賃物業裝修
 三年

 辦公室設備
 三年

 傢俬及裝置
 三年

 汽車
 三年

當物業、廠房及設備項目的部分各有不同可使用年期,該項目的成本按合理基準在各部分中分配,而各部分作個別折舊。剩餘價值、可使用年期及折舊方法至少於每個財政年度結束時進行檢討並作出適當調整。

物業、廠房及設備項目以及初始確認的任何重大部分於出售或預期使用或出售不再帶來未來經濟效益時終止確認。在終止確認資產年度內於損益賬所確認的出售或報銷盈虧,為有關資產的銷售所得款項淨額與賬面值的差額。

31 December 2018 二零一八年十二月三十一日

2.4 Summary of significant accounting policies (continued)

Intangible assets

Intangible assets are measured on initial recognition at cost. The useful lives of intangible assets are assessed to be either finite or indefinite. Intangible assets with finite lives are subsequently amortised over the useful economic life and assessed for impairment whenever there is an indication that the intangible asset may be impaired. The amortisation period and the amortisation method for an intangible asset with a finite useful life are reviewed at least at each financial year end.

Intangible assets, representing club membership and eligibility rights to trade on or through The Hong Kong Stock Exchange Limited (the "Stock Exchange") and The Hong Kong Futures Exchange Limited, with indefinite useful lives are tested for impairment annually either individually or at the cash-generating unit level. These intangible assets are not amortised. The useful life of an intangible asset with an indefinite life is reviewed annually to determine whether indefinite life assessment continues to be supportable. If not, the change in the useful life assessment from indefinite to finite is accounted for on a prospective basis.

Leases

Leases that transfer substantially all the rewards and risks of ownership of assets to the Group, other than legal title, are accounted for as finance leases. At the inception of a finance lease, the cost of the leased asset is capitalised at the present value of the minimum lease payments and recorded together with the obligation, excluding the interest element, to reflect the purchase and financing. Assets held under capitalised finance leases, including prepaid land lease payments under finance leases, are included in property, plant and equipment, and depreciated over the shorter of the lease terms and the estimated useful lives of the assets. The finance costs of these leases are charged to profit or loss so as to provide a constant periodic rate of charge over the lease terms.

2.4 主要會計政策概要(續)

無形資產

無形資產初始確認時按成本計量和始確認時按成本計量和分為有特定可使用年期。有特定可使用年期的無時定可使用年期內攤銷,並在有時定用無所資產可能出現減值時進行,與實施,有特定可使用年期的無形資產的攤銷方法。有特定可使用,以攤銷方法。數年度未檢討一次。

租賃

31 December 2018 二零一八年十二月三十一日

2.4 Summary of significant accounting policies (continued)

Leases (continued)

Leases where substantially all the rewards and risks of ownership of assets remain with the lessor are accounted for as operating leases. Where the Group is the lessor, assets leased by the Group under operating leases are included in non-current assets, and rentals receivable under the operating leases are credited to profit or loss on the straight-line basis over the lease terms. Where the Group is the lessee, rentals payable under operating leases net of any incentives received from the lessor are charged to profit or loss on the straight-line basis over the lease terms.

Financial assets and liabilities

Initial recognition and measurement

Financial assets and financial liabilities are recognised when the entity becomes a party to the contractual provisions of the instrument. Regular way purchases and sales of financial assets are recognised on trade-date, the date on which the Group commits to purchase or sell the asset.

At initial recognition, the Group measures a financial asset or financial liability at its fair value plus or minus, in the case of a financial asset or financial liability not at fair value through profit or loss, transaction costs that are incremental and directly attributable to the acquisition or issue of the financial asset or financial liability, such as fees and commissions. Transaction costs of financial assets and financial liabilities carried at fair value through profit or loss are expensed in profit or loss. Immediately after initial recognition, an ECL allowance is recognised for financial assets measured at amortised cost and investments in debt instruments measured at FVOCI, which results in an accounting loss being recognised in profit or loss when an asset is newly originated.

When the fair value of financial assets and liabilities differs from the transaction price on initial recognition, the entity recognises the difference as follows:

- (i) When the fair value is evidenced by a quoted price in an active market for an identical asset or liability (i.e. a Level 1 input) or based on a valuation technique that uses only data from observable markets, the difference is recognised as a gain or loss.
- (ii) In all other cases, the difference is deferred and the timing of recognition of deferred day one profit or loss is determined individually. It is either amortised over the life of the instrument, deferred until the instrument's fair value can be determined using market observable inputs, or realised through settlement.

2.4 主要會計政策概要(續)

租賃(續)

金融資產及負債

初始確認及計量

當實體成為工具合約條文的訂約 方時,確認金融資產及金融負債。 常規金融資產買賣於交易日(即本 集團承諾購買或出售資產之日)確 認。

當金融資產及負債的公平值有別於 初始確認時的交易價格,實體按如 下方式確認有關差額:

- (i) 當可識別資產或負債的公平 值有活躍市場的報價為依據 (即第一級數據)或基於僅採 用可觀察市場數據的估值技 術時,相關差額確認為收益 或虧損。
- (ii) 在其他所有情況下,差額予以遞延,確認首日損益的時間逐項釐定。其可於工具至期內攤銷,或遞延直至工具的公平值可使用市場可觀察數據釐定,或透過結算變現。

31 December 2018 二零一八年十二月三十一日

2.4 Summary of significant accounting policies (continued)

Financial assets and liabilities (continued)

- (a) Financial assets
 - (i) Classification and subsequent measurement
 The Group's financial assets include accounts receivable,
 deposits and other receivables, loans and advances to
 customers, client trust bank balances, financial assets at
 fair value through profit or loss, receivable from reverse
 repurchase agreements, derivative financial instruments,
 other assets and cash and cash equivalent.

From 1 January 2017, the Group has applied HKFRS 9 and classifies its financial assets in the following measurement categories:

- (i) Fair value through profit or loss (FVTPL);
- (ii) Fair value through other comprehensive income (FVOCI); or
- (iii) Amortised cost.

The classification requirements for debt and equity instruments are described below:

<u>Debt instruments</u>

Classification and subsequent measurement of debt instruments depend on:

- the Group's business model for managing the asset;
- (ii) the cash flows characteristics of the asset.

2.4 主要會計政策概要(續)

金融資產及負債(續)

- (a) 金融資產 (i) 分類

自二零一七年一月一日 起,本集團已應用香港 財務報告準則第9號並 按下列計量類別劃分其 金融資產:

- (i) 按公平值計入損益;
- (ii) 按公平值計入其 他全面收益;或
- (iii) 攤銷成本

债務及權益工具的分類 規定説明如下:

債務工具

債務工具的分類及隨後 計量視乎以下而定:

- (i) 本集團管理資產 的業務模式;及
- (ii) 資產的現金流量 特征。

31 December 2018 二零一八年十二月三十一日

2.4 Summary of significant accounting policies (continued)

Financial assets and liabilities (continued)

- (a) Financial assets (continued)
 - (i) Classification and subsequent measurement (continued)

 Debt instruments (continued)

Business model assessment:

The business model reflects how the Group manages the assets in order to generate cash flows. That is, whether the Group's objective is solely to collect the contractual cash flows from the assets or is to collect both the contractual cash flows and cash flows arising from the sale of assets. If neither of these is applicable (e.g. financial assets are held for trading purposes), then the financial assets are classified as part of 'other' business model and measured at FVTPL. Factors considered by the Group in determining the business model for a group of assets include past experience on how the cash flows for these assets were collected, how the asset's performance is evaluated and reported to key management personnel, how risks are assessed and managed and how managers are compensated.

SPPI test:

The Group assesses the contractual terms of instruments to identify whether the contractual cash flows are 'solely payments of principal and interest on the principal amount outstanding' ("SPPI"). Financial assets that are consistent with a basic lending arrangement are considered to meet the SPPI criterion. In a 'basic lending arrangement', consideration for the time value of money and credit risk are typically the most significant elements of interest. It may also include consideration for other basic lending risks such as liquidity risks, costs associated with holding the financial assets for a period of time (e.g., servicing or administrative costs) and a profit margin.

Financial assets with embedded derivatives are considered in their entirety when determining whether their cash flows are solely payments of principal and interest.

2.4 主要會計政策概要(續)

金融資產及負債(續)

- (a) 金融資產(續)
 - (i) 分類及隨後計量(續) 債務工具(續)

業務模式:

業務模式反映本集團如 何管理資產以產生現金 流量。亦即,本集團的 目標是否僅為自資產收 取現金流量或同時收取 合約現金流量及出售資 產產生的現金流量。如 果以上均不適用(例如 金融資產持作買賣), 則金融資產劃分為「其 他」業務模式的一部分 並按公平值計入損益計 量。本集團於釐定一組 資產的業務模式時考慮 的因素包括如何收取該 等資產的現金流量、資 產表現如何評估及如何 向主要管理人員呈報、 風險如何評估及管理 者薪酬等方面的過往經 驗。

僅為本金及利息付款:

本集團評估工具的合約 條款以識別合約現金 流量是否「僅為未償還 本金額的本金及利息付 款」。與基本借貸安排 相符的金融資產被視為 予符合僅為本金及利息 付款標準。在「基本借 貸安排」中,貨幣的時 間價值及信貸風險通 常為利息的最重要的考 慮因素。其所考慮的因 素亦可能包括其他基本 借貸風險,如流動性風 險、持有金融資產一段 期間的相關成本(例如 服務或行政成本)及利 潤率。

附帶嵌入式衍生金融工 具的金融資產於釐定其 現金流量是否僅為本金 及利息付款時整體予以 考慮。

31 December 2018 二零一八年十二月三十一日

2.4 Summary of significant accounting policies (continued)

Financial assets and liabilities (continued)

- (a) Financial assets (continued)
 - (i) Classification and subsequent measurement (continued)

 Debt instruments (continued)

SPPI test: (continued)

Based on these factors, the Group classifies its debt instruments into one of the following three measurement categories:

Amortised cost: Assets that are held for collection of contractual cash flows where those cash flows represent solely payments of principal and interest ("SPPI"), and that are not designated at FVTPL, are measured at amortised cost. The carrying amount of these assets is adjusted by any ECL allowance recognised and measured as described in note 2.4(a)(ii). Interest income from these financial assets is included in 'Interest and similar income' using the effective interest rate method.

Fair value through other comprehensive income (FVOCI): Financial assets that are held for collection of contractual cash flows and for selling the assets, where the assets' cash flows represent SPPI, and that are not designated at FVTPL, are measured at FVOCI. Movements in the carrying amount are taken through OCI, except for the recognition of impairment gains or losses, interest revenue and foreign exchange gains and losses on the instrument's amortised cost which are recognised in profit or loss. When the financial asset is derecognised, the cumulative gain or loss previously recognised in OCI is reclassified from equity to profit or loss and recognised in 'Net investment income'. Interest income from these financial assets is included in 'Interest income' using the effective interest rate method.

2.4 主要會計政策概要(續)

金融資產及負債(續)

- (a) 金融資產(續)
 - (i) 分類及隨後計量(續) 債務工具(續)

僅為本金及利息付款: (續)

基於該等因素,本集團 將其債務工具劃分為下 列三個計量類別:

按公平值計入其他全面 收益:持作收取合約現 金流量及出售的金融 資產,倘該等資產的現 金流量僅為本金及利息 付款,且未指定為按公 平值計入損益,則按平 值計入其他全面收益計 量。賬面值的變動計入 其他全面收益,惟工具 攤銷成本的減值收益 或虧損、利息收入及外 匯收益及虧損除外,在 此情況下於損益確認。 當金融資產被終止確認 時, 先前於其他全面收 益確認的累計收益或虧 損由權益重新分類至損 益並於「投資收入淨額」 確認。該等金融資產的 利息收入採用實際利率 法計入「利息收入」。

31 December 2018 二零一八年十二月三十一日

2.4 Summary of significant accounting policies (continued)

Financial assets and liabilities (continued)

- (a) Financial assets (continued)
 - (i) Classification and subsequent measurement (continued)

 Debt instruments (continued)

SPPI test: (continued)

Fair value through profit or loss (FVTPL): Assets that do not meet the criteria for amortised cost or FVOCI are measured at fair value through profit or loss. A gain or loss on a debt investment that is subsequently measured at fair value through profit or loss and is not part of a hedging relationship is recognised in profit or loss and presented in the statement of profit or loss and other comprehensive income within 'Net trading income' in the period in which it arises, unless it arises from debt instruments that were designated at fair value or which are not held for trading, in which case they are presented separately in 'Net investment income'. Interest income from these financial assets is included in 'Interest income' using the effective interest rate method

The Group reclassifies debt investments when and only when its business model for managing those assets changes. The reclassification takes place from the start of the first reporting period following the change. Such changes are expected to be very infrequent and none occurred during the period.

2.4 主要會計政策概要(續)

金融資產及負債(續)

- (a) 金融資產(續)
 - (i) 分類及隨後計量(續) 債務工具(續)

僅為本金及利息付款: (續)

按公平值計入損益:不 符合攤銷成本或按公平 值計入其他全面收益標 準的資產按公平值計入 損益計量。其後按公平 值計入損益且並非對衝 關係組成部分的債務投 資收益或虧損於損益計 量,並於其產生期間在 損益及其他全面收益表 的「交易收入淨額」內呈 列,除非其由指定為按 公平值計量或並非持作 買賣的債務工具產生, 在此情況下於「投資收 入淨額」內分開呈列。 該等金融資產的利息收 入採用實際利率法計入 「利息收入」。

31 December 2018 二零一八年十二月三十一日

2.4 Summary of significant accounting policies (continued)

Financial assets and liabilities (continued)

- (a) Financial assets (continued)
 - (i) Classification and subsequent measurement *(continued)*Equity instruments

Equity instruments are instruments that meet the definition of equity from the issuer's perspective; that is, instruments that do not contain a contractual obligation to pay and that evidence a residual interest in the issuer's net assets. Examples of equity instruments include basic ordinary shares.

The Group subsequently measures all equity investments at fair value through profit or loss, except where the Group's management has elected, at initial recognition, to irrevocably designate an equity investment at fair value through other comprehensive income. The Group's policy is to designate equity investments as FVOCI when those investments are held for purposes other than to generate investment returns. When this election is used, fair value gains and losses are recognised in OCI and are not subsequently reclassified to profit or loss, including on disposal. Impairment losses (and reversal of impairment losses) are not reported separately from other changes in fair value. Dividends, when represent a return on such investments, continue to be recognised in profit or loss as other income when the Group's right to receive payments is established.

Gains and losses on equity investments at FVTPL are included in the 'Net trading income' line in the statement of profit or loss and other comprehensive income.

2.4 主要會計政策概要(續)

金融資產及負債(續)

- (a) 金融資產(續)
 - (i) 分類及隨後計量(續) 權益工具

權益工具為從發行人的 角度符合權益定含義 具;亦即並不包含發 付款責任且為於為合行 淨資產剩餘權益 工具。權益工具的 口括基本普通股。

本集團隨後將所有權益 工具按公平值計入損益 計量,惟倘本集團管理 層於初始確認時不可 撤回地選擇指定權益工 具為按公平值計入其他 全面收益除外。本集團 的政策為,當權益投資 持作產生投資回報以外 的用途時,將該等投資 指定為按公平值計入其 他全面收益。當作出該 選擇時,公平值收益及 虧損於其他全面收益確 認,並隨後重新分類至 損益,包括於出售時。 減值虧損(及減值虧損 撥回)不與公平值的其 他變動分開呈報。該等 投資的回報產生的股 息,當本集團收取相關 款項的權利確立時繼續 於損益內確認為其他收 益。

按公平值計入損益的權益工具的盈利及虧損計入損益及其他全面收益表的「交易收益淨額」一項內。

31 December 2018 二零一八年十二月三十一日

2.4 Summary of significant accounting policies (continued)

Financial assets and liabilities (continued)

- (a) Financial assets (continued)
 - (ii) Impairment

The Group applies a simplified approach to measure ECL on accounts receivable and a general approach to measure ECL on loans and advances to customers, time deposits and other financial assets accounted for at amortised cost as well as loan commitment

Under the simplified approach, the Group measures the loss based on lifetime ECL. Under the general approach, financial assets migrate through the following three stages based on the change in credit risk since initial recognition:

Stage 1: 12-months ECL

For exposures where there has not been a significant increase in credit risk since initial recognition and that are not credit-impaired upon origination, the portion of the lifetime ECL associated with the probability of default events occurring within the next 12 months is recognised.

Stage 2: Lifetime ECL - not credit-impaired

For exposures where there has been a significant increase in credit risk since initial recognition but are not creditimpaired, a lifetime ECL (i.e. reflecting the remaining lifetime of the financial asset) is recognised.

2.4 主要會計政策概要(續)

金融資產及負債(續)

- (a) 金融資產(續)
 - (ii) 減值

根據簡易方法,本集團 根據生命周期的預期 用損失計量虧損。按照 一般方法,金融工具乃 基於初步確認後的下列 基於變動,透過下 個階段予以轉撥:

第1階段:十二個月的預期信用損失

第2階段:生命周期的預期信用損失-並無信貸減值

至於自初步確認後的信 貸風險出現重大變動, 惟並無信貸減值的情 況,乃確認生命周期的 預期信用損失,即金融 工具剩餘生命周期。

31 December 2018 二零一八年十二月三十一日

2.4 Summary of significant accounting policies (continued)

Financial assets and liabilities (continued)

- (a) Financial assets (continued)
 - (ii) Impairment (continued)

Stage 3: Lifetime ECL - credit-impaired

Exposures are assessed as credit-impaired when one or more events that have a detrimental impact on the estimated future cash flows of that asset have occurred. For exposures that have become credit-impaired, a lifetime ECL is recognised and interest revenue is calculated by applying the effective interest rate to the amortised cost (net of provision) rather than the gross carrying amount.

At each reporting date, the Group assesses whether there has been a significant increase in credit risk for exposures since initial recognition by comparing the risk of default occurring over the expected life between the reporting date and the date of initial recognition. The Group considers reasonable and supportable information that is relevant and available without undue cost or effort for this purpose. This includes quantitative and qualitative information and also, forward-looking analysis. For certain portfolio of margin loans, the Group rebuts the presumption that there have been significant increases in credit risk since initial recognition when financial assets are more than 30 days past due as management considers the probability of default is highly correlated with the collateral value rather than the past due days.

2.4 主要會計政策概要(續)

金融資產及負債(續)

- (a) 金融資產(續)
 - (ii) 減值(續)

於各報告日期,本集團 會將由報告日期至初步 確認日期的預計生命周 期內發生的違約風險比 較,以評估自初步確認 以來信貸風險是否顯 著增加。本集團就此會 考慮相關及毋須支付過 多成本或努力而已可得 的合理及具支持理據 的資料,當中包括量化 及質化資料以及前瞻性 分析。關於若干孖展貸 款組合,當金融資產逾 期超過30日時,由於管 理層認為違約機會與抵 押價值(而非逾期天數) 具密切關連,故本集團 將自初步確認以來信貸 風險顯著增加的假設推 翻。

31 December 2018 二零一八年十二月三十一日

2.4 Summary of significant accounting policies (continued)

Financial assets and liabilities (continued)

- (a) Financial assets (continued)
 - (ii) Impairment (continued)

<u>Stage 3: Lifetime ECL - credit-impaired (continued)</u>

The Group assesses whether the credit risk on an exposure has increased significantly on an individual or collective basis. For the purposes of a collective evaluation of impairment, financial instruments are grouped on the basis of shared credit risk characteristics, taking into account instrument type, remaining term to maturity and other relevant factors.

The amount of ECL is measured as the probability-weighted present value of all cash shortfalls over the expected life of the financial asset discounted at its original effective interest rate. The cash shortfall is the difference between all contractual cash flows that are due to the Company and all the cash flows that the Company expects to receive. The amount of the loss is recognised using a provision for doubtful debts account.

If, in a subsequent period, credit quality improves and reverses any previously assessed significant increase in credit risk since origination, then the provision for doubtful debts reverts from lifetime ECL to 12-months ECL.

2.4 主要會計政策概要(續)

金融資產及負債(續)

- (a) 金融資產(續)
 - (ii) 減值(續)

第3階段:生命周期的預期信用損失—信貸減值(續)

本集團按個別或集體基 著增加。為集體語類 值,本集團按共享, 值,本集團按共享, 處到工具類別及 處到工具類別及 期之剩餘年期及其 關因素,將金融工具分 門別類。

倘於往後期間,信貸質 素改善及撥回早前所風 的顯著增長,則將民 的顯著增長,則的預 減值由生命周期的預 信用損失恢復為十二個 月的預期信用損失。

31 December 2018 二零一八年十二月三十一日

2.4 Summary of significant accounting policies (continued)

Financial assets and liabilities (continued)

- (a) Financial assets (continued)
 - (iii) Modification of loans

The Group sometimes renegotiates or otherwise modifies the contractual cash flows of loans to customers. When this happens, the Group assesses whether or not the new terms are substantially different to the original terms. The Group does this by considering, among others, the following factors:

- If the borrower is in financial difficulty, whether the modification merely reduces the contractual cash flows to amounts the borrower is expected to be able to pay.
- Whether any substantial new terms are introduced, such as a profit share/equity-based return that substantially affects the risk profile of the loan.
- Significant extension of the loan term when the borrower is not in financial difficulty.
- Significant change in the interest rate.
- Change in the currency the loan is denominated in.
- Insertion of collateral, other security or credit enhancements that significantly affect the credit risk associated with the loan.

2.4 主要會計政策概要(續)

金融資產及負債(續)

- (a) 金融資產(續)
 - (iii) 貸款的修訂

- 借款人是否面臨 財務困境,修合的 是否僅僅將合約 現金流量減的至 借款人預期能夠 支付的金額。
- 是否引入任何實質性的新條例 質性的新的實別 如對產生質於 狀況產生質分成 響的利潤基 以權益為基礎的 回報。
- 當借款人未面臨 財務困境時大幅 延長貸款期限。
- 利率大幅變動。
- 貸款的計價貨幣變動。
- 插入對貸款相關的信貸風險產生重大影響的抵押、其他擔保或強化信貸條件。

31 December 2018 二零一八年十二月三十一日

2.4 Summary of significant accounting policies (continued)

Financial assets and liabilities (continued)

- (a) Financial assets (continued)
 - (iii) Modification of loans (continued)

If the terms are substantially different, the Group derecognises the original financial asset and recognises a 'new' asset at fair value and recalculates a new effective interest rate for the asset. The date of renegotiation is consequently considered to be the date of initial recognition for impairment calculation purposes, including for the purpose of determining whether a significant increase in credit risk has occurred. However, the Group also assesses whether the new financial asset recognised is deemed to be credit-impaired at initial recognition, especially in circumstances where the renegotiation was driven by the debtor being unable to make the originally agreed payments. Differences in the carrying amount are also recognised in profit or loss as a gain or loss on derecognition.

If the terms are not substantially different, the renegotiation or modification does not result in derecognition, and the Group recalculates the gross carrying amount based on the revised cash flows of the financial asset and recognises a modification gain or loss in profit or loss. The new gross carrying amount is recalculated by discounting the modified cash flows at the original effective interest rate (or credit-adjusted effective interest rate for purchased or originated credit-impaired financial assets).

2.4 主要會計政策概要(續)

金融資產及負債(續)

- (a) 金融資產(續)
 - (iii) 貸款的修訂(續)

倘若條款存在較大差 異,則本集團終止確認 原金融資產並按公平值 確認一項「新」資產,並 重新計算該資產新的實 際利率。重訂日期因而 被視為就減值計算而言 (包括就釐定信貸風險 是否大幅增加而言)的 初始確認日期。然而, 本集團亦評估所確認的 新金融資產於初始確認 時是否出現信貸減值, 特別是當重訂是在債務 人無法作出原定付款而 促成的情況下。賬面值 差額亦於損益確認為終 止確認盈利或虧損。

31 December 2018 二零一八年十二月三十一日

2.4 Summary of significant accounting policies (continued)

Financial assets and liabilities (continued)

- (a) Financial assets (continued)
 - (iv) Derecognition other than on a modification
 Financial assets, or a portion thereof, are derecognised
 when the contractual rights to receive the cash flows
 from the assets have expired, or when they have been
 transferred and either (i) the Group transfers substantially
 all the risks and rewards of ownership, or (ii) the Group
 neither transfers nor retains substantially all the risks and
 rewards of ownership and the Group has not retained
 control.

The Group enters into transactions where it retains the contractual rights to receive cash flows from assets but assumes a contractual obligation to pay those cash flows to other entities and transfers substantially all of the risks and rewards. These transactions are accounted for as 'pass through' transfers that result in derecognition if the Group:

- (i) has no obligation to make payments unless it collects equivalent amounts from the assets;
- (ii) is prohibited from selling or pledging the assets; and
- (iii) has an obligation to remit any cash it collects from the assets without material delay.

2.4 主要會計政策概要(續)

金融資產及負債(續)

- (a) 金融資產(續)
 - (iv) 終止確認(修訂除外) 當收取現金資產現外 量的合約權利(ii)]本集 轉讓所有權的絕(iii)]本與 轉讓所有權的絕或(ii) 與既未轉讓亦未知留 與既未轉讓亦未知 回報且本集團金融保 控制權時,則金融保資 控制權時,則金融企 。 認。

- (i) 本集團除非在收取來自該等資產的同等金額的情況下,否則並無付款責任:
- (ii) 本集團被禁止出 售或質押該等資 產:及
- (iii) 本集團於收取來 自該等資產的現 金後有責任在不 出現重大延誤的 情況下將現金匯 出。

31 December 2018 二零一八年十二月三十一日

2.4 Summary of significant accounting policies (continued)

Financial assets and liabilities (continued)

- (a) Financial assets (continued)
 - (iv) Derecognition other than on a modification (continued)

Collateral (shares and bonds) furnished by the Group under standard repurchase agreements and securities lending and borrowing transactions is not derecognised because the Group retains substantially all the risks and rewards on the basis of the predetermined repurchase price, and the criteria for derecognition are therefore not met. This also applies to certain securitisation transactions in which the Group retains a subordinated residual interest.

(b) Financial liabilities

Classification and subsequent measurement

In both the current and prior period, financial liabilities are classified as subsequently measured at amortised cost, except for:

Financial liabilities at fair value through profit or loss: this classification is applied to derivatives and financial liabilities held for trading. Gains or losses on financial liabilities designated at fair value through profit or loss are presented partially in other comprehensive income (the amount of change in the fair value of the financial liability that is attributable to changes in the credit risk of that liability, which is determined as the amount that is not attributable to changes in market conditions that give rise to market risk) and partially profit or loss (the remaining amount of change in the fair value of the liability). This is unless such a presentation would create, or enlarge, an accounting mismatch, in which case the gains and losses attributable to changes in the credit risk of the liability are also presented in profit or loss.

Financial liabilities are derecognised when the obligation specified in the contract is discharged or cancelled, or expires.

2.4 主要會計政策概要(續)

金融資產及負債(續)

- (a) 金融資產(續)
 - (iv) 終止確認(修訂除外) (續)

(b) 金融負債

分類及隨後計量

於本期間及過往期間,金融 負債分類為隨後按攤銷成本 計量,惟以下除外:

倘合約中列明的責任被解除、 取消或到期,則須終止確認 金融負債。

31 December 2018 二零一八年十二月三十一日

2.4 Summary of significant accounting policies (continued)

Derivative financial instruments

The Group's derivative financial instruments are initially recognised at their fair value on the date on which a derivative contract is entered into and are subsequently remeasured at fair value.

Derivatives are carried as assets when the fair value is positive and as liabilities when the fair value is negative. Any gains or losses arising from changes in fair value of derivatives are taken directly to statement of profit or loss and other comprehensive income.

Whilst the Group enters into a derivative contract for trading purposes or to provide economic hedges under the Group's risk management framework, it does not apply hedge accounting.

Offsetting of financial instruments

Financial assets and financial liabilities are offset and the net amount is reported in the statement of financial position if there is a currently enforceable legal right to offset the recognised amounts and there is an intention to settle on a net basis, or to realise the assets and settle the liabilities simultaneously.

Shares held under the share award scheme

Own equity instruments which are reacquired (shares held under the share award scheme) are recognised at cost and deducted from equity. No gain or loss is recognised in profit or loss on the purchase, sale, issue or cancellation of the Group's own equity instruments. Any difference between the carrying amount and the consideration is recognised in equity.

Client trust bank balances

The Group maintains trust and segregated accounts with authorised financial institutions to hold clients' deposits arising from normal business transactions. The Group has classified the clients' monies as client trust bank balances under the current assets in the consolidated statement of financial position as the Group is allowed to retain some or all of the interest income on the clients' monies and recognised corresponding accounts payable to the respective customers in the current liabilities clients on grounds that it is liable for any loss or misappropriation of clients' monies. Under the Hong Kong Securities and Futures Ordinance (Cap. 571) and the Hong Kong Insurance Companies Ordinance (Cap. 41), the Group is not allowed to use the clients' monies to settle its own obligation.

2.4 主要會計政策概要(續)

衍生金融工具

本集團衍生金融工具於衍生合約訂 立日期初步按其公平值確認,其後 按公平值再次計量。

倘公平值為正數,衍生工具以資產 入賬,而公平值倘為負數,則以負 債入賬。衍生工具的公平值變動產 生的任何盈虧直接計入損益及其他 全面收益表。

當本集團根據本集團風險管理框架 為交易目的或提供經濟對沖而訂立 衍生工具合約時,並不應用對沖會 計。

抵銷金融工具

倘存在現時可強制執行的法律權利 可抵銷已確認金額,且有意以淨額 基準結算或同時變現資產及清償 負債,則可抵銷金融資產及金融負 債,而淨額於財務狀況表呈報。

股份獎勵計劃項下持有的股份 購回本身的權益工具(股份獎勵計 劃項下持有的股份)按成本確認 於權益中扣除。本集團購買、出 售、發行或註銷本身的權益工具所 得收益或虧損將不計入損益賬。 面值與代價之間的任何差額於權益 確認。

客戶信託銀行結餘

31 December 2018 二零一八年十二月三十一日

2.4 Summary of significant accounting policies (continued)

Fiduciary activities

Apart from the client trust bank balances as mentioned above, the Group provides brokerage and asset management services and the Group acts in a fiduciary capacity which results in the holding or placing of assets on behalf of its customers. These assets and any gains or losses arising thereon are not included in these financial statements as the Group has no contractual rights to these assets and its gains or losses under fiduciary activities.

Cash and cash equivalents

For the purpose of the consolidated statement of cash flows, cash and cash equivalents comprise cash on hand and demand deposits, and have a short maturity of generally within three months when acquired, less bank overdrafts which are repayable on demand and form an integral part of the Group's cash management.

For the purpose of the consolidated statement of financial position, cash and cash equivalents comprise cash on hand and at banks, including term deposits, and assets similar in nature to cash, which are not restricted as to use.

Other assets

Other assets represent the deposits and admission fee paid to the Stock Exchange, Hong Kong Futures Exchange Limited, Hong Kong Securities Clearing Company Limited and other regulators. They are intended to be held on a long-term basis and are stated at cost less impairment losses.

Provisions

A provision is recognised when a present obligation (legal or constructive) has arisen as a result of a past event and it is probable that a future outflow of resources will be required to settle the obligation, provided that a reliable estimate can be made of the amount of the obligation.

When the effect of discounting is material, the amount recognised for a provision is the present value at the end of the reporting period of the future expenditures expected to be required to settle the obligation. The increase in the discounted present value amount arising from the passage of time is included in finance costs in profit or loss.

2.4 主要會計政策概要(續)

受託活動

除上文所述的客戶信託銀行結餘外,本集團提供經紀服務及資產管理服務,本集團在當中以受託人身份行事,以致須代其客戶持有或配售資產。該等資產及其所產生的任何收益或虧損不會計入本財務報表,原因為本集團對該等資產及其稅數人。 根據受託活動的收益或虧損概無合約權利。

現金及現金等價物

就綜合現金流量表而言,現金及現金等價物包括手頭現金及活期存款,通常於收取時到期日為三個月以內,減須按要求償還的銀行透支,並構成本集團現金管理的一部分。

就綜合財務狀況表而言,現金及現金等價物包括手頭及銀行現金(包括定期存款及與現金性質相似的資產),其用途並無限制。

其他資產

其他資產指支付予聯交所、香港期 貨交易所有限公司、香港中央結算 有限公司及其他監管機構的按金及 准入費。其他資產擬作長期持有, 並按成本減去減值虧損列賬。

撥備

由於過往發生的事件引致目前出現 法定或推定責任,而該等責任很可 能導致日後資源流出以履行責任, 並能夠可靠估計責任金額時,則確 認撥備。

當有重大折現影響時,會就預期須用作支付責任的未來開支於報告期未的現值確認撥備。因時間流逝所導致折現現值的金額增加,會列入損益賬的融資成本。

31 December 2018 二零一八年十二月三十一日

2.4 Summary of significant accounting policies (continued)

Income tax

Income tax comprises current and deferred tax. Income tax relating to items recognised outside profit or loss is recognised outside profit or loss, either in other comprehensive income or directly in equity.

Current tax assets and liabilities for the current and prior periods are measured at the amount expected to be recovered from or paid to the taxation authorities, based on tax rates (and tax laws) that have been enacted or substantively enacted by the end of the reporting period, taking into consideration interpretations and practices prevailing in the countries in which the Group operates.

Deferred tax is provided, using the liability method, on all temporary differences at the end of the reporting period between the tax bases of assets and liabilities and their carrying amounts for financial reporting purposes.

Deferred tax liabilities are recognised for all taxable temporary differences, except:

- when the deferred tax liability arises from the initial recognition
 of goodwill or an asset or liability in a transaction that is not a
 business combination and, at the time of the transaction, affects
 neither the accounting profit nor taxable profit or loss; and
- in respect of taxable temporary differences associated with investments in subsidiaries, when the timing of the reversal of the temporary differences can be controlled and it is probable that the temporary differences will not reverse in the foreseeable future.

2.4 主要會計政策概要(續)

所得税

所得税包括即期及遞延税項。於損益賬外確認的各項目,其有關所得 税於損益賬外的其他全面收益或 直接於權益內確認。

本期及過往期間的即期税項資產及負債乃經考慮本集團經營所在國家的現行詮釋及慣例,根據於報告期末的已制訂或實際已制定的稅率(及稅務法例),按預期可自稅務機關收回或付予稅務機關的數額計量。

於報告期末,資產與負債的稅基與 其作為財務申報用途的賬面值之間 的所有暫時差額,須按負債法就遞 延稅項撥備。

所有應課税暫時差額均會確認遞延 税項負債,惟以下情況例外:

- 非業務合併的交易中經初始 確認商譽或資產或負債而產 生的遞延税項負債,而有關 交易對會計溢利或應課税損 益概無構成影響;及
- 對於涉及於附屬公司的投資的應課稅暫時差額而言,撥回暫時差額的時間可以控制,而暫時差額很可能不會在可見將來撥回。

31 December 2018 二零一八年十二月三十一日

2.4 Summary of significant accounting policies (continued)

Income tax (continued)

Deferred tax assets are recognised for all deductible temporary differences, the carryforward of unused tax credits and any unused tax losses. Deferred tax assets are recognised to the extent that it is probable that taxable profit will be available against which the deductible temporary differences, the carryforward of unused tax credits and unused tax losses can be utilised, except:

- when the deferred tax asset relating to the deductible temporary differences arises from the initial recognition of an asset or liability in a transaction that is not a business combination and, at the time of the transaction, affects neither the accounting profit nor taxable profit or loss; and
- in respect of deductible temporary differences associated with investments in subsidiaries, deferred tax assets are only recognised to the extent that it is probable that the temporary differences will reverse in the foreseeable future and taxable profit will be available against which the temporary differences can be utilised.

The carrying amount of deferred tax assets is reviewed at the end of each reporting period and reduced to the extent that it is no longer probable that sufficient taxable profit will be available to allow all or part of the deferred tax asset to be utilised. Unrecognised deferred tax assets are reassessed at the end of each reporting period and are recognised to the extent that it has become probable that sufficient taxable profit will be available to allow all or part of the deferred tax asset to be recovered.

Deferred tax assets and liabilities are measured at the tax rates that are expected to apply to the period when the asset is realised or the liability is settled, based on tax rates (and tax laws) that have been enacted or substantively enacted by the end of the reporting period.

2.4 主要會計政策概要(續)

所得税(續)

對於所有可予扣減的暫時差額、承前未動用税項抵免及未動用税項 虧損,均確認遞延税項資產。若很可能出現應課税溢利用以抵銷該等可扣減暫時差額、承前未動用税項 抵免及未動用税項虧損,則遞延税 項資產可確認入賬,惟以下情況例外:

- 非業務合併的交易中初始確認資產或負債而產生可扣減暫時差額的遞延税項資產,而有關交易對會計溢利或應課稅損益概無構成影響;及
- 對於涉及於附屬公司的投資的可扣減暫時差額而言,只有在暫時差額很可能於可見將來撥回,且很可能出現應課稅溢利用以抵銷該等暫時差額時,方會確認遞延稅項資產。

遞延稅項資產的賬面值乃於各報告期末進行審閱,並予以相應扣減,直至不可能有足夠應課稅溢利用以抵銷全部或部分遞延稅項資產乃強。未確認的遞延稅項資產乃強之, 可能獲得足夠應課稅溢利以抵對全部或部分遞延稅項資產的情況下。報告期末重新評估並予以確認。

遞延税項資產及負債乃根據於各報告期末已實施或實質上已實施的稅率(及稅務法例),按變現資產或清償負債的期間預期適用的稅率予以計量。

31 December 2018 二零一八年十二月三十一日

2.4 Summary of significant accounting policies (continued)

Revenue recognition (applicable from 1 January 2018)

Revenue from contracts with customers

Revenue from contracts with customers is recognised when control of goods or services is transferred to the customers at an amount that reflects the consideration to which the Group expects to be entitled in exchange for those goods or services.

When the consideration in a contract includes a variable amount, the amount of consideration is estimated to which the Group will be entitled in exchange for transferring the goods or services to the customer. The variable consideration is estimated at contract inception and constrained until it is highly probable that a significant revenue reversal in the amount of cumulative revenue recognised will not occur when the associated uncertainty with the variable consideration is subsequently resolved.

Provision of securities and futures brokerage services

The performance obligation is satisfied at a point in time when the customer has obtained control of the service, generally when the trades are executed.

Provision of investment banking services

The performance obligation for sponsoring and certain consultancy and financial advisory services are fulfilled when all the relevant duties of a sponsor or a financial advisor as stated in the contract are completed.

Revenue from sponsoring fee is recognised at a point in time when all the relevant duties of a sponsor as stated in the contract are completed. Certain consultancy and financial advisory services' performance obligations are satisfied over time as services are rendered if the customer simultaneously receives and consumes the benefits provided by the Group.

2.4 主要會計政策概要(續)

收入確認(自二零一八年一月一 日起採納)

客戶合約收益

當商品或服務的控制權轉移至客戶時,則按可反映本集團預期將就該 等商品或服務交換可收取的代價金 額確認客戶合約收益。

倘合約代價包含可變金額,則按本 集團將就轉移商品或服務予客戶交 換所得金額估計代價金額。可變代 價於合約開始時估計及受限制,直 至與可變代價相關的不確定因素其 後解除時累計已確認的收入很可能 不會發生重大撥回。

提供證券及期貨經紀服務

履約責任在客戶取得服務控制權之時達成,通常為交易簽立時。

提供投資銀行服務

保薦及若干顧問及財務諮詢服務的 履約責任乃於合約所載保薦人或財 務顧問相關職責全部完成時達成。

保薦費用所得收入於合約所載保 薦人相關職責全部完成時確認。倘 客戶同時收到及消耗本集團提供的 利益,則若干顧問及財務諮詢服務 履約責任隨提供服務而達成。

31 December 2018 二零一八年十二月三十一日

2.4 Summary of significant accounting policies (continued)

Revenue recognition (applicable from 1 January 2018) (continued)

Provision of asset management services

Revenue from asset management services is recognised over time as the services are provided. Fees for asset management services are calculated based on a fixed percentage of the value of assets managed.

Performance fees are recognised on the performance fee valuation day of the investment funds and managed accounts when there is a positive performance for the relevant performance period and it is determined that it will not result in significant reversal in a subsequent period, taking into consideration the relevant basis of calculation for the investment funds and managed accounts.

Fund distribution activities are separate performance obligations from the asset management and the obligation being satisfied at a point in time upon the investors' subscription. Subscription and handling fees relating to the distribution services are recognised at a point in time when the services are performed and the amount is known.

Provision of wealth management service

The performance obligation relating to the insurance brokerage service is satisfied at the point when the terms of the insurance policy have been agreed contractually by the insurer and policyholder, and the insurer has a present right to payment from the policyholder (the "transaction date").

Revenue from other sources and other income

Interest income is recognised on an accrual basis using the effective interest method by applying the rate that exactly discounts the estimated future cash receipts over the expected life of the financial instrument or a shorter period, when appropriate, to the net carrying amount of the financial asset.

2.4 主要會計政策概要(續)

收入確認(自二零一八年一月一日起採納)(續)

提供資產管理服務

資產管理服務所得收入隨提供服 務確認。資產管理服務費用按所 管理資產價值的某個固定百分比計 算。

倘於相關表現期間有正面表現,且 釐定不會導致後續期間作出重大撥 回(當中考慮投資基金及管理賬戶 的相關計算基準),則表現費於投 資基金及管理賬戶的表現費估值日 確認。

基金分派活動是獨立於資產管理 的表現責任,該責任於投資者認購 後在某一時間點履行。與分銷服務 有關的認購及手續費於提供服務且 金額已知時在某時間點確認。

提供理財服務

與保險經紀服務有關的履約責任於 保險公司與保單持有人以合約協定 保單條款,且保險公司有現有權利 向保單持有人收取付款時(「交易日期」)履行。

來自其他來源的收益及其他收入 利息收入使用實際利率法,採用將 金融工具預期年期內(或較短期間 (如適用))的估計未來現金收款準 確貼現至金融資產賬面淨值的利 率,按累計基準確認。

31 December 2018 二零一八年十二月三十一日

2.4 Summary of significant accounting policies (continued)

Revenue recognition (applicable before 1 January 2018)

Revenue is recognised when it is probable that the economic benefits will flow to the Group and when the revenue can be measured reliably, on the following bases:

- commission income from securities, futures and options brokerage, on the transaction dates when the relevant contract notes are exchanged;
- (ii) net income from leveraged foreign exchange transactions, on the contract dates;
- (iii) commission income from the provision of insurance brokerage services, on an accrual basis in accordance with the terms of the underlying agreements;
- (iv) commission income from underwriting/placing/sub-underwriting in securities, on execution of each significant act based on the terms of underlying agreements and mandates;
- (v) management, consultancy, financial advisory fees and handling income, when the services have been rendered;
- (vi) interest income, on an accrual basis using the effective interest method by applying the rate that exactly discounts the estimated future cash receipts over the expected life of the financial instrument or a shorter period, when appropriate, to the net carrying amount of the financial asset;
- (vii) dividend income, when the shareholders' right to receive payment has been established;

2.4 主要會計政策概要(續)

收入確認(於二零一八年一月一 日前採納)

收入乃於經濟利益很可能流入本集 團及收入能可靠計量時確認,基準 如下:

- (i) 證券、期貨及期權經紀的佣金收入,於交易日交換有關成交單據時確認:
- (ii) 槓桿外匯交易收入淨額於合 約日期獲確認;
- (iii) 提供保險經紀服務的佣金收入,根據相關協議的條款按應計基準確認;
- (iv) 包銷/配售/分包銷證券的 佣金收入,乃根據相關協議 及授權的條款於執行每一個 重大行動時確認;
- (v) 管理、諮詢、財務顧問費及 手續費收入,於提供該等服 務時確認;
- (vi) 利息收入按應計方式以實際 利率法確認,方法是將金融 工具在預計可用年期或較短 期間估計未來現金收入以適 用利率準確折現計算至金融 資產賬面淨值:
- (vii) 股息收入,於股東收取該款 項的權利獲確立時確認;

31 December 2018 二零一八年十二月三十一日

2.4 Summary of significant accounting policies (continued)

Revenue recognition (applicable before 1 January 2018) *(continued)*

- (viii) performance fees, on the day of the investment funds and managed accounts when there is a positive performance for the relevant performance period, taking into consideration the relevant basis of calculation for the investment funds and managed accounts;
- (ix) information services income, when the services have been rendered;
- (x) rental income, on a time proportion basis over the lease term;
- (xi) net gains/losses on financial assets at fair value through profit or loss and those held for trading, including realised gains/losses which are recognised on the transaction dates when the relevant contract notes are exchanged; and unrealised fair value gains/ losses which are recognised in the period in which they arise.

Employee benefits

(a) Retirement benefit scheme

The Group operates a defined contribution Mandatory Provident Fund retirement benefit scheme (the "MPF Scheme") under the Mandatory Provident Fund Schemes Ordinance for all of its employees. Contributions are made based on a percentage of the employees' basic salaries and are charged to profit or loss as they become payable in accordance with the rules of the MPF Scheme. The assets of the MPF Scheme are held separately from those of the Group in an independently administered fund. The Group's employer contributions vest fully with the employees when contributed into the MPF Scheme.

(b) Bonuses

The Group recognises a liability and an expense for bonuses, based on an approved formula that takes into consideration the profit attributable to the Group after certain adjustments. The Group recognises a provision where contractually obliged or where there is a past practice that has created a constructive obligation.

2.4 主要會計政策概要(續)

收入確認(於二零一八年一月一 日前採納)(續)

- (viii) 倘於有關表現期間表現良好, 在計及投資基金及管理賬戶 的相關計算基準下,則表現 費會於投資基金及管理賬戶 日期予以確認;
- (ix) 信息服務費收入,於提供該 等服務時確認;
- (x) 租金收入,根據租期按時間 比例基準確認;及
- (xi) 按公平值計入損益及持作買 賣的金融資產的收益/虧損 淨額包括已變現收益/虧損, 於交易日交換有關成交單據 時確認;及未變現公平值收 益/虧損於產生期間確認。

僱員福利

(a) 退休福利計劃

(b) 花紅

本集團按照認可計算方法就 花紅確認負債及開支,該計 算方法已考慮本集團應佔溢 利並作出若干調整。於出現 合約責任或過往慣例引致推 定責任時,本集團即確認撥 備。

31 December 2018 二零一八年十二月三十一日

2.4 Summary of significant accounting policies (continued)

Employee benefits (continued)

(c) Share-based payments

The Group operates two equity-settled share-based compensation schemes including a share option scheme and a share award scheme for the purpose of assisting in recruiting, retaining and motivating key staff members. Employees (including directors) of the Group receive remuneration in the form of share-based payments, whereby employees render services as consideration for equity instruments ("equity-settled transactions").

The cost of equity-settled transactions with employees is measured by reference to the fair value at the date at which they are granted. The cost of equity-settled transactions is recognised, together with a corresponding increase in the "share award reserve" and "share option reserve" under equity, over the period in which the performance and/or service conditions are fulfilled in share-based compensation expense. The cumulative expense recognised for equity-settled transactions at the end of each reporting period until the vesting date reflects the extent to which the vesting period has expired and the Group's best estimate of the number of equity instruments that will ultimately vest. The charge or credit to profit or loss for a period represents the movement in the cumulative expense recognised as at the beginning and end of that period.

No expense is recognised for awards that do not ultimately vest, except for equity-settled transactions where vesting is conditional upon a market or non-vesting condition, which are treated as vesting irrespective of whether or not the market or non-vesting condition is satisfied, provided that all other performance and/or service conditions are satisfied.

Where the terms of an equity-settled award are modified, as a minimum an expense is recognised as if the terms had not been modified. In addition, an expense is recognised for any modification that increases the total fair value of the share-based payments, or is otherwise beneficial to the employee as measured at the date of modification.

2.4 主要會計政策概要(續)

僱員福利(續)

(c) 以股份為基礎付款

與僱員以權益結算交易的成 本乃參考其於授出日期的公 平值計量。以權益結算交易 的成本於表現及/或服務條 件達成期間與相應的權益下 「股份獎勵儲備」及「購股權儲 備」增加一併在以股份為基礎 補償開支下確認。於各報告 期末直至歸屬日期就以權益 結算交易確認的累計開支, 反映歸屬期間已屆滿及本集 團將最終歸屬的權益工具數 目的最佳估計。於某期間的 損益賬內扣除或計入的金額 指於該期間的期初及期末確 認的累計開支變動。

最終並無歸屬的獎勵不會確認支銷,惟歸屬以市場國以市場國際條件為條件的以權益就算交易除外,無論市場或結 算交易除外,無論市場或結 歸屬條件是否達成,其均均 被視為已歸屬,惟所有其也 表現及/或服務條件須已達 成。

31 December 2018 二零一八年十二月三十一日

2.4 Summary of significant accounting policies (continued)

Employee benefits (continued)

(c) Share-based payments (continued)

Where an equity-settled award is cancelled, it is treated as if it had vested on the date of cancellation, and any expense not yet recognised for the award is recognised immediately. This includes any award where non-vesting conditions within the control of either the Group or the employee are not met. However, if a new award is substituted for the cancelled award, and is designated as a replacement award on the date that it is granted, the cancelled and new awards are treated as if they were a modification of the original award, as described in the previous paragraph.

The dilutive effect (if any) of outstanding options is reflected as additional share dilution in the computation of earnings per share.

Dividends

Final dividends are recognised as a liability when they are approved by the shareholders in a general meeting.

Interim dividends are simultaneously proposed and declared, because the Company's articles of association grant the directors the authority to declare interim dividends. Consequently, interim dividends are recognised immediately as a liability when they are proposed and declared.

Securities borrowing and lending agreements

The Group has engaged in the securities borrowing and lending business with financial institutions and the Group's customers, under which all transactions are secured in the form of cash. The Group maintains no net position in such securities borrowing and lending transactions and is not subject to significant price risk. However, under the securities borrowing and lending arrangements, the cash collateral received and cash collateral placed is included in the accounts payable and accounts receivable from brokers and dealers respectively. Fees received or paid in connection with securities borrowing and lending is recorded as interest income or interest expense, respectively.

2.4 主要會計政策概要(續)

僱員福利(續)

(c) 以股份為基礎付款(續)

尚未行使購股權的攤薄影響 (如有)乃於計算每股盈利時 反映為額外股份攤薄。

股息

末期股息將於股東大會上獲股東 批准後確認為負債。

由於公司組織章程細則授予董事會權力宣派中期股息,擬派中期股息 可即時宣派。因此,中期股息於建 議派發及宣派時即時確認為負債。

證券借貸協議

31 December 2018 二零一八年十二月三十一日

2.4 Summary of significant accounting policies (continued)

Assets sold under repurchase agreements (repos)

In addition, the Group may enter into repurchase agreements whereby securities are sold to third parties with a concurrent agreement to repurchase the securities at a specified date. The securities related to these agreements are not derecognised from the Group's financial statements, but are retained within the appropriate financial assets classification. The Group may be required to provide additional collateral based on the fair value of the underlying assets if necessary.

Assets purchased under agreements to resell (reverse repos)

The Group may enter into purchases of assets under agreements to resell. Reverse repos are initially recorded at the cost of the loan or collateral advanced in the consolidated statement of financial position. These securities are not recognised in the Group's consolidated statement of financial position as the counterparty retains substantially all risks and returns of the securities. In the event of failure by the counterparty to repay the loan, the Group has the right to the underlying assets.

Foreign currencies

These financial statements are presented in Hong Kong dollars, which is the Company's functional and presentation currency. Each entity in the Group determines its own functional currency and items included in the financial statements of each entity are measured using that functional currency. Foreign currency transactions recorded by the entities in the Group are initially recorded using their respective functional currency rates prevailing at the dates of the transactions. Monetary assets and liabilities denominated in foreign currencies are retranslated at the functional currency rates of exchange prevailing at the end of the reporting period. Differences arising on settlement or translation of monetary items are recognised in profit or loss.

The functional currencies of certain overseas subsidiaries are currencies other than the Hong Kong dollar. As at the end of the reporting period, the assets and liabilities of these entities are translated into Hong Kong dollars at the exchange rates prevailing at the end of the reporting period and their statements of profit or loss and other comprehensive income are translated into Hong Kong dollars at the weighted average exchange rates for the year.

2.4 主要會計政策概要(續)

根據回購協議出售的資產(回購協議)

此外,本集團可能訂立回購協議,據此向同時訂有於指定日期回開協議的第三方出售證券的協議的第三方出售證券團務等協議的證券不會在本集團的證券不會在本解於上確認,而是保留的當的金融資產分類內。於必要的公事團可能須基於相關資產的公平值提供額外抵押品。

根據重售協議(反向回購協議) 購置的資產

本集團可能根據重售協議進行資產 購買。反向回購協議初始按貸款或 墊付抵押品的成本於綜合財務狀 況表內入賬。該等證券未於本集 的綜合財務狀況表內確認,因為 易方保留相關證券的絕大部分 及回報。倘交易方未能償還於, 則本集團有權擁有相關資產。

外幣

若干海外附屬公司的功能貨幣並非 港元。於報告期末,有關實體的資 產與負債,按報告期末適用的匯率 換算為港元,而其損益及其他全面 收益表按本年度的加權平均匯率換 算為港元。

31 December 2018 二零一八年十二月三十一日

2.4 Summary of significant accounting policies (continued)

Foreign currencies (continued)

The resulting exchange differences are recognised in other comprehensive income and accumulated in the currency translation reserve. On disposal of a foreign operation, the component of other comprehensive income relating to that particular foreign operation is recognised in the consolidated statement of profit or loss and other comprehensive income.

Related parties

A party is considered to be related to the Group if:

- (a) the party is a person or a close member of that person's family and that person
 - (i) has control or joint control over the Group;
 - (ii) has significant influence over the Group; or
 - (iii) is a member of the key management personnel of the Group or of a parent of the Group;

or

- (b) the party is an entity where any of the following conditions applies:
 - (i) the entity and the Group are members of the same group;
 - (ii) one entity is an associate or joint venture of the other entity (or of a parent, subsidiary or fellow subsidiary of the other entity);

2.4 主要會計政策概要(續)

外幣(續)

因此而產生的匯兑差額於其他全面 收益確認並於貨幣換算儲備累計。 出售海外業務時,與該項特定海外 業務有關的其他全面收益的組成部 分在綜合損益及其他全面收益表中 確認。

關聯方

在下列情況下,一方將被視為與本 集團有關聯:

- (a) 該方為以下人士或以下人士家 族的近親屬:
 - (i) 控制或共同控制本集 團;
 - (ii) 對本集團有重大影響 力;或
 - (iii) 為本集團或本集團母公 司的主要管理層成員;

或

- (b) 該方為符合下列任何條件的 實體:
 - (i) 該實體與本集團屬同一 集團的成員公司;
 - (ii) 一間實體為另一實體 (或另一實體的母公司、 附屬公司或同系附屬公 司)的聯營公司或合資 公司;

31 December 2018 二零一八年十二月三十一日

2.4 Summary of significant accounting policies (continued)

Related parties (continued)

- (b) the party is an entity where any of the following conditions applies: *(continued)*
 - (iii) the entity and the Group are joint ventures of the same third party;
 - (iv) one entity is a joint venture of a third entity and the other entity is an associate of the third entity;
 - (v) the entity is a post-employment benefit plan for the benefit of employees of either the Group or an entity related to the Group;
 - (vi) the entity is controlled or jointly controlled by a person identified in (a);
 - (vii) a person identified in (a)(i) has significant influence over the entity or is a member of the key management personnel of the entity (or of a parent of the entity); and
 - (viii) the entity, or any member of a group of which it is a part, provides key management personnel services to the Group or to the parent of the Group.

2.4 主要會計政策概要(續)

關聯方(續)

- (b) 該方為符合下列任何條件的 實體:(續)
 - (iii) 該實體及本集團均為同 一第三方的合資公司;
 - (iv) 一間實體為第三方實體 的合資公司,而另一實 體為該第三方實體的聯 營公司:
 - (v) 該實體為離職後福利計劃,該計劃的受益人為本集團或與本集團有關的實體的僱員;
 - (vi) 該實體由(a)項所述人士 控制或共同控制;
 - (vii) 於(a)(i)項所述人士對該 實體有重大影響或屬該 實體(或該實體的母公 司)主要管理層成員:及
 - (viii) 向本集團或向本集團的 母公司提供主要管理人 員服務的實體或其所屬 集團的任何成員公司。

31 December 2018 二零一八年十二月三十一日

3. Significant accounting judgements and estimates

The preparation of the Group's financial statements requires management to make judgements, estimates and assumptions that affect the reported amounts of revenues, expenses, assets and liabilities, and their accompanying disclosures, and the disclosure of contingent liabilities. Uncertainty about these assumptions and estimates could result in outcomes that could require a material adjustment to the carrying amounts of the assets or liabilities affected in the future.

Judgements

In the process of applying the Group's accounting policies, management has made the following judgements, apart from those involving estimations, which have the most significant effect on the amounts recognised in the financial statements:

Taxes

Significant judgement is required in determining the provisions for income and other taxes. There are transactions and calculations for which the ultimate tax determination is uncertain during the ordinary course of business. The Group recognises liabilities for anticipated tax audit issues based on estimates of whether additional taxes will be due. Where the final tax outcome of these matters is different from the amounts that were initially recorded, the differences will impact the income tax and deferred tax provisions in the period in which the determination is made.

3. 重大會計判斷及估計

於編製本集團的財務報表時,管理層須作出會影響收益、開支、資產及負債的已呈報金額、其隨附披露以及或然負債披露的判斷、估計及假設。該等假設及估計的不確定因素可能導致未來須對受到影響的影面值作出重大調整。

判斷

於應用本集團會計政策過程中,除 涉及估計外,管理層已作出下列判 斷,該等判斷對財務報表內確認的 數額具重大影響:

税項

31 December 2018 二零一八年十二月三十一日

3. Significant accounting judgements and estimates (continued)

Estimation uncertainty

The key assumptions concerning the future and other key sources of estimation uncertainty at the end of the reporting period, that have a significant risk of causing a material adjustment to the carrying amounts of assets and liabilities within the next financial year, are described below.

Deferred tax assets

Deferred tax assets are recognised for all unused tax losses to the extent that it is probable that taxable profit will be available against which the losses can be utilised. Significant management judgement is required to determine the amount of deferred tax assets that can be recognised, based upon the likely timing and level of future taxable profits together with future tax planning strategies. The carrying value of deferred tax assets relating to recognised tax losses as at 31 December 2018 was amounted to HK\$12.3 million (2017: HK\$12.3 million). The amount of unrecognised tax losses at 31 December 2018 was approximately HK\$ nil million (2017: HK\$8.5 million). Further details are contained in note 15 to the financial statements.

Impairment allowances on financial assets

The measurement of impairment losses under HKFRS 9 across all categories of financial assets requires judgement, in particular, the estimation of the amount and timing of future cash flows and collateral values when determining impairment losses and the assessment of a significant increase in credit risk. These estimates are driven by a number of factors, changes in which can result in different levels of allowances.

At each reporting date, the Group assesses whether there has been a significant increase in credit risk for exposures since initial recognition by comparing the risk of default occurring over the expected life between the reporting date and the date of initial recognition. The Group considers reasonable and supportable information that is relevant and available without undue cost or effort for this purpose. This includes quantitative and qualitative information and also, forward-looking analysis.

3. 重大會計判斷及估計(續)

估計不確定因素

有關未來的主要假設以及其他主要 估計不確定因素於報告期末會為下 個財政年度資產與負債賬面值帶來 重大調整風險之來源如下。

遞延税項資產

金融資產減值撥備

根據香港財務報告準則第9號對所 有類別的金融資產進行減值虧損 計量須作出判斷,特別是在釐定減 值虧損及評估信貸風險的大煙 加時,對未來現金流量及抵押價值 的金額及發生的時間的估計。關 估計受多項因素推動,當中有關的 變動可能導致須作出不同程度的撥 備。

31 December 2018 二零一八年十二月三十一日

3. Significant accounting judgements and estimates (continued)

Estimation uncertainty (continued)

Valuation of financial assets at fair value through profit or loss. The fair value of financial assets designated at fair value through profit or loss that are not traded in an active market is determined by using external valuations or valuation techniques. The Group uses a variety of methods and makes assumptions that are mainly based on market conditions existing at each reporting date. Valuation techniques used include the use of comparable recent arm's length transactions, discounted cash flows analysis, option pricing models and other valuation techniques commonly used by other market participants. Changes in assumptions on the valuation techniques could affect the reported fair values of these financial assets. Further details are contained in notes 20 and 42 to the financial statements.

4. Operating segment information

Operating segments are reported in a manner consistent with the internal reporting provided to the Group's senior executive management and in accordance with HKFRSs. The Group's operating businesses are structured and managed separately according to the nature of their operations and the services they provide. Each of the Group's operating segments represents a strategic business unit that offers services which are subject to risks and returns that are different from those of the other operating segments.

Details of each of the operating segments are as follows:

- the brokerage segment engages in the provision of securities, futures, options and leveraged foreign exchange dealing and broking as well as insurance brokerage services to customers;
- (b) the corporate finance segment engages in the provision of advisory services, placing and underwriting services of debt and equity securities;

3. 重大會計判斷及估計(續)

估計不確定因素(續)

4. 經營分部資料

經營分部報告的方式按照香港財務報告準則與向本集團高級管理層提供的內部報告一致。本集團的經營業務乃按其營運性質及所提供服務分開組織及管理。本集團旗下各務營分部均為提供服務的策略經營分部均為提供服務的策略報有別於其他經營分部。

有關各經營分部的詳情概述如下:

- (a) 經紀分部從事向客戶提供證券、期貨、期權及槓桿外匯 買賣及經紀以及保險經紀服 務:
- (b) 企業融資分部從事提供諮詢服務、債務及股票證券的配售及承銷服務:

31 December 2018 二零一八年十二月三十一日

4. Operating segment information (continued)

- the asset management segment engages in asset management, including fund management and the provision of investment advisory services;
- (d) the loans and financing segment engages in the provision of margin financing and securities borrowing and lending to margin customers, initial public offering ("IPO") loans, other loans to customers and bank deposits;
- (e) the financial products, market making and investments segment represents fund, debt and equity investment, structuring of financial products as well as trading and market making of debt securities, exchange traded funds ("ETF") and derivatives; and
- (f) the "others" segment mainly represents rental income and the provision of information channel services.

Inter-segment transactions, if any, are conducted with reference to the prices charged to third parties.

4. 經營分部資料(續)

- (c) 資產管理分部從事資產管理, 包括基金管理及提供投資諮 詢服務:
- (d) 貸款及融資分部從事向孖展 客戶提供孖展融資及證券借 貸、向客戶提供首次公開發 售(「首次公開發售」)貸款、其 他貸款及銀行存款;
- (e) 金融產品、做市及投資分部 指基金、債務及股本投資、 結構性金融產品以及債務證 券、交易所交易基金(「交易所 交易基金」)及衍生工具買賣及 做市業務;及
- (f) 「其他」分部主要指租金收入 及提供資訊渠道服務。

分部之間的交易(如有)乃參照向第 三方收取的價格而進行。

31 December 2018 二零一八年十二月三十一日

4. Operating segment information (continued)

The segment results of the Group for the years ended 31 December 2018 and 2017 are as follows:

Year ended 31 December 2018

4. 經營分部資料(續)

截至二零一八年及二零一七年十二 月三十一日止年度,本集團的分部 業績如下:

截至二零一八年十二月三十一 日止年度

		Brokerage 經紀 HK\$'000 千港元	Corporate finance 企業融資 HK\$'000 千港元	Asset management 資產管理 HK\$'000 千港元	Loans and financing 貸款及融資 HK\$'000 千港元	Financial products, market making and investments 金融產品、 做市及投資 HK\$'000	Others 其他 HK\$'000 千港元	Total 總計 HK\$'000 千港元
Segment revenue and other income:	分部收益及 其他收入:	454.000	504.070	40.740	4 007 004	000.000	0.000	0.040440
Sales to external customers Inter-segment sales	銷售予外部客戶 分部之間銷售	454,962 –	594,970 –	16,716 –	1,307,294 –	638,266	3,932 –	3,016,140
Total	總計	454,962	594,970	16,716	1,307,294	638,266	3,932	3,016,140
Segment results Income tax expense Profit for the year	分部業績 所得税開支 年內溢利	144,173	304,822	(7,621)	578,322	(50,106)	-	969,590 (134,098) 835,492
Other segment information: Net impairment charge on loans and advances to customers	其他分部資料: 給予客戶貸款及 墊款減值淨額	_	_	_	265,870	_	_	265,870
Net impairment charge/(reversal) on accounts receivable	應收款項減值 支出/(撥回) 淨額	(6,925)	1	196	_	(14,855)	_	(21,583)
Net impairment charge/(reversal) on other financial assets	其他金融資產減值 支出/(撥回)							
Danvasiation	淨額 华 <i>萑</i>	(4,196)	5	2 2 2 2 2 2	11.005	(27)	-	(4,216)
Depreciation Finance costs	折舊 融資成本	8,698 8,862	10,066 —	2,008	11,905 311,885	3,864 393,007	-	36,541 713,754

31 December 2018 二零一八年十二月三十一日

4. Operating segment information (continued)

Year ended 31 December 2017

4. 經營分部資料(續)

截至二零一七年十二月三十一日止年度

			Corporate	Asset	Loans and	Financial products, market making and		
		Brokerage	finance	management	financing	investments 金融產品、	Others	Total
		經紀 HK\$'000 て洪ニ	企業融資 HK\$'000	資產管理 HK\$'000	貸款及融資 HK\$'000	做市及投資 HK\$'000	其他 HK\$'000 エ# =	總計 HK\$'000 イ洪ニ
Segment revenue and other income: Sales to external customers Inter-segment sales	分部收益及 其他收入: 銷售予外部客戶 分部之間銷售	千港元 517,118 -	千港元 683,526 -	千港元 29,792 -	千港元 1,288,777 -	千港元 613,180 -	千港元 2,399 -	千港元 3,134,792 -
Total	總計	517,118	683,526	29,792	1,288,777	613,180	2,399	3,134,792
Segment results Income tax expense	分部業績 所得税開支	248,736	342,112	9,080	688,573	270,611	_	1,559,112 (223,073)
Profit for the year	年內溢利							1,336,039
Other segment information: Net impairment charge on loans and advances to customers Net impairment charge on	其他分部資料: 給予客戶貸款及 墊款減值淨額 應收款項減值	-	-	-	74,679	-	-	74,679
accounts receivable Net impairment charge/(reversal) on other financial assets	淨額 其他金融資產減值 支出/(撥回)	5,297	2,187	7	-	15,131	-	22,622
	淨額	(9,951)	-	(8)	-	72	-	(9,887)
Depreciation Finance costs	折舊 融資成本	8,088 42	14,826 —	2,139	13,683 283,777	- 109,951	-	38,736 393,770

31 December 2018 二零一八年十二月三十一日

4. Operating segment information (continued)

Geographical information

(a) Revenue and other income from external customers

4. 經營分部資料(續)

地域資料

(a) 外來客戶收益及其他收入

		2018 二零一八年 HK\$'000 千港元	2017 二零一七年 HK\$'000 千港元
Hong Kong Other countries	香港 其他國家	2,861,614 154,526	3,015,012 119,780
		3,016,140	3,134,792

The information of revenue and other income above is based on the locations of the markets.

n) Non-current assets

Majority of the non-current assets (excluding deferred tax assets) of the Group are located in Hong Kong.

上文的收益及其他收入資料 乃按市場地點編製。

(b) 非流動資產

本集團大部分非流動資產(不包括遞延稅項資產)均位於香港。

31 December 2018 二零一八年十二月三十一日

5. Revenue 5. 收益

The Group's revenue is disaggregated as follows:

本集團的收益分拆如下:

		2018 二零一八年 HK\$'000 千港元	2017 二零一七年 HK\$'000 千港元
Revenue from contracts with customers	客戶合約收益		
Brokerage:	經紀業務:		
Securities	證券	366,654	430,129
Futures and options	期貨及期權	28,488	25,095
Handling income	手續費收入	49,803	47,966
Insurance	保險	7,658	11,185
Leveraged foreign exchange	槓桿外匯	2,359	2,743
		454,962	517,118
Corporate finance:	企業融資:		
Placing, underwriting and sub-underwriting commission	配售、承銷及分承銷的佣金		
Debt securities	- 債務證券	483,303	350,269
 Equity securities 	- 股票證券	78,219	244,920
Consultancy and financial advisory	顧問及融資諮詢費		
fee income	收入	33,448	88,337
		594,970	683,526
Asset management:			
Management fee income	管理費收入	12,338	27,722
Performance fee income	表現費收入	4,378	2,070
		16,716	29,792
Financial products, market making and investments:	金融產品、做市及 投資:		
Net income on structured financial products	結構性金融產品收入淨額	641,667	304,104
		641,667	304,104

31 December 2018 二零一八年十二月三十一日

5. Revenue (continued)

5. 收益(續)

		2018 二零一八年 HK\$'000 千港元	2017 二零一七年 HK\$'000 千港元
Revenue from other sources	其他來源收益		
Loans and financing: Interest and handling income from margin loans	貸款及融資活動: 孖展貸款利息及 手續費收入	779,207	968,661
Interest income from banks and others Interest and handling income	銀行及其他利息收入 定期貸款利息及	293,302	173,878
from term loans Interest income from securities	手續費收入 證券借貸 利息收入	137,946	107,035
borrowing and lending Interest income from IPO loans Interest income from	利忠收入 首次公開發售貸款利息收入 反向回購協議	56,410 10,430	21,545 12,314
reverse repurchase agreements	利息收入	29,999	5,344
		1,307,294	1,288,777
Financial products, market making and investments:	金融產品、做市及投資:		
Trading (loss)/gain on debt securities — Listed securities — Unlisted securities	債務證券交易(虧損)/收益 - 上市證券 - 非上市證券	(346,444) (16,415)	30,477 2,319
Interest income from debt securities — Listed securities	ー チェロ 歴	466,392	200,927
 Unlisted securities Trading loss on exchange traded funds 	- 非上市證券 交易所交易基金交易虧損	37,757 (59)	11,223 (437)
Trading (loss)/gain on equity securities Trading (loss)/gain on unconsolidated	股本證券交易(虧損)/收益 非合併投資基金交易	(145,859)	37,434
investment funds Net gain on foreign exchange Net gain/(loss) on financial instruments	(虧損)/收益 外匯收益淨額 指定按公平值計入損益的	(73,695) 43,806	22,292 27,046
designated at fair value through profit or loss Interest income from unlisted financial	金融工具的收益/ (虧損)淨額 指定按公平值計入損益的	7,700	(39,097)
instruments at fair value through profit or loss	指足按公子值訂入損益的 非上市金融工具的 利息收入	3,833	1,540
Dividend income	股息收入	19,583	15,352
		(3,401)	309,076
		3,012,208	3,132,393

31 December 2018 二零一八年十二月三十一日

6. Staff costs

6. 員工成本

		2018 二零一八年 HK\$'000 千港元	2017 二零一七年 HK\$'000 千港元
Staff costs (including directors' remuneration): Salaries, bonuses and allowances Share-based compensation expense	員工成本(包括董事酬金): 薪金、花紅及津貼 以股份為基礎補償開支	559,929	590,228
 Share Option Scheme (note 32) 	- 購股權計劃(附註32)	5,297	7,611
Share Award Scheme (note 33)	- 股份獎勵計劃(附註33)	69,471	70,801
Pension scheme contributions	退休金計劃供款	8,156	7,391
		642,853	676,031

7. Finance costs

7. 融資成本

		2018 二零一八年 HK\$'000 千港元	2017 二零一七年 HK\$'000 千港元
Bank borrowings and overdrafts	銀行借款及透支	301,771	310,408
Debt securities in issue	已發行債務證券	202,479	25,054
Securities borrowing and lending	證券借貸	2,330	863
Repurchase agreements	回購協議	111,173	22,804
Financial instruments at fair value through	按公平值計入損益的		
profit or loss	金融工具		
 Debt securities held for trading 	- 持作買賣的債務證券	82,204	18,057
Others	其他	13,797	16,584
		713,754	393,770

31 December 2018 二零一八年十二月三十一日

8. Profit before tax

8. 除税前溢利

The Group's profit before tax is arrived at after charging/(crediting):

本集團的除税前溢利乃經扣減/ (計入)以下各項後得出:

		2018 二零一八年 HK\$'000 千港元	2017 二零一七年 HK\$'000 千港元
Auditor's remuneration	核數師酬金		
(i) audit services	(i) 核數服務	2,613	2,292
(ii) interim review	(ii) 中期審閱	760	707
(iii) tax and other consultancy services	(iii) 税務及其他諮詢服務	1,759	3,308
Foreign exchange differences, net	外匯淨差額	33,313	(26,441)
Other commission expenses	其他佣金開支	57,445	77,171
Information services expenses	資訊服務支出	28,820	25,633
Marketing, advertising and	市場推廣、廣告及		
promotion expenses	宣傳支出	6,058	7,973
Minimum lease payments under	經營租賃的		
operating leases	最低租金	12,227	5,082
Professional and consultancy fee	專業及諮詢費	63,508	68,237
Repair and maintenance	維修及維護		
(including system maintenance)	(包括系統維護)	45,740	38,800
Net impairment charge on loans and	給予客戶貸款及		
advances to customers	墊款減值支出淨額	265,870	74,679
Net (reversal)/impairment charge	應收款項(撥回)/減值		
on accounts receivable	支出淨額	(21,583)	22,622
Net reversal of impairment charge on other	其他金融資產及貸款承擔		
financial assets and loan commitments	減值費撥回淨額	(4,216)	(9,887)

31 December 2018 二零一八年十二月三十一日

9. Income tax expense

Hong Kong profits tax has been provided at the rate of 16.5% (2017: 16.5%) on the estimated assessable profits arising in Hong Kong during the year.

9. 所得税開支

香港利得税乃就年內在香港產生的估計應課税溢利按税率16.5% (二零一七年:16.5%) 撥備。

		2018 二零一八年 HK\$'000 千港元	2017 二零一七年 HK\$'000 千港元
Current — Hong Kong	即期 – 香港		
— Charge for the year	- 年內開支	219,045	239,056
 Overprovision in prior years 	- 過往年度超額撥備	15,763	(313)
Deferred (note 15)	遞延(附註15)	(100,710)	(15,670)
Total tax charge for the year	年內税項開支總額	134,098	223,073

A reconciliation of the tax expense applicable to profit before tax using the statutory rate to the tax expense at the effective tax rate is as follows:

按適用法定税率之除税前溢利計算 之税項費用與按實際税率計算之税 項費用之對賬如下:

		2018 二零一八年 HK\$'000 千港元	2017 二零一七年 HK\$'000 千港元
Profit before tax	除税前溢利	969,590	1,559,112
Tax at the statutory tax rate at 16.5% (2017: 16.5%) Under/(over) provision in	按法定税率16.5%計算之税項 (二零一七年:16.5%) 過往年度撥備不足/	159,982	257,253
prior years	(超額撥備)	15,763	(313)
Income not subject to tax	毋須課税收入	(66,688)	(45,210)
Expenses not deductible for tax	不可扣税開支	32,107	13,524
Tax losses utilised	已動用税項虧損	(7,058)	(2,082)
Temporary difference not recognised	未確認暫時差額	(8)	(99)
Tax charge for the year	年內税項開支	134,098	223,073

31 December 2018 二零一八年十二月三十一日

10. Dividends

		2018 二零一八年 HK\$'000 千港元	2017 二零一七年 HK\$'000 千港元
Interim, paid — HK\$0.033 (2017: HK\$0.045) per ordinary share Less: Dividend for shares held under the	中期,已支付 — 每股普通股0.033港元 (二零一七年:0.045港元) 減:本公司股份獎勵計劃	254,617	315,023
Company's share award scheme	項下所持股份的股息	(2,939)	(3,220)
Final, proposed — HK\$0.02 (2017: HK\$0.045) per ordinary share Less: Dividend for shares held under the	末期,擬派發 — 每股普通股0.02港元 (二零一七年: 0.045港元) 減: 本公司股份獎勵計劃項	154,313	315,256
Company's share award scheme	下所持股份的股息	(1,268)	(2,781)
		153,045	312,475*
		404,723	624,278

10. 股息

- * The Company paid a final dividend of approximately HK\$343,960,000 for the year ended 31 December 2017, as further adjusted to include the dividend for shares issued under the share option scheme amounting to approximately HK\$436,000, the dividend for shares held and vested shares under the share award scheme amounting to HK\$466,000 and HK\$15,000 respectively.
- The proposed final dividend for the year is subject to the approval of the Company's shareholders at the forthcoming annual general meeting.
- * 本公司已派發截至二零一七年十二 月三十一日止年度之末期股息約 343,960,000港元:其中已作出調整 以計入購股權計劃項下所發行股 份的股息約436,000,港元、股份 獎勵計劃項下持有及已歸屬股份之 股息分別為466,000港元及15,000港 元。

年內擬派末期股息須經本公司股東 於應屆股東週年大會上批准,方可 作實。

31 December 2018 二零一八年十二月三十一日

11. Earnings per share attributable to ordinary equity holders of the parent

The calculations of the basic and diluted earnings per share are based on:

(a) Basic earnings per share

The calculation of basic earnings per share is as follows:

11. 母公司普通股股東應佔每 股盈利

每股基本及攤薄盈利乃基於以下方 法計算:

(a) 每股基本盈利

每股基本盈利的計算方法如 下:

		2018 二零一八年	2017 二零一七年
Profit attributable to ordinary equity holders of the parent (in HK\$'000)	母公司普通股股東 應佔溢利(以千港元計)	796,835	1,228,174
Weighted average number of ordinary shares in issue less shares held for the share award scheme (in '000)	已發行普通股的加權平均 數減就股份獎勵計劃 持有的股份(以千計)	7,581,163	6,923,078
Basic earnings per share (in HK cents)	每股基本盈利(以港仙計)	10.5	17.7

(b) Diluted earnings per share

The calculation of diluted earnings per share is based on the profit for the year attributable to ordinary equity holders of the parent. The weighted average number of ordinary shares used in the calculation is the number of ordinary shares in issue during the year, as used in the basic earnings per share calculation, and the weighted average number of ordinary shares assumed to have been issued at no consideration on the deemed exercise or conversion of all dilutive potential ordinary shares into ordinary shares.

(b) 每股攤薄盈利

31 December 2018 二零一八年十二月三十一日

11. Earnings per share attributable to ordinary equity holders of the parent (continued)

- (b) Diluted earnings per share (continued)

 The calculation of diluted earnings per share is as follows:
- 11. 母公司普通股股東應佔每 股盈利(續)
 - (b) 每股攤薄盈利(續) 每股攤薄盈利的計算方法如 下:

		2018 二零一八年	2017 二零一七年
Profit attributable to ordinary equity holders of the parent (in HK\$'000)	母公司普通股股東應佔 溢利(以千港元計)	796,835	1,228,174
Weighted average number of ordinary shares in issue less shares held for the share award scheme used in the basic earnings per share calculation (in '000)	用於計算每股基本盈利的 已發行普通股的加權平 均數減就股份獎勵計劃 持有的股份(以千計)	7,581,163	6,923,078
Effect of dilution — weighted average number of ordinary shares: Share options under the share option scheme (in '000) Awarded shares under the share award scheme (in '000)	攤薄影響 - 普通股的加權平均數: 購股權計劃項下的 購股權(以千計) 股份獎勵計劃項下的 獎勵股份(以千計)	13,231 12,072	25,934 18,991
Number of ordinary shares for the purpose of the diluted earnings per share calculation (in '000)	就每股攤薄盈利計算而言 的普通股數目 (以千計)	7,606,466	6,968,003
Diluted earnings per share (in HK cents)	每股攤薄盈利(以港仙計)	10.5	17.6

31 December 2018 二零一八年十二月三十一日

12. Property, plant and equipment

12. 物業、廠房及設備

		Office equipment 辦公室 設備 HK\$'000 千港元	Furniture and fixtures 傢俬及 裝置 HK\$'000 千港元	Land and buildings 土地及 樓宇 HK\$'000 千港元	Leasehold improvements 租賃物業 裝修 HK\$'000 千港元	Motor vehicles 汽車 HK\$'000 千港元	Total 總計 HK\$'000 千港元
For the year ended 31 December 2018	截至二零一八年 十二月三十一日 止年度						
As at 1 January 2018	於二零一八年 一月一日						
Cost Accumulated depreciation	成本 累計折舊	85,266 (62,524)	5,111 (3,688)	563,831 (115,834)	35,357 (27,708)	2,993 (2,798)	692,558 (212,552)
Net carrying amount	賬面淨值	22,742	1,423	447,997	7,649	195	480,006
Opening net carrying amount Additions Exchange realignment Depreciation charged during the year	年初賬面淨值 添置 外匯調整 年內折舊	22,742 18,289 (9) (14,871)	1,423 1,634 — (910)	447,997 - - (15,187)	7,649 8,263 2 (5,378)	195 - - (195)	480,006 28,186 (7) (36,541)
Closing net carrying amount	年終賬面淨值	26,151	2,147	432,810	10,536	-	471,644
As at 31 December 2018	於二零一八年 十二月三十一日						
Cost Accumulated depreciation	成本 累計折舊	103,546 (77,395)	6,745 (4,598)	563,831 (131,021)	43,622 (33,086)	2,993 (2,993)	720,737 (249,093)
Net carrying amount	賬面淨值	26,151	2,147	432,810	10,536	_	471,644

31 December 2018 二零一八年十二月三十一日

12. Property, plant and equipment (continued)

12. 物業、廠房及設備(續)

		Office equipment 辦公室 設備 HK\$'000 千港元	Furniture and fixtures 傢俬及 裝置 HK\$'000 千港元	Land and buildings 土地及 樓宇 HK\$'000 千港元	Leasehold improvements 租賃物業 裝修 HK\$'000 千港元	Motor vehicles 汽車 HK\$'000 千港元	Total 總計 HK\$'000 千港元
For the year ended 31 December 2017	截至二零一七年十二 月三十一日止年度						
As at 1 January 2017	於二零一七年 一月一日						
Cost	成本	69,338	3,339	563,831	27,874	2,993	667,375
Accumulated depreciation	累計折舊	(47,024)	(2,470)	(100,648)	(21,342)	(2,332)	(173,816)
Net carrying amount	賬面淨值	22,314	869	463,183	6,532	661	493,559
Opening net carrying amount	年初賬面淨值	22,314	869	463,183	6,532	661	493,559
Additions	添置	15,898	1,771	_	7,466	_	25,135
Exchange realignment	外匯調整	30	1	_	17	-	48
Depreciation charged during	年內折舊						
the year		(15,500)	(1,218)	(15,186)	(6,366)	(466)	(38,736)
Closing net carrying amount	年終賬面淨值	22,742	1,423	447,997	7,649	195	480,006
As at 31 December 2017	於二零一七年 十二月三十一日						
Cost	成本	85,266	5,111	563,831	35,357	2,993	692,558
Accumulated depreciation	累計折舊	(62,524)	(3,688)	(115,834)	(27,708)	(2,798)	(212,552)
Net carrying amount	賬面淨值	22,742	1,423	447,997	7,649	195	480,006

31 December 2018 二零一八年十二月三十一日

13. Intangible assets

13. 無形資產

		Trading rights 交易權 HK\$'000 千港元	Club membership 會所會籍 HK\$'000 千港元	Total 總計 HK\$'000 千港元
As at 1 January 2017 and 31 December 2017	於二零一七年一月一日 及二零一七年 十二月三十一日			
Net carrying amounts	賬面淨值	1,913	910	2,823

		Trading rights 交易權 HK\$'000 千港元	Club membership 會所會籍 HK\$'000 千港元	Total 總計 HK\$'000 千港元
Net carrying amounts As at 1 January 2018 Additions	賬面淨值 於二零一八年一月一日 添置	1,913 —	910 372	2,823 372
As at 31 December 2018	於二零一八年 十二月三十一日	1,913	1,282	3,195

As at 31 December 2018 and 2017, the Group had three trading rights in the Stock Exchange and one trading right in The Hong Kong Futures Exchange Limited. The intangible assets are not amortised for the years ended 31 December 2018 and 2017 as the trading rights and club membership have no expiry date.

於二零一八年及二零一七年十二月 三十一日,本集團擁有於聯交所的 三個交易權及香港期貨交易所有限 公司的一個交易權。由於交易權及 會所會籍並無到期日,故截至二零 一八年及二零一七年十二月三十一 日止年度並無攤銷無形資產。

31 December 2018 二零一八年十二月三十一日

14. Other assets

14. 其他資產

		2018 二零一八年 HK\$'000 千港元	2017 二零一七年 HK\$'000 千港元
Basic contribution of the guarantee fund paid	支付予香港中央結算		
to Hong Kong Securities Clearing Company	有限公司(「香港結算」)的		
Limited ("HKSCC")	保證基金基本供款	690	959
Deposits with Stock Exchange:	於聯交所的按金:		
 Compensation fund 	- 補償基金	150	150
Fidelity fund	- 互保基金	150	150
 Stamp duty deposit 	- 印花税按金	500	500
Admission fee paid to HKSCC	支付予香港結算的准入費	150	150
Reserve fund with The SEHK Options Clearing	於香港聯合交易所期權結算		
House Limited	有限公司的儲備金	1,541	8,892
Settlement Risk Fund paid to the Shanghai Stock	支付予上海證券交易所的		
Exchange	結算風險基金	227	239
Deposit with HKFE Clearing	於香港期貨結算有限公司的		
Corporation Limited	按金	1,500	1,500
Funds deposited with the Securities and Futures	於證券及期貨事務監察委員		
Commission	會的按金	50	50
Licence deposit with the Monetary Authority of	於新加坡金融管理局的		
Singapore	牌照按金	573	584
		5,531	13,174

The carrying amounts of the Group's other assets approximate to their fair values.

本集團其他資產的賬面值與其公平 值相若。

31 December 2018 二零一八年十二月三十一日

15. Deferred tax 15. 遞延税項

The movements in deferred tax liabilities and assets during the year are as follows:

年內遞延税項負債及資產變動如 下:

Deferred tax liabilities

遞延税項負債

		Accelerated tax depreciation 加速税項折舊 HK\$'000 千港元	Fair value gain 公平值收益 HK\$'000 千港元	Total 總計 HK\$'000 千港元
At 1 January 2017 Deferred tax (charged)/credited to profit or loss	於二零一七年一月一日 於損益(扣除)/ 計入遞延税項	(9,172) (291)	(43,945) 8,686	(53,117) 8,395
At 31 December 2017 and at 1 January 2018	於二零一七年十二月 三十一日及 二零一八年一月一日	(9,463)	(35,259)	(44,722)
Deferred tax credited to profit or loss	於損益計入 遞延税項	3,911	35,259	39,170
At 31 December 2018	於二零一八年 十二月三十一日	(5,552)	_	(5,552)

31 December 2018 二零一八年十二月三十一日

15. Deferred tax (continued)

Deferred tax assets

15. 遞延税項(續)

遞延税項資產

		Losses available for offsetting against future taxable profits 可供抵銷未來税項 溢利的虧損	Fair value loss 公平值 虧損 HK\$'000	以股份為 基礎的薪酬 HK\$'000	ECL allowance 預期信用 損失撥備 HK\$'000	Total 總計 HK\$1000
		千港元	千港元	千港元	千港元	千港元
At 1 January 2017	於二零一七年 一月一日	16,441	_	6,576	_	23,017
Adjustment on adoption of HKFRS 9	採納香港財務報告準 則第9號時的調整	_	_	-	43,527	43,527
Deferred tax credited/ (charged) to profit or loss	於損益計入/(扣除) 遞延税項	(4,139)	_	(2,722)	14,136	7,275
At 31 December 2017 and at 1 January 2018	於二零一七年 十二月三十一日 及二零一八年					
	一月一日	12,302	_	3,854	57,663	73,819
Deferred tax credited/ (charged) to profit or loss	於損益計入/(扣除) 遞延税項	(49)	21,151	826	39,612	61,540
At 31 December 2018	於二零一八年 十二月三十一日	12,253	21,151	4,680	97,275	135,359

Deferred income tax assets and liabilities are offset when there is a legally enforceable right to set off current tax assets against current tax liabilities and when the deferred income taxes relate to the same taxation authority. The deferred income tax assets and liabilities are to be utilised and settled after one year and the following amounts, determined after appropriate offsetting, are shown in the consolidated statement of financial position.

當有法定權利可以將本期稅項資產與本期稅項負債抵銷及遞延所得稅涉及同一稅務機關時,則可將遞延所得稅資產與負債互相抵銷。。 延所得稅資產及負債將於一年後 延所得稅資產及負債將於一年後 以動用及結算,而下列在計入適當 抵銷後釐定的金額則在綜合財務 狀況表內列賬。

		2018 二零一八年 HK\$'000 千港元	2017 二零一七年 HK\$'000 千港元
Deferred tax assets Deferred tax liabilities	遞延税項資產 遞延税項負債	129,807 —	50,745 (21,648)
		129,807	29,097

31 December 2018 二零一八年十二月三十一日

15. Deferred tax (continued)

Deferred tax assets (continued)

The Group had total tax losses arising in Hong Kong of approximately HK\$74.2 million as at 31 December 2018 (2017: HK\$74.6 million), that are available indefinitely for offsetting against future taxable profits of the companies in which the losses arose.

As at 31 December 2018, no deferred tax assets which have not been recognised in respect of losses (2017: nil). These losses have arisen in group companies that have been loss-making for some time and it is not considered probable that taxable profits will be available against which the tax losses can be utilised.

16. Loans and advances to customers

15. 遞延税項(續)

遞延税項資產(續)

於二零一八年十二月三十一日,本 集團來自香港的税項虧損約為74.2 百萬港元(二零一七年:74.6百萬港元),在無特定限期內可用於抵銷 產生虧損公司的未來應課稅溢利。

於二零一八年十二月三十一日,並無遞延税項資產未就虧損確認(二零一七年:無)。該等虧損乃由虧損已有一段時間的集團公司產生,且認為不可能有應課稅溢利抵銷該等稅項虧損。

16. 給予客戶的貸款及墊款

		2018 二零一八年 HK\$'000 千港元	2017 二零一七年 HK\$'000 千港元
Non-current	非流動		
Term loans to customers	給予客戶的定期貸款	2,340,000	29,918
Less: impairment	減:減值	(1,170)	_
		2,338,830	29,918
Current	·····································		
Margin loans	孖展貸款	9,430,753	12,917,920
Term loans to customers	給予客戶的定期貸款	1,079,788	3,021,883
IPO loans	首次公開發售貸款	_	18,705
Less: impairment	減:減值	(573,996)	(404,853)
		9,936,545	15,553,655
		12,275,375	15,583,573

As at 31 December 2018, margin loans balances included loans to directors of HK\$253,000 (2017: nil) as detailed in note 17 to the financial statements.

Loans and advances are categorised into excellent, good and individually impaired. Excellent refers to exposures which margin obligation can be met and payment of interest and principal is not in doubt, with good quality and liquidity of collaterals. Good refers to exposures which principal and interest are partially or fully secured but at a relatively low level. Individually impaired refers to exposures which loss, partial or full, has incurred and with insufficient collateral.

於二零一八年十二月三十一日,孖展貸款結餘包括給予董事的貸款 253,000港元(二零一七年:零),詳 情載於財務報表附註17。

貸款及墊款分類為優良、良好及個別減值。優良指可履行孖展責任及本金和利息付款並無呆賬,且抵押品品質及流通性良好的風險。良好指本金和利息部分或全部有抵押但水平較低的風險。個別減值指已產生部分或悉數虧損且無足夠抵押品的風險。

31 December 2018 二零一八年十二月三十一日

16. Loans and advances to customers (continued)

Analysis of the gross carrying amount as at 31 December by the Group's internal credit rating and year end classification:

2018

16. 給予客戶的貸款及墊款

按本集團內部信貸評級及年末分類 的於十二月三十一日的賬面總值分 析:

二零一八年

		12-months ECL 12個月預期	Lifetime ECL not credit- impaired 未信貸減值 的全期預期	Lifetime ECL credit- impaired 已信貸減值 的全期預期	Total
		信貸損失 (Stage 1) (第1階段)	信貸損失 (Stage 2) (第2階段)	信貸損失 (Stage 3) (第3階段)	總計
Internal rating grade	內部評級	HK\$'000 千港元	HK\$'000 千港元	HK\$'000 千港元	HK\$'000 千港元
Performing	良好				
Excellent Good	優秀 極好	11,695,838 —		_ _	11,695,838 —
Non-performing	不良				
Individually impaired	個別減值	_	_	1,154,703	1,154,703
		11,695,838	_	1,154,703	12,850,541

31 December 2018 二零一八年十二月三十一日

16. Loans and advances to customers (continued)

16. 給予客戶的貸款及墊款

2017 二零一七年

		12-months	Lifetime ECL not credit-	Lifetime ECL credit-	
		ECL	impaired	impaired	Total
			未信貸減值	已信貸減值	
		12個月預期	的全期預期	的全期預期	
		信貸損失	信貸損失	信貸損失	總計
		(Stage 1)	(Stage 2)	(Stage 3)	
		(第1階段)	(第2階段)	(第3階段)	
		HK\$'000	HK\$'000	HK\$'000	HK\$'000
Internal rating grade	內部評級	千港元	千港元	千港元	千港元
Performing	良好				
Excellent	優秀	12,229,375	_	_	12,229,375
Good	極好	2,819,630	_	-	2,819,630
Non-performing	不良				
Individually impaired	個別減值	_	_	939,421	939,421
		15,049,005	_	939,421	15,988,426

31 December 2018 二零一八年十二月三十一日

16. Loans and advances to customers (continued)

16. 給予客戶的貸款及墊款

Analysis of the gross carrying amount and the corresponding ECL allowance is as follows:

賬面總值及相應預期信用損失撥備 分析如下:

		12-months ECL 12個月預期 信用損失 (Stage 1) (第1階段)	Lifetime ECL not credit- impaired 生命周期 的預期信用 損失 — 並無 信貸減值 (Stage 2) (第2階段)	Lifetime ECL credit- impaired 生命周期 的預期信 信質減 — 信質減 (Stage 3) (第3階段)	Total 總計
		HK\$'000 千港元	HK\$'000 千港元	HK\$'000 千港元	HK\$'000 千港元
Gross carrying amount as at	於二零一七年	17676	17676		17676
1 January 2017 New assets originated,	一月一日的 賬面總值 已產生、已購買或	13,743,727	-	888,245	14,631,972
purchased or transferred	已轉讓的新資產	5,518,689	_	62,560	5,581,249
Assets derecognised or repaid	已終止確認或 已償還的資產	(4,213,411)	_	(11,384)	(4,224,795)
Gross carrying amount as at 31 December 2017 and as at 1 January 2018	於二零一七年 十二月三十一日 及於二零一八年 一月一日的				
Managara animinata d	賬面總值	15,049,005	-	939,421	15,988,426
New assets originated, purchased or transferred Assets derecognised or repaid	已產生、已購買或 已轉讓的新資產 已終止確認或	3,225,675	-	344,940	3,570,615
,	已償還的資產	(6,578,842)	_	(34,101)	(6,612,943)
Amount written off during the year	年內撇銷金額	_	_	(95,557)	(95,557)
Gross carrying amount as at	於二零一八年				
31 December 2018	十二月三十一日的 賬面總值	11,695,838	_	1,154,703	12,850,541

31 December 2018 二零一八年十二月三十一日

16. Loans and advances to customers (continued)

The movements in the expected credit loss ("ECL") impairment allowance on loans and advances to customers are as follows:

16. 給予客戶的貸款及墊款

給予客戶的貸款及墊款預期信用損失(「預期信用損失」)的減值撥備變動如下:

		12-months ECL 12個月的 預期信用 損失 (Stage 1) (第1階段) HK\$'000 千港元	Lifetime ECL not credit- impaired 生命周期的 預期信用 損失 — 並無信貸減值 (Stage 2) (第2階段) HK\$'000 干港元	Lifetime ECL credit- impaired 生命周期的 預期信用 損失— 信貸減值 (Stage 3) (第3階段) HK\$'000 千港元	Total 總計 HK\$'000 千港元
ECL allowance as at 1 January 2017	於二零一七年 一月一日的預期				
	信用損失撥備	(21,854)	-	(308,320)	(330,174)
New assets originated, purchased or transferred	已產生、已購買或 已轉讓的新資產	(2,263)	_	(105,269)	(107,532)
Assets derecognised or repaid	已終止確認或 已償還的資產	16,432	_	16,421	32,853
ECL allowance as at 31 December 2017 and 1 January 2018	十二月三十一日及 二零一八年 一月一日的預期				
New assets originated or purchased	信用損失撥備 已產生或已購買的	(7,685)	-	(397,168)	(404,853)
Assets derecognised or repaid	新資產 已終止確認或已償	(272)	-	-	(272)
	還的資產	2,539	-	-	2,539
Changes to risk parameters Transfer from stage 1 to stage 3	風險參數變動 由第1階段轉入至第	(8,062)	-	(199,280)	(207,342)
Changes arising from transfer	3階段 源於轉移階段的	164	-	(164)	-
of stage	變動	_	-	(60,795)	(60,795)
Amount written off during the year	年內撇銷金額	_	_	95,557	95,557
ECL allowance as at	於二零一八年十二				
31 December 2018	月三十一日的預 期信用損失撥備	(13,316)	_	(561,850)	(575,166)

The contractual amount outstanding on loans and advances to customers that have been written off, but were still subject to enforcement activity was HK\$95,557,000 at 31 December 2018 (2017: nil).

於二零一八年十二月三十一日,已 撤銷但仍須進行強制執法行動的 給予客戶的貸款及墊款的未償還合 約金額為95,557,000港元(二零一七 年:零)。

31 December 2018 二零一八年十二月三十一日

16. Loans and advances to customers (continued)

Margin financing operations

The Group provides customers with margin financing for securities transactions, which are secured by customers' securities held as collateral. The maximum credit limit granted for each customer is based on the customer's financial background and the quality of related collateral. The Group seeks to maintain strict control over its outstanding receivables and has a credit and risk management department to monitor credit risks.

Margin loans to the customers are secured by the underlying pledged securities, bear interest at a rate with reference to the Hong Kong dollar prime rate and are repayable on demand. The carrying value of margin loans approximates to their fair value. No ageing analysis is disclosed as, in the opinion of the directors, an ageing analysis does not give additional value in view of the nature of the margin loans business. The amount of credit facilities granted to margin clients is determined by the discounted market value of the collateral securities accepted by the Group. As at 31 December 2018, the total value of securities pledged as collateral in respect of the margin loans was approximately HK\$25,580 million (2017: HK\$49,575 million) based on the market value of the securities as at the end of the reporting period.

Term loans to customers

The Group also provides term loans to customers. In determining the interest rates, reference is made to the credit standing of the relevant customers and the quality and value of the collateral pledged. The term loans granted to customers amounted to HK\$3,380,146,000 (2017: HK\$3,034,201,000), and the accrued interest amounted to HK\$39,642,000 (2017: HK\$36,305,000) as at 31 December 2018. The carrying amounts of the term loans to customers approximate to their fair values.

16. 給予客戶的貸款及墊款 (續)

孖展融資業務

本集團就證券交易向客戶提供孖展 融資,以客戶的證券持作抵押品 保。每名客戶獲授的最高信貸關 乃以客戶的財務背景及所持相關抵 押品的質素為基準。本集團擬保持 對其未清償應收款項的嚴格控制, 並成立了信貸及風險管理部門監控 信貸風險。

給予客戶的定期貸款

本集團亦向客戶提供定期貸款。於 釐定利率時,會參考相關客戶的 財務信貸狀況以及所質押的抵押 品質素及價值。於二零一八年十二 月三十一日授予客戶的定期貸款 數3,380,146,000港元(二零一七年: 3,034,201,000港元),其應計利息 合共39,642,000港元(二零一七年: 36,305,000港元)。給予客戶的定期 貸款的賬面值與其公平值相若。

31 December 2018 二零一八年十二月三十一日

17. Loans to directors

Loans to directors, disclosed pursuant to section 383(1)(d) of the Hong Kong Companies Ordinance and Part 3 of the Companies (Disclosure of Information about Benefits of Directors) Regulation, are as follows:

17. 給予董事的貸款

根據香港公司條例第383(1)(d)條及公司(披露董事利益資料)規例第3部規定,本集團給予董事的貸款披露如下:

Name 姓名	At 31 December 2018 二零一八年 十二月三十一日 HK\$'000 千港元	Maximum amount outstanding during the year 年內最高 未償還金額 HK\$'000 千港元	2017 and	Maximum amount outstanding during the prior year 往年內最高 未償還金額 HK\$'000 千港元	At 1 January 2017 於二零一七年 一月一日 HK\$'000 千港元	Collateral held 持有抵押
Mr. LI Guangjie 李光杰先生 Mr. WONG Tung Ching 王冬青先生	_ 253	4,982 253	-	1,933	-	Marketable securities 有價證券 Marketable securities 有價證券

The loans granted to directors bear interest range from Hong Kong dollar prime rate +/-3% per annum depending on risk assessment on collateral received and the facilities were granted to the directors for a period of 3 years ending on 31 December 2020.

授予董事的貸款乃按港元最優惠 利率加/減每年3%計息,視乎對已 收抵押品的風險評估而定,及授予 董事之貸款安排,為其三年截至二 零二零年十二月三十一日止。

31 December 2018 二零一八年十二月三十一日

18. Accounts receivable

(a) Analysis of accounts receivable The carrying values of accounts receivable arising from the course of business of the Group are as follows:

18. 應收款項

(a) 應收款項分析 本集團業務過程中所產生的 應收款項的賬面值如下:

		2018 二零一八年 HK\$'000 千港元	2017 二零一七年 HK\$'000 千港元
Accounts receivable arising from brokerage - cash and custodian clients - the Stock Exchange and other clearing houses - brokers and dealers	經紀業務應收款項 - 現金及託管客戶 - 聯交所及 其他結算所 - 經紀及交易商	33,503 1,310,012 3,723,323	187,406 893,259 2,868,570
Accounts receivable arising from insurance brokerage services – cash and custodian clients	保險經紀服務 應收款項 - 現金及託管客戶	23	168
Accounts receivable arising from securities borrowing and lending – brokers and dealers	證券借貸業務 應收款項 - 經紀及交易商	129,116	123,444
Accounts receivable arising from corporate finance, asset management, financial products, market making and investments – corporate clients, investment funds and others	企業融資、資產管理、 金融產品、做市及 投資業務應收款項 -企業客戶、投資基金 及其他	156,871	318,692
Less: impairment	減:減值	5,352,848 (5,625) 5,347,223	4,391,539 (44,137) 4,347,402

31 December 2018 二零一八年十二月三十一日

18. Accounts receivable (continued)

(a) Analysis of accounts receivable (continued) The movements in the impairment allowance on accounts receivable are as follows:

18. 應收款項(續)

(a) 應收款項分析(續) 應收款項減值撥備變動如 下:

		2018 二零一八年 HK\$'000 千港元	2017 二零一七年 HK\$'000 千港元
At 1 January	於一月一日	44,137	16,960
Adjustments on adoption of HKFRS 9 Impairment charged to profit or loss	採納香港財務報告準則 第9號時的調整 年內計入損益的	-	4,515
during the year	減值	467	22,720
Impairment reversed during the year	年內撥回的減值	(22,050)	(98)
Amounts written off	撇銷金額	(16,950)	_
Exchange difference	匯 兑 調 整	21	40
At 31 December	於十二月三十一日	5,625	44,137

The contractual amount outstanding on accounts receivable that have been written off but were still subject to enforcement activity was HK\$16,950,000 at 31 December 2018 (2017: nil).

於二零一八年十二月三十一日,已撇銷但仍須進行強制執法行動的給予客戶的貸款及墊款的未償還合約金額為16,950,000港元(二零一七年:零)。

31 December 2018 二零一八年十二月三十一日

18. Accounts receivable (continued)

impaired

(b) Accounts receivable neither past due nor credit-

18. 應收款項(續)

(b) 既未逾期亦未信貸減值的 應收款項

		Accounts receivable from cash and custodian clients	Accounts receivable from the Stock Exchange and other clearing houses	Accounts receivable from brokers and dealers	Accounts receivable from corporate clients, investment funds and others 企業	Accounts receivable from insurance brokerage	Total
		現金及 託管客戶 應收款項 HK\$'000 千港元	聯交所及 其他結算所 應收款項 HK\$'000 千港元	經紀及 交易商 應收款項 HK\$'000 千港元	客戶、投資 基金及其他 應收款項 HK\$'000 千港元	保險經紀業 務應收款項 HK\$'000 千港元	總計 HK\$'000 千港元
As at 31 December 2018 Neither past due nor credit-impaired	於二零一八年 十二月 三十一日 既未逾期亦並 無信貸						
Less: impairment	減值 減:減值	21,809 (11)	1,310,012 (642)	3,852,439 (762)	106,854 (58)	23 —	5,291,137 (1,473)
		21,798	1,309,370	3,851,677	106,796	23	5,289,664
As at 31 December 2017	於二零一七年 十二月 三十一日						
Neither past due nor credit-impaired	既未逾期 亦並無 信貸減值	155,884	893,259	2,992,014	218,220	168	4,259,545
Less: impairment	減:減值	(78)	(423)	(1,151)	(110)		(1,762)
		155,806	892,836	2,990,863	218,110	168	4,257,783

Accounts receivable from cash and custodian clients which are neither past due nor credit-impaired represent unsettled client trades on various securities exchanges transacted on the last two to three business days prior to the end of the reporting year. No ageing analysis is disclosed as, in the opinion of the directors, an ageing analysis does not give additional value in view of the nature of these accounts receivable.

31 December 2018 二零一八年十二月三十一日

18. Accounts receivable (continued)

18. 應收款項(續)

- (c) Accounts receivable past due but not creditimpaired
- (c) 已逾期但未信貸減值的 應收款項

		Accounts receivable from cash and custodian clients 現金及 託管款項 HK\$'000	Accounts receivable from the Stock Exchange and other clearing houses 聯交所及其他結算所應收款項HK\$'000	Accounts receivable from brokers and dealers 經紀及 交易商 應收款項 HK\$'000	Accounts receivable from corporate clients, investment funds and others 企業客戶、投其他應收款項HK\$*000	Accounts receivable from insurance brokerage 保險經紀業 務應收款項 HK\$'000	Total 總計 HK\$'000
		千港元	千港元	千港元	千港元	千港元	千港元
As at 31 December 2018	於二零一八年 十二月 三十一日						
Past due less than 3 months	逾期三個月以 內	11,514	_	_	48,451	_	59,965
Past due 3 to 12 months	個月	_	_	_	_	_	_
Past due over 12 months	逾期十二個月 以上	_	_	_	_	_	_
Less: impairment	減:減值	(3,109)	_	_	(487)	-	(3,596)
		8,405	_	_	47,964	_	56,369
As at 31 December 2017	於二零一七年 十二月 三十一日						
Past due less than 3 months	逾期三個月以 內	17,670	_	_	76,949	_	94,619
Past due 3 to 12 months	逾期三至 十二個月	_	_	_	_	_	_
Past due over 12 months							
Less: impairment	減:減值	(4,771)	_	_	(15,107)	_	(19,878)
	77.7 (400)	12,899	_	_	61,842	_	74,741
		.2,000			3.10.12		,

31 December 2018 二零一八年十二月三十一日

18. Accounts receivable (continued)

(c) Accounts receivable past due but not creditimpaired (continued)

Accounts receivable from cash and custodian clients which are past due but not credit-impaired represent client trades on various securities exchanges which are unsettled beyond the settlement date. When the cash and custodian clients fail to settle on the settlement date, the Group has the rights to force-sell the collateral underlying the securities transactions. The outstanding accounts receivable from cash and custodian clients as at 31 December 2018 and 2017 are considered past due but not credit-impaired after taking into consideration the recoverability from the collateral. The collateral held against these receivables is publicly traded securities.

Accounts receivable from corporate clients, investment funds and others which are past due but not credit-impaired represent receivables arising from asset management, corporate finance, investment holding and market making which have not yet been settled by clients after the Group's normal credit period. The outstanding accounts receivable from corporate clients, investment funds and others as at 31 December 2018 and 2017 were considered not to be credit-impaired as the credit rating and reputation of the trade counterparties were sound.

18. 應收款項(續)

(c) 已逾期但未信貸減值的 應收款項(續)

31 December 2018 二零一八年十二月三十一日

18. Accounts receivable (continued)

(d) Credit-impaired accounts receivable

18. 應收款項(續)

(d) 信貸減值應收款項

			Accounts		Accounts		
		A = = =	receivable		receivable		
		Accounts receivable	from the Stock		from corporate	Accounts	
		from	Exchange	Accounts	corporate clients,	receivable	
		cash and	and other	receivable	investment	from	
		custodian	clearing	from brokers	funds and	insurance	
		clients	houses	and dealers	others	brokerage	Total
		Cilcitis	Houses	and ucarcis	企業	orokerage	Total
		現金及	聯交所及	經紀及	客戶、投資		
		託管客戶	其他結算所	交易商	基金及其他	保險經紀業	
		應收款項	應收款項	應收款項		務應收款項	總計
		HK\$'000	HK\$'000	HK\$'000	HK\$'000	HK\$'000	HK\$'000
		千港元	千港元	千港元	千港元	千港元	千港元
As at 31 December	於二零一八年						
2018	十二月						
	三十一日						
Credit-impaired accounts	已信貸減值						
receivable	應收款項	180	_	_	1,566	_	1,746
Less: impairment	減:減值	(133)	_	-	(423)	_	(556)
		47	-	-	1,143	-	1,190
As at 31 December	於二零一七年						
2017	十二月						
	三十一日						
Credit-impaired	已信貸減值						
accounts receivable	應收款項	13,852	-	-	23,523	-	37,375
Less: impairment	減:減值	(13,785)	-	_	(8,712)	-	(22,497)
		67	-	_	14,811	_	14,878

Accounts receivable from cash and custodian clients are considered credit-impaired when clients fail to settle according to settlement terms after taking into consideration the recoverability of collateral.

經考慮抵押品的可收回性後, 若客戶未能根據結算條款進 行結算時,應收現金及託管 客戶款項會被視為信貸減 值。

31 December 2018 二零一八年十二月三十一日

19. Prepayments, deposits and other receivables

19. 預付款項、按金及其他應收款項

		2018 二零一八年 HK\$'000 千港元	2017 二零一七年 HK\$'000 千港元
Prepayments and deposits	預付款項及按金	232,914	83,374
Interest receivables	應收利息	89,507	36,878
		322,421	120,252

None of the above assets is either past due or credit-impaired. The financial assets included in the above balances relate to receivables for which there was no recent history of default.

上述資產概無逾期亦並無信貸減值。計入上述結餘有關應收款項的金融資產近期並無違約記錄。

20. Financial assets at fair value through profit or loss

20. 按公平值計入損益的金融資產

		2018 二零一八年 HK\$'000 千港元	2017 二零一七年 HK\$'000 千港元
Financial assets held for trading	持作買賣的金融資產		
 Listed equity securities 	- 上市股本證券	521,238	423,450
 Listed debt securities 	- 上市債務證券	13,319,376	7,517,668
 Unlisted debt securities 	- 非上市債務證券	473,057	601,913
Financial assets at fair value through	按公平值計入損益的		
profit or loss	金融資產		
 Listed fund investments 	- 上市基金投資	2,753	23,249
 Unlisted fund investments (note (a)) 	- 非上市基金投資		
	(附註(a))	447,903	238,399
 Unlisted convertible promissory note 	- 非上市可換股承兑票據	23,847	_
 Other financial instruments 	- 其他金融工具	231,247	119,592
Financial products (note (b))	- 金融產品(附註(b))	32,842,048	28,246,491
Total financial assets at fair value through	按公平值計入損益的		
profit or loss	金融資產總額	47,861,469	37,170,762

31 December 2018 二零一八年十二月三十一日

20. Financial assets at fair value through profit or loss (continued)

Notes:

- (a) The Group invested in unconsolidated investment funds for capital appreciation and investment income. The interests held by the Group are in the form of participating shares which provide the Group with the share of returns from the investment funds, but not any decision making power nor any voting right. Given that the Group only held the beneficial interests without holding any voting right or substantial decision making power as principal, these investments are classified as financial assets at fair value through profit or loss.
- (b) The financial products invested by the Group included listed equity investments, listed debt investments, unlisted fund investments, unlisted equity investments and derivatives. As at 31 December 2018, cash collateral of HK\$987.6 million (2017: HK\$567.4 million) and securities collateral of HK\$310.0 million (2017: HK\$855.0 million) were placed to the counterparties.

The financial products acquired by the Group are primarily driven by customers' investment needs and used as hedging instruments for structured notes issued under the MTN Programme (note 27) or derivative instruments acquired by customers (notes 21 and 28). As a result, the variable return of these financial products is not significant.

20. 按公平值計入損益的金融資產(續)

附註:

- (a) 本集團投資於未合併投資基金以 獲得資本增值及投資收入。本集團 以參股形式持有權益,其使本集團 可分享投資基金所得回報,但並無 任何決策權或任何投票權。鑒於本 集團僅持有實益權益而並無任何 投票權或如委託人有重大決策權, 該等投資分類為按公平值計入損 益的金融資產。
- (b) 本集團投資的金融產品包括上市股本投資、上市債務投資、非上市基金投資、非上市股本投資及衍生工具。於二零一八年十二月三十一日,存放於交易對手的現金抵押987.6百萬港元(二零一七年:567.4百萬港元)及310.0百萬港元證券抵押(二零一七年:855.0百萬港元)。

本集團購入金融產品乃主要受客戶的投資需求驅動,並作為根據中期票據計劃發行的結構性票據(附註 27)的對沖工具或客戶收購的衍生工具(附註21及28)。因此,該等金融產品之可變回報不重大。

31 December 2018 二零一八年十二月三十一日

21. Derivative financial instruments

The table below shows the fair values of derivative financial instruments recorded as assets or liabilities together with their notional amounts. The notional amount, recorded gross, is the amount of a derivative's underlying asset, reference rate or index and is the basis upon which changes in the value of the derivative are measured. The notional amounts indicate the volume of transactions outstanding at the year end and are indicative of neither the market risk nor the credit risk.

21. 衍生金融工具

下表呈列記錄為資產或負債的衍生金融工具的公平值連同其名義金額。所記錄的名義金額總額為衍生工具相關資產、參考匯率或指數動金額,並為衍生工具價值計量變動的基準。名義金額表明於年末完成的交易量,既不是市場風險的指標。

			Fair value 公平值	
		Notional amount 名義金額 HK\$'000 千港元	Assets 資產 HK\$'000 千港元	Liabilities 負債 HK\$'000 千港元
As at 31 December 2018	於二零一八年 十二月三十一日			
Cross currency swaps	交叉貨幣掉期	_	_	_
Interest rate swaps	利率掉期	1,890,418	15,002	1,333
Foreign exchange forwards	遠期外匯	6,174,072	26,038	16,146
Index futures	指數期貨	292,826	1,585	65
Options	期權	4,884,938	749	4,840
Warrants	認股權證	_	_	_
Equity swaps	股權掉期	_	_	_
Index swaps	指數掉期	197,083	_	1,236
Credit default swaps	信貸違約掉期	783,150	8,236	_
Equity forwards	遠期股權	184,717	25,222	_
		14,407,204	76,832	23,620

31 December 2018 二零一八年十二月三十一日

21. Derivative financial instruments (continued)

21. 衍生金融工具(續)

			Fair value 公平值	
		Notional amount 名義金額 HK\$'000 千港元	Assets 資產 HK\$'000 千港元	Liabilities 負債 HK\$'000 千港元
As at 31 December 2017	於二零一七年 十二月三十一日			
Cross currency swaps	交叉貨幣掉期	1,950,525	1,522	_
Interest rate swaps	利率掉期	1,438,486	778	10,405
Foreign exchange forwards	遠期外匯	3,382,001	69,122	4,541
Index futures	指數期貨	3,727	_	270
Options	期權	1,330,206	17,049	5,492
Warrants	認股權證	967,890	9,262	_
Equity swaps	股權掉期	988,374	11,687	7,014
Credit default swaps	信貸違約掉期	781,630	1,041	_
		10,842,839	110,461	27,722

The Group entered into International Swaps and Derivatives Association, Inc. ("ISDA") master netting agreements or similar agreements with substantially all of its derivative counterparties. Where legally enforceable, these master netting agreements give the Group the right to offset cash collateral paid or received with the same counterparty. As at 31 December 2018, amounts of cash collateral of HK\$261.1 million and HK\$49.1 million were paid to and received from respective counterparties (2017: HK\$106.7 million and HK\$24.0 million), which are included in "accounts receivable and accounts payable arising from brokerage — brokers and dealers" in notes 18 and 24 to the financial statements respectively.

本集團與幾乎所有衍生工具交易 方訂立國際掉期及衍生品協會 (International Swaps and Derivatives Association, Inc.) (「ISDA」)淨額抵銷 總協議或類似協議。在依法銷強強 執行情況下,該等淨額抵銷 賦予本集團權利以抵銷期相品。 完一八年十二月三十一日,現金49.1 百萬港元分別付予及收自補關交於金 24.0百萬港元),分別包括在財 表附註18及24的「經紀業務應內 項及應付款項—經紀及交易商」。

31 December 2018 二零一八年十二月三十一日

22. Receivable from reverse repurchase agreements

The receivable from reverse repurchase agreements arises when the securities are bought by the Group with a concurrent agreement to resell at a specified later date and price. These securities are not recognised in the Group's consolidated statement of financial position as the counterparty retains substantially all risks and returns of the securities. The amount paid by the Group is recognised as receivable. In the event of default by the counterparty, the Group has the right to sell the underlying securities for settling the outstanding receivable.

As at 31 December 2018, the outstanding amount paid for the reverse repurchase agreements was HK\$3,109,006,000 (2017: HK\$1,513,177,000) and was recognised as receivable from reverse repurchase agreements.

The fair value of financial liabilities held for trading received as collateral for the outstanding receivable at the year end was HK\$3,096,454,000 (2017: HK\$1,726,882,000).

23. Cash and cash equivalents and client trust bank balances

2018 2017 二零一八年 二零一七年 HK\$'000 HK\$'000 千港元 千港元 Cash and bank balances 現金及銀行結餘 2,108,512 3,896,502 Time deposits 定期存款 209,170 103,990 - with original maturity of less than - 原到期日少於 three months 三個月 104,696 with original maturity of more than - 原到期日超過 three months 三個月 104,474 103,990 4.105.672 2.212.502

22. 反向回購協議應收款項

於二零一八年十二月三十一日,就 反向回購協議支付的未結清款項 為3,109,006,000港元(二零一七年: 1,513,177,000港元),並確認為反向 回購協議應收款項。

於年末已收取作為未結清應收款項 抵押品的持作買賣金融負債的公平 值為3,096,454,000港元(二零一七 年:1,726,882,000港元)。

23. 現金及現金等價物及客戶信託銀行結餘

31 December 2018 二零一八年十二月三十一日

23. Cash and cash equivalents and client trust bank balances (continued)

23. 現金及現金等價物及客戶信託銀行結餘(續)

Denominated in:	按以下幣種計值:	2018 二零一八年 HK\$'000 千港元	2017 二零一七年 HK\$'000 千港元
HK\$	港元	842,062	848,408
US\$	美元	3,181,992	1,318,025
RMB	人民幣	44,965	27,195
Others	其他	36,653	18,874
		4,105,672	2,212,502

Cash at banks earns interest at floating rates based on daily bank deposit rates. Short term time deposits are made for varying periods of between one day and three months depending on the immediate cash requirements of the Group, and earn interest at the respective short term time deposit rates. The bank balances are deposited with creditworthy banks with no history of default.

As at 31 December 2018, the ECL allowance of cash and cash equivalents and client trust bank balances amounted to HK\$22,000 (2017: HK\$10,000) and HK\$8,321,000 (2017: HK\$12,931,000) respectively. Both of them are classified as Stage 1 under the ECL model and there was no transfer to/from the other stages.

銀行存款基於每日銀行存款利率按浮動利率計息。短期定期存款的存款期介乎一日至三個月,視本集團的即時現金需求而定,並按相關短期定期存款利率計息。銀行結餘已存入信譽良好且無拖欠歷史的銀行中。

於二零一八年十二月三十一日,現金及現金等價物及客戶信託銀行結餘的預期信用損失撥備分別為22,000港元(二零一七年:10,000港元)及8,321,000港元(二零一七年:12,931,000港元),均按預期信用損失模型劃分至第1階段,且並未轉入/轉自其他階段。

31 December 2018 二零一八年十二月三十一日

24. Accounts payable

24. 應付款項

		2018 二零一八年 HK\$'000 千港元	2017 二零一七年 HK\$'000 千港元
Accounts payable arising from brokerage	經紀業務應付款項		
clients	- 客戶	14,840,232	13,128,476
 brokers and dealers 	- 經紀及交易商	1,110,459	1,895,561
 the Stock Exchange and other 	- 聯交所及		
clearing houses	其他結算所	302,901	374,634
Accounts payable arising from securities borrowing and lending	證券借貸業務 應付款項	730,926	1,479,445
Accounts payable arising from corporate finance, asset management, financial products, market making, investments and others		1,897,770	72,857
Accounts payable arising from insurance	保險經紀業務		
brokerage services	應付款項	1,553	1,277
		18,883,841	16,952,250

The majority of the accounts payable are repayable on demand except for certain accounts payable to clients which represent margin deposits received from clients for their trading activities in the normal course of business. Only the excess amounts over the required margin deposits stipulated are repayable on demand.

The Group has a practice to satisfy all the requests for payment within one business day. No ageing analysis is disclosed as, in the opinion of the directors, the ageing analysis does not give additional value in view of the nature of these businesses.

Accounts payable to clients also include those payables in trust accounts with authorised institutions of HK\$14,320 million (2017: HK\$12,348 million), Hong Kong Futures Exchange Clearing Corporation Limited and other futures dealers of HK\$296 million (2017: HK\$274 million).

Accounts payable arising from insurance brokerage services include those payables in trust accounts with authorised institutions of HK\$1,553,000 (2017: HK\$1,277,000). Accounts payable are non-interest-bearing, except for the accounts payable to clients.

大部分應付款項結餘須於要求時償還,惟若干應付予客戶的款項為就客戶於正常業務過程中進行買賣活動收取客戶的保證金除外。只有超出規定保證金的金額須於要求時發還客戶。

本集團慣於在一個營業日內清償所 有付款要求。本集團並無披露賬齡 分析,原因為董事考慮到該等業務 的性質,賬齡分析不會提供額外價 值。

應付予客戶的款項亦包括存放於認可機構信託賬戶的14,320百萬港元(二零一七年:12,348百萬港元),香港期貨結算有限公司及其他期貨交易商合共296百萬港元(二零一七年:274百萬港元)。

保險經紀業務應付款項包括認可機構信託賬戶的應付款項1,553,000港元(二零一七年:1,277,000港元)。除應付客戶款項外,應付款項均不計息。

31 December 2018 二零一八年十二月三十一日

25. Other payables and accrued liabilities

25. 其他應付款項及應計負債

		2018 二零一八年 HK\$'000 千港元	2017 二零一七年 HK\$'000 千港元
Other payables	其他應付款項	205,958	129,342
Accrued liabilities	應計負債	331,442	343,752
		537,400	473,094

Other payables and accrued liabilities are non-interest-bearing and have an average term of three months.

其他應付款項及應計負債不計息, 其平均期限為3個月。

26. Bank borrowings

26. 銀行借款

		2018 二零一八年 HK\$'000 千港元	2017 二零一七年 HK\$'000 千港元
Current:	流動:		
Unsecured bank borrowings	無抵押銀行借款	9,441,083	13,781,721
Total bank borrowings	銀行借款總額	9,441,083	13,781,721

Denominated in:	按以下幣種計值:	2018 二零一八年 HK\$'000 千港元	2017 二零一七年 HK\$'000 千港元
HK\$	港元	4,100,000	13,195,498
US\$	美元	5,341,083	586,223
		9,441,083	13,781,721

The Group's bank borrowings bear interest at the Interbank Offered Rate plus an interest spread.

The carrying amounts of the bank borrowings approximate to their fair values as the impact on discounting is not significant.

本集團銀行借款均按銀行同業拆息 加息差計息。

由於折現的影響並不屬重大,故該 等銀行借款的賬面值與其公平值相 若。

31 December 2018 二零一八年十二月三十一日

27. Debt securities in issue

27. 已發行債務證券

		2018 二零一八年 HK\$'000 千港元	2017 二零一七年 HK\$'000 千港元
At amortised cost (note (a)): Listed unsecured medium-term notes Unlisted unsecured medium-term notes	按攤銷成本(附註(a)): 上市無抵押中期票據 非上市無抵押中期票據	- 6,721,259	3,126,887 2,758,128
Designated at fair value through profit or loss: Structured notes issued in relation to financial products (note (b))		19,278,013	10,478,876
		25,999,272	16,363,891
Unsecured medium-term notes denominated in:	按下列貨幣列值的非上市無抵押中期票據:		
US\$	美元	4,081,371	4,018,976
HK\$	港元	2,624,053	1,866,039
RMB	人民幣	15,835	_
		6,721,259	5,885,015
Structured notes issued in	按下列貨幣列值的		
relation to financial products	已發行的金融產品		
denominated in:	相關之結構性票據:		
EUR	歐元	66,927	133,771
HK\$	港元	1,114,482	963,892
US\$	美元	17,662,217	7,798,718
RMB	人民幣	434,387	1,582,495
		19,278,013	10,478,876
		25,999,272	16,363,891

Notes:

- (a) The outstanding balance of HK\$6,721.3 million (2017: HK\$5,885.0 million) stated at amortised cost represents unsecured notes issued by the Company under the Company's Medium Term Note Programme (the "MTN Programme"). As at 31 December 2018, the debt securities in issue bore fixed interest rates ranging from 1.0% to 3.5% (2017: 0.9% to 2.8%). The carrying amounts of the debt securities in issue approximate to their fair values as the impact on discounting is not significant.
- (b) The outstanding balance of HK\$19,278 million (2017: HK\$10,479 million) represented unlisted structured notes which arose from selling structured products under the MTN Programme with underlying investments related to listed equity investments, listed debt investments and unlisted fund investments.

附註:

- (a) 按攤銷成本列賬的未償還餘額 6,721.3百萬港元(二零一七年: 5,885.0百萬港元)指本公司根據本 公司中期票據計劃(「中期票據計 劃」)發行的無抵押票據。於二零一 八年十二月三十一日,已發行債務 證券按固定利率1.0%至3.5%(二零 一七年:0.9%至2.8%)計息。由於 對貼現的影響並不大,已發行債務 證券的賬面值與其公平值相若。
- (b) 未償還餘額19,278百萬港元(二零一七年:10,479百萬港元)指根據中期票據計劃銷售結構產品產生的非上市結構性票據,相關投資與上市股本投資、上市債務投資及非上市基金投資有關。

31 December 2018 二零一八年十二月三十一日

27. Debt securities in issue (Continued)

The Group has not had any defaults of principal, interest or other breaches with respect to their liabilities during the year (2017: Nil).

The debt securities in issue are repayable on demand and the Group has a practice to satisfy the request for redemption on the settlement date.

28. Financial liabilities at fair value through profit or

27. 已發行債務證券(續)

本集團於年內並無拖欠任何本金、 利息或其他未履行其責任的情況(二 零一七年:無)。

已發行債務證券須按要求償還,而 本集團的慣例為在結付日期滿足償 還要求。

28. 按公平值計入損益的金融 負債

		2018 二零一八年 HK\$'000 千港元	2017 二零一七年 HK\$'000 千港元
Financial liabilities held for trading: — Listed equity securities — Listed debt securities Financial liabilities designated at fair value through profit or loss	持作買賣的金融負債: - 上市股本證券 - 上市債務證券 指定按公平值計入損益的 金融負債	41,913 3,334,378	6,634 1,573,357
Financial products (note)	- 金融產品(附註)	5,037,089	7,428,785
		8,413,380	9,008,776

Note: Included in the fair value of financial products were cash collaterals of HK\$1,576.7 million (2017: HK\$2,177 million) received from the counterparty.

附註:金融產品之公平值包括從對手方 收取的現金抵押品1,576.7百萬港元 (二零一七年:2,177百萬港元)。

31 December 2018 二零一八年十二月三十一日

29. Obligations under repurchase agreements

The obligations under repurchase agreements arise when the securities are sold by the Group with a concurrent agreement to repurchase at a specified later date and price. These securities are not derecognised from the Group's consolidated statement of financial position and are retained within the appropriate financial assets classification. The amount received by the Group is recognised as liabilities as the Group retains substantially all risks and returns of the securities.

As at 31 December 2018, the outstanding amount received from repurchase agreements was HK\$13,156,517,000 (2017: HK\$6,244,957,000) and was recognised as obligations under repurchase agreements.

The following table specifies the amount included within financial assets at fair value through profit or loss subject to repurchase agreements at the year end (note 20).

29. 回購協議的債項

於二零一八年十二月三十一日,就回購協議收取的未結清款項為 13,156,517,000港元(二零一七年: 6,244,957,000港元),並確認為回購 協議的債項。

下表載明於年末按公平值計入損益 的金融資產中受回購協議規限的款 項(附註20)。

		2018 二零一八年 HK\$'000 千港元	2017 二零一七年 HK\$'000 千港元
Financial assets held for trading — Listed debt securities — Unlisted debt securities Financial assets designated at fair value through profit or loss	持作買賣的金融資產 - 上市債務證券 - 非上市債務證券 指定按公平值計入 損益的金融資產	6,174,839 219,346	3,413,827 228,758
Financial products	- 金融產品	12,520,221	4,443,574
		18,914,406	8,086,159

31 December 2018 二零一八年十二月三十一日

30. Other equity instrument

On 15 June 2016, the Company issued US\$300 million subordinated perpetual securities (the "Perpetual Securities") with an initial distribution rate of 4.5% per annum. Distributions are paid semi-annually in arrears and the first distribution date was 30 October 2016. The Company may, at its sole discretion, elect to defer any distribution. The Perpetual Securities do not have a maturity date and are only callable at the Company's discretion on 30 April 2019 or on any distribution payment date after 30 April 2019. After 30 April 2019, the distribution rate will be reset to the 3-year US swaps rate plus 8% per annum. The Perpetual Securities constitute direct, unconditional, subordinated and unsecured obligations of the Company and are classified as equity instruments and recorded as equity in the consolidated statement of financial position.

On 4 May 2018, the Company made an offer to repurchase the Perpetual Securities for cash. The price payable per US\$1,000 principle amount of the Perpetual Securities was US\$1,000 together with accrued distribution payments. Upon expiration of offer on 18 May 2018, an aggregate notional amount of US\$255,000,000 was repurchased by the Company and an aggregate notional amount of US\$45,000,000 remained outstanding. The amount as at 31 December 2018 and 2017 included accrued distribution payment.

30. 其他權益工具

於二零一六年六月十五日,本公 司發行3億美元的次級永續證券 (「永續證券」),初始分派率為年率 4.5%。分派將於每半年期末時支 付,首次分派日將為二零一六年十 月三十日。本公司可全權自行選擇 延遞任何分派。永續證券並無到 期日且本公司僅可於二零一九年四 月三十日或二零一九年四月三十日 後的任何分派支付日自行贖回。二 零一九年四月三十日後,分派率將 重設為三年期美元掉期利率加年 率8%。永續證券構成本公司的直 接、無條件、後償及無抵押責任, 並分類為權益工具,於綜合財務狀 況表中錄作權益。

於二零一八年五月四日,本公司提出要約購回永續證券以交換現金。永續證券每1,000美元本金額應付的價格為1,000美元,連同代日要約到期後,本公司購回名義額255,000,000美元,及名義總零日5,000,000美元尚未償還。二零日的金額包括應計分派付款。

31 December 2018 二零一八年十二月三十一日

31. Share capital

31. 股本

		Number of issued and fully paid shares 已發行及 繳足股份數目	Share capital 股本 HK\$'000 千港元
At 1 January 2017	於二零一七年一月一日	6,965,301,142	6,054,025
Shares issued upon exercise of share options	購股權計劃項下行使購股權		
under the share option scheme (note 32)	而發行的股份(附註32)	40,379,343	64,035
At 31 December 2017 and	於二零一七年十二月		
1 January 2018	三十一日及二零一八年		
	一月一日	7,005,680,485	6,118,060
Shares issued upon placing of shares	配售股份後發行股份	700,000,000	1,992,848
Shares issued upon exercise of share options	購股權計劃項下行使購股權		
under the share option scheme (note 32)	而發行的股份(附註32)	9,992,605	14,948
At 31 December 2018	於二零一八年十二月三十一日	7,715,673,090	8,125,856

31 December 2018 二零一八年十二月三十一日

32. Share option reserve

The Company operates a share option scheme (the "Share Option Scheme") for the purpose of assisting in recruiting, retaining and motivating key staff members. The board of directors has the discretion to grant share options to employees and directors of any members of the Group, including independent non-executive directors. The Share Option Scheme became effective on 19 June 2010 and, unless otherwise cancelled or amended, will remain in force for 10 years from that date (i.e., 18 June 2020).

The total number of shares which may be issued upon exercise of all share options to be granted under the Share Option Scheme must not in aggregate exceed 10% of the shares of the Company in issue at the date of approval of the Share Option Scheme (i.e. 164,000,000 shares). The maximum number of shares issuable under share options to each eligible participant in the Share Option Scheme within any 12-month period is limited to 1% of the shares of the Company in issue at any time (i.e. 16,400,000 shares). Any further grant of share options in excess of this limit is subject to shareholders' approval in a general meeting.

Share options granted to a director or chief executive of the Company, or to any of their associates, are subject to approval in advance by the independent non-executive directors. In addition, any share options granted to a substantial shareholder or an independent non-executive director of the Company, or to any of their associates, in excess of 0.1% of the shares of the Company in issue at any time or with an aggregate value (based on the price of the Company's shares at the date of grant) in excess of HK\$5 million, within any 12-month period, are subject to shareholders' approval in advance in a general meeting.

The offer of a grant of share options may be accepted within 28 days from the date of offer, upon payment of a nominal consideration of HK\$1 in total by the grantee. The exercise period of the share options granted is determinable by the directors, and ends on a date which is not later than ten years from the date of offer of the share options.

The exercise price of share options is determinable by the directors, but may not be less than the higher of (i) the Stock Exchange closing price of the Company's shares on the date of offer of the share options; and (ii) the average Stock Exchange closing price of the Company's shares for the five trading days immediately preceding the date of offer.

32. 購股權儲備

購股權計劃項下授出的所有購股權 獲行使而發行的股份總數不能合計 超過在購股權計劃批准日本公司00,000股 股份)。於任何十二個月期間內可根 據購股權向購股權計劃下的每名已 資格參與者發行的最高股份數股份的1%(即16,400,000股股份)。任何 超出此限額的進一步授出購及 經股東於股東大會上批准。

授出購股權的要約可由承授人自要約日期起計二十八日內於支付名義代價合共1港元後被接納。所授出購股權的行使期由董事釐定,最遲至自購股權要約日期起計滿10年之日為止。

購股權的行使價由董事釐定,惟不可低於以下最高者:(i)本公司股份於購股權要約日期在聯交所的收市價:及(ii)本公司股份於緊接要約日期前五個交易日在聯交所的平均收市價。

31 December 2018 二零一八年十二月三十一日

32. Share option reserve (continued)

On 4 July 2018, the Company granted 10,000,000 share options at the exercise price of HK\$1.72 per share to its directors and employees under the Share Option Scheme. Among the share options granted, 2,000,000 share options were granted to the directors of the Company. The option period of the share options is from 4 July 2018 to 3 July 2028. Every one-third of the share options granted will be vested on the first, second and third anniversaries of the date of grant respectively. The closing price of the Company's shares prior to the date of grant (i.e., 3 July 2018) was HK\$1.66 per share.

The fair value of the equity-settled share options was estimated on the date of grant using a binomial pricing model, taking into account the terms and conditions upon which the options were granted.

The following table lists out the key inputs to the model used for the share options granted in 2018:

Share	price a	at the	date of	grant	(per share)	HK\$1.72
-------	---------	--------	---------	-------	-------------	----------

Exercise price (per share)	HK\$1.72
Expected volatility	51.11%
Expected dividend yield	4.66%
Risk-free interest rate	2.20%
Weighted average share option price (per share)	HK\$0.67

The expected volatility and the expected dividend yield reflect the assumptions that the historical volatility and the historical dividend yield, respectively, are indicative of future trends, which may not necessarily be the actual outcome.

32. 購股權儲備(續)

於二零一八年七月四日,本公司已於購股權計劃項下按行使買股1.72港元向其董事及僱員授購已10,000,000份購股權。在所授購內本公司的董事。購股權至二零一八年七月四日起至二零的董事。所授出日期於授出日,所授出日,所授出之日(即二零一八年七月三日)前的收市價為每股1.66港元。日)前的收市價為每股1.66港元。

以權益結算購股權的公平值乃使 用二項式定價模型於授出日期進行 估計,並經計及購股權授出所依據 的條款及條件。

下表列出於二零一八年授出之購股權所用模型的主要參數:

於授出日期的	1.72港元
股價(每股)	
行使價(每股)	1.72港元
預期波幅	51.11%
預期股息收益率	4.66%
無風險利率	2.20%
加權平均購股權	0.67港元
價格(每股)	

預期波幅及預期股息收益率反映過 往波幅及過往股息收益率分別是未 來趨勢指標的假設,而該指標不一 定為實際結果。

31 December 2018 二零一八年十二月三十一日

32. Share option reserve (continued)

Upon completion of the bonus issue on 9 July 2015, the exercise price and the number of shares to be issued and allotted under the outstanding share options had been adjusted pursuant to the terms of the Share Option Scheme in the manner set out below:

Immediately before the completion Immediately after the completion of the bonus issue of the bonus issue 緊接紅股發行完成前 緊接紅股發行完成前 緊隨紅股發行完成後 Adjusted number Number of Date of share options Exercise outstanding Adjusted exercise of outstanding granted price per share options price per share options 未行使購 經調整未行使 經調整 授出購股權的日期 每股行使價 股權的數目 每股行使價 購股權的數目 24/4/2012 HK\$2.48 4.856.448 HK\$0.827 14.569.344 2.48港元 0.827港元 10/1/2014 HK\$3.79 36,959,910 HK\$1.264 110,879,730 3.79港元 1.264港元 11/6/2015 HK\$14.56 4,500,000 HK\$4.854 13,500,000 14.56港元 4.854港元

Share options do not confer rights on the holders to dividends or to vote at shareholders' meetings.

9,992,605 share options were exercised during the year ended 31 December 2018 (2017: 40,379,343 share options), resulting in the issue of 9,992,605 shares (2017: 40,379,343 shares) for a total cash consideration of HK\$11,177,000 (2017: HK\$48,926,000). An amount of HK\$3,771,000 (2017: HK\$15,108,000) was transferred from the share option reserve to the share capital account upon the exercise of the share options. After adjustment for the bonus issue, the weighted average share price at the date of exercise for share options exercised during the year was HK\$2.38 per share (2017: HK\$2.51).

For the year ended 31 December 2018, GJIHL has recognised an equity-settled share-based compensation expense of HK\$5,297,000 for the share options under the Share Option Scheme in profit or loss (2017: HK\$7,611,000).

32. 購股權儲備(續)

於二零一五年七月九日完成紅股發 行後,按尚未行使購股權將予發行 及配發的股份的行使價及數目已根 據購股權計劃的條款調整如下:

購股權並無賦予持有人獲派股息或 於股東大會上投票之權利。

截至二零一八年十二月三十一日止年度,有9,992,605份購股權獲行使(二零一七年:40,379,343份購股權),導致發行9,992,605股股份(二零一七年:40,379,343股股份),及換取現金代價總額11,177,000港元(二零一七年:48,926,000港元)。於購股權獲行使後,3,771,000港元(二零一七年:15,108,000港元)的款額由購股權儲備轉撥至股本賬。於就紅股調整後於年內獲行使的購股權於行使日期的加權平均股價為每股2.38港元(二零一七年:2.51港元)。

截至二零一八年十二月三十一日止年度,國泰君安國際控股已就購股權計劃項下的購股權於損益確認以權益結算以股份為基礎的補償開支5,297,000港元(二零一七年:7,611,000港元)。

31 December 2018 二零一八年十二月三十一日

32. Share option reserve (continued)

For the year ended 31 December 2018, 2,050,000 and 3,000,000 share option were lapsed or forfeited (2017: Nil share options was lapsed) prior to the vesting date as a result of staff resignation.

32. 購股權儲備(續)

截至二零一八年十二月三十一日止年度,2,050,000及3,000,000份購股權由於僱員辭職而於歸屬日期前失效或沒收(二零一七年:並無購股權失效)。

)18 一八年		17 -七年
		Weighted			
		average 		Weighted	
		exercise price	Normalis and a f	average	N
		HK\$ per share	Number of	exercise price HK\$ per share	Number of
		加權平均	options	加權平均	options
		行使價	購股權	行使價	購股權
		每股港元	數目	每股港元	數目
At 1 January	於一月一日	2.071	70,886,908	1.692	101,266,251
Granted during the year	年內授出	1.720	10,000,000	2.440	10,000,000
Forfeited during the year	年內沒收	4.854	(3,000,000)	-	_
Lapsed during the year	年內失效	4.154	(2,050,000)	-	_
Exercised during the year	年內行使	1.119	(9,992,605)	1.212	(40,379,343)
At 31 December	於十二月				
	三十一日	1.971	65,844,303	2.071	70,886,908

At 31 December 2018, the Company had 65,844,303 (2017: 70,886,908) share options outstanding under the Share Option Scheme, which represents approximately 0.85% (2017: 1.01%) of the Company's shares in issue as at 31 December 2018. The exercise in full of the remaining share options would, under the present capital structure of the Company, result in the issue of 65,844,303 additional ordinary shares of the Company and additional share capital of HK\$129,747,000 (before issuance expenses). The option periods of the share options are from 24 April 2012 to 9 June 2021, from 10 January 2014 to 9 January 2024, from 11 June 2015 to 10 June 2025, from 13 July 2017 to 12 July 2027 and 4 July 2018 to 3 July 2028.

於二零一八年十二月三十一日,本 公司有65,844,303份(二零一七年: 70,886,908份) 購股權計劃項下尚未 行使的購股權,佔本公司於二零一 八年十二月三十一日已發行股份的 約0.85% (二零一七年:1.01%)。根 據本公司目前的資本架構,若其餘 購股權悉數行使,會導致額外發 行65,844,303股本公司普通股,以 及額外股129,747,000港元(未扣除 發行開支)。購股權的期權行使期 間為二零一二年四月二十四日至二 零二一年六月九日、二零一四年一 月十日至二零二四年一月九日、二 零一五年六月十一日至二零二五年 六月十日、二零一十年十月十三日 至二零二七年七月十二日及二零一 八年七月四日至二零二八年七月三 日。

31 December 2018 二零一八年十二月三十一日

32. Share option reserve (continued)

9,000,000 share options (being the adjusted number after the bonus issue) granted on 11 June 2015 were cancelled on 30 January 2019. As at the date of this annual report, 1,300,000 share options were held by Ms. QI Haiying.

33. Share award reserve

On 27 October 2011, the Company adopted the share award scheme (the "Share Award Scheme") under which shares of the Company (the "Awarded Shares") may be awarded to selected employees (including directors) of any members of the Group (the "Selected Employees") pursuant to the terms of the scheme rules and trust deed of the Share Award Scheme. The share award scheme became effective on the adoption date and, unless otherwise terminated or amended, will remain in force for 10 years from that date, i.e., 26 October 2021.

The aggregate number of the Awarded Shares permitted to be awarded under the Share Award Scheme throughout the duration of the Share Award Scheme is limited to 10% of the issued share capital of the Company as at the adoption date (i.e. 164,000,000 shares). The maximum number of the Awarded Shares which may be awarded to a Selected Employee in any 12-month period up to and including the date of award shall not in aggregate exceed 1% of the issued share capital of the Company as at the adoption date (i.e. 16,400,000 shares).

When a Selected Employee has satisfied all vesting conditions, which might include service and/or performance conditions, specified by the board of directors of the Company at the time of making the award and become entitled to the shares of the Company forming the subject of the award, the trustee shall transfer the relevant Awarded Shares to that employee at no cost.

The voting rights and powers of any shares held under the Share Award Scheme shall be exercised by the independent trustee who shall abstain from voting.

32. 購股權儲備(續)

二零一五年六月十一日授出的9,000,000份購股權(即紅股發行後的經調整數目)已於二零一九年一月三十日註銷。於本年報日期,1,300,000份購股權由祁海英女士持有。

33. 股份獎勵儲備

於二零一一年十月二十七日,本公司採納股份獎勵計劃(「股份獎勵計劃」),據此,本公司股份(「獎勵股份」)可根據股份獎勵計劃制規則及信託契據條款授予本集制,任何成員公司的獲選僱員(包括劃數)(「獲選僱員」)。股份獎勵計劃團任何成員公司的獲選僱員制計劃團額。 事)(「獲選僱員」)。股份獎勵計劃或 採納日期生效,除非另行終止或至 可則將自該日期起10年(即至二零二一年十月二十六日)有效。

於股份獎勵計劃期間於股份獎勵計劃項下獲准授出的獎勵股份總數不得超過本公司於採納日期已發行股本的10%(即164,000,000股股份)。向獲選僱員授出的獎勵股份最高數目在由授出股份之日(包含此日)起計的任何十二個月內合共不得超逾本公司於採納日期已發行股本的1%(即16,400,000股股份)。

倘獲選僱員符合本公司董事會於作 出有關獎勵時列明的全部歸屬條件 (其中可能包括服務年期及/或表 現的條件),便可獲取有關獎勵的 本公司股份,受託人須無償向該名 僱員轉讓有關獎勵股份。

獨立受託人有權行使股份獎勵計劃 項下持有的股份的所有投票權及權力,惟獨立受託人將放棄投票權。

31 December 2018 二零一八年十二月三十一日

33. Share award reserve (continued)

Details of the Awarded Shares granted and unvested as at 31 December 2018 are set out below:

33. 股份獎勵儲備(續)

於二零一八年十二月三十一日授出 及未歸屬的獎勵股份的詳情載列如 下:

Date of Awarded Shares granted 授出獎勵股份的 日期	Average fair value per share 每股平均 公平值	Number of Awarded Shares granted 授出獎勵 股份的數目	Number of Awarded Shares vested 已歸屬獎勵 股份的數目	Number of Awarded Shares lapsed 已失效獎勵 股份的數目	Number of Awarded Shares unvested 未歸屬獎勵 股份的數目	Vesting dates 歸屬日期
13/4/2017	HK\$2.44 2.44港元	26,628,000	(17,236,000)	(2,137,000)	7,255,000	30/11/2019
13/4/2018	HK\$2.36 2.36港元	34,804,000	(11,164,000)	(1,969,000)	10,856,000 10,815,000	30/11/2019 30/11/2020

The Group has recognised a share-based compensation expense of HK\$69,471,000 for the Awarded Shares under the Share Award Scheme in profit or loss (2017: HK\$70,801,000). 26,063,000 Awarded Shares have been either transferred to the grantees or sold in accordance with their instructions at no cost (2017: 30,550,000 Awarded Shares) for the year ended 31 December 2018.

3,908,000 Awarded Shares lapsed prior to their vesting date as a result of staff resignation for the year ended 31 December 2018 (2017: 1,309,000 Awarded Shares).

After considering the number of shares which were granted in prior years, as at 31 December 2018, the total number of the Awarded Shares that can be awarded was 37,381,000 which represent appropriately 0.48% of the Company's shares in issue as at 31 December 2018.

本集團已就股份獎勵計劃項下的獎勵股份於損益確認以股份為基礎的補償開支69,471,000港元(二零一七年:70,801,000港元)。截至二零一八年十二月三十一日止年度,26,063,000股獎勵股份已按零成本轉讓予承授人或根據彼等的指示出售(二零一七年:30,550,000股獎勵股份)。

截至二零一八年十二月三十一日止年度,由於員工辭職,3,908,000股獎勵股份(二零一七年:1,309,000股獎勵股份)於歸屬日期前失效。

經考慮過往年度所授出之股份數目,於二零一八年十二月三十一日,可進行獎勵的獎勵股份總數為37,381,000股,約佔本公司於二零一八年十二月三十一日已發行股份的0.48%。

31 December 2018 二零一八年十二月三十一日

34. Shares held under the Share Award Scheme

34. 股份獎勵計劃項下持有的 股份

Movements of shares held under the Share Award Scheme during the year are as follows:

股份獎勵計劃項下持有的股份於年 內的變動如下:

				2017 二零一七年		
		HK\$'000 千港元	Number of shares 股份數目	HK\$'000 千港元	Number of shares 股份數目	
At 1 January	於一月一日	181,281	61,800,400	214,323	62,804,400	
Purchased during the year	於年內購買	52,579	27,679,000	72,786	29,546,000	
Vested and transferred out	於年內歸屬或					
during the year	轉出	(91,809)	(26,063,000)	(105,828)	(30,550,000)	
At 31 December	於十二月					
	三十一日	142,051	63,416,400	181,281	61,800,400	

During the year ended 31 December 2018, the trustee acquired 27,679,000 ordinary shares (2017: 29,546,000 ordinary shares) of the Company for the Share Award Scheme through purchases in the open market, at a total cost, including related transaction costs of approximately HK\$52,579,000 (2017: HK\$72,786,000).

於截至二零一八年十二月三十一日止年度,受託人就股份獎勵計劃以總成本(包括相關交易成本)約52,579,000港元(二零一七年:27,679,000港元)在公開市場買入52,579,000股本公司普通股(二零一七年:29,546,000股普通股)。

35. Other Reserve

The amounts of the Group's reserves and the movements therein are presented in the consolidated statement of changes in equity.

Other reserve of the Group as at 31 December 2018 and 2017 represents a merger reserve, being the difference between the issued share capital of HK\$31,980,000 of Guotai Junan (Hong Kong) Limited and the amount of share capital and share premium of HK\$1,268,440,000 of the Company transferred and issued to GJHL in exchange for the entire issued share capital of Guotai Junan (Hong Kong) Limited on 14 June 2010.

35. 其他儲備

本集團的儲備金額及其變動於綜 合權益變動表內呈報。

於二零一八年及二零一七年十二月三十一日,本集團其他儲備為合併儲備,即國泰君安(香港)有限公司的已發行股本31,980,000港元於四零一零年六月十四日與本公司向國泰君安控股轉讓及發行股本及股份溢價的(以換取國泰君安(香港)有限公司的全部已發行股本)金額1,268,440,000港元之間的差額。

31 December 2018 二零一八年十二月三十一日

36. Operating lease commitments, capital commitments and other commitments

As at 31 December 2018, the Group had total future minimum lease payables under non-cancellable operating leases falling due as follows:

36. 經營租賃承擔、資本承擔 及其他承擔

於二零一八年十二月三十一日,本 集團根據不可撤銷經營租賃在下述 期限內到期的未來應付的最低租賃 款項總額如下:

		2018 二零一八年 HK\$'000 千港元	2017 二零一七年 HK\$'000 千港元
Within one year	一年內	20,851	3,397
In the second to fifth years, inclusive	二至五年(包括首尾兩年)	33,192	_
		54,043	3,397

Capital commitments

The Group had capital commitments for system upgrade and renovation of premises of approximately HK\$9,575,000 which were contracted but not provided for as at 31 December 2018 (2017: HK\$3,026,000).

Other commitments

The Group undertakes underwriting obligations on placing, IPO, takeover and merger activities and financial obligations to loan facilities granted to customers. As at 31 December 2018, the underwriting and financial obligations were approximately HK\$451 million and HK\$53 million respectively (2017: HK\$2,836 million and HK\$159 million).

資本承擔

本集團就升級系統及物業裝修作 出資本承擔約9,575,000港元,該款 項已訂約但並未於二零一八年十二 月三十一日予以撥備(二零一七年: 3,026,000港元)。

其他承擔

本集團為配售、首次公開發售、收購及合併活動提供承銷承諾及為授予客戶的貸款融資提供融資承諾。於二零一八年十二月三十一日,承銷及融資承諾分別約為451百萬港元及53百萬港元(二零一七年:2,836百萬港元及159百萬港元)。

31 December 2018 二零一八年十二月三十一日

37. Directors' and chief executive's emoluments

(a) Directors' and chief executive's current emoluments

The current emoluments of every director of the Company paid/payable by the Group for the years ended 31 December 2018 and 2017 are set out below:

Year ended 31 December 2018

37. 董事及最高行政人員酬金

(a) 董事及最高行政人員現時 酬金

> 本集團截至二零一八年及二零 一七年十二月三十一日止年度 已付/應付本公司各董事現 時的酬金載列如下:

截至二零一八年十二月三十一 日止年度

Name of director	董事姓名	Directors' fees 董事袍金 HK\$'000 千港元	Salaries and allowances 薪金及津貼 HK\$'000 千港元	Discretionary bonuses 酌情花紅 HK\$'000 千港元	Employer's contribution to pension scheme 僱主向退休金 計劃供款 HK\$'000 千港元	Total 總計 HK\$'000 千港元
Executive directors:	執行董事:					
Yim Fung (Note (i))	閻峰(附註(i))	_	3,755	6,552	18	10,325
Wong Tung Ching	王冬青	_	3,528	3,780	18	7,326
Qi Haiying	祁海英	_	3,481	6,650	18	10,149
Li Guangjie	李光杰	-	3,420	4,312	18	7,750
Non-executive directors:	非執行董事:					
Liu Yiyong (Note(ii))	劉益勇(附註(ii))	_	_	_	_	_
Xie Lebin (Note(ii))	謝樂斌(附註(ii))	-	-	-	-	-
Independent non-executive directors:	獨立非執行董事:					
Fu Tingmei	傅廷美	550	_	_	_	550
Song Ming	宋敏	550	_	_	_	550
Tsang Yiu Keung	曾耀強	550	_	-	_	550
Chan Ka Keung Ceajer (Note(iii))	陳家強(附註(iii))	145	_	_	_	145
		1,795	14,184	21,294	72	37,345

31 December 2018 二零一八年十二月三十一日

37. Directors' and chief executive's emoluments (continued)

(a) Directors' and chief executive's current emoluments (continued)

Year ended 31 December 2017

37. 董事及最高行政人員酬金

(a) 董事及最高行政人員現時 酬金(續)

> 截至二零一七年十二月三十一 日止年度

Name of director	董事姓名	Directors' fees 董事袍金 HK\$'000 千港元	Salaries and allowances 薪金及津貼 HK\$'000 千港元	Discretionary bonuses 酌情花紅 HK\$'000 千港元	Employer's contribution to pension scheme 僱主向退休金 計劃供款 HK\$'000 千港元	Total 總計 HK\$'000 千港元
Executive directors:	執行董事:					
Yim Fung (Note (i))	閻峰(附註(i))	_	3,710	9,362	18	13,090
Wong Tung Ching	王冬青	_	3,528	9,450	18	12,996
Qi Haiying	祁海英	_	3,504	8,470	18	11,992
Li Guangjie	李光杰	-	3,461	6,160	18	9,639
Non-executive directors: Liu Yiyong (Note (ii)) Xie Lebin (Note (ii))	非執行董事: 劉益勇(附註(ii)) 謝樂斌(附註(ii))	- -	- -	- -	- -	- -
Independent non-executive directors:	獨立非執行 董事:					
Fu Tingmei	傅廷美	398	-	_	_	398
Song Ming	宋敏	398	-	_	-	398
Tsang Yiu Keung	曾耀強	398	_	-	-	398
		1,194	14,203	33,442	72	48,911

There was no arrangement under which a director or the chief executive waived or agreed to waive any remuneration during the year.

Note (i): Dr. Yim Fung is the executive director and chief executive officer of the Company.

Note (ii): Dr. Xie Lebin and Mr. Liu Yiyong have been appointed as non-executive directors with effect from 19 June 2017.

Note (iii): Professor Chan Ka Keung Ceajer has been appointed as an independent non-executive director with effect from 22 August 2018.

年內並無董事或主要行政人 員放棄或同意放棄任何薪酬 的安排。

附註(i): 閻峰博士為本公司執行

董事兼行政總裁。

附註(ii): 謝樂斌博士及劉益勇先 生已自二零一七年六月 十九日起獲委任為非執

行董事。

附註(iii): 陳家強教授於二零一八 年八月二十二日獲委任

為獨立非執行董事。

31 December 2018 二零一八年十二月三十一日

37. Directors' and chief executive's emoluments (continued)

(b) Directors' and chief executive's deferred emoluments

During the year, certain directors were granted share options, in respect of their services to the Group, under the share option scheme of the Company, further details of which are set out in note 32 to the financial statements. The fair value of such options, which has been recognised in the statement of profit or loss and other comprehensive income over the vesting period, was determined as at the date of grant and the amount included in the financial statements for the current year is included in the above directors' and chief executive's remuneration disclosures.

Certain directors were granted share awards under the share award scheme of the Company, further details of which are set out in note 33 to the financial statements. As at 31 December 2018, the total number of the Awarded Shares awarded to directors amounted to 5,867,000 and a share-based compensation expense of HK\$15.1 million has been recognised in profit or loss.

The amount of share-based compensation expense illustrated in the below table represents amortisation to profit or loss of the fair value of these share options and awarded shares granted to the directors measured at the respective grant dates.

37. 董事及最高行政人員酬金

(b) 董事及最高行政人員遞 延酬金

> 若干董事於本公司股份獎勵 計劃項下獲授股份獎勵,進 一步詳情載於財務報表附註 33。於二零一八年十二月三十 一日,授予董事的未歸屬獎勵 股份總數為5,867,000股,15.1 百萬港元以股份為基礎的 償開支已於損益中確認。

> 下表所述以股份為基礎的補 償開支金額為授予董事的購 股權及獎勵股份按有關授出日期計量的公平值於損益中的攤銷金額。

31 December 2018 二零一八年十二月三十一日

- 37. Directors' and chief executive's emoluments 37. 董事及最高行政人員酬金 (continued)
 - (b) Directors' and chief executive's deferred emoluments (continued)

Year ended 31 December 2018

- (續)
 - (b) 董事及最高行政人員遞 延酬金(續)

截至二零一八年十二月三十一 日止年度

		Share-based compensation reserve 以股份為基礎補償儲備 Share option scheme Share award scheme				
		購 股 桿		股份獎	股份獎勵計劃 Share award	
		Date of grant	expense (Note 32) 購股權 開支	Date of grant	expense (Note 33) 股份獎勵 開支	
	** ** ** **	授出日期	(附註32) HK\$'000	授出日期	(附註33) HK\$'000	
Name of director	董事姓名 ———————		千港元 ————		千港元	
Executive directors: Yim Fung (Note (i))	<i>執行董事:</i> 閻峰(附註 (i))	13/7/2017 4/7/2018	405 101	18/4/2016 13/4/2017 13/4/2018	761 1,404 2,200	
Wong Tung Ching	王冬青	13/7/2017 4/7/2018	405 101	18/4/2016 13/4/2017 13/4/2018	903 1,419 2,222	
Qi Haiying	祁海英	11/6/2015 13/7/2017 4/7/2018	756 405 101	18/4/2016 13/4/2017 13/4/2018	563 1,039 1,991	
Li Guangjie	李光杰	13/7/2017 4/7/2018	405 101	18/4/2016 13/4/2017 13/4/2018	451 680 1,449	
Non-executive directors: Liu Yiyong (Note (ii))	非執行董事: 劉益勇 (附註(ii))		_		_	
Xie Lebin (Note (ii))	謝樂斌 (附註 (ii))		-		-	
Independent non-executive directors: Fu Tingmei	<i>獨立非執行</i> <i>董事:</i> 傅廷美				_	
Song Ming	宋敏		_		_	
Tsang Yiu Keung Chan Ka Keung Ceajer (Note (iii))	曾耀強 陳家強 (附註(iii))		_		_	
Vice is viiii	(")/		2,780		15,082	

31 December 2018 二零一八年十二月三十一日

37. Directors' and chief executive's emoluments (continued)

- (b) Directors' and chief executive's deferred emoluments (continued)
 - Year ended 31 December 2017

37. 董事及最高行政人員酬金

- (b) 董事及最高行政人員遞 延酬金(續)
 - 截至二零一七年十二月三十一 日止年度

		Share-based compensation reserve 以股份為基礎補償儲備				
		Share optio 購股權	n scheme 計劃	Share award scheme 股份獎勵計劃		
			Share option		Share award	
		Date of	expense	Date of	expense	
		grant	(Note 32) 購股權 開支	grant	(Note 33) 股份獎勵 開支	
		授出日期	(附註32) HK\$'000	授出日期	(附註33) HK\$'000	
Name of director	董事姓名		- 千港元		千港元	
Executive directors:						
Yim Fung (Note (i))	閻峰(附註(i))	10/1/2014	17	15/4/2015	3,441	
3 \ \ \"		13/7/2017	254	18/4/2016	2,063	
				13/4/2017	2,559	
Wong Tung Ching	王冬青	10/1/2014	9	15/4/2015	1,871	
		13/7/2017	254	18/4/2016	2,447	
				13/4/2017	2,582	
Qi Haiying	祁海英	11/6/2015	2,755	18/4/2016	1,529	
		13/7/2017	254	13/4/2017	1,895	
Li Guangjie	李光杰	10/1/2014	4	15/4/2015	532	
		13/7/2017	254	18/4/2016	1,223	
				13/4/2017	1,240	
Non-executive directors: Liu Yiyong (Note (ii))	<i>非執行董事:</i> 劉益勇(附註 (ii))		_		_	
Xie Lebin (Note (ii))	謝樂斌(附註(ii))		_		_	
Independent non-executive directors:	獨立非執行 董事:					
Fu Tingmei	傅廷美		_		_	
Song Ming	宋敏		_		_	
Tsang Yiu Keung	曾耀強		_		_	
			3,801		21,382	

31 December 2018 二零一八年十二月三十一日

37. Directors' and chief executive's emoluments (continued)

(b) Directors' and chief executive's deferred emoluments (continued)

Note (i): Dr. Yim Fung is the executive director and chief executive officer of the Company.

Note (ii): Dr. Xie Lebin and Mr. Liu Yiyong have been appointed as non-executive directors with effect from 19 June 2017.

Note (iii): Professor Chan Ka Keung, Ceajer has been appointed as an independent non-executive director with effect from 22 August 2018.

For the year ended 31 December 2018, the directors received total remuneration amounting to HK\$55.2 million (2017: HK\$74.1 million), which included share-based compensation and share award expenses of approximately HK\$2.8 million (2017: HK\$3.8 million) attributable to share options granted and of HK\$15.1 million (2017: HK\$21.4 million) attributable to share awards granted by Company, part of which is in respect of their services to the Company.

37. 董事及最高行政人員酬金

(b) 董事及最高行政人員遞 延酬金(續)

> 附註(i): 閻峰博士為本公司執行 董事兼行政總裁。

附註(ii): 謝樂斌博士及劉益勇先 生已自二零一七年六月 十九日起獲委任為非執 行董事。

附註(iii): 陳家強教授於二零一八 年八月二十二日獲委任 為獨立非執行董事。

31 December 2018 二零一八年十二月三十一日

38. Notes to the consolidated statement of cash flows 38. 綜合現金流量表附註

(a) Cash flows from operating activities

(a) 經營活動產生的現金流量

		2018	2017
		二零一八年	二零一七年
		HK\$'000	HK\$'000
		千港元 —————	千港元
Cash flows from operating activities	經營活動產生的現金流量		
Profit before tax	除税前溢利	969,590	1,559,112
Adjustments for:	經調整:		
Depreciation	折舊	36,541	38,736
Share-based compensation expense	以股份為基礎的補償開支	74,768	78,412
Effect of impairment allowance on loans	給予客戶貸款及墊款減值		
and advances to customers, net	撥備影響淨額	265,870	74,679
Effect of impairment allowance	應收款項減值撥備		
on accounts receivable, net	影響淨額	(21,583)	22,622
Foreign exchange adjustment	應收款項減值撥備之		
on provision of impairment	外匯調整		
on accounts receivable		21	40
Effect of impairment allowance	客戶信託銀行結餘減值		
on client trust bank balance, net	撥備影響淨額	(4,610)	(9,652)
Effect of impairment allowance	貸款承擔減值撥備影響		
on loan commitments, net	淨額	324	(136)
Effect of impairment allowance	其他應收款項減值撥備		
on other receivables, net	影響淨額	85	(86)
Effect of impairment allowance	反向回購協議應收款項		
on receivable from reverse	撥備影響淨額		
repurchase agreement, net		(27)	74
Effect of impairment allowance	現金及現金等價物減值		
on cash and cash equivalents, net	撥備影響淨額	12	(87)
		1,320,991	1,763,714

31 December 2018 二零一八年十二月三十一日

38. Notes to the consolidated statement of cash flows 38. 綜合現金流量表附註(續) (continued)

- (a) Cash flows from operating activities (continued)
- (a) 經營活動產生的現金流量 (續)

		2018 二零一八年	2017 二零一七年
		HK\$'000 千港元	HK\$'000 千港元
Decrease/(increase) in other assets	其他資產減少/(增加)	7,643	(3,006)
Increase in intangible assets	無形資產增加	(372)	
Increase in financial assets at fair value	按公平值計入損益的		
through profit or loss	金融資產增加	(10,690,707)	(23,857,437)
Decrease/(increase) in derivative financial	衍生金融工具減少/	20 527	(00.001)
instruments Decrease/(increase) in loans and advances	(增加) 給予客戶的貸款及	29,527	(90,821)
to customers	墊款減少/(增加)	3,042,328	(1,120,108)
Increase in accounts receivable	應收款項增加	(978,259)	(2,874,140)
Increase in receivable from reverse	反向回購協議應收款項		() - /
repurchase agreements	增加	(1,595,802)	(1,032,469)
Increase in obligations under repurchase	回購協議的債項增加		
agreements		6,911,560	5,313,999
(Increase)/decrease in prepayments,	預付款項、按金及其他	(202.254)	21.204
deposits and other receivables (Decrease)/increase in financial liabilities	應收款項(增加)/減少 按公平值計入損益的	(202,254)	31,304
at fair value through profit or loss	金融負債(減少)/增加	(595,396)	5,523,256
(Increase)/decrease in client trust bank	客戶信託銀行結餘	(000,000)	0,020,200
balances	(增加)/減少	(1,967,363)	62,557
Increase in time deposits with original	於收購時原到期日超過		
maturity more than three months	三個月之定期存款增加	(484)	(93,990)
Increase in accounts payable	應付款項增加	1,931,591	2,081,212
Increase in other payables and accrued	其他應付款項及應計	00.000	004 540
liabilities Provision for impairment on accounts	負債增加 應用香港財務報告準則	63,982	201,549
receivable on adoption of HKFRS 9	第9號後應收款項減值撥備	_	(4,515)
Provision for impairment on client trust	應用香港財務報告準則		(4,515)
bank balances on adoption of HKFRS 9	第9號後客戶信託銀行結餘		
· ·	減值撥備	_	(22,583)
Provision for impairment on loan	應用香港財務報告準則		
commitments on adoption of HKFRS 9	第9號後貸款承擔減值撥備	_	(149)
Provision for impairment on loans and	應用香港財務報告準則		
advances to customers on adoption of HKFRS 9	第9號後給予客戶的貸款及 墊款減值撥備		(226.246)
Provision for impairment on other	型	_	(236,346)
receivables on adoption of HKFRS 9	第9號後其他應收款項		
	減值撥備	_	(110)
Cash used in operations	經營業務動用現金	(2,723,015)	(14,358,083)
Hong Kong profits tax paid	已付香港利得税	(261,184)	(136,962)
Net cash flows used in operating activities	經營活動動用現金流量淨額	(2,984,199)	(14,495,045)

31 December 2018 二零一八年十二月三十一日

38. Notes to the consolidated statement of cash flows 38. 綜合現金流量表附註(續) (continued)

- (a) Cash flows from operating activities (continued)
- (a) 經營活動產生的現金流量 (續)

		2018 二零一八年 HK\$'000 千港元	2017 二零一七年 HK\$'000 千港元
Cash flows from operating activities	經營活動的現金流量		
included:	包括:	1 254 602	1 270 702
 Interest received 	- 已收利息	1,254,683	1,279,762
Interest paid	- 已付利息	665,035	377,866
 Dividend received 	- 已收股息	26,293	15,352

- (b) Changes in liabilities arising from financing activities
- (b) 融資活動產生的負債變動

		Bank borrowings	Debt securities in issue 已發行
		銀行借款 HK\$'000 千港元	債務證券 HK\$'000 千港元
At 1 January 2017	於二零一七年一月一日	8,911,433	5,823,241
Changes from financing cash flows	融資現金流量變動	4,861,686	10,351,663
Foreign exchange movement	外匯變動	8,602	188,987
Interest expense	利息開支	310,383	25,054
Interest paid classified as operating	分類為經營現金流量的		
cash flows	已付利息	(306,639)	(10,258)
Increase in interest payable	應付利息增加	(3,744)	(14,796)
At 1 January 2018	於二零一八年一月一日	13,781,721	16,363,891
Changes from financing cash flows	融資現金流量變動	(4,344,427)	9,650,436
Foreign exchange movement	外匯變動	3,789	(15,055)
Interest expense	利息開支	293,763	202,479
Interest paid classified as operating	分類為經營現金流量的		
cash flows	已付利息	(294,414)	(183,916)
Increase in interest payable	應付利息增加	651	(18,563)
At 31 December 2018	於二零一八年		
	十二月三十一日	9,441,083	25,999,272

31 December 2018 二零一八年十二月三十一日

39. Unconsolidated structured entity

A structured entity is an entity in which voting rights are not the dominant factor in deciding control. Structured entity is generally created to achieve a narrow and well defined objective with restrictions around their ongoing activities.

Depending on the Group's power over the activities of the entity and its exposure to and the ability to influence its own returns, it may consolidate the entity. In other cases, it may sponsor or have an interest on such an entity but does not consolidate it. The Group sponsors an entity when:

- (i) It is the majority user of the entity;
- (ii) Its name appears in the name of the entity or on the products issued by the entity;
- (iii) It provides implicit or explicit guarantees of the entity's performance;
- (iv) It led the formation of the entity

Income from the sponsored structured entity and assets transferred to the structured entity are as follows:

39. 未綜合結構性實體

結構性實體為表決權並非決定控制權的主導因素的實體。結構性實體 通常為實現某一狹窄而明確界定的 目標而設,其經營活動受到限制。

視乎本集團對實體活動的權力及其 受實體回報的影響程度及其影響 實體回報的能力而定,其可能將實 體綜合入賬。在其他情況下,其可 能資助實體或於實體中擁有權益, 但不將實體綜合入賬。下列情況屬 本集團贊助一間實體:

- (i) 其為該實體的主要用戶;
- (ii) 其名稱出現在該實體的名稱 或該實體發行的產品上;
- (iii) 其為該實體的業績提供隱含 或明確的擔保;
- (iv) 其牽頭成立該實體

來自受贊助的結構性實體的收入及 轉讓予結構性實體的資產如下:

			2018 二零一八年)17 -七年
		Interest	Commission	Assets	Interest	Commission	Assets
		Income	and fees	transferred	Income	and fees	transferred
		利息收入	佣金及費用	已轉讓資產	利息收入	佣金及費用	已轉讓資產
		HK\$'000	HK\$'000	HK\$'000	HK\$'000	HK\$'000	HK\$'000
		千港元	千港元	千港元	千港元	千港元	千港元
Assets	資產證券化						_
securitisations		4,053	15,635	597,963	_	19,400	7,073,600

31 December 2018 二零一八年十二月三十一日

40. Five highest paid individuals

Excluding amounts paid or payable by way of commission of sales generated by the individuals, the five highest paid employees during the year included two (2017: three) directors, details of whose remuneration are set out in note 37 above. Details of the remuneration of the remaining three (2017: two) non-director and highest paid employees for the year are as follows:

40. 五位最高薪酬人士

除以個別人士產生的銷售佣金的方式支付或應付的款項外,年內五位最高薪酬僱員包括兩名(二零一七年:三名)董事,其薪酬詳情載於上文附註37。年內其餘三名(二零一七年:兩名)非董事及最高薪酬僱員的薪酬詳情如下:

		2018 二零一八年 HK\$'000 千港元	2017 二零一七年 HK\$'000 千港元
Salaries and allowances	薪金及津貼	8,286	4,656
Discretionary bonuses	酌情花紅	23,100	21,700
Employer's contribution to pension scheme	僱主向退休金計劃供款	54	36
Sub-total Sub-total	小計	31,440	26,392
Share-based compensation reserve	以股份為基礎補償儲備		
- Share option expense	- 購股權開支	556	132
– Share award expense	- 股份獎勵開支	10,958	8,457
Total	總計	42,954	34,981

The number of non-director and highest paid employees of the Group whose emoluments fell within the following bands is as follows:

本集團非董事及最高薪酬僱員的人 數及其酬金範圍如下:

		2018 二零一八年 Number of employees 僱員人數	2017 二零一七年 Number of employees 僱員人數
Emolument bands	酬金範圍		
- HK\$12,500,001 to HK\$13,000,000	-12,500,001港元至13,000,000港元	1	_
- HK\$13,500,001 to HK\$14,000,000	-13,500,001港元至14,000,000港元	1	_
- HK\$15,000,001 to HK\$15,500,000	-15,000,001港元至15,500,000港元	-	1
- HK\$16,000,001 to HK\$16,500,000	-16,000,001港元至16,500,000港元	1	_
- HK\$19,500,001 to HK\$20,000,000	-19,500,001港元至20,000,000港元	-	1
		3	2

31 December 2018 二零一八年十二月三十一日

41. Related party transactions

(a) In addition to the transactions and balances set out elsewhere in the financial statements, the Group had the following material transactions with related parties during the year.

41. 關聯方交易

(a) 除於財務報表另行載列的交易 及結餘外,本集團於年內與 關聯方進行以下重大交易。

		Notes 附註	2018 二零一八年 HK\$'000 千港元	2017 二零一七年 HK\$'000 千港元
Commission expenses to the ultimate holding company Commission expenses to the ultimate holding company for trading in RMB Qualified Foreign Institutional Investors (RQFII) account	支付予最終控股 公司的佣金開支 就於人民幣合格境外 機構投資者(RQFII) 賬戶內交易支付予 最終控股公司的	(i)	(1,644)	(2,252)
Professional and consultancy fees paid	照然程放公司的 佣金開支 支付予同系附屬公司	(ii)	(352)	(183)
to fellow subsidiaries Management fee income and performance fee income of a private fund managed by a wholly-owned subsidiary of the Company and	的專業及諮詢費 自本公司全資附屬 公司管理及同系附 屬公司投資的私募 基金收取的管理費	(iii)	(27,017)	(22,140)
invested by a fellow subsidiary	收入及表現費收入	(iv)	5,148	1,716
Commission income received from the above private fund Commission income of a public fund managed by a fellow subsidiary	自上述私募基金 收取的佣金收入 自同系附屬公司 管理的公募基金	(v)	177	394
Commission income from an	收取的佣金收入 自中介控股公司	(vi)	41	39
intermediate holding company Commission income from the	收取的佣金收入 自最終控股公司	(vii)	1,073	3,526
ultimate holding company Underwriting fee and sponsor fee income from the ultimate holding	收取的佣金收入 自最終控股公司 收取的包銷費及	(viii)	23	70
company Management fee income from a public fund managed by a wholly-owned subsidiary of the Company and invested by the intermediate holding	保薦費收入 自本公司全資附屬 公司管理及中介 控股公司投資的 公募基金收取的	(ix)	-	176,304
company Management fee income from a public fund managed by a wholly-owned subsidiary of the Company and controlled by the intermediate holding	管理費收入 自本公司全資附屬 公司管理及中介 控股公司控制的 公募基金收取的	(x)	-	1,082
company	管理費收入	(xi)	417	1,658

31 December 2018 二零一八年十二月三十一日

41. Related party transactions (continued)

41. 關聯方交易(續)

(a) *(continued)*

(a) *(續)*

		Notes 附註	2018 二零一八年 HK\$'000 千港元	2017 二零一七年 HK\$'000 千港元
Management fee income and handling fee income from a public fund managed by a wholly-owned	自本公司全資附屬 公司管理及同系 附屬公司投資的			
subsidiary of the Company and invested by a fellow subsidiary	公募基金收取的 管理費及手續費			
Commission in comment from a mobile found	收入	(xii)	4,223	5,357
Commission income from a public fund Commission income from a fellow	自公募基金收取的 佣金收入 自同系附屬公司	(xiii)	398	265
subsidiary	收取的佣金收入	(xiv)	1,066	55
Commission income and handling income from another fellow subsidiary	自另一同系附屬公司 收取的佣金收入及			
	手續費收入	(xv)	64	13
Commission income from an immediate holding company	目直接控股公司 收取的佣金收入	(xvi)	610	_
Equity distribution on Perpetual	支付予中介控股公司			
Securities paid to the intermediate holding company	的永續證券 權益分派	(xvii)	(17,621)	(43,825)
Consultancy service fee and corporate finance service fee paid to the	支付予最終控股 公司的咨詢服務費	()	(11/021)	(10/020)
ultimate holding company	及企業融資 服務費	(xviii)	(26,808)	(15,158)
Management fee income and handling fee income from a private fund managed by a wholly-owned subsidiary of the company and	自本公司全資附屬公司管理及同系附屬公司控制的私募基金收取的管理費收	(XVIII)	(26,808)	(15,158)
controlled by a fellow subsidiary	入及手續費	(xix)	800	

31 December 2018 二零一八年十二月三十一日

41. Related party transactions (continued)

(a) (continued)

Notes:

- (i) The commission expenses to the ultimate holding company were calculated based on the percentage of the transaction value stated in the Cooperation Agreement signed with a wholly-owned subsidiary of the Company.
- (ii) The commission expenses to the ultimate holding company were calculated based on the percentage of the transaction value through RQFII account as stated in the Cooperation Agreement signed with a wholly-owned subsidiary of the Company.
- (iii) The professional and consultancy fees paid to the fellow subsidiaries for the provision of capital market information were charged at HK\$27,017,000 for the year ended 31 December 2018 (2017: HK\$22,140,000).
- (iv) The management fee income and performance fee income received from a private fund managed by a wholly-owned subsidiary of the Company and invested by a fellow subsidiary were charged at 1.5% per annum of the net asset value at the last working day of each month and 20% of the positive increment in the net asset value for the year ended 31 December 2018.
- (v) The commission fees received from the private fund mentioned in note (iv) above included commission income which was based on 0.15% (2017: 0.15%) of the transaction value.
- (vi) The commission income received from the public fund managed by the fellow subsidiary was based on the pricing stated in the signed brokerage agreement with the wholly-owned subsidiary of the Company.
- (vii) The commission income received from the intermediate holding company was based on the pricing stated in the signed brokerage agreement with wholly-owned subsidiaries of the Company.
- (viii) The commission income received from the ultimate holding company was based on the pricing stated in the signed brokerage agreement with a wholly-owned subsidiary of the Company.
- (ix) The underwriting and sponsor fee income received from the ultimate holding company was based on the underwriting and sponsor agreement with the ultimate holding company.

41. 關聯方交易(續)

(a) (續)

附註:

- (i) 支付予最終控股公司的佣金 開支乃按與本公司的一家全 資附屬公司簽立的合作協議 列明的交易值百分比計算。
- (ii) 支付予最終控股公司的佣金 開支乃按與本公司的一家全 資附屬公司簽立的合作協議 列明的透過RQFII賬戶交易值 百分比計算。
- (iii) 截至二零一八年十二月三十 一日止年度就同系附屬公司 提供資本市場資料的專業 及諮詢費支付27,017,000港元 (二零一七年:22,140,000港元)。
- (iv) 自本公司全資附屬公司管理 及同系附屬公司投資的私募 基金收取的管理費收入及表 現費收入按截至二零一八年 十二月三十一日止年度各月 最後一個工作日的資產淨值 每年1.5%以及資產淨值增加 額的20%收費。
- (v) 自附註(iv)所述私募基金收取的佣金費用包括按交易值的0.15%(二零一七年:0.15%)計算的佣金收入。
- (vi) 自同系附屬公司管理的公募 基金收取的佣金收入按與 本公司一家全資附屬公司簽 立的經紀協議列明的定價收 舞。
- (vii) 自中介控股公司收取的佣金 收入乃按與本公司全資附屬 公司簽立的經紀協議列明的 定價收費。
- (viii) 自最終控股公司收取的佣金 收入乃按與本公司一家全資 附屬公司簽立的經紀協議列 明的定價收費。
- (ix) 自最終控股公司收取的包銷 及保薦費按與最終控股公司 簽立的包銷機保薦協議收 費。

31 December 2018 二零一八年十二月三十一日

41. Related party transactions (continued)

(a) (continued)

Notes: (continued)

- (x) The management fee income received from a public fund managed by a wholly-owned subsidiary of the Company and invested by the intermediate holding company was charged based on the percentage prescribed in the investment management agreement.
- (xi) The management fee income received from a public fund (2017: two) managed by a wholly-owned subsidiary of the Company and controlled by the intermediate holding company was based on a percentage prescribed in the respective investment management agreements.
- (xii) The management fee income and handling fee income received from a public fund (2017: two) managed by a wholly-owned subsidiary of the Company and invested by a fellow subsidiary and the intermediate holding company were based on the percentage prescribed in the investment management agreement.
- (xiii) The commission income received from a public fund mentioned in note (xii) above was based on the percentage stated in the signed brokerage agreement with another wholly-owned subsidiary of the Company.
- (xiv) The commission income received from a fellow subsidiary was based on the pricing stated in the signed brokerage agreement with a wholly-owned subsidiary of the Company.
- (xv) The commission income and handling income received from another fellow subsidiary was based on the pricing stated in the signed brokerage agreement with a wholly-owned subsidiary of the Company.
- (xvi) The commission income received from an immediate holding company was based on the pricing stated in the signed brokerage agreement with an immediate holding company of the Company.
- (xvii) Included in Group's balance of Perpetual Securities was nil amount as at 31 December 2018 (2017: HK\$971,125,000) owned by the intermediate holding company. The accrued distribution payable to the intermediate holding company was nil amount (2017: HK\$7,316,000).

41. 關聯方交易(續)

(a) (續)

附註:(續)

- (x) 自本公司全資附屬公司管理 及中介控股公司投資的公募 基金收取的管理費收入按投 資管理協議規定的百分比收 取。
- (xi) 自本公司全資附屬公司管理 及中介控股公司控制的一項 (二零一七年:兩項)公募基 金收取的管理費收入按相關 投資管理協議規定的百分比 收取。
- (xii) 自本公司全資附屬公司管理 及同系附屬公司及最終控股 公司投資的一項(二零一七年:兩項)公募基金收取的管 理費及手續費收入按投資管 理協議規定的百分比收取。
- (xiii) 自上文附註(xii)所述公募基金收取的佣金收入乃按與本公司另一家全資附屬公司簽立的經紀協議列明的百分比收費。
- (xiv) 自同系附屬公司收取的佣金 收入乃按與本公司全資附屬 公司簽立的經紀協議列明的 定價收費。
- (xv) 自另一同系附屬公司收取的 佣金收入乃按與本公司全資 附屬公司簽立的經紀協議列 明的定價收費。
- (xvi) 自直接控股公司收取的佣金 收入及手續費收入乃按與本 公司直接控股公司簽立的經 紀協議列明的定價收費。
- (xvii) 本集團擁有的永續證券結 餘包括於二零一八年十二月 三十一日由中介控股公司擁 有的款項零(二零一七年: 971,125,000港元)。應付中 介控股公司的應計分派為 零(二零一七年:7,316,000港元)。

31 December 2018 二零一八年十二月三十一日

41. Related party transactions (continued)

(a) (continued)

Notes: (continued)

- (xviii) The consultancy service fee and corporate finance service fee paid to the ultimate holding company were based on the pricing stated in consultancy services and corporate finance services agreements with wholly-owned subsidiaries of the Company.
- (xix) The management fee and handling income received from a private fund managed by a wholly-owned subsidiary of the Company and controlled by the intermediate holding company were based on the percentage prescribed in the investment management agreement for the year ended 2018.
- (xx) Included in the Group's accounts payable was a broker payable due to the ultimate holding company of HK\$6,383,000 (2017: HK\$6,723,000) arising from dealing in securities as at 31 December 2018. The balance was unsecured, interest-free and payable on the settlement day under the relevant market practices.
- (xxi) Included in the Group's accounts receivable was a broker receivable due from the ultimate holding company of HK\$17,644,000 (2017: HK\$16,704,000) arising from dealing in securities as at 31 December 2018. The credit terms provided to the ultimate holding company were consistent with the practice of the securities dealing industry. The balance was unsecured, interest-free and receivable on the settlement day under the relevant market practices.
- (xxii) Included in the Group's prepayment, deposits and other receivable of HK\$13,763,000 (2017:HK\$591,000) was advance repayment to the fellow subsidiary for professional and consultancy fee mentioned in the note (iii).
- (xxiii) Included in the accounts receivable were management fee and performance fee receivables due from investment funds managed by the Group mentioned above of HK\$649,000 (2017: HK\$1,523,000) arising from the provision of asset management services as at 31 December 2018 mentioned in note (iv) and (xix). The balances were unsecured, interest-free and receivable monthly in arrears.

41. 關聯方交易(續)

(a) *(續)*

附註:(續)

- (xviii) 支付予最終控股公司的咨詢 服務費及企業融資服務費按 與本公司全資附屬公司的咨 詢服務及企業融資服務協議 所載定價收取。
- (xix) 自本公司全資附屬公司管理 及中介控股公司控制的私募 基金收取的管理費及手續費 收入乃根據截至二零一八年 的投資管理協議所訂明的百 分比。
- (xx) 本集團的應付款項包括於二零一八年十二月三十一日買賣證券產生的應付最終控股公司證券交易款項6,383,000港元(二零一七年:6,723,000港元)。根據相關市場慣例,該結餘為無抵押、免息及須於結算日支付。
- (xxi) 本集團的應收款項包括於二零一八年十二月三十一日買賣證券產生的應收 17,644,000港元(二零一向最終控股公司證元(二零一向最終控股公司提供的信貸係款與證券買賣行業的慣例一致。根據相關市場慣例,該結餘為無抵押、免息及須於結算日交收。
- (xxii) 本集團的預付款項、按金及 其他應收款項13,763,000港 元(二零一七年:591,000港 元)包括就附註(iii)所述專業 及諮詢費向同系附屬公司的 墊款還款。
- (xxiii) 應收款項包括附註(iv)及(xix) 所述於二零一八年十二月三 十一日提供資產管理服務產 生的應收由上述本集團管理 投資基金的管理費款項及 表現費款項649,000港元(二 零一七年:1,523,000港元)。 該結餘乃無抵押、免息及須 於每月後收取。

31 December 2018 二零一八年十二月三十一日

41. Related party transactions (continued)

(a) (continued)

Notes: (continued)

- (xxiv) Included in the Group's accounts payable was the accounts payable to the public fund mentioned in note (vi) above arising from dealing in securities of nil amount as at 31 December 2018 (2017: HK\$263,000).
- (xxv) Included in the Group's accounts payable were amounts due to the intermediate holding company of HK\$11,371,000 (2017: HK\$11,595,000), the immediate holding company of nil amount (2017: nil), the ultimate holding company of HK\$79,000 (2017: HK\$221,000), the fellow subsidiary of HK\$56,300,000 (2017: HK\$93,844,000) and another fellow subsidiary of HK\$15,930,000 (2017: HK\$9,054,000) arising from dealing in securities, futures and foreign exchange as at 31 December 2018. The balances were unsecured, interest-free and payable on demand.

- (xxvi) Included in the Group's accounts receivable was the accounts receivable from a public fund mentioned in note (xiii) above arising from dealing in securities of nil amount (2017: HK\$2,959,000) as at 31 December 2018.
- (xxvii) Included in the Group's accounts payable was the accounts payable to the private fund mentioned in note (v) above arising from dealing in securities of nil amount (2017: HK\$893,000) as at 31 December 2018.
- (xxviii) Included in the Group's accounts payable was the accounts payable to the ultimate holding company mentioned in note (xviii) for the consulting service fee and corporate finance service fee of HK\$5,000,000 (2017: nil) as at 31 December 2018.

41. 關聯方交易(續)

(a) (續)

附註:(續)

- (xxiv) 於二零一八年十二月三十一 日的本集團應付款項包括買 賣證券產生的應付上文附註 (vi)所述公募基金的款項零 港元(二零一七年:263,000 港元)。
- (xxv) 於二零一八年十二月三十一 日,本集團之應付賬款包 括因買賣證券、期貨及外 匯產生之應付中介控股公 司款項11,371,000港元(二零 一七年:11,595,000港元)、 應付直接控股公司零港元 (二零一七年:零港元)、應 付 最 終 控 股 公 司79,000港 元(二零一七年: 221,000 港元)、應付同系附屬公 司56,300,000港 元(二零一 七 年:93,844,000港 元)及 應付另一間同系附屬公司 15,930,000港 元(二零一七 年:9,054,000港元)。該結 餘乃無抵押、免息及須於要 求時支付。
- (xxvi) 於二零一八年十二月三十一 日的本集團應收款項包括上 文附註(xiii)所述來自公募基 金就買賣證券產生的款項零 (二零一七年: 2,959,000港 元)。
- (xxvii) 於二零一八年十二月三十一 日的本集團應付款項包括上 文附註(v)所述就買賣證券產 生的應付私募基金款項零港 元(二零一七年:893,000港 元)。
- (xxviii) 於二零一八年十二月三十一 日的本集團應付款項包括應 付上文附註(xviii)所述的最終 控股公司諮詢費用5,000,000 港元(二零一七年:零)。

31 December 2018 二零一八年十二月三十一日

41. Related party transactions (continued)

(a) (continued)

The Group's ultimate holding company, Guotai Junan, is subject to the control of the PRC Government which also controls a significant portion of assets and entities in the PRC (collectively referred to as "state-owned enterprises"). Therefore, transactions with state-owned enterprises are regarded as related party transactions.

Majority of the bank borrowings and deposits of the Group were entered into with state-owned banks. In addition, the Group enters into transactions with state-owned enterprises that relate to the Group's normal business activities, including but not limited to brokerage services, corporate finance business, asset management business, loan and financing business and investment holding and market making business. These transactions are entered into in the ordinary course of business at an arm's length and under the normal commercial terms and conditions as to those that would have been entered into with non-state-owned enterprises, which were not considered as individually significant in accordance with HKAS 24.

The related party transactions in respect of items (i), (ii), (iii), (vi), (vii), (viii), (xiv), (xvi) and (xviii) also constitute continuing connected transactions to be disclosed in the annual report as defined in Chapter 14A of the Listing Rules.

(b) Details of the remuneration of the key management personnel of the Group are disclosed in note 37 to the financial statements.

41. 關聯方交易(續)

(a) (續)

本集團的最終控股公司國泰 君安受中國政府控制,而中國 政府亦控制中國國內的大部 分資產及實體(統稱為「國有 企業」)。因此,與國有企業的 交易均被視為關聯方交易。

上 文 第 (i)、(ii)、(iii)、(vi)、(vii)、(vii)、(xiv)、(xvi)及(xviii) 項的關聯方交易亦構成須於 年報披露之持續關連交易(定 義見上市規則第十四A章)。

(b) 本集團主要管理人員薪酬詳 情於財務報表附註37披露。

31 December 2018 二零一八年十二月三十一日

42. Financial risk management

The Group's activities mainly expose to credit risk, market risk and liquidity risk. The Group's overall risk management framework focuses on the analysis, evaluation, acceptance and monitoring of these risks which are an inevitable consequence of being in business. The Group's aim is therefore to achieve an appropriate balance between risk and return and minimise any potential adverse effect on the Group's financial performance.

The Group's risk management policies are approved by the board of directors and are designed to identify and analyse these risks, to set appropriate risk limits and controls and to monitor the risks and adherence to limits by means of reliable and up-to-date information. The board of directors provides written principles for overall risk management. The Group regularly reviews its risk management policies to reflect any change in the market and clients.

The main risks arising from the Group's financial instruments are credit risk, market risk and liquidity risk. The policies for managing each of these risks are summarised below:

Credit risk

Credit exposures arise principally from loans and advances to customers, accounts receivable, debt securities, bank balances and client trust bank balances which are included in the Group's asset portfolio.

Credit risk limit control and mitigation policies

The board of directors delegates to the credit committee and risk management committee the duties to monitor the credit risk of the Group. Members of the credit committee and risk management committee include, inter alia, the chief executive officer, responsible officers, the chief financial officer and the head of related control departments. The credit committee is responsible for the development of financing business and approval of major credit exposure and the risk management committee to provide independent supervision of all credit risk metrics and limits.

42. 金融風險管理

本集團的業務主要面臨信貸風險、 市場風險及流動資金風險。本 整體風險管理框架集中於分析。 接受及監控該等於業務過程中 不可避免的風險。因此,本集團 目標為適當地平衡風險與回報, 將對本集團財務表現潛在的任何不 良影響減至最低。

本集團的風險管理政策由董事會批准,旨在識別及分析上述風險,設定適當的風險限額並控制及監控風險及使用可靠及先進的資訊以監 實限額。董事會就整體風險管理制定書面原則。本集團定期檢討其風險管理政策,以反映市場及客戶的任何變動。

本集團金融工具產生的主要風險為 信貸風險、市場風險及流動資金 風險。管理各項風險的政策概括如 下:

信貸風險

信貸風險主要源自本集團資產組合 中的給予客戶的貸款及墊款、應收 賬款、債務證券、銀行結餘及客戶 信託銀行結餘。

信用風險限額控制及緩釋政策

董事會委派信貸委員會及風險管理委員會監控本集團信貸風險。信貸國險管理委員會包括(英國會包括)行政總裁監控部門務總監及相關監控部門務總監及相關監控部門務務總監內責發展金融業理及員會獨立監察所有信貸風險參數及限額。

31 December 2018 二零一八年十二月三十一日

42. Financial risk management (continued)

Credit risk (continued)

Credit risk limit control and mitigation policies (continued)

The risk management department and equity finance department are responsible for approval, monitoring and review of the Group's credit risk of margin clients. It is also responsible for making settlement calls when the trades of margin clients exceed their respective limits. Failure to meet margin calls may result in liquidation of the client's position. The credit limit and margin limit for each client and the lending ratio of securities acceptable as margin collateral prepared by the equity financing department and approved by risk management department, the significant transaction will be approved by the credit committee.

The Group also grants term loans to customers that may contain an element of credit risk. The Group minimises such risk exposure by performing a detailed credit analysis, and dedicated professionals are assigned to oversee and monitor the performance. These key investment decisions are also subject to approval by the credit committee.

Loans and advances to customers including IPO loans for subscription of new shares are normally settled within 1 week from the drawdown date. Forced liquidation action would be taken if the customers fail to settle their shortfall within a specific period of tolerance after the IPO allotment result is announced.

For debt securities, external rating such as Standard & Poor's and Moody's ratings or their equivalents are used by the risk management department for managing credit risk exposures as supplemented by the Group's own assessment through the use of internal rating tools.

The Group's bank balances are deposited in respectable and large commercial banks. For the client trust bank balances which are held in segregated accounts, they are deposited in authorised financial institutions in Hong Kong. The credit risk of bank balances and client trust bank balances is considered to be manageable.

42. 金融風險管理(續)

信貸風險(續)

本集團亦向客戶授出定期貸款,該 等貸款可能包含信貸風險因素。本 集團透過進行詳細信貸分析降低 有關風險承擔,並指派專業人士監 督及監控表現。該等主要投資決策 亦須經信貸委員會批准。

給予客戶的貸款及墊款包括有關認 購新股的首次公開發售貸款,一般 於自提取日期起一周內結算。倘客 戶於首次公開發售配發結果公佈後 的指定寬限期內未能結算其差額, 則將會被斬倉。

就債務證券而言,風險管理部門採用外部信貸評級(如標準普爾及穆迪評級或其同行評級)進行信貸風險管理,本集團透過使用內部評級工具進行補充性自行評估。

本集團銀行結餘乃存於聲譽良好的 大型商業銀行。就以獨立賬戶持 有的客戶信託銀行結餘而言,該等 結餘乃存於香港的認可金融機構。 銀行結餘及客戶信託銀行結餘的信 貸風險屬可管理範圍內。

31 December 2018 二零一八年十二月三十一日

42. Financial risk management (continued)

Credit risk (continued)

Credit risk limit control and mitigation policies (continued)

Accounts receivable from clients represent receivables from clients arising from dealing in securities, which normally had a delivery-against payment settlement term of 1 to 3 days. The Group allows credit up to the settlement dates of the respective securities transactions (normally from T+1 to T+3 days). All applications for credit limits must be reviewed by the credit manager and approved by risk management department or the credit committee. The risk management department and equity financing department determines whether a forced liquidation action is to be taken against clients with overdue balances on a case-by-case basis. The credit committee regularly reviews the overdue balances.

The Group only accepts margin deposits in the form of cash for futures, options and leveraged foreign exchange dealing and broking. No unauthorised transaction is allowed to be executed if the current position of the customer exceeds its trading limit. The margin deposit placed and the aggregate of the required margin deposits of each futures, options and leveraged foreign exchange contract are timely monitored by both the dealers and the risk management department. Margin calls will be executed by the on-site duty staff for futures, options and leveraged foreign exchange brokerage business if there is a deficit with the margin deposit. Forced liquidation of the customer's position will be executed if the customer fails to meet the margin calls.

With the above stated controls, management considers that the credit risk of the Group resulting from securities, futures, options and leveraged foreign exchange brokerage business as well as margin and other loan financing is manageable.

Accounts receivable from brokers and dealers are placed with large financial institutions which are governed by regulators. The credit risk of accounts receivable from brokers and dealers is considered to be manageable.

The credit risk of accounts receivable from corporate clients and investment funds arising from corporate finance, asset management and investment holding and market making businesses are manageable as the credit rating and reputation of trade counterparties are sound.

The credit risk of accounts receivable from the Stock Exchange and other clearing houses is considered to be minimal.

42. 金融風險管理(續)

信貸風險(續)

在上文所述監控下,管理層認為本 集團因證券、期貨、期權及槓桿外 匯經紀業務以及孖展及其他貸款融 資所面臨的信貸風險均在可管理範 圍之內。

應收經紀及交易商的款項存放於 監管機構管治下的大型金融機構。 應收經紀及交易商的款項的信貸風 險乃視為在可管理範圍內。

由於交易對手方的信用評級及聲譽 穩健,故企業融資、資產管理及投 資控股以及做市業務所產生的應收 企業客戶及投資基金款項的信貸風 險在可管理範圍之內。

應收聯交所及其他結算所的應收款 項的信貸風險甚微。

31 December 2018 二零一八年十二月三十一日

42. Financial risk management (continued)

Credit risk (continued)

Impairment and provisioning policies

The Group's policy requires the review of individual outstanding amounts at least monthly or more regularly depending on individual circumstances or market condition.

The Group has adopted HKFRS 9, where the impairment requirements under HKFRS 9 are based on an expected credit loss model. The Group applies simplified approach to measure expected credit losses ("ECL") on accounts receivable; and general approach to measure ECL on loans and advances to customers, time deposits and other financial assets accounted for at amortised cost as well as loan commitments. Under the simplified approach, the Group measures the loss allowance at an amount equal to lifetime ECL. Under the general approach, financial assets migrate through the following three stages based on the change in credit risk since initial recognition: Stage 1: 12-months ECL, Stage 2: Lifetime ECL — not credit-impaired and Stage 3: Lifetime ECL — credit-impaired.

Assessment of significant increase in credit risk

When determining whether the risk of default has increased significantly since initial recognition, the Group considers both quantitative and qualitative information and analysis based on the Group's historical experience and expert credit risk assessment, including forward-looking information. The loan and advances use the number of days past due ("DPD") and loan-to-collateral value ("LTV") to determine significant increase in credit risk. For non-standard financing, internally derived credit ratings have been identified as representing the best available determinant of credit risk. Credit risk is deemed to have increased significantly if the credit rating has significantly deteriorated at the reporting date relative to the credit rating at the date of initial recognition.

Calculation of expected credit losses

The ECL are assessed by the Group on semi-annual basis. Based on DPD, LTV and internally derived credit ratings, loans and advances to customers are classified into 3 stages.

42. 金融風險管理(續)

信貸風險(續)

減值及撥備政策

本集團的政策要求至少每月或在特 定情況或因應市況下更為頻繁地對 個別未結清款項進行審閱。

本集團已採納香港財務報告準則第 9號,香港財務報告準則第9號下的 減值要求以預期信用損失模型為依 據。本集團應用簡易方法計量應收 款項的預期信用損失(「預期信用損 失」),並應用一般方法計量給予客 戶的貸款及墊款、定期存款及其他 按攤銷成本入賬的金融資產以及 貸款承擔的預期信用損失。根據簡 易方法,本集團基於生命周期的預 期信用損失計量虧損撥備。按照 一般方法,金融工具乃基於初步確 認後的信貸風險變動,透過下列三 個階段予以轉撥:第1階段:十二個 月的預期信用損失、第2階段:生命 周期的預期信用損失 - 並無信貸 減值及第3階段:生命周期的預期 信用損失 - 信貸減值。

評估信貸風險大幅增加

預期信用損失的計算

本集團每半年評估預期信用損失。 根據逾期天數、貸款與抵押品價值 比及內部制定的信貸評級,給予客 戶的貸款及墊款分為三個階段。

31 December 2018 二零一八年十二月三十一日

42. Financial risk management (continued)

Credit risk (continued)

Assessment of significant increase in credit risk (continued)
Calculation of expected credit losses (continued)

ECL for retail margin loan under stage 1 is calculated on collective basis. The probabilities of price changes of various scenarios are calculated based on the observed historical price movements of the underlying collateral stocks. The ECL of each scenario is then calculated in accordance with the respective loan exposure. When the retail margin loan classified under stage 2 and stage 3, the lifetime ECL is calculated.

The ECL of non-standard financing is calculated on an individual basis. The Group has pre-defined loss rate of each loan's category. The loss rate are reference to the default rate for performing and non-performing grades from external rating agencies. As at 31 December 2018, the average loss rate for 12-month ECL and lifetime ECL was 0.11% (2017: 0.05%) and 48.66% (2017: 42.28%) respectively.

If there is material decrease in collateral value and the full recovery of the loan is in doubt, the retail and non-standard loan will be classified into stage 3. For the loans classified as stage 3, the Group may further calculate the ECL based on probability-weighted scenarios to measure the expected credit loss. Each scenario is associated with different exposure at default and probability.

42. 金融風險管理(續)

信貸風險(續)

評估信貸風險大幅增加(續) 預期信用損失的計算(續)

第1階段下的零售孖展貸款的預期信用損失集中進行計算。各種情境下的價格可能變動依據相關抵押股票的可觀察歷史價格變動計算各情境,根據相關貸款敞口計算各情境下的預期信用損失。倘零售孖展貸款分類為第2階段及第3階段,則計算生命週期預期信用損失。

非標準融資的預期信用損失逐項進行計算。本集團就每項貸款類別設有預定虧損率。預定虧損率參考外部評級機構對良好及不良級別評定的違約率。於二零一八年十二月三十一日,12個月預期信貸虧損及全期信貸虧損的平均虧損比率分別為0.11%(二零一七年: 0.05%)及48.66%(二零一七年: 42.48%)。

倘抵押品價值大幅下降且貸款能否 悉數收回存疑,則零售及非標準貸 款分類為第3階段。就分類為第3階 段的貸款而言,本集團可根據概率 加權情境計算預期信用損失,以計 量預期信用損失。不同的情境與不 同的違約敞口及概率相關。

31 December 2018 二零一八年十二月三十一日

42. Financial risk management (continued)

Credit risk (continued)

Assessment of significant increase in credit risk (continued) Incorporation of forward-looking information

When estimating the ECL on loan and advances to customers, the Group has incorporated forward-looking economic information through the use of industry trend and experienced credit judgement to reflect the qualitative factors, and through the use of multiple probability-weighted scenarios by the stock market analysis.

Maximum exposure to credit risk before collateral held or other credit enhancements

The Group's maximum exposure to credit risk in the event that the counterparties fail to perform their obligations as at the end of the reporting period, in relation to each class of financial assets, is the carrying amount of those assets as indicated in the statement of financial position.

These amounts represent the worst case scenario of credit risk exposure to the Group at 31 December 2018 and 2017, without taking account of any collateral held or other credit enhancements attached.

Concentration of risks of financial assets with credit risk exposure

(a) Bank balances and client trust bank balances

The counterparties of all client trust bank balances and the majority of cash and bank balances are located in Hong Kong. As the Group's bank balances and client trust bank balances are deposited with a number of financially sound financial institutions, in the opinion of the directors, the concentration risk of the Group's bank balances and client trust bank balances is insignificant.

42. 金融風險管理(續)

信貸風險(續)

評估信貸風險大幅增加(續) 納入前瞻性資料

於估計給予客戶的貸款及墊款時, 本集團已納入前瞻性經濟資料,包 括透過使用行業趨勢及基於經驗 的信用判斷以反映定量因素,以及 透過使用多種概率加權情境進行股 票市場分析。

除所持抵押品或其他信貸提升前所面對的最高信貸風險

倘交易對手未能於報告期間結束時履行其責任,則本集團所面對的與各類金融資產相關的最高信貸風險值為財務狀況表內所示該等資產的賬面值。

該等金額為本集團於二零一八年及 二零一七年十二月三十一日所面對 的信貸風險的最差情形,且未計及 任何所持抵押品或所附其他信貸提 升情況。

面臨信貸風險的金融資產的風險 集中程度

(a) 銀行結餘及客戶信託銀行結 餘

31 December 2018 二零一八年十二月三十一日

42. Financial risk management (continued)

Credit risk (continued)

Concentration of risks of financial assets with credit risk exposure (continued)

(b) Loans and advances to customers and accounts receivable from

The counterparties of the majority of loans and advances to customers (including margin loans, IPO loans and other loan financing) and accounts receivable from clients are individuals who are mainly located in China. The equity financing department and risk management department daily prepares an analysis of key margin client and futures, options and leveraged foreign exchange client exposure for review to avoid excessive concentration of risk. As the Group trades with a large number of diversified clients, in the opinion of the directors, the concentration of risk of loans and advances to customers and accounts receivable from clients is manageable.

(c) Accounts receivable from brokers, dealers as well as clearing houses and others

The Group also has accounts receivable from clearing houses, brokers and dealers from its securities, futures, options and leveraged foreign exchange brokerage business as well as other receivables from asset management, corporate finance and investment holding and market making businesses. Responsible officers timely monitor excess deposits placed with dealers and brokers to ensure the concentration of risk of accounts receivable is manageable.

42. 金融風險管理(續)

信貸風險(續)

面臨信貸風險的金融資產的風險 集中程度(續)

(b) 給予客戶的貸款及墊款以及 應收客戶款項

(c) 應收經紀、交易商以及結算 所及其他人士的款項

> 本集團亦有應收結算,所則就之之。 東國亦有應收結算,所則就一個。 東交及及及及及及及及及及及及及及及及及及及及及及及及性性。 東京,一個。 東京,一。 東京, 東京,一。 東京,一。 東京,一。 東京, 東京,一。 東京,一。 東京,一

31 December 2018 二零一八年十二月三十一日

42. Financial risk management (continued)

Credit risk (continued)

Securities borrowing and lending

In the normal course of brokerage business, the Group may enter into securities borrowing and lending arrangements with financial institutions and the Group's customers. As at 31 December 2018, the Group borrowed equity securities of HK\$125,785,000 (2017: HK\$123,112,000) from financial institutions and set aside equity securities of HK\$549,155,000 (2017: HK\$1,263,034,000) pledged by margin clients, for such lending arrangements to customers. Cash collateral of HK\$730,926,000 (2017: HK\$1,479,445,000) was received from the customers while HK\$129,116,000 (2017: HK\$123,444,000) was placed to the financial institutions as at 31 December 2018.

The Group maintains no net position in such securities borrowing and lending transactions and is not subject to significant price risk. However, under the securities borrowing and lending arrangements, the cash collateral received and cash collateral placed are included in the accounts payable and accounts receivable from brokers and dealers, respectively. The Group is principally liable for repaying the borrowed securities in case of any default by the customers.

In the normal course of financial products, market making and investments business, the Group may also enter into securities borrowing and lending arranged with financial institutions. As at 31 December 2018, the Group borrowed exchange-traded funds of nil amount (2017: nil) from a financial institution for the market making activities and placed nil amount (2017: nil) to the financial institution as cash collateral.

42. 金融風險管理(續)

信貸風險(續)

證券借貸

於正常經紀業務過程中,本集團可能與金融機構和本集團客戶訂立證券借貸安排。於二零一八年十二月三十一日,本集團向金融機構一股本證券125,785,000港元(二零一七年:123,112,000港元)並撥出由內股本證券549,155,000港元(二零一七年:1,263,034,000港元)用作此類客戶該等借貸安排。於二零一八年十二月三十一日,現金抵押730,926,000港元)乃收取自客戶及129,116,000港元)存放於金融機構。

本集團於該等證券借貸交易中並無維持任何淨倉,故並無面對重大價格風險。然而,根據證券借存存排,所收取的現金抵押以及所存放的現金抵押分別計入應付款項以團的建經紀及交易商款項。本集團的主要責任為在任何客戶出現任何違約時償還所借入的證券。

於正常金融產品、做市及投資業務的過程中,本集團亦可能與金融機構訂立證券借貸安排。於二零一八年十二月三十一日,本集團向一家金融機構借交易所交易基金零港元(二零一七年:零港元)用於做市活動及向金融機構存放零港元(二零一七年:零港元)作為現金抵押。

31 December 2018 二零一八年十二月三十一日

42. Financial risk management (continued)

Market risk

The Group takes on exposure to market risk, which is the risk that the fair value or future cash flows of a financial instrument will fluctuate because of changes in market prices. Market risks arise from open positions in interest rate, currency and equity products, all of which are exposed to general and specific market movements and changes in the level of volatility of market rates or prices such as interest rates, foreign exchange rates and equity prices.

The financial instruments held by the Group mainly exposed it to interest rate risk and price risk. The market risk mainly includes cash flow interest rate risk and price risk. The Group has established policies and procedures for monitoring and controlling the market risk arising from these financial instruments.

Interest rate risk

The Group's exposure to the risk of changes in market interest rates relates primarily to the Group's loans and advances to customers, accounts receivable, financial assets and liabilities at fair value through profit or loss, accounts payable to clients, bank borrowings, debt securities in issue, receivable from reverse repurchase agreements, obligations under repurchase agreements, client trust bank balances and cash and bank balances. Debt investments usually bear a fixed rate interest and they are managed through the strategy of trading them within a short period of time.

42. 金融風險管理(續)

市場風險

本集團所面對的市場風險,乃指由 於市場價格變動而引致金融工具的 公平值或未來現金流量變動的風 險。市場風險乃因利率、貨幣及別 權產品等的未平倉而產生,並受到 一般及特定的市場變動及市場利率 或價格(如利率、匯率及股價)波幅 變動的風險所影響。

本集團所持有的金融工具主要面對利率風險及價格風險。市場風險 主要包括現金流量利率風險及價格 風險。本集團已制定有關政策及程 序,以監測及控制該等金融工具所 產生的市場風險。

利率風險

31 December 2018 二零一八年十二月三十一日

42. Financial risk management (continued)

Market risk (continued)

Interest rate risk (continued)

Interest on cash at banks will fluctuate at floating rates based on daily bank deposit rates. Bank borrowings and margin loans receivable at variable rates exposed the Group to cash flow interest rate risk. Other financial assets and liabilities which are mainly carried at amortised cost are either non-interest-bearing or fixed interest-bearing with short term maturities within one year, of which the interest rate risk is also considered to be minimal. The Group mitigates its interest rate risk by monitoring market interest rate movements and revising the interest rates offered to its customers on an ongoing basis in order to limit potential adverse effects of interest rate movements on net interest income. The Group regularly calculates the impact on profit or loss of a possible interest rate shift on its portfolio of bank borrowings, margin loans receivable, debt securities investment and interest-bearing bank deposits.

The following table illustrates the potential impact, of a parallel upward or downward shift of 100 basis points in interest rate curves with all other variables held constant on the Group's net profit for the next twelve months from the reporting date, based on the Group's positions of interest-earning assets, interest-bearing liabilities and debt securities investment at year end.

Interest rate sensitivity analysis

42. 金融風險管理(續)

市場風險(續)

利率風險(續)

根據本集團於年末的生息資產,計息負債及債務證券的情況,下表顯示利率曲線平移向上或向下100個基點而其他所有變數維持不變對本集團報告日起計未來12個月的淨利潤潛在影響。

利率敏感度分析

	Increase/(decrease) in profit before tax 除税前溢利增加/(減少) 2018 2017 二零一八年 二零一七年	
Interest rate increase 100 basis points 利率基點上升100基點	HKD'000 千港元	HKD'000 千港元
Interest-earning assets and interest-bearing liabilities 生息資產及計息負債	44,912	57,456
Debt securities investment 債務證券投資	(140,255)	(217,974)
Net Amount淨額	(95,343)	(160,518)

31 December 2018 二零一八年十二月三十一日

42. Financial risk management (continued)

Market risk (continued)
Interest rate sensitivity analysis (continued)

42. 金融風險管理(續)

市場風險(續) 利率敏感度分析(續)

	Increase/(decrease) in profit before tax 除税前溢利增加/(減少)		
Interest rate decrease 100 basis points 利率基點下降100基點	2018 二零一八年 HKD'000 千港元	2017 二零一七年 HKD'000 千港元	
Interest-earning assets and interest-bearing liabilities 生息資產及計息負債	(44,912)	(57,456)	
Debt securities investment 債務證券投資	140,255	217,974	
Net Amount淨額	95,343	160,518	

The estimated 1% increase or decrease in interest rate represents management's assessment of a reasonably possible change in interest rates over the period until the next annual reporting period. The sensitivity analysis is unrepresentative because the year-end exposure does not reflect the exposure during the year.

For the financial products and derivative financial instruments held by the Group are structured as debt securities in issue for sales to customers. They are not subject to significant risk as the risk has been transferred to customers accordingly.

Other price risk

The Group is exposed to securities price risk from equity instruments and fund investments held by the Group which are classified in the statement of financial position as financial assets and liabilities at fair value through profit or loss. Price risk is the risk of changes in fair value of financial instruments from fluctuations, whether such a change in price is caused by factors specific to the individual instrument or factors affecting all instruments traded in the markets. The Group mitigates its price risk by performing detailed due diligence analysis of investments and dedicated professionals are assigned to oversee and monitor the performance of investments.

估計利率1%的增加或減少指管理 層對下個年度報告期間前期間的利 率合理變動的評估。該敏感性分析 不俱代表性,原因是年末的風險不 能反映全年的風險。

本集團持有的金融產品及衍生金融 工具結構化為已發行債務證券來售 予客戶。由於風險已轉移予客戶, 因此彼等不承擔重大風險。

其他價格風險

31 December 2018 二零一八年十二月三十一日

42. Financial risk management (continued)

Market risk (continued)

Other price risk (continued)

The sensitivity analysis below has been determined based on the assumption that the price of all the investment of equity instruments and funds move according to the historical correlation with the Hong Kong Hang Seng Index and other relevant indexes. The analysis is based on the assumption that the equity index had changed by 10% with all other variables held constant, it represents management's assessment of the reasonably possible change in equity index.

Price sensitivity analysis

42. 金融風險管理(續)

市場風險(續)

其他價格風險(續)

以下敏感度分析乃假設所有權益類產品及基金投資的價格根據與香港恆生指數及其他相關指數之過往關係變動而釐定。分析乃以假設股票指數變動10%而其他變數維持不變,這代表管理層對股票指數合理可能變動的評估。

價格敏感度分析

		in profit b	Increase/(decrease) in profit before tax 除税前溢利增加/(減少)	
		2018	2017	
		二零一八年 HKD'000	二零一七年 HKD'000	
Change in relevant indexes	相關指數變動	千港元	千港元	
Increase 10% Decrease 10%	上升10% 下降10%	69,557 (69,557)	51,506 (51,506)	

The sensitivity analysis is unrepresentative because the year-end exposure does not reflect the exposure during the year.

For the financial products and derivative financial instruments held by the Group are structured as equity securities in issue for sales to customers. They are not subject to significant risk as the risk has been transferred to customers accordingly.

Besides, the asset quality of the margin clients' margin collateral will deteriorate when the market comes down drastically, scenario analysis and stress testing are regularly performed on an individual client basis.

Foreign currency risk

Foreign currency risk refers to the risk that movements in foreign currency exchange rates will affect the Group's financial results and its cash flows.

The Group's foreign exchange risk principally arises from its leveraged foreign exchange dealing and broking business as well as the Group's transactions which are denominated in currencies other than the Hong Kong dollars.

該敏感性分析不具代表性,原因是年末的風險不能反映全年的風險。

本集團所持金融產品及衍生金融工 具列為向客戶銷售的已發行股本證 券。其並無承受重大風險,因為有 關風險已相應轉移客戶。

此外, 孖展客戶的孖展抵押品的資 產質素會於市場嚴重下滑時惡化。 情景分析及壓力測試乃按個別客戶 基準定期進行。

外匯風險

外匯風險指影響本集團財務業績 及其現金流量的外幣匯率變動的風 險。

本集團的外匯風險主要來自其槓桿 式外匯買賣及經紀業務以及本集團 以港元以外貨幣為單位的交易。

31 December 2018 二零一八年十二月三十一日

42. Financial risk management (continued)

Market risk (continued)

Foreign currency risk (continued)

For the leveraged foreign exchange brokerage business, the Group hedges the majority of the client positions through back-to-back transactions with external counterparties. As the Group adopts a stringent control over its positions, it is considered that foreign exchange risk exposure is manageable.

The Group's principal operations are transacted and recorded in Hong Kong dollars, United States dollars ("US\$") and Renminbi ("RMB"). The Group is not exposed to material foreign exchange risk because HK\$ is pegged with US\$. The Group also conducts appropriate hedging activities when it is exposed to material exchange risk in RMB. Other foreign currency exposure is relatively minimal to its total assets and liabilities. The foreign exchange risk is daily managed and monitored by the Treasury and Finance Department. As a result, it is considered that foreign exchange risk exposure is manageable.

Liquidity risk

Prudent liquidity risk management includes maintaining sufficient cash, the availability of funding from an adequate amount of committed credit facilities and the ability to close out market positions. Due to the dynamic nature of the underlying business, the treasury department maintains flexibility in funding by maintaining available committed credit facilities from the banks.

Sources of liquidity are daily reviewed by treasury department to ensure the availability of sufficient liquid funds to meet all obligations.

Management monitors rolling forecasts of the Group's liquidity reserve (comprising undrawn borrowing facilities) and cash and cash equivalents on the basis of expected cash flows in strict compliance with statutory requirements. This is achieved by monitoring the liquidity position of the individual companies within the Group on a daily basis to ensure the availability of sufficient liquid funds to meet all obligations and compliance with the statutory requirements such as the Hong Kong Securities and Futures (Financial Resources) Rules.

42. 金融風險管理(續)

市場風險(續)

外匯風險(續)

就槓桿外匯經紀業務,本集團透過 與外部對手方的背對背交易對沖大 多數客戶的倉位。由於本集團對其 倉位採納嚴格監控,故其認為外匯 風險屬可管理範圍。

流動資金風險

審慎的流動資金風險管理包括維持充足的現金,透過已承諾信貸的足夠額度備有資金,及有能力減少市場持倉。由於相關業務的多變性質,庫務部致力透過已承諾的可用銀行信貸融資維持資金的靈活性。

庫務部每日審計流動資金來源,以 確保可獲得充足流動資金,履行所 有責任。

管理層根據預期現金流量監控本集團的流動資金儲備(包括未提取借款融資)及現金及現金等價物的滚存預測,以嚴格遵守法定要求的之。為達到此目的,本集團需要日監控旗下公司的流動資金狀況,以確保能夠取得充足的流動資金履行所香責任,並符合有關法定要求(如香港證券及期貨(財政資源)規則)。

31 December 2018 二零一八年十二月三十一日

42. Financial risk management (continued)

Liquidity risk (continued)

The following table summarises the maturity profile of the Group's financial liabilities, based on the contractual and undiscounted cash flows:

As at 31 December 2018

42. 金融風險管理(續)

流動資金風險(續)

根據合約及未貼現現金流量,下表 概述本集團金融負債的到期情況:

於二零一八年十二月三十一日

		Up to 1 month 一個月內 HK\$'000 千港元	1 to less than 3 months 一至三個月 HK\$'000 千港元	3 to less than 12 months 三至十二個月 HK\$'000 千港元	1 to 5 years 一至五年 HK\$'000 千港元	Total 總計 HK\$'000 千港元
Liabilities	負債					
Accounts payable	應付款項	18,883,841	_	_	_	18,883,841
Bank borrowings	銀行借款	9,466,415	_	_	_	9,466,415
Debt securities in issue	已發行債務					
	證券	23,829,566	860,471	1,344,577	_	26,034,614
Financial liabilities at	按公平值計入					
fair value through profit						
or loss	負債	8,413,380	_	_	_	8,413,380
Obligations under	回購協議的					
repurchase agreements	債項	11,803,449	1,385,468			13,188,917
		72,396,651	2,245,939	1,344,577	_	75,987,167
Off-balance sheet items	資產負債表外					
Underwriting obligations Financial obligations to	項目 承銷承諾 貸款融資財務	451,204	-	-	-	451,204
loan facilities	責任	53,295	_	_	_	53,295
Capital commitments	資本承擔	9,575	_	_	_	9,575
- Cupital Communicates	~ 1 1 1 1 1 1	514,074	_	_	_	514,074
Derivative cash flows Derivative financial instruments settled on a gross basis	衍生現金流量 按總額結算的 衍生金融 工具					
Total inflows	總流入	2,194,764	572,579	2,958,804	16,350	5,742,497
Total outflows	總流出	(2,194,716)	(601,816)		(16,400)	(5,737,778)
		48	(29,237)		(50)	4,719

31 December 2018 二零一八年十二月三十一日

42. Financial risk management (continued)

Liquidity risk (continued)
As at 31 December 2017

42. 金融風險管理(續)

流動資金風險(續) 於二零一七年十二月三十一日

			1 to less	3 to less		
		Up to	than	than	1 to	
		1 month	3 months	12 months	5 years	Total
		一個月內	一至三個月	三至十二個月	一至五年	總計
		HK\$'000	HK\$'000	HK\$'000	HK\$'000	HK\$'000
		千港元	千港元	千港元	千港元	千港元
Liabilities	 負債					
Accounts payable	應付款項	16,952,250	_	_	_	16,952,250
Bank borrowings	銀行借款	9,395,707	4,418,025	_	_	13,813,732
Debt securities in issue	已發行債務					
	證券	12,211,302	46,605	4,122,763	_	16,380,670
Financial liabilities at	按公平值計入		•			
fair value through	損益的金融					
profit or loss	負債	9,008,776	_	_	_	9,008,776
Obligations under	回購協議的	.,,				2,222,
repurchase agreements	債項	6,087,645	162,389	_	_	6,250,034
		53,655,680	4,627,019	4,122,763	_	62,405,462
Off-balance sheet items	資產負債表外					
	項目					
Underwriting obligations	承銷承諾	2,836,419	_	_	_	2,836,419
Financial obligations to	貸款融資財務	,,,,,				,,,,,,,,,,,,,,,,,,,,,,,,,,,,,,,,,,,,,,,
loan facilities	責任	158,665	_	_	_	158,665
Capital commitments	資本承擔	3,026	_	_	_	3,026
		2,998,110	_	_	_	2,998,110
Derivative cash flows	 衍生現金流量					
Derivative financial	按總額結算的					
instruments settled on	衍生金融					
a gross basis	工具					
Total inflows	總流入	976,856	391,239	4,086,970	_	5,455,065
Total outflows	總流出	(958,776)	(392,047)	(4,049,286)	_	(5,400,109)
		18,080	(808)	37,684	_	54,956

31 December 2018 二零一八年十二月三十一日

42. Financial risk management (continued)

Fair values of financial assets and liabilities

Financial instruments not measured at fair value

At the end of the reporting period, the fair values of the Group's financial assets and liabilities not measured at fair value are not materially different from their carrying amount due to their short term nature.

Financial instruments measured at fair value

Group's valuation process

The Level 1 and Level 2 fair values of financial assets are measured by reference to quoted market prices and brokers' quotes, respectively. The Group has engaged an independent professionally qualified valuer, International Valuation Limited, to perform the valuation of financial instruments in Level 3 for financial reporting purposes. These valuation reports are sent to the finance department and the audit committee for discussion at least twice per annum, which is in line with the Group's reporting dates.

At each financial year end, the finance department reviews all significant unobservable inputs and valuation adjustments used to measure the fair values of financial instruments in Level 3. Changes in fair values of Levels 2 and 3 financial assets are analysed at each reporting date.

42. 金融風險管理(續)

金融資產及負債的公平值 並非按公平值計量的金融工具 於報告期間結束時,本集團並非按 公平值計量的金融資產及負債的公 平值因該等資產及負債的短期性質 而與其賬面值無重大差異。

按公平值計量的金融工具 本集團的估值流程

第1級及第2級金融資產的公平值乃 分別參考市場報價及經紀報價計 量。本集團已委聘獨立專業合資格 估值師國際評估有限公司對第3級 金融工具進行估值,以作財務申 目的。該等估值報告將每年至少 兩次(與本集團的報告日期一致)呈 送予財務部及審核委員會,以供討 論。

於各財政年度末,財務部審閱所有 用於計量第3級金融工具公平值的 重大無法觀察參數及估值調整。第 2級及第3級金融資產的公平值變 動於各報告日期進行分析。

31 December 2018 二零一八年十二月三十一日

42. Financial risk management (continued)

Fair values of financial assets and liabilities (continued)
Financial instruments measured at fair value (continued)
Fair value hierarchy

The following tables illustrate the fair value measurement hierarchy of the Group's financial instruments:

Assets measured at fair value:

As at 31 December 2018

42. 金融風險管理(續)

金融資產及負債的公平值(續) 按公平值計量的金融工具(續) 公平值等級 下表闡明本集團金融工具的公平值

計量等級:

按公平值計量的資產:

於二零一八年十二月三十一日

		Quoted prices in active markets (Level 1) 活躍市場 報便 (第1級) HK\$'000 千港元	Fair value meas 採用以下各項的 Significant observable inputs (Level 2) 重大可 觀察參數 (第2級) HK\$'000		Total 總計 HK \$' 000 千港元
Financial assets held for trading	持作買賣金融資產				
Listed equity securities	- 上市股本證券	521,238	_	_	521,238
 Listed debt securities 	- 上市債務證券	_	13,319,376	_	13,319,376
 Unlisted debt 	- 非上市債務證券				
securities		_	473,057	-	473,057
Financial assets at fair value	按公平值計入損益的				
through profit or loss	金融資產				
Listed fund investments	- 上市基金投資	2.753			2,753
Unlisted fund	- 非上市基金投資	2,/53	_	_	2,753
investments	77工中全业区员	_	447,903	_	447,903
Other financial	- 其他金融工具		,		
instruments		_	231,247	_	231,247
 Unlisted convertible 	- 非上市可換股				
promissory note	承兑票據	_	-	23,847	23,847
 Financial products 	- 金融產品	2,836,277	24,111,097	5,894,674	32,842,048
Derivative financial instruments	衍生金融工具		76 022		76 922
ווואנועווועוונא		0.000.000	76,832	<u></u>	76,832
		3,360,268	38,659,512	5,918,521	47,938,301

31 December 2018 二零一八年十二月三十一日

42. Financial risk management (continued)

Fair values of financial assets and liabilities (continued)
Financial instruments measured at fair value (continued)
Fair value hierarchy (continued)

Assets measured at fair value: (continued)

As at 31 December 2017

42. 金融風險管理(續)

金融資產及負債的公平值(續) 按公平值計量的金融工具(續) 公平值等級(續) 按公平值計量的資產:(續)

於二零一七年十二月三十一日

		Quoted prices in active markets (Level 1) 活躍市場 報價 (第1級) HK\$'000	Fair value meast 採用以下各項的 Significant observable inputs (Level 2) 重大可 觀察參數 (第2級) HK\$'000		Total 總計 HK\$'000
		千港元	千港元	千港元	千港元
Financial assets held for trading	持作買賣金融資產				
 Listed equity securities 	- 上市股本證券	423,450	_	_	423,450
 Listed debt securities 	- 上市債務證券	_	7,517,668	_	7,517,668
 Unlisted debt securities Financial assets at fair value through profit or loss 	- 非上市債務證券 按公平值計入損益的 金融資產	-	601,913	-	601,913
 Listed fund investments 	- 上市基金投資	22.240			22.240
Unlisted fund	- 非上市基金投資	23,249	_	_	23,249
investments — Other financial	- 其他金融工具	-	238,399	-	238,399
instruments	大匹亚鼠工共	_	119,592	_	119,592
Financial products	- 金融產品	2,111,520	24,515,860	1,619,111	28,246,491
Derivative financial	衍生金融			, ,	
instruments	工具	_	110,461	_	110,461
		2,558,219	33,103,893	1,619,111	37,281,223

31 December 2018 二零一八年十二月三十一日

42. Financial risk management (continued)

Fair values of financial assets and liabilities (continued)
Financial instruments measured at fair value (continued)
Fair value hierarchy (continued)
Liabilities measured at fair value:

As at 31 December 2018

42. 金融風險管理(續)

金融資產及負債的公平值(續) 按公平值計量的金融工具(續) 公平值等級(續) 按公平值計量的負債:

於二零一八年十二月三十一日

		Quoted prices in active markets (Level 1) 活躍市場 報價 (第1級) HK\$'000	Fair value meas 採用以下各項 Significant observable inputs (Level 2) 重大可 觀察參數 (第2級) HK\$'000 千港元		Total 總計 HK\$'000 千港元
Debt securities in issue designated at fair value	指定按公平值計入 損益的已發行				
through profit and loss	債務證券	_	(12,968,391)	(6,309,622)	(19,278,013)
Financial liabilities held for trading	持作買賣金融 負債				
 Listed equity securities 	- 上市股本證券	(41,913)	_	_	(41,913)
 Listed debt securities 	- 上市債務證券	_	(3,334,378)	_	(3,334,378)
Financial liabilities	指定按公平值				
designated at fair value	計入損益的				
through profit or loss	金融負債				
Financial products	- 金融產品	_	(5,004,994)	(32,095)	(5,037,089)
Derivative financial	衍生金融		(22.622)		(22,022)
instruments	工具	_	(23,620)		(23,620)
		(41,913)	(21,331,383)	(6,341,717)	(27,715,013)

31 December 2018 二零一八年十二月三十一日

42. Financial risk management (continued)

Fair values of financial assets and liabilities (continued)
Financial instruments measured at fair value (continued)
Fair value hierarchy (continued)
Liabilities measured at fair value: (continued)

As at 31 December 2017

42. 金融風險管理(續)

金融資產及負債的公平值(續) 按公平值計量的金融工具(續) 公平值等級(續) 按公平值計量的負債:(續)

於二零一七年十二月三十一日

		Quoted prices in active markets (Level 1) 活躍市場 報價 (第1級) HK\$'000 千港元	Fair value meas 採用以下各項的 Significant observable inputs (Level 2) 重大可 觀察參數 (第2級) HK\$'000 千港元		Total 總計 HK\$'000 千港元
Debt securities in issue designated at fair value through profit and loss Financial liabilities held for	指定按公平值計入 損益的已發行債 務證券 持作買賣金融	-	(8,267,555)	(2,211,321)	(10,478,876)
trading — Listed equity securities — Listed debt securities Financial liabilities designated at fair value	負債 - 上市股本證券 - 上市債務證券 指定按公平值 計入損益的	(6,634) —	– (1,573,357)	- -	(6,634) (1,573,357)
through profit or loss — Financial products Derivative financial instruments	金融負債 一金融產品 衍生金融	-	(7,428,785) (27,722)	-	(7,428,785) (27,722)
		(6,634)	(17,297,419)	(2,211,321)	(19,515,374)

31 December 2018 二零一八年十二月三十一日

42. Financial risk management (continued)

Fair values of financial assets and liabilities (continued)
Financial instruments measured at fair value (continued)
Fair value hierarchy (continued)

(a) Financial instruments in Level 1

The fair values of financial instruments traded in active markets are based on quoted market prices at the end of the reporting period. A market is regarded as active if quoted prices are readily and regularly available from an exchange, dealer, or broker and those prices represent actual and regularly occurring market transactions on an arm's length basis. The quoted market price used for financial assets and financial liabilities held by the Group is the current bid price and current ask price.

(b) Financial instruments in Level 2

The fair values of financial instruments that are not traded in an active market (for example, over-the-counter) are determined by using valuation techniques. These valuation techniques maximise the use of observable market data where it is available and rely as little as possible on entity specific estimates. If all significant inputs used in the valuation for financial instruments are observable, the financial instruments are included in Level 2.

If one or more of the significant inputs are not based on observable market data, the financial instrument is included in Level 3.

(c) Financial instruments in Level 3

The following table presents the changes in Level 3 financial instruments for the years ended 31 December 2018 and 2017.

42. 金融風險管理(續)

金融資產及負債的公平值(續) 按公平值計量的金融工具(續) 公平值等級(續)

(a) 第1級金融工具

(b) 第2級金融工具

倘有一個或多個重大參數並 非以可觀察市場數據為基準, 該金融工具列入第3級。

(c) 第3級金融工具

下表呈列截至二零一八年及二零一七年十二月三十一日止年度,第3級金融工具的變動。

31 December 2018 二零一八年十二月三十一日

42. Financial risk management (continued)

Fair values of financial assets and liabilities (continued)
Financial instruments measured at fair value (continued)
Fair value hierarchy (continued)

(c) Financial instruments in Level 3 *(continued)*<u>Level 3 financial assets</u>

For the year ended 31 December 2018

42. 金融風險管理(續)

金融資產及負債的公平值(續) 按公平值計量的金融工具(續) 公平值等級(續)

(c) 第3級金融工具(續) 第3級金融資產 截至二零一八年十二月三十一 日止年度

		Unlisted convertible promissory note 非上市 債務證券 HK\$'000 千港元	Unlisted fund investments 非上市 基金投資 HK\$'000 千港元	Financial product 金融產品 HK\$'000 千港元	Total 總計 HK\$'000 千港元
At 1 January 2018	於二零一八年				
	一月一日	_	_	1,619,111	1,619,111
Purchases	購買	39,105	_	3,305,818	3,344,923
Disposal	出售	_	_	_	_
Receipt on maturity	於到期時收款	(19,555)	_	(58,665)	(78,220)
Accrued interest income	應計利息收入	_	_	_	_
Receipt of interest	收取利息				
income	收入	_	_	_	_
Net gain recognised in	於損益內確認的				
profit or loss	收益淨額	4,297	_	1,028,410	1,032,707
At 31 December 2018	二零一八年十二				
	月三十一日	23,847	_	5,894,674	5,918,521

31 December 2018 二零一八年十二月三十一日

42. Financial risk management (continued)

Fair values of financial assets and liabilities (continued)
Financial instruments measured at fair value (continued)
Fair value hierarchy (continued)

(c) Financial instruments in Level 3 *(continued)*Level 3 financial asset *(continued)*

For the year ended 31 December 2017

42. 金融風險管理(續)

金融資產及負債的公平值(續) 按公平值計量的金融工具(續) 公平值等級(續)

(c) 第3級金融工具(續) 第3級金融資產(續) 截至二零一七年十二月三十一 日止年度

		Unlisted convertible promissory note 非上市 債務證券 HK\$'000 千港元	Unlisted fund investments 非上市 基金投資 HK\$'000 千港元	Financial product 金融產品 HK\$'000 千港元	Total 總計 HK\$'000 千港元
At 1 January 2017	於二零一七年				
	一月一日	115,184	51,701	1,172,317	1,339,202
Purchases	購買	_	_	238,204	238,204
Disposal	出售	(76,081)	(57,281)	_	(133,362)
Receipt on maturity	於到期時收款	_	_	_	_
Accrued interest income	應計利息收入	1,540	_	_	1,540
Receipt of interest	收取利息				
income	收入	(1,546)	_	_	(1,546)
Net (loss)/gain recognised	於損益內確認的				
in profit or loss	(虧損)/				
	收益淨額	(39,097)	5,580	208,590	175,073
At 31 December 2017	二零一七年十二				
	月三十一日	_	_	1,619,111	1,619,111

31 December 2018 二零一八年十二月三十一日

42. Financial risk management (continued)

Fair values of financial assets and liabilities (continued) Financial instruments measured at fair value (continued) Fair value hierarchy (continued)

(c) Financial instruments in Level 3 *(continued)*Level 3 financial liabilities

For the year ended 31 December 2018

42. 金融風險管理(續)

金融資產及負債的公平值(續) 按公平值計量的金融工具(續) 公平值等級(續)

(c) 第3級金融工具(續) 第3級金融負債 截至二零一八年十二月三十一 日止年度

		Financial product 金融產品 HK\$'000 千港元	Debt securities in Issue 已發行 債務證券 HK\$'000 千港元	Total 總計 HK\$'000 千港元
At 1 January 2018	於二零一八年			
	一月一日	_	2,211,321	2,211,321
Issuance	已發行	78,210	3,079,246	3,157,456
Redemption on maturity	於到期時贖回	(58,665)	_	(58,665)
Net loss recognised in	於損益確認的			
profit or loss	虧損淨額	12,550	1,019,055	1,031,605
At 31 December 2018	於二零一八年			
	十二月三十一日	32,095	6,309,622	6,341,717

For the year ended 31 December 2017

截至二零一七年十二月三十一 日止年度

		Debt Securities in Issue 已發行 債務證券 HK\$'000 千港元
At 1 January 2017	於二零一七年一月一日	1,172,317
Issuance	已發行	830,414
Net loss recognised in profit or loss	於損益確認的虧損淨額	208,590
At 31 December 2017	於二零一七年十二月三十一日	2,211,321

31 December 2018 二零一八年十二月三十一日

42. Financial risk management (continued)

Fair values of financial assets and liabilities (continued) Financial instruments measured at fair value (continued) Fair value hierarchy (continued)

(c) Financial instruments in Level 3 (continued)

Below is a summary of significant unobservable inputs to the valuation of financial instruments as at 31 December 2018 and 2017:

31 December 2018

42. 金融風險管理(續)

金融資產及負債的公平值(續) 按公平值計量的金融工具(續) 公平值等級(續)

(c) 第3級金融工具(續) 下文為金融工具於二零一八年 及二零一七年十二月三十一日 估值的重大無法觀察參數概 要:

二零一八年十二月三十一日

	Valuation technique 估值技術	Significant unobservable input 重大無法觀察參數	Average 平均	Sensitivity of the fair value to the input 公平值對參數的敏感度
Financial products	Market approach	Pricing multiples of market comparable companies used to determine the estimated equity value of the Project Company:		10% increase or decrease in the underlying stock price, the fair value would be increased by HK\$22 million or decreased by HK\$22 million, respectively.
金融產品	市場法	用於釐定項目公司估計股權 價值的市場可資比較公司的 定價倍數: - Price to book multiple - 市賬率	1.2	相關股價上升或降低10%,公平值將分別增加22百萬港元或減少22百萬港元。
		— Price to earnings multiple — 市盈率	9.4	
Financial products	Recent transaction price	N/A	N/A	N/A
金融產品	近期交易價格	不適用	不適用	不適用
Financial products 金融產品	Net asset value 資產淨值	N/A 不適用	N/A 不適用	N/A 不適用
Financial products and unlisted convertible promissory note	Discount cash flows	Discount rate	11%	10% increase or decrease in the discount rate, the fair value would be increased by HK\$1.6 million or decreased by HK\$1.6 million, respectively.
金融產品及非上市可換股承 兑債務工具	貼現現金流量	貼現率	不適用	當貼現率增加或減少10%,公平值將會分別增加1.6百萬港元或減少1.6百萬港元。

31 December 2018 二零一八年十二月三十一日

42. Financial risk management (continued)

Fair values of financial assets and liabilities (continued) Financial instruments measured at fair value (continued) Fair value hierarchy (continued)

(c) Financial instruments in Level 3 (continued)

31 December 2018 (continued)

42. 金融風險管理(續)

金融資產及負債的公平值(續) 按公平值計量的金融工具(續) 公平值等級(續)

(c) 第3級金融工具(續) 二零一八年十二月三十一日 (續)

	Valuation technique 估值技術	Significant unobservable input 重大無法觀察參數	Average 平均	Sensitivity of the fair value to the input 公平值對參數的敏感度
Debt securities in issue	Market approach	Pricing multiples of market comparable companies used to determine the estimated equity value of the Project Company:		10% increase or decrease in the underlying stock price, the fair value would be increased by HK\$22 million or decreased by HK\$22 million, respectively.
已發行債務證券	市場法	用於釐定項目公司估計股權 價值的市場可資比較公司的 定價倍數:		相關股價上升或降低10%,公平值將 分別增加22百萬港元或減少22百萬港 元。
		— Price to book multiple — 市賬率	1.2	
		- Price to earnings multiple	9.4	
Debt securities in issue	Recent transaction price	N/A	N/A	N/A
已發行債務證券	近期交易價格	不適用	不適用	不適用
Debt securities in issue 已發行債務證券	Net asset value 資產淨值	N/A 不適用	N/A 不適用	N/A 不適用
Debt securities in issue	Discount cash flows	N/A	N/A	10% increase or decrease in the discount rate, the fair value would be increased by HK\$1.0 million or decreased by HK\$1.0 million, respectively.
已發行債務證券	貼現現金流量	不適用	不適用	當貼現率增加或減少10%,公平值將 會分別增加1.0百萬港元或減少1.0百 萬港元。

31 December 2018 二零一八年十二月三十一日

42. Financial risk management (continued)

Fair values of financial assets and liabilities (continued) Financial instruments measured at fair value (continued) Fair value hierarchy (continued)

(c) Financial instruments in Level 3 (continued)

31 December 2017

42. 金融風險管理(續)

金融資產及負債的公平值(續) 按公平值計量的金融工具(續) 公平值等級(續)

(c) 第3級金融工具(*續*) 二零一七年十二月三十一日

	Valuation technique 估值技術	Significant unobservable input 重大無法觀察參數	Average 平均	Sensitivity of the fair value to the input 公平值對參數的敏感度
Financial products	Market approach	Pricing multiples of market comparable companies used to determine the estimated equity value of the Project Company:		10% increase or decrease in the underlying stock price, the fair value would be increased by HK\$138.1 million or decreased by HK\$138.1 million, respectively.
金融產品	市場法	用於釐定項目公司估計股權 價值的市場可資比較公司的 定價倍數:		相關股價上升或降低10%,公平值影分別增加138.1百萬港元或減少138.1 百萬港元。
		— Price to revenue multiple — 市營率	8.8	
		— Price to book multiple — 市賬率	2.5	
		— Price to earnings multiple — 市盈率	56.6	
		Enterprise value to sales企業價值與銷售額比率	9.7	
Financial products	Recent transaction price	N/A	N/A	N/A
金融產品	近期交易價格	不適用	不適用	不適用
Debt securities in issue	Market approach	Pricing multiples of market comparable companies used to determine the estimated equity value of the Project Company:		10% increase or decrease in the underlying stock price, the fair value would be increased by HK\$138.1 millio or decreased by HK\$138.1 million, respectively.
已發行債務證券	市場法	用於釐定項目公司估計股權 價值的市場可資比較公司的 定價倍數:		相關股價上升或降低10%,公平值將分別增加138.1百萬港元或減少138.1 百萬港元。
		— Price to revenue multiple — 市營率	8.8	
		Price to book multiple市	2.5	
		— Price to earnings multiple — 市盈率	56.6	
		Enterprise value to sales企業價值與銷售額比率	9.7	
Debt securities in issue	Recent transaction price	N/A	N/A	N/A
已發行債務證券	近期交易價格	不適用	不適用	不適用

31 December 2018 二零一八年十二月三十一日

42. Financial risk management (continued)

Capital management

The Group's objectives for managing capital, which represent a broader concept than the "equity" on the face of the statement of financial position, are:

- to comply with the capital requirements under the Hong Kong Securities and Futures (Financial Resources) Rules for its subsidiaries which are licensed corporations;
- to safeguard the Group's ability to continue as a going concern so that it can continue to provide returns for shareholders and benefits for other stakeholders;
- to support the Group's stability and growth; and
- to maintain a strong capital base to support the development of its business.

The liquid capital is monitored daily by each individual licensed subsidiary's management based on the Securities and Futures (Financial Resources) Rules. The required information is filed with the SFC on a timely basis. The SFC requires each licensed corporation to maintain a level of required liquid capital which is the higher of the floor requirement ranging from HK\$0.1 million to HK\$15 million and 5% of the aggregate of its adjusted liabilities and clients' margin. All licensed corporations within the Group complied with their required liquid capital during the years ended 31 December 2018 and 2017.

A subsidiary of the Company is a member of the Hong Kong Confederation of Insurance Brokers and is required to maintain a minimum net asset value of HK\$0.1 million at all times. Another subsidiary of the Company is a Registered Fund Management Company registered with the Monetary Authority of Singapore and is required to maintain a minimum base capital requirement of SG\$250,000 at all times.

The capital of the Group mainly comprises its total equity.

42. 金融風險管理(續)

資本管理

本集團資本管理的目標概念比財務 狀況表的「權益」更為廣闊,即:

- 就本身為持牌法團的附屬公司而言,符合香港證券及期貨(財政資源)規則的資本規定;
- 保障本集團持續經營的能力, 以繼續為股東提供回報及為 其他利益相關者提供利益;
- 維持本集團的穩定及發展;及
- 維持穩固的資本基礎,以支持其業務的發展。

本公司一家附屬公司是香港保險顧問聯會成員及須在所有時候維持最低資產淨值0.1百萬港元。本公司另一附屬公司是向新加坡金融管理局(Monetary Authority of Singapore)登記的註冊基金管理公司(Registered Fund Management Company)及須在所有時候維持最低基本資本規定250.000新加坡元。

本集團的資本主要包括其權益總 額。

31 December 2018 二零一八年十二月三十一日

43. Offsetting financial assets and financial liabilities

The Group currently has a legally enforceable right to set off the Continuous Net Settlement (CNS) money obligations receivable and trade payables with HKSCC and it intends to settle on a net basis as accounts receivable from or accounts payable to the Stock Exchange. The net amount of CNS money obligations receivable or payable with HKSCC and the guarantee fund placed in HKSCC do not meet the criteria for offsetting in the financial statements and the Group does not intend to settle the balances on a net basis.

43. 抵銷金融資產與金融負債

		Gross amount of recognised financial assets/ (liabilities) 已確認 金融資產/ (負債)總額 HK\$'000	Gross amount of recognised financial (assets)/ liabilities offset in the financial statements 於財務報表抵銷已確認金融(資產)/ 負債總額 HK\$'000	Net amounts of financial liabilities reflected in the financial statements 於財務報表 呈列的金融 負債淨額 HK\$'000	Related amounts not set off in the statement of financial position 尚未於 財務狀況表 抵銷的 有關金額 HK\$'000	Net 淨額 HK\$'000
		千港元	千港元	千港元	千港元	千港元
As at 31 December 2018	於二零一八年 十二月三十一日					
CNS money obligation receivable	持續淨額	000 200	(220,002)	200 705		200 705
CNS money obligation payable	交收應收賬 持續淨額	609,368	(328,663)	280,705	_	280,705
, , ,	交收應付賬	(328,663)	328,663	_	_	-
As at 31 December 2017	於二零一七年 十二月三十一日					
CNS money obligation receivable	持續淨額 交收應收賬	895,209	(895,209)	-	-	-
CNS money obligation payable	持續淨額 交收應付賬	(1,074,870)	895,209	(179,661)	_	(179,661)

The "net amounts of financial liabilities reflected in the financial statements", as set out above, is included in "accounts receivable and accounts payable arising from brokerage — the Stock Exchange and other clearing houses" in notes 18 and 24 to the financial statements, respectively.

上文所載的「於財務報表反映的金融資產淨額」分別包括在財務報表附註18及24的「經紀產生的應收款項及應付款項 - 聯交所及其他結算所 |。

31 December 2018 二零一八年十二月三十一日

44. Statement of financial position of the Company

Information about the statement of financial position of the Company at the end of the reporting period is as follows:

44. 本公司財務狀況表

有關本公司於報告期末的財務狀況 表的資料如下:

		2018 二零一八年 HK\$'000 千港元	2017 二零一七年 HK\$'000 千港元
Non-current assets	非流動資產		
Investments in subsidiaries	投資附屬公司	7,690,956	7,632,698
Deferred tax assets		1	_
Current assets Prepayments, deposits and	流動資產 預付款項、按金及	7,690,957	7,632,698
other receivables	其他應收款項	13,311	9,338
Amount due from subsidiaries	應收附屬公司款項	3,695,933	9,411,545
Cash and cash equivalents	現金及現金等價物	6,606	40,596
Total current assets	流動資產總額	3,715,850	9,461,479
Current liabilities	流動負債		
Accounts payable	應付税項	(26)	_
Accrued liabilities	應付款項	(35,342)	(17,991)
Debt securities in issue	應計負債	(2,694,443)	(8,304,424)
 At amortised cost 	- 按攤銷成本	(2,577,411)	(5,301,400)
 Designated at fair value through 	- 指定按公平值		
profit or loss	計入損益	(117,032)	(3,003,024)
Tax payable	應付税項	(3,480)	
Total current liabilities	流動負債總額	(2,733,291)	(8,322,415)
Net current assets	流動資產淨值	982,559	1,139,064
Total assets less current liabilities and net assets	總資產減流動負債及 資產淨值	8,673,516	8,771,762

31 December 2018 二零一八年十二月三十一日

44. Statement of financial position of the Company 44. 本公司財務狀況表(續) (continued)

		2018 二零一八年 HK\$'000 千港元	2017 二零一七年 HK\$'000 千港元
Equity	權益		
Share capital	股本	8,116,887	6,115,076
Share-based compensation reserve	以股份為基礎補償儲備	66,186	64,973
Share option reserve (Note)	- 購股權儲備(附註)	37,816	40,769
Share award reserve (Note)	- 股份獎勵儲備(附註)	28,370	24,204
Shares held under the share award scheme	股份獎勵計劃項下持有的		
(Note)	股份(附註)	(142,051)	(181,281)
Retained profits (Note)	保留溢利(附註)	281,710	426,200
Equity attributable to holders of ordinary shares	普通股持有人應佔權益	8,322,372	6,424,968
Equity attributable to holders of other equity	其他權益工具持有人		
instrument	應佔權益	350,784	2,346,794
Total equity	權益總額	8,673,516	8,771,762

Dr. YIM Fung 閻峰博士 Director 董事 Mr. LI Guangjie 李光杰先生 Director 董事

31 December 2018 二零一八年十二月三十一日

44. Statement of financial position of the Company 44. 本公司財務狀況表(續)

(COITITIACA)

Note: 附註:

A summary of the Company's reserves is as follows: 本公司儲備概要如下:

		Share option reserve	Share award reserve	Share held under the share award scheme 股份獎勵	Retained profits	Total
		購股權 儲備 HK\$'000 千港元	股份獎勵 儲備 HK\$'000 千港元	計劃項下 持有的股份 HK\$'000 千港元	保留溢利 HK\$'000 千港元	總計 HK\$'000 千港元
As at 1 January 2017	於二零一七年	40.000	40.020	(24.4.222)	214.000	100 447
HKFRS 9 adjustment on retained earnings	一月一日 根據香港財務報告 準則第9號對保	48,266	40,636	(214,323)	314,868	189,447
Total comprehensive income for	留溢利的調整 年內全面收益	_	_	_	(40)	(40)
the year	總額	_	_	-	863,147	863,147
Perpetual securities distribution Recognition of equity-settled share-based payments (Notes 32 and 33)	永續證券分派 確認以權益 計算以股份為 基礎的付款 (附註32及33)	7,611	70,801	_	(105,162)	(105,162) 78,412
Purchases of shares held under the share award scheme	購買根據股份獎勵 計劃持有的股份	7,0	7 6 7 6 6 7 .			
(Notes 33 and 34) Vesting of shares for the share award scheme (Notes	(附註33及34) 股份獎勵 計劃歸屬股份	-	_	(72,786)	_	(72,786)
33 and 34) Shares issued upon exercise of share options under the share	(附註33及34) 購股權計劃項下 行使購股權而	-	(87,233)	105,828	(23,430)	(4,835)
option scheme (Note 32)	發行的股份 (附註32)	(15,108)	_	_	_	(15,108)
Final dividend paid for 2016 (Note 10)	支付二零一六年 末期股息				((55)
Interim dividend paid for 2017 (Note 10)	(附註10) 支付二零一七年 中期股息	_	_	_	(311,380)	(311,380)
וטו בטוז (וזטנכ וט)	(附註10)	_	_	_	(311,803)	(311,803)

31 December 2018 二零一八年十二月三十一日

44. Statement of financial position of the Company 44. 本公司財務狀況表(續) (continued)

Note: (continued) 附註:(續)

		Share option reserve	Share award reserve	Share held under the share award scheme 股份獎勵	Retained profits	Total
		購股權 儲備 HK\$'000 千港元	股份獎勵 儲備 HK\$'000 千港元	計劃項下 持有的股份 HK\$'000 千港元	保留溢利 HK\$'000 千港元	總計 HK\$'000 千港元
At 31 December 2017 and 1 January 2018	於二零一七年 十二月三十一日 及二零一八年					
Total comprehensive income	一月一日 年內全面收益	40,769	24,204	(181,281)	426,200	309,892
for the year	總額	_	_	_	528,849	528,849
Perpetual securities distribution Recognition of equity-settled share-based payments (Notes 32 and 33)	永續證券分派 確認以權益 計算以股份為 基礎的付款	-	-	-	(51,816)	(51,816)
	(附註32及33)	5,297	69,471	_	_	74,768
Purchases of shares held under the share award scheme	購買根據股份獎勵 計劃持有的股份	5,251		()		
(Notes 33 and 34) Vesting of shares for the share award scheme	(附註33及34) 股份獎勵 計劃歸屬股份	_	_	(52,579)	_	(52,579)
(Notes 33 and 34) Shares issued upon exercise of share options under the share	(附註33及34) 購股權計劃項下 行使購股權而	-	(65,305)	91,809	(30,364)	(3,860)
option scheme (Note 32) Transfer of share option	發行的股份 (附註32) 購股權失效而	(3,771)	-	-	-	(3,771)
reserve upon the forfeiture of share options	轉讓購股權儲備	(4,479)	_	_	4,479	_
Final dividend paid for 2017 (Note 10)	支付二零一七年 末期股息 (附註10)	_	_	_	(343,960)	(343,960)
Interim dividend paid for 2018 (Note 10)	支付二零一八年 中期股息					(0.101000)
	(附註10)	_	_	_	(251,678)	(251,678)
At 31 December 2018	於二零一八年 十二月三十一日	37,816	28,370	(142,051)	281,710	205,845



www.gtjai.com







