A New Voyage , A Tech-Driven Venture

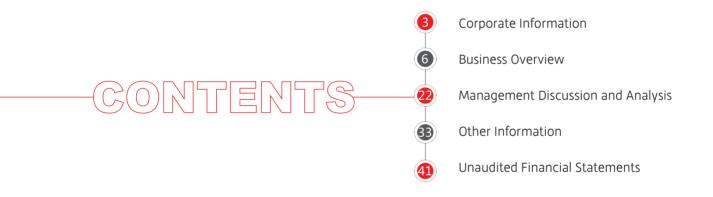


WISON

Wison Engineering Services Co. Ltd.



(Incorporated in the Cayman Islands with limited liability Stock Code: 2236)





Corporate Information

Corporate Information

Board of Directors

Executive Directors

Ms. Rong Wei *(Chief Executive Officer)* Mr. Zhou Hongliang Mr. Li Zhiyong Mr. Dong Hua

Independent Non-executive Directors

Mr. Lawrence Lee Mr. Feng Guohua Mr. Tang Shisheng

Audit Committee

Mr. Lawrence Lee (Chairman) Mr. Feng Guohua Mr. Tang Shisheng

Nomination Committee

Mr. Tang Shisheng *(Chairman)* Mr. Feng Guohua Mr. Lawrence Lee

Remuneration Committee

Mr. Feng Guohua (*Chairman*) Mr. Lawrence Lee Mr. Tang Shisheng

Global Headquarters, Principal Place of Business and Head Office in the PRC

633 Zhongke Road Zhangjiang Hi-Tech Park Pudong New Area Shanghai 201210 PRC

Principal Share Registrar and Transfer Office

Conyers Trust Company (Cayman) Limited Cricket Square Hutchins Drive P.O. Box 2681 Grand Cayman, KY1-1111 Cayman Islands

Hong Kong Share Registrar

Computershare Hong Kong Investor Services Limited Shops 1712–1716, 17/F, Hopewell Centre 183 Queen's Road East Wan Chai Hong Kong

Company Secretary

Ms. Luk Wai Mei

Authorised Representatives

Mr. Li Zhiyong Ms. Luk Wai Mei

Auditors

Ernst & Young

Principal Banks

China CITIC Bank Corporation Limited Bank of China Limited East West Bancorp, Inc China Merchants Bank Co., Ltd Industrial and Commercial Bank of China Limited Shanghai Pudong Development Bank Co., Ltd

Registered Office

Cricket Square Hutchins Drive P.O. Box 2681 Grand Cayman, KY1-1111 Cayman Islands

Principal Place of Business in Hong Kong

Room 5408 54th Floor Central Plaza 18 Harbour Road Wan Chai Hong Kong

Company's Website

www.wison-engineering.com

Stock Code

2236



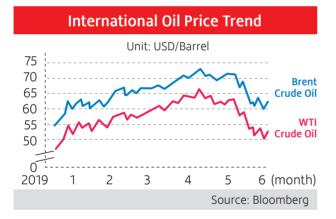
Business Overview

Overall Review

During the first half of 2019, Wison Engineering Services Co. Ltd. (the "Company", together with its subsidiaries, the "Group") adhered to the strategy of "A New Voyage, A New Venture", made full use of the swiftness and flexibility as a private enterprise and responded to market and industry challenges and changes in a timely manner. Meanwhile, the Group further increased its strategic investment in refined project management, digital and modularized value creation, technology research and development and industry chain extension to consolidate its core competitive edges continuously and worked hard towards the target of "new start", aiming to drive the Group to become a domestically leading and internationally recognized energy and chemical technology engineering comprehensive solutions provider.

Since 2019, the global economy and energy and chemical market was deeply affected by the geopolitics and global trading relationships. As a result, the overall international chemical market dropped and the domestic chemical market became a key pillar for the expansion of global production capacity. For the six months ended 30 June 2019 (the "Period under Review"), the production capacity and capital expenditure of the domestic chemical products constantly expanded. In particular, investment in the petrochemical and its downstream sectors saw a significant growth, presenting new opportunities for the energy and chemical engineering industry. During the Period under Review, total new contract secured by the Group amounted to approximately RMB11,507.6 million (net of estimated value added tax), representing a substantial year-on-year increase of 282.2%. As at 30 June 2019, the Group's total backlog value was approximately RMB23,149.9 million (net of estimated value added tax), representing an increase of 75.4% compared to the total backlog value as of 31 December 2018.

During the first half of 2019, against the backdrop of increasingly growing trade tension and relatively weakened investment, the economics of some major countries recorded worse-than-expected decrease. As estimated by the World Bank, the global economic growth will ease to 2.6% in 2019. The energy and chemical market performed volatilely. From the beginning of the year to April, the tightening global crude oil supply pushed oil price high in a volatile way. Meanwhile, the extension of production cuts by Organization of the Petroleum Exporting Countries and its alliances ("OPEC+"), the US sanctions against two major oil exporters, Iran and Venezuela, together with the diminishing marginal increment of the US shale oil production and the US crude oil pipeline bottleneck, provided support to the global crude oil price. However, since May, with the rising uncertainty of global economy due to weakened global economy and intensified trade tension, and the market concern over the growth of crude oil demand in the future given the continuous increase of crude oil inventories in America, the oil price dropped significantly at the end of May. The Organization of Petroleum Exporting Countries (OPEC), International Energy Agency (IEA) and U.S. Energy Information Administration (EIA) lowered their outlook for growth of global crude oil demand in 2019 respectively.



Market Environment

During the Period under Review, the continuously increasing macroeconomic uncertainties around the world disturbed market confidence in the chemical industry, though with distinct regional difference. In Asia, with emerging economies represented by China and India still leading the global economic growth, Asian market remains the major growth momentum of the global chemical industry. In particular, China, with the world's largest energy and chemical terminal consumer market, basic chemicals and downstream chemicals sectors still have a large selfsupply shortage. Despite the influence of external environment on current market, China will remain the leader of global demand growth in the medium and long term.

For overseas market, in the first half of 2019, under the influence of factors such as trade tension, Brexit, geopolitics, fluctuation in oil prices and exchange rates and consumption slowdown in major economies, it is increasing uncertain whether the global economy will slide and global chemical product demand is expected to slow down. However, individual markets still boast their regional advantages. The US chemical industry has benefitted from shale gas development. With abundant reserve and low cost, the shale gas development has attracted a large amount of new investments into the US, driving the increase in the exports of major shale gas-related chemicals. With rich oil and gas resources, the Middle East continues to further develop the chemical industry chain, increases investment in the downstream chemical market and improves the value-in-use of crude oil in order to reduce the reliance on crude oil mining and export. thus generating many market opportunities for refining and chemical industry as well as the construction, capacity expansion and transformation and technological transformation of the extended downstream chemical engineering. The Southeast Asia is likely to become the next global economic growth engine, where the demand for petrochemical products will keep increasing in the future. Africa, capitalizing on its large population and abundant resources, has broad market prospect and considerable growth potential in the engineering market of energy infrastructure, chemical fertilizers and downstream chemical products.

Business Overview

The Group pays close attention to the changes in the core international markets. With its competitive advantages such as acute market insight, extensive experience in overseas project management and execution, capability to respond swiftly and flexible operation mechanism, the Group focuses on the opportunities for energy and chemical infrastructure projects such as refinery, petrochemical, LNG and power generation in different regions, as well as continuing to establish its presence in key international regions and markets. At the same time, the Group will continue to proactively respond to China's "Belt and Road" initiative and help improve the infrastructure in the countries and regions along the aforesaid initiative, deepening the resource utilization, promoting the development of local living standard and economy, fueling the export of domestic manufacturing capacity and improving the competitive edge and influence of Made-in-China in international market, so as to support mutual benefits among the "Belt and Road" regions and countries, their people and domestic energy and chemical eco-chain.

For domestic market, in the first half of 2019, the capital expenditure remained high, especially in large-scale refinery-petrochemical integration projects. Benefited from supportive policies, investment and production capacity expansion have substantially exceeded the industrial average. Several major domestic private refinerypetrochemical integration projects have been successively completed and put into operation or have started material preparation. This round of refinery-petrochemical integration competition has accelerated the exit pace of domestic medium and small-sized refineries with lagged production capacity, bringing a positive impact on the restructuring of planning refineries as well as industrial structure optimization. On 30 June 2019, the National Development and Reform Commission (NDRC) and the Ministry of Commerce issued the Special Administrative Measures for Foreign Investment Access (Negative List) (2019 Edition), which further relaxes foreign investment in areas such as oil and gas exploration and development and urban gas. This, coupled with a combination of a series of implemented supportive policies of lifting the crude oil import restrictions on private enterprises, expenditure and tax reduction and mixed ownership, further encouraged foreign and private capital to enter domestic oil and gas field, In addition, enterprises originally engaged in nonchemical industries are also well-positioned to become a new force in the domestic energy and chemical industry. Besides, with the further development of raw materials and technologies, different types of customers may need different technologies and services, therefore, an engineering company must be capable of providing integrated comprehensive service solutions ranging from initial consultation, park planning, product chain planning and process planning to design, purchase, construction management, equipment startup and operating services and financing based on the request from different customers, which is a new challenge and also a new opportunity for an energy and chemical engineering company.

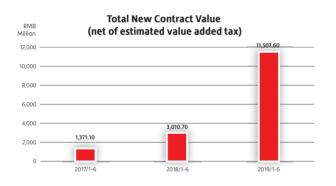
On the other hand, as the rebound of operating rate of refined chemical industry from the fourth quarter of 2018 to the beginning of 2019, the investment in the industry intensifies. However, due to a series of industrial safety accidents such as an accident occurring in Xiangshui Park, Yancheng in the first half of the year, Chinese government at various levels and parks have tightened safety production and supervision and carried out a re-review of chemical projects under production and under construction and tightened the review on new investment projects phase by phase. Therefore, the growth of capital expenditure of the refined chemical industry slid. Nevertheless, with more stringent safety supervision and monitoring, enterprises with hidden production risks and disorderly management have gradually been controlled, thereby actively promoting quality industrial development. Overall, the supply and demand position at the downstream of the refined chemical industry is better than that of the upper stream, the profit margin is expected to improve and there are still adequate ability and willingness to expand in the industry.

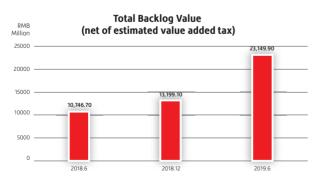
Financial Highlights

During the Period under Review, revenue of the Group amounted to approximately RMB1,611.2 million (for the six months ended 30 June 2018: approximately RMB1,254.7 million), representing a year-on-year increase of 28.4%. Such increase in

revenue was mainly because during the Period under Review, the Group's petrochemical EPC projects in China and overseas, including the United States and Middle East, went smoothly and thus contributing more revenue to the Group. The gross profit amounted to approximately RMB226.2 million (for the six months ended 30 June 2018: approximately RMB203.6 million), representing a year-on-year increase of 11.1%. During the Period under Review, the Group recorded a net profit of approximately RMB11.5 million (for the six months ended 30 June 2018: approximately RMB12.0 million), representing a year-on-year decrease of 3.6%. The decrease in net profit was mainly because the Group faced relatively fierce market competition for its petrochemical engineering EPC projects and hence a relatively low gross profit margin from such projects as well as the Group's increase in capital expenditure in order to expand overseas market. Profit attributable to owners of the parent amounted to approximately RMB11.5 million (for the six months ended 30 June 2018: approximately RMB8.3 million), representing a year-on-year increase of 38.7%. The increase in profit attributable to owners of the parent was mainly because the Group has completed the acquisition of 25% interest in Wison Engineering Ltd., a subsidiary of the Group, in the second half of 2018. Upon the completion of the transaction, the Group owns 100% interest in Wison Engineering Ltd., resulting in an increase in profit attributable to owners of the parent.

During the Period under Review, the Group's total new contract value amounted to approximately RMB11,507.6 million (for the six months ended 30 June 2018: RMB3,010.7 million) (net of estimated value added tax, same hereinafter), representing a vear-on-year increase of 282.2%, of which EPC accounted for 99.4%. For breakdown by operating industries of our clients, petrochemicals business, oil refinery business and coal-to-chemicals business accounted for 30.5%, 54.7% and 11.0%, respectively. During the Period under Review, the total backlog value (net of estimated value added tax, same hereinafter) was approximately RMB23,149.9 million, representing an increase of 75.4% as compared to the total backlog value as of 31 December 2018 of approximately RMB13,199.1 million.





Business and Operations Review

Domestic Markets:

During the Period under Review, with the increasing domestic consumption and the strengthening of environmental protection regulations in China and large-scale integration plant projects successively put into operation, domestic chemical industry continued to expand its capacity and fixed assets investments in the industry continued to increase. In particular, investment in bulk basic chemical raw materials and fine chemicals markets remained strong. The development of large private petrochemical enterprises has injected new development vitality into the industry. By fully leveraging market opportunities, the Group has been continuously improving project execution and management quality and identifying new customers. During the Period under Review, the Group secured a total of 33 new domestic projects, of which 6 are EPC projects, with a total contract value of approximately RMB11,086.0 million. The Group's performance in domestic market is highly recognized and significant progress has been made in several key domestic projects.



The Group successfully delivered nine 200kta cracking furnace modules to Zhejiang Petrochemical

Ethylene plant project for Zhejiang Petrochemical highlighted its modularized design and manufacturing capability: On 28 May 2019, the Group entered into an EPC contract with Zhejiang Petrochemical Co., Ltd. (浙江石油化工有限公司) ("Zhejiang Petrochemical") for 1,400kta ethylene plant, with a contract value of approximately RMB2.48 billion. Capitalizing on its modularized design, manufacturing and project management experience as well as global procurement ability, the Group is responsible for project equipment and material procurement, project construction services as well as assisting Zhejiang Petrochemical in commissioning and start-up. The ethylene plant project is one of the main projects under the 40,000 kta integrated refining and petrochemical project developed by Zhejiang Petrochemical and marks another cooperation between the Group and Zhejiang Petrochemical since the nine 200kta cracking furnace module project of the Phase I Zhejiang Petrochemical project, which has fully evidenced Zhejiang Petrochemical's high recognition on the Group. In the Phase I Zhejiang Petrochemical project, the Group successfully delivered nine 200kta cracking furnace modules through modularized manufacturing in 8 months, which is the largest single cracking furnace module in the world in terms of modularized construction and overall

transportation, thereby ensuring the successful

operation of the project, laying a solid foundation for

this cooperation and highlighting the Group's

excellent capability in the field of ethylene.

The Group applied a combined technology of MTO and butadiene for the first time

Nanjing Chengzhi Yongqing MTO plant of the MTO Project has started successfully: The MTO plant of the 600kta MTO project by Nanjing Chengzhi Yongqing Energy Technology Co., Ltd (南京誠志永清 能源科技有限公司) ("Nanjing Chengzhi Yongging") licensed by the Group under EPC completed its delivery on 8 May 2019 and has started successfully on 28 June 2019 to produce on-spec ethylene and propene products. The MTO plant utilizes integrated technologies which combine Honeywell UOP's MTO reaction technology and the Group's olefin separation technology — "Pre-cutting + Oil Absorption", which is a leading technology of MTO olefin separation. Meanwhile, the Group also delivered a 100kta butadiene plant to Nanjing Chengzhi Yongqing, which adopted the Group's selfdeveloped and first large commercially applied Butene Oxidation and Dehydrogenation Reaction Technology. In addition, the project marks the first time that the Group applied a combined technology of MTO and butadiene, which is currently the best application for MTO. The successful delivery has again proved the Group's comprehensive strength in MTO projects and it also marks a key milestone for the Group in the expansion of MTO market.

Business Overview

Fujian ShenYuan's Coal-to-Hydrogen and Synthetic Ammonia Project set a new benchmark for safe environmental protection: the Group has entered into an EPC contract with Fujian ShenYuan New Materials Co., Ltd (福建申遠新材料有限公司) ("Fujian ShenYuan") for the construction of 75,000 Nm³/h coal-to-hydrogen plant and 300 kta synthetic ammonia plant, with a contract sum of approximately RMB1.4 billion. The Group is responsible for engineering management, basic design and detailed design of the project, supply of equipment and materials, construction and construction management as well as instructing the commissioning and start-up. Currently, the on-site survey of the project is in progress, laying a key foundation for subsequent scheduled works. The Coal-to-Hydrogen and Synthetic Ammonia Project, which is a key part of the second phase of the 400 kta integrated polyamide project of Fujian ShenYuan, will achieve integration of upstream and downstream in the world's largest production base of caprolactam as well as increase in production capacity after completion of construction, thereby becoming a new industrial benchmark that is safe, reliable, energy-saving and environmentally-friendly and also marking another breakthrough of the Group in new material application as well as a significant strategic presence for the Group to deepen its expansion in South China market.

The sludge pyrolysis gasification pilot plant in Zhengzhou has made new breakthroughs in **municipal environmental protection**: the Group has been awarded an EPC contract by Zhengzhou Gewo Environmental Protection Development Co., Ltd. (鄭 州市格沃環保開發有限公司) for a sludge pyrolysis gasification pilot plant with daily production capacity of 100 tons. The project is the Group's first EPC project in the civic industry. Capitalizing on its own advantage in technological research and development, procurement capability and project management, the Group will provide quality solutions for municipal works and environmental protection projects. The project has made a substantial progress for the Group's business in the municipal environmental protection field and lays an important foundation for the cross-sector and diversified development of the Group's service sectors.

International Markets:

During the Period under Review, the international political situation and the global economic instability have cast more uncertainties over the international energy market and affected global crude oil supply pattern, causing substantial fluctuations in oil prices and chemical product prices, further highlighting the importance of North America and the Middle East in the international energy and chemical market. By upholding the strategy of full internationalization and through nearly ten years of cultivation in the international market, the Group has established a comprehensive international marketing, project execution and management team to swiftly and effectively respond to market demand and changes. During the Period under Review, the Group secured new overseas contracts for 6 projects in total with aggregate contract value of approximately RMB421.7 million, mainly located in North America and the Middle East.

The Middle East: The Middle East is the most competitive developed market in the global energy and chemical engineering industry, and also the most important area in the Group's globalization strategy. With its outstanding capabilities in project execution, engineering quality and safety management, and resource integration in the Middle East, the Group has delivered many projects in the Middle East and achieved excellent performance and has therefore established a premium brand image and reputation.



The Group has delivered many projects in the Middle East

During the Period under Review, the Group officially collaborated with Kellogg Brown & Root (KBR) to jointly provide services for Train 2 of Saudi Aramco Total Refining and Petrochemical Company (SATORP)'s Refinery Debottlenecking Project in Jubail, which is located in the east coast of Saudi Arabia. The project is expected to increase the refinery's production capacity by 15% once delivered in August 2020, which may become a typical case of "value creation by integrating technology with engineering" in the global energy engineering industry. SATORP is a joint venture between Saudi Aramco and Total. The project enables the Group to further deepen its cooperation with KBR in global energy sector as well as achieve the first breakthrough of the Company in conducting EPC projects for Saudi Aramco.

North America: North America is another major area for the Group's globalization strategy. In view of issues such as high labour cost and strict control over engineering progress in North American market, the Group vigorously developed modularized production which, through modularized factory prefabrication, assembly and integrated delivery, has greatly reduced the cost of, among others, labour and material procurement for North America investment projects and significantly shortened the construction cycle and thus enhance the economic efficiency of the project. The modularized production has raised the competitiveness of the Group in the United States market and has set a new industry benchmark for the Chinese engineering enterprises.

During the Period under Review, the Group has successfully delivered nine large process modules to its petrochemical EPC project site in Texas, the United States, through roll-on-roll-off operation. These modules weigh 3,200 tons in total, among which the single largest module measures 41 meters long, 15 meters wide and 20 meters high. This is the largest module unit completed by the Group in its North America EPC projects so far. For the first time, the Group utilized the self-propelled deck barge to carry out trans-ocean transportation of modules, which again proves the Group's capability in managing design, procurement, construction and transportation for the modular EPC project throughout the whole process and bringing the optimum and most cost-effective solution for our clients. In addition, the Group has successively been awarded polypropylene modularized EPC projects in Texas, the United States, and the polypropylene Front End Engineering Design (FEED) project in Louisiana, laying a foundation for winning the next phase of EPC projects.



The large process modules were delivered to the project site in the United States

Other regions: In addition to the key markets such as the Middle East and North America, the Group is determined to fully implement the internationalization strategy and will continue to strengthen the strategic investment in global marketing layout. More than ten branches have been established in the countries in the Commonwealth of Independent States, Southeast Asia and Africa as well as countries along the "Belt and Road" initiative. The successful experience in the Middle East and North America allows the Group to win several preliminary projects in the other overseas regions and is expected to achieve substantial breakthroughs in these areas.

Technology Research and Development

2019 marks a new round of deepening innovation and development for enterprises. By continuing to adhere to the objectives of "improving people's livelihood with innovative technology", the Group focused on and seized the world's ground-breaking, cutting edge technologies and moved forward by upholding the philosophy of being green, lowcarbon and energy-saving. During the Period under Review, remarkable new intellectual property rights achievements have been made by the Group with 15 new patents, 3 new licensed patents and 5 new software copyright registrations.

Following the establishment of post-doctoral research center upon approval from the Ministry of Human Resources and Social Security of the PRC in 2018, the Group will formulate strategies from a high starting point and implement measures with high standards. During the Period under Review, the Group entered into an agreement with East China University of Science and Technology, pursuant to which both parties would work closely together in aspects such as introduction of post-doctoral talents, teambuilding, co-development of production and learning, establishment of systems, etc..

During the Period under Review, by continuing to lay out and deepen the strategy for low-carbon development of global energy, the Group proactively promoted the implementation of the national key research and development plan of "new technology of glycol by synthesizing ethylene carbonate and hydrogen with cogeneration of methanol", the research and development of which is progressing steadily on schedule. Meanwhile, the pilot plant of the DME-based ethanol technology, developed by the Group, has successfully completed its first phase of test study, which marks a solid step for the Group in coal-to-chemicals industry chain expansion and ethylene raw materials diversified development. Subsequently, the Group will actively carry out the second phase of test study to complete its pilot test and form a set of technology, so that its coal-tochemicals enterprises will be able to achieve differentiated and efficient development by intensifying the downstream extension of the industry chain and industrial upgrading.

During the Period under Review, Nanjing Chengzhi Yongqing Energy Technology Co., Ltd.'s MTO plant of the 600kta MTO project, licensed by the Group, started up successfully and produced polymer grade ethylene and propene products. As a leading technology of MTO olefin separation, this set of plant marks the 11th successful commercial application of the Group's MTO separation technology. The successful commencement of operation has again highlighted the Group's comprehensive strength in MTO technology research and development.

Digitalization

During the Period under Review, the Group strengthened R&D and the application of digitalization and smart technology. Upholding the principle of "enhance the digitalization capacity of Wison and support the One Core and Two Wings strategy", the Group gradually developed its "Smart Project" and "Intelligent Factory" by digitalizing processes such as EPC and project management. The Group's industry-leading technology in smart project and intelligent factory is capable of meeting the service demand for digitization from domestic and overseas customers.



The Group achieved digital delivery in various projects

In terms of Smart Project, the Group will digitalize its design processes, especially processes such as crossdisciplinary data transmission, transmission of modified data and consistency check for crossdisciplinary data etc., which will be replaced by computer procedures and hence realise automatic completion. During the Period under Review, the Group has improved its contents and depth of automatic completion, which has been successfully verified by Yantai Wanhua million-ton ethylene design project. In addition, in the procurement, construction and project management process, the Group will comprehensively improve digitalization to further enhance its internal management, project execution capability and overall competitiveness.

Intelligent Factory can be achieved for customers through digital delivery. EPC projects undertaken by the Group in recent years, such as Saudi Basic Industries Corporation (SABIC) and Abu Dhabi Oil Refining Company (TAKREER) in the Middle East, have all achieved digital delivery. Furthermore, the Group has established a joint laboratory of intelligent factory with Honeywell to carry out preliminary research for building a world-class intelligent factory. Currently, the parties are preparing "Overall Plan for Intelligent Factory", among other things, and are also preparing for building real-time optimization (RTO) and Digital Twin.

Modularization

Modular prefabrication, assembly and integrated delivery can effectively overcome the constraints of construction site, significantly shorten construction period and increase work efficiency, which is conducive to the Group's expansion into overseas markets and is also one of the Group's core strategies. The Group has established a dedicated international, cross-functional and multi-disciplinary modular design and execution team with experience in design, execution and management of leading projects in the industry. During the Period under Review, the team not only completed the design and delivery of several modular projects in overseas markets and China, but also prepared and optimized the modular execution and guidelines on modular design, with an aim to enhancing the overall strength of the modular integrated solutions, thereby solidifying the foundation for the Company's modular business. We are also committed to setting a standard and benchmark in the industry.

The module construction base of Wison Offshore & Marine provides the Company with the capabilities of module feasibility studies, basic design, detailed design and construction for medium-and large-scale land facility. Combining with its sea and land transport and lifting design, the Group has integrated capabilities of module design, construction and delivery, thereby establishing its leading competitiveness in both the domestic and international energy and chemical engineering market. During the Period under Review, three projects in the United States are among the completed and delivered modular projects of the Group.



The Group has integrated capabilities of module design, construction and delivery

Awards and New Qualifications

During the Period under Review, in view of its quality and efficient services, the Group received recognition from its customers, the peers in the industry and regulatory authorities, and was awarded with numerous awards. A number of SABIC projects undertaken by the Group was awarded the "2018 Outstanding Supplier (2018年度優秀供應商)" award by SABIC in recognition of its quality and timely delivery. Nanjing Chengzhi MTO and Butadiene Project completed delivery with "zero accident, zero pollution and zero complaint", and was awarded the "2018 Zero Safety Accident & 2.82 Million Safe Working Hours Award (2018年度無安全事故282萬安 全人工時獎)" by Nanjing Chengzhi Yongqing Energy Technology Co., Ltd (南京誠志永清能源科技有限公 司).



Nanjing Chengzhi MTO and Butadiene Project was awarded the "2.82 Million Safe Working Hours Award (282萬安全人工時獎)"

In addition, government authorities also acknowledged the development and contribution of the Group. The Group was accredited as "2018 Pudong New Area Outstanding Economic Contribution Enterprise (2018年度浦東新區經濟突出 貢獻企業)" and "Pudong New Area Corporate Social Responsibility Compliance Enterprise (浦東新區企業 社會責任達標企業)" by the People's Government of Shanghai Pudong New Area and Pudong New Area Joint Office of the Corporate Social Responsibility System (浦東新區建立企業社會責任體系聯席會議辦 公室), respectively, which fully reflected that the Group attached great importance to its social responsibility while expanding its business with a view to achieving sustainable development of both the enterprise and the society.

Talent Program

Targeting the rapid development of its business in 2019, the Group continued to introduce new talents based on market and customer demand to improve internal management, thereby achieving a quick response to customers' needs and satisfying the demand of human resources for new project orders. In the first half of 2019, the Group has employed a total of 339 new employees.

During the period, aligning with the Group's strategy of creating a product technology center as a hub of talent pool and achieving breakthroughs in product technological development, the Group was successfully approved by the Ministry of Human Resources and Social Security of the PRC to establish the corporate post-doctoral center of the Group, which provides a greater platform and condition for attracting more high-end technical talents in the future. Meanwhile, the Group optimized and expanded its international and domestic marketing teams, improved the marketing area layout and constantly enhanced the Group's overall organizational skills of market expansion and customer relationship by developing a management system for the major customers around the world.

Regarding internal structure development, the Group conducted review for key personnel and developed an incentive mechanism accordingly in order to enhance its operating efficiency. The Company focused on and stepped up its efforts in enhancing the leadership of middle and senior management and cultivating a design team, as well as developing a talent team for large-scale international project management, with a view to developing an enthusiastic core team with high efficiency. The Company adhered to the principle of integrity and pragmatism when formulating its human resources strategies, at the same time striving to cultivate innovative culture in the Company and enhancing the operating efficiency and management level.

Outlook

Looking forward to the second half of 2019, under the shock of counter-globalization, there will still be numerous uncertainties and greater challenges in the global energy market. The capital expenditure reduced in international chemical industry in general. On the supply side of crude oil, the oil production from "OPEC+" is unlikely to further scale down, and the US shale oil production shall increase orderly at sound cost. On the other hand, additional output in Brazil will bring shock and pressure on the market. While on the demand side of crude oil, the overall demand was weak under the influence of global trade disputes and geopolitics. The chemical industry is also confronted with complex external environment including trade tension, protectionism, exchange rate fluctuation and environmental regulations. Therefore, chemical industry's investment in new projects shall be more focused on the areas reasonably beyond respective competitive edges of individual region, which in turn highlights integration advantages, thus resisting the impact of industrial volatility and maximizing the benefit.

The Group will continue to concentrate on "major battlefields" such as the Middle East, North America, Russia and Southeast Asia while adhering to the core strategy of building on local market and expanding into the international market. Leveraging on its own advantages in terms of modularization, digitalization, project execution, project management and financing capabilities, the Group will consistently enhance its competiveness in overseas markets by enhancing the establishment of overseas marketing team.

Interim Report 2019
Business Overview

In respect of the domestic market, chemical industry of China will become a major contributor to the global chemical industry in the next few years. According to the Special Administrative Measures for Foreign Investment Access (Negative List) (2019 Edition), which officially took effect in July, various investment entities, including foreign companies, Sino-foreign joint ventures and private companies, will play an increasingly crucial role in the domestic energy and chemical industry. Large and mega refinery-petrochemical integration projects located in Bohai Economic Rim, Yangtze River Delta and Pearl River Delta, which are under planning and preliminary operation, will further motivate the transformation and development of domestic energy and chemical industry and will gradually make up for the gap arising from reliance on basic chemicals from external sources. To seize new business opportunities, the Group has established a "Domestic and Overseas Investment Project Team" possessing outstanding domestic and overseas project capability and experience to carry out focused marketing towards target markets and customers.

Based on the development strategy and the changes in the market environment, the Group will closely monitor the investment opportunities that cater to the Group's development strategy to expand into upstream and downstream industry chain by leveraging its own capital and resources. Meanwhile, the Group will also strive to enhance its core competitiveness through self-development and strategic cooperation. The Group will strive to increase the total amount of newly signed contracts to RMB40 billion during the two years of 2019 and 2020 and the target remains unchanged.

Relying on cutting-edge technology to build a technical engineering service enterprise

By adhering to the strategic initiatives of "Promoting development and strengthening business with technologies", the Group will closely track research frontiers and development trends in the global energy and chemical industry and will focus on global cutting-edge technology in the areas of basic chemicals, chemical intermediates, green processes, and low-carbon energy conservation. Through technical cooperation ecosystem, the Group aims at developing a wide range of cooperation in "production, learning and research" based on the principle of "resources and technological complementation" and the concept of mutual benefits. Currently, the increasingly high-pressured and normalized supervision and regulation over environmental protection and safety in the industry will enable innovative chemical technology with low energy consumption, environmental protection and safety and higher value adding to become the core competitive edge of enterprises. The Group will continue to enhance green chemical in the energy and chemical sector, develop and industrialize clean production technology, thereby supporting the industrial transformation and upgrade towards lowcarbon and eco-friendliness. At the same time, leveraging on the opportunities arising from the national strategy regrading the development of emerging industries, the Group increased efforts in developing the technologies of new materials with highly dependent on imports and higher value adding as well as the upstream material bottlenecking technology to form an innovative industrial application platform integrating technology research and development, engineering amplification and investment construction. The Group is committed to developing itself into a leading engineering service enterprise with advanced technologies.

Business Overview

Establish a business ecosystem, diversifying development through expansion along the industry

Looking forward, the petrochemical industry will usher in new subjects, new raw materials, new processes and new regulations, and demonstrate a new development pattern. While implementing the strategic measures of "full internationalization", "optimized management" and "market competition differentiation", the Group will proactively respond to the overall requirements of the national green circular economy, actively carry out industrial investment and operation to effectively expand its principal businesses by leveraging its own strengths and core competency, as well as explore new development opportunities in fields such as environmental protection and civic engineering. Meanwhile, the Group will step up its efforts in the research and development of new functional materials and bottlenecking raw materials, both of which are highly dependent on imports, and establish strong alliance with industry leaders to pursue strategic expansion of complete cycle including new business development, construction and operation. By building the Group into an integrated and unique energy service and operation company with outstanding core advantages, diversified business risks, strong technical strengths and diversified profit sources, the Group will hence be able to realise healthy and sustainable development.

Management Discussion and Analysis

^I Management Discussion and Analysis

Management Discussion and Analysis

Financial Review

Overall Review

The following table sets forth the Condensed Consolidated Statement of Profit or Loss of the Group for the six months ended 30 June 2019 and for the six months ended 30 June 2018:

		For the six months ended 30 June		
	2019	2018		
	RMB'000	RMB'000		
	(Unaudited)	(Unaudited)		
REVENUE	1,611,231	1,254,691		
Cost of sales	(1,385,017)	(1,051,029)		
GROSS PROFIT	226,214	203,662		
Other income and gains	85,585	104,617		
Selling and distribution expenses	(63,352)	(47,319)		
Administrative expenses	(188,299)	(180,166)		
Impairment losses on financial and contract assets	(1,826)	(9,223)		
Other expenses	(16,735)	(9,792)		
Finance costs	(6,359)	(24,381)		
Share of profit or loss of an associate	(69)	218		
PROFIT BEFORE TAX	35,159	37,616		
Income tax	(23,624)	(25,649)		
PROFIT FOR THE PERIOD	11,535	11,967		

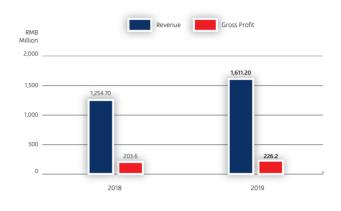
Management Discussion and Analysis

Revenue and Gross Profit

The comprehensive revenue of the Group increased by 28.4%, from RMB1,254.7 million in the six months ended 30 June 2018 to RMB1,611.2 million in six months ended 30 June 2019.

The gross profit of the Group increased by 11.1%, from RMB203.6 million in the six months ended 30 June 2018 to RMB226.2 million in the six months ended 30 June 2019.

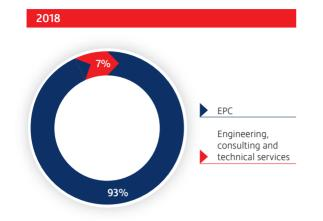
The gross profit margins of the Group in the six months ended 30 June 2018 and 2019 were 16.2% and 14.0%, respectively.

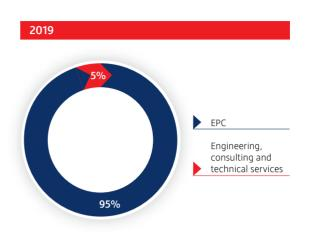


Details of comprehensive revenue and	aross profit breakdown by	v business segments are set out below:

	Segment Six m ended 3	onths	Segment g Six m ended :		profit Six m	nt gross margin onths 80 June
	2019 2018 (RMB million) (Unaudited)		2019 2018 (RMB million) (Unaudited)		2019 (୨	2018 %)
EPC Engineering, consulting and	1,527.2	1,168.6	198.6	181.9	13.0%	15.6%
technical services	84.0	86.1	27.6	21.7	32.9%	25.2%
	1,611.2	1,254.7	226.2	203.6	14.0%	16.2%

Management Discussion and Analysis





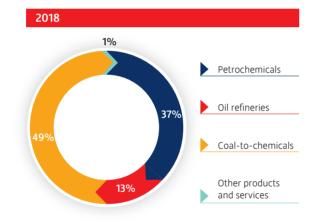
Revenue of EPC increased by 30.7%, from RMB1,168.6 million in the six months ended 30 June 2018 to RMB1,527.2 million in the six months ended 30 June 2019. It was mainly attributable to the smooth progress of the Group's petrochemical projects located in the United States, Middle East and China, all of which bring increased contribution to the revenue in the six months ended 30 June 2019.

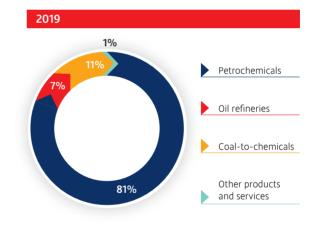
Gross profit margin of EPC decreased from 15.6% in the six months ended 30 June 2018 to 13.0% in the six months ended 30 June 2019. The decrease was mainly because of the increased proportion of revenue derived from petrochemical EPC projects, which have lower gross profit margin in the six months ended 30 June 2019. The lower gross profit margin of petrochemical EPC projects was attributable to the Group's enhanced price competitiveness when expanding into overseas markets. Revenue of Engineering, Consulting and Technical Services decreased by 2.4%, from RMB86.1 million in the six months ended 30 June 2018 to RMB84.0 million in the six months ended 30 June 2019.

Gross profit margin of Engineering, Consulting and Technical Services increased from 25.2% in the six months ended 30 June 2018 to 32.9% in the six months ended 30 June 2019. The increase of gross profit margin of Engineering, Consulting and Technical Services was mainly attributable to the Group's certain catalyst technical services and frontend engineering design services in the six months ended 30 June 2019, which have higher gross profit margin.

Six months ended 30 June						
	2019 2018		Change	Change		
	(RMB million)	(RMB million)	(RMB million)	%		
	(Unaudited)	(Unaudited)				
Petrochemicals	1,303.8	467.3	836.5	179.0%		
Oil refineries	111.8	159.6	(47.8)	(29.9%)		
Coal-to-chemicals	183.6	616.2	(432.6)	(70.2%)		
Other products and services	12.0	11.6	0.4	3.4%		
	1,611.2	1,254.7	356.5	28.4%		

Details of comprehensive revenue breakdown by industries in which our clients operate are set out below:





In petrochemicals, revenue increased by 179.0%, from RMB467.3 million in the six months ended 30 June 2018 to RMB1,303.8 million in the six months ended 30 June 2019. It was mainly attributable to the smooth progress of the Group's petrochemical projects located in the United States, Middle East and China, all of which bring increased contribution to the revenue in the six months ended 30 June 2019. In oil refineries, revenue decreased by 29.9%, from RMB159.6 million in the six months ended 30 June 2018 to RMB111.8 million in the six months ended 30 June 2019. The decrease was mainly due to the fact that the oil refinery projects newly secured by the Group in the first half of 2019 had not yet entered into principal construction phase, resulting in the decrease in recognizable revenue.

Wison Engineering Services Co. Ltd.

In coal-to-chemicals, revenue decreased by 70.2%, from RMB616.2 million in the six months ended 30 June 2018 to RMB183.6 million in the six months ended 30 June 2019. The decrease was mainly due to the fact that the coal-to-chemicals projects of the Group from prior years had entered into the completion stage, while the construction of coal-tochemicals projects newly secured in the second half of 2018 had not yet commenced.

In other products and services, revenue increased by 3.4%, from RMB11.6 million in the six months ended 30 June 2018 to RMB12.0 million in the six months ended 30 June 2019.

Other Income and Gains

Other income and gains decreased by 18.2%, from RMB104.6 million in the six months ended 30 June 2018 to RMB85.6 million in the six months ended 30 June 2019. Interest income decreased by RMB3.8 million, rental income increased by RMB19.5 million, government grants increased by RMB6.3 million. The overall decrease in other income and gains was mainly attributed to the recognition of gains on disposal of a subsidiary and exchange gains in the six months ended 30 June 2018.

Selling and Distribution Expenses

Selling and distribution expenses increased by 34.0%, from RMB47.3 million in the six months ended 30 June 2018 to RMB63.4 million in the six months ended 30 June 2019. The increase was mainly because the Group has increased preliminary expenditure in order to expand domestic and foreign markets.

Administrative Expenses

Administrative expenses increased by 4.5%, from RMB180.2 million in the six months ended 30 June 2018 to RMB188.3 million in the six months ended 30 June 2019. Administrative expenses increased due to the increased staff costs during the six months ended 30 June 2019 resulting from the increase in technical and project execution professionals employed by the Group for its existing projects and new projects expected to be entered into by the Group.

Other Expenses

Other expenses increased by 70.4%, from RMB9.8 million in the six months ended 30 June 2018 to RMB16.7 million in the six months ended 30 June 2019, which is mainly attributable to the increase in the Group's rental costs.

Finance Costs

Finance costs decreased by 73.8%, from RMB24.4 million in the six months ended 30 June 2018 to RMB6.4 million in the six months ended 30 June 2019. Interest on bank loans decreased by RMB0.8 million and interest on discounted bills decreased by RMB17.4 million. The decrease in interest on discounted bills was primarily due to the expiration of the financing arrangement for certain projects and corresponding interest on discounted bills was no larger recognised.

Income Tax

Income tax decreased by 7.8%, from RMB25.6 million in the six months ended 30 June 2018 to RMB23.6 million in the six months ended 30 June 2019.

Profit for the Period

Profit for the period decreased by 3.6%, from RMB12.0 million in the six months ended 30 June 2018 to RMB11.5 million in the six months ended 30 June 2019, which was basically the same as that in the six months ended 30 June 2018.

Trade and Bills Receivables

The Group's trading terms with its customers are mainly on credit where payment in advance is normally required. Trade receivables are non-interest-bearing and on credit terms of a period of 30 days or the respective contracts' retention period. The Group's total trade and bills receivables decreased by approximately 14.9%, from RMB1,519.1 million as at 31 December 2018 to RMB1,292.7 million as at 30 June 2019.

Financial Resources, Liquidity and Capital Structure

As at 30 June 2019, the Group's cash and bank balances amounted to RMB563.3 million, representing approximately 14.5% of the Group's current assets (As at 31 December 2018: RMB932.1 million, representing approximately 20.2% of the Group's current assets).

The major items of the Condensed Consolidated Statement of Cash Flows of the Group are set out below:

	Six months ended 30 June		
	2019 20		
	RMB'million RMB'mi		
	(Unaudited) (Unaudi		
Net cash flows from operating activities	(116.5)	(197.7)	
Net cash flows from investing activities	(202.0)	48.7	
Net cash flows from financing activities	(50.9)	(160.0)	

As at 30 June 2019, the Group's pledged and unpledged cash and bank balances mainly included the following amounts:

	30 June 2019 (Million)	31 December 2018 (Million)
Hong Kong Dollar	2.6	8.0
US Dollar	88.1	125.3
Renminbi	871.0	956.8
Saudi Riyal	16.4	9.3
Euro	3.4	2.5
UAE Dirham	0.5	0.4
South African Rand	21.5	27.7

The Asset-Liability Ratio of the Group, which was derived by dividing average total liabilities by average total assets, is set out below. The Asset-Liability Ratio of the Group has exhibited a downward trend, which is mainly attributable to the Group's strict control in liability level.

	31 December	31 December	31 December	31 December	30 June
	2015	2016	2017	2018	2019
Asset-Liability Ratio	78.5%	74.8%	70.5%	69.2%	68.2%

Interest-bearing bank and other borrowings of the Group as at 30 June 2019 and 31 December 2018 are set out in the table below. The short-term bank borrowings of the Group accounted for 100% of the total bank borrowings (31 December 2018: 100%).

	30 June 2019 (RMB million)	31 December 2018 (RMB million)
Current		
Bank loans repayable within one year		
— secured	196.6	245.9
— unsecured	-	-
	196.6	245.9

Bank loans were denominated in RMB and USD as at 31 December 2018, while bank loans were denominated in RMB as at 30 June 2019. As at 30 June 2019, bank borrowings amounting to RMB6,593,000 (31 December 2018: RMB62,000,000) bore interest at fixed rates.

The effective interest rates of the Group's bank and other borrowings ranged as follows:

Six months ended 30 June 2019	4.79% to 5.44%
Year ended 31 December 2018	3.87% to 5.44%

	On demand	Less than 3 months	3 to 12 months (RMB million)	1 to 5 years	Total
30 June 2019 Interest-bearing bank and other borrowings	_	9.0	192.7	_	201.7
31 December 2018 Interest-bearing bank and other borrowings	_	188.3	62.8	_	251.1

The maturity profile of interest-bearing bank and other borrowings as at 30 June 2019 and 31 December 2018, based on contractual undiscounted payments, is as follows.

The Group meets its working capital and other capital requirements principally with cash generated from its operations and borrowings. The Group adopts a cautious approach for its treasury function and maintains sufficient working capital to meet its ordinary business needs. For idle funds, the Group will carry out appropriate wealth management measures to improve efficiency in use of funds after assessing investment risks and returns and the quality of available financial products.

Material Acquisitions and Disposals

Reference is made to the discloseable transaction announcement dated 24 May 2019 of the Company. The Company announced in that announcement that on 24 May 2019, the Company (as an investor) entered into the Cornerstone Investment Agreement with CSSC (Hong Kong) Shipping Company Limited ("CSSC", as the issuer), China International Capital Corporation Hong Kong Securities Limited ("CICC", as the Sole Sponsor and one of the Joint Global Coordinators) and CLSA Limited ("CLSA", as one of the Joint Global Coordinators), pursuant to which the Company has agreed to subscribe for shares in CSSC as a cornerstone investor, with an aggregate subscription price (exclusive of the brokerage and the levies in respect of the shares) of approximately HK\$234,000,000. The Company acquired 174,626,000 shares, representing approximately 2.85% of CSSC.

Reference is made to the discloseable transaction announcement dated 6 June 2019 of the Company. The Company announced in that announcement that on 6 June 2019, Wison Engineering Ltd.("Wison Engineering", an indirect wholly-owned subsidiary of the Company) and certain other investors, Shanxi Lu'an Mining (Group) Company Limited (as the existing shareholder of Shanxi Lu'an Chemical Co., Ltd. (山西潞安化工有限公司, "Target Company")) and the Target Company entered into a capital contribution agreement, pursuant to which Wison Engineering agreed to make capital contribution in cash of RMB30,000,000 to the Target Company for a 0.2246% equity interest in the Target Company. The Group is also closely exploring other investment opportunities to complement the Group's strategic development or as additional means of improving returns.

Capital Expenditure

During the six months ended 30 June 2019, the capital expenditure of the Group amounted to RMB12.8 million (six months ended 30 June 2018: RMB13.5 million).

Foreign Exchange Risk Control

The business transactions of the Group are mainly settled in Renminbi and US dollars. The Group is exposed to currency risks in relation to the bank balances denominated in currency other than the functional currencies of the relevant entities. The Group has formulated and strictly adheres to a currency hedging policy against the foreign currency risk. When appropriate, the Group will also consider the use of financial instruments for hedging purpose, including currency forward contracts, to address currency risks.

Contingent Liabilities

During 2018, a sub-contractor of Wison Engineering filed a claim with the Sichuan Province's Higher People's Court against Wison Engineering for additional payment of construction costs and the interest arising from the overdue payment of construction costs of approximately RMB211,316,000.

During 2018, another sub-contractor of Wison Engineering filed a claim with the Sichuan Province's Higher People's Court against Wison Engineering for additional payment of construction costs and the interest arising from the overdue payment of construction costs of approximately RMB132,322,000. During the six months ended 30 June 2019, a customer of Wison Engineering filed a claim with the Sichuan Province's Higher People's Court against Wison Engineering for the compensation of construction procrastination and cost overruns with the total amount of approximately RMB26,796,000.

During the six months ended 30 June 2019, a subcontractor of Wison Engineering has been accused by its own sub-contractor and Wison Engineering has also been named as a defendant to undertake joint liability for the payment of construction costs of approximately RMB45,360,000.

As of the date of this report, Wison Engineering and the first two subcontractors and the customer have completed the first pre-trial evidence exchange in court and cross-examination, and trials are yet to be scheduled. Wison Engineering and the fourth subcontractor are still in the process of first pre-trial evidence exchange and trial is yet to be scheduled. The directors of the Company are of the opinion that, on the basis of the available evidence and having taken legal advice, the claims above are without merits and the possibility for the Group to be subject to additional payment claims is remote. Accordingly, no provision was made with respect to the aforementioned claims as at 30 June 2019.

Asset Security

As at 30 June 2019, no asset of the Group (other than certain bank balances and time deposits) was pledged as security for bank facilities of the Group.

Human Resources

As at 30 June 2019, the Group had 1,594 employees (31 December 2018: 1,439 employees). The Group reviews the salaries and benefits of the employees according to market practice and the performance of the employees on a regular basis. Also, the Group contributes to various social insurance schemes in the PRC and the Mandatory Provident Fund Scheme in Hong Kong for qualified employees and provides medical insurance, work injury insurance, maternity insurance and unemployment insurance pursuant to applicable laws and regulations in the PRC and Hong Kong, as well as additional business accident and medical insurance. In the six months ended 30 June 2019, the total staff cost of the Group (including salaries, bonuses, insurance and share option schemes) amounted to RMB261.2 million (in the six months ended 30 June 2018: RMB257.0 million).

The Group adopted the Pre-IPO Share Option Scheme and the Share Option Scheme on 30 November 2012 as encouragement and reward for the contributions of employees to the Company.

• Other Information

Directors' and Chief Executive's Interests and Short Positions in Shares, Underlying Shares and Debentures

As at 30 June 2019, the interests and short positions of the Directors or the chief executive of the Company in the shares, underlying shares or debentures of the Company and its associated corporations (within the meaning of Part XV of the Securities and Futures Ordinance (the "SFO")) as recorded in the register required to be kept by the Company pursuant to section 352 of the SFO or as notified to the Company and The Stock Exchange of Hong Kong Limited (the "Stock Exchange") pursuant to the Model Code for Securities Transactions by Directors of Listed Issuers ("Model Code") were as follows:

Name of Director	Company/Name of Group Company	Capacity/ Nature of interest	Number of Shares ⁽¹⁾	Approximate percentage of shareholding ⁽⁴⁾
Mr. Zhou Hongliang	Company	Beneficial owner	6,290,000(L) ⁽²⁾	0.15%
Mr. Dong Hua	Company	Beneficial owner	5,100,000(L) ⁽³⁾	0.13%
Mr. Lawrence Lee	Company	Beneficial owner	1,000,000(L) ⁽⁵⁾	0.02%
Mr. Tang Shisheng	Company	Beneficial owner	1,000,000(L) ⁽⁵⁾	0.02%
Mr. Feng Guohua	Company	Beneficial owner	1,000,000(L) ⁽⁵⁾	0.02%

Notes:

(1) The letter "L" denotes the person's long position in such Shares.

- (2) These 6,290,000 shares include options granted under the pre-IPO share option scheme of the Company entitling Mr. Zhou Hongliang to subscribe for 3,040,000 shares.
- (3) These 5,100,000 shares include options granted under the pre-IPO share option scheme of the Company entitling Mr. Dong Hua to subscribe for 2,660,000 shares.
- (4) As at 30 June 2019, the Company had 4,072,224,200 ordinary shares in issue.

(5) Shares in respect of options granted under the share option scheme of the Company.

Save as disclosed above, as at 30 June 2019, none of the Directors nor the chief executive of the Company had any interests or short positions in any of the shares, underlying shares or debentures of the Company or any of its associated corporations (within the meaning of Part XV of the SFO) as recorded in the register required to be kept by the Company pursuant to section 352 of the SFO or as notified to the Company and the Stock Exchange pursuant to the Model Code.

Share Option Schemes

Share option scheme of the Company

On 30 November 2012, a share option scheme (the "Share Option Scheme") of the Company was approved and adopted by the shareholders of the Company. The Share Option Scheme will remain in force for a period to be notified by the Board, such period shall not exceed the period of ten years from the adoption date.

The purposes of the Share Option Scheme are to attract and retain the best available personnel, to provide additional incentive to employees, directors, consultants and advisers of our Group and to promote the success of the business of our Group. Pursuant to the Share Option Scheme, the Board may offer any employee (whether full-time or part-time), Director, consultant or adviser of our Group (the "Eligible Person") options to subscribe for Shares. Upon acceptance of the option, the grantee shall pay HK\$1.00 to the Company as consideration for the grant.

Further details of the principal terms of the Share Option Scheme are set out in the prospectus of the Company dated 13 December 2012.

Categories of participants	Exercise price per share (HK\$)	No. of shares involved in the options outstanding at 1 January 2019	Exercised during the period	Lapsed during the period	Granted during the period	No. of Shares involved in the options outstanding at 30 June 2019
Directors, chief executive or substantial shareholders of the Company, or their respective associates						
Lawrence Lee	1.744	1,000,000	_	_	-	1,000,000
Tang Shisheng	1.744	1,000,000	_	-	-	1,000,000
Feng Guohua	1.744	1,000,000	-	-	-	1,000,000
Employees of the Group	1.744	128,700,000	_	(2,300,000)	_	126,400,000
Total		131,700,000	-	(2,300,000)	-	129,400,000

Particulars of the outstanding options granted under the Share Option Scheme are set out below:

Share Option Schemes (Continued)

Share option scheme of the Company (Continued)

The outstanding options granted under the Share Option Scheme above were granted on 14 November 2017. No options were granted under the Share Option Scheme during the six months ended 30 June 2019. Subject to the satisfaction of certain performance targets by the relevant grantees of the options for the year immediately preceding each vesting date, 25% of such options shall be vested and become exercisable on the trading day immediately following each of the 12th, 24th, 36th and 48th month after the date of grant. Vested options shall be exercisable until the expiry of a five-year period from the date of grant. The closing price per share immediately before the date of grant of such options is HK\$1.77.

Pre-IPO share option scheme of the Company

On 30 November 2012, a Pre-IPO share option scheme (the "Pre-IPO Share Option Scheme") of the Company was approved and adopted by the shareholders of the Company. No further pre-IPO options shall be offered under the Pre-IPO Share Option Scheme after the date on which dealings in the Shares of the Company commenced on the main board of The Stock Exchange of Hong Kong Limited but the provisions of this Pre-IPO Share Option Scheme shall in all other respects remain in full force and effect to the extent necessary to give effect to the exercise of any pre-IPO options granted prior thereto or otherwise as may be required in accordance with the provisions of this Pre-IPO Share Option Scheme and pre-IPO options granted prior thereto but not yet exercised shall continue to be valid and exercisable in accordance with the Pre-IPO Share Option Scheme.

The purpose of the Pre-IPO Share Option Scheme is to enable our Company to grant pre-IPO options to eligible participants, including directors, senior management and employees of the Group and certain employees, executives and officers of Wison Group Holding Limited ("Wison Holding"), our controlling shareholder, and its subsidiaries as recognition and acknowledgement of the contributions that such eligible participants have made or may make to our Group or any affiliates.

Each of the grantees to whom a pre-IPO option has been granted under the Pre-IPO Share Option Scheme shall be entitled to exercise his/her pre-IPO option at any time during the option period or such period as may be specified by the Board at the time of grant.

Save as disclosed below, no Directors, substantial shareholders or other connected persons or their respective associates have been granted options under the Pre-IPO Share Option Scheme.

Share Option Schemes (Continued)

Pre-IPO share option scheme of the Company (Continued)

Particulars of the outstanding options granted under the Pre-IPO Share Option Scheme are set out below:

Category of participants	Exercise price per share (HK\$)	No. of Shares involved in the options outstanding at 1 January 2019	Exercised during the period	Lapsed during the period	Reassigned during the period (Note)	No. of Shares involved in the options outstanding at 30 June 2019
The Group						
Directors, chief executive or substantial shareholders of the Company, or their respective associates Zhou Hongliang Dong Hua Employees of the Group	0.837 0.837 0.837	3,040,000 2,660,000 98,931,800	- - (1,008,000)	_ _ (463,600)	- - 1,140,000	3,040,000 2,660,000 98,600,200
Wison Holding and its subsidiaries						
Employees, executives and officers of Wison Holding or any of its subsidiaries	0.837	32,566,000	(608,000)	(152,000)	(1,140,000)	30,666,000
Total		137,197,800	(1,616,000)	(615,600)	_	134,966,200

Share Option Schemes (Continued)

Pre-IPO share option scheme of the Company (Continued)

The outstanding options granted under the Pre-IPO Share Option Scheme above were granted on 30 November 2012. No further option has been granted under the Pre-IPO Share Option Scheme after the listing of the Company. During the six months ended 30 June 2019, options representing 1,616,000 Shares have been exercised by the holders, options representing 615,600 Shares have lapsed, and no options have been cancelled. The weighted average closing price of the Shares immediately before the dates on which the options were exercised is HK\$1.086.

Pursuant to the Pre-IPO Share Option Scheme, outstanding and unexercised options may be exercisable in tranches during the option period (which shall expire on the last business day of the 96th month after the date on which dealings in the shares of the Company commenced on the Stock Exchange ("the Listing Date") such that 20% of such options shall be exercisable at any time on or after the first business day following each of the 36th, 48th, 60th, 72th and 84th month after the Listing Date.

Substantial Shareholders' and Other Persons' Interests and Short Positions in Shares and Underlying Shares

As at 30 June 2019, the following persons (other than the Directors or the chief executive of the Company) has interests or short positions in the shares or underlying shares of the Company as recorded in the register required to be kept by the Company under section 336 of the SFO:

Name	Company/Name of Group Company	Capacity/ Nature of interest	Number of Shares directly or indirectly held ⁽¹⁾	Approximate percentage of shareholding ⁽⁵⁾
Wison Engineering Investment Limited ("Wison Investment")	Company	Beneficial owner	3,088,782,146(L)	75.85%
Wison Holding ⁽²⁾	Company	Interest in controlled corporation	3,088,782,146(L)	75.85%
Mr. Hua Bangsong ⁽³⁾	Company	Interest in controlled corporation	3,088,782,146(L)	75.85%
Ms. Huang Xing ⁽⁴⁾	Company	Interest of spouse	3,088,782,146(L)	75.85%

Substantial Shareholders' and Other Persons' Interests and Short Positions in Shares and Underlying Shares (*Continued*)

Notes:

- (1) The letter "L" denotes the person's long position in such Shares.
- (2) Wison Holding, as the sole shareholder of Wison Investment, is deemed or taken to be interested in the Shares which are owned by Wison Investment.
- (3) Mr. Hua Bangsong, as the sole shareholder of Wison Holding, is deemed or taken to be interested in the Shares which are beneficially owned by Wison Holding.
- (4) Ms. Huang Xing is the spouse of Mr. Hua Bangsong. Under the SFO, Ms. Huang Xing is deemed to be interested in the same number of Shares in which Mr. Hua Bangsong is interested.
- (5) As at 30 June 2019, the Company had 4,072,224,200 ordinary shares in issue.

Save as disclosed above, as at 30 June 2019, no persons (other than the Directors or the chief executive of the Company) had any interests or short positions in the shares or underlying shares of the Company as recorded in the register required to be kept by the Company under section 336 of the SFO.

Purchases, Sale and Redemption of the Company's Listed Securities

During the six months ended 30 June 2019, neither the Company nor any of its subsidiaries purchased, sold or redeemed any of the Company's listed securities.

Interim Dividend

The Board did not declare an interim dividend for the six months ended 30 June 2019.

Compliance with the Corporate Governance Code

The Company has applied the principles and complied with the code provisions set out in the Corporate Governance Code contained in Appendix 14 to the Rules Governing the Listing of Securities on The Stock Exchange of Hong Kong Limited (the "Listing Rules") (the "Code") during the six months ended 30 June 2019.

Model Code for Securities Transactions by Directors

The Company has adopted the "Model Code for Securities Transactions by Directors of Listed Issuers" as set out in Appendix 10 to the Listing Rules as its code of conduct regarding directors' securities transactions. All directors have confirmed, following specific enquiry by the Company, that they have complied with the Model Code for the six months ended 30 June 2019.

Audit Committee

The Company established an Audit Committee with written terms of reference in compliance with the Code. As at the date of this report, the Audit Committee comprises the three independent non-executive directors of the Company, namely, Mr. Lawrence Lee , Mr. Tang Shisheng and Mr. Feng Guohua. Mr. Lawrence Lee is the Chairman of the Audit Committee.

The Audit Committee has reviewed and discussed the unaudited interim results for the six months ended 30 June 2019.

Change in Directors' Biographical Details under Rule 13.51B(1) of the Listing Rules

Mr. Tang Shisheng has resigned as an independent director of Geo-Jade Petroleum Corporation (洲際油氣股份 有限公司) (formerly known as Hainan Zhenghe Industrial Group Co., Ltd. (海南正和實業集團股份有限公司), a company listed on Shanghai Stock Exchange, Stock Code: 600759) in July 2019.

Save as disclosed above, there is no other change in the directors' biographical details which is required to be disclosed pursuant to Rule 13.51B(1) of the Listing Rules since the date of the 2018 annual report of the Company.

Unaudited Financial Statements

Report on Review of Interim Financial Information



Ernst & Young 22/F CITIC Tower 1 Tim Mei Avenue Central, Hong Kong

Tel : +852 2846 9888 Fax : +852 2868 4432 www.ev.com 安永會計師事務所 香港中環添美道1號 中信大廈22樓

電話 :+852 2846 9888 傳真 :+852 2868 4432

To the Board of Directors of **Wison Engineering Services Co. Ltd.** (Incorporated in the Cayman Islands with limited liability)

Introduction

We have reviewed the accompanying interim financial information set out on pages 43 to 86, which comprises the condensed consolidated statement of financial position of Wison Engineering Services Co. Ltd. (the "Company") and its subsidiaries (collectively referred to as the "Group") as at 30 June 2019 and the related condensed consolidated statements of profit or loss, comprehensive income, changes in equity and cash flows for the six months then ended, and explanatory notes.

The Rules Governing the Listing of Securities on The Stock Exchange of Hong Kong Limited require the preparation of a report on interim financial information to be in compliance with the relevant provisions thereof and International Accounting Standard 34 *Interim Financial Reporting* ("IAS 34") issued by the International Accounting Standards Board. The directors of the Company are responsible for the preparation and presentation of this interim financial information in accordance with IAS 34. Our responsibility is to express a conclusion on this interim financial information based on our review. Our report is made solely to you, as a body, in accordance with our agreed terms of engagement, and for no other purpose. We do not assume responsibility towards or accept liability to any other person for the contents of this report.

Scope of review

We conducted our review in accordance with International Standard on Review Engagements 2410 *Review of Interim Financial Information Performed by the Independent Auditor of the Entity.* A review of interim financial information consists of making enquiries, primarily of persons responsible for financial and accounting matters, and applying analytical and other review procedures. A review is substantially less in scope than an audit conducted in accordance with International Standards on Auditing and consequently does not enable us to obtain assurance that we would become aware of all significant matters that might be identified in an audit. Accordingly, we do not express an audit opinion. Unaudited Financial Statements

Conclusion

Based on our review, nothing has come to our attention that caused us to believe that the accompanying interim financial information is not prepared, in all material respects, in accordance with IAS 34.

Ernst & Young *Certified Public Accountants* Hong Kong

27 August 2019

UNAUDITED INTERIM CONDENSED CONSOLIDATED STATEMENT OF PROFIT OR LOSS

		For the six months	ended 30 June
		2019	2018
	Notes	RMB'000	RMB'000
		(Unaudited)	(Unaudited)
REVENUE	4	1,611,231	1,254,691
Cost of sales		(1,385,017)	(1,051,029)
GROSS PROFIT		226,214	203,662
			205,002
Other income and gains	4	85,585	104,617
Selling and distribution expenses		(63,352)	(47,319)
Administrative expenses		(188,299)	(180,166)
Impairment losses on financial and contract assets		(1,826)	(9,223)
Other expenses		(16,735)	(9,792)
Finance costs	5	(6,359)	(24,381)
Share of profit or loss of an associate		(69)	218
PROFIT BEFORE TAX	6	35,159	37,616
Income tax	7	(23,624)	(25,649)
PROFIT FOR THE PERIOD		11,535	11,967
Attributable to:			
Owners of the parent		11,535	8,315
Non-controlling interests		11,555	3,652
			5,052
		11,535	11,967
EARNINGS PER SHARE ATTRIBUTABLE TO ORDINARY			
EQUITY HOLDERS OF THE PARENT	9		
— Basic		RMB0.28 cent	RMB0.20 cent
— Diluted		RMB0.28 cent	RMB0.20 cent

UNAUDITED INTERIM CONDENSED CONSOLIDATED STATEMENT OF COMPREHENSIVE INCOME

	For the six months ended 30 June			
	2019	2018		
	RMB'000	RMB'000		
	(Unaudited)	(Unaudited)		
PROFIT FOR THE PERIOD	11,535	11,967		
OTHER COMPREHENSIVE INCOME				
Other comprehensive income that may be reclassified				
to profit or loss in subsequent periods:				
Exchange differences on translation of foreign operations	(106)	(2,299)		
Net other comprehensive income that may be reclassified to				
profit or loss in subsequent periods	(106)	(2,299)		
Other comprehensive income that will not be reclassified to				
profit or loss in subsequent periods:				
Equity investments designated at fair value through other				
comprehensive income:				
Changes in fair value	(42,969)	-		
Net other comprehensive income that will not be reclassified to profit or loss in subsequent periods	(42,969)	_		
·	,			
OTHER COMPREHENSIVE INCOME FOR THE PERIOD	(43,075)	(2,299)		
TOTAL COMPREHENSIVE INCOME FOR THE PERIOD	(31,540)	9,668		
Attributable to:				
Owners of the parent	(31,540)	6,250		
Non-controlling interests	-	3,418		
	(31,540)	9,668		

UNAUDITED INTERIM CONDENSED CONSOLIDATED STATEMENT OF FINANCIAL POSITION

	Notes	30 June 2019 RMB'000 (Unaudited)	31 December 2018 RMB'000 (Audited)
NON-CURRENT ASSETS			
Property, plant and equipment	10	862,088	877,691
Investment property	-	11,422	11,747
Right-of-use assets		162,529	, _
Prepaid land lease payments		-	149,032
Goodwill		15,752	15,752
Intangible assets		33,120	32,101
Investment in an associate		1,399	1,468
Equity investments designated at fair value through			
other comprehensive income		164,741	_
Long-term prepayments		6,082	7,948
Deferred tax assets		32,896	35,375
Total non-current assets		1,290,029	1,131,114
CURRENT ASSETS			
Inventories		12,653	46,804
Trade receivables	11	1,095,893	1,338,735
Bills receivable		196,830	180,360
Contract assets		557,642	612,789
Due from fellow subsidiaries	15	7,066	168,918
Prepayments and other receivables		455,911	395,511
Pledged bank balances and time deposits	12	984,809	943,028
Cash and bank balances	12	563,291	932,086
Total current assets		3,874,095	4,618,231

UNAUDITED INTERIM CONDENSED CONSOLIDATED STATEMENT OF FINANCIAL POSITION (continued)

		30 June	31 December
		2019	2018
	Notes	RMB'000	RMB'000
		(Unaudited)	(Audited)
CURRENT LIABILITIES			
Trade and bills payables	13	2,066,828	2,550,425
Other payables and accruals		839,435	1,007,822
Interest-bearing bank and other borrowings	14	196,593	245,934
Due to fellow subsidiaries	15	135,881	37,087
Due to an associate	15	630	630
Dividend payable		17,905	_
Tax payable		178,608	146,489
Total current liabilities		3,435,880	3,988,387
NET CURRENT ASSETS		438,215	629,844
TOTAL ASSETS LESS CURRENT LIABILITIES		1,728,244	1,760,958
NON-CURRENT LIABILITIES			
Other payables		4,746	_
Deferred tax liabilities		-	6,444
Government grants		5,603	4,695
Total non-current liabilities		10,349	11,139
NET ASSETS		1,717,895	1,749,819
EQUITY			
Equity attributable to owners of the parent			
Share capital	16	330,439	330,299
Share premium		865,236	861,129
Other reserves		522,220	558,391
		1,717,895	1,749,819
Non-controlling interests		_	-
TOTAL EQUITY		1,717,895	1,749,819

UNAUDITED INTERIM CONDENSED CONSOLIDATED STATEMENT OF CHANGES IN EQUITY

For the six months ended 30 June 2019

Attributable to owners of the parent												
	Share Capital RMB'000	Share premium RMB'000	Share option reserve* RMB'000	Capital reserve* RMB'000	Statutory surplus reserves* RMB'000	Statutory expansion reserve* RMB'000	Fair value reserve* RMB'000	Exchange fluctuation reserve* RMB'000	Retained profits* RMB'000	Total RMB'000	Non- controlling interests RMB'000	Total equity RMB'000
At 31 December 2018 (audited) Effect of adoption of	330,299	861,129	318,591	(101,206)	32,588	32,590	-	12,041	263,787	1,749,819	-	1,749,819
IFRS 16	-	-	-	-	-	-	-	-	-	-	-	-
At 1 January 2019 (restated) (unaudited)	330,299	861,129	318,591	(101,206)	32,588	32,590	-	12,041	263,787	1,749,819	-	1,749,819
Profit for the period Other comprehensive income for the period: Change in fair value of equity investments at fair value through	-	-	-	-	-	-	-	-	11,535	11,535	-	11,535
other comprehensive income, net of tax Exchange differences on	-	-	-	-	-	-	(42,969)	-	-	(42,969)	-	(42,969)
translation of foreign operations	-	-	_	-	-	_	-	(106)	-	(106)	-	(106)
Total comprehensive income for the period Transfer to the statutory	-	-	_	-	-	-	(42,969)		11,535	(31,540)	-	(31,540)
reserves	-	-	-	-	4,189	4,189	-	-	(8,378)	-	-	-
Exercise of share options Equity-settled share option	140	4,107	(3,077)	-	-	-	-	-	-	1,170	-	1,170
arrangements Dividends declared	-	-	15,807 –	-	-	-	-	-	- (17,361)	15,807 (17,361)	-	15,807 (17,361)
At 30 June 2019 (Unaudited)	330,439	865,236	331,321	(101,206)	36,777	36,779	(42,969)	11,935	249,583	1,717,895	_	1,717,895

* As at 30 June 2019, these reserve accounts represent the total consolidated other reserves of RMB522,220,000 (31 December 2018: RMB558,391,000) in the interim condensed consolidated statement of financial position.

UNAUDITED INTERIM CONDENSED CONSOLIDATED STATEMENT OF CHANGES IN EQUITY (continued)

For the six months ended 30 June 2018

Attributable to owners of the parent												
-	Share capital RMB'000	Share premium RMB'000	Share option reserve RMB'000	Capital reserve RMB'000	Redemption reserve RMB'000	Statutory surplus reserve RMB'000	Statutory expansion reserve RMB'000	Exchange fluctuation reserve RMB'000	Retained profits RMB'000	Total RMB'000	Non- controlling interests RMB'000	Total equity RMB'000
At 1 January 2018 (audited)	329,968	850,993	265,449	84,936	1	39,437	30,620	2,994	442,387	2,046,785	160,440	2,207,225
Profit for the period Exchange differences related to foreign	-	-	-	-	-	-	-	-	8,315	8,315	3,652	(2, 200)
operations	-	-	-		-	-		(2,065)	_	(2,065)	(234)	(2,299)
Total comprehensive income for the period Disposal of a subsidiary Transfer to the statutory	-	-	-	-	_ (1)	- (8,819)	-	(2,065) _	8,315 8,820	6,250 _	3,418 _	9,668 -
reserves	-	-	-	-	-	-	-	-	-	-	-	-
Exercise of share options Equity-settled share option	313	9,593	(7,290)	-	-	-	-	-	-	2,616	-	2,616
arrangements	-	-	30,077	-	-	-	-	-	-	30,077	-	30,077
At 30 June 2018 (Unaudited)	330,281	860,586	288,236	84,936	-	30,618	30,620	929	459,522	2,085,728	163,858	2,249,586

UNAUDITED INTERIM CONDENSED CONSOLIDATED STATEMENT OF CASH FLOWS

	Notes	For the six month 2019 RMB'000	s ended 30 June 2018 RMB'000
		(Unaudited)	(Unaudited)
CASH FLOWS FROM OPERATING ACTIVITIES Profit before tax Adjustments for:		35,159	37,616
Depreciation of property, plant and equipment and investment property Depreciation of right-of-use assets Amortisation of intangible assets	6 6 6	25,017 4,660 2,737	23,085 _ 1,289
Amortisation of prepaid land lease payments Recognition of government grants Share of profit and loss of an associate Net foreign exchange (losses)/gains	6 4, 6	– (17,604) 69	1,905 (11,315) (218) 516
Loss on disposal of items of property, plant and equipment Loss on disposal of items of intangible assets Impairment of trade receivables	6 6 6	(3,138) - - 16,142	43 138 37,154
Reversal of Impairment of contract assets Impairment of other receivables Gain on disposal of a subsidiary Equity-settled share option expense	6 6 6	(14,408) 92 - 15,807	(28,993) 1,061 (25,567) 30,077
Finance costs Interest income	5 4	6,359 (9,970)	24,381 (13,727)
Decrease/(increase) in inventories		60,922 34,151	77,445 (13,864)
Decrease in trade and bills receivables Increase in prepayments and other receivables		210,230 (64,635)	93,331 (113,402)
Increase in long-term prepayments Decrease in contract assets Increase in right-of-use assets		(415) 69,555 (4,832)	(25,274) 1,260,457 –
Decrease/(increase) in amounts due from fellow subsidiaries Decrease in trade and bills payables Decrease in other payables and accruals Increase in amounts due to fellow subsidiaries Increase in an amount due from a related company		161,852 (483,597) (165,086) 98,794	(3,033) (799,526) (431,814) 40,373 (102,110)
Increase in pledged bank balances and time deposits Cash used in operations		(41,781) (124,842)	(149,333) (166,750)
Interest received Interest paid Tax refunded/(paid)		9,970 (6,170) 4,530	2,202 (12,856) (20,334)
Net cash flows used in operating activities		(116,512)	(197,738)

UNAUDITED INTERIM CONDENSED CONSOLIDATED STATEMENT OF CASH FLOWS (continued)

		ths ended 30 June
Not	2019 RMB'000 (Unaudited)	RMB'000
CASH FLOWS FROM INVESTING ACTIVITIES Purchases of items of property, plant and equipment	(9,089) (5,611)
Proceeds from disposal of items of property, plant and equipment	_	- 21
Purchase of intangible assets Government grants received	(3,756 18,512	•
Purchases of equity investments at fair value through other		
comprehensive income Disposal of a subsidiary	(207,710	- 50,894
Net cash flows (used in)/from investing activities	(202,043	48,657
	(====;===	
CASH FLOWS FROM FINANCING ACTIVITIES Net proceeds from issue of new shares	1,170	2,616
New bank loans	190,000 (239,341	
Repayment of bank loans Principal portion of lease payments	(2,711	•
Dividends paid	-	- (81,984)
Net cash flows used in financing activities	(50,882	.) (160,042)
NET DECREASE IN CASH AND CASH EQUIVALENTS	(369,437) (309,123)
Cash and cash equivalents at beginning of period	932,086	
Effect of foreign exchange rate changes, net	642	558
CASH AND CASH EQUIVALENTS AT END OF PERIOD	563,291	607,588
ANALYSIS OF BALANCES OF CASH AND CASH EQUIVALENTS		
Cash and bank balances	553,291	607,588
Unpledged time deposits with original maturity of more than three months when acquired	_	
Unpledged time deposits with original maturity of less than	10,000	
three months when acquired	10,000	
CASH AND CASH EQUIVALENTS AS STATED IN THE STATEMENT OF FINANCIAL POSITION13	563,291	607,588
CASH AND CASH EQUIVALENTS AS STATED IN THE STATEMENT		
OF CASH FLOWS	563,291	607,588

1. Corporate Information

The registered office address of the Company is Cricket Square, Hutchins Drive, P.O. Box 2681, Grand Cayman, KY1-1111, Cayman Islands.

Wison Engineering Investment Limited ("Wison Investment") is the immediate holding company of the Company. In the opinion of the directors, Wison Group Holding Limited ("Wison Holding") is the ultimate holding company of the Company. Wison Holding and Wison Investment are exempted companies with limited liability incorporated in the British Virgin Islands.

The Group is principally engaged in the provision of project solutions to petrochemical and coal-tochemicals producers in terms of design, building and commissioning of their production facilities through technology consultancy, engineering, procurement and construction management services in the People's Republic of China (the "PRC") and overseas.

2. Basis of Preparation and Changes in Accounting Policies and Disclosures

2.1 Basis of preparation

The unaudited interim condensed consolidated financial statements of the Group for the six months ended 30 June 2019 (the "Interim Financial Information") have been prepared in accordance with International Accounting Standard ("IAS") 34 *Interim Financial Reporting* issued by the International Accounting Standard.

The Interim Financial Information does not include all the information and disclosures required in the annual financial statements, and should be read in conjunction with the Group's annual financial statements for the year ended 31 December 2018.

All intra-group transactions and balances have been eliminated on consolidation.

Unaudited Financial Statements

Notes to Interim Condensed Consolidated Financial Information (continued)

2. Basis of Preparation and Changes in Accounting Policies and Disclosures (continued) 2.2 Changes in accounting policies and disclosures

The accounting policies adopted in the preparation of the Interim Financial Information are consistent with those applied in the preparation of the Group's annual consolidated financial statements for the year ended 31 December 2018, except for the adoption of new and revised International Financial Reporting Standards ("IFRSs") effective as of 1 January 2019.

Amendments to IFRS 9	Prepayment Features with Negative Compensation
IFRS 16	Leases
Amendments to IAS 19	Plan Amendment, Curtailment or Settlement
Amendments to IAS 28	Long-term Interests in Associates and Joint Ventures
IFRIC 23	Uncertainty over Income Tax Treatments
Annual Improvements 2015-2017 Cycle	Amendments to IFRS 3, IFRS 11, IAS 12 and IAS 23

Other than as explained below regarding the impact of IFRS 16 *Leases*, Amendments to IAS 28 *Longterm Interests in Associates and Joint Ventures* and IFRIC 23 *Uncertainty over Income Tax Treatments*, the new and revised standards are not relevant to the preparation of the Group's interim condensed consolidated financial information. The nature and impact of the new and revised IFRSs are described below:

(a) IFRS 16 replaces IAS 17 Leases, IFRIC 4 Determining whether an Arrangement contains a Lease, SIC 15 Operating Leases — Incentives and SIC 27 Evaluating the Substance of Transactions Involving the Legal Form of a Lease. The standard sets out the principles for the recognition, measurement, presentation and disclosure of leases and requires lessees to account for all leases under a single on-balance sheet model. Lessor accounting under IFRS 16 is substantially unchanged from IAS 17. Lessors will continue to classify leases as either operating or finance leases using similar principles as in IAS 17. Therefore, IFRS 16 did not have any financial impact on leases where the Group is the lessor.

The Group adopted IFRS 16 using the modified retrospective method of adoption with the date of initial application of 1 January 2019. Under this method, the standard is applied retrospectively with the cumulative effect of initial adoption as an adjustment to the opening balance of retained earnings at 1 January 2019, and the comparative information for 2018 was not restated and continues to be reported under IAS 17.

2. Basis of Preparation and Changes in Accounting Policies and Disclosures (continued) 2.2 Changes in accounting policies and disclosures (continued)

(a) *(continued)*

New definition of a lease

Under IFRS 16, a contract is, or contains a lease if the contract conveys a right to control the use of an identified asset for a period of time in exchange for consideration. Control is conveyed where the customer has both the right to obtain substantially all of the economic benefits from use of the identified asset and the right to direct the use of the identified asset. The Group elected to use the transition practical expedient allowing the standard to be applied only to contracts that were previously identified as leases applying IAS 17 and IFRIC 4 at the date of initial application. Contracts that were not identified as leases under IAS 17 and IFRIC 4 were not reassessed. Therefore, the definition of a lease under IFRS 16 has been applied only to contracts entered into or changed on or after 1 January 2019.

At inception or on reassessment of a contract that contains a lease component, the Group allocates the consideration in the contract to each lease and non-lease component on the basis of their stand-alone prices.

As a lessee — Leases previously classified as operating leases Nature of the effect of adoption of IFRS 16

The Group has lease contracts for various items of property, machinery, vehicles and other equipment. As a lessee, the Group previously classified leases as either finance leases or operating leases based on the assessment of whether the lease transferred substantially all the rewards and risks of ownership of assets to the Group. Under IFRS 16, the Group applies a single approach to recognise and measure right-of-use assets and lease liabilities for all leases, except for two elective exemptions for leases of low value assets (elected on a lease by lease basis) and short-term leases (elected by class of underlying asset). The Group has elected not to recognise right-of-use assets and lease liabilities for (i) leases of low-value assets (e.g., laptop computers and telephones); and (ii) leases, that at the commencement date, have a lease term of 12 months or less. Instead, the Group recognises the lease payments associated with those leases as an expense on a straight-line basis over the lease term.

Basis of Preparation and Changes in Accounting Policies and Disclosures (continued) Changes in accounting policies and disclosures (continued)

(a) *(continued)*

Impacts on transition

Lease liabilities at 1 January 2019 were recognised based on the present value of the remaining lease payments, discounted using the incremental borrowing rate at 1 January 2019 and included in other payables.

The right-of-use assets leases were measured at the amount of the lease liability, adjusted by the amount of any prepaid or accrued lease payments relating to the lease recognised in the statement of financial position immediately before 1 January 2019. All these assets were assessed for any impairment based on IAS 36 on that date. The Group elected to present the right-of-use assets separately in the statement of financial position.

For the leasehold land and buildings (that were held to earn rental income and/or for capital appreciation) previously included in investment properties and measured at cost, the Group has continued to include them as investment properties at 1 January 2019. They continue to be measured at cost applying IAS 40.

The Group has used the following elective practical expedients when applying IFRS 16 at 1 January 2019:

- Applied the short-term lease exemptions to leases with a lease term that ends within 12 months from the date of initial application
- Used hindsight in determining the lease term where the contract contains options to extend/terminate the lease

2. Basis of Preparation and Changes in Accounting Policies and Disclosures (continued) 2.2 Changes in accounting policies and disclosures (continued)

(a) *(continued)*

Impacts on transition (continued)

The impacts arising from the adoption of IFRS 16 as at 1 January 2019 are as follows:

	Increase/ (decrease)
	RMB'000 (Unaudited)
Assets	
Right-of-use assets	162,357
Prepaid land lease payments	(149,032)
Prepayments and other receivables	(4,037)
Long-term prepayments	(2,281)
Total assets	7,007
Liabilities	
Other payables	7,007
Total liabilities	7,007

2. Basis of Preparation and Changes in Accounting Policies and Disclosures (continued) 2.2 Changes in accounting policies and disclosures (continued)

(a) *(continued)*

Impacts on transition (continued)

The lease liabilities as at 1 January 2019 reconciled to the operating lease commitments as at 31 December 2018 are as follows:

	RMB'000 (Unaudited)
Operating lease commitments as at 31 December 2018	19,137
Weighted average incremental borrowing rate as at 1 January 2019	5.24%
Discounted operating lease commitments as at 1 January 2019	17,560
Less: Commitments relating to short-term leases and those leases with	
a remaining lease term ending on or before 31 December 2019	10,553
Lease liabilities as at 1 January 2019	7,007

Summary of new accounting policies

The accounting policy for leases as disclosed in the annual financial statements for the year ended 31 December 2018 is replaced with the following new accounting policies upon adoption of IFRS 16 from 1 January 2019:

Right-of-use assets

Right-of-use assets are recognised at the commencement date of the lease. Right-of-use assets are measured at cost, less any accumulated depreciation and any impairment losses, and adjusted for any remeasurement of lease liabilities. When the right-of-use assets relate to interests in leasehold land held as inventories, they are subsequently measured at the lower of cost and net realisable value in accordance with the Group's policy for "inventories". The cost of right-of-use assets includes the amount of lease liabilities recognised, initial direct costs incurred, and lease payments made at or before the commencement date less any lease incentives received. Unless the Group is reasonably certain to obtain ownership of the leased asset at the end of the lease term, the recognised right-of-use assets are depreciated on a straight-line basis over the shorter of the estimated useful life and the lease term. When a right-of-use asset meets the definition of investment property, it is included in investment properties. The corresponding right-of-use asset is initially measured at cost, and subsequently measured at fair value, in accordance with the Group's policy for 'investment properties'.

2. Basis of Preparation and Changes in Accounting Policies and Disclosures (continued) 2.2 Changes in accounting policies and disclosures (continued)

(a) *(continued)*

Lease liabilities

Lease liabilities are recognised at the commencement date of the lease at the present value of lease payments to be made over the lease term. The lease payments include fixed payments (including in-substance fixed payments) less any lease incentives receivable, variable lease payments that depend on an index or a rate, and amounts expected to be paid under residual value guarantees. The lease payments also include the exercise price of a purchase option reasonably certain to be exercised by the Group and payments of penalties for termination of a lease, if the lease term reflects the Group exercising the option to terminate. The variable lease payments that do not depend on an index or a rate are recognised as an expense in the period in which the event or condition that triggers the payment occurs.

In calculating the present value of lease payments, the Group uses the incremental borrowing rate at the lease commencement date if the interest rate implicit in the lease is not readily determinable. After the commencement date, the amount of lease liabilities is increased to reflect the accretion of interest and reduced for the lease payments made. In addition, the carrying amount of lease liabilities is remeasured if there is a modification, a change in future lease payments arising from change in an index or rate, a change in the lease term, a change in the in-substance fixed lease payments or a change in assessment to purchase the underlying asset.

Significant judgement in determining the lease term of contracts with renewal options

The Group determines the lease term as the non-cancellable term of the lease, together with any periods covered by an option to extend the lease if it is reasonably certain to be exercised, or any periods covered by an option to terminate the lease, if it is reasonably certain not to be exercised.

The Group has the option, under some of its leases, to lease properties for additional terms of five years. The Group applies judgement in evaluating whether it is reasonably certain to exercise the option to renew. It considers all relevant factors that create an economic incentive for it to exercise the renewal. After the lease commencement date, the Group reassesses the lease term if there is a significant event or change in circumstances that is within the control of the Group and affects its ability to exercise the option to renew.

2. Basis of Preparation and Changes in Accounting Policies and Disclosures (continued) 2.2 Changes in accounting policies and disclosures (continued)

(a) *(continued)*

Amounts recognised in the interim condensed consolidated statements of financial position and profit or loss

The carrying amounts of the Group's right-of-use assets and lease liabilities, and the movement during the period are as follows:

	Right-of-use assets		
	Properties RMB'000	Land use right RMB'000	Lease liabilities RMB'000
As at 1 January 2019	9,288	153,069	7,007
Additions	4,832	-	4,832
Depreciation charge	(2,641)	(2,019)	_
Interest expense	-	-	216
Payments	-	_	(2,738)
As at 30 June 2019	11,479	151,050	9,317

The Group recognised rental expense from short-term lease of RMB11,177,000 for the six months ended 30 June 2019.

2. Basis of Preparation and Changes in Accounting Policies and Disclosures (continued) 2.2 Changes in accounting policies and disclosures (continued)

- (b) Amendments to IAS 28 clarify that the scope exclusion of IFRS 9 only includes interests in an associate or joint venture to which the equity method is applied and does not include long-term interests that in substance form part of the net investment in the associate or joint venture, to which the equity method has not been applied. Therefore, an entity applies IFRS 9, rather than IAS 28, including the impairment requirements under IFRS 9, in accounting for such long-term interests. IAS 28 is then applied to the net investment, which includes the long-term interests, only in the context of recognising losses of an associate or joint venture and impairment of the net investment in the associate or joint venture. Accordingly, the amendments did not have any impact on the Group's interim condensed consolidated financial information.
- (c) IFRIC 23 addresses the accounting for income taxes (current and deferred) when tax treatments involve uncertainty that affects the application of IAS 12 (often referred to as "uncertain tax positions"). The interpretation does not apply to taxes or levies outside the scope of IAS 12, nor does it specifically include requirements relating to interest and penalties associated with uncertain tax treatments. The interpretation specifically addresses (i) whether an entity considers uncertain tax treatments separately; (ii) the assumptions an entity makes about the examination of tax treatments by taxation authorities; (iii) how an entity determines taxable profits or tax losses, tax bases, unused tax losses, unused tax credits and tax rates; and (iv) how an entity considered whether it has any uncertain tax positions arising from the transfer pricing on its intergroup sales. Accordingly, the interpretation did not have any significant impact on the Group's interim condensed consolidated financial information.

Unaudited Financial Statements

Notes to Interim Condensed Consolidated Financial Information (continued)

3. Operating Segment Information

Operating segments

Six months ended 30 June 2019	EPC RMB'000 (Unaudited)	Engineering, consulting and technical services RMB'000 (Unaudited)	Total RMB'000 (Unaudited)
Segment revenue (note 4)	1 527 204	04.007	1 (11))1
Sales to external customers	1,527,204	84,027	1,611,231
Intersegment sales	22,168	4,021	26,189
Total revenue	1,549,372	88,048	1,637,420
<u>Reconciliation:</u>			
Elimination of intersegment sales			(26,189)
Revenue			1,611,231
Segment results	198,656	27,558	226,214
<u>Reconciliation:</u>			
Unallocated income and gains			85,585
Unallocated expenses			(270,212)
Share of profit or loss of an associate Finance costs			(69)
			(6,359)
Profit before tax			35,159

3. Operating Segment Information (continued)

Operating segments (continued)

Six months ended 30 June 2018	EPC RMB'000 (Unaudited)	Engineering, consulting and technical services RMB'000 (Unaudited)	Total RMB'000 (Unaudited)
Segment revenue (note 4)			
Sales to external customers	1,168,561	86,130	1,254,691
Intersegment sales	2,944	2,420	5,364
Total revenue	1,171,505	88,550	1,260,055
<u>Reconciliation:</u>			
Elimination of intersegment sales			(5,364)
Revenue			1,254,691
Segment results	181,877	21,785	203,662
<u>Reconciliation:</u>	10.024		10.024
Imputed interest income from an EPC contract Interest on discounted letters of credit	10,824	-	10,824
	(10,824)	_	(10,824) 93,793
Unallocated income and gains			(246,500)
Unallocated expenses Share of profit or loss of an associate			(240,500) 218
Finance costs			(13,557)
- mance (0313			(10,00)
Profit before tax			37,616

Unaudited Financial Statements

Notes to Interim Condensed Consolidated Financial Information (continued)

3. Operating Segment Information (continued)

Operating segments (continued)

30 June 2019	EPC RMB'000 (Unaudited)	Engineering, consulting and technical services RMB'000 (Unaudited)	Total RMB'000 (Unaudited)
Segment assets	2,145,523	94,103	2,239,626
Reconciliation:	2,173,323	54,105	2,239,020
Elimination of intersegment receivables			(28,324)
Corporate and other unallocated assets			2,952,822
Total assets			5,164,124
Segment liabilities	2,683,880	110,314	2,794,194
Reconciliation:			
Elimination of intersegment payables			(28,030)
Corporate and other unallocated liabilities			680,065
Total liabilities			3,446,229

3. Operating Segment Information (continued)

Operating segments (continued)

31 December 2018 (Audited)	EPC RMB'000	Engineering, consulting and technical services RMB'000	Total RMB'000
Segment assets	2,494,643	81,864	2,576,507
<u>Reconciliation:</u>			
Elimination of intersegment receivables			(53,486)
Corporate and other unallocated assets			3,226,324
Total assets			5,749,345
Segment liabilities	3,201,821	141,287	3,343,108
<u>Reconciliation:</u>			
Elimination of intersegment payables			(53,549)
Corporate and other unallocated liabilities			709,967
Total liabilities			3,999,526

4. Revenue, Other Income and Gains

An analysis of revenue is as follows:

	For the size ended 3	
	2019	2018
	RMB'000	RMB'000
	(Unaudited)	(Unaudited)
Revenue from contracts with customers		
Construction contracts	1,527,204	1,168,561
Design, feasibility research, consulting and technical services	84,027	86,130
Total revenue from contracts with customers	1,611,231	1,254,691

Unaudited Financial Statements

Notes to Interim Condensed Consolidated Financial Information (continued)

4. Revenue, Other Income and Gains (continued)

Disaggregated revenue information for revenue from contracts with customers

Six months ended 30 June 2019 Segments	EPC RMB'000 (Unaudited)	Engineering, consulting and technical services RMB'000 (Unaudited)	Total RMB'000 (Unaudited)
Type of goods or services			
Construction contracts	1,527,204	-	1,527,204
Design, feasibility research, consulting and			
technical services	-	84,027	84,027
Total revenue from contracts with customers	1,527,204	84,027	1,611,231
Geographical markets			
America	785,519	5,243	790,762
Mainland China	604,932	65,985	670,917
Middle East	136,753	-	136,753
Others	-	12,799	12,799
Total revenue from contracts with customers	1,527,204	84,027	1,611,231
Timing of revenue recognition			
Services transferred over time	1,527,204	84,027	1,611,231

4. Revenue, Other Income and Gains (continued)

Disaggregated revenue information for revenue from contracts with customers (continued)

Six months ended 30 June 2018 Segments	EPC RMB'000	Engineering, consulting and technical services RMB'000	Total RMB'000
	(Unaudited)	(Unaudited)	(Unaudited)
Type of goods or services			
Construction contracts	1,168,561	_	1,168,561
Design, feasibility research, consulting and			
technical services	_	86,130	86,130
Total revenue from contracts with customers	1,168,561	86,130	1,254,691
Geographical markets			
Mainland China	713,893	82,534	796,427
America	301,956	_	301,956
Middle East	152,712	_	152,712
Others	_	3,596	3,596
Total revenue from contracts with customers	1,168,561	86,130	1,254,691
Timing of revenue recognition			
Services transferred over time	1,168,561	86,130	1,254,691

4. Revenue, Other Income and Gains (continued)

Disaggregated revenue information for revenue from contracts with customers (continued)

Set out below is the reconciliation of the revenue from contracts with customers to the amounts disclosed in the segment information:

Six months ended 30 June 2019 Segments	EPC RMB'000 (Unaudited)	Engineering, consulting and technical services RMB'000 (Unaudited)	Total RMB'000 (Unaudited)
Revenue from contracts with customers			
External customers	1,527,204	84,027	1,611,231
Intersegment sales	22,168	4,021	26,189
Intersegment adjustments and eliminations	(22,168)	(4,021)	(26,189)
Total revenue from contracts with customers	1,527,204	84,027	1,611,231

Six months ended 30 June 2018	EPC	Engineering, consulting and technical services	Tatal
Segments	RMB'000	RMB'000	Total RMB'000
	(Unaudited)	(Unaudited)	(Unaudited)
Revenue from contracts with customers External customers	1,168,561	86,130	1,254,691
Intersegment sales	2,944	2,420	5,364
Intersegment adjustments and eliminations	(2,944)	(2,420)	(5,364)
Total revenue from contracts with customers	1,168,561	86,130	1,254,691

4. Revenue, Other Income and Gains (continued)

Disaggregated revenue information for revenue from contracts with customers (*continued***)**

An analysis of other income and gains is as follows:

	For the size of th	
	2019 RMB'000 (Unaudited)	2018 RMB'000 (Unaudited)
	(Onaddited)	(Onaddited)
Other income		
Government grants*	17,604	11,315
Interest income	9,970	13,727
Rental income	57,626	38,097
Gain on disposal of a subsidiary	-	25,568
Others	385	3,809
	85,585	92,516
Gains		
Foreign exchange gains	-	12,101
	85,585	104,617

* Government grants have been received from the local governments as incentives to promote and accelerate development in the local province. There are no unfulfilled conditions or contingencies relating to these grants.

5. Finance Costs

An analysis of finance costs is as follows:

		For the six months ended 30 June	
	2019 RMB'000 (Unaudited)	2018 RMB'000 (Unaudited)	
Interest on bank and other loans	6,143	6,989	
Interest expense on lease liabilities	216	-	
Interest on discounted bills and letters of credit	-	17,392	
	6,359	24,381	

6. Profit before Tax

The Group's profit before tax is arrived at after charging/(crediting):

	For the six months ended 30 June	
	2019	2018
	RMB'000	RMB'000
	(Unaudited)	(Unaudited)
Cost of services provided*	1,385,017	1,051,029
Depreciation of property, plant and equipment and investment property	25,017	23,085
Research and development costs	4,896	1,878
Amortisation of prepaid land lease payments	-	1,905
Depreciation of right-of-use assets	4,660	_
Amortisation of intangible assets	2,737	1,289
Government grants	(17,604)	(11,315)
Impairment of financial and contract assets, net		
Impairment of trade receivables, net	16,142	37,154
Reversal of impairment of contract assets, net	(14,408)	(28,993)
Impairment of other receivables, net	92	1,061
Loss on disposal of items of property, plant and equipment	-	43
Loss on disposal of items of intangible assets	-	138
Gain on disposal of a subsidiary	-	(25,567)
Employee benefit expense (including directors' and chief executive's remuneration):		
Wages and salaries	217,523	202,522
Retirement benefit scheme contributions	27,912	24,404
Equity-settled share options expenses	15,807	30,077
	261,242	257,003
Foreign exchange differences, net	2,496	(12,101)

Amounts of RMB125,968,000 and RMB124,107,000 of employee benefit expenses were included in the cost of services provided during the six months ended 30 June 2019 and 2018.

7. Income Tax

The Group is subject to income tax on an entity basis on profits arising in or derived from the tax jurisdictions in which members of the Group are domiciled and operate.

	For the six months ended 30 June	
	2019	2018
	RMB'000	RMB'000
	(Unaudited)	(Unaudited)
Current		
— Mainland China	-	_
— Elsewhere	27,589	23,153
Deferred	(3,965)	2,496
Total tax charge for the period	23,624	25,649

Pursuant to the rules and regulations of the Cayman Islands and the British Virgin Islands, the Group was not subject to any income tax in the Cayman Islands and British Virgin Islands. The Group was not liable for income tax in Hong Kong, Indonesia, Turkey, Russia, South Africa, Abu Dhabi, United Arab Emirates and Singapore as the Group did not have any assessable income arising in Hong Kong, Indonesia, Turkey, Russia, South Africa, Abu Dhabi, United Arab Emirates, Russia, South Africa, Abu Dhabi, United Arab Emirates and Singapore for the six months ended 30 June 2019 and 2018.

惠生工程 (中國) 有限公司 (Wison Engineering Limited, "Wison Engineering") was qualified as a "High and New Technology Enterprise" and was entitled to a preferential corporate income tax ("CIT") rate of 15% from 2014 to 2016. In accordance with the requirements of the tax regulations in the PRC, Wison Engineering reapplied "High and New Technology Enterprise" and obtained the certification on 23 October 2017 which will be effective for another three years from 1 January 2017. Therefore, Wison Engineering was subject to CIT at a rate of 15% for the six months ended 30 June 2019 and 2018.

The share of tax attributable to an associate amounting to RMB10,000 (six months ended 30 June 2018: RMB13,000) is included in "Share of profit or loss of an associate" in the interim condensed consolidated statement of profit or loss.

Unaudited Financial Statements

Notes to Interim Condensed Consolidated Financial Information (continued)

7. Income Tax (continued)

Pursuant to the PRC Corporate Income Tax Law, a 10% withholding tax is levied on dividends declared to foreign investors from the foreign investment enterprises established in Mainland China. The requirement is effective from 1 January 2008 and applies to earnings after 31 December 2007. A lower withholding tax rate may be applied if there is a tax treaty between Mainland China and the jurisdiction of the foreign investors. For the Group, the applicable rate is 5%. The Group is therefore liable for withholding taxes on dividends distributed by those subsidiaries established in Mainland China in respect of earnings generated from 1 January 2008. At 30 June 2019, there was no significant unrecognised deferred tax liability (2018: Nil) for taxes that would be payable on the unremitted earnings of the Group's subsidiaries as the Group has no liability to additional tax should such amounts be remitted due to the availability of double taxation relief.

8. Dividends

		For the six months ended 30 June	
	2019	2018	
	RMB'000	RMB'000	
	(Unaudited)	(Unaudited)	
Final — HK0.5 cent (2018: nil) per ordinary share	17,361	_	

9. Earnings per Share Attributable to Ordinary Equity Holders of the Parent

The calculation of the basic earnings per share amount is based on the profit for the six months ended 30 June 2019 attributable to ordinary equity holders of the parent, and the weighted average number of ordinary shares of 4,071,095,548 (six months ended 30 June 2018: 4,067,766,806) in issue during the period.

The calculation of the diluted earnings per share amount is based on the profit for the six months period ended 30 June 2019 attributable to ordinary equity holders of the parent. The weighted average number of ordinary shares used in the calculation is the number of ordinary shares in issue during the six months ended 30 June 2019, as used in the basic earnings per share calculation, and the weighted average number of ordinary shares assumed to have been issued on the deemed exercise of all dilutive potential ordinary shares into ordinary shares.

9. Earnings per Share Attributable to Ordinary Equity Holders of the Parent (continued)

The calculations of basic and diluted earnings per share are based on:

	For the six months ended 30 June	
	2019	2018
	RMB'000	RMB'000
	(Unaudited)	(Unaudited)
<u>Earnings</u>		
Profit attributable to ordinary equity holders of the parent, used in the		
basic and diluted earnings per share calculations:	11,535	8,315
Shares		
Weighted average number of ordinary shares in issue during the period		
used in the basic and diluted earnings per share calculations	4,071,095,548	4,067,766,806
Effective of dilution-weighted average number of ordinary shares	24,703,262	43,729,907
	4,095,798,810	4,111,496,713

10. Property, Plant and Equipment

	RMB'000 (Unaudited)
At 1 January 2019	877,691
Additions	9,089
Depreciation	(24,692)
At 30 June 2019	862,088

At 30 June 2019, the Group's buildings are situated in Mainland China and are held under long term leases except for the buildings with a net book value of RMB847,713,000 (31 December 2018: RMB863,615,000) which are held under a medium term lease.

11. Trade Receivables

An ageing analysis of the trade receivables as at the end of the reporting period, based on the invoice date and net of loss allowance, is as follows:

	30 June 2019 RMB'000 (Unaudited)	31 December 2018 RMB'000 (Audited)
Trade receivables:		
Within 1 month	17,754	227,440
2 to 12 months	444,385	440,396
Over 1 year	633,754	670,899
	1,095,893	1,338,735

The amounts due from a related company included in the trade receivables are as follows:

	30 June 2019 RMB'000 (Unaudited)	31 December 2018 RMB'000 (Audited)
Related company (as defined in note 15) 泰興天馬化工有限公司	73,207	73,575

12. Cash and Cash Equivalents and Pledged Deposits

	30 June 2019 RMB'000 (Unaudited)	31 December 2018 RMB'000 (Audited)
Cash and bank balances	952,389	1,375,186
Time deposits with original maturity of less than three months	280,268	127,799
Time deposits with original maturity of more than three months	315,443	372,129
	1,548,100	1,875,114
Less: Pledged bank balances and time deposits	(984,809)	(943,028)
Unpledged cash and cash equivalents	563,291	932,086

At 30 June 2019, bank balances and time deposits of RMB695,461,000 (31 December 2018: RMB700,449,000) were placed as guarantee deposits for performance of certain construction contracts and for the tendering process.

At 30 June 2019, bank balances of RMB6,847,000 (31 December 2018: RMB2,169,000) were pledged to a bank as security to obtain a letter of credit facility for the purchase of imported equipment.

At 30 June 2019, bank balances and time deposits of RMB282,501,000 (31 December 2018: RMB240,410,000) were pledged as security for bill facilities granted by the banks.

At 30 June 2019, the cash and bank balances of the Group denominated in RMB amounted to RMB871,028,000 (31 December 2018: RMB956,845,000). The RMB is not freely convertible into other currencies, however, under Mainland China's Foreign Exchange Control Regulations and Administration of Settlement, Sale and Payment of Foreign Exchange Regulations, the Group is permitted to exchange RMB for other currencies through banks authorised to conduct foreign exchange business.

Cash at banks earns interest at floating rates based on daily bank deposit rates. Short-term time-deposits are made for varying periods of between one day and three months depending on the immediate cash requirements of the Group, and earn interest at the respective short-term time deposit rates. The carrying amounts of cash and cash equivalents and the pledged bank balances and time deposits approximate to their fair values.

Unaudited Financial Statements

Notes to Interim Condensed Consolidated Financial Information (continued)

13. Trade and Bills Payables

An ageing analysis of the trade and bills payables as at the end of the reporting period, based on the invoice date, is as follows:

	30 June 2019 RMB'000 (Unaudited)	31 December 2018 RMB'000 (Audited)
Less than 1 year	1,095,543	900,923
1 to 2 years	663,773	1,272,588
2 to 3 years	124,377	228,922
Over 3 years	183,135	147,992
	2,066,828	2,550,425

14. Interest-Bearing Bank and Other Borrowings

	30 June 2019 RMB'000 (Unaudited)	31 December 2018 RMB'000 (Audited)
Current		
Bank loans repayable within one year — secured — unsecured	196,593	245,934
	196,593	245,934

14. Interest-Bearing Bank and Other Borrowings (continued)

An analysis of foreign currency loans (in original currency) is as follows:

	30 June	31 December
	2019	2018
	USD'000	USD'000
	(Unaudited)	(Audited)
US\$ denominated	-	26,800

The effective interest rates of the Group's bank and other borrowings ranged as follows:

Six months ended 30 June 2019	4.79% to 5.44%
Year ended 31 December 2018	3.87% to 5.44%

As at 30 June 2019, 惠生(中國)投資有限公司 ("Wison (China) Investment"), a fellow subsidiary of the Company, executed guarantees to certain banks in respect of bank facilities to the Group of RMB612,000,000 (31 December 2018: RMB612,000,000). As at 30 June 2019, the loans were drawn down to the extent of RMB196,593,000 (31 December 2018: RMB245,934,000) (note 15).

The carrying amounts of the interest-bearing bank borrowings approximate to their fair values.

Unaudited Financial Statements

Notes to Interim Condensed Consolidated Financial Information (continued)

15. Related Party Transactions

In addition to the related party transactions disclosed elsewhere in this Interim Financial Information, the Group had the following transactions with related parties during the six months ended 30 June 2019:

		For the six months ended 30 June	
	Notes	2019 RMB'000 (Unaudited)	2018 RMB'000 (Unaudited)
Related companies:			
Purchase of products	(a)(i)	-	8,787
Rendering of services	(a)(xvi)	-	39,826
Fellow subsidiaries:			
Rental income	(a)(ii), (a)(iii), (a)(iv)	11,095	3,913
Rendering of services	(a)(ii), (a)(iii), (a)(iv), (a)(xiv),	7,380	672
5	(a)(xv), (a)(xix)		
Services received	(a)(viii), (a)(ix), (a)(x), (a)(xi),	407,784	99,257
	(a)(xvii), (a)(xviii)		
Name of related parties	Relationship		
寧波威宇尚致投資管理合夥企業(有限合語 (Ningbo Weiyu Shangzhi Investment Management Partnership (Limited Partnership), "Ningbo Weiyu Shangzhi"	during 5 June 2018 to 2		on Engineering
江蘇新華化工機械有限公司 (Jiangsu Xinhua Chemical Engineering Ltd., "Jiangsu Xinhua ")	Co., formerly as a Chinese	Fellow subsidiary of Ningbo Weiyu Shangzhi and , formerly as a Chinese joint venture partner of Wison Engineering before 5 June 2018	
Wison Holding	Wholly owned by Mr. controlling sharehold ultimate holding comp	der of the Com	pany) and the

15. Related Party Transactions (continued)

Name of related parties	Relationship
惠生(南通)重工有限公司 (Wison (Nantong) Heavy Industry Co., Ltd., "Wison Nantong")	Indirectly wholly owned by Wison Holding and is a fellow subsidiary of the Company
Wison (China) Investment	Indirectly wholly owned by Wison Holding and is a fellow subsidiary of the Company
Wison Investment (Hong Kong) Limited ("Wison Investment (HK)")	Indirectly wholly owned by Wison Holding and is a fellow subsidiary of the Company
舟山惠生海洋工程有限公司 (Zhoushan Wison Offshore & Marine Co., Ltd., "Zhoushan Wison")	Indirectly wholly owned by Wison Holding and is a fellow subsidiary of the Company
Wison Offshore & Marine (Hong Kong) Limited ("Wison Offshore Marine")	Indirectly wholly owned by Wison Holding and is a fellow subsidiary of the Company
泰興天馬化工有限公司 (Taixing Tianma Chemical Engineering Co., Ltd., "Taixing Tianma")	Indirectly owned as to 15% by Wison Holding and was a related company from 4 January 2018
上海惠生海洋工程有限公司 (Shanghai Wison Offshore & Marine Co., Ltd., "Wison Offshore Marine Shanghai")	Indirectly owned by Wison Holding and is a fellow subsidiary of the Company
惠生(泰州)新材料科技有限公司 (Wison (Taizhou) New Material Technology, Co., Ltd., "Wison Taizhou")	Indirectly owned by Wison Holding and is a fellow subsidiary of the Company

15. Related Party Transactions (continued)

Notes:

- (a)(i) The Group and Jiangsu Xinhua entered into a renewed framework agreement effective on 25 April 2017 based on the framework agreement entered into between the Group and Jiangsu Xinhua on 26 March 2014 for a term of three years whereby the Group will purchase anchors, refractory support plunge hooks and other ancillary accessories from Jiangsu Xinhua. Under the renewed framework agreement, the annual consideration payable by Wison Engineering to Jiangsu Xinhua for the years ended 31 December 2017 and 2018 and the year ending 31 December 2019 should not be more than RMB12,000,000. During the six months ended 30 June 2018, the Group's purchases from Jiangsu Xinhua were RMB8,787,000. The purchases were made by reference to the published prices and conditions offered by Jiangsu Xinhua to its customers.
- (a)(ii) The Group leased out office space in its office building and provided property management service to Wison Nantong during the six months ended 30 June 2018. The rental income and service income inclusive of value-added tax for the six months ended 30 June 2018 from Wison Nantong were RMB2,008,000 and RMB345,000, respectively.
- (a)(iii) On 24 March 2017, the Group entered into supplemental agreements with Wison (China) Investment to amend certain terms of the lease agreement and a property management service agreement both dated 19 December 2016, effective from 1 April 2017. The rental has been adjusted to RMB3,809,000 per annum, the property management service fee has been adjusted to RMB655,000 per annum, with reference to the size of the increased gross floor area of the subject premises.

On 31 July 2018, the Group entered into further supplemental agreements with Wison (China) Investment to amend certain terms of the previous lease agreement and a property management service agreement both dated 16 December 2016 (as amended by supplemental agreements dated 24 March 2017), effective from 1 August 2018. The rental has been adjusted proportionally from RMB3,809,000 per annum to RMB15,225,000 per annum, and the property management service fee has been adjusted proportionally from RMB655,000 per annum to RMB2,275,000 per annum with reference to the size of the increased gross floor area of the subject premises.

On 14 December 2018, the Group and Wison (China) Investment renewed the afore mentioned lease agreements and property management service agreements with a rental of RMB15,225,000 per annum and property management service fee of RMB2,275,000 per annum for a term of two years commencing from 1 January 2019.

On 28 February 2019, the Group entered into an additional lease agreement with Wison (China) Investment, pursuant to which the Group leases additional premises to Wison (China) Investment for RMB6,071,000 per annum for a 24-month period commencing from 1 April 2019. The rent-free period is between 1 April 2019 to 31 May 2019. On the same date, the Group entered into the additional supplement property management service agreement with Wison (China) Investment for RMB601,000 per annum for a 24-month period commencing from 1 April 2019.

On 21 June 2019, the Group entered into an additional lease agreement with Wison (China) Investment pursuant to which the Group leases additional premises to Wison (China) Investment for RMB927,000 per annum for a 21-month period commencing from 1 July 2019. The rent-free period is between 1 July 2019 to 31 August 2019. On the same date, the Group entered into the additional property management services agreement with Wison (China) Investment for RMB91,800 per annum for a 21-month period commencing from 1 July 2019.

The rental income and service income inclusive of value-added tax for the six months ended 30 June 2019 from Wison (China) Investment amounted to RMB9,004,000 (six months ended 30 June 2018: RMB1,905,000) and RMB1,288,000 (six months ended 30 June 2018: RMB327,000), respectively.

15. Related Party Transactions (continued)

Notes: (continued)

(a)(iv) On 14 December 2018, Wison Engineering and Wison Offshore Marine Shanghai entered into a lease agreement, pursuant to which the Group leased out office space in its office building to Wison Offshore Marine Shanghai for RMB5,019,000 per annum for a one-year period commencing from 1 January 2019.

On 14 December 2018, the Group and Wison Offshore Marine Shanghai entered into a property management service agreement, pursuant to which the Group would provide property management services in relation to the premises leased to Wison Offshore Marine Shanghai for RMB750,000 per annum for a one-year period commencing from 1 January 2019.

On 25 January 2019, the Group entered into supplemental agreements with Wison Offshore Marine Shanghai to amend certain terms of the previous lease agreement and a property management service agreement both dated 14 December 2018 effective from 1 February 2019. The rental has been adjusted proportionally from RMB5,019,000 per annum to RMB4,015,000 per annum, and the property management service fee has been adjusted proportionally from RMB750,000 per annum to RMB600,000 per annum with reference to the size of the reduced gross floor area of the subject premises.

The rental income and service income inclusive of value-added tax for the six months ended 30 June 2019 from Wison Offshore Marine Shanghai amounted to RMB2,091,000 (six months ended 30 June 2018: Nil) and RMB313,000 (six months ended 30 June 2018: Nil), respectively.

- (a)(v) On 12 January 2018 and 28 February 2018, Wison Holding, as licensor, entered into trademark licensing agreements with the Group to grant the rights to use the trademarks by the Group in China and certain territories, such as Hong Kong, Russia, the United States of America, Australia, European Union, Singapore, Turkey, South Africa and Venezuela, respectively, on a perpetual and non-exclusive basis for nil consideration.
- (a)(vi) During the six months ended 30 June 2019, Wison (China) Investment executed guarantees to certain banks for bank facilities to the Group of RMB612,000,000 (six months ended 30 June 2018: RMB562,000,000) at nil consideration. As at 30 June 2019, the loans were drawn down to the extent of RMB196,593,000 (31 December 2018: RMB245,934,000) (note 14).
- (a)(vii) On 30 November 2012, Wison Holding and the Company entered into a domain name licence agreement (the "Domain Name Licence Agreement") in respect of the right to use the domain name "wison-engineering.com" registered under the name of Wison Holding (the "Domain Name"). Pursuant to the Domain Name Licence Agreement, Wison Holding has agreed to grant the Company, and the Company has accepted, a royalty-free licence to use the Domain Name on an exclusive basis at nil consideration. The Domain Name Licence Agreement is for a perpetual term and may be terminated in certain circumstances, such as if Wison Holding ceases to be a shareholder of the Company.
- (a)(viii) On 13 June 2017, Wison Engineering and Wison Nantong entered into the modules prefabrication and supply contract, pursuant to which the Group engaged Wison Nantong to design the structure, procure paint materials, prefabricate and assemble certain chemical equipment modules for a third-party project in the PRC at a total contract price of RMB102,860,000, which was later increased to RMB138,000,000. The relevant cost of services incurred by the Group during the six months ended 30 June 2019 was RMB205,000 (six months ended 30 June 2018: RMB45,213,000).
- (a)(ix) On 22 August 2017, Wison Petrochemicals (NA), LLC, an indirectly wholly-owned subsidiary of the Company, and Wison Nantong entered into a sale and purchases contract, pursuant to which the Group engaged Wison Nantong to supply pipe rack modules and spare parts for its construction project in Texas, the United States of America, at a total contract price of US\$7,376,000, which was later increased to US\$9,078,000. The relevant cost of services incurred by the Group during the six months ended 30 June 2019 was US\$1,722,000 (equivalent to RMB11,838,000) (six months ended 30 June 2018: RMB48,075,000).

15. Related Party Transactions (continued)

Notes: (continued)

- (a)(x) On 11 May 2018, Wison Petrochemicals (NA), LLC, Wison Offshore Marine and Wison Nantong entered into the Pipe and Structural Steel Fabrication Work Contract, pursuant to which Wison Petrochemicals (NA), LLC engaged Wison Offshore Marine and Wison Nantong to perform the pipe and structural steel fabrication work for a field erection of low density polyethylene (LDPE) outside battery limits (OSBL) equipment and piping installation project in Texas, the United States of America, at a total contract price of US\$1,850,000. The relevant cost of services incurred by the Group during the six months ended 30 June 2019 was US\$92,000 (equivalent to RMB636,000) (six months ended 30 June 2018: RMB5,969,000).
- (a)(xi) On 11 May 2018, Wison Petrochemicals (NA), LLC and Wison Offshore Marine entered into the Module, Stick-built Steel Structure and Piping Spool Fabrication Contract, pursuant to which Wison Petrochemicals (NA), LLC engaged Wison Offshore Marine to perform the module, stick-built steel structure and piping spool fabrication work for an ethylene glycol plant in Texas, the United States of America, at a total contract price of US\$26,000,000. The relevant cost of services incurred by the Group during the six months ended 30 June 2019 was US\$29,133,000 (equivalent to RMB200,280,000) (six months ended 30 June 2018: nil).
- (a)(xii) On 25 May 2018, Wison (China) Investment issued a letter of comfort for which Wison (China) Investment agreed to provide continuing financial support to the Company, from the date of letter of comfort to 31 December 2019 in order to enable the Company to continue its operations in the ordinary course of business and to meet its obligations for nil consideration.
- (a)(xiii) On 6 June 2018, the Group and Ningbo Weiyu Shangzhi signed a cooperation condition transfer agreement, under which Ningbo Weiyu Shangzhi will transfer 25% of the total equity interests of Wison Engineering to the Group for a total consideration of RMB350,000,000. The transaction was completed in July 2018.
- (a)(xiv) On 7 June 2018, Wison Investment (HK) entered into the Service Agreement with Wison Petrochemicals (NA), LLC, pursuant to which Wison Petrochemicals (NA), LLC shall provide consulting, marketing and new business development services in oil and gas and petrochemical fields to Wison Investment (HK) in relation to its current and proposed operations which has a term of one year from 7 June 2018 and the fees payable to Wison Petrochemicals (NA), LLC is determined based on the amount of time incurred in providing the services and is charged at an hourly rate of US\$218.75, plus out-of-pocket expenses. The annual cap for fees payable to Wison Petrochemicals (NA), LLC under the Service Agreement is US\$617,000. The relevant revenue recognised by the Group during the six months ended 30 June 2019 was US\$338,000 (equivalent to RMB2,284,000) (six months ended 30 June 2018: nil).
- (a)(xv) On 26 June 2018, Wison (China) Investment entered into the Technical Consulting Services Framework Agreement with Wison Engineering, pursuant to which Wison Engineering shall provide technical consulting services to Wison (China) Investment for its projects which is effective from 1 January 2018 and has a term of three years. The annual cap for consulting fees payable to Wison Engineering under the Technical Consulting Services Framework Agreement is RMB30,000,000. The relevant revenue recognised by the Group during the six months ended 30 June 2019 was RMB472,000 (six months ended 30 June 2018: nil).
- (a)(xvi) On 26 September 2017, Wison Engineering entered into a general engineering procurement construction contract with Taixing Tianma, pursuant to which Taixing Tianma engaged Wison Engineering to undertake the construction of its copolymerization hydrogenated oleoresin project, which had a tentative term from 20 September 2017 to 28 February 2018, for a total consideration of RMB125,420,000, which was later increased to RMB136,792,000. The relevant revenue recognised by the Group during the six months ended 30 June 2019 was nil (six months ended 30 June 2018: RMB39,826,000). The trade receivable relating to Taixing Tianma is set out in note 11.
- (a)(xvii) On 25 December 2018, Wison Petrochemicals (NA), LLC, Wison Offshore Marine and Wison Nantong entered into the module, stick-built steel structure and piping spool fabrication contract, pursuant to which Wison Petrochemicals (NA), LLC engaged Wison Offshore Marine to perform the module, stick-built steel structure and piping spool fabrication work, at a provisional lump sum price of US\$5,550,000. US\$1,000,000 was reimbursable according to actual material price and US\$4,500,000 was based on unit rate. The relevant cost of services incurred by the Group during the six months ended 30 June 2019 was US\$1,064,000 (equivalent to RMB7,315,000) (six months ended 30 June 2018: nil).

15. Related Party Transactions (continued)

Notes: (continued)

- (a)(xviii) On 24 January 2019, Wison Engineering and Zhoushan Wison entered into the modules prefabrication and supply contract, pursuant to which the Group engaged Zhoushan Wison to design the structure, procure materials, assemble certain equipment modules for a third-party project in the PRC, at a total contract price of RMB340,000,000. The relevant cost of services incurred by the Group during the six months ended 30 June 2019 was RMB187,510,000 (six months ended 30 June 2018: nil).
- (a)(xix) On 12 March 2019, Wison Engineering entered into a general engineering procurement construction contract with Wison Taizhou, pursuant to which Wison Taizhou engaged Wison Engineering to provide engineering design, equipment and materials procurement and construction services for the project, at a total contract price of RMB447,880,000, which was later decreased to RMB440,250,000. The relevant revenue recognised by the Group during the six months ended 30 June 2019 was RMB3,023,000 (six months ended 30 June 2018: nil).

In the opinion of the directors of the Company, the transactions between the Group and Ningbo Weiyu Shangzhi, Jiangsu Xinhua, Wison Nantong, Wison Holding, Wison (China) Investment, Wison Offshore Marine Shanghai, Wison Investment (HK), Zhoushan Wison, Wison Offshore Marine, Wison Taizhou and Taixing Tianma were conducted based on mutually agreed terms.

	30 June 2019 RMB'000 (Unaudited)	31 December 2018 RMB'000 (Audited)
Due from fellow subsidiaries:	202	261
Wison Nantong	293	361
Wison Offshore Marine Shanghai	2,888	180
Wison Offshore Marine	-	168,357
Wison (China) Investment	3,885	20
	7,066	168,918
Due to fellow subsidiaries:		
Wison Nantong	26,630	37,083
Wison Offshore Marine	27,281	-
Zhoushan Wison	39,105	4
Wison Taizhou	42,665	-
Wison (China) Investment	200	-
	135,881	37,087
Due to an associate:		
河南創思特工程監理諮詢有限公司 ("Henan Chuangsite")	630	630

(b) Balances with related parties:

The balances with fellow subsidiaries and an associate are unsecured, interest-free and repayable on demand. The carrying amounts of the balances with the related parties approximate to their fair values.

16. Share Capital

	30 June 2019 (Unaudited)	31 December 2018 (Audited)
Number of ordinary shares		
Authorised:		
Ordinary shares of HK\$0.1 each	20,000,000,000	20,000,000,000
Issued:		
Ordinary shares of HK\$0.1 each	4,072,224,200	4,070,608,200
	30 June	31 December
	2019	2018
	RMB'000	RMB'000
	(Unaudited)	(Audited)
Authorised:		
Ordinary shares of HK\$0.1 each	1,622,757	1,622,757
Issued:		
Ordinary shares of HK\$0.1 each	330,439	330,299

A summary of movements in the Company's share capital is as follows:

	Number of shares in issue	Share capital RMB'000	Share premium account RMB'000	Total RMB'000
At 1 January 2019	4,070,608,200	330,299	861,129	1,191,428
Share options exercised	1,616,000	140	4,107	4,247
At 30 June 2019	4,072,224,200	330,439	865,236	1,195,675

16. Share Capital (continued)

The subscription rights attaching to 1,616,000 share options were exercised at the subscription price of HK\$0.837 per share, resulting in the issue of 1,616,000 shares for a total cash consideration, before expenses, of HK\$1,353,000 (equivalent to RMB1,170,000) and a share premium of HK\$1,191,000 (equivalent to RMB1,030,000). An amount of RMB3,077,000 was transferred from the share option reserve to share premium account upon the exercise of the share options.

17. Fair Value and Fair Value Hierarchy of Financial Instruments

Management has assessed that the fair values of cash and cash balances, pledged bank balances and time deposits, amounts due from fellow subsidiaries, trade and bills receivables, contract assets, financial assets included in prepayments and other receivables, trade and bills payables, financial liabilities included in other payables and accruals, interest-bearing bank borrowings, dividend payable, amounts due to fellow subsidiaries and an amount due to an associate approximate to their carrying amounts largely due to the short term maturities of these instruments.

The carrying amounts and fair values of the Group's financial instruments, other than those with carrying amounts that reasonably approximate to fair values, are as follows:

	Carrying amounts		Fair values	
	30 June	31 December	30 June	31 December
	2019	2018	2019	2018
	RMB'000	RMB'000	RMB'000	RMB'000
	(Unaudited)	(Audited)	(Unaudited)	(Audited)
Financial assets				
Equity investments designated at				
fair value through other				
comprehensive income	164,741	_	164,741	_

Unaudited Financial Statements

Notes to Interim Condensed Consolidated Financial Information (continued)

17. Fair Value and Fair Value Hierarchy of Financial Instruments (continued)

The Group's finance department headed by the finance manager is responsible for determining the policies and procedures for the fair value measurement of financial instruments. The finance manager reports directly to the chief financial officer. At each reporting date, the finance department analyses the movements in the values of financial instruments and determines the major inputs applied in the valuation. The valuation is reviewed and approved by the chief financial officer. The valuation process and results are discussed with the board of directors twice a year for interim and annual financial reporting.

The fair values of the financial assets are included at the amount at which the instrument could be exchanged in a current transaction between willing parties, other than in a forced or liquidation sale. The equity investment of the Group is a listed company, and the fair values of listed equity investments are based on quoted market prices.

Fair value hierarchy

The following tables illustrate the fair value measurement hierarchy of the Group's financial instruments:

Assets measured at fair value:

As at 30 June 2019

surement using	Fair value mea	
Significant	Significant	Quoted prices
		in active markets
	-	(Level 1)
RMB'000	RMB'000	RMB'000
(Unaudited)	(Unaudited)	(Unaudited)
nt le ts 3)	Significar unobservabl input (Level 3 RMB'00	SignificantSignificantobservableunobservableinputsinputs(Level 2)(Level 3)RMB'000RMB'000

Equity investments designated at fair				
value through other comprehensive				
income	164,741	_	-	164,741

The Group did not have any financial assets measured at fair value as at 31 December 2018.

During the period, there were no transfers of fair value measurements between Level 1 and Level 2 and no transfers into or out of Level 3 for both financial assets and financial liabilities (six months ended 30 June 2018: Nil).

18. Contingent Liabilities

During 2018, a sub-contractor of Wison Engineering filed a claim with the Sichuan Province's Higher People's Court against Wison Engineering for additional payment of construction costs and the interest arising from the overdue payment of construction costs of approximately RMB211,316,000.

During 2018, another sub-contractor of Wison Engineering filed a claim with the Sichuan Province's Higher People's Court against Wison Engineering for additional payment of construction costs and the interest arising from the overdue payment of construction costs of approximately RMB132,322,000.

During the six months ended 30 June 2019, a customer of Wison Engineering, filed a claim with the Sichuan Province's Higher People's Court against Wison Engineering for the compensation of construction procrastination and cost overruns with the total amount of approximately RMB26,796,000.

During the six months ended 30 June 2019, a sub-contractor of Wison Engineering has been accused by its own sub-contractor and Wison Engineering has also been named as a defendant to undertake joint liability for the payment of construction costs of approximately RMB45,360,000.

As of the date of approval of the financial statements, Wison Engineering and the first two subcontractors and the customer have completed the first pre-trial evidence exchange in court and cross-examination, and trials are yet to be scheduled. Wison Engineering and the fourth subcontractor are still in the process of first pre-trial evidence exchange and trial is yet to be scheduled. The directors of the Company are of the opinion that, on the basis of the available evidence and having taken legal advice, the claims above are without merits and the possibility for the Group to be subject to additional payment claims is remote. Accordingly, no provision was made with respect to the aforementioned claims as at 30 June 2019.

19. Events after the Reporting Period

(1) On 25 July 2019, the Group entered into the convertible bond purchase agreement with Lucky Rich Holdings Limited ("Lucky Rich"), an investment holding company incorporated in Samoa with limited liability, pursuant to which the Group agreed to acquire from Lucky Rich the convertible bonds of CIMC-TianDa Holdings Company Limited ("CIMC-TianDa") in a principal amount of approximately RMB130,713,000 at a cash consideration of HK\$100,000,000.

The maturity date of the convertible bonds will be 30th anniversary of the issue date of 23 April 2018. The convertible bond bear interest from and including the issue date at the rate of 0.1% per annum, payable annually in arrears on each anniversary from the issue date.

Subject to certain conditions, each holder of the convertible bonds has the right to convert all or part of the convertible bonds held by it (if in part, the principal amount of convertible bonds to be converted shall be in the minimum amount of RMB10,000,000 or the whole outstanding principal amount of the convertible bonds) into the ordinary shares of CIMC-TianDa as fully paid at any time during the period from the issue date to the maturity date. The conversion price is HK\$0.366 per share, which is subject to adjustment upon the occurrence of consolidation, subdivision or reclassification of shares. The number of shares to be issued on conversion of a convertible bond will be determined by dividing the Hong Kong Dollar equivalent of the Renminbi principal amount of the convertible bond to be converted (at the fixed exchange rate of HK\$1.00: RMB0.85) by the conversion price in effect on the conversion date.

(2) On 6 August 2019, the Group was granted an interest-bearing bank loan for a total amount of RMB900,000,000 with annual interest rate of 5.88% and maturity on 6 August 2034.

20. Approval of the Interim Condensed Consolidated Financial Statements

The unaudited interim condensed consolidated financial statements were approved and authorised for issue by the Board of Directors on 27 August 2019.