ANNUAL REPORT

2019年報

RICI HEALTHCARE HOLDINGS LIMITED 瑞慈醫療服務控股 有限公司

CONTENTS

Definitions	2
Corporate Profile	6
Milestones	8
Financial Highlights	9
Financial Summary	10
Chairman's Statement	11
Profiles of Directors and Senior Management	13
Management Discussion and Analysis	18
Corporate Governance Report	31
Environmental, Social and Governance Report	59
Directors' Report	75
Independent Auditor's Report	93
Financial Statements and Notes to the Financial	99
Statements	

In this annual report, unless the context otherwise requires, the following expressions shall have the following meanings.

"2020 AGM"	the AGM to be held on June 19, 2020
"AGM"	annual general meeting of the Company
"Articles of Association" or "Articles"	the memorandum and articles of association of our Company, as amended from time to time
"Audit Committee"	the audit committee of the Board
"Beijing Rich"	Beijing Rich Ruitai Clinic Co., Ltd. (北京瑞慈瑞泰綜合門診部有限公司), a company established in the PRC with limited liability on May 20, 2015 and an indirectly wholly-owned subsidiary of the Company
"Board of Directors" or "Board"	our board of Directors
"BVI"	British Virgin Islands
"CG Code"	the "Corporate Governance Code" as contained in Appendix 14 to the Listing Rules
"Changzhou Rich Hospital"	Changzhou Rich Obstetrics & Gynecology Hospital Co., Ltd.(常州瑞慈婦產醫院), a company established in the PRC with limited liability on July 12, 2016, which operates a high-end obstetrics, gynecology and pediatrics hospital established in Changzhou City, Jiangsu Province
"Chelsea Grace"	Chelsea Grace Holdings Limited (翠慈控股有限公司), a company established in the BVI with limited liability on July 11, 2014, which is entirely owned by Dr. Mei
"Chengdu Rich"	Chengdu Jinjiang Rich Clinic Co., Ltd. (成都錦江瑞慈門診部有限公司), a company established in the PRC with limited liability on November 6, 2013, which is an indirectly wholly-owned subsidiary of our Company
"China" or "PRC"	the People's Republic of China, which for the purpose of this annual report and for geographical reference only, excludes Hong Kong, Macau and Taiwan
"Company", "our Company", "Rici", "Group", "our Group", "we" or "us"	Rici Healthcare Holdings Limited (瑞慈醫療服務控股有限公司), a company incorporated under the laws of the Cayman Islands with limited liability on July 11, 2014 and except where the context indicated otherwise, (i) our subsidiaries and (ii) with respect to the period before our Company became the holding company of our present subsidiaries, the businesses operated by such

subsidiaries or their predecessors (as the case may be)

× ×

"Company Secretary"	the secretary of the Company
"Controlling Shareholder(s)"	Dr. Mei and Chelsea Grace or any one of them
"Director(s)"	the director(s) of our Company or any one of them
"Dr. Fang"	Dr. Fang Yixin, our chairman, executive Director and the spouse of Dr. Mei
"Dr. Mei"	Dr. Mei Hong, our executive Director, Controlling Shareholder and the spouse of Dr. Fang
"Grade A, Grade B and Grade C"	hospitals in China can be categorized into Class I, II and III in terms of service quality, management level, medical equipment, hospital size and medical technology. Each class can be further divided into Grade A, Grade B and Grade C. Class III Grade A hospitals are the top level hospitals in China
"Hangzhou Rich"	Hangzhou Rich Medical Clinic Co., Ltd. (杭州瑞慈醫療門診部有限公司), a company established in the PRC with limited liability on December 1, 2016 and an indirectly wholly-owned subsidiary of the Company
"Hefei Haoze"	Hefei Haoze Health Management Co., Ltd. (合肥浩澤健康管理有限公司), a company established in the PRC with limited liability on February 16, 2015 and an indirectly wholly-owned subsidiary of the Company
"Hefei Rich"	Hefei Shushan Rich Clinic Co., Ltd. (合肥蜀山瑞慈健康體檢門診部有限公司), a company established in the PRC with limited liability on June 29, 2015, which is a wholly-owned subsidiary of Hefei Haoze
"HK\$" or "Hong Kong dollars"	Hong Kong dollars and cents, each being the lawful currency of Hong Kong
"HKFRS"	Hong Kong Financial Reporting Standards
"Hong Kong"	the Hong Kong Special Administrative Region of the PRC
"IPO"	the initial public offering of the Company, having become unconditional in all aspects on October 6, 2016
"Listing"	the listing of the Shares on the Main Board of the Stock Exchange
"Listing Date"	October 6, 2016, on which the Shares were listed and from which dealings therein were permitted to take place on the Stock Exchange
"Listing Rules"	the Rules Governing the Listing of Securities on The Stock Exchange of Hong Kong Limited (as amended from time to time)

2019 Annual Report

З

"Model Code"	the "Model Code for Securities Transactions by Directors of Listed Issuers" set out in Appendix 10 to the Listing Rules
"M&A"	mergers and acquisitions
"Nanjing Rich"	Nanjing Rich Clinic Co., Ltd. (南京瑞慈門診部有限責任公司), a company established in the PRC with limited liability on December 1, 2008, which is an indirectly wholly-owned subsidiary of our Company
"Nantong Meidi"	Nantong Rich Meidi Elderly Care Center Co., Ltd. (南通瑞慈美邸護理院有限公司), a company established in the PRC with limited liability on August 19, 2014, which is a subsidiary of joint venture of our Group
"Nantong Rich Hospital"	Nantong Rich Hospital Co., Ltd. (南通瑞慈醫院有限公司), a company established in the PRC with limited liability on August 14, 2000, which is an indirectly wholly-owned subsidiary of our Company
"NDRC"	the National Development and Reform Commission of the PRC (中華人民共和國 國家發展和改革委員會)
"NHC"	the National Health Commission of the PRC (中華人民共和國國家衛生健康委員會)
"Nomination Committee"	the nomination committee of the Board
"OGP"	obstetrics, gynecology and pediatrics
"Prospectus"	the prospectus of the Company dated September 26, 2016
"Pre-IPO Share Option Scheme"	the pre-IPO share option scheme adopted by the Company on September 19, 2016
"Remuneration Committee"	the remuneration committee of the Board
"RMB"	Renminbi, the lawful currency of the PRC
"Rici Shuixian"	Shanghai Shuixian Obstetrics & Gynecology Hospital Co. Ltd. (上海瑞慈水仙婦兒醫院有限公司), a company established in the PRC with limited liability on October 17, 2016 and an indirectly non-wholly-owned subsidiary of the Company

"SFO"	the Securities and Futures Ordinance (Chapter 571 of the Laws of Hong Kong), as amended, supplemented or otherwise modified from time to time
"Shanghai Rich"	Shanghai Rich Clinic Co., Ltd. (上海瑞慈門診部有限公司), a company established in the PRC with limited liability on February 14, 2007, which is an indirectly wholly-owned subsidiary of our Company
"Share(s)"	ordinary share(s) of US\$0.0001 each in the issued share capital of the Company
"Shareholder(s)"	holder(s) of Shares
"Share Option Scheme"	the share option scheme conditionally adopted by our Company on September 19, 2016
"Shenzhen Rich Medical Exam"	Shenzhen Rich Medical Examination Management Co., Ltd. (深圳瑞慈健康體 檢管理有限公司), a company established in the PRC with limited liability on September 17, 2010, which is an indirectly wholly-owned subsidiary of our Company
"Stock Exchange"	The Stock Exchange of Hong Kong Limited
"Wuhan Rich"	Wuhan Rich Clinic Co., Ltd. (武漢瑞慈門診部有限公司), a company established in the PRC with limited liability on January 29, 2015, which is an indirectly wholly-owned subsidiary of our Company
"Wuxi Rich OGP Hospital"	Wuxi Rich Obstetrics, Gynecology and Pediatric Hospital (無鍚瑞慈婦兒醫院)
"%"	per cent.

5

Corporate Profile

BOARD OF DIRECTORS

Executive Directors

- Dr. Fang Yixin (Chairman and appointed as Chief Executive Officer with effect from March 20, 2019)
- Dr. Mei Hong
- Mr. Lu Zhenyu (Chief Executive Officer and resigned with effect from March 20, 2019)
- Dr. Wang Weiping (resigned with effect from March 20, 2019)

Mr. Fang Haoze (appointed with effect from June 24, 2019) Ms. Lin Xiaoying (appointed with effect from June 24, 2019)

Non-executive Director Ms. Jiao Yan Mr. Yao Qiyong

Independent Non-executive Directors Dr. Wang Yong Ms. Wong Sze Wing

Mr. Jiang Peixing

COMPANY SECRETARY

Ms. Chau Hing Ling (*LLM*, *FCIS*, *FCS*) (resigned with effect from December 31, 2019)Mr. Chen Kun (appointed with effect from January 1, 2020)

AUTHORISED REPRESENTATIVES

Dr. Fang Yixin
Ms. Chau Hing Ling (*LLM*, FCIS, FCS) (resigned with effect from December 31, 2019)
Mr. Chen Kun (appointed with effect from January 1, 2020)

AUDIT COMMITTEE

Ms. Wong Sze Wing *(Chairlady)* Ms. Jiao Yan Dr. Wang Yong

REMUNERATION COMMITTEE

Mr. Jiang Peixing (*Chairman*)Ms. Wong Sze WingMr. Lu Zhenyu (resigned with effect from March 20, 2019)Dr. Mei Hong (appointed with effect from March 20, 2019)

NOMINATION COMMITTEE

Dr. Fang Yixin *(Chairman)* Dr. Wang Yong Mr. Jiang Peixing

AUDITOR

PricewaterhouseCoopers Certified Public Accountants Registered Public Interest Entity Auditor 22/F, Prince's Building Central, Hong Kong

REGISTERED OFFICE

4th Floor, Harbour Place, 103 South Church Street, P.O. Box 10240, Grand Cayman KY1-1002, Cayman Islands

HEADQUARTERS AND PRINCIPAL PLACE OF BUSINESS IN THE PRC

20/F, Building 1 Donghang Binjiang Center No. 277 Longlan Road Xuhui District Shanghai, PRC

PRINCIPAL PLACE OF BUSINESS IN HONG KONG

Unit 2413A, 24/F. Tower One, Lippo Centre 89 Queensway, Admiralty Hong Kong

Corporate Profile

PRINCIPAL BANKERS

Standard Chartered Bank (Hong Kong) Limited 4-4A Des Voeux Road Central Hong Kong

Shanghai Pudong Development Bank Zhangjiang Hi-Tech Park Branch 151 Keyuan Road Pudong New District Shanghai PRC

China Merchants Bank Jinshajiang Road Branch 1759 Jinshajiang Road Putuo District Shanghai PRC

Bank of Communications Shanghai Zhang Jiang Sub-branch 560 Songtao Road Pudong New District Shanghai PRC

Bank of Shanghai Zhangjiang Sub-branch No.665 Zhang Jiang Road Pudong New District Shanghai PRC

HONG KONG LEGAL ADVISER

Wilson Sonsini Goodrich & Rosati Suite 1509, 15/F, Jardine House 1 Connaught Place, Central Hong Kong

PRINCIPAL SHARE REGISTRAR AND TRANSFER OFFICE

Harneys Services (Cayman) Limited 4th Floor, Harbour Place 103 South Church Street P.O. Box 10240 Grand Cayman KY1-1002 Cayman Islands

HONG KONG BRANCH SHARE REGISTRAR

Computershare Hong Kong Investor Services Limited Shops 1712-1716, 17th Floor Hopewell Centre 183 Queen's Road East Wanchai Hong Kong

STOCK CODE AND BOARD LOT

Stock Code: 1526 Board Lot: 1,000

WEBSITE

www.rich-healthcare.com

2019 Annual Report

Milestones

Year	Events	
2000	• We established our firs	t operating entity, Nantong Rich Hospital
2002	Nantong Rich Hospital	came into operation
2007	• Our first medical exam	nation center, Shanghai Rich, was established
2008	• We expanded our med	ical examination business into Jiangsu Province by establishing Nanjing Rich
2010	We expanded into Gua	ngdong Province by establishing Shenzhen Rich Medical Exam
2013	• We expanded our med Rich	ical examination business into Sichuan Province by establishing Chengdu
2015		ical examination business into Hubei Province, Anhui Province and Beijing by th, Hefei Rich and Beijing Rich, respectively
2016	• Our Shares are listed o code: 1526	n the Main Board of the Stock Exchange on October 6, 2016 with stock
2017	We expanded our med Rich	ical examination business into Zhejiang Province by establishing Hangzhou
	We have finished estable	lishment of Changzhou Rici Hospital and Rici Shuixian
2018		ical examination business into Fujian Province and Shandong Province by ch and Jinan Rich, respectively
	 We expanded our gene Phase II, which is still i 	eral hospital business through the expansion project of Nantong Rich Hospital n progress
	Nantong Rich Hemodia	lysis Center commenced operation
2019	Rich Women's and Ch	Idren's Hospital commenced operation
		a team of experts, Nantong Rich Hospital established "Rich Shanghai Cancer 中心)", introducing advanced medical technologies
	• "VMEDIC International	Health Examination" a high and health examination brand officially landed

• "XMEDIC International Health Examination", a high-end health examination brand officially landed, and the first XMEDIC commenced operation in Nanjing

Financial Highlights

Since January 1, 2019, the Group has adopted HKFRS 16 Leases, and our annual results for the year ended December 31, 2019 as highlighted below have taken into account the impacts brought by such standard:

- revenue for the year ended December 31, 2019 amounted to RMB1,726.2 million, representing an increase of 25.6% from RMB1,373.9 million for the year ended December 31, 2018;
- gross profit for the year ended December 31, 2019 amounted to RMB484.0 million, representing an increase of 25.3% from RMB386.2 million for the year ended December 31, 2018;
- loss attributable to owners of the Company for the year ended December 31, 2019 amounted to RMB69.2 million, as compared to loss attributable to owners of the Company of RMB53.8 million for the year ended December 31, 2018; and
- adjusted EBITDA for the year ended December 31, 2019 was RMB404.7 million, representing an increase of 137.1% from RMB170.7 million for the year ended December 31, 2018.

The Board is of the view that the adoption of HKFRS 16 effectively accelerates the related expenses charged in the early stage of the leasing period. An analysis on the impacts from the adoption of HKFRS 16 is set out in the section headed "Management Discussion and Analysis – Accounting Implications of Adoption of HKFRS 16 – Leases" in this annual report. For purpose of comparison with the results for the year ended December 31, 2018 during which HKFRS 16 had not been adopted, the key adjusted annual results for the year ended December 31, 2019 without taking into account the adoption of HKFRS 16 are set out as follows:

- adjusted gross profit for the year ended December 31, 2019 would amount to RMB445.2 million, representing an increase of 15.3% from RMB386.2 million for the year ended December 31, 2018;
- adjusted loss attributable to owners of the Company for the year ended December 31, 2019 would amount to RMB46.3 million, representing a decrease of RMB7.5 million in loss attributable to owners of the Company, as compared to RMB53.8 million for the year ended December 31, 2018; and
- adjusted EBITDA for the year ended December 31, 2019 would amount to RMB196.4 million, representing an increase of 15.1% from RMB170.7 million for the year ended December 31, 2018.

Financial Summary

	For the Year Ended December 31,				
	2015	2016	2017	2018	2019
	RMB'000	RMB'000	RMB'000	RMB'000	RMB'000
Revenue	802,796	935,383	1,080,149	1,373,936	1,726,206
Gross profit	280,043	354,131	401,154	386,203	483,982
Profit/(loss) before income tax	49,587	90,982	(108,914)	(175,747)	(168,248)
Income tax (expense)/credit	(20,471)	(36,593)	6,234	39,470	(2,250)
Profit/(loss) for the year	29,116	54,389	(102,680)	(136,277)	(170,498)
Profit/(loss) attributable to:					
Owners of the Company	28,982	58,924	(62,166)	(53,836)	(69,163)
Non-Controlling interests	134	(4,535)	(40,514)	(82,441)	(101,335
Adjusted EBITDA Note	173,802	249,922	153,721	170,708	404,665

	As at December 31,				
	2015	2016	2017	2018	2019
	RMB'000	RMB'000	RMB'000	RMB'000	RMB'000
Total assets	891,110	1,579,792	2,063,347	2,362,676	4,070,577
Total liabilities	683,261	629,037	1,133,293	1,655,614	3,507,641
Equity attributable to the owners of					
the company	207,160	947,301	902,247	694,501	644,235

Note:

To supplement our consolidated financial statements which are presented in accordance with HKFRS, we also use adjusted EBITDA as an additional financial measure to evaluate our financial performance by eliminating the impact of items that we do not consider indicative of the performance of our business, which has taken into account the impact of the adoption of HKFRS 16. Please refer to page 26 of this annual report for more details.

Chairman's Statement

To the Shareholders,

On behalf of the Board, I would like to present this annual report of the Group for the year ended December 31, 2019.

In 2019, with support from the government, China's healthcare industry continued to develop steadily and healthily. 2019 has seen the promulgation of a number of medical reform policies and successive favorable policies on medical services and the growing and strengthening of the government's support to private medical institutions. In January 2019, NHC, NDRC and sixteen other ministries and commissions issued the Action Plan for Pushing Forward the Formation of a Strong Domestic Public Services Market through Shoring up Weak Spots, Overcoming Drawbacks and Enhancing Quality (《加 大力度推動社會領域公共服務補短板強弱項提質量促進形成強大國內市場的行動方案》). It supports private entities and individuals to establish and operate high-standard general clinics, and penetrate various specialized service areas such as ophthalmology, orthopedics, stomatology, obstetrics and gynecology, pediatrics, oncology, psychiatry, medical cosmetology and other specialties, as well as traditional Chinese medicine, rehabilitation, nursing, and physical examination, and accelerate the establishment of a number of competitive and prestigious services centers in these areas. In June 2019, NHC, NDRC and eight other ministries and commissions jointly issued the Opinions on Promoting Sustainable, Healthy and Standardized Development of Private Medical Institutions (《關於促進社會辦醫持續健康規範發展的意見》) to, among others, "guide private entities and individuals to establish medical institutions such as rehabilitation medical centers, nursing centers, medical examination centers, eye hospitals and OGP hospitals, and set up independent medical institutions such as medical testing laboratories, pathology diagnosis centers, medical imaging centers and hemodialysis centers featuring chain-and-group operations".

In 2019, in capital market, China's healthcare industry continued to attract large amounts of capital and saw consolidations by leading players in 2019. A number of large-scale investment and financing activities in healthcare industry received wide attention of the public. Many strategic investors and M&A funds have long-term layout in the healthcare industry. Growing mergers, acquisitions and restructurings may lead to a reshuffle of the industry in the future, which presents both opportunities and challenges for market players.

Given such government policies and capital market, the Group remained true to its original aspiration, adhered to professional healthcare standards, and implemented the Group's strategies of "Solidify One Foundation (i.e. Nantong Rich Hospital) and Focus on Two Main Businesses (i.e. medical examination business and OGP business)". During 2019, the Group continued to optimize its internal management system in terms of standardization, refinement and scientification for its general hospitals, medical examination centers and specialty hospitals. The Group endeavored to improve its medical technology, hardware equipment and service level, and was able to maintain a good brand reputation in healthcare industry and beyond.

Nantong Rich Hospital not only provides the Group with professional medical technical support and endorsement to the Group's professional-level medical service brand in various medical fields, but also provides the Group with continued supply of professional healthcare management personnel. In 2019, Nantong Rich Hospital operated well and its business grew steadily. In addition, Nantong Rich Hospital actively carried out professional medical cooperation to enhance its medical technology level. Nantong Meidi, under Nantong Rich Hospital, enjoyed good reputation with full bed utilization rate in 2019. Further leveraging its synergy with Nantong Rich Hospital, Nantong Rich Hemodialysis Center (南通瑞慈血透中心), which commenced operation in 2018, recorded a fast growth in its business volume in 2019. In 2019, revenue from general hospital business amounted to RMB522.4 million, representing an increase of 34.0% from 2018.

Chairman's Statement

In 2019, the Group's medical examination business made a tremendous progress and achieved a stable increase in revenue. In order to keep our medical examination services at a professional medical-grade level, our medical examination centers adhered to direct operation mode. At the same time, in order to meet our customers' need for clinic service, the Group has set up embedded clinics to provide comprehensive post-examination value-added healthcare services. It is worth highlighting that in 2019, we launched "XMEDIC International Health Examination (幸元會國際健檢)" to provide ultra-high-net-worth individuals with health examination services using high-end equipment and introducing high-end and sophisticated Japanese medical examination. Nanjing XMEDIC (南京幸元會) commenced operation in the fourth quarter of 2019, and Shanghai XMEDIC (上海幸元會) will officially commence operation in early 2020. In 2019, the number of visits for our medical examination segment amounted to 2,306,195 and its segment revenue amounted to RMB1,170.5 million, representing an increase of 18.3% from 2018.

As the youngest segment among the three major business segments of the Group, our specialty hospital business ("Rici OGP Segment") continued to explore for a suitable business mode in 2019, and demonstrated a potential for business surge in the future. Although there has been a downward pressure for the overall birth rate in China, the demand for high-end OGP services in the first-and-second-tier cities has been rising. We believe Rici OGP Segment will benefit from such macro environment. In June 2019, our third OGP hospital commenced operation in Wuxi. Since then, there have been three OGP hospitals operated under Rici OGP Segment (the other two are located in Shanghai and Changzhou respectively). All of these three hospitals are situated in prime locations, and their geographical advantages are unique. Moreover, the official strategic partnership between Rici OGP Segment and Obstetrics and Gynecology Hospital of Fudan University (復旦大學附屬婦產科醫院) allows our OGP hospitals to access and benefit from the best OGP doctors resources in Shanghai. Besides, the three OGP hospitals have auxiliary medical level maternity care centers, which are scarce in market. These maternity care centers provide 24-hour services featuring medical support and comprehensive care. In 2019, childbirth under the OGP segment amounted to 520 and its segment revenue amounted to RMB55,041 thousand.

Lastly, on behalf of the Board, I would like to express my sincere gratitude to the Shareholders, investors and cooperating partners of the Group for their continuous support to, and trust in, us over the past year. At the same time, I would also like to express my sincere respect for the dedication and efforts of our management team and all of our staff members. At this point of time, our people across our country are working hard together to fight the Novel Coronavirus Pneumonia. As a member of the healthcare community, Rici feels more responsibility to provide healthcare services. Although the market inevitably has its ups and downs, Rici will strive to adhere to its original aspiration of providing professional and high-quality healthcare services to our people in China, spare no efforts in pushing forward our business development, and create good return for our Shareholders at the same time.

Chairman Fang Yixin

March 31, 2020

Below are the brief profiles of the current Directors and senior management of the Group.

Directors

The Board currently consists of nine Directors, comprised of four executive Directors, two non-executive Director and three independent non-executive Directors. The following table sets forth information regarding the Directors.

			Date of Appointment as
Name	Age	Position	Director
Executive Directors			
Dr. Fang Yixin (方宜新)	55	Chairman, executive Director	February 3, 2016 (appointed as
		and chief executive Officer	chief executive officer with effect
			from March 20, 2019)
Dr. Mei Hong (梅紅)	55	Executive Director	July 11, 2014
Mr. Lu Zhenyu (盧振宇)	50	Chief executive officer and	February 3, 2016 (resigned with
		executive Director	effect from March 20, 2019)
Dr. Wang Weiping (王衛平)	68	Executive Director	June 23, 2016 (re-designated on
			June 6, 2017 and resigned with
			effect from March 20, 2019)
Mr. Fang Haoze (方浩澤)	31	Executive Director	June 24, 2019
Ms. Lin Xiaoying (林曉穎)	42	Executive Director	June 24, 2019
Non-executive Director			
Ms. Jiao Yan (焦焱)	42	Non-executive Director	February 3, 2015
Mr. Yao Qiyong (姚其湧)	56	Non-executive Director	June 6, 2017
Independent non-executive Directors			
Dr. Wang Yong (王勇)	54	Independent non-executive Directo	
Ms. Wong Sze Wing (黃斯穎)	41	Independent non-executive Directo	,
Mr. Jiang Peixing (姜培興)	52	Independent non-executive Directo	r June 6, 2017

13

Executive Directors

Dr. Fang Yixin (方宜新), aged 55, is the chairman of the Board, an executive Director and the chief executive officer of our Company. Dr. Fang is responsible for managing the overall business operations and strategic planning of our Group. Dr. Fang has over 26 years of experience in the healthcare industry and is a founder of our Group. Prior to establishing our Group, Dr. Fang served as a medical doctor in the Affiliated Hospital of Nantong University (南通大學附屬醫院) from September 1986 to July 1992. In 1992, Dr. Fang first ventured into the healthcare industry and set up Jiangsu Tayoi Cosmetics Co., Ltd. (江蘇東洋之花化妝品股份有限公司) and has been its director since then. Dr. Fang established the first company of our Group, Nantong Rich Hospital, in August 2000. He has also served as an executive director of the majority of our Group companies. Dr. Fang is not and has not been a director of any other listed company in Hong Kong or overseas in the past three years. Dr. Fang graduated from Yangzhou College of Medicine (揚州醫學院) (currently known as Yangzhou University School of Medicine) majoring in medicine in August 1986 and an EMBA from Tsinghua University in July 2006, and obtained a doctor degree of business administration from University of Minnesota in 2018.

Dr. Mei Hong (梅紅), aged 55, is an executive Director. Dr. Mei is responsible for logistics management, information management engineering management and internal audit of our Group. Prior to establishing our Group, Dr. Mei served as a medical doctor in Nantong Women and Children Health Clinic (南通市婦幼保健院) from September 1986 to December 1999. Dr. Mei, as a co-founder of our Group, has been a director of Nantong Rich Hospital since its inception and as director of the majority of our Group companies. Dr. Mei is not and has not been a director of any other listed company in Hong Kong or overseas in the past three years. Dr. Mei graduated from Yangzhou College of Medicine (揚州醫學院) (currently known as Yangzhou University School of Medicine) majoring in clinical medicine in August 1986.

Mr. Fang Haoze (方浩澤), aged 31, is an executive Director, executive vice president of the Company and the general manager of the medical examination business department of the Company. Mr. Fang is responsible for the overall operation and management of the medical examination business department and the brand management. Mr. Fang received a bachelor's degree in economics from Penn State University in 2014 and joined the Group in August 2014. Mr. Fang is the son of Dr. Fang Yixin, the chairman, an executive Director and chief executive officer of the Company, and Dr. Mei Hong, an executive Director.

Ms. Lin Xiaoying (林曉穎), aged 42, is an executive Director, vice president, chief operating officer, director of the president office and the general manager of human resources center of the Company, and is responsible for the financial and legal affairs of the Group. Ms. Lin joined the Group in July 2017 as the assistant to president, general manager of human resources center and director of the president office, and was appointed as a vice president of the Company in January 2018. Prior to joining the Group, Ms. Lin served in several positions in ZTE Corporation (中興通訊股份有限公司, a company listed on The Stock Exchange of Hong Kong Limited (stock code: 0763) and Shenzhen Stock Exchange (stock code: 000063)), including the chief of operation management department of the handset division, the chief of commercial department and the chief commercial officer of the international sales division from July 1999 to July 2017. Ms. Lin received a bachelor's degree in international economics from Renmin University of China (中國人民大學) in 1999 and a master's degree in business administration from University of Management and Technology in the United States of America in June 2006.

Non-executive Director

Ms. Jiao Yan (焦焱), aged 42, is the non-executive Director. Ms. Jiao is responsible for overseeing the corporate development and strategic planning of our Group. Prior to joining our Group, Ms. Jiao was an analyst of Credit Suisse First Boston, LLC from July 1999 to June 2001, and subsequently a corporate strategy and development associate of Borden Chemical, Inc. from August 2001 to July 2002. Between September 2004 and November 2005, Ms. Jiao was a consultant of the Boston Consulting Group. Ms. Jiao joined Baring Private Equity Asia Limited in November 2005 and is currently holding a position as a managing director. Ms. Jiao is not and has not been a director of any other listed company in Hong Kong or overseas in the past three years. Ms. Jiao received a bachelor of science in economics and a bachelor of science in chemical engineering, from Massachusetts Institute of Technology in June 1999 and subsequently an MBA from the Wharton School of the University of Pennsylvania in May 2004.

Mr. Yao Qiyong (姚其湧), aged 56, is the non-executive Director. Mr. Yao is responsible for overseeing the corporate development and strategic planning of our Group. Prior to joining our Group, Mr. Yao has been the chairman of the board of directors of Jumbo Sheen Group (宏兆集團), a company incorporated in the PRC and principally engaged in equity investment and fund management, since 2002. Mr. Yao received a bachelor's degree in economic and administrative management from Chinese People's Liberation Army Nanjing Political College (中國人民解放軍南京政治學院) in 2006 and an executive master of business administration degree from Cheung Kong Graduate School of Business (長江商學院) in 2009.

Independent Non-executive Directors

Dr. Wang Yong (王勇), aged 54, is an independent non-executive Director. Dr. Wang is responsible for supervising and providing independent judgment to our Board. Dr. Wang has extensive experience in EMBA education research, particularly in the area of innovation and business growth management. Dr. Wang served as the project director of the Institute of Mechanical and Electrical, and the manager of Water and Power Equipment Plant and Exhibition Model Plant of China Institute of Water Resources and Hydropower Research (中國水利水電科學研究院) in charge of scientific research and operation management from July 1988 to July 2002. Since August 2002, Dr. Wang has been the executive deputy director, executive director and director of Tsinghua University School of Economics and Management EMBA Center (清華大學經濟管理學院 EMBA 教育中心) in succession. Dr. Wang served as an independent director of Shenzhen Clou Electronics Co., Ltd. (深圳市科陸電子科技股份有限公司) and Ocean's King Lighting Science and Technology Co., Ltd. (海洋王照明科技股份有限公司), both of which are listed on the Shenzhen Stock Exchange, from November 2009 to February 2013, and from August 2011 to August 2014, respectively. Save as disclosed above, Dr. Wang is not and has not been a director of any other listed company in Hong Kong or overseas in the past three years. Dr. Wang received a bachelor of science degree in hydraulic machinery from Huazhong University of Science and Technology (華中科技大學) in July 1988, a master of business administration degree from Tsinghua University in January 2001 and January 2009, respectively.

Ms. Wong Sze Wing (黃斯穎), aged 41, is an independent non-executive Director. Ms. Wong is responsible for supervising and providing independent judgment to our Board. Prior to joining our Group, Ms. Wong was an associate and later an audit manager of PricewaterhouseCoopers from September 2001 to December 2006. From January 2007 to April 2008, Ms. Wong was the chief finance director of Orange Sky Golden Harvest Entertainment (Holdings) Limited (橙天嘉禾娛樂(集團)有限公司) (stock code: 1132), a company listed on the Stock Exchange, and has been its independent non-executive director since April 2010, responsible for advising on strategic and financial planning in the China market. Ms. Wong was also previously the chief finance director of Avex Music and Imaging Production (China) Co., Ltd. (艾迴音樂 影像製作(中國)有限公司), a joint venture company under Orange Sky Entertainment (International) Holdings Limited, from January 2007 to April 2008. Ms. Wong was the deputy chief financial officer of Yingde Gases Company Limited (盈德氣體集 團有限公司) (stock code: 2168), a company listed on the Stock Exchange since joining in July 2008, and has been the chief finance officer and joint company secretary since February 2009, responsible for its investor relations, financial, investment and internal control. Ms. Wong Sze Wing was appointed as an independent director of Wangsu Science & Technology Co., Ltd. (網宿科技股份有限公司), a company listed on Shenzhen Stock Exchange (stock code: 300017) in April 2017, and an independent director of Zhejiang Dahua Technology Co., Ltd. (浙江大華技術股份有限公司), a company listed on Shenzhen Stock Exchange (stock code: 002236) in May 2017. Save as disclosed above, Ms. Wong is not and has not been a director of any other listed company in Hong Kong or overseas in the past three years. Ms. Wong received a bachelor's degree in business administration from the University of Hong Kong in November 2001 and an EMBA from the China Europe International Business School (中歐國際商學院) in July 2012. Ms. Wong has been a certified public accountant of the Hong Kong Institute of Certified Public Accountants since February 2005.

Mr. Jiang Peixing (姜培興), aged 52, is an independent non-executive Director, Mr. Jiang is responsible for supervising and providing independent judgment to our Board. Prior to joining our Group, Mr. Jiang has been the chairman of the board of directors of Huade Capital Management Group Co., Ltd. (華德資本管理集團有限公司) since May 2017, an independent non-executive director of Hebei Tangshan Rural Commercial Bank Co., Ltd. (河北唐山農村商業銀行股份有限 公司) since 2015 and an independent non-executive director of Sinvo Fund Management Co., Ltd. (新沃基金管理有限公 司) since 2017. Mr. Jiang has extensive experience in corporate finance. Mr. Jiang served as the chief executive officer of Zhong De Securities Company Limited (中德證券有限責任公司) from August 2011 to April 2017 and the managing director thereof from June 2011 to April 2017. Mr. Jiang served as the deputy chief executive officer of CCB International (Holdings) Limited (建銀國際(控股)有限公司) from July 2009 to June 2011. Mr. Jiang served as the general manager of the investment management department of the head office of China Merchant Bank Co., Ltd. (招商銀行股份有限公司), a company listed on the Shanghai Stock Exchange (stock code: 600035) and the Main Board of the Stock Exchange (stock code: 3968), from September 2008 to July 2009, and the general manager of the investment bank department thereof from 2006 to 2007. Mr. Jiang acted as the president of CMB International Capital Corporation Limited (招銀國際金融有限公司) from January 2005 to September 2008. Mr. Jiang served as an assistant of the president of China Galaxy Securities Co., Ltd. (中國銀河證 券有限責任公司), a company listed on the Shanghai Stock Exchange (stock code: 601881) and the Main Board of the Stock Exchange (stock code: 6881), from July 2000 to January 2005, and the general manager of its Shanghai headquarters from October 2002 to April 2004. Mr. Jiang acted as the general manager of Shenzhen Yangguang Fund Management Co., Ltd. (深圳陽光基金管理有限公司) from March 1996 to February 2000. Mr. Jiang was a deputy general manager of futures business department of PICC Trust Investment Corporation (中國人保信託投資公司) from January 1994 to March 1996. Mr. Jiang received a bachelor's degree in information system management from Tsinghua University (清華大學) in July 1991, a master's degree in business administration from Tsinghua University in July 1999 and a master's degree in public administration from Columbia University in June 2002, and obtained a doctor degree of business administration from University of Minnesota in 2018.

Senior Management

Dr. Fang Yixin (方宜新), please refer to the section headed "- Executive Directors" for biographical details.

Mr. Fang Haoze (方浩澤), please refer to the section headed "- Executive Directors" for biographical details.

Ms. Lin Xiaoying (林曉穎), please refer to the section headed "- Executive Directors" for biographical details.

Dr. Zhao Lin (趙林), aged 65, is a vice president of our Company and the general manager of hospital business department. Dr. Zhao is responsible for operation and management of general hospitals, specialty hospitals and elderly care business of our Group. Dr. Zhao acted as a vice president of our Group and general manager of hospital construction business department from June 2017 to December 2017, the vice president of our Group and general manager of hospital business department from December 2014 to June 2017, and a president of Nantong Rich Hospital from April 2000 to June 2017. Prior to joining our Group, Dr. Zhao was the director of traumatology department and emergency surgery department of the hospital affiliated to Nantong Medical School (南通醫學院) from December 1982 to April 2000. Dr. Zhao is not and has not been a director of any listed company in Hong Kong or overseas in the past three years. Dr. Zhao received a bachelor's degree in medicine and a master's degree in surgery from Nantong Medical School in 1982 and 1988, respectively, and a doctoral degree in business administration from American University in California (加利福利亞美洲大學) in September 2010.

17

BUSINESS OVERVIEW AND STRATEGIC OUTLOOK

Industry Overview

In 2019, while the growth of GDP in China continued to slow down, with the rising residential income level and the increasing demands for high-quality medical services, the healthcare industry of China still demonstrated a good momentum. The investment and financing market for healthcare sector remained active in 2019. According to a report issued by Zero2IPO Research Center (清科研究中心), for the first three quarters of 2019, under the general background of cooldown of equity investment and financing, equity investments in healthcare sector remained the third among equity investments in different sectors in China in terms of number of transactions and total amount of investments, after information technology and Internet sectors.

With respect to general hospitals business, according to the statistics released by NHC of the PRC, as of the end of November 2019, there were approximately 34,000 hospitals in China, comprising 12,000 public hospitals and 22,000 private hospitals, representing a decrease of 181 public hospitals and an increase of 1,677 private hospitals, respectively, as compared to the end of November 2018. From January to November 2019, the number of patient visits in China reached 3,400 million, representing a year-on-year increase of 5.4%, among which 2,890 million and 520 million visits took place in public and private hospitals, respectively, representing a year-on-year increase of 4.8% and 9.0%, respectively. In terms of the number of patient visits, private hospitals saw a faster growth as compared to public hospitals. In 2019, more policies aiming to promote the development of private medical institutions were implemented, including the Opinions on Promoting Sustainable, Healthy and Standardized Development of Private Medical Institutions (《關於促進社會辦醫持續健康規範發展的意見》) jointly promulgated by ten authorities in June 2019, which specified that the government would strengthen its support on private medical institutions by limiting the number of public hospitals, so as to leave sufficient room for the development of private medical institutions.

With respect to medical examination business, along with the improvement of the level of consumption of the Chinese people and the strengthening of their public health awareness, the Chinese people have higher demands for medical examination. Penetration rate of medical examination in China still has relatively large growth potential as compared to developed countries. Besides, the current market size of private professional medical examination institutions is still small as compared to public medical examination institutions.

With respect to specialty hospital business, although the birth rate in many cities in China declined as a result of the continuously weakened effects from "Two-child" policy and the further declined fertility willingness of the Chinese people, there is still room for a growth in the demands for mid- to high-end obstetrics services, given increase of income and demand for quality birth experience under the background of overall sub-replacement fertility. On the other hand, considering shortage of medical resources in gynecology and pediatrics persists in public sector, mid- to high-end private maternal and childcare hospitals still have sufficient market demands and competitiveness. As a large amount of capital flew into the gynecology and pediatrics in recent years and private maternal and child care hospitals sector recently entered into the reshuffling stage, some competitors with only mediocre doctors pool and poor management might exit the market in the future.

In the long run, the market players in healthcare industry need long time to establish reputations. It is only by focusing on improving medical technology, service quality and operation and management standards can the healthcare services providers survive the competitions in the industry for a long time.

General Hospital Business

Nantong Rich Hospital is the medical center in the southeast area of Nantong and the only high-graded general hospital in Nantong Economic and Technological Development Zone. The expansion project of its Phase II is progressing as scheduled in an orderly manner.

Nantong Rich Hospital commenced operation in 2002, and it has been a Class III Grade B private general hospital (one of the three Class III hospitals in Nantong), a designated hospital for medical insurance reimbursement and a National Standardized Medical Residency Training Coordination Bases (國家級住院醫師規範化培訓協同基地). As of December 31, 2019, it had 268 doctors, 116 medical technicians and 434 nurses. Nantong Rich Hospital attaches importance to clinical research and development, and has one National Key Clinical Discipline (pediatric surgery) (國家臨床重點專科(小兒外科)), five Municipal Key Clinical Disciplines (市級臨床重點專科) (including pediatrics, orthopedics, cardio-thoracic surgery, cardiovascular medicine and nursing (pediatrics)), one Municipal Key Discipline Under Construction (市級重點建設學科) (pediatrics general medicine). In 2019, Nantong Rich Hospital vigorously carried out 15 new technology researches and new projects at national, provincial and municipal levels, 19 ongoing research projects and published 15 papers in Science Citation Index journals, international journals and core journals. During 2019, it also continuously encouraged in-depth cooperation with top scientific laboratories and professional groups in China.

For 2019, the numbers of outpatient and inpatient visits in Nantong Rich Hospital were 366,821 (2018: 335,552) and 26,352 (2018: 22,528), respectively, representing an increase of 9.3% and 17.0% as compared with last year, respectively.

The Group established Nantong Rich Hemodialysis Center and Nantong Meidi, leveraging on the medical resources of Nantong Rich Hospital. Featuring "a combination of medical treatment and elderly care", Nantong Meidi focuses on providing high-end elderly care services to the elderly with disability and dementia. As of December 31, 2019, served 106 elderly people with full occupancy. The customer composition was further optimized as compared with 2018. Nantong Rich Hemodialysis Center commenced operation in September 2018, with an aim at providing customized and scientific dialysis solutions as well as independent and professional healthcare management services to patients with nephropathy, so as to improve their life quality and survival rate. During 2019, the business of the hemodialysis center recorded rapid growth and it provided dialysis treatment 13,469 times (as of December 31, 2018: 1,998).

Medical Examination Business

Our medical examination business focuses on optimizing its medical technology and management to heighten the barrier. Through technical modification, equipment upgrading, joint training and medical supervision and monitoring, medical technical level, customer service satisfaction level and operation quality of the medical examination centers were improved significantly. In 2019, the brand for ultra-high net worth individuals that adopted the highest standard equipment, "MEDIC International Medical Examination (幸元會國際健康體檢)" under our medical examination business was launched, marking the start of dual-brand operation of our chain medical examination business. Nanjing MEDIC (南京幸元會) commenced operation in the fourth quarter of 2019.

As of December 31, 2019, the Group had 59 medical examination centers in China (as of December 31, 2018: 55), representing a year-on-year growth of 7.3%, among which 51 centers were in operation (as of December 31, 2018: 44), representing a year-on-year growth of 15.9%, covering 28 cities. Their presence mainly concentrated on first tier and second tier cities.

During 2019, the total number of visits of customers under our medical examination business was 2,306,195 (2018: 1,948,973), representing a year-on-year increase of 18.3%. During 2019, the numbers of corporate and individual customers increase 17.2% and 24.0%, respectively. The average spending per capita of individual customers experienced successive growth through 2017 to 2019, increased by 3.3% compared to 2018 in 2019.

Specialty Hospital Business

Our specialty hospital business ("**Rici OGP Segment**") is the youngest segment of the Group's business. The three OGP hospitals under the segment are currently located in Shanghai, Changzhou and Wuxi, respectively, all of which are situated at prime locations. Leveraging on the established medical experience of the Group, the hospitals aim at providing high-end professional OGP services. Rici OGP Segment established strategic cooperations with the Children's Hospital of Fudan University (復旦大學附屬兒科醫院), the Obstetrics and Gynecology Hospital of Fudan University (復旦大學附屬婦產科醫院) and Children's Hospital of Shanghai (上海市兒童醫院), with three main specialties in gynecology, obstetrics and pediatrics as well as medical-graded maternity care center which is rare in the market, achieving a 24-hour medical linkage and providing attentive N-to-1 services to customers.

Changzhou Rich Hospital provides OGP, general medicine and Chinese medicine services, and is qualified as a designated medical institution for public medical insurance reimbursement. In 2019, Changzhou Rich Hospital served a total of 1,182 inpatients and 22,265 outpatients. There are obstetrics, gynecology and pediatrics departments and an international department with an ancillary maternity care center in Rici Shuixian. In 2019, the numbers of outpatient visits and inpatient visits amounted to 5,887 and 279, respectively, in Rici Shuixian. Wuxi Rich OGP Hospital commenced operation in June 2019 and provides OGP services with an ancillary maternity care center. In 2019, Wuxi Rich OGP Hospital served a total of 950 outpatients.

Prospects

As Nantong Rich Hospital enters its 20th anniversary, its expertise continues to strengthen. The hospital establishes close cooperations with various top hospitals and professional teams in China to provide more advanced medical services to its patients. On top of improving its predominant disciplines, the hospital will focus on establishing six centers in geriatrics, encephalopathy, cardiology, oncology, orthopedics and OGP, in order to combine medical treatment, scientific research and education. The core competitive strength of Nantong Meidi is its high-quality care services and unique advantage on medical resources. It will continue to focus on care of elderly with disability and dementia, achieving maximum economic benefits per bed by ongoing optimization of customer composition. Nantong Rich Hemodialysis Center will further leverage on the synergy with Nantong Rich Hospital to provide patients with kidney diseases with customized vascular access maintenance solutions. Moreover, advantage of Nantong Rich Hospital on its location has become apparent. The Shanghai-Nantong railway, the construction of which is expected to be completed in the near future, will connect Nantong to Shanghai's one-hour living circle, and the new airport in Nantong will become an important integral part of the global aviation hub of Shanghai. As a pioneer of private general hospitals in China, Nantong Rich Hospital will closely follow the national medical system reform to provide the people with better medical treatment experience.

Private medical examination still has substantial growth potential in the future, as the penetration rate of medical examination in China still has relatively large room for growth compared to that in developed countries. Besides, the current market size of private professional medical examination institutions is still small compared to public medical examination institutions. Furthermore, as the supervision on the medical examination industry from the public strengthened in recent years, the public now has higher requirements on medical safety and quality control, leading to enhanced entry barriers and providing better development environment for medical examination institutions with strict quality control systems. Medical examination is also an entry point in the offline medical market with huge development potential.

In 2020, the examination centers under our medical examination business will continue their plan of focusing on the Yangtze River Delta and developing the Greater Bay Area market, periodically extending their presence in the key cities located in the regional centers. Rici will strictly control the quality of its medical examination services, strive to increase the productivity of each medical examination center and improve working efficiency of its employees, in order to become the leading brand of mid- to high-end medical examination in China.

Despite the overall decrease of birth rate in China, the increase of residential income level has led to rising demands for high-end OGP services in first and second tier cities. Rici OGP Segment will, on one hand, continue to cooperate with well-known domestic and foreign hospitals, providing a service platform for patients to receive healthcare services provided by renowned local and foreign OGP doctors, and on the other hand, introduce advanced clinical technology and technique and selectively provide treatments for hard-to-treat diseases. Among the three hospitals under Rici OGP Segment, Rici Shuixian will become the flagship hospital, providing a talent nurturing platform and a technical support platform for OGP. In 2020, the Group will continue to facilitate the three OGP hospitals in various ways to rapidly increase their revenue and steadily cultivate their brand reputation.

ACCOUNTING IMPLICATIONS OF ADOPTION OF HKFRS 16 – LEASES

The Group has applied HKFRS 16 since January 1, 2019, but has not restated comparatives for the year ended December 31, 2018 as permitted under the simplified transition approach in the standard. The reclassifications and the adjustments as a result of the adoption of HKFRS 16 are recognised in the opening balance sheet on January 1, 2019. HKFRS 16 supersedes HKAS 17 Leases, IFRIC 4 Determining whether an Arrangement contains a Lease, SIC-15 Operating Leases-Incentives and SIC-27 Evaluating the Substance of Transactions Involving the Legal Form of a Lease. HKFRS 16 introduced a single, on-balance sheet accounting model for lessees. As a result, the Group, as a lessee, has recognised right-of-use assets representing its rights to use the underlying assets and lease liabilities representing its obligation to make lease payments. Accordingly, the Board is of the view that the adoption of HKFRS 16 effectively accelerates the related expenses charged at an early stage of the leasing period.

For further details, please refer to Note 2.1(d) titled "Changes in accounting policies" to the consolidated financial statements in this report.

A comparison of results reflecting the impacts from the adoption of HKFRS 16 on the results of the Group for year ended December 31, 2019 is set out below:

	For the year ended December 31,			
	2019 ⁽¹⁾	2019 ⁽²⁾	2018 ⁽³⁾	
	RMB'000	RMB'000	RMB'000	
Key Items from the Consolidated Statement of				
Profit or Loss				
Revenue	1,726,206	1,726,206	1,373,936	
Gross profit	483,982	445,237	386,203	
Loss for the year	(170,498)	(139,887)	(136,277)	
Loss attributable to the owners of the Company	(69,163)	(46,337)	(53,836)	
Loss per share for loss attributable to owners				
of the Company				
- Basic	RMB(0.04)	RMB(0.03)	RMB(0.03)	
- Diluted	RMB(0.05)	RMB(0.03)	RMB(0.04)	

	As at December 31,		
	2019 ⁽¹⁾	2019 ⁽²⁾	2018 ⁽³⁾
	RMB'000	RMB'000	RMB'000
Key Items from the Consolidated Balance Sheet			
Total assets	4,070,577	2,587,932	2,362,676
Total liabilities	3,507,641	1,994,384	1,655,614
Total equity attributable to owners of the Company	644,235	667,061	694,501

Notes:

(1) Taking into account the adoption of HKFRS 16.

(2) Adjusted figures without taking into account the adoption of HKFRS 16 and for illustrative purpose only.

(3) Without taking into account the adoption of HKFRS 16.

Financial Review

Revenue

We derive revenue mainly from our general hospital business and medical examination business. The following table sets forth the components of our revenue by operating segments for the period indicated:

	Year ended December 31,			
	2019	2018	% of Change	
	(RMB'000)	(RMB'000)		
General hospital business	522,384 ⁽¹⁾	389,923(1)	34.0%	
Medical examination business	1,170,496 ⁽²⁾	989,114(2)	18.3%	
Specialty hospital business	55,041 ⁽³⁾	10,714(3)	413.7%	
Unallocated	-	2,647	_	
Inter-segment	(21,715)	(18,462)	17.6%	
Total	1,726,206	1,373,936	25.6%	

Notes:

(1) Included the revenue from hemodialysis business.

(2) Included the revenue from embedded clinic business of medical examination centers.

(3) Included the revenue from maternal and child nursing service business.

Our revenue increased by 25.6% from RMB1,373.9 million in 2018 to RMB1,726.2 million in 2019, mainly due to an increase in revenue from all of our general hospital business, medical examination business and specialty hospital business.

Our revenue from general hospital business in 2019 amounted to RMB501.2 million, representing an increase of 33.8% from RMB374.6 million in 2018, excluding inter-segment revenue of RMB21.2 million and RMB15.3 million in 2019 and 2018, respectively. The increase was mainly attributable to our active improvement of operational efficiency, which led to an increase of 3,824 in the number of inpatient visits, an increase in the revenue per inpatient by 18.3%, and an increase of the revenue from inpatients by RMB107.7 million. Meanwhile, the number of outpatient visits in 2019 increased by 42,740 and the revenue per outpatient increased by 6.6%, which led to an increase in outpatient revenue of RMB18.8 million.

Revenue from medical examination business in 2019 amounted to RMB1,170.0 million, representing an increase of 18.3% from RMB988.6 million in 2018, excluding the inter-segment revenue of RMB0.5 million and RMB0.5 million in 2019 and 2018, respectively. The improvement of our service quality and the people's strengthening awareness on demand of highend medical examination services brought an increase in the number of visits for medical examination service. In 2019, the number of visits for our medical examination services was 2,306,195, representing an increase of 18.3% from 1,948,973 in 2018.

In 2019, our revenue from specialty hospital business amounted to RMB55.0 million (2018: RMB10.7 million) as a result of the expansion of our speciality hospital business. In 2019, the numbers of outpatient visits and inpatient visits for our specialty hospital services were 29,102 and 1,556, respectively. Revenue generated from outpatient visits and inpatient visits was RMB12.4 million and RMB41.7 million, respectively.

Cost of Sales

Cost of sales mainly consists of pharmaceuticals and medical consumable costs, staff costs, and depreciation and amortization expenses. The following table sets forth an analysis of the cost of sales by operating segments for the periods indicated:

	Year ended December 31,		
	2019	2018	% of Change
	(RMB'000)	(RMB'000)	
General hospital business	370,143(1)	291,558(1)	27.0%
Medical examination business	723,044 ⁽²⁾	601,092(2)	20.3%
Specialty hospital business	167,978 ⁽³⁾	112,608 ⁽³⁾	49.2%
Inter-segment	(18,941)	(17,525)	8.1%
Total	1,242,224	987,733	25.8%

Note:

(1) Included the cost of sales of hemodialysis business.

(2) Included the cost of sales of embedded clinic business in medical examination centers.

(3) Included the cost of sales of maternal and child nursing service business.

Our cost of sales increased by 25.8% from RMB987.7 million in 2018 to RMB1,242.2 million in 2019.

Cost of sales of our general hospital business in 2019 amounted to RMB370.1 million, representing an increase of 27.0% from RMB291.6 million in 2018, mainly attributable to the increase in pharmaceutical costs and medical consumable costs following the expansion of revenue scale in 2019.

Cost of sales of our medical examination business in 2019 amounted to RMB723.0 million, representing an increase of 20.3% from RMB601.1 million in 2018. The increase was mainly attributable to (i) the increase in variable costs of our medical examination centers, including medical consumable costs and outsourced testing expenses, which was generally in line with the growth of revenue of our medical examination business; and (ii) overall operation of new medical examination centers, resulting in an increase in certain fixed costs, such as depreciation and amortization expenses.

Cost of sales of specialty hospital business in 2019 amounted to RMB168.0 million, representing an increase of 49.2% from RMB112.6 million in 2018. The increase was mainly attributable to the increase in the remuneration expenses of medical staff, depreciation expenses, medical consumable costs and outsourced testing expenses as the specialty hospital business was at its early stage of development.

Gross Profit

Our gross profit increased by 25.3% from RMB386.2 million in 2018 to RMB484.0 million in 2019. Gross profit margin decreased by 0.1 percentage point from 28.1% in 2018 to 28.0% in 2019.

Distribution Costs and Selling Expenses

Our distribution costs and selling expenses amounted to RMB237.6 million in 2019, as compared to RMB225.0 million in 2018. The increase was mainly attributable to (i) the scale of medical examination business increased, and the distribution costs and selling expenses increased by RMB6.2 million compared with 2018; (ii) the distribution costs and selling expenses of our specialty hospital business at their early stage of development increased by RMB6.4 million as compared to 2018.

Administrative Expenses

Our administrative expenses amounted to RMB305.4 million in 2019, as compared to RMB328.9 million in 2018. The decrease was mainly attributable to the decrease of specialty hospitals' pre-opening expenses in 2019.

Other Income

Our other income, which mainly represented government subsidies, rental income and income from equipment sales, amounted to RMB30.3 million in 2019 (2018: RMB14.6 million).

Other Losses

Our other losses in 2019 amounted to RMB0.8 million, as compared to the other loss of RMB2.4 million in 2018. Other losses mainly represented the donation expense to charity fund, losses on disposal of equipment, and other miscellaneous losses.

Finance Costs - Net

We had net finance costs of RMB141.0 million in 2019, as compared to net finance costs of RMB11.1 million in 2018. The interest expenses incurred during 2019 amounted to RMB159.4 million, representing an increase of RMB117.4 million from RMB42.0 million in 2018, of which an increase of RMB101.9 million is due to the adoption of HKFRS 16. Interest income in 2019 amounted to RMB12.0 million, and exchange gain amount to RMB6.4 million.

Share of Results of Investments Accounted for Using Equity Method

For 2019, the Group recognized a share of profit of RMB0.2 million (2018: share of loss of RMB0.1 million) in its consolidated results, mainly from (i) the operating profit of RMB0.7 million of Nantong Meidi, a subsidiary of a joint venture of the Group. Its business operation has been stable since its establishment in the second half of 2014; (ii) the operating loss of RMB0.5 million of Neijiang Rich Ruichuan Clinic Co., Ltd. (內江瑞慈瑞川門診部有限公司), an associate of the Group primarily engaged in providing medical examination services.



Income Tax Expense/Credit

For 2019, income tax expense amounted to RMB2.3 million (2018: income tax credit of RMB39.5 million). The increase in income tax expense was mainly because (i) the medical examination centers and specialty hospitals incurred less losses in 2019, which were recognized as the deferred income tax assets. Deferred income tax credit decreased from RMB60.7 million in 2018 to RMB36.9 million in 2019; (ii) profit before tax generated from Nantong Rich Hospital and medical examination centers in 2019 increased as compared to 2018.

Loss for the Year

For the foregoing reasons, in 2019, we recorded net loss of RMB170.5 million (2018: net loss of RMB136.3 million), due to the adoption of HKFRS 16, and the losses incurred from the new medical examination centers and specialty hospitals, which were at the early stage of operation.

Adjusted EBITDA

To supplement our consolidated financial statements which are presented in accordance with HKFRSs, we adopted adjusted EBITDA as an additional financial measure. We defined adjusted EBITDA as loss for the year before certain expenses and depreciation and amortization as set out in the table below. Adjusted EBITDA is not an alternative to (i) loss before income tax or loss for the year (as determined in accordance with HKFRSs) as a measure of our operating performance; (ii) cash flows from operating, investing and financing activities as a measure of our ability to meet our cash needs; or (iii) any other measures of performance or liquidity. The following table reconciles our loss for the year under HKFRSs to our definition of adjusted EBITDA for the years indicated.

	Year ended December 31,		
	2019	2019	2018
	(RMB'000)	(RMB'000)	(RMB'000)
		(Hypothetical	
		using HKAS 17)	
Adjusted EBITDA calculation			
Loss for the year	(170,498)	(139,887)	(136,277)
Adjusted for:			
Income tax expense/(credit)	2,250	9,726	(39,470)
Finance costs - net	141,008	39,108	11,077
Depreciation and amortization	354,922	161,177	127,053
Pre-opening expenses and EBITDA loss of soft-opening ⁽¹⁾	51,349	100,689	182,507
Share option expenses	25,634	25,634	25,818
Adjusted EBITDA	404,665	196,447	170,708
Adjusted EBITDA margin ⁽²⁾	23.4%	11.4%	12.4%

Notes:

- (1) Primarily represents (a) pre-opening expenses, such as staff costs and rental expenses, incurred in the applicable period connection with medical examination centers and specialty hospitals under construction to commence operation in the subsequent years; and (b) EBITDA loss of newly-operated medical examination centers and specialty hospitals incurred during the period from which they commence operation.
- (2) The calculation of adjusted EBITDA margin is based on adjusted EBITDA divided by revenue and multiplied by 100%.

We recorded an adjusted EBITDA of RMB404.7 million in 2019, representing an increase of 137.1% from RMB170.7 million in 2018, mainly due to the effect of the adjustment of the recognition of operating leases arising from the adoption of HKFRS 16.

Financial Position

Property and Equipment

Property and equipment primarily consist of buildings, medical equipment, general equipment, leasehold improvements and construction in progress. As at December 31, 2019, the property and equipment of the Group amounted to RMB1,160.5 million, representing an increase of RMB111.6 million as compared to RMB1,048.9 million as at December 31, 2018. The increase of property and equipment was primarily due to the expansion project of Nantong Rich Hospital Phase II, and the acquisition of equipment as well as the renovation for new medical examination centers and specialty hospitals.

Trade Receivables

As at December 31, 2019, the trade receivables of the Group were RMB290.0 million, representing an increase of RMB21.3 million as compared to RMB268.7 million as at December 31, 2018, mainly due to larger unsettled medical insurance receivables from social insurance bureau as a result of the scale expansion of our general hospital business.

Net Current Liabilities

As at December 31, 2019, the Group's current liabilities exceeded its current assets by RMB657.5 million (as at December 31, 2018: current liabilities exceeded its current assets by RMB234.3 million). The contract liabilities and the deferred income included in current liabilities of the Group as at December 31, 2019 amounting to RMB242.6 million will not require cash outflow from the Group. The increase of the Group's net current liabilities was mainly due to (i) the recognition of lease liabilities due within one year of RMB241.4 million arising from the adoption of HKFRS 16; (ii) the Group's consumption of current assets and increase in current liabilities for the construction and operation needs of the new medical examination centers, general hospital, and specialty hospitals.

Liquidity and Capital Resources

As at December 31, 2019, the Group had cash and cash equivalents of RMB329.6 million, with available unutilised bank facilities of RMB558.1 million. As at December 31, 2019, the Group had outstanding borrowings of RMB922.8 million, including non-current long-term borrowings of RMB259.3 million. Based on the Group's historical experience and good credit standing, the Directors are confident that these bank facilities could be renewed and/or extended for at least another twelve months upon renewal. For the currency in which cash and cash equivalents is denominated, please refer to Note 16 to the consolidated financial statements.

27

The following table sets forth the information extracted from our Group's consolidated statements of cash flows for the years indicated:

	Year ended December 31,	
	2019	2018
	RMB'000	RMB'000
Net cash generated from operating activities	165,026	42,640
Net cash used in investing activities	(336,260)	(396,632)
Net cash (used in)/generated from financing activities	(976)	234,172
Net decrease in cash and cash equivalents	(172,210)	(119,820)

Net Cash Generated from Operating Activities

For the year ended December 31, 2019, the net cash generated from operating activities was RMB165.0 million, primarily attributable to the cash generated from operating activities of approximately RMB338.5 million, partially offset by the interest paid of approximately RMB143.8 million, and the income tax paid of RMB29.7 million.

Net cash Used in Investing Activities

For the year ended December 31, 2019, the net cash used in investing activities was RMB336.3 million, primarily attributable to (i) the purchases of property and equipment and intangible assets of RMB315.0 million; (ii) the acquisition of ownership interests in subsidiaries without change of control of RMB33.1 million; (iii) acquisition of the investment in financial assets at fair value through profit or loss of RMB1.5 million; and (iv) net outflow from the disposal of a subsidiary of RMB0.1 million, partially offset by the repayment of temporary funding provided to non-controlling interests of a subsidiary of RMB1.3 million, the proceeds from disposal of equipment of RMB0.1 million and the interest received from bank deposits of RMB12.0 million.

Net Cash (Used in)/Generated from Financing Activities

For the year ended December 31, 2019, the net cash used in financing activities was RMB1.0 million, primarily attributable to (i) the payments for leases of RMB138.7 million (ii) the buy-back of ordinary shares of RMB1.7 million; (iii) increase in restricted cash of RMB104.6 million, partially offset by the net proceeds from bank borrowings of RMB151.7 million, the net proceeds of other borrowings of RMB49.2 million, the net proceeds of loan from non-controlling interests of a subsidiary of RMB40.1 million, and the capital contribution of RMB3.0 million from non-controlling interests of subsidiaries.

Significant Investments, Material Acquisitions and Material Disposals

The Group did not have any significant investment, material acquisition or material disposal during the year ended December 31, 2019.

Capital Expenditures and Commitments

For the year ended December 31, 2019, the Group incurred capital expenditures of RMB568.4 million (for the year ended December 31, 2018: RMB395.2 million), primarily due to (i) purchases of medical equipment as well as renovation for our medical examination centers, general hospital and specialty hospitals; and (ii) leased business premises for medical examination centers.

As at December 31, 2019, the Group had a total capital commitments of RMB229.0 million (as at December 31, 2018: RMB274.4 million), mainly comprising the related contracts of capital expenditures for the expansion project of Nantong Rich Hospital Phase II, and newly built medical examination centers and specialty hospitals.

Borrowings

As at December 31, 2019, the Group had total bank and other borrowings of RMB922.8 million (as at December 31, 2018: RMB738.2 million). Please refer to Note 22 to the consolidated financial statements for more details.

Contingent Liabilities

The Group had no material contingent liability as at December 31, 2019 (as at December 31, 2018: Nil).

Financial Instruments

The Group did not have any financial instruments as at December 31, 2019 (as at December 31, 2018: Nil).

Gearing Ratio

As at December 31, 2019, on the basis of net debt divided by total capital, the Group's gearing ratio was 80.1%. For comparison of results without taking into account the adoption of HKFRS 16, the Group's gearing ratio would be 51.9% (as at December 31, 2018: 25.6%). The increase in gearing ratio mainly resulted from the Group's use of its internal funding and the increase in bank borrowings for the fund required for the construction and operation of new medical examination centers and specialty hospitals, and the expansion project of Nantong Rich Hospital Phase II.

Cash Flow and Fair Value Interest Rate Risk

Our exposure to changes in interest rates is mainly attributable to our bank borrowings and lease liabilities.

Borrowings obtained at variable rates expose us to cash flow interest rate risk. Borrowings obtained at fixed rates expose us to fair value interest rate risk. As at December 31, 2019, borrowings of RMB628.6 million were at floating interest rate. We did not hedge our cash flow and fair value interest rate risk during 2019.

Foreign Exchange Risk

For the year ended December 31, 2019, the Group was not exposed to significant foreign currency risk, except for the remaining bank deposits from the Company's initial public offering on October 6, 2016 (the "**IPO**"), which were denominated in Hong Kong dollar, and the bank deposits denominated in United States dollar. The Group currently does not have a foreign currency hedging policy. However, the management closely monitors foreign exchange exposure and will consider hedging significant foreign currency exposure should the need arise.

2019 Annual Report 29

Credit Risk

We have no significant concentration of credit risk. The carrying amounts of cash and cash equivalents, trade and other receivables and deposits from long-term leases represent our maximum exposure to credit risk in relation to our financial assets. The objective of our measures to manage credit risk is to control potential exposure to recoverability problem.

Cash and cash equivalents were deposited in major financial institutions, which the Directors believe are of high credit quality.

The Group has policies in place to ensure that receivables with credit terms are made to counterparties with an appropriate credit history and management performs ongoing credit evaluations of the counterparties. The credit period granted to the customers and the credit quality of these customers are assessed, taking into account their financial position, past experience and available forward-looking information. The Group considers the probability of default upon initial recognition of a financial asset and whether there has been a significant increase in credit risk on an ongoing basis throughout each reporting period. We also consider available reasonable and supportive forward-looking information.

The credit risk of hospital business is related to the recoverability of trade receivables and other receivables. The credit risk of medical examination business is related to the length of the overdue period of trade receivables from corporate customers and other receivables.

Liquidity Risk

Our finance department monitors rolling forecasts of our liquidity requirements to ensure we have sufficient cash to meet operational needs and maintain sufficient headroom on our undrawn borrowing facilities at all times so that we do not breach borrowing limits or covenants (where applicable) on any of our borrowing facilities. We expect to fund the future cash flow needs through cash flows generated from operations, borrowings from financial institutions and issuing debt instruments or capital contribution from the shareholders of the Company (the "**Shareholders**"), as necessary. Based on contractual undiscounted payments, our financial liabilities were RMB3,927.2 million as at December 31, 2019 (as at December 31, 2018: RMB1,517.4 million).

Pledge of Assets

As at December 31, 2019, the Group had assets with a total carrying amount of RMB123,160,000 (as at December 31, 2018: assets of RMB100,684,000) and restricted deposits with an amount of USD48,500,000 (as at December 31, 2018: restricted deposits of USD34,059,970) pledged for the Group's borrowings.

Besides, the Group had 22.06% equity interest in Nantong Rich Hospital (as at December 31, 2018: 22.06%) secured to guarantee the exercise of the option right granted to Everbright (Haimen) Senior Healthcare Investment Fund (Limited Partnership) (海門光控健康養老產業投資合夥企業(有限合夥)). For details, please refer to the announcement of the Company dated September 3, 2018.

The Board is pleased to present this corporate governance report in the annual report of the Company for the year ended December 31, 2019.

1. CORPORATE GOVERNANCE PRACTICES

The Group is committed to maintaining high standards of corporate governance to safeguard the interests of shareholders and to enhance corporate value and accountability. The Company has adopted the CG Code. The Company has complied with the code provisions as set out in the CG Code for the year ended December 31, 2019. The Company will continue to review and enhance its corporate governance practices to ensure compliance with the CG Code.

2. THE BOARD

(1) Responsibilities

The Board is responsible for the overall leadership of the Group, oversees the Group's strategic decisions and monitors business and performance. The Board has delegated the authority and responsibility for day-today management and operation of the Group to the senior management of the Group. To oversee particular aspects of the Company's affairs, the Board has established three Board Committees including the Audit Committee, the Remuneration Committee and the Nomination Committee. The Board has delegated to the Board Committees responsibilities as set out in their respective terms of reference. All Board Committees are provided with sufficient resources to perform their duties.

All Directors shall ensure that they carry out duties in good faith, in compliance with applicable laws and regulations, and in the interests of the Company and its shareholders at all times.

(2) Directors' and Senior Management's Liability Insurance and Indemnity

The Company has arranged appropriate liability insurance to indemnify the Directors and senior management of the Company for their liabilities arising out of corporate activities. The insurance coverage will be reviewed on an annual basis and the Board has reviewed the insurance coverage for the year ended December 31, 2019.

(3) Board Composition

As at the date of this annual report, the Board comprises four executive Directors, two non-executive Directors and three independent non-executive Directors.

Executive Directors

Dr. Fang Yixin (Chairman and appointed as Chief Executive Officer with effect from March 20, 2019) Dr. Mei Hong

- Mr. Lu Zhenyu (Chief Executive Officer and executive Director, resigned with effect from March 20, 2019)
- Dr. Wang Weiping (resigned with effect from March 20, 2019)
- Mr. Fang Haoze (appointed with effect from June 24, 2019)
- Ms. Lin Xiaoying (appointed with effect from June 24, 2019)

Non-Executive Directors Ms. Jiao Yan Mr. Yao Qiyong

Independent Non-Executive Directors

Dr. Wang Yong Ms. Wong Sze Wing Mr. Jiang Peixing

Except that Dr. Fang is the spouse of Dr. Mei and Mr. Fang Haoze is the son of Dr. Fang and Dr. Mei, there is no other relationship (including financial, business, family or other material/relevant relationship(s)) among the Board members.

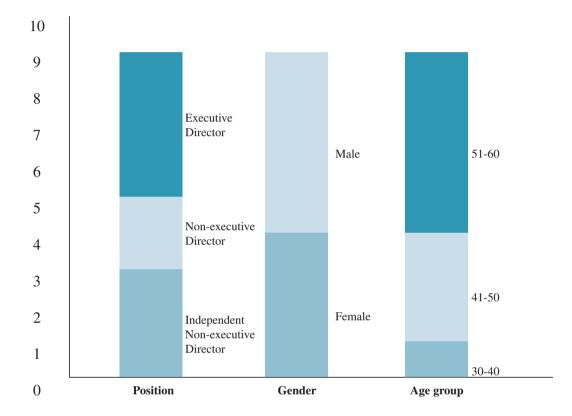
For the year ended December 31, 2019 and up to the date of this annual report, the Board at all times met the requirements of Rules 3.10(1), 3.10(2) and 3.10(A) of the Listing Rules relating to the appointment of at least three independent non-executive Directors with at least one independent non-executive Director possessing appropriate professional qualifications or accounting or related financial management expertise and the appointment of independent non-executive Directors, Ms. Wong Sze Wing has appropriate professional qualifications or accounting or sequence professional qualifications or accounting by Rule 3.10(2) of the Listing Rules.

(4) Board Diversity Policy

Pursuant to Rule 13.92 of the Listing Rules, the Nomination Committee (or the Board) shall have a policy concerning diversity of board members, and shall disclose the policy on diversity or a summary of the policy in the corporate governance report. The policy specifies that in designing the composition the Board, Board diversity shall be considered from a number of aspects, including but not limited to age, cultural and educational background, professional experience, skills and knowledge. The appointment of Directors will be based on meritocracy, and candidates will be evaluated against objective criteria, having due regard for the benefits of diversity of the Board. Selection of candidates will be based on a range of diversity perspectives, including but not limited to gender, age, cultural and educational background, professional experience, knowledge and skills.

The composition of the Board will be disclosed in the Corporate Governance Report every year and the Nomination Committee will supervise the implementation of this policy. The Nomination Committee will review the effectiveness of this policy, as appropriate, discuss any revisions that may be required, and recommend any such revisions to the Board for consideration and approval.

As at the date of this annual report, the diversity of the Board is illustrated as below. Further details on the biographies and experience of the Directors are set out in the section headed "Profiles of Directors and Senior Management" of this annual report.



The Nomination Committee has reviewed the membership, structure and composition of the Board, and is of the opinion that the structure of the Board is reasonable, and the experiences and skills of the Directors in various aspects and fields can enable the Company to maintain high standard of operation.

(5) Confirmation of Independence by the Independent Non-executive Directors

The Company has received written annual confirmation from each independent non-executive Director of his/ her independence pursuant to the requirements of the Listing Rules. The Company considers all independent non-executive Directors to be independent in accordance with the independence guidelines as set out in the Listing Rules.

All Directors, including independent non-executive Directors, have brought a wide spectrum of valuable business experience, knowledge and professionalism to the Board for its efficient and effective functioning. Independent non-executive Directors are invited to serve on the Audit Committee, the Remuneration Committee and the Nomination Committee.

As regards the CG Code provision requiring directors to disclose the number and nature of offices held in public companies or organisations and other significant commitments as well as their respective identity of the public companies or organisations and the time involved to the issuer, Directors have agreed to disclose, and already disclosed their commitments to the Company in a timely manner.

(6) Induction and Continuous Professional Development

Pursuant to the code provision A.6.5 of the CG Code, all Directors should participate in continuous professional development to develop and refresh their knowledge and skills to ensure that their contribution to the Board remains informed and relevant.

Pursuant to the code provision A.6.1 of the CG Code, each newly appointed Director should be provided with necessary induction and information to ensure that he/she has a proper understanding of the Company's operations and businesses as well as his/her responsibilities under relevant statues, laws, rules and regulations. For the year ended December 31, 2019, the Directors were regularly briefed on the amendments to or updates on the relevant laws, rules and regulations.

Directors are encouraged to participate in continuous professional development to develop and refresh their knowledge and skills. During the year of 2019, all Directors participated in continuous professional development to develop and refresh their knowledge and skills. The Company's external lawyers have facilitated directors' training by the provision or recommendation of presentations, briefings and materials for the Directors primarily relating to the roles, functions and duties of a listed company director. All Directors received training as at the date of this annual report. The Directors are asked to submit a signed training record to the Company on an annual basis.

(7) Chairman and Chief Executive Officer

Pursuant to code provision A.2.1 of the CG Code, the responsibility between the chairman and the chief executive officer should be segregated and should not be performed by the same individual. However, Dr. Fang was appointed as the chief executive officer of the Company on March 20, 2019, and upon his new appointment, the Company does not have a separate chairman and the chief executive officer and Dr. Fang performs these two roles. The Board considers that vesting the roles of the chairman and the chief executive officer in Dr. Fang is beneficial to the Group for implementing its new business strategies given his abundant experience in the healthcare industry and longtime and substantive involvement in the day to day management and operation of the Group. In addition, the balance of power and authority is ensured by the operation of the Board and the senior management, which comprises experienced and capable individuals independent from Dr. Fang (except his spouse, Dr. Mei, and Mr. Fang Haoze, his son). The Board comprised four executive Directors (including Dr. Fang, Dr. Mei, Ms. Lin and Mr. Fang Haoze), two non-executive Directors and three independent non-executive Directors as at the date of this annual report and therefore has a fairly strong independence element in its composition.

The Board and the senior management, which comprises experienced and high calibre individuals can ensure the balance of power and authority. As at the date of this report, the Board comprises four executive Directors, two non-executive Directors and three independent non-executive Directors.

(8) Appointment and Re-Election of Directors

Dr. Fang Yixin has entered into a service contract for a term of 3 years commencing from February 3, 2019. Dr. Mei has entered into a service contract for term of 3 years commencing from July 11, 2017. Each of Mr. Fang Haoze and Ms. Lin Xiaoying has entered into a service contract with the Company for a term of three years commencing from June 24, 2019. Each of the service contracts may be terminated by not less than 90 days' notice in writing served by either of the relevant executive Director or the Company.

Ms. Jiao Yan has signed an appointment letter with the Company for a term of three years commencing from February 3, 2018. Each of Dr. Wang Yong and Ms. Wong Sze Wing has signed an appointment letter for a term of three years commencing from June 23, 2019. Each of Mr. Yao Qiyong and Mr. Jiang Peixing entered into a letter of appointment with the Company and their initial term of appointment is three years commencing from June 6, 2017. Each of the appointment letters may be terminated by either party by serving not less than three-month written notice to the other party.

Mr. Yao Qiyong will retire and will not offer himself for re-election in the forthcoming 2020 AGM. For details of the other retiring directors, please refer to the 2020 AGM circular of the Company.

Save as disclosed above, none of the Directors has a service contract which is not determinable by the Group within one year without payment of compensation (other than statutory compensation).

Mr. Fang Haoze and Ms. Lin Xiaoying were appointed as executive Directors with effect from June 24, 2019. For details, please refer to the announcement of the Company dated June 21, 2019.

The following appointments and resignations took effect from March 20, 2019: Dr. Fang Yixin was appointed as the chief executive officer of the Company. Mr. Lu Zhenyu resigned as an executive Director, a member of the Remuneration Committee and the chief executive officer of the Company. Dr. Wang Weiping resigned as an executive Director. Dr. Mei Hong was appointed as a member of the Remuneration Committee. For details, please refer to the announcement of the Company dated March 20, 2019.

In accordance with the Articles of Association, all Directors are subject to retirement by rotation at least once every three years and any new Director appointed to fill a causal vacancy shall submit himself/herself for election by shareholders at the first general meeting of the Company after appointment and any new Director appointed as an addition to the Board shall submit himself/herself for re-election by the Shareholders at the next following annual general meeting of the Company after appointment. Ms. Lin Xiaoying and Mr. Fang Haoze were appointed as directors of the Company on June 23, 2019, and will be subject to re-election in the forthcoming annual general meeting.

The procedures and process of appointment, re-election and removal of directors are set out in the Articles of Association. The Nomination Committee is responsible for reviewing the Board composition, monitoring and making recommendations to the Board on the appointment, re-election and succession planning of Directors, in particular the Chairman and the Chief Executive Officer.

(9) Board Meetings and Committee Meetings

The Company adopts the practice of holding Board meetings regularly, at least four times a year, and at approximately quarterly intervals. Both the Nomination Committee and the Remuneration Committee shall meet at least once every year and the Audit Committee shall meet at least twice a year. Notices of not less than fourteen days are given for all regular Board meetings to provide all Directors with an opportunity to attend and include matters in the agenda for a regular meeting. For other Board and committee meetings, reasonable notice is generally given. The agenda and accompanying board papers are dispatched to the Directors or committee members at least three days before the intended date of the meeting. When Directors or committee members are unable to attend a meeting, they will be advised of the matters to be discussed and given an opportunity to make their views known to the chairman of the Board or the committee members prior to the meeting. Minutes of meetings are kept by the Company Secretary with copies circulated to relevant Board or Board Committee for comments and records.

Minutes of the Board meetings and committee meetings are recorded in sufficient detail the matters considered by the Board and the committees and the decisions reached, including any concerns raised by the Board or committee members and dissenting views expressed. Draft minutes of each Board meeting and committee meeting are sent to the relevant Board or committee members for comments within a reasonable time after the date on which the meeting is held. The minutes of the Board meetings are open for inspection by Directors.

Apart from the regular Board meetings, the Chairman also held a meeting on August 30, 2019 with all independent non-executive Directors without the presence of executive Directors.

For the year ended December 31, 2019, 4 Board meetings were held and the attendance of the individual Directors at these meetings is set out in the table below:

Directors	Attended/Eligible to attend
Dr. Fang Yixin (Chairman, Executive Director and appointed as Chief Executive Officer	
with effect from March 20, 2019)	4/4
Dr. Mei Hong (Executive Director)	4/4
Mr. Lu Zhenyu (Chief Executive Officer and Executive Director, resigned with effect	
from March 20, 2019)	N/A
Dr. Wang Weiping (Executive Director, resigned with effect from March 20, 2019)	N/A
Mr. Fang Haoze (Executive Director, appointed with effect from June 24, 2019)	2/2
Ms. Lin Xiaoying (Executive Director, appointed with effect from June 24, 2019)	2/2
Ms. Jiao Yan (Non-executive Director)	4/4
Mr. Yao Qiyong (Non-executive Director)	4/4
Dr. Wang Yong (Independent Non-executive Director)	4/4
Ms. Wong Sze Wing (Independent Non-executive Director)	4/4
Mr. Jiang Peixing (Independent Non-executive Director)	4/4

(10) Model Code for Securities Transactions

The Company has adopted the Model Code as its own code of conduct regarding Directors' securities transactions. Specific enquiry has been made of all the Directors and each of the Directors has confirmed that he/she has complied with the Model Code for the year ended December 31, 2019.

(11) Delegation by the Board

The Board reserves for its decision all major matters of the Company, including: approval and monitoring of all policy matters, overall strategies and budgets, internal control and risk management systems, material transactions (in particular those that may involve conflict of interests), financial information, appointment of Directors and other significant financial and operational matters. Directors could have recourse to seek independent professional advice in performing their duties at the Company's expense and are encouraged to access and to consult with the Company's senior management independently.

The daily management, administration and operation of the Group are delegated to the senior management. The delegated functions and responsibilities are periodically reviewed by the Board to ensure that they remain appropriate to the Company's needs. Approval has to be obtained from the Board prior to any significant transactions entered into by the management on the Company's behalf.

(12) Corporate Governance Function

The Board recognizes that corporate governance should be the collective responsibility of Directors and has delegated the corporate governance duties to the Audit Committee which include:

- a) to develop and review the Group's policies and practices on corporate governance and make recommendations to the Board;
- b) to review and monitor the training and continuous professional development of Directors and senior management of the Company;
- c) to review and monitor the Group's policies and practices on compliance with legal and regulatory requirements;
- d) to develop, review and monitor the code of conduct and compliance manual (if any) applicable to the Directors and employees of the Group; and
- e) to review the Group's compliance with the CG Code from time to time adopted by the Group and the disclosure in the Corporate Governance Report to be contained in the Company's annual reports.

3. BOARD COMMITTEES

(1) Nomination Committee

As at the date of this report, the Nomination Committee currently comprises three members, namely Dr. Fang Yixin (chairman), Dr. Wang Yong and Mr. Jiang Peixing (each being an independent non-executive Director). The majority of the committee members are independent non-executive Directors. Dr. Fang is the chairman of this committee.

The principal duties of the Nomination Committee include the following:

- To review the structure, size and composition of the Board and make recommendations regarding any proposed changes;
- To identify suitable candidates for appointment or re-appointment as Directors for the Board;
- To make recommendations to the Board on appointment or re-appointment of and succession planning for Directors;
- To assess the independence of independent non-executive Directors; and
- To regularly review and report to the Board on the performance and suitability of the senior management and make recommendations to the Board on the re-appointment or replacement of any senior management.

The Nomination Committee will assess the candidate or incumbent on criteria such as integrity, experience, skill and ability to commit time and effort to carry out the duties and responsibilities. The recommendations of the Nomination Committee will then be put to the Board for decision. Their written terms of reference are available on the respective website of the Stock Exchange and the Company.

One meeting of the Nomination Committee was held for the year ended December 31, 2019 and the attendance record of the Nomination Committee members is set out in the table below:

Directors	Attended/Eligible to attend
Dr. Fang Yixin <i>(Chairman)</i>	1/1
Dr. Wang Yong	1/1
Mr. Jiang Peixing	1/1

In the meeting held on June 21, 2019, the Nomination Committee reviewed and discussed the policy, procedure and criteria for nomination of the Directors, reviewed and discussed the Board diversity policy, assessed the independence of independent non-executive Directors, considered the re-appointment of the retiring Directors and the appointment of new executive directors, reviewed the time commitment required from the non-executive Director and fulfilled duties as required aforesaid.

(2) Nomination Policy

The Board has adopted the following policy with regard to nomination of Directors.

1 Objective

- 1.1 The Nomination Committee is committed to ensuring the Board has a balance of skills, experience and diversity of perspectives appropriate to the requirements of the Company's business and shall identify, consider and nominate suitable candidates to the Board for it to consider and make recommendations to shareholders for election or re-election as the Directors at general meetings or appoint as Directors to fill casual vacancies or as an addition to the Board.
- 1.2 The Nomination Committee may, as it considers appropriate, nominate a number of candidates more than the number of Directors to be appointed or re-appointed at a general meeting, or the number of casual vacancies to be filled.
- 1.3 The Nomination Committee shall make recommendations to the Board on the succession planning for Directors, in particular, the chairman of the Board and the chief executive officer of the Company.

2 Selection Criteria

- 2.1 The factors listed below would be used as reference by the Nomination Committee in assessing the suitability of a proposed candidate.
 - Reputation for integrity;
 - Accomplishment and experience;
 - Commitment in respect of available time and relevant interest;
 - Diversity in all its aspects, including but not limited to gender, age (18 years or above), cultural and educational background, ethnicity, professional experience, skills, knowledge and length of service; and
 - In the case of independent non-executive Directors, the independence of the candidate.

These factors are for reference only, and not meant to be exhaustive and decisive. The Nomination Committee has the discretion to nominate any person, as it considers appropriate.

- 2.2 Subject to the provisions of the Articles of Association, retiring Directors are eligible for nomination by the Board to stand for re-election at a general meeting.
- 2.3 Proposed candidates will be asked to submit the necessary personal information in a prescribed form, together with their written consent to be appointed as a Director and to the public disclosure of their personal data on any documents or the relevant websites for the purpose of or in relation to their standing for election as a Director.
- 2.4 The Nomination Committee may request candidates to provide additional information and documents, if considered necessary.

3 Nomination Procedures

- 3.1 The Secretary of the Nomination Committee shall call a meeting of the Nomination Committee, and invite nominations of candidates from Board members if any, for consideration by the Nomination Committee prior to its meeting. The Nomination Committee may also put forward candidates who are not nominated by Board members.
- 3.2 For filling a casual vacancy, the Nomination Committee shall make recommendations for the Board's consideration and approval. For proposing candidates to stand for election at a general meeting, the Nomination Committee shall make nominations to the Board for its consideration and recommendation.
- 3.3 Until the issue of the shareholder circular, the nominated persons shall not assume that they have been proposed by the Board to stand for election at the general meeting.

- 3.4 In order to provide information of the candidates nominated by the Board to stand for election at a general meeting, and to invite nominations from shareholders, a circular will be sent to shareholders. The circular will set out the lodgment period for shareholders to make the nominations. The names, brief biographies (including qualifications and relevant experience), independence, proposed remuneration and any other information, as required pursuant to the applicable laws, rules and regulations, of the proposed candidates will be included in the circular to shareholders.
- 3.5 A shareholder can serve a notice to the Company Secretary within the lodgment period of its intention to propose a resolution to elect a certain person as a Director, without the Board's recommendation or the Nomination Committee's nomination, other than those candidates set out in the shareholder circular. The particulars of the candidates so proposed will be sent to all shareholders for information by a supplementary circular.
- 3.6 A candidate is allowed to withdraw his candidature at any time before the general meeting by serving a notice in writing to the Company Secretary.
- 3.7 The Board shall have the final decision on all matters relating to its recommendation of candidates to stand for election at any general meeting.

4 Confidentiality

4.1 Unless required by law or any regulatory authority, under no circumstances shall a member of the Nomination Committee or a staff member of the Company disclose any information to or entertain any enquiries from the public with regard to any nomination or candidature before the circular to shareholders, as the case may be, is issued. Following the issue of the circular, the Nomination Committee or Company Secretary or other staff member of the Company approved by the Nomination Committee may answer enquiries from the regulatory authorities or the public but confidential information regarding nominations and candidates should not be disclosed.

5 Monitoring and Reporting

The Nomination Committee will report annually a summary of the nomination policy including the nomination procedures, criteria for selection, the diversity policy and the progress made towards achieving these objectives in the Company's corporate governance report.

6 Review of the Policy

The Nomination Committee will review the nomination policy as appropriate and recommend revisions, if any, to the Board for consideration and approval.

(3) Remuneration Committee

As at the date of this report, the Remuneration Committee comprises three members, namely Mr. Jiang Peixing (an independent non-executive Director), Dr. Mei Hong (an executive Director) and Ms. Wong Sze Wing (an independent non-executive Director), the majority of whom are independent non-executive Directors. Mr. Jiang Peixing is the chairman of this committee.

The Remuneration Committee has adopted the second model described in paragraph B.1.2(c) under Appendix 14 to the Listing Rules (i.e. make recommendation to the Board on the remuneration packages of individual executive Director and senior management member).

The principal duties of the Remuneration Committee include making recommendations to the Board on and approving the Company's remuneration policy and structure and the remuneration packages of the executive Directors and the senior management of the Company. The Remuneration Committee is also responsible for establishing transparent procedures for formulating such remuneration policy and structure to ensure that no Director or any of his/her associates will participate in deciding his/her own remuneration, which remuneration will be determined by reference to the performance of the individual and the Company as well as market practice and conditions. It also makes recommendation to the Board on the remuneration of non-executive Directors including independent non-executive Directors.

Their written terms of reference are available on the respective website of the Stock Exchange and the Company.

One meeting of the Remuneration Committee was held for the year ended December 31, 2019 and the attendance record of the Remuneration Committee members is set out in the table below:

Directors	Attended/Eligible to attend
Mr. Jiang Peixing (Chairman)	1/1
Mr. Lu Zhenyu (resigned with effect from March 20, 2019)	N/A
Ms. Wong Sze Wing	1/1
Dr. Mei Hong (appointed with effect from March 20, 2019)	1/1

In the meeting held on June 21, 2019, the Remuneration Committee discussed and reviewed the remuneration policy for Directors and senior management of the Company, assessed performance of executive Directors, made recommendations to the Board on the remuneration packages of individual executive Directors and senior management and fulfilled duties as required aforesaid.

Details of the remuneration by band of the members of the senior management of the Company for the year ended December 31, 2019 are set out below:

	Number of
Remuneration band (HK\$)	individual

1,000,000 and below

5

(4) Audit Committee

As at the date of this report, the Audit Committee comprises three members, namely Ms. Wong Sze Wing (an independent non-executive Director), Ms. Jiao Yan (a non-executive Director) and Dr. Wang Yong (an independent non-executive Director), the majority of whom are independent non-executive Directors. Ms. Wong Sze Wing is the chairlady of this committee. The main duties of the Audit Committee include the following:

- To review the financial statements and reports and consider any significant or unusual items raised by the internal audit division or external auditor before submission to the Board;
- To review the relationship with the external auditor by reference to the work performed by the auditor, their fees and terms of engagement, and make recommendations to the Board on the appointment, re-appointment and removal of external auditor;
- To review the adequacy and effectiveness of the Company's financial reporting system, internal control system and risk management system and associated procedures, including the adequacy of the resources, staff qualifications and experience, training programmes and budget of the Company's accounting, risk management and internal control and financial reporting functions, on an annual basis;
- To review the adequacy and effectiveness of the Company's and its subsidiaries' internal control systems, covering all material controls, including financial, operational and compliance controls and risk management functions including financial, business, operational and other risks of the Company and its subsidiaries, and to undertake any related investigations; and
- To perform the Company's corporate governance functions with details set out in the paragraph headed "2. THE BOARD (13) Corporate Governance Function" above.

Two meetings of the Audit Committee were held for the year ended December 31, 2019 and the attendance record of the Audit Committee members is set out in the table below:

Directors	Attended/Eligible to attend
Ms. Wong Sze Wing (Chairlady)	2/2
Ms. Jiao Yan	2/2
Dr. Wang Yong	2/2

For the year ended December 31, 2019, the Audit Committee reviewed the Group's policies on corporate governance and discussed the same with the Board, reviewed the financial reporting system, compliance procedures, internal control and risk management systems (including the adequacy of resources, staff qualifications and experience, training programmes and budget of the Company's accounting, internal audit and financial reporting functions) and associated processes and the reappointment of the external auditor and fulfilled duties as required aforesaid. The Board had not deviated from any recommendation given by the Audit Committee on the selection, appointment, resignation or dismissal of external auditor.

The Audit Committee also reviewed the interim results for the six months ended June 30, 2019, the annual results of the Company and its subsidiaries for the year ended December 31, 2019 as well as the audit report prepared by the external auditor relating to accounting issues and major findings in course of audit.

There are proper arrangements for employees, in confidence, to raise concerns about possible improprieties in financial reporting, internal control and other matters. Their written terms of reference are available on the respective website of the Company and the Stock Exchange.

4. DIRECTORS' RESPONSIBILITIES FOR FINANCIAL REPORTING IN RESPECT OF FINANCIAL STATEMENTS

The Directors acknowledge their responsibility for preparing the consolidated financial statements of the Company for the year ended December 31, 2019 which give a true and fair view of the affairs of the Company and the Group's results and cash flows.

The management has provided to the Board such explanation and information as are necessary to enable the Board to carry out an informed assessment of the Company's financial statements, which are put to the Board for approval. The Company provides all members of the Board with monthly updates on Company's performance, positions and prospects.

The Directors were not aware of any material uncertainties relating to events or conditions which may cast significant doubt upon the Group's ability to continue as a going concern.

The statement by the external auditor of the Company regarding their reporting responsibilities on the consolidated financial statements of the Company is set out in the Independent Auditor's Report in this annual report.

5. RISK MANAGEMENT AND INTERNAL CONTROL

Rici defines the risk as effects of different uncertainties on the achievement of strategic, operating and governance goals in the course of operation and development. Rici adopts comprehensive risk management and internal control structure to manage risks proactively. The structure is developed by the Board and the Audit Committee in order to assist the Board to monitor risk management conditions, design and enhance the effectiveness of related risk management and internal control systems.

Risk Management and Internal Control Structure

Responsible Parties	Principal Responsibilities
The Board	• As the leading body of comprehensive risk management of the Company, the Board is responsible for assessing and determining the nature of risks and acceptance that the Company is willing to take to ensure that the risk management and internal control systems of the Company are appropriate and efficient. The Board supervises the management's work on the design, implementation and inspection of risk management and internal control systems through the Audit Committee.
Audit Committee	• Assists the Board in oversight of various risks identified in risk management and the internal control systems of the Group.
Management	• Responsible for the establishment and overall operation of the risk management and internal control systems and provides confirmation to the Board on the effectiveness of the risk management and internal control systems.
	• Appoints responsible persons in charge of relevant risks and is responsible for identifying risks and assessing and carrying out corresponding contingency measures to address the risks of their respective areas.
Internal Audit Department	• Conducts independent assessment of risk management and internal control systems.

Through the risk management and internal control structure, the Audit Committee assists the Board and the management in identification, assessment, response, monitoring and reporting of relevant risks. These systems aim to manage, rather than eliminate, the risk of failure to achieve business objectives, and can only provide reasonable, rather than absolute, assurance against the impact of material risks.

Risk Management

The Company has adopted comprehensive risk management system, delineated roles and duties, developed risk management strategies and preferences in accordance with five risk categories, namely strategic, market, financial, operation and legal risks, identified and assessed major risks that the Company was exposed to and developed corresponding risk response measures and formulated risk control duties undertaken by responsible persons in charge of risks. The Company also compiled an annual risk management report and submitted for the approval of the Audit Committee and the Board.

The following were the major risks of the Company in 2019. The Company held strategic meetings with responsible persons in charge of risks to discuss and review the management measures of relevant risks and recorded major risks and changes into a list.

The risk assessment is mainly conducted in two dimensions: the possibility of occurrence (extremely high, high, medium, low, or extremely low) and the impact of risks (huge, big, medium, small, or minimal).

Description on Major Risks, Risk Changes and Risk Control Measures of the Company

Number	Major Risk	Main Description of Risk	Changes after 2018	Major Monitoring Measures and Risk Control Strategies
1	Business Expansion and Standardization Risk	 The Company neglects the law of market supply and demand due to business overexpansion; The lack of adequate expansion system that promotes corporate control system and standardized operational procedures would result 	Unchanged	• The Company has established management and control mechanism and standardized operating procedures for business expansion, and will further streamline the standardization procedures within the Group;
		in the risks of deterioration of quality of the newly expanded business and incapability to meet corporate standard.		 The Company assessed internal business development plans on a regular basis, and adjusted the development plans based on the macro environment and the Company's own position;
				 During the business adjustment period, the Company will engage relevant external professional consultants as far as possible, and take meticulous consideration from the strategic, financial, legal and commercial perspectives to significantly increase the income brought by each time of business expansion.

Number	Major Risk	Main Description of Risk	Changes after 2018	Major Monitoring Measures and Risk Control Strategies
2	Competitor Risk	 Low entry barrier for products/ services of the Company, severe homogeneousness with products/ services of competitors as well as the risk of how to develop products that cannot be replicated with competitive advantages (for example, mid-to-high-end customer orientation); How to build our own big data to integrate health resource pool and establish a platform to respond to industry competition; Competitors rely on large platform advantages to continuously expand their business size to squeeze the Company's market share. 	Increased	 To establish a dedicated team, enhance backend health service for medical examination and promote product upgrade; To categorize product and service and carry out centralized marketing; To allocate further resources to enhance customer services in order to provide medium-to-high-end quality services; To enhance investment in mining and analysis of existing health data, and provide forward-looking services such as health warnings; The Company has established investment and funds management center to deal with transactions management and to develop and maintain relationship with external investors, and strive to attract interested investors to inject capital to achieve better development of the Company.
3	Investment Risk	Infeasible investment decision- making procedures and insufficient investment assessment would result in the outweighing of investment scale over the enterprise capacity or lack of investment effectiveness.		 Based on the investment management measures, the Company optimizes the investment model, enhanced investment forecast, and continued to strictly control investment approval, project budget, project management, post- investment evaluation; Return of investment is considered

 Return of investment is considered as one of the indicators for management performance evaluation.

Number	Major Risk	Main Description of Risk	Changes after 2018	Major Monitoring Measures and Risk Control Strategies
4	Informatization Construction Risk	The failure of IT construction and planning to meet future operation development requirements of the Company which may cast limitations to the development of the Company and impact the achievement of the Company's strategic goals.	Increased	 The Company increased investmen in IT, streamlined business scenarios and integrated business data to effectively support financial and operational analysis; To strengthen the research on the impact of artificial intelligence on medical services as well as the impact of 5G on medical equipment consider the relevant investment and develop new systems and functions to meet the data needs o existing network and equipment; To enhance the investment in mobile customer development, improve mobile terminal functionality, stability and user experience; To establish health big data and apply data mining technology to develop forward-looking products and services to provide better services to customers; While collecting and using a large amount of data, strengthen the management of data, especially the sensitive information of customers; To establish a data maintenance team and increase the investment in data security and network security. To implement information stratification and access control through the system, and ensure customer data protection and information systems or technology application to ensure the security and stability of daily operations while optimizing and enhancing information construction by segment.

Number	Major Risk	Main Description of Risk	Changes after 2018	Major Monitoring Measures and Risk Control Strategies
5	Human Resources Risk	The failure of the structure of staffing/ quality of staff to satisfy the Company's requirements for its current development, as evidenced by the failure to timely adjust staffing structure and to timely adjust the appraisal system and update the training content to satisfy the Company's requirements for its current development, or the failure of the Company to timely acquire talents (through internal training or external recruitment) that satisfy the requirements for the Company's current stage of development, which may result in the slowdown of the overall development scale of the Company and the failure of the achievement of expected strategic planning and gradual loss of industry position.	Increased	 To enhance the establishment of a diversified recruitment channel system, especially the recruitment channels of medical personnel that are closely related to the Group's business; to develop scientific channels with respect to supplier assessment and management system in order to ensure the satisfaction of personnel demand for business development; to enhance the training and education of administrators and other professional medical personnel (including physicians, nurses and pharmacists, etc.) and to improve their occupational skills and administration quality and provide customers and patients with services of better quality;
		The high turnover rate of personnel may result in the increase of corporate operating costs, leakage of commercial confidentiality and vacancies in key positions, and may harm the overall corporate image.		 To strengthen the inter-relationship between business department, personnel department, finance department and the management, and to make timely, forward-looking and predictive overall plans for personnel adjustments;

Number	Major Risk	Main Description of Risk	Changes after 2018	Major Monitoring Measures and Risk Control Strategies
				 To provide competitive remuneratio and benefits, foster the sense of belonging of the staff, encourage the staff to improve efficiency and provide different promotion opportunities based on the performance of the employees;
				 To cooperate with external resources, and build and cultivate our own professional team, core team and backup support;
				• To foster the corporate culture, strengthen human care, and strengthen the sense of cohesion as the Company's corporate culture.
6	Capital Management Risk	The existence of unauthorized transactions of capital nature would affect the safety and	Unchanged	 To optimize the efficiency of the use of idle capital;
		integrity of the Company's capital; unreasonable investment holdings, inappropriate capital commitment or capital backlogs would not		 To strategically adjust the pace of operations and reasonably control cash flows;
		take the advantages of centralized capital management and result in a decrease in profitability of the Company or insufficient capital and payment difficulties, which would affect the reputation of the Company or damage the Company's interests.		 To develop plans for funds and perform unified management of the funds of each subsidiary under the Company; and the management regularly monitored, analyzed, estimated and tracked the funds or a weekly basis.

Number	Major Risk	Main Description of Risk	Changes after 2018	Major Monitoring Measures and Risk Control Strategies
7	Medical Dispute Risk	The Company is exposed to inherent risks of medical disputes and legal proceedings against the Company arising from its operation which may result in significant cost and have material adverse impact on our business operation and reputation.	Decreased	• The Company has established a comprehensive customer complaint management system, which gives effective, prompt and continuous feedback to customers' opinions in the early stage, improves customer satisfaction and mitigates the possibility of causing disputes.
				The Company formulates standardized operational

- The Company formulates standardized operational procedures for business workflow and enhances the training, education and monitoring of current medical staff (including physicians, nurses and pharmacists, etc.) in accordance with laws and regulations and industry norms in order to reduce the risk of medical disputes between the Company and customers due to the failure to be strictly in compliance with internal control procedures;
- The Company has purchased medical liability insurance for Nantong Rich Hospital Rici Shuixian, Changzhou Rich Hospital and Wuxi Rich OGP Hospital;

Number	Major Risk	Main Description of Risk	Changes after 2018	Major Monitoring Measures and Risk Control Strategies
				 The Company cooperates with external public relations companie to communicate the Company's products, services, values and other information to the public in a positive image, with a view to improving corporate awareness ar public trust, and also to protecting the Company's reputation, brand image and word of mouth to the greatest extent during special time
				 The Company has set up relevant internal departments to deal with medical disputes, effectively take follow-up actions for any disputes and protect the Company's interests to the greatest extent, and analyze the causes and ensur accountability on responsible pers after the occurrence of incidents, which will be improved in future operations.

Number	Major Risk	Main Description of Risk	Changes after 2018	Major Monitoring Measures and Risk Control Strategies
8	Control and Compliance Risk	The defective standard operation procedure of the Company and the failure of operation staff to strictly meet the operation requirements would result in the failure of business undertaken to satisfy the workflow settings of the Company that in turn would affect the operation effectiveness of the Company and hinder the completion of transformation from the "rule of	Decreased	• The Company established a specialized function department, being responsible for monitoring the recent development of laws and regulations and industry standards, and formulating operation procedures of various operating business and regularly conducting training and monitoring of operation staff;
		man" to "rule of law".		The Company improved the compliance system, sorted out compliance risks and developed non-compliance plan to clarify the follow-up procedures, the

- compliance risks and developed non-compliance plan to clarify the follow-up procedures, the responsible persons and the rewards and punishments. The Company also conducted regular checks on medical hygiene, health and safety areas;
- The Company formulated an operational manual on medicalrelated business standards to clarify the standards for all business processes, and strictly assessed the qualifications of the relevant employees;
- The Company published the regulation of advertising terms and interpretation of laws and regulations, with a view to optimizing the release process of advertising documents, and effectively preventing advertising violations.

Number Major Risk	Main Description of Risk	Changes after 2018	Major Monitoring Measures and Risk Control Strategies
9 License Management Risk	The Company conducts business in a strictly regulated industry. If the Company fails to obtain or renew any licenses, permits, approvals and certificates required for our operations, or are found to be non-compliant with such licenses, permits, approvals and certificates or any applicable laws or regulations, the Company may face penalties, suspension of operations or even revocation of such licenses, depending on the results of such events. Any of such events could materially and adversely affect the results of operations of the	Decreased	 The Company established a license management system to clarify the borrowing and returning of licenses, the deregistration requirements and the management responsibilities; The headquarter of the Company established a license database to perform unified electronic management of the licenses of all organizations. A specialized stocktaking and examination mechanism for licenses was also established to enhance the control over the integrity and effectiveness of licenses.

Number	Major Risk	Main Description of Risk	Changes after 2018	Major Monitoring Measures and Risk Control Strategies
10	Litigation Risk	 The non-compliance in respect of fraud caused by the practice of the Company would result in risks of legal sanctions, regulatory penalties or material financial loss or reputation loss; The ineffective execution of various contracts, commitments and other legal documents signed by the Company would result in litigation and actual operating losses. 	Decreased	 The Company has established anti-fraud systems and conduct staff training in order to enhance antifraud awareness; The Company has set up whistleblowing channels including mailbox and phone number in order to encourage whistleblowing from staff against fraudulent practices and provide protection for whistleblowers; The Company further clarified the duties and authorities of each department. The legal department made early intervention in major transactions and prevented corruptions :
				 The Company conducts overall management of the signed contracts in order to effectively and promptly perform its due responsibilities and obligations to avoid potential legal disputes. For legal proceedings incurred by liabilities caused by human error or failure to perform obligations, cause analysis would be conducted afterwards, the responsible person would be held accountable, and future operations would be improved.

Internal Control

The Company has set up an internal audit department that is responsible for conducting audit for the Company and its subsidiaries. Such duties of the department are with the aim of ensuring the normal operation of internal monitoring and its due effectiveness. The Company attaches full importance to the reports from external auditors on their findings regarding the deficiencies and inadequacies of the internal monitoring and accounting procedures of the Group and makes respective improvements. The internal audit department directly reports to the Audit Committee on all audit matters.

The internal control system of the Company is established in accordance with the principles of the Committee of Sponsoring Organizations of the Treadway Commission (COSO). Meanwhile, the Company conducted independent audit (including interviews, walkthrough tests and risk-oriented testing on sample basis) during the year ended December 31, 2019 on the business segments that had material impacts on corporate strategies and internal control and monitoring and prepared the internal control and monitoring report submitted for the approval of the Audit Committee and the Board. During the year ended December 31, 2019, under the assistance of the Audit Committee and taking into consideration of the confirmation of evaluation on the effectiveness of the risk management and internal control systems conducted by the management and the Audit Committee and the assessment results, the Board confirmed that the risk management and internal control systems of the Company were effective and adequate.

Inside Information

The legal affairs center of the Company is responsible for establishing standards to assess and identify inside information pursuant to Rules 13.09 and 13.10 of the Listing Rules and the provisions in relation to inside information under Part XIVA of the Securities and Futures Ordinance, communicating to all relevant staff on the policies of inside information reporting and disclosure and providing related training and timely disclosing inside information in accordance with the requirements set out in the Securities and Futures Ordinance and the Listing Rules.

6. AUDITOR'S REMUNERATION

Audit fees of the Group for the year ended December 31, 2019 payable to the external auditors were approximately RMB2.4 million. And the Group incurred approximately RMB0.5 million in 2019 for non-audit services related to the provision of consultation services in respect to internal control systems pursuant to the CG Code and tax planning, etc.

7. COMPANY SECRETARY AND PRIMARY CONTACT OF THE COMPANY

During the year ended December 31, 2019, the Company engaged Ms. Chau Hing Ling, the director of Corporate Services of Vistra Corporate Services (HK) Limited (a company secretarial service provider), as the company secretary of the Company. Her primary contact at the Company is Ms. Cao Zhi, general manager of the legal affairs center of the Company.

In compliance with Rule 3.29 of the Listing Rules, Ms. Chau Hing Ling undertook not less than 15 hours of relevant professional training to update her skills and knowledge during the year ended December 31, 2019.

Ms. Chau resigned as the company secretary with effect from December 31, 2019. Mr. Chen Kun was appointed as the company secretary with effect from January 1, 2020. For details, please refer to the announcement dated December 31, 2019.

8. GENERAL MEETING

For the year ended December 31, 2019, one general meeting of the Company, being the annual general meeting of the Company held on June 21, 2019, was held. The attendance record of the Directors is set out in the table below:

Directore	Attended/Eligible
Directors	to attend
Dr. Fang Yixin	1/1
Dr. Mei Hong	1/1
Mr. Lu Zhenyu (resigned with effect from March 20, 2019)	N/A
Dr. Wang Weiping (resigned with effect from March 20, 2019)	N/A
Mr. Fang Haoze (appointed with effect from June 24, 2019)	N/A
Ms. Lin Xiaoying (appointed with effect from June 24, 2019)	N/A
Ms. Jiao Yan	1/1
Mr. Yao Qiyong	0/1
Dr. Wang Yong	1/1
Ms. Wong Sze Wing	1/1
Mr. Jiang Peixing	1/1

Certain Director did not attend the annual general meeting due to other business commitments. The Director who did not attend the annual general meeting had followed-up with the other Directors to understand and discuss the subject matters.

9. COMMUNICATION WITH SHAREHOLDERS AND INVESTOR RELATIONS

The Company considers that effective communication with Shareholders is essential for enhancing investor relations and understanding of the Shareholders and potential investors on the Group's business, performance and strategies. The Company also recognizes the importance of timely and non-selective disclosure of information, which will enable Shareholders and investors to make the informed investment decisions.

The AGM provides opportunity for Shareholders to communicate directly with the Directors. The Chairman of the Board and the chairmen/chairlady of the Board Committees will attend the AGM to answer Shareholders' questions. The external auditors of the Company will also attend the AGM to answer questions about the conduct of the audit, the preparation and content of the auditor's report and auditor independence.

To promote effective communication, the Company adopts a Shareholders' communication policy which aims at establishing a two-way relationship and communication between the Company and its Shareholders and maintains a website at http://www.rich-healthcare.com, where up-to-date information on the Company's business operations and developments, financial information, corporate governance practices and other information are available for public access. The Board will review the Shareholders' communication policy regularly to ensure its effectiveness.

10. SHAREHOLDERS' RIGHTS

To safeguard Shareholders' interests and rights, a separate resolution will be proposed by the chairman of that meeting for each substantially separate issue at Shareholder meetings, including nomination and election of individual directors.

All resolutions put forward at Shareholder meetings will be voted on by poll pursuant to the Listing Rules and poll results will be posted on the websites of the Company and the Stock Exchange in a timely manner after each Shareholder meeting in accordance with the Listing Rules.

(1) Procedures for Shareholders to convene an extraordinary general meeting

In accordance with Article 17.3 of the Articles of Association, any one or more Shareholders holding at the date of deposit of the requisition not less than one-tenth of the paid up capital of the Company carrying the right of voting at general meetings of the Company shall at all times have the right, by written requisition to the Board or the secretary of the Company, to require an extraordinary general meeting shall be held within two months after the deposit of such requisition. If within twenty-one days of such deposit the Board fails to proceed to convene such meeting, the requisitionist(s) himself (themselves) may do so in the same manner, and all reasonable expenses incurred by the requisitionist(s) as a result of the failure of the Board shall be reimbursed to the requisitionist(s) by the Company.

(2) Procedures for putting forward proposals at general meeting

There are no provisions allowing Shareholders to propose new resolutions at the general meetings under the Companies Law of the Cayman Islands. However, Shareholders who wish to propose resolutions may follow Article 17.3 of the Articles of Association for requisitioning an extraordinary general meeting and including a resolution at such meeting. The requirements and procedures of Article 17.3 are set out above.

As regards proposing a person for election as a Director, the procedures are available on the website of the Company.

(3) Enquiries to the Board

Shareholders and investors may send written enquiries or requests to the Company as follows:

Address: 20/F, Building 1, Donghang Binjiang Center, No. 277 Longlan Road, Xuhui District, Shanghai, PRC Attention: Board of Directors Office Tel: 021-50623902 Fax: 021-68865390

Enquiries will be dealt with in a timely and informative manner.

11. CHANGE IN CONSTITUTIONAL DOCUMENTS

No changes were made to the Articles of Association during the year ended December 31, 2019.

In 2019, the Group continues to improve its environmental, social and governance system in accordance with the relevant laws and regulations of the PRC and the Environmental, Social and Governance Reporting Guide set out in Appendix 27 to the Listing Rules. The Group adheres to the sustainable development strategy, and is committed to providing high-quality healthcare services for the society. The purpose of this report is to provide stakeholders with objectives, performance and future plans of the Group in respect of the environment and the society, including the impacts of the Group's operations on the environment, society and economy.

The Group attaches great importance to the transparency of information, and reports annually on its environmental and social practices and progress and manages its results in a responsible manner. This report also helps the Group to establish standards for environmental and social work, identify areas where the performance can be enhanced, and make adjustments based on the progress of each year and the opinions collected from stakeholders.

The Group is primarily engaged in three major businesses, namely general hospital, specialty hospital and medical examination. This report focuses on the Group's specific guidelines and performance in environmental and social work for the year ended December 31, 2019, covering the relevant performance and measures of the hospitals (including Nantong Rich Hospital and Rici Shuixian) and the medical examination centers (including the headquarters and 40 medical examination centers in stable operation).

ENVIRONMENTAL PROTECTION

Environmental protection is one of the most important social responsibilities of corporate citizens. To operate in compliance with laws and regulations, the Group has taken all necessary measures on protecting the environment and preventing pollution, actively reduced the consumption of various resources and increased the recycling rate of resources, in order to reduce the negative impacts of corporate business activities on the environment. Also, the Group strived to reduce emissions of various pollutants such as atmospheric emissions and solid wastes, continuously improved corporate environmental management, and vigorously promoted the concept of green office and low-carbon travel, in order to create an environmentally friendly society.

The Group, on the aspect of its organizational structure, has commenced the construction of its environmental health and safety management system which has gradually formed a top-to-bottom management mechanism covering the Board to each business segment, so that every employee on each level has its own responsibility for the implementation of environmental health and safety work. Each segment is staffed with specialists being responsible for the management and exercise of environmental health and safety work, who form working groups with clearly defined responsibilities and capabilities in exercise of the duties delegated.

The impacts of the Group's business activities on the environment is mainly the consumption of relevant resources, such as water resources, electricity and fuel required in daily operations. The main sources of environmental pollution are atmospheric emissions (emissions of greenhouse gases, vehicle exhausts, etc.), and the main pollution factors are carbon dioxide, nitrogen oxides, sulphur oxides, particulates and solid wastes (hazardous wastes include medical wastes from hospital and medical examination services, and harmless wastes include domestic and kitchen wastes from living quarters and offices).

COMPLIANCE OF ENVIRONMENTAL PROTECTION MANAGEMENT

The Group attached great importance to adherence to the compliance of environmental protection laws and regulations. All subsidiaries and branches have timely been registered upon pollutant discharge reporting registration with local environmental management authorities in accordance with the environmental protection laws and regulations for admitting themselves into the scope of legal supervision of the local environmental protection institutions. In the area where the pollutant discharge license system is implemented, all subsidiaries have applied for and obtained the pollutant discharge permit (排污許可證) from the local environmental protection departments, or are in the process of applying for the wastewater discharge permit. The results of the environmental monitoring report of the subsidiaries of the Group issued by the local environmental monitoring authorities or third parties show that, in 2019, all subsidiaries met the requirements for comprehensively controlling the emissions of the three wastes.

PROMOTION OF ENVIRONMENTAL PROTECTION

In the design of office environment and actual operation, the Group has always adhered to the requirements of protecting the environment under the laws and regulations, endeavoured to carry out its operations under the standards required for energy-saving, emission reduction and recycling of resources, with an objective to integrate the concept and action of environmental protection into the daily operations of the enterprise. The Group has taken the following environmental protection measures to reduce the impact of business operations to the environment:

In terms of the use of electricity and water

- Turning off all unnecessary electricity consumption equipment (such as computers, air conditioners, lighting, etc.) during non-working hours
- Increasing the number of lighting switches or changing the lightings to voice-control lightings, and replacing lighting tubes with LED lightings
- Inspecting water supply facilities on a regular basis, checking whether the response to the shutting-down instruction is timely and whether there are faults, in order to prevent water leakage and eliminate water evaporation, emission, drip and leakage
- Water is consumed for office use and used by healthcare workers in medical/medical examination centers during working hours. The healthcare industry requires healthcare workers to wash their hands and clean their tools frequently to prevent the spread of diseases, and thus water consumption (especially the water consumption of hospital segment) is required for medical needs and infection prevention and control measures

In terms of the use of paper

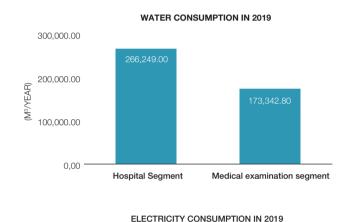
- Printing double-sided and reducing the amount of paper use to half by certain office floors
- Designating a responsible person to record the usage amount for each printer
- Careful checking is required before printing to avoid duplicate printing
- Sharing documents among staff, and if not necessary, performing internal communications through e-mails and instant communication tools instead of issuing paper documents

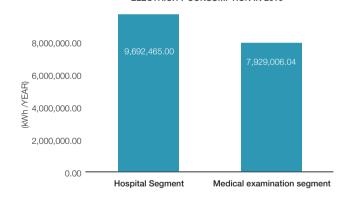
In terms of low-carbon transportation

- Encouraging employees to commute by public transportation and providing commuting shuttle buses for hospital employees in order to reduce the use of private cars
- Whenever the use of private cars for business trip is required, asking the relevant persons to share personal cars in order to reduce fuel consumption

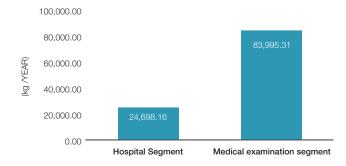
Use and consumption of resources

Different from the manufacturing industry, the Group is not engaged in manufacture-related businesses, and thus the consumption density per unit of production and other indicators do not apply to the Group. The Group has strictly complied with the Water Law of the PRC (《中華人民共和國水法》), the Electric Power Law of the PRC (《中華人民共和國電力法》), the Renewable Energy Law of the PRC (《中華人民共和國可再生能源法》), the Energy Saving Law of the PRC (《中華人民共和國 節約能源法》) and other relevant laws and regulations. In 2019, the amounts of water, electricity, fuel and paper consumed by us are set out as follows:





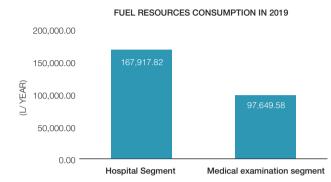
PAPER CONSUMPTION IN 2019



In 2019, the Group consumed a total of 439,591.80 cubic meters of water, among which, the medical examination segment consumed 173,342.80 cubic meters of water, and the hospital segment consumed 266,249.00 cubic meters of water.

In 2019, the Group consumed a total of 17,621,471.04 kWh of electricity, among which, the medical examination segment consumed 7,929,006.04 kWh of electricity, and the hospital segment consumed 9,692,465.00 kWh of electricity.

In 2019, the Group consumed a total of 108,693.47 kilograms of paper, among which, the medical examination segment consumed 83,995.31 kilograms of paper, and the hospital segment consumed 24,698.16 kilograms of paper.



In 2019, the Group consumed a total of 265,567.40 liters of oil, among which, the medical examination segment consumed 97,649.58 liters of oil, and the hospital segment consumed 167,917.82 liters of oil.

CONTROL AND EMISSION OF ENVIRONMENTAL POLLUTANTS

The Group is mainly engaged in provision of healthcare services. The pollutants from the Group's operation of services are mainly medical wastes and medical waste water. The Group has strictly complied with the Administrative Measures for Medical Wastes Management (《醫療廢物管理辦法》), Administrative Measures for Medical Wastes Management of Medical and Health Institutions (《醫療衛生機構醫療廢物管理辦法》) and other relevant laws and regulations. The Group has entered into cooperation agreements with local medical waste centralized disposal units and disposed wastes in accordance with the agreements. The amounts of hazardous wastes generated are set out as follows:

- Medical examination segment: 143,881.23 kg
- Hospital segment: 168,816.94 kg

Different from the heavy industries, the Group does not have emissions from fixed combustion sources. The direct emissions of exhaust gas and greenhouse gases are mainly from the emissions of vehicles owned by the Group. In 2019, the amounts of greenhouse gas emissions from the Group's operation are set out as follows:

Emissions	Business segment	Emissions in 2019
Carbon dioxide (ton)	Medical examination segment Hospital segment	5,981.23 6,968.30
Nitrogen oxides (kg)	Medical examination segment Hospital segment	623.73 227.67
Sulphur oxides (kg)	Medical examination segment Hospital segment	1.35 0.49
Particulates (kg)	Medical examination segment Hospital segment	59.77 21.82

HIGH-QUALITY SERVICE PRACTICE

Bringing prolonging and healthier lives for people is the mission of the Group. The Group is persistently committed to providing high-quality services to customers and creating values for employees, customers and Shareholders while pursuing integration of economic benefits and social benefits.

PROVISION OF HIGH-QUALITY SERVICES

Medical quality is the core value and eternal subject of the Group's medical service management. The Group puts the quality of healthcare services at the first place of work, and integrates the target of continuously enhancing the quality of healthcare services and improving the service level in its daily operation.

In order to supervise healthcare activities, strengthen the quality management of the Group's healthcare services, ensure medical security, protect the rights and interests of customers, comprehensively improve the quality of healthcare services, we have established the leading group of service of the medical examination business department in the medical examination segment, and set up the quality and safety management committee, the medical records management committee, the pharmacy management committee, the hospital infection management committee and the blood transfusion management committee in the hospital segment. All quality management and enhancement structures are deployed with full-time or part-time employees being responsible for the quality management work.

At the same time, we have established a green channel emergency rescue mechanism in hospitals to manage the matters in relation to charges, admission, examination, rescue and treatment of patients from cooperated units or "120" emergency medical center, in order to provide timely, standardised, efficient and considerate medical services, increasing the success rate of rescue and reducing medical risks.

The Group has documented its work on the management of service quality, and the record issued by the quality management department would be reported and escalated on a regular basis progressively. Through measures such as inspection, analysis, evaluation and feedback, we continuously enhance the medical quality and service standard.

The Group has set up assessment and evaluation criteria for relevant full-time or part-time staff, and carried out wholeprocess monitoring and continuous improvement on the healthcare service quality and standard. At the end of 2019, the Group, with healthcare services quality as the core, conducted a comprehensive performance evaluation, the results of which showed that the healthcare services quality of the Group significantly improved as compared with 2018.

SOCIAL HONOURS

Some of the significant awards and certifications received by the Group in 2019 are set out as follows:



MEDICAL COMPLAINTS AND MEDICAL DISPUTES

The Group attaches great importance to the handling of medical complaints. A designated team is responsible for the handling of medical complaints, and compiles complaints handling records, patiently explains to complainants, and gives satisfactory replies to complainants.

Medical examination segment

The customer services department of each medical examination center is responsible for responding to various kinds of complaints and disputes related to medical examination, while the customer services department in the Group is responsible for collecting records on various kinds of complaints and disputes in relation to medical examination received by each medical examination institution on a regular basis and following up the status of complaints handled at the early stage, and summarising and preparing a full list of customer complaints of the Group.

Hospital segment

Complaints of the hospital segment are mainly handled by the doctor-patient communication office, with the involvement of other relevant departments. The hospitals have established medical malpractice handling procedures and management systems, such as "Doctor-patient Communication System" (《醫患溝通制度》), "Complaints Handling Rules of Nantong Rich Hospital" (《南通瑞慈醫院投訴管理辦法》), "Punishment Approach of Nantong Rich Hospital's Doctor-patient Disputes Involving Economic Loss" (《南通瑞慈醫院涉及經濟損失醫患糾紛的處罰辦法》) and "Responsibilities of Relevant Departments of Nantong Rich Hospital in the Handling of Medical Disputes" (《南通瑞慈醫院相關部門在醫療糾紛處理中職責》), which cover collection of information on medical disputes, communication channels, time limit requirements for follow-up handling, the punishment standard after the identification of responsibilities and responsibilities of relevant departments. The doctor-patient communication office is responsible for collection, handling and follow-up of medical disputes, and has kept records on the status of complaints handling and follow-up. The medical department and the head of each department discuss and analyse all recent medical disputes during meetings, and discuss the follow-up measures regarding the medical disputes which cannot be solved.

As the Group is engaged in healthcare services and is not engaged in the manufacture of products, there is no recall in the products sold or shipped due to safety and health problems, and there is no product manufacturing quality and recall procedures.

During 2019, the Group had 61 disputes follow-up with our customers in relation to the Group's services. The responsible departments, after-sales service team and special team for doctor-patient relationship shall timely record the incidents, communicate with customers/patients, and if necessary, identify and determine the responsibilities of medical incidents, in order to handle the incidents properly as soon as possible.

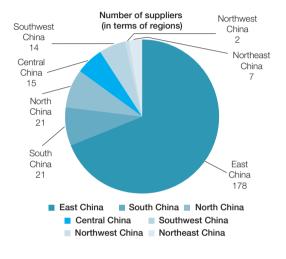
CUSTOMER PRIVACY PROTECTION

The Group attaches great importance to the privacy of customer information, and has strictly complied with relevant laws and regulations (such as the Regulations on Medical Records Management of Medical Institutions (《醫療機構病歷管理規定》), the Law on Practicing Doctor of the PRC (《中華人民共和國執業醫師法》) and the Administrative Measures of Nurses of the PRC (《中華人民共和國護士管理辦法》)) and the Information Data Security Management System (《信息數據安全管理制度》), in order to strictly protect customers' data and privacy while providing services to customers. Our customer data security management system primarily ensures the safe storage and use of customer data, including private data, medical records, diagnosis, prescriptions and other data. The Group has appointed designated staff to be responsible for proper safekeeping customers' data and maintaining the relevant systems for processing and storing data. The Group's confidential data security policies; take security measures while transmitting, storing and disposing customer information; and which stipulates that customer data can only be used for the provision of services to customers or for research purposes in anonymous manner.

The Group has taken a number of measures to ensure network and data security, including installing web application firewall systems to block external attacks and malicious access; installing a database review system to monitor and analyze all requests for internal data access and identify and reject suspicious requests; installing internal access gateways in medical examination centers and hospitals to control and ensure the safety of data exchange between medical examination centers and hospitals and the central database; and installing gateways and firewalls to limit the access to external network from the internal computer network.

During 2019, we did not receive any valid complaints in relation to the breach of customer privacy or leaking of customer information.

SUPPLIER MANAGEMENT



In the healthcare industry, supplier management is one of the most important parts in quality control. The choice of suppliers directly affects the quality and standard of the Group's healthcare services. Therefore, the Group has always adhered to an open and transparent supplier screening and review process, and would select qualified suppliers which commensurate with our standards, on the basis of providing high-quality services to the community, and giving priority to cooperate with suppliers with the commitment to social responsibilities.

The members of the Group adopts a unified procurement strategy. As of December 31, 2019, the number of suppliers to the Group's medical examination segment and hospital segment amounted to 258, of which 178 were in East China, 21 were in South China, 21 were in North China, 15 were in Central China, 14 were in Southwest China, 2 were in Northwest China and 7 in Northeast China.

SUPPLIER SELECTION MECHANISM

Based on the standardised supplier assessment screening criteria, the Group, taking into account of its peculiarity and complexity of the medical industry, has established a mature procurement system. In terms of supplier screening, the Group has developed stringent access requirements: suppliers must have a positive sense of service and reputation, and must be selected with preference to manufacturers and regional agents with strong establishment. For the procurement management of pharmaceuticals, the Group requires strict inspection on the qualifications and reputation in respect of quality of the supplying enterprises, in order to ensure that the procurement is appropriate. First-time suppliers and subject to assessment and approval by the procurement department and the pharmacy committee. Through the comprehensive consideration of quality assurance, supply capacity, technical capability and product price, the Group ensures that the selected suppliers meet the Group's standards.

In addition, for all procurements, in order to prevent unfair competitions and to reflect the spirit of fair cooperation, the Group enters into "corruption-free agreements" (《廉潔協議》) with the suppliers.

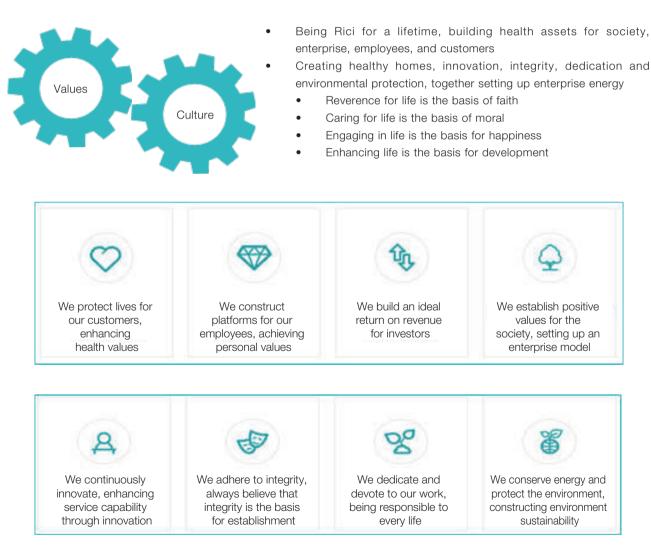
PERIODIC ASSESSMENT OF SUPPLIERS

The Group has established a supplier review system under which all materials used are procured from suppliers with legitimacy, relevant qualifications and quality assurance capabilities. In supplier management, the Group's procurement department, together with the warehouse department and the departments that consume the materials, assesses the performance of suppliers annually according to the materials' usage, supply capacity and after-sales service, etc. and the annual assessment results are reviewed by the management.

OUR EMPLOYEES

CORPORATE CULTURE

The Group's corporate culture includes two main aspects, namely values and culture.



SUSTAINABLE DEVELOPMENT OF TALENTS

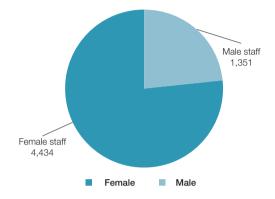
The Group firmly believes that excellent talents are valuable assets of the enterprise and the cornerstone of the sustainable development of the Company. Through the combination of external recruitment and internal trainings, the Group actively attracts external talents, and at the same time strengthens internal trainings and enhancement, building a high-calibre pool of talents for the Group. As at December 31, 2019, the total number of employees of the Group's medical examination and hospitals segments was 5,785, of which 1,106 were from the hospital segment and 4,679 were from the medical examination segment. The ratio of male to female staff was 3:10.

PIONEER EMPLOYER

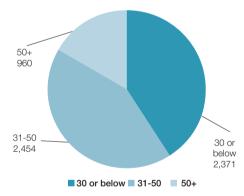
The Group adheres to nurture staff through excellent corporate culture, conscientiously building a comprehensive and caring platform for the employees. The Group never employs child labor or forced labor. Despite the absence of similar problems, the Group still regularly reviews the employment policies to ensure that all employment practices are strictly implemented and incorporated into the human resources policies. In 2019, the total number of employees aged under 50 in the medical examination and hospital segments of the Group was 4,825, accounting for 84% of our total employees. More and more young talents have become the backbone of the development of the Group.

- The staff of the Group can be divided into East China, South China, Central China, Southwest China, and North China by region. The proportion of it is 73% 11% 5% 3% and 7%, respectively
- The staff of the Group can be divided into managerial personnel and ordinary staff in terms of positional characteristics. The proportion of it is 2% and 98%, respectively;
- The average turnover rate of the Group in 2019 was 8.89%.

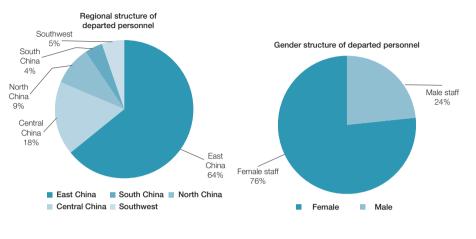
Gender structure of personnel



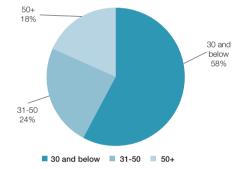
Age structure of personnel



Regional structure of personnel Southwest Central China China 196 292 North China 405 South China East 652 China 4.240 East China South China North China Central China Southwest China







HEALTH AND SAFETY

The Group regards human resources as the most valuable asset and is committed to providing a safe, healthy and harmonious working environment for all employees. From aspects such as system construction, formulation of technical standards, enhancement of employees' risk awareness and supervision and evaluation management, the Group has conducted prevention and control on the health and safety risks of the employees. In 2019, the Group's medical examination and hospital segments had a total of 3 work-related injuries and loss of 83 working days due to work injuries, and no incidents of death of employees occurred.

1. System construction

In accordance with the Law of the PRC on the Prevention and Treatment of Infectious Diseases (《中華人民共和國傳 染病防治法》), the Group sets up 20 professional protection protocols including but not limited to "Sterilisation and Isolation System" (《消毒隔離制度》), "Infectious Disease Case Monitoring and Reporting System" (《感染病例監測與 報告制度》) and "Medical Personnel Occupational Protection System" (《醫務人員職業防護制度》), and ensures that the staff would be safe when they have close contacts with infectors in accordance with such protocols. Through the systemisation of the occupational health and safety management system and the clarification of responsibilities, the Group's work on infection management switched from passive to active and from post-handling to prevention. Through the systematic and comprehensive safety management standards, the infection rate and infection incidents arising from the ineffective prevention and monitoring are reduced, and this protected the safety of lives and properties of employees and patients.

2. Raising personnel's risk awareness

At the beginning of each year, the Group organizes infection management annual training programs for personnel at all levels, and in such training programs, conducts trainings and examinations for the employees on the knowledge and skills related to policies and regulations in respect infection, medical wastes disposal and occupational protection, assisting employees to become familiar with the rules and regulations and operation process on occupational health and safety, in order to enhance the ability to prevent infection incidents and control occupational hazards.

DEVELOPMENT AND TRAINING

The Group actively supports employees' development of professional skills, and through the enhancement of employees' knowledge and skills, promotes the healthy development of the Group's business. Supported by its corporate culture, the Group has carried out four series of training courses: "new staff training", "leadership development training", "professional development training" and "general working skills training".

New staff training

In order for new staff to quickly adapt to the new working environment and to integrate better into the team, the Group provides a variety of induction training activities for new staff. In the medical examination segment, the institution provides trainings for new staff on enterprise briefing, employee information, sales and customer guidance, etc., in order to improve their background knowledge and professionalism. The business department of the respective company under the Group also organises field visit for new staff, assisting them to have a better understanding of the corporate culture and system. New staff trainings of the hospital segment comprise internal training and external training. One-week group training for new recruits will be conducted first and then professional pre-job skills training will follow, so that new staff can quickly understand and master the responsibilities of the position and specific working procedures.

Leadership development training

In January each year, the Group conducts a series of seminars and conference on leadership training for general managers, institution heads and department heads. Management staff with certain experience and seniority are provided with training projects targeting the enhancement of management ability and leadership.

• Professional development training

Integrating specific needs of different professional lines, the Group has developed systematic and advanced professional courses for staff at key positions, in particular, doctors and nurses. In 2019, the Group actively carried out professionalised learning activities, and through visits to and from domestic and foreign advanced enterprises, advanced skills were introduced and taken as reference.

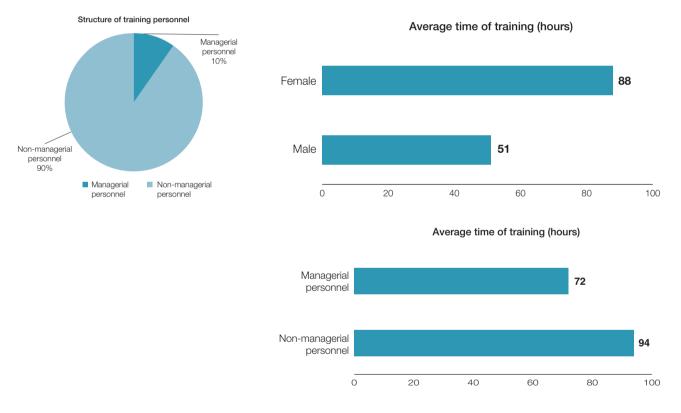
General working skills training

"Customer-oriented" services model is one of the core corporate cultures of the Group, and hence the Group's human resources center and corporate culture department regularly carry out "service etiquette" training. In 2019, through methods such as lectures and role simulation, the Group actively conveyed the common knowledge and skills of service etiquette to its employees.

Performance evaluation

The Group stresses "to assess a person through performance", and adheres to the allocation principles of prioritising performance, working harder and earning more, allocating jobs according to workload and taking into account of fairness, in order to stimulate the enthusiasm and creativity of employees. The design, implementation and results of the performance management system of the Group focus on the comprehensive and objective evaluation of the overall performance of employees, in order to enhance the matching of employees' quality, ability, performance, and position requirements.

In 2019, the Group carried out appropriate professional trainings for all staff (including middle and senior management). The details are summarized as follows:



EMPLOYEE CARE

The Group always adheres to the principle of fairness, opposes discrimination, achieves equal pay for employees, abided by the same minimum wage standard and equal pay for equal work. In respect of employee composition of 2019, female employees accounted for 77%.

The Group has strictly complied with the labour laws and regulations of the places where it operates, and provides statutory benefits and paid leave for all full-time employees. The Group provides leave and benefits in line with national and local laws for all female employees during pregnancy, maternity and lactation, and male workers with pregnant spouse can also enjoy paternity leave.

As an "in-depth medical examination" advocate and practitioner, the Group always concerns about the health of its employees. The Group formulated the "Employee Care Program" (《員工關懷計劃》) to provide employees and their families with free medical examinations for RMB1,500 each year, or to provide discounted medical examination gift cards, in order to enhance employees' sense of identity and belonging to the Group, so that employees can grow up and develop together with the Group.

SOCIAL INVESTMENT

On the pledge of the continuously performing corporate citizenship responsibility and the concept of sincerely serving the society, the Group actively participates in various community activities such as charity donation, voluntary medical services, continuously bringing positive changes to the society. In 2019, the Group held a number of social charity activities, including charity donation, Promoting Renowned Doctors Conference and Social Medical Protection.

Charity Donation

Help with love, Walk in Charity (愛心幫助,公益前行)



On May 11, 2019, Hefei Rich (合肥瑞慈) went to Qingtian Township, Yuexi County to carry out charity donation activities and visited Qingtian Center School (青天中心) in Yuexi County to carry out pair-up assistance activities. After learning that the original student canteen of Qingtian Center School had a small area and could only be placed with tables and chairs for dining for around 60 people, which were damaged and could not meet the current conditions, 80 tables and chairs and 10 computers were donated to the school. At the same time, the Group provides financial assistance to teachers and students in need, provides subsidies to teachers for continuing education, and is committed to improving the level of education in remote, poor or underdeveloped areas with uneven allocation of educational resources, so as to promote the overall development of national fundamental education.

Medical Protection Service

Assisting in 2019 Nantong International Marathon (南通國際馬拉松) Rich Medical Care for Health

At 8:00 a.m. on October 13, 2019, the 2019 Nantong International Marathon was held. From pre-event inspection to medical protection in the event, the Group provided strong supports and was the only official designated medical sponsor of Nantong International Marathon. Our medical Examination centers evaluated health risks for participants, so that they could "run like a horse (跑馬)" in a safer manner. Nantong Rich Hospital was the only privately-owned Grade III general hospital that participated in the medical support throughout the marathon, and is one of the 10 designated hospitals along the route designated by the municipal health committee. It also undertook medical emergency treatment at the end of the event's happy running and 5KM medical point, provided professional medical service and protection for the event. It provided medical services for more than 100 runners and has successfully completed the corresponding medical work.

Promoting Renowned Doctors Conference (名醫促進會)

New Areas, New Future

On October 26, 2019, more than 30 people from Shanghai Nantong Promoting Renowned Doctors Conference went out of Jiangsu and to Zhoushan, Zhejiang to carry out various activities including medical and health visits, Shanghai Nantong Promoting Renowned Doctors Conference and large-scale free medical consultation. This was also the first activity of the Promoting Renowned Doctors Conference in cities other than Jiangsu since its establishment, which was of great significance to the future development of the Promoting Renowned Doctors Conference and the promotion of the medical integration process in the Yangtze River Delta. High-quality physician resources are the foundation for the development of the Shanghai Nantong Promoting Renowned Doctors Conference. Since its establishment in 2012, the conference has gathered 106 senior medical experts with "Nantong Blood". Over the years, the conference has carried out academic discussions, large-scale free medical consultations, medical research and teaching in Nantong and Jiangsu, which has effectively promoted the exchange and cooperation between Nantong Hospital and Shanghai Class III Grade A hospitals, and has vigorously promoted the development of Nantong's medical and health industry, benefiting the public.

"World Asthma Day" large-scale free medical consultation ("世界哮喘日"大型義診)



In the morning of May 7, 2019, the large-scale free medical consultation and health promotion activities of the "World Asthma Day" organized by Hypersensensitivity (Allergic reaction) Group of Pediatric Society of Nantong Doctor Association (南通醫師協 會兒科學會變態反應學組), co-organised by Nantong Pediatric Quality Control Center (南通市兒科質控中心) and Nantong Rich Hospital (南通瑞慈醫院) were held in Wen Feng City Plaza (文峰城 市廣場), where a series of issues of concern to parents of asthma children were satisfied with "one-stop answers" in the activity. On the same day, more than 10 pediatric experts from Nantong University Affiliated Hospital (南通大學附屬醫院), Nantong First People's Hospital (南通市第一人民醫院), Nantong Maternity and Child Health Hospital (南通市婦幼保健院), Nantong Rich Hospital (南通瑞慈醫院) and other hospitals gathered together to provide consulting services related to children asthma to the general public and answer the questions related to asthma children. As one of the most common chronic diseases among children, the free medical consultation also helped to educate the public with "asthma" knowledge conveniently.

ANTI-CORRUPTION

The Group has always been implementing strict policies to prevent corruption, and has set "striving to uphold integrity and believing that integrity is the basis for establishment" as its core values, and embedded such value in the daily operation.

On the basis of strict adherence to the laws and regulations such as the Criminal Law of the PRC (《中華人民共和國刑法》) and the Anti-unfair Competition Law of the PRC (《中華人民共和國反不正當競爭法》), and in accordance with the internal management needs of the Company, the Group has formulated the Regulations on Fraud and Violation of the Group (《集團 舞弊及違規行為條例》), which has defined the fraud and violation monitoring mechanism.

The Group has published a formal staff handbook with clear guidelines on aspects such as conflicts of interest, privacy and confidentiality, prevention of bribery and corruption. All employees must comply with the relevant system and code of conduct issued by the Group. The staff handbook is also an important part of the new staff induction training, and all new employees must pass the code of conduct assessment before they can be officially posted.

In order to strengthen the ideological education of honesty and integrity in practice and improve the awareness of business ethics, the Group has conducted online and offline promotion and trainings related to anti-corruption for all employees. On the Group's portal website, the legal department of our medical examination segment has set up a site in respect of e-learning trainings related to anti-corruption. At the same time, in respect of offline exercise, our hospital segment has extended the targets of anticorruption training from medical staff to management staff, and through weekly meetings, carried out anti-corruption trainings and promotion on the theme of industry corruption warning education cases to medical and logistics staff.

The Group has set up anti-fraud and anti-commercial bribery provisions in procurement contracts, requiring third parties to be honest and incorruptive and law-abiding in the process of dealing with the Company in order to improve business ethics and the integrity of the management culture.

The Group has established and implemented a series of anti-corruption reporting and monitoring mechanisms. Employees can report directly through reporting mail and reporting line, and all reports are handled in a prudent and confidential manner. Through departmental self-monitoring and internal audit, the Company ensures timely detection and handling of matters on anticorruption and anti-fraud, and hence reduces the negative impact of corruption and fraud.

During 2019, we were not served any litigation on corruption involving the Group or the employees of the Group.

74

The Board is pleased to present the annual report together with the audited consolidated financial statements of the Group for the year ended December 31, 2019.

PRINCIPAL ACTIVITIES

The Company was incorporated in the Cayman Islands on July 11, 2014 as an exempted company with limited liability under the Companies Law of the Cayman Islands. The Company is an investment holding company, and its subsidiaries established in the PRC are primarily engaged in the operating general hospital, specialty hospital, medical examination centers and clinics in the PRC.

The activities and particulars of the Company's subsidiaries are shown under Note 43 to the consolidated financial statements. An analysis of the Group's revenue and net results for the year by principal activities is set out in the section headed "Management Discussion and Analysis" in this annual report.

BUSINESS REVIEW

A review of the Group's business during the year, which includes a discussion of the principal risks and uncertainties facing by the Group, an analysis of the Group's performance using financial key performance indicators and an indication of likely future developments in the Group's business, can be found in the sections headed "Chairman's Statement", "Management Discussion and Analysis" and "Corporate Governance Report" in this annual report. In addition, a discussion on relationships with its key stakeholders is included in the sections headed "Management Discussion and Analysis" and "Environmental, Social and Governance Report". The review and discussion form part of this directors' report.

RESULTS AND DIVIDEND

The consolidation results of the Group for the year ended December 31, 2019 are set out on pages 101 to 102 of this annual report.

The Board has resolved not to recommend payment of any final dividend for the year ended December 31, 2019.

CLOSURE OF THE REGISTER OF MEMBERS

The register of members of the Company will be closed from June 16, 2020 to June 19, 2020, both days inclusive and during which period no share transfer will be effected, for the purpose of ascertaining shareholders' entitlement to attend and vote at the 2020 AGM. In order to be eligible to attend and vote at the 2020 AGM, all transfer documents accompanied by the relevant share certificates must be lodged for registration with the Company's Hong Kong branch share registrar, Computershare Hong Kong Investor Services Limited, at Shops 1712–1716, 17th Floor, Hopewell Centre, 183 Queen's Road East, Wanchai, Hong Kong, not later than 4:30 p.m. on June 15, 2020.



FINANCIAL SUMMARY

A summary of the published results and assets, liabilities and non-controlling interests of the Group for the last five financial years is set out on page 10 of this report.

PROPERTY, PLANT AND EQUIPMENT

Details of the movements in property and equipment of the Group during the year ended December 31, 2019 are set out in Note 7 to the consolidated financial statements of this annual report.

SHARE CAPITAL

Details of the movements in share capital of the Company during the year ended December 31, 2019 are set out in Note 18 to the consolidated financial statements of this annual report.

RESERVES

Details of the movement in the reserves of the Group and of the Company during the year ended December 31, 2019 are set out in Note 20 to the consolidated financial statements on page 161 of this annual report.

DISTRIBUTABLE RESERVES

As at December 31, 2019, the Company's distributable reserves were RMB812.6 million.

BORROWINGS

As at December 31, 2019, the Group had outstanding borrowings of RMB922.8 million. Details of the borrowings are set out in the section headed "Management Discussion and Analysis" in this annual report and Note 22 to the consolidated financial statements.

PURCHASE, SALE OR REDEMPTION OF THE COMPANY'S LISTED SECURITIES

During the year ended December 31, 2019, the Company repurchased on the Stock Exchange a total of 1,755,000 Shares at a total consideration of HK\$1,948,843.99. Such Shares were cancelled on July 4, 2019 and July 30, 2019, respectively. Details of the Share repurchases are summarized as follows:

	Total number	Repurchase price p		
Month of repurchase	of Shares repurchased	Highest (HK\$)	Lowest (HK\$)	Aggregate consideration (HK\$)
May 2019 July 2019	467,000 1,288,000	1.097 1.280	1.036 0.970	504,693.99 1,444,150.00

Save as disclosed above, neither the Company nor any of its subsidiaries had purchased, sold or redeemed any of the Company's listed securities during the year ended December 31, 2019. The purchase of the Shares was made for the benefit of the Shareholders with a view to enhancing the net asset value per Share.

PRE-EMPTIVE RIGHTS

There are no provisions for pre-emptive rights under the articles of association of the Company or the laws of Cayman Islands, which would oblige the Company to offer new Shares on a pro-rata basis to the existing Shareholders.

77

USE OF NET PROCEEDS FROM THE IPO

The net proceeds from the IPO amounted to RMB682.7 million after deducting share issuance costs and listing expenses. During the year 2019, the net proceeds from the listing were utilized in accordance with the proposed applications set out in the section headed "Future Plans and Use of Proceeds" in the Prospectus, with the balance amounted to RMB220.8 million. As disclosed in the announcement of the Company dated February 18, 2020, the remaining unutilized net proceeds from the IPO will be used in accordance with the Group's development strategies, market conditions and intended use of such proceeds, which has been changed by the Board from "establishment of our multi-function facility" to "establishment of new medical examination centers and upgrading and renovation of existing medical examination centers", and are expected to be fully utilized on or before December 31, 2022. Details are set out in the following table:

	Net amount available as at December 31, 2018 RMB'000	Actual amount utilized during the year 2019 RMB'000	Unutilized amount as at December 31, 2019 RMB'000
Establishment of new medical examination centers and upgrading and renovation of existing medical examination centers Expansion of Nantong Rich Hospital	220,808 1,123	– (1,123)	220,808 —
Total	221,931	(1,123)	220,808

DIRECTORS

The Board currently consists of the following nine Directors:

Executive Directors

Dr. Fang Yixin (*Chairman and Chief Executive Officer*) Dr. Mei Hong Ms. Lin Xiaoying Mr. Fang Haoze

Non-executive Directors

Ms. Jiao Yan Mr. Yao Qiyong

Independent Non-executive Directors

Dr. Wang Yong Ms. Wong Sze Wing Mr. Jiang Peixing

BIOGRAPHICAL DETAILS OF THE DIRECTORS AND THE SENIOR MANAGEMENT

Biographical details of the Directors and the senior management of the Group as at the date of this annual report are set out in the section headed "Profile of Directors and Senior Management" in this annual report.

DIRECTORS' SERVICE CONTRACTS

Details of the executive Directors' service contracts and the non-executive Directors' and independent non-executive Directors' appointment letters are set out in the section headed "Corporate Governance Report -2. The Board -(8) Appointment and re-election of Directors" in this annual report.

The appointment of the Directors is subject to the provisions of retirement and rotation of Directors under the Articles.

Save as disclosed in this annual report, none of the Directors has entered into any service contract with the Company or any of its subsidiaries (excluding contracts expiring or determinable by the Company within one year without payment of compensation, other than statutory compensation).

CONTRACT WITH CONTROLLING SHAREHOLDERS

Other than disclosed in the sections headed "- Connected Transaction", "- Related Party Transactions" and "Management Discussion and Analysis" and Note 42 to the consolidated financial statements contained in this annual report, no contract of significance was entered into between the Company or any of its subsidiaries and the Controlling Shareholders or any of its subsidiaries during the year ended December 31, 2019 or subsisted at the end of the year and no contract of significance for the provision of services to the Company or any of its subsidiaries by a Controlling Shareholder or any of its subsidiaries was entered into during the year ended December 31, 2019 or subsisted at the end of the year.

DIRECTOR'S INTEREST IN TRANSACTIONS, ARRANGEMENT OR CONTRACT OF SIGNIFICANCE

Other than disclosed in the sections headed "- Connected Transaction", "- Related Party Transactions" and "Management Discussion and Analysis" and Note 42 to the consolidated financial statements contained in this annual report, no transaction, arrangement or contract of significance to the business of the Group which the Company or any of its subsidiaries was a party, and in which a Director or any entity connected with such a Director had a material interest, whether directly or indirectly, subsisted at the end of the year or at any time during the year ended December 31, 2019.

2019 Annual Report 79

COMPENSATION OF DIRECTORS AND SENIOR MANAGEMENT

The emoluments of the Directors and senior management of the Group are decided by the Board with reference to the recommendation given by the Remuneration Committee, having regard to the Group's operating results, individual performance and comparable market statistics.

Details of the Directors' emoluments and emoluments of the five highest paid individual in the Group are set out in Note 33 to the consolidated financial statements on pages 173 to 175 of this annual report.

For the year ended December 31, 2019, no emoluments were paid by the Group to any Director or any of the five highest paid individuals as an inducement to join or upon joining the Group or as compensation for loss of office. None of the Directors has waived or agreed to waive any emoluments for the year ended December 31, 2019.

The Company has also adopted the Pre-IPO Share Option Scheme and the Share Option Scheme as incentive for Directors and eligible employees. Details of the said schemes are set out under the section headed "Pre-IPO Share Option Scheme and Share Option Scheme" in this annual report and in Note 19 to the consolidated financial statements on page 160 of this annual report.

Except as disclosed above, no other payments have been made or are payable, for the year ended December 31, 2019, by our Group to or on behalf of any of the Directors.

DIRECTORS' INTERESTS IN COMPETING BUSINESS

During the year ended December 31, 2019, none of the Directors or their respective close associates (as defined in the Listing Rules) had any interest in a business that competed or was likely to compete, either directly or indirectly, with the business of the Group, other than being a director of the Company and/or its subsidiaries.

CONTINUING DISCLOSURE OBLIGATIONS PURSUANT TO THE LISTING RULES

The Company does not have any other disclosure obligations under Rules 13.20, 13.21 and 13.22 of the Listing Rules.

DEED OF NON-COMPETITION

On June 23, 2016, Dr. Mei, the Company's ultimate Controlling Shareholder, and Chelsea Grace, through which Dr. Mei holds equity interest in the Company entered into the deed of non-competition ("**Deed of Non-competition**") in favor of the Company, pursuant to which the Controlling Shareholders have irrevocably, jointly and severally given certain non-competition undertakings to the Company. Details of the Deed of Non-competition are set out in the section headed "Relationship with our Controlling Shareholders – Deed of Non-competition" in the Prospectus.

The Controlling Shareholders confirmed that they have complied with the Non-competition Deed for the year ended December 31, 2019. The independent non-executive Directors have conducted such review for the year ended December 31, 2019 and also reviewed the relevant undertakings and are satisfied that the Deed of Non-competition has been fully complied with.

MANAGEMENT CONTRACTS

Other than the Directors' service contracts and appointment letters as disclosed in the section headed "- Directors' service contracts" and the section headed "Corporate Governance Report - 2. The Board - (8) Appointment and re-election of Directors" in this annual report, no contract concerning the management and administration of the whole or any substantial part of the business of the Group was entered into or in existence as at the end of the year or at any time during the year ended December 31, 2019.

MATERIAL LEGAL PROCEEDINGS

The Group was not involved in any material legal proceeding during the year ended December 31, 2019.

LOAN AND GUARANTEE

During the year ended December 31, 2019, the Group had not made any loan or provided any guarantee for loan, directly or indirectly, to the Directors, senior management of the Company, the Controlling Shareholders or their respective associates (as defined in the Listing Rules).

PRE-IPO SHARE OPTION SCHEME AND SHARE OPTION SCHEME

Pre-IPO Share Option Scheme

The Company conditionally approved and adopted the Pre-IPO Share Option Scheme pursuant to the resolutions of the Shareholders passed on September 19, 2016.

The purpose of the Pre-IPO Share Option Scheme is to attract, retain and motivate employees and Directors, and to provide a means of compensating them through the grant of options for their contribution to the growth and profits of the Group, and to allow such employees and Directors to participate in the growth and profitability of the Group.

On September 19, 2016, options (exercisable for 10 years subject to vesting schedule as set out below) to subscribe for an aggregate of 47,710,500 Shares were conditionally granted by the Company under the Pre-IPO Share Option Scheme to a total of three grantees, including two executive Directors. Such options were granted based on the performance of the grantees that have made important contributions or are important to the long term growth and profitability of the Group. The exercise price is HK\$1.60 per Share as determined by the Board taking into account of the grantees' contribution to the development and growth of the Group. Apart from the above share options, no options were granted under the Pre-IPO Share Option Scheme on or after the Listing Date. The total number of Shares currently available for issue under the Pre-IPO Share Option Scheme is 47,710,500 Shares, representing approximately 3.0% of the issued share capital of the Company as at the date of this annual report.

Subject to the Pre-IPO Share Option Scheme, each option shall be vested in the following manner:

Tranche	Vesting Date
five percent (5%) of the Shares subject to an option so granted	third (3rd) anniversary of the offer date for an option
ten percent (10%) of the Shares subject to an option so granted	fourth (4th) anniversary of the offer date for an option
fifteen percent (15%) of the Shares subject to an option so granted	fifth (5th) anniversary of the offer date for an option
seventy percent (70%) of the Shares subject to an option so granted	sixth (6th) anniversary of the offer date for an option

Details of movement of the share options granted under the Pre-IPO Share Option Scheme for the year ended December 31, 2019 are set out below:

			Number of	options		
Name of option holders	Outstanding as at January 1, 2019	Exercised during the year	Cancelled during the year	Lapsed during the year	Outstanding as at December 31, 2019	Exercise Price
Directors of the Company						
Dr. Fang Yixin	15,903,500	_	_	_	15,903,500	HK\$1.60
Dr. Mei Hong	15,903,500	_	_	_	15,903,500	HK\$1.60
Senior management and other employees of the Group						
CAO Ying	15,903,500	_	_	_	15,903,500	HK\$1.60
Total	47,710,500	_	_	_	47,710,500	

The Directors who have been granted options under the Pre-IPO Share Option Scheme, have undertaken that they will not exercise the options granted to them under the Pre-IPO Share Option Scheme if as a result of which the Company would not be able to comply with the public float requirements of the Listing Rules.

A summary of the terms (including the terms of the scheme, the calculation method of the exercise price and vesting periods and conditions) of the Pre-IPO Share Option Scheme has been set out in the section headed "E. Pre-IPO Share Option Scheme" in Appendix IV of the Prospectus.

The Pre-IPO Share Option Scheme does not fall within the ambit of, and are not subject to, the regulations under Chapter 17 of the Listing Rules. Details of the impact of options granted under the Pre-IPO Share Option Scheme on the consolidated financial statements since the date of grant of such options and the subsequent financial periods are set out under Note 19 to the consolidated financial statements in this annual report.

Share Option Scheme

On September 19, 2016, the Company adopted the Share Option Scheme, which falls within the ambit of, and is subject to, the regulations under Chapter 17 of the Listing Rules. The purpose of the Share Option Scheme is to attract, retain and motivate employees, Directors and other participants, and to provide a means of compensating them through the grant of options for their contribution to the growth and profits of the Group, and to allow such employees, Directors and other persons to participate in the growth and profitability of the Group.

The Shares which may be issued upon exercise of all Options to be granted under the Share Option Scheme and other share option schemes of our Company (and to which the provisions of the Listing Rules are applicable) shall not exceed 79,517,500 Shares (i.e. 5% of the aggregate of the Shares in issue on the Listing Date) ("Scheme Mandate Limit"), representing approximately 5% of the total issued shares as at the date of this annual report. Options lapsed in accordance with the terms of the Share Option Scheme shall not be counted for the purpose of calculating this Scheme Mandate Limit.

The total number of Shares issued and to be issued upon the exercise of the options granted to or to be granted to each eligible person under the Share Option Scheme (including exercised, cancelled and outstanding options) in any 12-month period shall not exceed 1% of the Shares in issue.

The Share Option Scheme will remain in force for a period of 10 years from September 19, 2016 and the options granted have a 10-year exercise period. Options may be vested over such period(s) as determined by the Board in its absolute discretion subject to compliance with the requirements under any applicable laws, regulations or rules.

The exercise price of the option shall be such price as determined by the Board in its absolute discretion at the time of the grant of the relevant option (and shall be stated in the letter containing the offer of the grant of the option), but in any case the subscription price shall not be less than the higher of (a) the closing price of the Shares as stated in the daily quotation sheet of the Stock Exchange on the date of grant, which must be a business day, (b) the average closing price of the Shares as stated in the daily quotation sheets of the Stock Exchange for the five (5) business days immediately preceding the date of grant, and (c) the nominal value of a Share.

On November 24, 2017, the Company granted share options to the Directors and certain employees of the Company and its subsidiaries to subscribe for a total of 79,517,500 ordinary shares in the share capital of the Company, at the price of HK\$2.42 per Share. The closing price of the Shares before the date of grant of such options was HK\$2.35 per Share. Among the Options granted as described above, options in respect of a total of 11,657,500 Shares were granted to a Director and an associate (as defined under the Listing Rules) of another Director and acceptance letters have been signed. The list of the options granted to the Director and the associate of another Director is set out as follows:

osition	options granted
(resigned with effect from March 20, 2019), special assistant	10,957,500
eputy General Manager of Medical Examination Business	700,000
	Accutive Director and Chief Executive Officer of the Company (resigned with effect from March 20, 2019), special assistant to the chairman of the Company (appointed with effect from December 31, 2019) eputy General Manager of Medical Examination Business Department

Note:

(1) Mr. Mei Ye is an associate of Dr. Mei.

Details of the options granted under the Share Option Scheme and those remained outstanding as at December 31, 2019 are as follows:

Name and Class of Grantees	Date of Grant	Outstanding as at January 1, 2019	Granted during the year ended December 31, 2019	Exercised during the year ended	of Options Cancelled during the year ended December 31, 2019	Lapsed during the year ended December 31, 2019	Outstanding as at December 31, 2019	Exercise Price
(1) Director Mr. Lu Zhenyu (resigned with effect from March 20, 2019)	November 24, 2017	10,957,500	_	_	-	_	10,957,500	HK\$2.42
(2) Associate of Director Mr. Mei Ye ⁽¹⁾	November 24, 2017	700,000	-	-	_	-	700,000	HK\$2.42
(3) Other Employees	November 24, 2017	63,600,000	_	-	_	_	63,600,000	HK\$2.42
Total		75,317,500	-	-	-	-	75,317,500	

Note:

(1) Mr. Mei Ye is an associate of Dr. Mei.

20% of the options granted will be exercisable from the date falling on the 3rd anniversary of the date of grant of such options; 20% of the options granted will be exercisable from the date falling on the 4th anniversary of the date of grant of such options; 20% of the options granted will be exercisable from the date falling on the 5th anniversary of the date of grant of such options; and the remaining 40% of the options granted will be exercisable from the date falling on the 4th anniversary of the date falling on the 6th anniversary of the date of grant of such options.

Details of the impact of the options granted under the Share Option Scheme on the consolidated financial statements since the date of grant of such options and the subsequent financial periods are set out under Note 19 to the consolidated financial statements in this annual report.

A summary of the terms of the Share Option Scheme has been set out in the section headed "F. Share Option Scheme" in Appendix IV of the Prospectus.

INTERESTS OF DIRECTORS AND CHIEF EXECUTIVE IN SECURITIES

As at December 31, 2019, the interests or short positions of the Directors and chief executive of the Company in the shares, underlying shares and debentures of the Company and its associated corporations (within the meaning of Part XV of the SFO), which (a) were required to be notified to the Company and the Stock Exchange pursuant to Divisions 7 and 8 of Part XV of the SFO (including interests and short positions which he/she was taken or deemed to have under such provisions of the SFO); or (b) were required, pursuant to section 352 of the SFO, to be recorded in the register referred to therein; or (c) were required to be notified to the Company and the Stock Exchange pursuant to the Model Code, were as follows:

(A) Long/Short position in ordinary shares of the Company

Name of Director	Long position	Capacity	Number of ordinary shares interested ⁽¹⁾	Approximate percentage⁺ of the Company's issued share capital
Dr. Mei Hong ⁽²⁾	Long position	Interest in controlled corporation;	872,550,000 (L)	54.87%
	Short position	Interest in controlled corporation	252,200,000 (S)(4)	15.86%
Dr. Fang Yixin ⁽³⁾	Long position	Interest of spouse	872,550,000 (L)	54.87%
	Short position	Interest of spouse	252,200,000 (S) ⁽⁴⁾	15.86%

(B) Long position in underlying shares of the Company – physically settled unlisted equity derivatives

Name of Director	Capacity	Number of underlying shares in respect of the share options granted ⁽¹⁾⁽²⁾	Approximate percentage⁺ of the Company's issued share capital
Dr. Mei Hong ⁽²⁾	Beneficial owner; Interest of spouse	31,807,000 (L)	2.00%
Dr. Fang Yixin ⁽³⁾	Beneficial owner; Interest of spouse	31,807,000 (L)	2.00%

Notes:

- (1) The letter "L" denotes the person's long position in the Shares and the letter "S" denotes the person's short position in the Shares.
- (2) Chelsea Grace was beneficially interested in the 872,550,000 Shares as at December 31, 2019. Under the SFO, Dr. Mei is deemed to be interested in all the Shares held by Chelsea Grace by reason of her 100% interest in its issued share capital and is also deemed to be interested in all the interests held by Dr. Fang as she is the wife of Dr. Fang. Dr. Mei is granted an option to subscribe for 15,903,500 Shares under the Pre-IPO Share Option Scheme.
- (3) Dr. Fang is the husband of Dr. Mei. Therefore, Dr. Fang is deemed to be interested in Dr. Mei's interests in our Company. Dr. Fang is granted an option to subscribe for 15,903,500 Shares under the Pre-IPO Share Option Scheme.
- (4) Such number of shares are subject to certain security arrangement.
- + The percentage represents the number of ordinary shares/underlying shares interested divided by the number of the Company's issued shares as at December 31, 2019.

(C) Interest in associated corporation

Name of Director	Associated corporation	Capacity/nature of interest	Number of shares	Percentage of shareholding interest
Dr. Mei Hong ⁽¹⁾	Chelsea Grace ⁽²⁾	Beneficial owner	1	100%
Dr. Fang Yixin ⁽¹⁾	Chelsea Grace ⁽²⁾	Interest of spouse		100%

Notes:

(1) Dr. Fang is the husband of Dr. Mei. Therefore, under the SFO, Dr. Fang is deemed to be interested in Dr. Mei's interests in Chelsea Grace.

(2) Under the SFO, a holding company of the listed corporation is regarded as an "associated corporation". As at December 31, 2019, Chelsea Grace held 54.87% of our issued share capital and thus was our associated corporation.

Save as disclosed in this annual report and to the best knowledge of the Directors, as at December 31, 2019, none of the Directors or the chief executive of the Company has any interests and/or short positions in the shares, underlying shares or debentures of the Company or its associated corporations (within the meaning of Part XV of the SFO) which were required to be notified to the Company and the Stock Exchange pursuant to Divisions 7 and 8 of Part XV of the SFO (including interests and short positions which they are taken or deemed to have under such provisions of the SFO) or which were required, pursuant to section 352 of the SFO, to be entered in the register referred to therein or which were required, pursuant to the Model Code, to be notified to the Company and the Stock Exchange.

87

SUBSTANTIAL SHAREHOLDERS' INTERESTS IN SECURITIES

So far as is known to any Director or chief executive of the Company, as at December 31, 2019, the following corporations/ persons (other than Directors or the chief executive of the Company) had interests of 5% or more in the issued shares of the Company according to the register of interests required to be kept by the Company under section 336 of the SFO:

Long/Short position in ordinary shares of the Company

Name	Capacity	Number of ordinary shares interested ⁽¹⁾	Approximate percentage⁺ of the Company's issued share capital
	Depaticial outpar		E4.070/
Chelsea Grace ⁽²⁾	Beneficial owner	872,550,000 (L)	54.87%
	Beneficial owner	252,200,000 (S)	15.86%
Renaissance Healthcare Holdings Limited ("Baring Investor")	Beneficial owner	268,286,800 (L)	16.87%
The Baring Asia Private Equity Fund V, L.P. ⁽³⁾	Interest of a controlled corporation	268,286,800 (L)	16.87%
Baring Private Equity Asia GP V, L.P.(3)	Interest of a controlled corporation	268,286,800 (L)	16.87%
Baring Private Equity Asia GP V Limited ⁽³⁾	Interest of a controlled corporation	268,286,800 (L)	16.87%
Jean Eric Salata ⁽³⁾	Interest of a controlled corporation	268,286,800 (L)	16.87%
Haitong International Investment Solutions Limited ⁽²⁾	Person having a security interest in shares	252,200,000 (L)	15.86%
Haitong International Holdings Limited ⁽²⁾	Interest of a controlled corporation	262,479,000 (L)	16.50%
5		10,279,000 (S)	0.65%
Haitong International Securities Group Limited ⁽²⁾	Interest of a controlled corporation	262,479,000 (L)	16.50%
·		10,279,000 (S))	0.65%
Haitong Securities Co., Ltd. ⁽²⁾	Interest of a controlled corporation	262,479,000 (L)	16.50%
• ·		10,279,000 (S)	0.65%

Notes:

(1) The letter "L" denotes the person's long position in the Shares and the letter "S" denotes the person's short position in the Shares.

- (2) On January 23 and September 19, 2019, Chelsea Grace provided its interest in 164,000,000 Shares and 88,200,000 Shares as security, respectively. Such security interest is held by Haitong International Investment Solutions Limited, a wholly-owned subsidiary of Haitong International Financial Solutions Limited, which is wholly-owned by Haitong International (BVI) Limited, a wholly-owned subsidiary of Haitong International Securities Group Limited. Haitong International Securities Group Limited is held as to 63.08% by Haitong International Holdings Limited, a wholly-owned subsidiary of Haitong Securities Co., Ltd. Each of Haitong International Securities Group Limited, Haitong International Holdings Limited and Haitong Securities Co., Ltd. is deemed to be indirectly interested in such interest under the SFO.
- (3) Baring Investor is held as to 99.35% by The Baring Asia Private Equity Fund V, L.P. Baring Private Equity Asia GP V, L.P. is the general partner of The Baring Asia Private Equity Fund V, L.P. Jean Eric Salata is the sole shareholder of Baring Private Equity Asia GP V Limited (the general partner of Baring Private Equity Asia GP V, L.P.). Jean Eric Salata disclaims beneficial ownership of such Shares, except to the extent of his economic interest in such entities. Each of The Baring Asia Private Equity Fund V, L.P., Baring Private Equity Asia GP V, L.P., Baring Private Equity Asia GP V Limited and Jean Eric Salata is therefore deemed to be interested in the Shares held by Baring Investor under the SFO.
- + The percentage represents the number of ordinary Shares interested divided by the number of the issued Shares as at December 31, 2019.

Save as disclosed above and to the best knowledge of the Directors, as at December 31, 2019, no person (other than the Directors or chief executives of the Company) had registered an interest or a short position in the Shares or underlying shares of the Company as recorded in the register required to be kept by the Company under section 336 of the SFO.

ARRANGEMENTS TO PURCHASE SHARES OR DEBENTURES

Other than the Pre-IPO Share Option Scheme and the Share Option Scheme, at no time during the year under review was the Company, its holding company, or any of its subsidiaries, a party to any arrangement to enable the Directors to acquire benefits by means of the acquisition of Shares in, or debt securities including debentures of, the Company or any other body corporate.

MAJOR SUPPLIERS AND CUSTOMERS

In the year under review, the Group's largest customers accounted for 5.7% of the Group's total revenue. The Group's five largest customers accounted for 9.8% of the Group's total revenue.

In the year under review, the Group's largest suppliers accounted for 14.7% of the Group's total purchase. The Group's five largest suppliers accounted for 43.2% of the Group's total purchase.

None of the Directors or any of their close associates (as defined under the Listing Rules) or any Shareholders (which, to the best knowledge of the Directors, owns more than 5% of the Company's issued share capital) has any beneficial interest in the Group's five largest suppliers or the Group's five largest customers.

TAX RELIEF AND EXEMPTION OF HOLDERS OF LISTED SECURITIES

The Company is not aware of any tax relief or exemption available to the Shareholders of the Company by reason of their holding of the Company's securities.

HUMAN RESOURCES

The Group had 7,254 employees as at December 31, 2019, as compared to 5,687 employees as at December 31, 2018. The Group enters into employment contracts with its employees to cover matters such as position, term of employment, wage, employee benefits and liabilities for breaches and grounds for termination.

Remuneration of the Group's employees includes basic salaries, allowances, bonus, share options and other employee benefits, and is determined with reference to their experience, qualifications and general market conditions. The emolument policy for the employees of the Group is set up by the Board on the basis of their merit, qualification and competence.

We provide regular training to our employees in order to improve their skills and knowledge. The training courses range from further educational studies to skill training to professional development courses for management personnel, including a management trainee program.

RETIREMENT BENEFITS SCHEME

The Group does not have any employee who is required to participate in the Mandatory Provident Fund in Hong Kong. The employees of the PRC subsidiaries are members of the state-managed retirement benefits scheme operated by the PRC government. The employees of the PRC subsidiaries are required to contribute a certain percentage of their payroll to the retirement benefits scheme to fund the benefits. The only obligation of the Group with respect to this retirement benefits scheme is to make the required contributions under the scheme.

Details of the pension obligations of the Company are set out in Note 2.21 to the consolidated financial statements in this annual report.

CONNECTED TRANSACTION

During the year ended December 31, 2019, the Group has not entered into any connected transaction or continuing connected transaction which should be disclosed pursuant to the requirements of Rule 14A.71 of the Listing Rules.

RELATED PARTY TRANSACTIONS

Details of the related party transactions of the Group for the year ended December 31, 2019 are set out in Note 42 to the consolidated financial statements contained herein.

None of the related party transactions constitutes a connected transaction or continuing connected transaction subject to independent Shareholders' approval, annual review and all disclosure requirements in Chapter 14A of the Listing Rules.

MODEL CODE FOR SECURITIES TRANSACTIONS

The Company has adopted the Model Code as its code of conduct regarding dealings in the securities of the Company by the Directors and the Group's senior management who, because of his/her office or employment, is likely to possess inside information in relation to the Group or the Company's securities.

Upon specific enquiry, all Directors confirmed that they have complied with the Model Code during the year under review. In addition, the Company is not aware of any non-compliance of the Model Code by the senior management of the Group during the year under review.

SUBSEQUENT EVENT

Since the outbreak of Coronavirus Disease 2019 (the "COVID-19 Outbreak") in January 2020, a series of precautionary and control measures have been implemented across China continuously. The COVID-19 Outbreak has certain impacts on the overall economy of the regions where our examination centers and hospitals locate and the Group's operation, the extent of which will depend on the duration of the epidemic and the implementation of the regulatory measures. As at the date of issue of these financial statements, the impacts of the COVID-19 Outbreak on the Group's general and specialty hospital operations have been limited. The Group's examination centers have gradually resumed to operation after closures in February 2020. The COVID-19 Outbreak is a non-adjusting subsequent event and its impacts will only be taken into account in the Group's financial statements subsequent to December 31, 2019. The Company will continuously pay close attention to the development of the COVID-19 Outbreak and evaluate its impacts on the Group's financial position and operating results, and cash flows.

SUFFICIENCY OF PUBLIC FLOAT

According to the information that is publicly available to the Company and within the knowledge of the Board, as at the date of this annual report, the Company has maintained the public float as required under the Listing Rules.

INDEMNITY OF DIRECTORS

A permitted indemnity provision (as defined in the Hong Kong Companies Ordinance) in relation to the director's and officer's liability insurance is currently in force and was in force during the year.

CORPORATE GOVERNANCE

The Company recognises the importance of good corporate governance for enhancing the management of the Company as well as preserving the interests of the Shareholders as a whole. The Company has adopted the code provisions set out in the CG Code as contained in Appendix 14 to the Listing Rules as its own code to govern its corporate governance practices.

In the opinion of the Directors, the Company has complied with the relevant code provisions contained in the CG Code during the year, save for deviation from code provision A.2.1 of the CG Code.

Pursuant to code provision A.2.1 of the CG Code, the responsibility between the chairman and the chief executive officer should be segregated and should not be performed by the same individual. However, Dr. Fang Yixin was appointed as the chief executive officer of the Company on March 20, 2019, and upon his new appointment, the Company does not have a separate chairman and the chief executive officer and Dr. Fang performs these two roles. The Board considers that vesting the roles of the chairman and the chief executive officer in Dr. Fang is beneficial to the Group for implementing its new business strategies given his abundant experience in the healthcare industry and longtime and substantive involvement in the day to day management and operation of the Group. In addition, the balance of power and authority is ensured by the operation of the Board and the senior management, which comprises experienced and capable individuals independent from Dr. Fang (except his spouse, Dr. Mei, and his son, Mr. Fang Haoze). The Board comprises four executive Directors, two non-executive Directors and three independent non-executive Directors as at the date of this annual report and has a fairly strong independence element in its composition.

91

The Board will continue to review and monitor the practices of the Company with an aim to maintaining a high standard of corporate governance.

Information on the corporate governance practices adopted by the Company is set out in the Corporate Governance Report of this annual report.

DONATIONS

During the year ended December 31, 2019, the Group did not make any charitable donations (2018: RMB5.0 million).

AUDITOR

The Shares were only listed on the Stock Exchange on October 6, 2016, and there has been no change in auditors since the Listing Date. The consolidated financial statements for the year ended December 31, 2019 have been audited by PricewaterhouseCoopers, Certified Public Accountants, who are proposed for reappointment at the forthcoming AGM.

COMPLIANCE WITH LAWS AND REGULATIONS

For the year ended December 31, 2019, the Company is in compliance with the relevant laws and regulations that have a significant impact on the Company.

On behalf of the Board

Fang Yixin Chairman and Chief Executive Officer

Shanghai, March 31, 2020



羅兵咸永道

To the Shareholders of Rici Healthcare Holdings Limited (incorporated in the Cayman Islands with limited liability)

Opinion

What we have audited

The consolidated financial statements of Rici Healthcare Holdings Limited (the "**Company**") and its subsidiaries (the "**Group**") set out on pages 99 to 196, which comprise:

- the consolidated balance sheet as at 31 December 2019;
- the consolidated statement of profit or loss for the year then ended;
- the consolidated statement of comprehensive income for the year then ended;
- the consolidated statement of changes in equity for the year then ended;
- the consolidated statement of cash flows for the year then ended; and
- the notes to the consolidated financial statements, which include a summary of significant accounting policies.

Our opinion

In our opinion, the consolidated financial statements give a true and fair view of the consolidated financial position of the Group as at 31 December 2019, and of its consolidated financial performance and its consolidated cash flows for the year then ended in accordance with Hong Kong Financial Reporting Standards ("**HKFRSs**") issued by the Hong Kong Institute of Certified Public Accountants ("**HKICPA**") and have been properly prepared in compliance with the disclosure requirements of the Hong Kong Companies Ordinance.

Basis for Opinion

We conducted our audit in accordance with Hong Kong Standards on Auditing ("**HKSAs**") issued by the HKICPA. Our responsibilities under those standards are further described in the Auditor's Responsibilities for the Audit of the Consolidated Financial Statements section of our report.

We believe that the audit evidence we have obtained is sufficient and appropriate to provide a basis for our opinion.

.....

Independence

We are independent of the Group in accordance with the HKICPA's Code of Ethics for Professional Accountants (the "**Code**"), and we have fulfilled our other ethical responsibilities in accordance with the Code.

PricewaterhouseCoopers, 22/F Prince's Building, Central, Hong Kong T: +852 2289 8888, F: +852 2810 9888, www.pwchk.com



Key audit matters are those matters that, in our professional judgment, were of most significance in our audit of the consolidated financial statements of the current period. These matters were addressed in the context of our audit of the consolidated financial statements as a whole, and in forming our opinion thereon, and we do not provide a separate opinion on these matters.

Key audit matters identified in our audit are summarized as follows:

- Recognition of deferred tax assets arising from tax losses
- Impairment assessment of property and equipment and right-of-use assets

Key Audit Matter

How our audit addressed the Key Audit Matter

羅兵咸永道

Recognition of deferred tax assets arising from tax losses

Refer to Note 5(b) (Critical accounting estimates and judgements — Current and deferred income tax) and Note 12 (Deferred income tax) to the consolidated financial statements.

As at 31 December 2019, the Group had deferred tax assets amounting to RMB133.3 million in respect of recoverable tax losses, representing 3.3% of the Group total assets. Meanwhile, the Group did not recognize deferred tax assets of RMB61.2 million in relation to tax losses of RMB244.9 million incurred by certain subsidiaries within the Group.

In assessing the amounts of deferred tax assets arising from tax losses that should be recognized, management exercised significant judgement to assess the probability that future taxable profit would be available against which the tax losses could be utilized. These included judgement on the amount and timing of future taxable profits to be generated by those subsidiaries that are currently recording tax losses.

We focused on this area due to the significance of the amount and the judgement involved, especially in assessing the reasonableness of the profit forecasts for the relevant subsidiaries, which form the bases to assess whether future taxable profit would be available and eligible to utilise against these tax losses. We tested the deferred tax assets calculation schedule for mathematical accuracy, and agreed the future taxable profit projection and available tax loss information to underlying supporting evidence.

In regard of the availability and eligibility of tax losses already incurred, we tested on a sample basis the tax loss information (including the respective expiry periods) to accounting records and supporting evidence including the tax filings and correspondences with the tax authorities.

In regard of the taxable profit to be generated in the future periods, we obtained the profit forecasts of the relevant subsidiaries prepared by management and checked the mathematical accuracy. We tested on a sample basis management's reconciliation of the profit forecasts to taxable profit calculations.

With regards to the above profit forecasts:

- We assessed the reasonableness of the key input data and the underlying assumptions adopted in the profit forecasts, especially the long-term revenue growth rates (which are the most significant assumption in the forecasts), by comparing them with management's approved budgets, recent actual performances and future business plans;
- We challenged management on the adequacy of their sensitivity calculations as these calculations were most sensitive to assumptions of the revenue growth rates. We calculated the degree to which these assumptions would need to move in order to result in future taxable profits being insufficient to utilize the current tax losses, and assessed management's assertions that such a movement is unlikely.

We found that the Group's key estimates and judgements used in recognizing deferred tax assets arising from tax losses were supported by the evidence we gathered.



羅兵咸永道

How our audit addressed the Key Audit Matter

Impairment assessment of property and equipment and right-of-use assets

Refer to Note 5(e) (Critical accounting estimates and judgements — Impairment of property and equipment and right-of-use assets), Note 7 (Property and equipment) and Note 8 (Right-of-use assets) to the consolidated financial statements.

As at 31 December 2019, the carrying amount of property and equipment and right-of-use assets of the Group was RMB1,160.5 million and RMB1,554.8 million respectively. The amount of RMB2,715.3 million in total represented 66.7% of the Group's total assets.

Management is required to perform impairment review if a potential impairment is indicated. Management concluded that there was no indication of impairment of property and equipment and right-of-use assets of the Group other than those related to certain medical examination centres which have been in operation for more than two years as at 31 December 2019 but incurred operating losses in recent years, and those related to specialty hospitals which started operation recently, but which incurred operation loss larger than budgeted loss.

For the purpose of performing the recoverability assessment on the property and equipment and right-of-use assets for these medical examination centres and specialty hospitals, as these assets do not generate cash flow independently, management identified each of medical examination centre and specialty hospital as a Cash Generating Unit ("CGU"). The recoverable amount of the underlying CGU was determined based on the value-in-use calculations. No provision for impairment was made based on management's assessment.

We focused on this area as these assets are significant to the consolidated financial statements of the Group and management's assessment involved significant estimates and judgement including revenue growth rate and discount rate. We obtained an understanding of and evaluated the management's procedures in identifying the CGUs having impairment indicators.

With regard to calculation of the recoverable amounts obtained from management:

- we worked with our in-house valuation specialist to assess the appropriateness of the valuation methodology adopted by management. We also evaluated the appropriateness of the discount rate adopted by management by comparing it with the costs of capital of comparable companies as well as considering territory specific and other factors.
- we corroborated the key input data and major assumptions of the future cash flows projection adopted in the valuation model, including revenue growth rate, by comparing them with historical actual operating results, budgets approved by management and future business projections.
- we tested the mathematical accuracy of the underlying value-in-use calculations.
- we also evaluated management's sensitivity analysis around the key assumptions adopted to ascertain the extent of changes in these assumptions required to trigger an impairment of the relevant assets, and considered the likelihood of such changes in those key assumptions.

Based on our work performed, we considered the valuation methodology used by the management was appropriate and the key assumptions applied in the valuein-use calculations were supported by the evidence we gathered.



羅兵咸永道

The directors of the Company are responsible for the other information set out in the 2019 Annual Report. The other information comprises the information included in the Management Discussion and Analysis (but does not include the consolidated financial statements and our auditor's report thereon), which we obtained prior to the date of this auditor's report, and the Definitions, Chairman's Statement, Corporate Profile, Milestones, Financial Highlights, Financial Summary, Profiles of Directors and Senior Management, Corporate Governance Report, Environmental, Social and Governance Report, and Directors' Report, which are expected to be made available to us after that date.

Our opinion on the consolidated financial statements does not cover the other information and we do not and will not express any form of assurance conclusion thereon.

In connection with our audit of the consolidated financial statements, our responsibility is to read the other information identified above and, in doing so, consider whether the other information is materially inconsistent with the consolidated financial statements or our knowledge obtained in the audit or otherwise appears to be materially misstated.

If, based on the work we have performed on the other information that we obtained prior to the date of this auditor's report, we conclude that there is a material misstatement of this other information, we are required to report that fact. We have nothing to report in this regard.

When we read the Chairman's Statement, Corporate Profile, Milestones, Financial Highlights, Financial Summary, Profiles of Directors and Senior Management, Corporate Governance Report, Environmental, Social and Governance Report, and Directors' Report, if we conclude that there is a material misstatement therein, we are required to communicate the matter to the Audit Committee and take appropriate action considering our legal rights and obligations.

Responsibilities of Directors and Audit Committee for the Consolidated Financial Statements

The directors of the Company are responsible for the preparation of the consolidated financial statements that give a true and fair view in accordance with HKFRSs issued by the HKICPA and the disclosure requirements of the Hong Kong Companies Ordinance, and for such internal control as the directors determine is necessary to enable the preparation of consolidated financial statements that are free from material misstatement, whether due to fraud or error.

In preparing the consolidated financial statements, the directors are responsible for assessing the Group's ability to continue as a going concern, disclosing, as applicable, matters related to going concern and using the going concern basis of accounting unless the directors either intend to liquidate the Group or to cease operations, or have no realistic alternative but to do so.

The Audit Committee are responsible for overseeing the Group's financial reporting process.



羅兵咸永道

Auditor's Responsibilities for the Audit of the Consolidated Financial Statements

Our objectives are to obtain reasonable assurance about whether the consolidated financial statements as a whole are free from material misstatement, whether due to fraud or error, and to issue an auditor's report that includes our opinion. We report our opinion solely to you, as a body, and for no other purpose. We do not assume responsibility towards or accept liability to any other person for the contents of this report. Reasonable assurance is a high level of assurance, but is not a guarantee that an audit conducted in accordance with HKSAs will always detect a material misstatement when it exists. Misstatements can arise from fraud or error and are considered material if, individually or in the aggregate, they could reasonably be expected to influence the economic decisions of users taken on the basis of these consolidated financial statements.

As part of an audit in accordance with HKSAs, we exercise professional judgment and maintain professional scepticism throughout the audit. We also:

- Identify and assess the risks of material misstatement of the consolidated financial statements, whether due to fraud or error, design and perform audit procedures responsive to those risks, and obtain audit evidence that is sufficient and appropriate to provide a basis for our opinion. The risk of not detecting a material misstatement resulting from fraud is higher than for one resulting from error, as fraud may involve collusion, forgery, intentional omissions, misrepresentations, or the override of internal control.
- Obtain an understanding of internal control relevant to the audit in order to design audit procedures that are appropriate in the circumstances, but not for the purpose of expressing an opinion on the effectiveness of the Group's internal control.
- Evaluate the appropriateness of accounting policies used and the reasonableness of accounting estimates and related disclosures made by the directors.
- Conclude on the appropriateness of the directors' use of the going concern basis of accounting and, based on the audit evidence obtained, whether a material uncertainty exists related to events or conditions that may cast significant doubt on the Group's ability to continue as a going concern. If we conclude that a material uncertainty exists, we are required to draw attention in our auditor's report to the related disclosures in the consolidated financial statements or, if such disclosures are inadequate, to modify our opinion. Our conclusions are based on the audit evidence obtained up to the date of our auditor's report. However, future events or conditions may cause the Group to cease to continue as a going concern.
- Evaluate the overall presentation, structure and content of the consolidated financial statements, including the disclosures, and whether the consolidated financial statements represent the underlying transactions and events in a manner that achieves fair presentation.
- Obtain sufficient appropriate audit evidence regarding the financial information of the entities or business activities within the Group to express an opinion on the consolidated financial statements. We are responsible for the direction, supervision and performance of the group audit. We remain solely responsible for our audit opinion.



羅兵咸永道

We communicate with the Audit Committee regarding, among other matters, the planned scope and timing of the audit and significant audit findings, including any significant deficiencies in internal control that we identify during our audit.

We also provide the Audit Committee with a statement that we have complied with relevant ethical requirements regarding independence, and to communicate with them all relationships and other matters that may reasonably be thought to bear on our independence, and where applicable, related safeguards.

From the matters communicated with the Audit Committee, we determine those matters that were of most significance in the audit of the consolidated financial statements of the current period and are therefore the key audit matters. We describe these matters in our auditor's report unless law or regulation precludes public disclosure about the matter or when, in extremely rare circumstances, we determine that a matter should not be communicated in our report because the adverse consequences of doing so would reasonably be expected to outweigh the public interest benefits of such communication.

The engagement partner on the audit resulting in this independent auditor's report is Esmond S.C. Kwan.

PricewaterhouseCoopers Certified Public Accountants

Hong Kong, 31 March 2020

Consolidated Balance Sheet

As at December 31, 2019

		As at Decem	ber 31,
	Note	2019	2018
		RMB'000	RMB'000
ASSETS			
Non-current assets			
Property and equipment	7	1,160,468	1,048,912
Right-of-use assets	8	1,554,771	_
Land use rights	8	-	3,298
Intangible assets	9	14,019	15,405
Investments accounted for using equity method	10	7,125	6,926
Financial assets at fair value through profit or loss		4,500	3,000
Deposits for long-term leases	11	41,926	33,318
Deferred income tax assets	12	179,764	142,880
Prepayments	17	55,266	19,041
		3,017,839	1,272,780
Current assets			
Inventories	13	44,383	31,317
Trade receivables	14	290,027	268,727
Other receivables	15	33,181	26,812
Prepayments	17	16,270	32,723
Amounts due from related parties	42	980	1,150
Cash and cash equivalents	16	329,551	495,407
Restricted cash	16	338,346	233,760
		1,052,738	1,089,896
Total assets		4,070,577	2,362,676
EQUITY			
Equity attributable to owners of the Company			
Share capital	18	1,065	1,066
Reserves	20	643,170	693,435
		644,235	694,501
Non-controlling interests	21	(81,299)	12,561
Total equity		562,936	707,062

Consolidated Balance Sheet

As at December 31, 2019

		As at December 31,		
	Note	2019	2018	
		RMB'000	RMB'000	
LIABILITIES				
Non-current liabilities				
Borrowings	22	259,276	128,227	
Lease liabilities	25	1,409,877	_	
Other financial liabilities	23	115,927	103,649	
Other long-term liabilities	24	12,303	99,530	
		1,797,383	331,406	
Current liabilities				
Borrowings	22	663,486	610,010	
Lease liabilities	25	267,211	—	
Contract liabilities	26	229,157	227,371	
Trade and other payables	27	515,540	463,383	
Amounts due to related parties	42	1,500	3,530	
Income tax payables		19,941	10,513	
Deferred income	28	13,423	5,605	
Current portion of other long-term liabilities		-	3,796	
		1,710,258	1,324,208	
Total liabilities		3,507,641	1,655,614	
Total equity and liabilities		4,070,577	2,362,676	

The notes on pages 105 to 196 are an integral part of these consolidated financial statements.

The consolidated financial statements on pages 99 to 196 were approved by the Board of Directors on March 31, 2020 and were signed on its behalf by:

Fang Yixin Director

Mei Hong Director

100

Consolidated Statement of Profit or Loss

For the year ended December 31, 2019

	Note	Year ended December 31, 2019 2018		
		RMB'000	RMB'000	
Revenue	29	1,726,206	1,373,936	
Cost of sales	32, 33	(1,242,224)	(987,733)	
Gross profit		483,982	386,203	
Distribution costs and selling expenses	32, 33	(237,575)	(225,014)	
Administrative expenses	32, 33	(305,449)	(328,917)	
Net impairment reversals/(losses) on financial assets	32	2,131	(8,976)	
Other income	30	30,319	14,566	
Other losses	31	(847)	(2,429)	
Operating loss		(27,439)	(164,567)	
Finance costs	34	(159,351)	(42,000)	
Finance income	34	18,343	30,923	
Finance costs – net	34	(141,008)	(11,077)	
Share of results of investments accounted for using equity method	10	199	(103)	
Loss before income tax		(100,040)	(175 747)	
	25	(168,248)	(175,747)	
Income tax (expense)/credit	35	(2,250)	39,470	
Loss for the year		(170,498)	(136,277)	
Loss attributable to:		(69,163)	(50,000)	
Owners of the Company Non-controlling interests		(101,335)	(53,836) (82,441)	
		(101,335)	(02,441)	
		(170,498)	(136,277)	
Loss per share for loss attributable to owners of the Company — Basic	36	RMB(0.04)	RMB(0.03)	
- Diluted	36	RMB(0.05)	RMB(0.04)	

Consolidated Statement of Comprehensive Income

For the year ended December 31, 2019

	Year ended December 31,		
	2019	2018	
	RMB'000	RMB'000	
Loss for the year	(170,498)	(136,277)	
Other comprehensive income, or losses	-	—	
Total comprehensive loss for the year	(170,498)	(136,277)	
Total comprehensive loss attributable to:			
Owners of the Company	(69,163)	(53,836)	
Non-controlling interests	(101,335)	(82,441)	
	(170,498)	(136,277)	

Consolidated Statement of Changes in Equity

For the year ended December 31, 2019

	Attributable to owners of the Company					
	Note	Share capital RMB'000	Reserves RMB'000	Sub-total RMB'000	Non- controlling interests RMB'000	Total equity RMB'000
		(Note 18)	(Note 20)			
Balance at January 1, 2018 Total comprehensive loss		1,066	900,690	901,756	27,807	929,563
Loss for the year		_	(53,836)	(53,836)	(82,441)	(136,277)
Total comprehensive loss		_	(53,836)	(53,836)	(82,441)	(136,277)
Changes in ownership interests in subsidiaries without change of control Other transactions with non-controlling		_	(125,725)	(125,725)	(1,778)	(127,503)
interests		_	(52,493)	(52,493)	52,493	_
Acquisition of a subsidiary Share option scheme Capital contribution by non-controlling	19	_	24,799	24,799	(229) 1,019	(229) 25,818
interests of subsidiaries				_	15,690	15,690
Total transactions with owners in their capacity as owners		_	(153,419)	(153,419)	67,195	(86,224)
Balance at December 31, 2018		1,066	693,435	694,501	12,561	707,062
Balance at January 1, 2019 Total comprehensive loss		1,066	693,435	694,501	12,561	707,062
Loss for the year		—	(69,163)	(69,163)	(101,335)	(170,498)
Total comprehensive loss		_	(69,163)	(69,163)	(101,335)	(170,498)
Changes in ownership interests in subsidiaries without change of control Share option scheme Buy-back of ordinary shares Capital contribution by non-controlling	40 19 18	 (1)	(5,021) 25,634 (1,715)	(5,021) 25,634 (1,716)	5,021 — —	_ 25,634 (1,716)
interests of subsidiaries Disposal of a subsidiary	21(a) 41	_	-	_	3,000 (546)	3,000 (546)
Total transactions with owners in their capacity as owners		(1)	18,898	18,897	7,475	26,372
Balance at December 31, 2019		1,065	643,170	644,235	(81,299)	562,936

Consolidated Statement of Cash Flows

For the year ended December 31, 2019

		Year ended December 31,		
	Note	2019 RMB'000	2018 RMB'000	
Cash flow from operating activities				
Cash generated from operations	37	338,572	99,520	
Interest paid		(143,840)	(37,270)	
Income tax paid		(29,706)	(19,610)	
Net cash generated from operating activities		165,026	42,640	
Cash flow from investing activities				
Purchases of property and equipment		(313,988)	(298,639)	
Purchases of intangible assets		(1,024)	(1,020)	
Proceeds from disposal of property and equipment		103	90	
Repayment of temporary funding provided to non-controlling		100	30	
interests of a subsidiary		1,310	(1,310)	
Acquisition of ownership interests in subsidiaries without		1,510	(1,510)	
change of control		(22 102)	(0.4, 4.0.0)	
Interest received		(33,103) 12,043	(94,400)	
Investment in associate	10	12,043	10,296	
	10	(1 500)	(1,863)	
Investment in financial assets at fair value through profit or loss	41	(1,500)	(3,000)	
Disposal of a subsidiary Acquisition of a subsidiary	41	(101)	(6,786)	
		(000,000)	(000,000)	
Net cash used in investing activities		(336,260)	(396,632)	
Cash flows from financing activities				
Loans from non-controlling interests of a subsidiary	27(a)	40,130	17,185	
Repayment of loan to non-controlling interests of a subsidiary		_	(10,500)	
Capital contribution by non-controlling interests of subsidiaries	21	3,000	15,690	
Buy-back of ordinary shares		(1,716)	_	
Proceeds from other financial liabilities	23	_	100,000	
Proceeds from other borrowings		54,813	_	
Repayments of other borrowings		(5,608)	_	
Proceeds from bank borrowings		840,000	881,140	
Repayments of bank borrowings		(688,300)	(753,950)	
Principal elements of lease payments				
(2018: Principal elements of finance lease payments)		(138,709)	(7,462)	
Restricted bank deposits		(104,586)	(18,131)	
Disposal of ownership interests in subsidiaries without				
change of control		-	10,200	
Net cash (used in)/generated from financing activities		(976)	234,172	
·····		(470.040)		
Net decrease in cash and cash equivalents		(172,210)	(119,820)	
Cash and cash equivalents at beginning of the year		495,407	596,544	
Exchange gains on cash and cash equivalents		6,354	18,683	

Notes to the Consolidated Financial Statements

For the year ended December 31, 2019

1 General information

Rici Healthcare Holdings Limited (the "**Company**") was incorporated in the Cayman Islands as an exempted company with limited liability under the Companies Law (2013 Revision) of the Cayman Islands on July 11, 2014. The address of the Company's registered office is 4th Floor, Harbour Place, 103 South Church Street, P.O. Box 10240, Grand Cayman KY1–1002, Cayman Islands.

The Company, an investment holding company and its subsidiaries (collectively, the "**Group**") are principally engaged in the provision of general hospital services, specialty hospital services and medical examination services in the People's Republic of China ("**PRC**").

The Company's shares have been listed on the Main Board of The Stock Exchange of Hong Kong Limited since October 6, 2016.

These consolidated financial statements are presented in thousands of Renminbi ("RMB'000"), unless otherwise stated.

For a detailed discussion about the Group's performance and financial position please refer to our operating and financial review on pages 18 to 30.

2 Summary of significant accounting policies

The principal accounting policies applied in the preparation of these consolidated financial statements are set out below. These policies have been consistently applied to all the years presented, unless otherwise stated.

2.1 Basis of preparation

The consolidated financial statements have been prepared in accordance with all applicable Hong Kong Financial Reporting Standards ("**HKFRSs**") and the disclosure requirements of the Hong Kong Companies Ordinance Cap. 622. The consolidated financial statements have been prepared under the historical cost convention, except for certain financial assets and liabilities which are measured at fair value.

The preparation of financial statements in conformity with HKFRSs requires the use of certain critical accounting estimates. It also requires management to exercise its judgement in the process of applying the Group's accounting policies. The areas involving a higher degree of judgement or complexity, or areas where assumptions and estimates are significant to the consolidated financial statements are disclosed in Note 5.



Notes to the Consolidated Financial Statements

For the year ended December 31, 2019

2 Summary of significant accounting policies (continued)

2.1 Basis of preparation (continued)

(a) Going concern

As at December 31, 2019, the Group's current liabilities exceeded its current assets by RMB657,520,000. The directors considered that the contract liabilities and the deferred income included in current liabilities of the Group as at December 31, 2019 amounting to RMB242,580,000 will not require cash outflow from the Group. The Group meets its day-to-day working capital requirements depending on cash flow generated from operating activities, bank borrowings, and uncommitted credit facilities provided by banks in the PRC. Based on the Group's past experience and good credit standing, the directors are confident on future operating cash flows and that these bank financing could be renewed and/or extended for at least another twelve months upon maturity. The directors therefore are of the opinion that it is appropriate to adopt the going concern basis in preparing the consolidated financial statements.

(b) New standard, amendments and interpretation of HKFRSs adopted by the Group in 2019

The Group has applied the following standard, amendments and interpretation for the first time for its annual reporting period commencing January 1, 2019:

- HKFRS 16 "Leases"
- Annual Improvements to HKFRS Standards 2015–2017 Cycle
- HK(IFRIC) Interpretation 23 "Uncertainty over Income Tax Treatments"
- Amendment to HKFRS 9 Regarding prepayment features with negative compensation
- Amendment to HKFRS 28 Regarding long-term interests in associates and joint ventures
- Amendment to HKAS 19 Regarding plan amendment, curtailment or settlement

The Group had to change its accounting policies as a result of adopting HKFRS 16. The effects of the adoption of HKFRS 16 are disclosed below in Note 2.1(d). The other amendments and interpretation described above did not have any impact on the amounts recognised in prior years and the current year.

For the year ended December 31, 2019

2 Summary of significant accounting policies (continued)

2.1 Basis of preparation (continued)

(c) New standard and amendments of HKFRSs issued but not yet applied by the Group

Certain new standard and amendments of HKFRSs have been published but are not mandatory for the financial year beginning January 1, 2019 and have not been early adopted by the Group. Those which are more relevant to the Group's current operations are as below:

		Effective for annual periods beginning on or after
Amendments to HKFRS 3 Amendments to HKAS 1 and HKAS 8	Regarding definition of a business Regarding definition of material	January 1, 2020 January 1, 2020
Revised Conceptual Framework	Revised Conceptual Framework for Financial Reporting	January 1, 2020
HKFRS 17	Insurance Contracts	January 1, 2021 (but likely to be extended)
Amendments to HKFRS 10 and HKAS 28	Regarding sale or contribution of assets between an investor and its associate or joint venture	To be determined

These new standard and amendments described above are either currently not relevant to the Group or are not expected to have material impact on the Group's consolidated financial statements when they become effective.

(d) Changes in accounting policies

Below explains the impact of the adoption of HKFRS 16 "Leases" on the Group's financial statements that have been applied from January 1, 2019.

The Group has adopted HKFRS 16 from January 1, 2019, but has not restated comparatives for the 2018 reporting period, as permitted under the specific transitional provisions in the standard. The reclassifications and the adjustments arising from the new leasing rules are therefore recognised in the opening balance sheet on January 1, 2019. The new accounting policies are disclosed in Note 2.24.



For the year ended December 31, 2019

2 Summary of significant accounting policies (continued)

2.1 Basis of preparation (continued)

(d) Changes in accounting policies (continued)

On adoption of HKFRS 16, the Group recognised lease liabilities in relation to leases which had previously been classified as 'operating leases' under the principles of HKAS 17 "Leases". These liabilities were measured at the present value of the remaining lease payments, discounted using the lessee's incremental borrowing rates as of January 1, 2019. The lessee's incremental borrowing rates applied to the lease liabilities on January 1, 2019 ranged from 5.19% to 6.68%.

For leases previously classified as finance leases the Group recognised the carrying amount of the lease asset and lease liability immediately before transition as the carrying amount of the right-of-use asset and the lease liability at the date of initial application. The measurement principles of HKFRS 16 are only applied after that date but did not lead to any remeasurement adjustment immediately after the date of initial application.

(i) Practical expedients applied

In applying HKFRS 16 for the first time, the Group has used the following practical expedients permitted by the standard:

- the use of a single discount rate to a portfolio of leases with reasonably similar characteristics
- reliance on previous assessments on whether leases are onerous
- the accounting for operating leases with a remaining lease term of less than 12 months as at January 1, 2019 as short-term leases
- the exclusion of initial direct costs for the measurement of the right-of-use asset at the date of initial application
- the use of hindsight in determining the lease term where the contract contains options to extend or terminate the lease

The Group has also elected not to reassess whether a contract is, or contains a lease at the date of initial application. Instead, for contracts entered into before the transition date the Group relied on its assessment made applying HKAS 17 "Leases" and HK(IFRIC) Interpretation 4 "Determining whether an Arrangement contains a Lease".

For the year ended December 31, 2019

2 Summary of significant accounting policies (continued)

2.1 Basis of preparation (continued)

(d) Changes in accounting policies (continued)

(ii) Measurement of lease liabilities

	RMB'000
Operating lease commitments disclosed as at December 31, 2018	2,270,696
Less: Short-term leases to be recognised on a straight-line basis as expenses	(2,684)
	2,268,012
Discounted using the lessee's incremental borrowing rates at the date of	
initial application, representing additional lease liabilities recognised as	
at January 1, 2019	1,523,454
Add: Finance lease liabilities recognised as at December 31, 2018	16,380
Total lease liabilities as at January 1, 2019	1,539,834
Of which are:	
Current lease liabilities	207,594
Non-current lease liabilities	1,332,240
	1 500 001
	1,539,834

2019 Annual Report < 109

For the year ended December 31, 2019

2 Summary of significant accounting policies (continued)

2.1 Basis of preparation (continued)

(d) Changes in accounting policies (continued)

(iii) Measurement of right-of-use assets

Right-of-use assets were measured at the amount equal to the respective lease liability, adjusted by the amount of any prepaid or accrued lease payments relating to that lease recognised in the balance sheet as at December 31, 2018. There were no onerous lease contracts that would have required an adjustment to the right-of-use assets at the date of initial application.

The recognised right-of-use assets relate to the following types of assets:

	December 31, 2019 RMB'000	January 1, 2019 RMB'000
Properties	1,479,170	1,448,675
Equipment	72,403	23,218
Land use rights	3,198	3,298
Total right-of-use assets	1,554,771	1,475,191

110

For the year ended December 31, 2019

2 Summary of significant accounting policies (continued)

2.1 Basis of preparation (continued)

(d) Changes in accounting policies (continued)

(iv) Adjustments recognised in the balance sheet on January 1, 2019

Consolidated balance sheet (extract)	As at December 31, 2018 RMB'000	Effect of adoption of HKFRS 16 RMB'000	As at January 1, 2019 RMB'000
Assets:			
Property and equipment	1,048,912	(23,218)	1,025,694
Right-of-use assets	—	1,475,191	1,475,191
Prepayments	51,764	(20,918)	30,846
Land use rights	3,298	(3,298)	—
Liabilities:			
Borrowings	738,237	(16,380)	721,857
Other long term liabilities	103,326	(95,697)	7,629
Lease liabilities	_	1,539,834	1,539,834

Impact of HKFRS 16 "Leases" on segment information

Segment depreciation for the year ended December 31, 2019, and segment assets and liabilities as at December 31, 2019 were all increased as a result of the change in accounting policy by the following amounts:

	Depreciation RMB'000	Segment assets RMB'000	Segment liabilities RMB'000
Medical Examination Centers	164,056	1,121,437	1,165,870
Specialty Hospitals	29,156	350,169	356,714
General Hospital	533	4,268	4,390
	193,745	1,475,874	1,526,974

2019 Annual Report (111

For the year ended December 31, 2019

2 Summary of significant accounting policies (continued)

2.2 Principles of consolidation and equity accounting

2.2.1 Subsidiaries

Subsidiaries are all entities (including structured entities) over which the Group has control. The Group controls an entity where the Group is exposed to, or has rights to, variable returns from its involvement with the entity and has the ability to affect those returns through its power over the entity. Subsidiaries are consolidated from the date on which control is transferred to the Group. They are deconsolidated from the date that control ceases.

Intra-group transactions, balances and unrealized gains on transactions between group companies are eliminated. Unrealized losses are also eliminated unless the transaction provides evidence of an impairment of the transferred asset.

Non-controlling interests in the results and equity of subsidiaries are shown separately in the consolidated statement of profit or loss, statement of comprehensive income, statement of changes in equity and balance sheet respectively.

2.2.2 Associates

Associates are all entities over which the Group has significant influence but not control or joint control. This is generally the case where the Group holds between 20% and 50% of the voting rights. Investments in associates are accounted for using the equity method of accounting (see 2.2.4 below), after initially being recognized at cost.

2.2.3 Joint arrangements

Under HKFRS 11 investments in joint arrangements are classified as either joint operations or joint ventures depending on the contractual rights and obligations of each investor rather than the legal structure of the joint arrangement. The Group has assessed the nature of its joint arrangements and determined them to be joint ventures. Joint ventures are accounted for using the equity method after initially being recognized at cost in the consolidated balance sheet.

For the year ended December 31, 2019

2 Summary of significant accounting policies (continued)

2.2 Principles of consolidation and equity accounting (continued)

2.2.4 Equity method

Under the equity method of accounting, investments are initially recognized at cost and adjusted thereafter to recognize the Group's share of the post-acquisition profits or losses of the investee in profit or loss, and the Group's share of movements in other comprehensive income of investee in other comprehensive income. Dividends received or receivable from associates and joint ventures are recognized as a reduction in the carrying amount of the investment.

Where the Group's share of losses in an equity-accounted investment equals or exceeds its interest in the entity, including any other unsecured long-term receivables, the Group does not recognize further losses, unless it has incurred obligations or made payments on behalf of the other entity.

Unrealized gains on transactions between the Group and its equity-accounted investments are eliminated to the extent of the Group's interest in these entities. Unrealized losses are also eliminated unless the transaction provides evidence of an impairment of the asset transferred. Accounting policies of the equity-accounted investments have been changed where necessary to ensure consistency with the policies adopted by the Group.

The carrying amount of equity-accounted investments is tested for impairment in accordance with the policy described in Note 2.9.

2.2.5 Changes in ownership interests in subsidiaries without change of control

The Group treats transactions with non-controlling interests that do not result in a loss of control as transactions with equity owners of the group. A change in ownership interest results in an adjustment between the carrying amounts of the controlling and non-controlling interests to reflect their relative interests in the subsidiary. Any difference between the amount of the adjustment to non-controlling interests and any consideration paid or received is recognized in a separate reserve within equity attributable to owners of the Company.

2.2.6 Disposal of subsidiaries

When the Group ceases to have control, any retained interest in the entity is re-measured to its fair value at the date when control is lost, with the change in carrying amount recognized in profit or loss. The fair value is the initial carrying amount for the purposes of subsequently accounting for the retained interest as an associate, joint venture or financial asset. In addition, any amounts previously recognized in other comprehensive income in respect of that entity are accounted for as if the Group had directly disposed of the related assets or liabilities. It means the amounts previously recognized in other comprehensive income are reclassified to profit or loss or transferred to another category of equity as specified/permitted by applicable HKFRSs.

For the year ended December 31, 2019

2 Summary of significant accounting policies (continued)

2.2 Principles of consolidation and equity accounting (continued)

2.2.7 Separate financial statements

Investments in subsidiaries are accounted for at cost less impairment. Cost also includes direct attributable costs of investment. The results of subsidiaries are accounted for by the Company on the basis of dividend received and receivable.

Impairment testing of the investments in subsidiaries is required upon receiving dividends from these investments if the dividend exceeds the total comprehensive income of the subsidiary in the period the dividend is declared or if the carrying amount of the investment in the separate financial statements exceeds the carrying amount in the consolidated financial statements of the investee's net assets including goodwill.

Investments in the subsidiaries are also assessed for impairment in accordance with Note 2.9 and written down to their recoverable amounts.

2.3 Business combinations

The Group uses the acquisition method of accounting to account for business combinations not under common control regardless of whether equity instruments or other assets are acquired. The consideration transferred for the acquisition of a subsidiary comprises the fair values of the assets transferred, the liabilities incurred, the equity interests issued by the Group, the fair value of any asset or liability resulting from a contingent consideration arrangement and fair value of any pre-existing equity interest in the subsidiary. Identifiable assets acquired and liabilities and contingent liabilities assumed in a business combination are measured initially at their fair values at the acquisition date. On an acquisition-by-acquisition basis, the Group recognizes any non-controlling interest in the acquiree either at fair value or at the non-controlling interest's proportionate share of acquiree's identifiable net assets. Acquisition-related costs are expensed as incurred.

The excess of the consideration transferred, the amount of any non-controlling interest in the acquiree and the acquisition-date fair value of any previous equity interest in the acquiree over the fair value of the identifiable net assets acquired is recorded as goodwill. If those amounts are less than the fair value of the net identifiable assets of the business acquired in the case of a bargain purchase, the difference is recognized directly in the consolidated statement of profit or loss.

2.4 Segment reporting

Operating segments are reported in a manner consistent with the internal reporting provided to the chief operating decision-maker ("**CODM**"). CODM, who is responsible for allocating resources and assessing performance of the operating segments, has been identified as the executive directors that make strategic decisions.

For the year ended December 31, 2019

2 Summary of significant accounting policies (continued)

2.5 Foreign currency translation

(a) Functional and presentation currency

Items included in the financial statements of each of the Group's entities are measured using the currency of the primary economic environment in which the entity operates (the "functional currency"). The consolidated financial statements are presented in RMB, which is the Company's functional and the Group's presentation currency.

(b) Transactions and balances

Foreign currency transactions are translated into the functional currency using the exchange rates prevailing at the dates of the transactions or valuation where items are re-measured. Foreign exchange gains and losses resulting from the settlement of such transactions and from the translation of monetary assets and liabilities denominated in foreign currencies at year-end exchange rates are recognized in the consolidated statement of profit or loss, except when deferred in other comprehensive income as qualifying cash flow hedges and qualifying net investment hedges, or are attributable to part of the net investment in a foreign operation.

Foreign exchange gains and losses that relate to borrowings and cash and cash equivalents are presented in the consolidated statement of profit or loss within "finance costs — net". All other foreign exchange gains and losses are presented in the consolidated statement of profit or loss on a net basis within "other gains/(losses)".

(c) Group companies

The results and financial position of all the Group entities (none of which has the currency of a hyper-inflationary economy) that have a functional currency different from the presentation currency are translated into the presentation currency as follows:

- assets and liabilities for each balance sheet presented are translated at the closing rate at the date of that balance sheet;
- income and expenses for each statement of profit or loss and statement of comprehensive income are translated at average exchange rates (unless this average is not a reasonable approximation of the cumulative effect of the rates prevailing on the transaction dates, in which case income and expenses are translated at the rate on the dates of the transactions); and
- all resulting currency translation differences are recognized in other comprehensive income.

Fair value adjustments arising on the acquisition of a foreign entity are treated as assets and liabilities of the foreign entity and translated at the closing rate. Currency translation differences arising are recognized in other comprehensive income.

115

For the year ended December 31, 2019

2 Summary of significant accounting policies (continued)

2.6 Property and equipment

Property and equipment, other than construction in progress, are stated at historical cost less depreciation and provision for impairment loss, if any. Historical cost includes expenditure that is directly attributable to the acquisition of the items.

Subsequent costs are included in the asset's carrying amount or recognized as a separate asset, as appropriate, only when it is probable that future economic benefits associated with the item will flow to the Group and the cost of the item can be measured reliably. The carrying amount of the replaced part is derecognized. All other repairs and maintenance are charged to statement of profit or loss during the financial period in which they are incurred.

Depreciation is calculated using the straight-line method to allocate their cost net of their residual values over their estimated useful lives, as follows:

	Expected useful life
Buildings	30–50 years
Medical equipment	5–8 years
General equipment	5–10 years
Leasehold improvements	Shorter of lease term of 2-20 years or useful life
Others	5 years

The assets' residual values and useful lives are reviewed, and adjusted if appropriate, at the end of each reporting period.

An asset's carrying amount is written down immediately to its recoverable amount if the asset's carrying amount is greater than its estimated recoverable amount.

Gains and losses on disposals are determined by comparing the proceeds with the carrying amount and are recognized within "other gains/(losses)" in the consolidated statement of profit or loss.

Construction in progress represents property and equipment under construction or pending installation and is stated at cost less provision for impairment loss, if any. Cost includes the costs of construction and acquisition. When the assets concerned are available for use, the costs are transferred to property and equipment and depreciated in accordance with the policy as stated above.

For the year ended December 31, 2019

2 Summary of significant accounting policies (continued)

2.7 Land use rights

All land in the PRC is state-owned or collectively-owned and no individual ownership rights exist. Land use rights represent upfront payments made for the leasehold land in the PRC. It is stated at cost less accumulative amortization and accumulated impairment losses, if any. Amortization is calculated using the straight-line method to allocate the cost of land use rights over the remaining period of the lease.

The land use rights were reclassified into right-of-use assets upon the adoption of HKFRS 16 on January 1, 2019.

2.8 Intangible assets

(a) Computer software

Acquired computer software license are capitalized on the basis of the costs incurred to acquire the specific software. Computer software is carried at cost less accumulated amortization and impairment, if any. These costs are amortized over their estimated useful lives of 5 years.

(b) Goodwill

Goodwill is measured as described in Note 2.3. Goodwill on acquisitions of subsidiaries is included in intangible assets. Goodwill is not amortized but it is tested for impairment annually, or more frequently if events or changes in circumstances indicate that it might be impaired, and is carried at cost less accumulated impairment losses. Gains and losses on the disposal of an entity include the carrying amount of goodwill relating to the entity sold.

Goodwill is allocated to cash-generating units for the purpose of impairment testing. The allocation is made to those cash-generating units or groups of cash-generating units that are expected to benefit from the business combination in which the goodwill arose. The units or groups of units are identified at the lowest level at which goodwill is monitored for internal management purposes, being the operating segments.

2.9 Impairment of non-financial assets

Intangible assets (including goodwill) that have an indefinite useful life or intangible assets not ready to use are not subject to amortization and are tested annually for impairment or more frequently if events or changes in circumstances indicate that they might be impaired. Assets that are subject to amortization are reviewed for impairment whenever events or changes in circumstances indicate that the carrying amount may not be recoverable. An impairment loss is recognized for the amount by which the asset's carrying amount exceeds its recoverable amount. The recoverable amount is the higher of an asset's fair value less costs of disposal and value in use. For the purposes of assessing impairment, assets are grouped at the lowest levels for which there are separately identifiable cash flows which are largely independent of the cash flows from other assets or groups of assets (cash-generating units). Non-financial assets other than goodwill that suffered an impairment are reviewed for possible reversal of the impairment at each reporting date.

117

For the year ended December 31, 2019

2 Summary of significant accounting policies (continued)

2.10 Investment and other financial assets

2.10.1 Classification

The Group classifies its financial assets in the following measurement categories:

- those to be measured subsequently at fair value (either through OCI, or through profit or loss), and
- those to be measured at amortized cost.

The classification depends on the entity's business model for managing the financial assets and the contractual terms of the cash flows.

For assets measured at fair value, gains and losses will either be recorded in profit or loss or OCI. For investments in equity instruments that are not held for trading, this will depend on whether the group has made an irrevocable election at the time of initial recognition to account for the equity investment at fair value through other comprehensive income (FVOCI).

The Group reclassifies debt investments when and only when its business model for managing those assets changes.

As at December 31, 2019, all the Group's financial assets except "financial assets at fair value through profit or loss", which include "trade receivables", "other receivables", "amounts due from related parties" and "cash and bank balances" in the consolidated balance sheet (Note 14, Note 15, Note 42 and Note 16) are those to be measured at amortized cost. Financial assets at fair value through profit or loss are measured at fair value.

2.10.2 Recognition and derecognition

Regular way purchases and sales of financial assets are recognized on trade-date, the date on which the group commits to purchase or sell the asset. Financial assets are derecognized when the rights to receive cash flows from the financial assets have expired or have been transferred and the Group has transferred substantially all the risks and rewards of ownership.

118

For the year ended December 31, 2019

2 Summary of significant accounting policies (continued)

2.10 Investment and other financial assets (continued)

2.10.3 Measurement

At initial recognition, the Group measures a financial asset at its fair value plus, in the case of a financial asset not at fair value through profit or loss (FVPL), transaction costs that are directly attributable to the acquisition of the financial asset. Transaction costs of financial assets carried at FVPL are expensed in profit or loss.

Financial assets with embedded derivatives are considered in their entirety when determining whether their cash flows are solely payment of principal and interest.

Debt instruments

Subsequent measurement of debt instruments depends on the group's business model for managing the asset and the cash flow characteristics of the asset. There are three measurement categories into which the group classifies its debt instruments:

- Amortized cost: Assets that are held for collection of contractual cash flows where those cash flows represent solely payments of principal and interest are measured at amortized cost. Interest income from these financial assets is included in finance income using the effective interest rate method. Any gain or loss arising on derecognition is recognized directly in profit or loss and presented in other gains/(losses) together with foreign exchange gains and losses. Impairment losses are presented as separate line item in the statement of profit or loss.
- FVOCI: Assets that are held for collection of contractual cash flows and for selling the financial assets, where the assets' cash flows represent solely payments of principal and interest, are measured at FVOCI. Movements in the carrying amount are taken through OCI, except for the recognition of impairment gains or losses, interest income and foreign exchange gains and losses which are recognized in profit or loss. When the financial asset is derecognized, the cumulative gain or loss previously recognized in OCI is reclassified from equity to profit or loss and recognized in other gains/(losses). Interest income from these financial assets is included in finance income using the effective interest rate method. Foreign exchange gains and losses are presented in other gains/(losses) and impairment expenses are presented as separate line item in the statement of profit or loss.
- FVPL: Assets that do not meet the criteria for amortized cost or FVOCI are measured at FVPL.
 A gain or loss on a debt investment that is subsequently measured at FVPL is recognized in profit or loss and presented net within other gains/(losses) in the period in which it arises.

For the year ended December 31, 2019

2 Summary of significant accounting policies (continued)

2.10 Investment and other financial assets (continued)

2.10.3 Measurement (continued)

Equity instruments

The Group subsequently measures all equity investments at fair value. Where the group's management has elected to present fair value gains and losses on equity investments in OCI, there is no subsequent reclassification of fair value gains and losses to profit or loss following the derecognition of the investment. Dividends from such investments continue to be recognized in profit or loss as other income when the group's right to receive payments is established.

Changes in the fair value of financial assets at FVPL are recognized in other gains/(losses) in the statement of profit or loss as applicable. Impairment losses (and reversal of impairment losses) on equity investments measured at FVOCI are not reported separately from other changes in fair value.

2.10.4 Impairment

The Group assesses on a forward looking basis the expected credit losses associated with its debt instruments carried at amortized cost and FVOCI. The impairment methodology applied depends on whether there has been a significant increase in credit risk.

For trade receivables, the Group applies the simplified approach permitted by HKFRS 9, which requires expected lifetime losses to be recognized from initial recognition of the receivables, see Note 14 for further details.

2.11 Offsetting financial instruments

Financial assets and liabilities are offset and the net amount is reported in the balance sheet where the Company currently has a legally enforceable right to offset the recognized amounts, and there is an intention to settle on a net basis or realise the asset and settle the liability simultaneously.

2.12 Inventories

Inventories are stated at the lower of cost and net realizable value. Inventories include pharmaceuticals and medical and other consumables, the cost of which is measured at actual purchase price. It excludes borrowing costs. Inventory cost in the medical examination centers is determined using the weighted average method. Inventory cost in the hospital is determined using the first in, first out (FIFO) method. Net realizable value is the estimated selling price in the ordinary course of business, less applicable variable selling expenses.

For the year ended December 31, 2019

2 Summary of significant accounting policies (continued)

2.13 Trade receivables and other receivables

Trade receivables are amounts due from customers for products sold or services performed in the ordinary course of business. If collection of trade receivables and other receivables is expected in one year or less (or in the normal operating cycle of the business if longer), they are classified as current assets. If not, they are presented as non-current assets.

Trade receivables are recognized initially at the amount of consideration that is unconditional unless they contain significant financing components, when they are recognized at fair value. The Group holds the trade receivables with the objective of collecting the contractual cash flows and therefore measures them subsequently at amortized cost using the effective interest method. See Note 2.10 for further information about the Group's accounting for trade receivables and other receivables and a description of the Group's impairment policies.

2.14 Cash and cash equivalents

In the consolidated statement of cash flows, cash and cash equivalents includes cash in hand, deposits held at call with banks and other short-term highly liquid investments with original maturities of three months or less that are readily convertible to known amounts of cash and which are subject to an insignificant risk of changes in value.

2.15 Share capital

Ordinary shares are classified as equity.

Incremental costs directly attributable to the issue of new shares or options are shown in equity as a deduction, net of tax, from the proceeds.

2.16 Trade and other payables

These amounts represent liabilities for goods and services provided to the group prior to the end of financial year which are unpaid. The amounts are unsecured and are usually paid within 30 days of recognition. Trade and other payables are presented as current liabilities unless payment is not due within 12 months after the reporting period. They are recognized initially at their fair value and subsequently measured at amortized cost using the effective interest method.



For the year ended December 31, 2019

2 Summary of significant accounting policies (continued)

2.17 Borrowings

Borrowings are recognized initially at fair value, net of transaction costs incurred. Borrowings are subsequently carried at amortized cost; any difference between the proceeds (net of transaction costs) and the redemption value is recognized in the consolidated statement of profit or loss over the period of the borrowings using the effective interest method.

Fees paid on the establishment of loan facilities are recognized as transaction costs of the loan to the extent that it is probable that some or all of the facility will be drawn down. In this case, the fee is deferred until the draw-down occurs. To the extent there is no evidence that it is probable that some or all of the facility will be drawn down, the fee is capitalized as a pre-payment for liquidity services and amortized over the period of the facility to which it relates.

Borrowings are removed from the balance sheet when the obligation specified in the contract is discharged, cancelled or expired. The difference between the carrying amount of a financial liability that has been extinguished or transferred to another party and the consideration paid, including any non-cash assets transferred or liabilities assumed, is recognised in profit or loss as finance costs.

Borrowings are classified as current liabilities unless the Group has an unconditional right to defer settlement of the liability for at least 12 months after the end of the reporting period.

2.18 Borrowing costs

General and specific borrowing costs directly attributable to the acquisition, construction or production of qualifying assets, which are assets that necessarily take a substantial period of time to get ready for their intended use or sale, are added to the cost of those assets, until such time as the assets are substantially ready for their intended use or sale.

Investment income earned on the temporary investment of specific borrowings pending their expenditure on qualifying assets is deducted from the borrowing costs eligible for capitalization.

All other borrowing costs are recognized in profit or loss in the period in which they are incurred.

Borrowing costs include interest expense, finance charges in respect of finance lease and exchange differences arising from foreign currency borrowings to the extent that they are regarded as an adjustment to interest costs. The exchange gains and losses that are an adjustment to interest costs include the interest rate differential between borrowing costs that would be incurred if the entity had borrowed funds in its functional currency, and the borrowing costs actually incurred on foreign currency borrowings.

For the year ended December 31, 2019

2 Summary of significant accounting policies (continued)

2.19 Other financial liabilities

A contract that contains an obligation for an entity to purchase its own equity instruments for cash or another financial asset gives rise to a financial liability for the present value of the redemption amount (for example, for the present value of the forward repurchase price, option exercise price or other redemption amount). Such as written put option that gives the owner of a non-controlling interest the right to sell an entity's own equity instruments to the entity for a fixed or variable price. The financial liability is recognized initially at the present value of the redemption amount, and is reclassified from equity. The liability is subsequently accreted through finance charges up to the redemption amount that is payable at the date at which the option first becomes exercisable. In the event that the option expires unexercised, the liability is derecognised with a corresponding adjustment to equity.

A non-controlling interest is recognized in equity to the extent that the risks and rewards of ownership substantially remain with the non-controlling interest during the contract period. Where all of the risks and rewards of ownership have transferred to the parent, a non-controlling interest is not recognized. Irrespective of whether the non-controlling interest is recognized, a financial liability (recognized at the present value of the redemption amount) is recorded to reflect the forward or put option.

2.20 Current and deferred income tax

The tax expense for the year comprises current and deferred tax. The income tax expense or credit for the year is the tax payable on the current year's taxable income based on the applicable income tax rate for each jurisdiction adjusted by changes in deferred tax assets and liabilities attributable to temporary differences and to unused tax losses. Tax is recognized in the consolidated statement of profit or loss, except to the extent that it relates to items recognized in other comprehensive income or directly in equity. In this case the tax is also recognized in other comprehensive income or directly.

(a) Current income tax

The current income tax charge is calculated on the basis of the tax laws enacted or substantively enacted at the balance sheet date in the areas where the Company and its subsidiaries operate and generate taxable income. Management periodically evaluates positions taken in tax returns with respect to situations in which applicable tax regulation is subject to interpretation. It establishes provisions where appropriate on the basis of amounts expected to be paid to the tax authorities.

For the year ended December 31, 2019

2 Summary of significant accounting policies (continued)

2.20 Current and deferred income tax (continued)

(b) Deferred income tax

Inside basis differences

Deferred income tax is recognized in full, using the liability method, on temporary differences arising between the tax bases of assets and liabilities and their carrying amounts in the consolidated financial statements. However, deferred tax liabilities are not recognized if they arise from the initial recognition of goodwill. Deferred income tax is also not accounted for if it arises from initial recognition of an asset or liability in a transaction other than a business combination that at the time of the transaction affects neither accounting nor taxable profit or loss. Deferred income tax is determined using tax rates (and laws) that have been enacted or substantively enacted by the balance sheet date and are expected to apply when the related deferred income tax asset is realized or the deferred income tax liability is settled.

Deferred income tax assets are recognized only to the extent that it is probable that future taxable profit will be available against which the temporary differences and losses can be utilized.

Outside basis differences

Deferred income tax liabilities are provided on taxable temporary differences arising from investments in subsidiaries, associates and joint arrangements, except for deferred income tax liability where the timing of the reversal of the temporary difference is controlled by the Group and it is probable that the temporary difference will not reverse in the foreseeable future. Generally the Group is unable to control the reversal of the temporary difference for associates and joint arrangements.

Deferred income tax assets are recognized on deductible temporary differences arising from investments in subsidiaries, associates and joint arrangements only to the extent that it is probable the temporary difference will reverse in the future and there is sufficient taxable profit available against which the temporary difference can be utilized.

(c) Offsetting

Deferred income tax assets and liabilities are offset where there is a legally enforceable right to offset current tax assets against current tax liabilities and where the deferred income tax assets and liabilities relate to income taxes levied by the same taxation authority on either the taxable entity or different taxable entities where there is an intention to settle the balances on a net basis, or to realize the asset and settle the liability simultaneously.

For the year ended December 31, 2019

2 Summary of significant accounting policies (continued)

2.21 Employee benefits

(a) Short-term obligations

Liabilities for wages and salaries, including non-monetary benefits and accumulating sick leave that are expected to be settled wholly within 12 months after the end of the period in which the employees render the related service are recognised in respect of employees' services up to the end of the reporting period and are measured at the amounts expected to be paid when the liabilities are settled. The liabilities are presented as current employee benefit obligations in the balance sheet.

(b) Pension obligations

In accordance with the rules and regulations in the PRC, the PRC based employees of the Group participate in various defined contribution retirement benefit plans organized by the relevant municipal and provincial governments in the PRC under which the Group and the PRC based employees are required to make monthly contributions to these plans calculated as a percentage of the employees' salaries, subject to a certain ceiling.

The municipal and provincial governments undertake to assume the retirement benefit obligations of all existing and future retired PRC based employees' payable under the plans described above. Other than the monthly contributions, the Group has no further obligation for the payment of retirement and other post-retirement benefits of its employees. The assets of these plans are held separately from those of the Group in independently administrated funds managed by the PRC government.

(c) Housing funds, medical insurances and other social insurances

The PRC employees of the Group are entitled to participate in various government-supervised housing funds, medical insurance and other employee social insurance plan. The Group contributes on a monthly basis to these funds based on certain percentages of the salaries of the employees, subject to certain ceiling. The Group's liability in respect of these funds is limited to the contributions payable in each period and recognized as employee benefit expense when they are due.



For the year ended December 31, 2019

2 Summary of significant accounting policies (continued)

2.22 Share-based payments

(a) Equity-settled share-based payment transactions

The Group operates a number of equity-settled, share-based compensation plans, under which the entity receives services from employees as consideration for equity instruments (options) of the Group. The fair value of the employee services received in exchange for the grant of the options is recognized as an expense. The total amount to be expensed is determined by reference to the fair value of the options granted:

- including any market performance conditions (for example, an entity's share price);
- excluding the impact of any service and non-market performance vesting conditions (for example, profitability, sales growth targets and remaining an employee of the entity over a specified time period); and
- including the impact of any non-vesting conditions (for example, the requirement for employees to save or hold shares for a specified period of time).

At the end of each reporting period, the Group revises its estimates of the number of options that are expected to vest based on the non-marketing performance and service conditions. It recognizes the impact of the revision to original estimates, if any, in the statement of profit or loss, with a corresponding adjustment to equity.

In addition, in some circumstances employees may provide services in advance of the grant date and therefore the grant date fair value is estimated for the purposes of recognizing the expense during the period between service commencement period and grant date.

When the options are exercised, the Company issues new shares. The proceeds received net of any directly attributable transaction costs are credited to equity.

(b) Share-based payment transactions among group entities

The grant by the Company of options over its equity instruments to the employees of subsidiary undertakings in the Group is treated as a capital contribution. The fair value of employee services received, measured by reference to the grant date fair value, is recognized over the vesting period as an increase to investment in subsidiary undertakings, with a corresponding credit to equity in the parent entity accounts.

126

For the year ended December 31, 2019

2 Summary of significant accounting policies (continued)

2.23 Provisions and contingent liabilities

Provisions are recognized when: the Group has a present legal or constructive obligation as a result of past events; it is probable that an outflow of resources will be required to settle the obligation; and the amount has been reliably estimated. Provisions are not recognized for future operating losses.

Where there are a number of similar obligations, the likelihood that an outflow will be required in settlement is determined by considering the class of obligations as a whole. A provision is recognized even if the likelihood of an outflow with respect to any one item included in the same class of obligations may be small.

Provisions are measured at the present value of the expenditures expected to be required to settle the obligation using a pre-tax rate that reflects current market assessments of the time value of money and the risks specific to the obligation. The increase in the provision due to passage of time is recognized as interest expense.

A contingent liability is a possible obligation that arises from past events and whose existence will only be confirmed by the occurrence or non-occurrence of one or more uncertain future events not wholly within the control of the Group. It can also be a present obligation arising from past events that is not recognized because it is not probable that outflow of economic resources will be required or the amount of obligation cannot be measured reliably.

A contingent liability is not recognized but is disclosed in the Group's consolidated financial statements. When a change in the probability of an outflow occurs so that outflow is probable, it will then be recognized as a provision.

2.24 Leases

As explained in Note 2.1 above, the Group has changed its accounting policy for leases where the Group is the lessee. The new policy is described below and the impact of the change in Note 2.1.

The Group leases various business premises, offices and medical equipment. Rental contracts are typically made for fixed periods of 2 to 20 years. Lease terms are negotiated on an individual basis and contain a wide range of different terms and conditions. The lease agreements do not impose any covenants, but leased assets may not be used as security for borrowing purposes.

2019 Annual Report < 127

For the year ended December 31, 2019

2 Summary of significant accounting policies (continued)

2.24 Leases (continued)

Until December 31, 2018, leases of property, plant and equipment where the Group, as lessee, had substantially all the risks and rewards of ownership were classified as finance leases. Finance leases were capitalised at the lease's inception at the fair value of the leased property or, if lower, the present value of the minimum lease payments. The corresponding rental obligations, net of finance charges, were included in other short-term and long-term payables. Each lease payment was allocated between the liability and finance cost. The finance cost was charged to profit or loss over the lease period so as to produce a constant periodic rate of interest on the remaining balance of the liability for each period. The property, plant and equipment acquired under finance leases was depreciated over the asset's useful life or over the shorter of the asset's useful life and the lease term if there is no reasonable certainty that the Group will obtain ownership at the end of the lease term.

Leases in which a significant portion of the risks and rewards of ownership were not transferred to the Group as lessee were classified as operating leases. Payments made under operating leases (net of any incentives received from the lessor) were charged to profit or loss on a straight-line basis over the period of the lease.

From January 1, 2019, leases are recognised as a right-of-use asset and a corresponding liability at the date at which the leased asset is available for use by the Group.

Contracts may contain both lease and non-lease components. The Group allocates the consideration in the contract to the lease and non-lease components based on their relative stand-alone prices. However, for leases of real estate for which the Group is a lessee, it has elected not to separate lease and non-lease components and instead accounts for these as a single lease component.

Assets and liabilities arising from a lease are initially measured on a present value basis. Lease liabilities include the net present value of the following lease payments:

- fixed payments (including in-substance fixed payments), less any lease incentives receivable
- variable lease payment that are based on an index or a rate, initially measured using the index or rate as at the commencement date
- amounts expected to be payable by the Group under residual value guarantees
- the exercise price of a purchase option if the Group is reasonably certain to exercise that option, and
- payments of penalties for terminating the lease, if the lease term reflects the Group exercising that option.

For the year ended December 31, 2019

2 Summary of significant accounting policies (continued)

2.24 Leases (continued)

Lease payments to be made under reasonably certain extension options are also included in the measurement of the liability.

The lease payments are discounted using the interest rate implicit in the lease. If that rate cannot be readily determined, which is generally the case for leases in the Group, the lessee's incremental borrowing rate is used, being the rate that the individual lessee would have to pay to borrow the funds necessary to obtain an asset of similar value to the right-of-use asset in a similar economic environment with similar terms, security and conditions.

To determine the incremental borrowing rate, the Group:

- where possible, uses recent third-party financing received by the individual lessee as a starting point, adjusted to reflect changes in financing conditions since third party financing was received
- uses a build-up approach that starts with a risk-free interest rate adjusted for credit risk for leases held by the Group, which does not have recent third party financing, and
- makes adjustments specific to the lease, eg term, country, currency and security.

The Group is exposed to potential future increases in variable lease payments based on an index or rate, which are not included in the lease liability until they take effect. When adjustments to lease payments based on an index or rate take effect, the lease liability is reassessed and adjusted against the right-of-use asset.

Lease payments are allocated between principal and finance cost. The finance cost is charged to profit or loss over the lease period so as to produce a constant periodic rate of interest on the remaining balance of the liability for each period.

Right-of-use assets are measured at cost comprising the following:

- the amount of the initial measurement of lease liability
- any lease payments made at or before the commencement date less any lease incentives received
- any initial direct costs, and
- restoration costs.

For the year ended December 31, 2019

2 Summary of significant accounting policies (continued)

2.24 Leases (continued)

Right-of-use assets are generally depreciated over the shorter of the asset's useful life and the lease term on a straight-line basis. If the Group is reasonably certain to exercise a purchase option, the right-of-use asset is depreciated over the underlying asset's useful life. While the Group revalues its land and buildings that are presented within property and equipment, it has chosen not to do so for the right-of-use buildings held by the Group.

Payments associated with short-term leases of equipment and vehicles and all leases of low-value assets are recognised on a straight-line basis as an expense in profit or loss. Short-term leases are leases with a lease term of 12 months or less. Low-value assets comprise IT equipment and small items of office furniture.

2.25 Revenue recognition

Revenue is measured at the fair value of the consideration received or receivable, and represents amounts receivable for service rendered and pharmaceuticals sold. The Group recognizes revenue when (or as) a performance obligation is satisfied, i.e. when "control" of the services/goods underlying the particular performance obligation is transferred to customers.

Control of the services/goods is transferred over time or at a point in time.

There has been no substantial changes to the revenue recognition policies of the Group other than the changes from "risks and rewards" approach to "control" approach.

(a) Revenue from general hospital service and specialty hospital service

The Group offers outpatient and inpatient hospital services to customers. The Group recognizes revenues when such services are provided to customers. Such services are often provided with sales of pharmaceuticals. Revenue from sales of pharmaceutical is recognized when the pharmaceutical are delivered.

130

For the year ended December 31, 2019

2 Summary of significant accounting policies (continued)

2.25 Revenue recognition (continued)

(b) Revenue from medical examination service

The Group offers medical examination and renders such services at the request of its customers. The Group recognizes revenues when the examination reports are issued and passed to the local couriers if hard copy reports are required by its customers, or when the examination reports are uploaded on line and can be viewed by the customers on line if hard copy reports are not required. The Group notifies its customers when their examination reports are delivered to the local couriers or ready to be viewed and downloaded online.

For most of individual customers, fees are collected upon the completion of the medical examination while corporate customers prepay a portion of service fees upon signing of the master contract, which is recognized as contract liabilities by the Group. The Group records accounts receivables from its corporate customers when the examination reports of the employees of corporate customers have been delivered or uploaded on line but the Group has not received remaining payments from the corporate customers. All fees for services rendered are first charged against the contract liabilities until the balances are entirely exhausted before the Group starts to invoice the corporate customers.

(c) Dividend income

Dividend income is recognized when the right to receive payment is established.

2.26 Interest income

Interest income on financial assets at amortized cost and financial assets at FVOCI calculated using the effective interest method, is recognized in profit or loss as part of other income.

Interest income is presented as finance income where it is earned from financial assets that are held for cash management purposes. Any other interest income is included in other income.

Interest income is calculated by applying the effective interest rate to the gross carrying amount of a financial asset except for financial assets that subsequently become credit-impaired. For credit-impaired financial assets the effective interest rate is applied to the net carrying amount of the financial asset (after deduction of the loss allowance).



For the year ended December 31, 2019

2 Summary of significant accounting policies (continued)

2.27 Government grants

Grants from the government are recognized at their fair value where there is a reasonable assurance that the grant will be received and the Group will comply with all the attached conditions.

Government grants relating to costs are deferred and recognized in the consolidated statement of profit or loss over the period necessary to match them with the costs that they are intended to compensate.

Government grants relating to assets are included in non-current liabilities as deferred income and are credited to the consolidated statement of profit or loss on a straight-line basis over the expected useful lives of the related asset.

2.28 Dividend distribution

Dividend distribution to the Company's shareholders is recognized as a liability in the Group's consolidated financial statements in the period in which the dividends are approved by the Company's shareholders or directors, where appropriate.

2.29 Earnings per share

(a) Basic earnings per share

Basic earnings per share is calculated by dividing:

- the profit attributable to owners of the company, excluding any costs of servicing equity other than ordinary shares
- by the weighted average number of ordinary shares outstanding during the financial year, adjusted for bonus elements in ordinary shares issued during the year and excluding treasury shares.

(b) Diluted earnings per share

Diluted earnings per share adjusts the figures used in the determination of basic earnings per share to take into account:

- the after-income tax effect of interest and other financing costs associated with dilutive potential ordinary shares, and
- the weighted average number of additional ordinary shares that would have been outstanding assuming the conversion of all dilutive potential ordinary shares.

For the year ended December 31, 2019

3 Financial risk management

3.1 Financial risk factors

The Group's activities expose it to a variety of financial risks: market risk (including currency risk, cash flow and fair value interest rate risk), credit risk and liquidity risk. The Group's overall risk management policy focuses on the unpredictability of financial markets and seeks to minimize potential adverse effects on the Group's financial performance.

(a) Market risk

(i) Foreign exchange risk

The Group is engaged in the provision of general hospital service, specialty hospital services and medical examination services in the PRC with almost all transactions denominated in RMB. In addition, the majority of the Group's assets and liabilities are denominated in RMB. Accordingly, the Group is not exposed to significant foreign currency risk, except for the bank deposits from the Company's initial public offering, which are denominated in Hong Kong Dollar ("**HKD**"), and the bank deposits denominated in USD and EURO.

The Group currently does not have a foreign currency hedging policy. However, management closely monitors foreign exchange exposure and will consider hedging significant foreign currency exposure should the need arise.

At December 31, 2019, if RMB had weakened/strengthened by 5% against the HKD with all other variables held constant, post-tax profit for the year would have been RMB202,000(2018: RMB60,706) higher/lower, mainly as a result of foreign exchange gains/losses on translation of cash in bank.

At December 31, 2019, if RMB had weakened/strengthened by 5% against USD with all other variables held constant, post-tax profit for the year would have been RMB19,953,000(2018: RMB19,915,000) higher/lower, mainly as a result of foreign exchange gains/losses on translation of cash in bank.



For the year ended December 31, 2019

3 Financial risk management (continued)

3.1 Financial risk factors (continued)

(a) Market risk (continued)

(ii) Cash flow and fair value interest rate risk

The Group's exposure to changes in interest rates is mainly attributable to its borrowings from banks and other non-bank finance institutions.

Borrowings obtained at variable rates expose the Group to cash flow interest rate risk. Borrowings obtained at fixed rates expose the Group to fair value interest rate risk. The Group does not hedge its cash flow and fair value interest rate risk. The interest rates and terms of repayments of borrowings are disclosed in Note 22.

As at December 31, 2018 and 2019 if interest rates had risen/fallen by 50 basis points with all other variables held constant, the Group's net results for the year would have changed mainly as a result of higher/lower interest expenses on floating rate borrowings. Details of changes are as follows:

	Year ended December 31,		
	2019 2		
	RMB'000	RMB'000	
Net results increase/(decrease)			
 risen 50 basis points 	(3,026)	(2,840)	
 fallen 50 basis points 	3,026	2,840	

(b) Credit risk

The Group's credit risk arises from cash and cash equivalents, trade receivables and other receivables, amounts due from related parties and deposits for long-term leases. The credit risk of hospital segment is from the recoverability of trade receivables and other receivables. The credit risk of medical examination segment is from the length of the overdue period of trade receivables and other receivables by corporate customers. The objective of the Group's measures to manage credit risk is to control potential exposure to recoverability problem.

Cash and cash equivalents were deposited in the major financial institutions, which the directors believe are of high credit quality.

For the year ended December 31, 2019

3 Financial risk management (continued)

3.1 Financial risk factors (continued)

(b) Credit risk (continued)

The Group established policies in place to ensure that the Group assesses the credit worthiness and financial strength of its customers as well as considering prior dealing history with the customers and volume of sales. Management makes periodic assessment on the recoverability of trade receivables and other receivables based on historical payment records, the length of the overdue period, the financial strength of the debtors and whether there are any trade disputes with the debtors.

Impairment of financial assets

The Group has below financial assets that are subject to the expected credit loss model.

- Trade receivables and other receivables
- Amounts due from related parties
- Deposit for long-term lease

While cash and cash equivalents are also subject to the impairment requirements of HKFRS 9, the identified impairment loss was immaterial.

(i) Trade receivables

The Group applies the HKFRS 9 simplified approach to measuring expected credit losses which uses a lifetime expected loss allowance for all trade receivables.

To measure the expected credit losses, trade receivables have been grouped based on shared credit risk characteristics and the invoice date.

The expected loss rates are based on historical credit losses experienced which are adjusted to reflect current and forward-looking information on macroeconomic factors affecting the ability of the customers to settle the receivables. The Group has identified the inflation rate and other factors in PRC and accordingly adjusts the historical loss rates based on expected changes in these factors.



For the year ended December 31, 2019

3 Financial risk management (continued)

3.1 Financial risk factors (continued)

(b) Credit risk (continued)

(i) Trade receivables (continued)

On that basis, the loss allowance as at December 31, 2019 and December 31, 2018 was determined as follows for trade receivables:

			Aging				
		Up to	6 months	1 to	2 to	Over	
As at December 31,	2019	6 months	to 1 year	2 years	3 years	3 years	Total
Medical examination	Trade receivables carrying amount	198,516	17,449	11,243	3,800	3,298	
	Expected loss rate	2.8%	10.5%	29.2%	79.4%	100.0%	
	Provision for impairment of trade						
	receivables	(5,558)	(1,832)	(3,283)	(3,018)	(3,298)	(16,989)
General hospital	Trade receivables carrying amount	62,227	_	_	_	_	
- social insurance	Expected loss rate	1.6%	-	-	-	_	
	Provision for impairment of trade						
	receivables	(1,002)	-	-	-	_	(1,002)
General hospital &	Trade receivables carrying amount	11,480	120	32	_	12	
Specialty hospital	Expected loss rate	0.9%	6.5%	100.0%	-	100.0%	
 non-social 	Provision for impairment of trade						
insurance	receivables	(107)	(8)	(32)	_	(12)	(159)
Total provision for imp	airment of trade receivables						(18,150)

136

For the year ended December 31, 2019

3 Financial risk management (continued)

3.1 Financial risk factors (continued)

(b) Credit risk (continued)

(i) Trade receivables (continued)

				Agir	ng		
		Up to	6 months	1 to	2 to	Over	
As at December 31, 2018		6 months	to 1 year	2 years	3 years	3 years	Total
Medical examination	Trade receivables carrying amount	173,617	41,272	22,225	2,457	1,983	
	Expected loss rate	2.7%	9.9%	30.5%	80.7%	100%	
	Provision for impairment of trade						
	receivables	(4,686)	(4,086)	(6,779)	(1,982)	(1,983)	(19,516
General hospital	Trade receivables carrying amount	43,778	_	_	_	_	
- social insurance	Expected loss rate	2.1%	_	_	_	_	
	Provision for impairment of trade						
	receivables	(909)	-	_	_	_	(909
General hospital &	Trade receivables carrying amount	3,883	18	33	3	149	
Specialty hospital	Expected loss rate	2.1%	5.6%	100%	100%	100%	
 non-social 	Provision for impairment of trade						
insurance	receivables	(80)	(1)	(33)	(3)	(149)	(266
Total provision for imp	airment of trade receivables						(20,69

For the year ended December 31, 2019

3 Financial risk management (continued)

3.1 Financial risk factors (continued)

(b) Credit risk (continued)

(i) Trade receivables (continued)

The loss allowances for trade receivables as at December 31, 2019 and December 31, 2018 reconcile to the opening loss allowances as follows:

	Year ended [December 31,
	2019	2018
	RMB'000	RMB'000
Opening loss allowance as at January 1	20,691	12,503
(Decrease)/increase in trade receivable loss		
allowance recognized in profit or loss		
during the year	(2,131)	8,859
Receivables written off during the year as		
uncollectible	(410)	(671)
Closing loss allowance at December 31	18,150	20,691

Trade receivables are written off when there is no reasonable expectation of recovery. Indicators that there is no reasonable expectation of recovery include, amongst others, the failure of a debtor to engage in a repayment plan with the Group, and a failure to make contractual payments for a period of greater than 3 years for medical examination business and 1 year for hospital business since invoice date.

Impairment losses on trade receivables are presented as net impairment losses within operating profit. Subsequent recoveries of amounts previously written off are credited against the same line item.

(ii) Other financial assets at amortized cost

Other financial assets at amortized cost include amount due from related parties, deposits for long term leases and other receivables.

The identified impairment loss of other financial assets at amortized cost were immaterial.

For the year ended December 31, 2019

3 Financial risk management (continued)

3.1 Financial risk factors (continued)

(b) Credit risk (continued)

(iii) Net impairment losses on financial assets recognized in profit or loss

During the year, the following (gains)/losses were recognized in profit or loss in relation to impaired financial assets:

	Year ended December 31,		
	2019	2018	
	RMB'000	RMB'000	
Impairment losses			
- movement in loss allowance for trade receivables	-	8,859	
- movement in loss allowance for other receivables	_	117	
Reversal of previous impairment losses	(2,131)	_	
Net impairment losses on financial assets	(2,131)	8,976	

(iv) Financial assets at fair value through profit or loss

The entity is also exposed to credit risk in relation to debt investments that are measured at fair value through profit or loss. The maximum exposure at the end of the reporting period is the carrying amount of these investments RMB4,500,000 (2018: RMB3,000,000).



For the year ended December 31, 2019

3 Financial risk management (continued)

3.1 Financial risk factors (continued)

(c) Liquidity risk

Group finance monitors rolling forecasts of the Group's liquidity requirements to ensure it has sufficient cash to meet operational needs while maintaining sufficient headroom on its undrawn committed borrowing facilities at all times so that the Group does not breach borrowing limits or covenants (where applicable) on any of its borrowing facilities. The Group expected to fund the future cash flow needs through internally generated cash flows from operations, borrowings from financial institutions and issuing debt instruments and capital injection from shareholders, as necessary.

The table below analyzes the Group's financial liabilities that will be settled on a net basis into relevant maturity grouping based on the remaining period at the balance sheet to the contractual maturity date. The amounts disclosed in the table are the contractual undiscounted cash flows.

	Less than 1 year RMB'000	Between 1 and 2 years RMB'000	Between 2 and 5 years RMB'000	More than 5 years RMB'000	Total RMB'000
As at December 31, 2019					
Borrowings, including interest	680,354	40,587	179,990	60,959	961,890
Lease liabilities	283,607	285,077	723,820	992,092	2,284,596
Amounts due to related parties	1,500	-	_	_	1,500
Other financial liabilities	_	-	163,682	_	163,682
Trade and other payables	515,540	-	-	_	515,540
	1,481,001	325,664	1,067,492	1,053,051	3,927,208
As at December 31, 2018					
Borrowings, including interest	633,575	18,757	91,867	39,231	783,430
Other long-term liabilities	3,796	4,890	38,062	56,578	103,326
Amounts due to related parties	3,530	_	_	_	3,530
Other financial liabilities	_	_	163,682	_	163,682
Trade and other payables	463,383	_	_	_	463,383
	1,104,284	23,647	293,611	95,809	1,517,351

The interest on borrowings is calculated based on borrowings held as at December 31, 2018 and 2019, respectively. Floating-rate interests are estimated using the current interest rate as at December 31, 2018 and 2019, respectively. Balance due within 12 months equal their carrying balances as the impact of discounting is not significant.

For the year ended December 31, 2019

3 Financial risk management (continued)

3.2 Capital management

The Group's objectives when managing capital are to safeguard the Group's ability to continue as a going concern in order to provide returns for shareholders and benefits for other stakeholders and to maintain an optimal capital structure to reduce the cost of capital.

In order to maintain or adjust the capital structure, the Group may adjust the amount of dividends paid to shareholders, return capital to shareholders, issue new shares or sell assets to reduce debt.

Consistent with others in the industry, the Group monitors capital on the basis of the gearing ratio. This ratio is calculated as net cash divided by total capital. Net cash is calculated as total borrowings (including "current and non-current borrowings", "lease liabilities" as shown in the consolidated balance sheet) less cash and cash equivalents. Total capital is calculated as "equity" as shown in the consolidated balance sheet plus net cash.

	As at December 31,		
	2019	2018	
	RMB'000	RMB'000	
Total borrowings and lease liabilities (Note 22, 25)	2,599,850	738,237	
Less: Cash and cash equivalents (Note 16)	(329,551)	(495,407)	
Net liability	2,270,299	242,830	
Total equity	562,936	707,062	
Total capital	2,833,235	949,892	
Gearing ratio (%)	80.13%	25.56%	

The gearing ratios at December 31, 2019 and 2018 are as follows:

For comparison of results without taking into account of the adoption of HKFRS 16, the Group's gearing ratio would be 51.86% The increase in gearing ratio mainly resulted from the Group's use of its internal funding and the increase of bank borrowings for the construction and operation of new medical centers and specialty hospitals, and the expansion project of Nantong Rich Hospital Phase II.



For the year ended December 31, 2019

4 Fair value estimation

The table below analyses financial instruments carried at fair value, by valuation method. The different levels have been defined as follows:

- Quoted prices (unadjusted) in active markets for identical assets or liabilities (level 1).
- Inputs other than quoted prices included within level 1 that are observable for the asset or liability, either directly (that is, as prices) or indirectly (that is, derived from prices) (level 2).
- Inputs for the asset or liability that are not based on observable market data (that is, unobservable inputs) (level 3).

The following table presents the Group's assets that are measured at fair value at December 31, 2019.

	Level 1 RMB'000	Level 2 RMB'000	Level 3 RMB'000	Total RMB'000
Assets				
Financial assets at fair value through profit or loss	_	_	4,500	4,500

(a) Financial instruments in level 1

The fair value of financial instruments traded in active markets is based on quoted market prices at the balance sheet date. A market is regarded as active if quoted prices are readily and regularly available from an exchange, dealer, broker, industry group, pricing service, or regulatory agency, and those prices represent actual and regularly occurring market transactions on an arm's length basis. These instruments are included in level 1.

(b) Financial instruments in level 2

The fair value of financial instruments that are not traded in an active market (for example, over-the-counter derivatives) is determined by using valuation techniques. These valuation techniques maximise the use of observable market data where it is available and rely as little as possible on entity specific estimates. If all significant inputs required to fair value an instrument are observable, the instrument is included in level 2.

(c) Financial instruments in level 3

If one or more of the significant inputs is not based on observable market data, the instrument is included in level 3. This is the case for unlisted equity securities.

As at December 31, 2019, the fair value of financial assets at fair value through profit or loss is approximately equal to their carrying amount.

For the year ended December 31, 2019

5 Critical accounting estimates and judgements

Estimates and judgements are continually evaluated and are based on historical experience and other factors, including expectations of future events that are believed to be reasonable under the circumstances.

The Group makes estimates and assumptions concerning the future. The resulting accounting estimates will, by definition, seldom equal the related actual results. The estimates and assumptions that have a significant risk of causing a material adjustment to the carrying amounts of assets and liabilities within the next financial year are addressed below.

(a) Estimated useful lives and residual values of property and equipment

The Group's management determines the estimated useful lives, residual values and related depreciation charges for the Group's property and equipment. This estimate is based on the historical experience of the actual useful lives of property and equipment of similar nature and functions. Management will revise the depreciation charges where useful lives are different to that of previously estimated, or it will write-off or write-down technically obsolete or non-strategic assets that have been abandoned or sold. Actual economic lives may differ from estimated useful lives and actual residual values may differ from estimated residual values. Periodic review could result in a change in depreciable lives and residual values and therefore depreciation expense in future periods.

(b) Current and deferred income tax

The Group is subject to income taxes in numerous jurisdictions. Significant judgement is required in determining the provision for income taxes in each of these jurisdictions. There are transactions and calculations during the ordinary course of business for which the ultimate tax determination is uncertain. Where the final tax outcome of these matters are different from the amounts that were initially recorded, such differences will impact the income tax and deferred income tax provisions in the period in which such determination is made.

Deferred income tax assets relating to certain temporary differences and tax losses are recognized when management considers it is probable that future taxable profits will be available against which the temporary differences or tax losses can be utilized. When the expectation is different from the original estimate, such differences will impact the recognition of deferred income tax assets and taxation charges in the period in which such estimate is changed.

(c) Impairment of trade receivables

The loss allowances for financial assets are based on assumptions about risk of default and expected loss rates. The Group uses judgement in making these assumptions and selecting the inputs to the impairment calculation, based on the Group's past history, existing market conditions as well as forward looking estimates at the end of each reporting period. The expected loss rate was determined and disclosed in Note 3.1(b).

For the year ended December 31, 2019

5 Critical accounting estimates and judgements (continued)

(d) Provision for medical dispute

The Group may be subject to legal proceedings and claims that arise in the ordinary course of business, which primarily include medical dispute claims brought by the patients. Provision for medical dispute claims is made based on the status of potential and active claims outstanding at the end of each reporting period, and take into consideration the assessment and analysis of external lawyer and the total claim exposure. Where it is not probable that an outflow of economic benefits will be required, or the amount cannot be estimated reliably, the obligation is disclosed as a contingent liability, unless the probability of outflow of economic benefits is remote.

Based on the assessment, the management believes that no material claims exposure or outstanding litigation on the medical dispute claim existed at the end of each reporting period and accordingly no additional provision was made. The situation is closely monitored by the management and provision will be made as appropriate. Where the actual claims are greater than expected, a material dispute claim expense may arise, which would be recognized in statement of profit or loss for the period in which such a claim takes place.

(e) Impairment of property and equipment and right-of-use assets

The Group assesses and analyzes whether property and equipment and right-of-use assets would impair on each balance sheet date. When the carrying value of an asset or a group of assets exceeds the recoverable amount (the higher of the net amount of fair value less cost of disposal and the present value of estimated future cash flow), it indicates that an impairment has occurred. The net amount of fair value less cost of disposal is determined by reference to the agreed sales price or the observable market price of similar assets in arm's length transactions, less incremental costs that are directly attributable to the disposal of the asset. During the estimation of the present value of future cash flow, the management needs to estimate the future cash flow of the asset or group of assets, and select an appropriate discount rate to determine the present value of the future cash flow.

No impairment charge is provided in current year.

For the year ended December 31, 2019

6 Segment information

Management has determined the operating segments based on the information reviewed by the CODM for the purpose of corporate planning, allocating resources and assessing performance.

Management considers the business from a business perspective, and assesses the performance of the business segment based on segment profit without allocation of administrative expenses, interest income, interest expenses, other finance expense and income tax expense.

The amounts provided to management with respect to total assets and total liabilities are measured consistent with that of the financial statements. These assets are allocated based on the operation of segments. Certain assets and liabilities related to some companies with corporate function are not allocated into segments. Elimination of revenue are mainly inter-segment service charges, including RMB21,197,000 related to general hospital business and RMB518,000 related to medical examination business.

The Group manages its business by three operating segments based on their services, which is consistent with the way in which information is reported internally to the Group's CODM for the purpose of resources allocation and performance assessment:

(a) General Hospital

The business of this segment is in Nantong, a city of Jiangsu Province. Revenue from this segment is derived from general hospital services provided by Nantong Rich Hospital Co., Ltd. ("**Nantong Rich Hospital**"), and hemodialysis services provided by Nantong Rich Hemodialysis Center Co., Ltd.

(b) Medical Examination Centers

The business of this segment is in Shanghai City, Jiangsu Province and other provinces in China. Revenue from this segment is derived from medical examination services and clinic services.

(c) Specialty Hospitals

The business of this segment is in Shanghai City and Jiangsu Province. Revenue from this segment is to be derived from specialty hospital services and maternal and child nursing services.

The following table presents revenue and profit information regarding the Group's operation segments for the year ended December 31, 2019 and 2018, and the segment assets and liabilities at the respective balance sheet dates.

Sales between segments are carried out at arm's length and are eliminated on consolidation. The revenue from external parties is measured in the same way as in the statement of profit or loss.

2019 Annual Report (145

For the year ended December 31, 2019

6 Segment information (continued)

	General Hospital RMB'000	Medical Examination Centers RMB'000	Specialty Hospital RMB'000	Unallocated RMB'000	Elimination RMB'000	Total RMB'000
For the year ended December 31, 2019						
Revenue	522,384	1,170,496	55,041	_	(21,715)	1,726,206
Segment profit/(loss)	146,250	236,139	(126,117)	(7,091)	(2,774)	246,407
Administrative expenses						(305,449)
Net impairment reversals on financial assets						2,131
Interest income						11,989
Interest expenses						(159,351)
Net exchange gains						6,354
Total loss before income tax						(168,248)
Income tax expense						(2,250)

Loss for the year

(170,498)

	General Hospital RMB'000	Medical Examination Centers RMB'000	Specialty Hospital RMB'000	Unallocated RMB'000	Elimination RMB'000	Total RMB'000
As at December 31, 2019						
Segment assets	1,245,870	3,415,155	830,397	859,934	(2,280,779)	4,070,577
Segment liabilities	740,765	3,115,817	843,248	113,615	(1,305,804)	3,507,641
Other information Additions to property and equipment, right-of-use assets and intangible						
assets Depreciation and amortization	129,068 21,585	420,994 271,871	18,345 61,466		_	568,407 354,922

For the year ended December 31, 2019

6 Segment information (continued)

	General Hospital RMB'000	Medical Examination Centers RMB'000	Specialty Hospital RMB'000	Unallocated RMB'000	Elimination RMB'000	Total RMB'000
For the year ended December 31, 2018						
Revenue	389,923	989,114	10,714	2,647	(18,462)	1,373,936
Segment profit/(loss)	91,461	176,780	(108,714)	(49)	1,711	161,189
Administrative expenses Net impairment losses on						(328,917)
financial assets						(8,976)
Interest income						12,240
Interest expenses						(42,000)
Net exchange gains						18,683
Total loss before income tax						(175,747)
Income tax credit						39,470

Loss for the year

(136,277)

	General Hospital RMB'000	Medical Examination Centers RMB'000	Specialty Hospital RMB'000	Unallocated RMB'000	Elimination RMB'000	Total RMB'000
As at December 31, 2018						
Segment assets	817,296	1,785,080	450,644	788,570	(1,478,914)	2,362,676
Segment liabilities	359,363	1,500,726	363,141	65,050	(632,666)	1,655,614
Other information						
Additions to property and equipment, land use rights						
and intangible assets	75,668	179,368	133,538	6,588	_	395,162
Depreciation and amortization	14,310	88,912	23,831	-	-	127,053

Segment depreciation for the year ended December 31, 2019, and segment assets and liabilities as at December 31, 2019 were all increased as a result of the adoption of HKFRS 16, refer to Note 2.1 for details.

Comparative segment information has not been restated. As a consequence, the segment information disclosed for the items noted above is not entirely comparable to the information disclosed for the 2018 reporting period.

For the year ended December 31, 2019

7 Property and equipment

		Medical	General	Leasehold		Construction	
	Buildings	equipment	equipment	improvements	Others	in progress	Total
	RMB'000	RMB'000	RMB'000	RMB'000	RMB'000	RMB'000	RMB'000
At December 31, 2017							
Cost	253,910	328,763	56,329	390,856	7,930	174,682	1,212,470
Accumulated depreciation	(53,411)	(183,211)	(31,839)		(5,238)		(434,137)
Net book amount	200,499	145,552	24,490	230,418	2,692	174,682	778,333
Veer ended December 21, 2019							
Year ended December 31, 2018 Opening net book amount	200,499	145,552	24,490	230,418	2,692	174,682	778,333
Additions	200,499 966	72,405	24,490	200,410	3,261	295,780	394,142
Acquisition of a subsidiary	- 300	246	430	_	- 0,201	230,100	676
Transfers	_	68,705	_	211,031	_	(281,436)	(1,700)
Disposals (Note 37(b))	_	(272)	(157)	,	_	(201) 100)	(429)
Depreciation (Note 32)	(6,212)	(44,328)	(9,619)		(479)	_	(122,110)
Closing net book amount	195,253	242,308	36,874	379,977	5,474	189,026	1,048,912
At December 31, 2018							
Cost	254,876	466,023	77,868	594,640	11,191	189,026	1,593,624
Accumulated depreciation	(59,623)	(223,715)	(40,994)	,	(5,717)		(544,712)
Net book amount	195,253	242,308	36,874	379,977	5,474	189,026	1,048,912
Closing net book amount,							
at December 31, 2018	195,253	242,308	36,874	379,977	5,474	189,026	1,048,912
Adoption of HKFRS 16	-	(17,618)	-	-	-	(5,600)	(23,218)
Opening net book amount,							
at January 1, 2019	195,253	224,690	36,874	379,977	5,474	183,426	1,025,694

For the year ended December 31, 2019

7 Property and equipment (continued)

	Buildings	Medical equipment		Leasehold improvements	Others	Construction in progress	Total
	RMB'000	RMB'000	RMB'000	RMB'000	RMB'000	RMB'000	RMB'000
At January 1, 2019							
Cost	254,876	448,405	77,868	594,640	11,191	183,426	1,570,406
Accumulated depreciation	(59,623)	(223,715)	(40,994)	(214,663)	(5,717)	-	(544,712)
Net book amount	195,253	224,690	36,874	379,977	5,474	183,426	1,025,694
Year ended December 31, 2019							
Opening net book amount	195,253	224,690	36,874	379,977	5,474	183,426	1,025,694
Additions	539	-	10,002	-	519	276,763	287,823
Transfers	-	101,345	-	159,264	-	(263,030)	(2,421)
Disposal of a subsidiary	-	-	(42)	-	-	(79)	(121)
Disposals (Note 37(b))	-	(152)	(244)	-	-	-	(396)
Depreciation (Note 32)	(7,229)	(58,593)	(12,136)	(71,443)	(710)	-	(150,111)
Closing net book amount	188,563	267,290	34,454	467,798	5,283	197,080	1,160,468
At December 31, 2019							
Cost	255,415	532,180	85,532	744,628	11,710	197,080	1,826,545
Accumulated depreciation	(66,852)	(264,890)	(51,078)	(276,830)	(6,427)	-	(666,077)
Net book amount	188,563	267,290	34,454	467,798	5,283	197,080	1,160,468

2019 Annual Report < 149

For the year ended December 31, 2019

7 Property and equipment (continued)

(a) Depreciation of property and equipment has been charged to the consolidated statement of profit or loss as follows:

	Year ended De	Year ended December 31,		
	2019	2018		
	RMB'000	RMB'000		
Cost of sales	132,536	100,513		
Administrative expenses	17,575	21,597		
	150,111	122,110		

(b) Leased assets - 2018

As at December 31, 2018, equipment included the following amounts where the group is a lessee under finance leases:

Leased equipment

	As at December 31,			
	2019	2018		
	RMB'000	RMB'000		
Cost	-	23,218		
Accumulated depreciation	-	-		
Net book amount	-	23,218		

From 2019 leased assets are presented as a separate line item in the balance sheet, Note 8. Refer to Note 2.1 for details about the changes in accounting policy.

 As at December 31, 2019, buildings with a total carrying amount of RMB74,851,000 (December 31, 2018: RMB77,897,000) were pledged for the Group's borrowings (Note 22).

For the year ended December 31, 2019

8 Right-of-use assets

	As at December 31,		
	2019	2018	
	RMB'000	RMB'000	
Properties	1,479,170	_	
Equipment	72,403	_	
Land use rights	3,198	_	
Net book amount	1,554,771	_	

	Properties RMB'000	Equipment RMB'000	Land use rights (a) RMB'000	Total RMB'000
As at January 1, 2019 Cost	1,448,675	23,218	4,698	1,476,591
Accumulated depreciation	1,440,075	23,218	4,098	(1,400)
			(1,400)	(1,400)
Net book amount	1,448,675	23,218	3,298	1,475,191
Year ended December 31, 2019				
Opening net book amount	1,448,675	23,218	3,298	1,475,191
Additions	224,240	55,320	_	279,560
Depreciation (Note 32)	(193,745)	(6,135)	(100)	(199,980)
Closing net book amount	1,479,170	72,403	3,198	1,554,771
As at December 31, 2019				
Cost	1,672,915	78,538	4,698	1,756,151
Accumulated depreciation	(193,745)	(6,135)	(1,500)	(201,380)
Net book amount	1,479,170	72,403	3,198	1,554,771

(a) The land use rights are reclassified into right-of-use assets upon the adoption of HKFRS 16 on January 1, 2019.

For the year ended December 31, 2019

9 Intangible assets

	Computer		
	software	Goodwill	Total
	RMB'000	RMB'000	RMB'000
At 1			
At January 1, 2018	04.011		04.011
Cost	24,011	_	24,011
Accumulated amortization	(6,483)		(6,483)
Net book amount	17,528	-	17,528
Year ended December 31, 2018			
Opening net book amount	17,528	_	17,528
Additions	1,020	_	1,020
Transfer from construction in progress	1,700	_	1,700
Acquisition of a subsidiary		7,447	7,447
Amortization (Note 32)	(4,843)		(4,843)
Impairment	(1,010)	(7,447)	(7,447)
Closing net book amount	15,405	_	15,405
At December 31, 2018			
Cost	26,731	7,447	34,178
Accumulated amortization	(11,326)	_	(11,326)
Impairment	_	(7,447)	(7,447)
Net book amount	15,405	-	15,405
Year ended December 31, 2019			
Opening net book amount	15,405	_	15,405
Transfer from construction in progress	2,421	_	2,421
Additions	1,024	_	1,024
Amortization (Note 32)	(4,831)	_	(4,831)
Closing net book amount	14,019	_	14,019
	,		,0 70
At December 31, 2019			
Cost	30,176	7,447	37,623
Accumulated amortization	(16,157)	_	(16,157)
Impairment		(7,447)	(7,447)
Net book amount	14,019	_	14,019

RICI HEALTHCARE HOLDINGS LIMITED

For the year ended December 31, 2019

10 Investments accounted for using equity method

	Year ended I 2019 RMB'000	December 31, 2018 RMB'000
Opening balance Investment in Neijiang Rich Ruichuan Clinic Co., Ltd.	6,926	5,166
(內江瑞慈瑞川門診部有限公司) ("Neijiang Ruichuan") Share of results		1,863 (103)
Ending balance	7,125	6,926

The particulars of the joint venture and associate of the Group during the years, which are unlisted, are set out as follows:

	Country/date of		Equity interests As at December			Nature of
Company name	incorporation	Paid-in capital	2019 2	2018	Principal activities	relationship
Shanghai Rich Meidi Management Consulting Co., Ltd. (上海瑞慈美 邸管理諮詢有限公司) ("Shanghai Meidi") (a)	October 29, 2013, Shanghai, the PRC	RMB15,000,000	60%	60%	Investment holding	Joint Venture
Neijiang Ruichuan (b)	March 29, 2017, Sichuan, the PRC	RMB14,313,000	20%	20%	Examination service	Associate

(a) On October 29, 2013, the Group and Medical Care Service Company Inc., a company incorporated in Japan and a third party, jointly established Shanghai Meidi with a total paid-in capital of RMB10,000,000.

On August 19, 2014, Nantong Rich Meidi Elderly Care Center Co., Ltd. (南通瑞慈美邸護理院有限公司) ("Nantong Meidi") was incorporated by Shanghai Meidi as its wholly-owned subsidiary, which is principally engaged in providing high-end elderly care services.

The registered capital of Shanghai Meidi was increased from RMB10,000,000 to RMB15,000,000 upon approval by the board of directors and the local government in December 2015. The additional paid-in capital of RMB5,000,000 was subsequently injected to Shanghai Meidi by the Group and Medical Care Service Company Inc. in January 2016 in proportion to their respective equity interests.

(b) On March 29, 2017, the Group, Zhonghengji Investment Group Co., Ltd (中恒基投資集團有限公司) and Neijiang Yulinglong Property Co., Ltd (內江市玉玲瓏置業有限公司), both third parties, established Neijiang Ruichuan with a total paid-in capital of RMB14,313,000. The Group injected total RMB2,863,000 in proportion to its respective equity interests in 2017 and 2018.

As at December 31, 2019, there are no material commitments and contingent liabilities in respect of associate and joint venture.

For the year ended December 31, 2019

11 Deposits for long-term leases

The Group paid deposits for leases of certain medical examination centers and specialty hospitals, which are due over 1 year from balance sheet date and are recoverable at the end of the lease term.

12 Deferred income tax

	As at Dece	As at December 31,	
	2019	2018	
	RMB'000	RMB'000	
Deferred income tax assets:			
- to be recovered within 12 months	10,060	18,017	
 to be recovered after more than 12 months 	169,704	124,863	
	179,764	142,880	

The gross movement on the deferred income tax account is as follows:

	Year ended December 31,	
	2019	2018
	RMB'000	RMB'000
At the beginning of the year, as originally presented	142,880	81,988
Adoption of HKFRS 9	-	163
Restated opening balance at beginning of the year	142,880	82,151
Credited to the consolidated statement of profit or loss	36,884	60,729
At the end of the year	179,764	142,880

For the year ended December 31, 2019

12 Deferred income tax (continued)

Movement in deferred income tax assets for both years ended December 31, 2019 and 2018, without taking into consideration the offsetting of balance within the same tax jurisdiction, are as follows:

Deferred income tax assets	Tax losses carried forward RMB'000	Assets impairment RMB'000	Accruals and deferred income RMB'000	Share option scheme RMB'000	Others RMB'000	Total RMB'000
Restated at January 1, 2018 Credited/(charged) to the consolidated statement of	54,742	2,544	4,895	3,736	16,234	82,151
profit or loss	51,492	1,831	(546)	6,367	1,585	60,729
At December 31, 2018	106,234	4,375	4,349	10,103	17,819	142,880
At December 31, 2018 Credited/(charged) to the consolidated statement of	106,234	4,375	4,349	10,103	17,819	142,880
profit or loss	27,031	(1,556)	(172)	6,321	5,260	36,884
At December 31, 2019	133,265	2,819	4,177	16,424	23,079	179,764

Deferred income tax assets are recognized for tax loss carry-forwards to the extent that the realization of the related tax benefit through future taxable profits is probable. The Group did not recognize deferred income tax assets of RMB61,217,000 (2018: RMB26,716,000) in respect of tax losses amounting to RMB244,870,000 (2018: RMB106,862,000) as at December 31, 2019. All these tax losses will expire within five years.

13 Inventories

	As at Dec	As at December 31,		
	2019 RMB'000	2018 RMB'000		
Pharmaceuticals	28,213	18,541		
Medical and other consumables	16,170	12,776		
	44,383	31,317		
Less: Write-down to net realizable value	-	-		
	44,383	31,317		

The cost of inventories recognized as expense and included in "cost of sales" amounted to RMB283,182,000 for the year ended December 31, 2019 (2018: RMB205,864,000).

For the year ended December 31, 2019

14 Trade receivables

	As at Dece	mber 31,
	2019 RMB'000	2018 RMB'000
Trade receivables	308,177	289,418
Less: Loss allowance	(18,150)	(20,691)
	290,027	268,727

As at December 31, 2019 and 2018, the fair value of trade receivables of the Group approximated their carrying amounts, due to the short term nature.

The aging analysis of trade receivables based on the date the relevant service was rendered are as follows:

	As at December 31,	
	2019	2018
	RMB'000	RMB'000
Trade receivables		
 Up to 6 months 	272,223	221,278
- 6 months to 1 year	17,569	41,290
- 1 to 2 years	11,275	22,258
- 2 to 3 years	3,800	2,460
- Over 3 years	3,310	2,132
	308,177	289,418

Movements of loss allowance for trade receivables are as follows:

	Year ended December 31,	
	2019	2018
	RMB'000	RMB'000
At the beginning of the year, as originally presented	20,691	11,849
Adoption of HKFRS 9	-	654
Restated opening balance at beginning of the year	20,691	12,503
	· ·	
(Decrease)/increase in loss allowance	(2,131)	8,859
Receivables written off as uncollectible	(410)	(671)
At the end of the year	18,150	20,691

The carrying amounts of the Group's trade receivables are all denominated in RMB.

For the year ended December 31, 2019

15 Other receivables

	As at Decem	ber 31,
	2019	2018
	RMB'000	RMB'000
Deposits	12,903	11,319
Receivables from non-controlling interests	-	1,310
Advances to staff	4,756	4,340
Interest receivables	3,944	3,998
Others	11,695	5,962
	33,298	26,929
Less: Loss allowance	(117)	(117)
	33,181	26,812

The carrying amounts of the Group's other receivables are denominated in RMB.

As at December 31, 2019 and 2018, the carrying amounts of other receivables of the Group approximated their fair value, due to the short-term nature.

Movements of loss allowance for other receivables are as follows:

	Year ended December 31,	
	2019	2018
	RMB'000	RMB'000
At the beginning of the year	117	_
Increase in loss allowance	-	117
At the end of the year	117	117

For the year ended December 31, 2019

16 Cash and bank balances

(a) Cash and cash equivalents

	As at December 31,		
	2019	2018	
	RMB'000	RMB'000	
Cash at bank and on hand			
- Denominated in RMB	264,812	311,918	
 Denominated in USD 	60,706	164,534	
 Denominated in HKD 	4,033	1,214	
 Denominated in EUR 	-	17,107	
 Denominated in JPY 	-	634	
	329,551	495,407	

(b) Restricted cash

As at December 31, 2019, fixed deposits of USD48,500,000 (December 31, 2018: USD34,059,970) were pledged at banks for the Group's borrowings of RMB300,000,000 (Note 22).

17 Prepayments

	As at Dec	ember 31,
	2019	2018
	RMB'000	RMB'000
Non-current:		
Prepayment for equipment	55,266	17,961
Prepayment for lease contract (a)	-	1,080
	55,266	19,041
Current:		
Prepayment for consumables	9,506	10,413
Prepayment for lease (b)	-	19,838
Others	6,764	2,472
	16,270	32,723
Total prepayments	71,536	51,764

For the year ended December 31, 2019

17 Prepayments (continued)

- (a) The balance represents the prepayment for lease contract relating to Guangzhou Rich Guojin Clinic Co., Ltd. acquired by the Group on the acquisition date in 2014. The costs incurred to acquire such prepayments are amortized over the estimated useful lives of 62 months. Amortization amounting to RMB1,080,000 for the year ended December 31, 2019 (2018: RMB1,080,000) have been charged to cost of sales in the consolidated statements of profit or loss.
- (b) The prepayment for lease was reclassified to right-of-use assets upon the adoption of HKFRS 16 on January 1, 2019.

18 Share capital

Ordinary shares, issued and fully paid:

	Number of ordinary shares	Share capital RMB'000
As at January 1, 2019 Buy-back of ordinary shares	1,592,079,000 (1,755,000)	1,066 (1)
As at December 31, 2019	1,590,324,000	1,065

In 2019, the Company bought back 1,755,000 ordinary shares from open market, which were cancelled in July 2019.



For the year ended December 31, 2019

19 Share-based payments

(a) The Group approved and launched a share option scheme on September 19, 2016. Pursuant to the share option scheme, two directors and one employee were granted the share options to subscribe for up to 47,710,500 shares of the Company. The share options will vest in four tranches at the third, the fourth, the fifth and the sixth anniversaries of the offer date and will only become exercisable from the respective vesting dates up to the tenth anniversary of the offer date. The subscription price payable upon the exercise of any share option is fixed at HKD1.60.

As at December 31, 2019, 47,710,500 outstanding options were not exercisable as they have not yet been vested. These options with an exercise price of HKD1.60 per share upon vesting will be expired on September 19, 2026.

The fair value of the options granted determined using the binomial tree model for option value was HKD65,573,946, which was subject to a number of assumptions and with regard to the limitation of the model. The options have been divided into four tranches according to different vesting periods.

(b) Another share option scheme was conditionally approved and adopted pursuant to a resolution of the share option scheme, the board shall be entitled at any time within ten years after September 19, 2016 to offer to grant to any non-executive director or independent non-executive director of the Company or any eligible employees of the Company as the board may in its absolute discretion select, and subject to such conditions as the board may think fit, an option to subscribe for such number of shares as the board may determine at the subscription price. One director and ten employees were granted the share options to subscribe for up to 79,517,500 shares of the Company on November 24, 2017. The share options will vest in four tranches at the third, the fourth, the fifth and the sixth anniversaries of the offer date and will only become exercisable from the respective vesting dates up to the tenth anniversary of the offer date. The subscription price payable upon the exercise of the share options is fixed at HKD2.42.

As at December 31, 2019, 75,317,500 outstanding options were not exercisable as they have not yet been vested (December 31, 2018: 75,317,500). These options with an exercise price of HK\$2.42 per share upon vesting will be expired on November 24, 2027.

The fair value of the options granted determined using Black-Scholes model for option value was HKD82,096,075, which was subject to a number of assumptions and with regard to the limitation of the model. The options have been divided into four tranches according to different vesting periods.

All available stock prices since Listing were considered to calculate volatility which is one of significant input to the valuation model. See Note 33 for the total expense recognized in the consolidated statement of profit or loss for share options granted to the selected directors and employees.

For the year ended December 31, 2019

20 Reserves

	Share premium RMB'000	Merger and capital reserves RMB'000	Statutory reserves and other reserves (a) RMB'000	Share option scheme RMB'000	Accumulated losses RMB'000	Total RMB'000
At December 31, 2017, as originally presented Change in accounting policy	717,007 —	51,731 —	180,390 —	15,079 —	(63,026) (491)	901,181 (491)
Restated balance at January 1, 2018 Loss for the year Appropriation to statutory reserves (b) Share option scheme (Note 19) Change in ownership interest in subsidiaries without loss of control Other transaction with non-controlling interests	717,007 	51,731 — — (125,725) (52,493)	180,390 — 3,390 — —	15,079 — 24,799 — 	(63,517) (53,836) (3,390) — —	900,690 (53,836) (125,725) (52,493)
At December 31, 2018	717,007	(126,487)	183,780	39,878	(120,743)	693,435
At December 31, 2018 Loss for the year Appropriation to statutory reserves (b) Share option scheme (Note 19) Change in ownership interest in subsidiaries without loss of control (Note 40) Buy-back of ordinary shares (c)	717,007 	(126,487) (5,021) 	183,780 	39,878 — 25,634 — 	(120,743) (69,163) (6,427) –	693,435 (69,163) - 25,634 (5,021) (1,715)
At December 31, 2019	715,292	(131,508)	190,207	65,512	(196,333)	643,170

- (a) Statutory reserves and other reserves included the retained earnings of Nantong Rich Hospital as at June 30, 2014 amounted to RMB138,950,000 when Nantong Rich Hospital ceased to be a "not-for-profit medical organization". It is non-distributable and shall be used for the hospital's future development according to the requirements of local authorities.
- (b) In accordance with the Company Law of the PRC and the articles of association of the PRC subsidiaries, these subsidiaries registered in the PRC shall appropriate 10% of its annual statutory profit (after offsetting any prior years' losses) to the statutory surplus reserve ("SSR") account. When the balance of SSR reaches 50% of the registered capital/share capital of these subsidiaries, any further appropriation is optional. The SSR can be utilized to offset prior years' losses or to increase paid-in capital.
- (c) In 2019 the Company bought back and cancelled 1,755,000 ordinary shares at price ranged from HK\$1.036 to HK\$1.28 per share from market and the total amount paid to acquire the shares was RMB1,716,000.

For the year ended December 31, 2019

21 Non-controlling interests

	Non-controlling interests
	RMB'000
As at December 31, 2018	12.561
Loss for the year	(101,335)
Capital contributions by non-controlling interests of subsidiaries (a)	3,000
Disposal of equity share of a subsidiary to non-controlling interest (Note 41)	(546)
Changes in ownership interests in subsidiaries without change of control (Note 40)	5,021

(a) Capital contributions by non-controlling interests of subsidiaries

December 31, 2019 RMB'000
RMB'000
1,500
1,500

(b) As described in Note 41, the Group disposed 45% equity interests in Sichuan Rich Medical Clinic of science and technology Co., Ltd ("Sichuan Medical") during the year. The net assets attributable to non-controlling interests at disposal date was RMB546,000.

For the year ended December 31, 2019

21 Non-controlling interests (continued)

(c) Subsidiaries that has non-controlling interests that are material to the Group

Set out below is summarised financial information for each subsidiary that has non-controlling interests that are material to the Group. The amounts disclosed for each subsidiary are before inter-company eliminations.

	Gynecology & Pediatric Hospital Co., Ltd. ("Rici Shuixian")		Changzhou Rich Obstetrics & Gynecology Hospital Co., Ltd. ("Changzhou Hospital")		
Summarised balance sheet	Dec 31, 2019 RMB'000	Dec 31, 2018 RMB'000	Dec 31, 2019 RMB'000	Dec 31, 2018 RMB'000	
Current assets	74,411	43,118	15,367	16,285	
Current liabilities	(102,525)	(18,015)	(169,358)	(100,996)	
Net current (liabilities)/assets	(28,114)	25,103	(153,991)	(84,711)	
Non-current assets	326,445	102,535	243,817	166,942	
Non-current liabilities	(231,766)	(17,015)	(186,036)	(121,859)	
Net non-current assets	94,679	85,520	57,781	45,083	
Net assets/(liabilities)	66,565	110,623	(96,210)	(39,628)	
Accumulated non-controlling interests	(5,905)	12,336	(49,152)	(20,511)	
Summarised statement of	Rici Sł	nuixian	Changzho	u Hospital	
comprehensive income	2019	2018	2019	2018	
	RMB'000	RMB'000	RMB'000	RMB'000	
Revenue Loss for the year	12,462 (44,060)	462 (30,581)	16,756 (56,582)	3,716 (65,790)	
Other comprehensive income, or losses	_	_	_	_	
Total comprehensive loss	(44,060)	(30,581)	(56,582)	(65,790)	
Loss allocated to non-controlling interests	(18,241)	(12,940)	(28,641)	(33,268)	

2019 Annual Report < 163

For the year ended December 31, 2019

21 Non-controlling interests (continued)

(c) Subsidiaries that has non-controlling interests that are material to the Group (continued)

	Rici Shuixian		Changzho	u Hospital
Summarised cash flows	2019	2018	2019	2018
	RMB'000	RMB'000	RMB'000	RMB'000
Cash flows from operating activities	(18,771)	(59,781)	(39,086)	(62,791)
Cash flows from investing activities	(8,518)	(25,938)	(5,039)	(17,318)
Cash flows from financing activities	20,897	55,763	42,882	89,271
Net (decrease)/increase in cash				
and cash equivalents	(6,392)	(29,956)	(1,243)	9,162

22 Borrowings

	As at Decer	mber 31,
	2019	2018
	RMB'000	RMB'000
Non-current:		
Bank borrowings — secured and/or guaranteed (a)	233,557	123,307
Other borrowings - secured and guaranteed (c)	49,205	—
Finance lease liabilities (d)	-	16,380
Less: Current portion of non-current borrowings	(23,486)	(11,460)
	259,276	128,227
Current:		
Bank borrowings – secured and/or guaranteed (b)	640,000	598,550
Add: Current portion of non-current borrowings	23,486	11,460
	663,486	610,010
Total borrowings	922,762	738,237

For the year ended December 31, 2019

22 Borrowings (continued)

The Group's borrowing were repayable as follows:

		Between 1	Between 2	Over	Tatal
	Within 1 year	and 2 years	and 5 years	5 years	Total
December 31, 2019					
Bank borrowings	647,000	21,060	149,497	56,000	873,557
Other borrowings	16,486	19,179	13,540	_	49,205
	663,486	40,239	163,037	56,000	922,762
December 31, 2018					
Bank borrowings	602,550	4,000	82,187	33,120	721,857
Finance lease liabilities	7,460	7,800	1,120		16,380
	610,010	11,800	83,307	33,120	738,237

- (a) As at December 31, 2019, non-current borrowings include:
 - RMB11,667,000 borrowings secured by the Group's buildings with net book value of RMB36,920,000 (Note 7); and
 - (ii) RMB107,640,000 borrowings secured by revenue collection rights of Changzhou Hospital, a subsidiary of the Group, and guaranteed by related parties, Dr. Fang Yixin and Dr. Mei Hong.
- (b) As at December 31, 2019, short-term borrowings include:
 - RMB110,000,000 borrowings secured by the Group's buildings with net book value of RMB37,931,000 (Note 7); and
 - (ii) RMB300,000,000 borrowings secured by USD48,500,000 fixed deposits of the Group (Note 16(b));

All the short-term and long-term bank borrowings are also guaranteed by the Company's subsidiaries for each other.

- (c) Other borrowings are secured by the Group's equipment with net book value of RMB48,309,000 and are also guaranteed by the Company's subsidiaries for each other.
- (d) Finance lease liabilities were included in borrowings until December 31, 2018, but were reclassified to lease liabilities on January 1, 2019 in the process of adopting HKFRS 16. See Note 2.1(d) for further information about the change in accounting policy for leases.

For the year ended December 31, 2019

22 Borrowings (continued)

All the borrowings are denominated in RMB and their fair value approximates their carrying amount.

The weighted average effective interest rates for bank borrowings as at December 31, 2019 and 2018 were as follows:

	As at December 31,	
	2019	2018
Bank borrowings	4.91%	5.08%

23 Other financial liabilities

	As at Dec	ember 31,
	2019	2018
	RMB'000	RMB'000
Redemption liability to non-controlling interests		
- Principal	100,000	100,000
- Interest	15,927	3,649
	115,927	103,649

On August 31, 2018, the Group signed an investment agreement ("**Investment Agreement**") with Everbright (Haimen) Senior Healthcare Investment Fund (Limited Partnership) ("**Everbright (Haimen**)"), pursuant to which Everbright (Haimen) would contribute RMB100,000,000 in cash to Nantong Rich Hospital, a then wholly owned subsidiary of the Group. Everbright (Haimen) was also granted a put option which will expire on December 31, 2023. Upon completion of such investment, Everbright (Haimen) would have 4.41% equity interest of Nantong Rich Hospital.

For the year ended December 31, 2019

23 Other financial liabilities (continued)

The option enables Everbright (Haimen) to request the Group to repurchase all of the Everbright (Haimen)'s equity interest in Nantong Rich Hospital if Nantong Rich Hospital fails to achieve a net profit of no less than RMB100,000,000 for the year ending December 31, 2022 or occurrence of any material adverse event as specified in the Investment Agreement, including but not limited to those would have material adverse effect to the ownership, assets and operations of Nantong Rich Hospital. The repurchase price is at aggregation of the amount equivalent to the capital contribution made by Everbright (Haimen) in the Nantong Rich Hospital and accumulated annual returns calculated on an annual compound investment return rate of 12% less the cumulative dividend paid to Everbright (Haimen) up to repurchase.

The execution of option right is secured by 22.06% equity interest of Nantong Rich Hospital held by the Group. Dr. Fang Yixin and Dr. Mei Hong undertook to jointly and severally responsible for the repurchase.

The above arrangement represents an obligation for the Group to purchase its own equity instruments for cash or another financial asset, that is recognized as a financial liability at present value of the redemption amount.

24 Other long-term liabilities

	As at Dece	mber 31,
	2019	2018
	RMB'000	RMB'000
Long-term deposit (a)	12,303	_
Accrued rental expenses (b)	-	99,530
	12,303	99,530

(a) This refers to the security deposit for the execution of construction contract relating to Nantong Rich Hospital Phase II project and will be repaid upon the completion of the project.

(b) The operating rental expenses of the Group are amortized on a straight-line basis over the entire lease period, including the grace period granted by the lessors, if any. Differences between the operating rental expenses and cash payments are included in other long-term liabilities. From January 1, 2019, in according with HKFRS16, the Group has adjusted the right-of-use assets by the amount of any prepaid or accrued lease payments relating to that lease recognised in the balance sheet as at December 31, 2018, including other long-term liabilities, see Note 2.1 for further information.

2019 Annual Report 467

For the year ended December 31, 2019

25 Lease liabilities

	As at Decem	ıber 31,
	2019	2018
	RMB'000	RMB'000
Present value of the minimum lease payments:		
Within 1 year	267,211	_
After 1 year but within 2 years	255,589	_
After 2 year but within 5 years	570,488	_
After 5 years	583,800	_
	1,677,088	_

26 Contract liabilities

	As at Dece	As at December 31,		
	2019 RMB'000	2018 RMB'000		
Sales of medical examination cards (a)	134,640	112,467		
Advances from medical examination customers	83,376	109,610		
Advances from hospital patients	11,141	5,294		
	229,157	227,371		

(a) It represents the prepayments received from sales of medical examination cards, which will be recognized in profit or loss when medical examination services are rendered to the relevant customers.

For the year ended December 31, 2019

27 Trade and other payables

	As at Dec	ember 31,
	2019 RMB'000	2018 RMB'000
Trade payables due to third parties	142,207	136,522
Payables for purchase of property and equipment	135,337	121,597
Staff salaries and welfare payables	103,537	97,393
Loans from non-controlling interests of subsidiaries (a)	60,982	17,185
Deposits payable	6,100	2,246
Accrued taxes other than income tax	5,101	3,977
Accrued advertising expenses	2,657	2,004
Accrued professional service fees	2,260	2,570
Interest payables	873	1,306
Consideration payable to non-controlling interests for equity transfer (b)	-	33,103
Others	56,486	45,480
	515,540	463,383

- (a) Balance represents loans from the non-controlling interests of subsidiaries, which are unsecured. As at December 31, 2019 and 2018, loans from non-controlling interests bore the interest rate at 8% per annum.
- (b) According to an agreement signed between the Group and non-controlling interests, Mr. Wang Dejun, the Group agreed to acquire equity interest of certain subsidiaries held by Mr. Wang Dejun at a total fixed price of RMB68,000,000. By the end of 2019, the Group has paid the total amount.

The carrying amounts of the Group's trade and other payables are denominated in RMB.

The aging analysis of the trade payables based on invoice date is as follows:

	As at December 31,		
	2019	2018	
	RMB'000	RMB'000	
- Up to 3 months	109,866	110,271	
- 3 to 6 months	12,416	9,486	
- 6 months to 1 year	6,434	6,384	
- 1 to 2 years	4,024	2,801	
- 2 to 3 years	2,172	756	
- Over 3 years	7,295	6,824	
	142,207	136,522	

The trade and other payable are usually paid within 60 days of recognition. As at December 31, 2019 and 2018, fair value of all trade and other payables of the Group approximated to their carrying amounts due to their short maturities.

For the year ended December 31, 2019

28 Deferred income

(a) Government grants

	Year ended December 31,		
	2019	2018	
	RMB'000	RMB'000	
	5 005	5.004	
At the beginning of the year	5,605	5,634	
Additions (a)	7,818	_	
Transfer to statement of profit or loss	—	(29)	
At the end of the year	13,423	5,605	

(a) The government grant is special national allowance for the expansion project of Nantong Rich Hospital Phase II granted by Nantong Finance Bureau in December 2019. It is asset related and hence deferred and recognized in profit or loss on a systemic basis over the useful lives of the assets.

29 Revenue

Revenue of the Group consists of the following:

	Year ended Dec	ember 31,
	2019	2018
	RMB'000	RMB'000
General Hospital		
Outpatient pharmaceutical revenue	49,413	41,814
Outpatient service revenue	62,999	51,813
Inpatient pharmaceutical revenue	222,373	157,250
Inpatient service revenue	166,402	123,785
Medical Examination Centers		
Examination service revenue	1,164,161	988,078
Management service revenue and others	5,817	482
Specialty Hospitals		
Outpatient pharmaceutical revenue	1,688	512
Outpatient service revenue	10,688	2,677
Inpatient pharmaceutical revenue	792	30
Inpatient service revenue	40,930	7,495
Management service revenue and others	943	_
	1,726,206	1,373,936

For the year ended December 31, 2019

30 Other income

	Year ended D	ecember 31,
	2019	2018
	RMB'000	RMB'000
Net income from medical equipment sales	12,201	_
Government grants (a)	8,938	11,647
Rental income	1,064	771
Gain on disposal of a subsidiary (Note 41)	420	_
Others	7,696	2,148
	30,319	14,566

(a) The government grants mainly represent (i) subsidies from Nantong Economic and Technological Development Zone Management Committee of RMB5,000,000 during the year ended December 31, 2019 (2018: RMB5,000,000), as an encouragement for companies to expand and develop private hospital and healthcare institutes in Nantong. Pursuant to the approval by Nantong Economic and Technological Development Zone Management Committee, a PRC subsidiary of the Group was entitled to such government grants of RMB4,000,000 each year for 3 years from 2012 to 2014 and RMB5,000,000 each year for 5 years from 2015 to 2019; (ii) subsidies from Jiangsu Provincial Commission of Health and Family Planning of RMB2,550,000 during the year ended December 31, 2019 (2018: RMB1,000,000), as the establishment of key specialty and medical laboratories, training of medical personnel and purchase of medical equipment; (iii) subsidies from Nantong Economic and Technological Development Zone Management Committee of RMB330,000 during the year ended December 31, 2019 (2018: 2,500,000), as the special grant for key disciplinary fields, and (iv) the other government grants in total of RMB1,058,000 for the year ended December 31, 2019 (2018: RMB1,058,000 for the year ended December 31, 2019 (2018: RMB1,058,000 for the year ended December 31, 2019 (2018: RMB1,058,000 for the year ended December 31, 2019 (2018: RMB1,058,000 for the year ended December 31, 2019 (2018: RMB1,058,000 for the year ended December 31, 2019 (2018: RMB1,058,000 for the year ended December 31, 2019 (2018: RMB1,058,000 for the year ended December 31, 2019 (2018: RMB1,058,000 for the year ended December 31, 2019 (2018: RMB1,058,000 for the year ended December 31, 2019 (2018: RMB1,058,000 for the year ended December 31, 2019 (2018: RMB1,058,000 for the year ended December 31, 2019 (2018: RMB1,058,000 for the year ended December 31, 2019 (2018: RMB1,058,000 for the year ended December 31, 2019 (2018: RMB1,058,000 for the year ended December 31, 2019 (2018: RMB1,058,000 for the year

31 Other losses

	Year ended Dec	Year ended December 31,		
	2019	2018		
	RMB'000	RMB'000		
Losses on disposal of property and equipment	293	339		
Others	554	2,090		
	847	2,429		

2019 Annual Report (171

For the year ended December 31, 2019

32 Expenses by nature

	Year ended D	December 31,
	2019	2018
	RMB'000	RMB'000
Employee benefit expenses	782,279	653,623
Depreciation and amortization	354,922	127,053
Pharmaceutical costs	149,810	107,174
Medical consumable costs	133,372	98,690
Outsourced testing expenses	105,235	72,535
Utility expenses	66,092	51,672
Advertising expenses	49,887	46,314
Office expenses	38,021	37,756
Professional service charges	27,388	24,392
Entertainment expenses	16,414	17,857
Maintenance expenses	8,735	7,841
Travel expenses	8,415	13,008
Short-term or low-value (2018: all) operating lease rentals and property		
management expenses	3,325	228,456
Labour union dues	3,170	2,692
Stamp duty and other taxes	3,109	2,667
Washing charges	2,418	1,929
Auditor's remuneration		
- Audit services	2,362	2,643
- Non-audit services	451	529
Medical risk insurance	1,027	1,035
Security costs	1,006	930
Working meals	277	253
Net impairment (reversals)/losses on financial assets	(2,131)	8,976
Impairment of goodwill	_	7,447
Donations	_	5,000
Deferred income amortization	-	29
Other expenses	27,533	30,139
	1,783,117	1,550,640

For the year ended December 31, 2019

33 Employee benefits expense (including directors and senior management's emoluments)

	Year ended D	ecember 31,
	2019	2018
	RMB'000	RMB'000
Salaries, wages and bonuses	635,654	524,535
Other welfare benefit expenses	73,744	65,456
Pension	47,247	37,814
Share option expenses (Note 19)	25,634	25,818
	782,279	653,623

(a) Directors' and chief executive's emoluments

The remuneration of every director and the chief executive is set out below:

Name of director	Fees RMB'000	Salaries and other allowances RMB'000	Discretionary bonus RMB'000	Retirement scheme contributions RMB'000	Other social welfares RMB'000	Share option scheme RMB'000	Total RMB'000
Year ended December 31, 2018:							
Dr. Fang (iii)	_	300	_	69	14	3,449	3,832
Dr. Mei (iii)	_	532	_	-	40	3,449	4,021
Mr. Lu (i)	_	602	-	77	16	2,224	2,919
Dr. Wang Yong (ii)	180	_	-	-	_	-	180
Dr. Wang Weiping (ii)	422	_	-	-	_	-	422
Ms. Wong Sze Wing (ii)	180	_	-	_	_	_	180
Mr. Jiang Peixing (iv)	150	_	-	-	_	-	150
Mr. Yao Qiyong (iv)	_	_	-	-	_	-	_
Ms. Jiao Yan (ii)	_	_	_	_	_	-	_
	932	1,434	_	146	70	9,122	11,704

For the year ended December 31, 2019

33 Employee benefits expense (including directors and senior management's emoluments) (continued)

(a) Directors' and chief executive's emoluments (continued)

Name of director	Fees RMB'000	Salaries and other allowances RMB'000	Discretionary bonus RMB'000	Retirement scheme contributions RMB'000	Other social welfares RMB'000	Share option scheme RMB'000	Total RMB'000
Year ended							
December 31, 2019:							
Dr. Fang (iii)	-	300	-	58	14	3,449	3,821
Dr. Mei (iii)	-	752	88	39	24	3,449	4,352
Mr. Lu (i)	-	150	-	20	5	2,224	2,399
Mr. Fang Haoze (v)	_	272	106	76	19	_	473
Ms. Lin Xiaoying (v)	_	302	143	81	20	_	546
Dr. Wang Yong (ii)	180	-	_	_	-	_	180
Dr. Wang Weiping (ii)	249	-	_	_	-	_	249
Ms. Wong Sze Wing (ii)	180	-	_	_	_	_	180
Mr. Jiang Peixing (iv)	150	-	_	_	_	_	150
Mr. Yao Qiyong (iv)	_	-	_	_	-	_	-
Ms. Jiao Yan (ii)	-	_	-	-	-	-	-
	759	1,776	337	274	82	9,122	12,350

- The chief executive officer of the Company is Mr. Lu, who joined in the Group in November 2013 and was appointed as the chief executive officer and executive director of the Company in February 2016.
 Mr. Lu resigned as executive Director and Chief Executive Officer due to internal work responsibility adjustments with effect from March 20, 2019.
- (ii) Dr. Wang Yong, Dr. Wang Weiping and Ms. Wong Sze Wing were appointed as independent non-executive directors of the Company in June 2016. Ms. Jiao Yan joined the Group in February 2015 and was redesignated as a non-executive director of the Company in March 2016. Dr. Wang Weiping was redesignated as executive director of the Company in June 2017, and resigned with effect from March 20, 2019.
- (iii) Dr. Fang was appointed as the chairman and executive director of the Company in February 2016, and was appointed as chief executive officer with effect from March 20, 2019. Dr. Mei was redesignated as the executive director of the Company in March 2016.
- (iv) Mr. Jiang Peixing and Mr. Yao Qiyong were appointed as independent non-executive director and non-executive director of the Company respectively in June 2017.
- (v) Mr. Fang Haoze and Ms. Lin Xiaoying were appointed as executive directors of the Company in June 2019.

For the year ended December 31, 2019

33 Employee benefits expense (including directors and senior management's emoluments) (continued)

(b) Five highest paid individuals

During the year ended December 31, 2019, the five individuals whose emoluments were the highest in the Group include two (2018: three) director for the year ended December 31, 2019 whose emoluments are reflected in the analysis presented above. The emoluments payable to the remaining three (2018: two) individuals are as follows:

	Year ended E 2019 RMB'000	December 31, 2018 RMB'000
Basic salaries, housing allowances, other allowances		
and benefits in kind	1,792	933
Pension	238	157
Share option scheme	9,468	6,912
	11,498	8,002

The emoluments fell within the following bands:

	Year ended E	Year ended December 31,	
	2019	2018	
Emoluments bands (in HKD)			
1,000,000 and below	-	_	
1,000,001 to 2,000,000	-	_	
2,000,000 to 5,000,000	2	1	
Over 5,000,000	1	1	

- (c) During the year, no director or any of the five highest paid individuals received any emolument from the Group as an inducement to join, upon joining the Group, leave the Group or as compensation for left of office (2018: Nil).
- (d) No loans, quasi-loans and other dealings were made available in favour of directors, bodies corporate controlled by and entities connected with directors subsisted at the end of the year or at any time during the year.
- (e) Directors' material interests in transactions, arrangements or contracts

Except for those disclosed in Note 42, no other significant transactions, arrangements and contracts in relation to the Group's business to which the Company was a party and in which a director of the Company had a material interest, whether directly or indirectly, subsisted at the end of the year or at any time during the year (2018: Same).

For the year ended December 31, 2019

34 Finance costs - net

	Year ended December 31,	
	2019	2018
	RMB'000	RMB'000
Interest on lease liabilities	(104,610)	_
Interest on borrowings	(43,342)	(38,351)
Interest on other financial liabilities (Note 23)	(12,278)	(3,649)
	(160,230)	(42,000)
Amount capitalised	879	_
Finance costs	(159,351)	(42,000)
Net exchange gains	6,354	18,683
Interest income	11,989	12,240
Finance income	18,343	30,923
Finance costs – net	(141,008)	(11,077)

35 Income tax expense/(credit)

The amount of income tax expense/(credit) recognised in the consolidated statement of profit or loss represents:

	Year ended D	Year ended December 31,	
	2019	2018	
	RMB'000	RMB'000	
Current income tax			
 Current year 	37,836	20,890	
 Adjustments for current tax of prior periods 	1,298	369	
Deferred income tax (Note 12)	(36,884)	(60,729)	
Income tax expense/(credit)	2,250	(39,470)	

For the year ended December 31, 2019

35 Income tax expense/(credit) (continued)

The income tax on the Group's loss before income tax differs from the theoretical amount that would arise using the enacted tax rate of the home country of the companies within the Group as follows:

	Year ended December 31,	
	2019	2018
	RMB'000	RMB'000
Loss before tax	(168,248)	(175,747)
Tax calculated at the applicable income tax rate (25%)	(42,062)	(43,937)
Tax effect of:		
Tax loss expired	1,384	127
Income not subject to tax	(5,148)	(7,828)
Expenses not deductible for tax purpose	6,246	5,006
Recognition/utilization of prior year tax losses and temporary differences not		
recognized as deferred tax assets	(3,168)	(10,211)
Temporary differences not recognized as deferred tax assets	5,746	6,353
Tax losses not recognized as deferred tax assets	37,954	10,651
Under provision for prior years	1,298	369
Income tax expense/(credit)	2,250	(39,470)

On March 16, 2007, the National People's Congress approved the Corporate Income Tax Law of the People's Republic of China (the "**CIT Law**") which became effective on January 1, 2008. Under the CIT Law, the CIT rate applicable to the Group's subsidiaries located in mainland China from January 1, 2008 is 25%.

The Company is registered in the Cayman Islands, and hence is not subject to enterprise income tax. Two subsidiaries in the Group registered in the British Virgin Islands are not subject to enterprise income tax.

No provision for Hong Kong profits tax has been made as the Group does not have assessable profits subject to Hong Kong profits tax during the years ended December 31, 2019 and 2018.

The PRC corporate income tax law and its implementation rules impose a withholding tax at 10% for dividends distributed by a PRC-resident enterprise to its immediate holding company outside the PRC for earnings generated beginning January 1, 2008 and undistributed earnings generated prior to January 1, 2008 are exempted from such withholding tax. A lower 5% withholding tax rate may be applied when the immediate holding companies are established in Hong Kong according to the tax treaty arrangement between the PRC and Hong Kong. The directors of the Company had confirmed that retained earnings of the Group's PRC subsidiaries as at December 31, 2019 will not be distributed in the foreseeable future.

2019 Annual Report (177

For the year ended December 31, 2019

36 Loss per share

(a) Basic

Basic loss per share is calculated by dividing the net loss attributable to the owners of the Company by the weighted average number of ordinary shares in issue during the year 2019 and 2018, respectively.

	Year ended December 31,	
	2019	2018
Net loss attributable to owners of the Company (RMB'000)	(69,163)	(53,836)
Weighted average number of ordinary shares in issue	1,591,183,000	1,592,079,000
Basic loss per share (RMB)	(0.04)	(0.03)

(b) Diluted

Diluted loss per share is calculated by adjusting the weighted number of ordinary shares in issue for the potential dilutive effect caused by the share options granted under the share option scheme assuming they were exercised.

	Year ended December 31,	
	2019	2018
Net loss attributable to owners of the Company (RMB'000)	(69,163)	(53,836)
Weighted average number of ordinary shares for diluted loss		
per share, adjusted for share options	1,448,012,000	1,516,358,295
Diluted loss per share (RMB)	(0.05)	(0.04)

In determining the weighted average number of ordinary shares in issue during the year ended December 31, 2019, the 1,755,000 ordinary shares bought back by the Company in 2019 which were cancelled in July 2019 were excluded since they were bought back.

For the year ended December 31, 2019

37 Notes to the consolidated statement of cash flows

(a) Cash generated from operations

	Year ended December 31,	
	2019	2018
	RMB'000	RMB'000
Loss for the year before income tax	(168,248)	(175,747)
Adjustments for:		. ,
 Depreciation of right-of-use asset(Note 8) 	199,980	_
- Depreciation of property and equipment (Note 7)	150,111	122,110
- Amortization of land use rights (Note 8)	_	100
- Amortization of intangible assets (Note 9)	4,831	4,843
- Amortization of prepayment for lease contract (Note 17)	1,080	1,080
- Losses on disposal of property and equipment (Note 31)	293	339
 Impairment of goodwill 	-	7,447
 Net impairment (reversals)/losses on financial assets 		
(Note 14 and Note 15)	(2,131)	8,976
- Share of results (Note 10)	(199)	103
 Interest income (Note 34) 	(11,989)	(12,240)
 Interest expense (Note 34) 	159,351	42,000
 Foreign exchange gains (Note 34) 	(6,354)	(18,683)
 Share option scheme (Note 19) 	25,634	25,818
 Gain on disposal of a subsidiary (Note 30) 	(420)	_
Changes in working capital:		
 Increase in inventories (Note 13) 	(13,070)	(7,261)
- Increase in trade receivables, other receivables		
and prepayments	(33,672)	(95,440)
 Decrease in amounts due from related parties 	170	477
 Increase/(decrease) in deferred income (Note 28) 	7,818	(29)
 Increase in trade and other payables 	28,579	89,237
 Increase in contract liabilities (Note 26) 	1,786	84,013
- (Decrease)/increase in amounts due to related parties	(2,030)	2,632
 Increase in deposits for long-term leases 	(8,608)	(6,208)
 Increase in other long-term liabilities 	5,660	25,953
Cash generated from operations	338,572	99,520

For the year ended December 31, 2019

37 Notes to the consolidated statement of cash flows (continued)

(b) Proceeds from disposal of property and equipment:

	Year ended [Year ended December 31,	
	2019 RMB'000	2018 RMB'000	
Net book amount of property and equipment (Note 7)	396	429	
Losses on disposal of property and equipment (Note 31)	(293)	(339)	
Proceeds from disposal of property and equipment	103	90	

(c) Net (debt)/cash reconciliation

This section sets out an analysis of net (debt)/cash and the movements in net cash for each of the years presented.

Net Cash	2019 RMB'000	2018 RMB'000
Cash and cash equivalents	329,551	495,407
Borrowings - repayable within one year (including overdraft)	(663,486)	(610,010)
Borrowings — repayable after one year	(259,276)	(128,227)
Other financial liabilities	(100,000)	(100,000)
Net debt	(693,211)	(342,830)
Cash and liquid investments	329,551	495,407
Gross debt — fixed interest rates	(294,155)	(83,850)
Gross debt – variable interest rates	(628,607)	(654,387)
Other financial liabilities-fixed interest rate	(100,000)	(100,000)
Net debt	(693,211)	(342,830)

For the year ended December 31, 2019

37 Notes to the consolidated statement of cash flows (continued)

(c) Net (debt)/cash reconciliation (continued)

	Other assets	Liabilities from fi	nancing activities		
	Cash RMB'000	Borrowing due within 1 year RMB'000	Borrowing due after 1 year RMB'000	Other financial liabilities RMB'000	Total RMB'000
Net cash as at December 31, 2017	596,544	(579,000)	(15,667)	_	1,877
Cash flows	(119,820)	(31,010)	(112,560)	(100,000)	(363,390)
Foreign exchange adjustments	18,683				18,683
Net debt as at December 31, 2018	495,407	(610,010)	(128,227)	(100,000)	(342,830)
Net debt as at December 31, 2018	495,407	(610,010)	(128,227)	(100,000)	(342,830)
Cash flows	(172,210)	(53,476)	(131,049)	_	(356,735)
Foreign exchange adjustments	6,354				6,354
Net debt as at December 31, 2019	329,551	(663,486)	(259,276)	(100,000)	(693,211)

(d) Non-cash investing and financing activities

	Year ended December 31,	
	2019	2018
	RMB'000	RMB'000
Acquisition of plant and equipment by means of finance lease	-	23,180

2019 Annual Report < 181

For the year ended December 31, 2019

38 Contingencies

Up to December 31, 2019, the Group had eight ongoing medical disputes arising from the operation of Nantong Rich Hospital and several disputes arising from medical examination centers which have not been settled. The Group has assessed the individual cases and taken into account of the expenses incurred and recorded, the Group believes the financial exposure in relation to the ongoing medical disputes shall not material and thus no additional provision was made in this respect.

39 Commitments

(a) Capital commitments

Capital expenditure contracted for but not yet incurred at each balance sheet date, is as follows:

	As at December 31,	
	2019	2018
	RMB'000	RMB'000
Authorized and contracted for:		
Nantong Rich Hospital Phase II	222,481	_
Leasehold improvements	6,510	66,064
Equity investment	-	208,350
	228,991	274,414

(b) Lease commitments

The Group leases various buildings under non-cancellable lease agreements.

From January 1, 2019, in accordance with HKFRS 16, the Group has recognized right-of-use assets for these leases, see Note 8 for further information.

For the year ended December 31, 2019

40 Change in ownership interests in subsidiaries without change of control

Subsidiaries	Consideration to non-controlling interests RMB'000	Carrying amount of non-controlling interests acquired RMB'000	Loss on acquisition recognized within equity RMB'000
Hangzhou Rich Medical Clinic Co., Ltd			
("Hangzhou Rich") (a)	_	(4,692)	(4,692)
Shanghai Rich Ruimin Clinic Co., Ltd			
(" Shanghai Ruimin ") (b)	_	(329)	(329)
Shanghai Kuici Healthcare Consulting Co., Ltd.			
("Shanghai Kuici") (c)		(0)	(0)
	_	(5,021)	(5,021)

(a) In January 2019, the Group acquired 39% equity interests in Hangzhou Rich for zero consideration. The Group recognized an increase in non-controlling interests of RMB3,419,000 and a decrease in equity attributable to owners of the Company of RMB3,419,000.

In July 2019, the Group acquired 10% equity interests in Hangzhou Rich for zero consideration. The Group recognized an increase in non-controlling interests of RMB1,273,000 and a decrease in equity attributable to owners of the Company of RMB1,273,000.

- (b) In July 2019, the Group acquired 19% equity interests in Shanghai Ruimin for zero consideration. The Group recognized an increase in non-controlling interests of RMB329,000 and a decrease in equity attributable to owners of the Company of RMB329,000.
- (c) In January 2019, the Group acquired 27.27% equity interests in Shanghai Kuici for zero consideration. The Group recognized an increase in non-controlling interests of RMB259 and a decrease in equity attributable to owners of the Company of RMB259.

41 Disposal of a subsidiary

Sichuan Medical was the Group's subsidiary, of which 55% equity interest was held by the Group. In January 2019 the Group disposed 45% equity interests in Sichuan Medical to Chengdu Kangruiheng Commerce and Trade Co,. Ltd., the non-controlling interest of Sichuan Medical at zero consideration. Upon completion of the transaction, the equity interests of the Group in Sichuan Medical changed to 10% and the Group would not have control any more. The retained interest in Sichuan Medical is re-measured to its fair value upon the transaction with the change in carrying amount recognized in profit or loss. The Group recognized a decrease in non-controlling interests of RMB546,000 and an investment gain of RMB420,000.

183

For the year ended December 31, 2019

42 Related party transactions

Parties are considered to be related if one party has the ability, directly or indirectly, to control the other party, has joint control over the party or exercise significant influence over the other party in making financial and operation decisions. Parties are also considered to be related if they are subject to common control.

The ultimate controlling shareholders of the Group are Dr. Fang and Dr. Mei.

The following is a summary of the significant transactions carried out between the Group and its related parties in the ordinary course of business during the years ended December 31, 2019 and 2018 and balances arising from related party transactions as at December 31, 2019 and 2018.

(a) Name and relationship with related parties

Name of related party	Relationship with the Group
Dr. Fang (方宜新)	Controlling shareholder
Dr. Mei (梅紅)	Controlling shareholder
Mr. Fang Haoze (方浩澤)	Close family member of Dr. Fang and Dr. Mei
Shanghai Rich Healthcare Management Company	
Limited (上海瑞慈健康體檢管理股份有限公司)	
("Shanghai Rich Medical Exam")	Controlled by Dr. Fang
Nantong Rich Real Estate Development Co., Ltd.	
(南通瑞慈房地產開發有限公司)	
("Nantong Rich Real Estate")	Controlled by Dr. Fang
Nantong Meidi (南通瑞慈美邸護理院有限公司)	Subsidiary of a joint venture

(b) Saved as elsewhere disclosed in these financial statements, the following transactions were carried out with related parties:

(i) Expenses paid on behalf of related parties by the Group

	Year ended D	Year ended December 31,	
	2019	2018	
	RMB'000	RMB'000	
Nantong Meidi	607	336	
Nantong Rich Real Estate	63	58	
	670	394	

184

For the year ended December 31, 2019

42 Related party transactions (continued)

(b) Saved as elsewhere disclosed in these financial statements, the following transactions were carried out with related parties (continued):

	Year ended December 31,	
	2019	2018
	RMB'000	RMB'000
Shanghai Rich Medical Exam	1,500	_
Mr. Fang Haoze	300	300
	1,800	300

(ii) Purchase of goods and services

(iii) Guarantee provided by related parties for borrowings of the Group

	Year ended December 31,	
	2019	2018
	RMB'000	RMB'000
Dr. Fang and Dr. Mei	107,640	107,640

(iv) Guarantee provided by related parties for financial liabilities of the Group

	Year ended December 31,	
	2019	2018
	RMB'000	RMB'000
Dr. Fang and Dr. Mei	115,927	103,649

(v) Services provided to related parties

	Year ended D	ecember 31,
	2019	2018
	RMB'000	RMB'000
Nantong Meidi	952	990

(vi) In January 2019, the Group acquired 39% equity interests of Hangzhou Rich from Shanghai Rich Medical Exam for zero consideration.

For the year ended December 31, 2019

42 Related party transactions (continued)

(c) Key management compensation

Key management includes executive directors and non-executive directors. The compensation paid or payable to key management for employee services is shown below:

	Year ended D	Year ended December 31,			
	2019	2018			
	RMB'000	RMB'000			
Share option scheme	9,122	9,122			
Salaries and other short-term employee benefits	2,954	2,436			
Pension	274	146			
	12,350	11,704			

(d) Balances with related parties

Amounts due from related parties

	As at December 31,			
	2019 RMB'000	2018 RMB'000		
Nantong Meidi	830	1,000		
Mr. Fang Haoze	150	150		
	980	1,150		
Less: Loss allowance of amounts due from related parties				
	980	1,150		

The amounts due from related parties are for expenses paid on behalf of related parties, or for prepaid rental expense and rental deposits which were unsecured and non-interest bearing.

The Group applied expected credit loss model to assess the loss allowance on amounts due from related parties. No loss allowance was recognized in 2019.

For the year ended December 31, 2019

42 Related party transactions (continued)

(d) Balances with related parties (continued)

Amounts due to related parties

	As at Dec	ember 31,
	2019 RMB'000	2018 PMP:000
		RMB'000
Shanghai Rich Medical Exam	1,500	180
Dr. Mei	-	3,300
Mr. Fang Haoze	-	50
	1,500	3,530

The amounts due to related parties are mainly amount received on behalf of related parties and temporary funding received from related parties.

43 Subsidiaries

Particulars of the subsidiaries of the Group as at December 31, 2019 and 2018 are set out below:

(a) Directly held subsidiaries

Subsidiaries incorporated in the BVI

	Effective interests held by the Group Date of Registered December 31,					
Company name	incorporation	capital	2019	2018	Principal activities	
Rici Healthcare Holdings Limited	July 11, 2014	USD1	100%	100%	Investment holding	
Regent Healthcare Holdings Limited	June 6, 2014	USD1	100%	100%	Investment holding	

For the year ended December 31, 2019

43 Subsidiaries (continued)

(b) Indirectly held subsidiaries

Subsidiaries incorporated in Hong Kong

	Date of	Effective interests held by the Group Registered December 31,					
Company name	incorporation	capital	2019	2018	Principal activities		
Hong Kong Rici Healthcare Holdings Limited	July 14, 2014	HKD1	100%	100%	Investment holding		
Cathay Grace Healthcare Holdings Limited	June 17, 2014	HKD1	100%	100%	Investment holding		

Subsidiaries established in the PRC

	Date of	Registered	Effective interests held by the Group December 31,		
Company name	incorporation	capital RMB'000	2019	2018	Principal activities
Nantong Rich Hospital Co., Ltd. (南通瑞慈醫院有限公司)	August 14, 2000	68,000	100%	100%	General hospital service
Shanghai Rich Clinic Co., Ltd. (上海瑞慈門診部有限公司)	February 14, 2007	5,000	100%	100%	Examination service
Nanjing Rich Clinic Co., Ltd. (南京瑞慈門診部有限責任公司)	December 1, 2008	5,000	100%	100%	Examination service
Shanghai Rich Ruining Clinic Co., Ltd. (上海瑞慈瑞寧門診部有限公司)	February 12, 2009	5,000	100%	100%	Examination service
Shanghai Rich Ruibo Clinic Co., Ltd. (上海瑞慈瑞鉑門診部有限公司)	April 10, 2009	5,000	100%	100%	Examination service
Suzhou Rich Clinic Co., Ltd. (蘇州瑞慈門診部有限公司)	August 22, 2009	5,000	100%	100%	Examination service
Nantong Rich Clinic Co., Ltd. (南通瑞慈體檢中心有限公司)	March 17, 2010	5,000	100%	100%	Examination service
Shenzhen Rich Medical Examination Management Co., Ltd. (深圳瑞慈健康體檢管理有限公司)	September 17, 2010	20,000	100%	100%	Investment holding
Nantong Rich Binjiang Clinic Co., Ltd. (南通瑞慈濱江體檢中心有限公司)	October 21, 2010	5,000	100%	100%	Examination service

For the year ended December 31, 2019

43 Subsidiaries (continued)

(b) Indirectly held subsidiaries (continued)

	Date of	Registered	Effective in by the Decem		
Company name	incorporation	capital RMB'000	2019	2018	Principal activities
Shanghai Rich Ruitai Clinic Co., Ltd. (上海瑞慈瑞泰門診部有限公司)	January 17, 2011	5,000	100%	100%	Examination service
Shanghai Rich Ruijie Clinic Co., Ltd. (上海瑞慈瑞傑門診部有限公司)	July 12, 2012	5,000	100%	100%	Examination service
Shanghai Rich Ruizhao Clinic Co., Ltd. (上海瑞慈瑞兆門診部有限公司)	March 19, 2013	5,000	100%	100%	Examination service
Chengdu Jinjiang Rich Clinic Co., Ltd. (成都錦江瑞慈門診部有限公司)	November 6, 2013	5,000	100%	100%	Examination service
Shanghai Rich Ruize Clinic Co., Ltd. (上海瑞慈瑞澤門診部有限公司)	November 25, 2013	5,000	100%	100%	Examination service
Shenzhen Rich Clinic Co., Ltd. (深圳瑞慈門診部有限責任公司)	February 28, 2014	10,000	100%	100%	Examination service
Guangzhou Ruisen Guojin Clinic Co., Ltd. (廣州瑞森國金醫療門診部有限公司)	February 28, 2014	15,000	90%	90%	Examination service
Jiangsu Rich Medical Management Co., Ltd. (江蘇瑞慈醫療管理有限公司)	July 14, 2014	300,000	100%	100%	Investment holding
Nantong Rich Medical Management Group Co., Ltd. (南通瑞慈醫療管理集團有限公司)	July 14, 2014	500,000	100%	100%	Investment holding
Shanghai Rich Medical Investment Group Co., Ltd. (上海瑞慈醫療投資集團有限公司)	August 25, 2014	580,000	100%	100%	Investment holding
Guangzhou Rich Investment Co., Ltd. (廣州瑞慈投資有限公司)	September 1, 2014	20,000	100%	100%	Investment holding
Changzhou Rich Clinic Co., Ltd. (常州瑞慈醫療門診部有限公司)	September 16, 2014	5,000	100%	100%	Examination service
Wuhan Rich Medical Investment Management Co., Ltd. (武漢瑞慈醫療投資管理有限公司)	November 10, 2014	10,000	100%	100%	Investment holding
Nantong Haoze Medical Management Co., Ltd. (南通浩澤醫療管理有限公司)	November 13, 2014	30,000	100%	100%	Investment holding
Nanjing Rich Ruixing Clinic Co., Ltd. (南京瑞慈瑞星門診部有限公司)	December 5, 2014	5,000	95%	95%	Examination service

For the year ended December 31, 2019

43 Subsidiaries (continued)

(b) Indirectly held subsidiaries (continued)

	Date of	Registered	Effective interests held by the Group December 31,			
Company name	incorporation	capital RMB'000	2019	2018	Principal activities	
Wuhan Rich Clinic Co., Ltd. (武漢瑞慈門診部有限公司)	January 29, 2015	5,000	100%	100%	Examination service	
Guangzhou Rich Zhongxin Clinic Co., Ltd. (廣州瑞慈中信門診部有限公司)	January 27, 2015	15,000	51%	51%	Examination service	
Hefei Haoze Health Management Co., Ltd. (合肥浩澤健康管理有限公司)	February 16, 2015	5,000	100%	100%	Investment holding	
 Shanghai Rich Ruixin Clinic Co., Ltd. (上海瑞慈瑞鑫門診部有限公司) 	March 19, 2015	5,000	95%	95%	Examination service	
(上/呼加忽加盤) 120 印存版公司) Shanghai Fanjin Investment Management Co., Ltd. (上海返錦投資管理有限公司)	April 1, 2015	100,000	100%	100%	Investment holding	
 Beijing Rich Ruitai Clinic Co., Ltd. (北京瑞慈瑞泰綜合門診部有限公司) 	May 20, 2015	10,000	100%	100%	Examination service	
Shanghai Rich Ruijin Clinic Co., Ltd. (上海瑞慈瑞錦門診部有限公司)	May 28, 2015	5,000	95%	95%	Examination service	
Hefei Shushan Rich Clinic Co., Ltd. (合肥蜀山瑞慈健康體檢門診部有限公司)	June 29, 2015	18,000	100%	100%	Examination service	
Changzhou Rich Obstetrics & Gynecology Hospital Co., Ltd. (常州瑞慈婦產醫院有限公司)	July 12, 2016	50,000	51%	51%	Specialty hospital service	
(新州瑞蕊瑞莲圖於存夜云句) Suzhou Rich Ruihe Clinic Co., Ltd. (蘇州瑞慈瑞禾門診部有限公司)	August 25, 2016	5,000	51%	51%	Examination service	
Yangzhou Rich Ruiyang Integrated Chinese and Western Medicines Clinic Co., Ltd. (揚州瑞慈瑞揚中西醫結合門診部有限公司)	October 9, 2016	5,000	51%	51%	Examination service	
Shanghai Shuixian Obstetrics, Gynecology & Pediatric Hospital Co., Ltd. (上海瑞慈水仙婦兒醫院有限公司)	October 17, 2016	50,000	60%	60%	Specialty hospital service	
Hangzhou Rich Medical Clinic Co., Ltd. (杭州瑞慈醫療門診部有限公司) (Note 39)	December 1, 2016	5,000	100%	51%	Examination service	

For the year ended December 31, 2019

43 Subsidiaries (continued)

(b) Indirectly held subsidiaries (continued)

Subsidiaries established in the PRC (continued)

	Date of	Registered	Effective interests held by the Group December 31,			
Company name	incorporation	capital RMB'000	2019	2018	Principal activities	
Nanjing Rich Ruixiang Clinic Co., Ltd. (南京瑞慈瑞祥門診部有限公司)	December 7, 2016	5,000	51%	51%	Examination service	
Chengdu High-tech Rich Ruigao Clinic Co., Ltd. (成都高新瑞慈瑞高門診部有限公司)	December 14, 2016	5,000	100%	100%	Examination service	
Chengdu Wenjiang Rich Ruiwen Clinic Co., Ltd. (成都溫江瑞慈瑞文門診部有限公司)	December 20, 2016	17,500	88.6%	88.6%	Examination service	
Xuzhou Rich Ruixu Clinic Co., Ltd. (徐州瑞慈瑞徐體檢門診部有限公司)	December 20, 2016	5,000	51%	51%	Examination service	
Wuxi Rich Ruixi Clinic Co., Ltd. (無錫瑞慈瑞錫門診部有限公司)	December 21, 2016	5,000	51%	51%	Examination service	
Wuxi Rich Obstetrics, Gynecology & Pediatric Hospital Co., Ltd. (無錫瑞慈婦兒醫院有限公司)	December 28, 2016	50,000	71%	71%	Specialty hospital service	
Nantong Rich Ruifeng Clinic Co., Ltd. (南通瑞慈瑞峰體檢中心有限公司)	January 10, 2017	5,000	51%	51%	Examination service	
Changzhou Yuexin Maternal and Child Nursing Service Co. Ltd. (常州瑞慈悦馨母嬰護理服務有限公司)	April 26, 2017	5,000	51%	51%	Nursing service	
Shenyang Rich Health-care Management Co., Ltd. (瀋陽瑞慈健康體檢管理有限公司)	May 9, 2017	20,000	80%	80%	Investment holding	
Nanjing South New town Rich Obstetrics, Gynecology & Pediatric Hospital Co., Ltd. (南京南部新城瑞慈婦兒醫院有限公司)	May 10, 2017	1,000	65%	65%	Specialty hospital service	
Huizhou Rich Healthcare Management Co., Ltd (惠州瑞慈健康管理有限公司)	June 12, 2017	5,000	51%	51%	Investment holding	
Shenyang Rich Ruishen General Clinic of Western District of Shenyang Co., Ltd (瀋陽瑞慈瑞瀋鐵西綜合門診部有限公司)	June 20, 2017	5,000	80%	80%	Examination service	
Foshan Rich Ruifo Clinic Co., Ltd (佛山瑞慈瑞佛門診部有限公司)	June 20, 2017	5,000	51%	51%	Examination service	

2019 Annual Report < 191

For the year ended December 31, 2019

43 Subsidiaries (continued)

(b) Indirectly held subsidiaries (continued)

Company name	Date of incorporation	Registered capital	by the	terests held Group ber 31, 2018	Principal activities
		RMB'000			
Changsha Rich Ruishang Healthcare Management Co., Ltd (長沙瑞上健康管理有限公司)	June 22, 2017	20,000	51%	51%	Examination service
Zhenjiang Rich Ruirun Clinic Co., Ltd. (鎮江瑞慈瑞潤門診部有限公司)	July 5, 2017	5,000	51%	51%	Examination service
Shanghai Rich Ruilong Clinic Co., Ltd. (上海瑞慈瑞隆門診部有限公司)	July 20, 2017	5,000	70%	70%	Examination service
Huzhou Rich Ruihu Clinic Co., Ltd. (湖州瑞慈瑞湖門診部有限公司)	August 14, 2017	5,000	51%	51%	Examination service
Xiamen Rich Ruisi Clinic Co., Ltd. (廈門瑞慈瑞思門診部有限公司)	August 16, 2017	5,000	51%	51%	Examination service
Shanghai Rich Ruimin Clinic Co., Ltd. (上海瑞慈瑞閔門診部有限公司) (Note 39)	August 17, 2017	5,000	70%	51%	Examination service
Nantong Rich Hemo-dialysis Co., Ltd (南通瑞慈血液透析有限公司)	September 8, 2017	5,000	100%	100%	Diagnosis service
Shanghai Rich Gaojing Obstetrics, Gynecology & Pediatric Hospital Co., Ltd. (上海瑞慈高境婦兒醫院有限公司)	September 21, 2017	100,000	65%	65%	Specialty hospital service
Shanghai Rich Yuexin Healthcare Management Co., Ltd (上海瑞慈悦馨健康管理有限公司)	October 27, 2017	5,000	60%	60%	Health counselling
(上戸市窓店著座家首建有版公司) Yantai Rich Ruigao Clinic Co., Ltd. (煙臺瑞慈瑞高門診部有限公司)	November 3, 2017	5,000	51%	51%	Examination service
Qingdao Rich Ruicheng Healthcare Management Co., Ltd (青島瑞慈瑞城健康管理有限公司)	November 9, 2017	5,000	51%	51%	Examination service
Nantong Rich Ruixing Clinic Co., Ltd. (南通瑞慈瑞興體檢中心有限公司)	November 15, 2017	20,000	51%	51%	Examination service
Changzhou Rich Financial Leasing Co., Ltd (常州瑞慈融資租賃有限公司)	November 24, 2017	30,000 (USD'000)	100%	100%	Lease service

For the year ended December 31, 2019

43 Subsidiaries (continued)

(b) Indirectly held subsidiaries (continued)

	Date of	Effective interests held by the Group Registered December 31,				
Company name	incorporation	capital RMB'000	2019	2018	Principal activities	
Wuhan Rich Ruiyue Clinic Co., Ltd. (武漢瑞慈瑞嶽綜合門診部有限公司)	December 11, 2017	20,000	51%	51%	Examination service	
Shanghai Ruikui Healthcare Consulting Co., Ltd. (上海瑞魁健康諮詢有限公司)	February 6, 2018	100,000	100%	100%	Investment holding	
Shanghai Kuici Healthcare Consulting Co., Ltd. (上海葵慈健康諮詢有限公司) (Note 39)	February 8, 2018	550,000	100%	72.73%	Investment holding	
Hefei High-tech Rich Ruihe Clinic Co., Ltd. (合肥高新區瑞慈瑞合綜合門診部有限公司)	February 8, 2018	20,000	70%	70%	Examination service	
Shenzhen Rich Ruixiang Clinic Co., Ltd. (深圳瑞慈瑞香門診部)	February 9, 2018	5,000	70%	70%	Examination service	
Shanghai Rich Ruiqing Clinic Co., Ltd. (上海瑞慈瑞青門診部有限公司)	April 3, 2018	5,000	100%	100%	Examination service	
Shanghai Rich Ruishan Clinic Co., Ltd. (上海瑞慈瑞山門診部有限公司)	June 15, 2018	20,000	70%	70%	Examination service	
Shanghai Hongdun Enterprise Management Co., Ltd. (上海虹敦企業管理有限公司)	June 19, 2018	10,000	51%	51%	Investment holding	
Nanjing Advanced Integrative Clinic Co., Ltd. (南京愛德會綜合門診部有限公司)	July 5, 2018	30,000	70%	70%	Examination service	
Jinan Rich Ruiji Health Management Co., Ltd. (濟南瑞慈瑞濟健康管理有限公司)	July 11, 2018	20,000	70%	70%	Health counselling	
Jinjiang Rich Ruiquan Clinic Service Co., Ltd. (晉江瑞慈瑞泉門診部服務有限公司)	July 19, 2018	20,000	70%	70%	Examination service	
Nantong Rich Ruiyun Clinic Co., Ltd. (南通瑞慈瑞運體檢中心有限公司)	July 20, 2018	20,000	70%	70%	Examination service	
Yancheng Rich Health Management Co., Ltd. (鹽城瑞慈健康管理有限公司)	August 3, 2018	15,000	70%	70%	Investment holding	
Wuxi Yuexin Maternal and Child Nursing Service Co., Ltd. (無錫瑞慈悦馨母嬰護理服務有限公司)	September 27, 2018	5,000	71%	71%	Nursing service	
Huaian Rich Ruimao Clinic Co., Ltd. (淮安瑞慈瑞茂門診部有限公司)	November 26, 2018	5,000	70%	70%	Examination service	

For the year ended December 31, 2019

43 Subsidiaries (continued)

(b) Indirectly held subsidiaries (continued)

Subsidiaries established in the PRC (continued)

Company name	Date of incorporation	Registered capital	Effective interests held by the Group December 31, 2019 2018 Principal activities		
		RMB'000			
Shanghai Rich Ruiqiao Clinic Co., Ltd. (上海瑞慈瑞蕎門診部有限公司)	December 11, 2018	20,000	72%	72%	Examination service
Shanghai Cherry Pediatric Clinic Co., Ltd. (上海睿醫小櫻桃門診部有限公司)	November 24, 2016	5,000	100%	100%	Examination service
Shanghai Rich Ruiyuan Clinic Co., Ltd. (上海瑞慈瑞轅健康體檢中心有限公司)	January 30, 2019	5,000	70%	_	Examination service
Suqian Rich Ruiqian Clinic Co., Ltd. (宿遷瑞慈瑞謙門診部有限公司)	February 20, 2019	5,000	70%	_	Examination service
Shanghai Advanced Integrative Clinic Co., Ltd. (上海愛德會門診部有限公司)	April 25, 2019	10,000	70%	_	Examination service
Shanghai Rich Medical technology Co., Ltd. (上海瑞慈醫療科技有限公司)	May 13, 2019	30,000	100%	_	Health counselling
Shenzhen Rich Ruizhou Clinic (深圳瑞慈瑞洲健康體檢中心)	August 5, 2019	15,000	70%	-	Examination service

The English names of the PRC companies referred to above in this note represent management's best efforts in translating the Chinese names of those companies as no English names have been registered or available. The PRC companies listed above are all limited liability companies.

Changzhou Rich Financial Leasing Co., Ltd, Shanghai Fanjin Investment Management Co., Ltd. and Jiangsu Rich Medical Management Co., Ltd. ("Jiangsu Rich Management") are registered as wholly foreign owned enterprises under PRC law. All the other subsidiaries established in the PRC are held by Jiangsu Rich Management and registered as domestic companies under PRC law.

For the year ended December 31, 2019

44 Balance sheet and reserve movements of the Company

Balance sheet of the Company

	As at December 31, 2019 2018 RMB'000 RMB'000		
ASSETS			
Non-current assets			
Interests in subsidiaries	223,731	198,442	
Current assets	E 402	1 900	
Cash and cash equivalents Prepayments	5,493 360	1,809 334	
Other receivables	11		
Amounts due from related parties	611,183	619,691	
	617,047	621,834	
Total assets	840,778	820,276	
Finite statisticately to summer of the Organization			
Equity attributable to owners of the Company Share capital	1,065	1,066	
Reserves (a)	812,589	792,427	
	813,654	793,493	
Total equity	813,654	793,493	
LIABILITIES			
Current liabilities			
Trade and other payables	576	406	
Amounts due to related parties	26,548	26,377	
Total liabilities	27,124	26,783	
Total equity and liabilities	840,778	820,276	

The balance sheet of the Company was approved by the Board of Directors on March 31, 2019 and was signed on its behalf by:

Fang Yixin Director Mei Hong Director

For the year ended December 31, 2019

44 Balance sheet and reserve movements of the Company (continued)

(a) Reserve movements of the Company

	Contributed surplus RMB'000	Share premium RMB'000	Share option scheme RMB'000	Accumulated losses RMB'000	Total RMB'000
At January 1, 2018	93,464	717,007	15,399	(51,012)	774,858
Loss for the year	_	_	_	(8,249)	(8,249)
Share option scheme (Note 19)	—	_	25,818	—	25,818
At December 31, 2018	93,464	717,007	41,217	(59,261)	792,427
At January 1, 2019	93,464	717,007	41,217	(59,261)	792,427
Loss for the year	33,404	717,007	41,217	(3,757)	(3,757)
,	-	-	05.004	(3,757)	
Share option scheme (Note 19)	-	-	25,634	_	25,634
Buy-back of ordinary shares	_	(1,715)		_	(1,715)
At December 31, 2019	93,464	715,292	66,851	(63,018)	812,589

45 Dividend

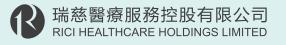
No dividend had been declared or paid during the year ended December 31, 2019 (2018:Nil) and the Board has resolved not to propose any final dividend for the year (2018: Nil).

46 Subsequent event

Since the outbreak of Coronavirus Disease 2019 (the "COVID-19 Outbreak") in January 2020, a series of precautionary and control measures have been implemented across China continuously. The COVID-19 Outbreak has certain impacts on the overall economy of the regions where our examination centers and hospitals locate and the Group's operation, the extent of which will depend on the duration of the epidemic and the implementation of the regulatory measures. As at the date of issue of these financial statements, the impacts of the COVID-19 Outbreak on the Group's general and specialty hospital operations have been limited. The Group's examination centers have gradually resumed to operation after closures in February 2020. The COVID-19 Outbreak is a non-adjusting subsequent event and its impacts will only be taken into account in the Group's financial statements subsequent to December 31, 2019. The Company will continuously pay close attention to the development of the COVID-19 Outbreak and evaluate its impacts on the Group's financial position and operating results, and cash flows.

47 Authorization for issue of the financial statements

The consolidated financial statements were approved and authorized for issue by the board of directors of the Company on March 31, 2019.



股份代號 Stock Code: 1526

於開曼群島註冊成立之有限公司 Incorporated in the Cayman Islands with limited liability