耀才迎證券

BRIGHT SMART SECURITIES

耀才證券金融集團有限公司

Bright Smart Securities & Commodities Group Limited

(於開曼群島註冊成立之有限公司) (Incorporated in the Cayman Islands with limited liability) 股份代號 Stock Code: 1428



速度提升 盈利飚升 無懼疫市 全賴有您

2019/20

Because of your great support, our profit increases a lot Because of our APP upgrade, your order will speed up and no delay

年 報 **Annual Report**

Contents 目錄

Corporate Information	公可貨料	2
Major Accomplishments	大事記	5
Branch Network	分行網絡	16
Awards	獎項	18
Financial Highlights	財務摘要	20
Chairman's Statement	主席報告	21
Management Discussion and Analysis	管理層討論與分析	33
Biographies of Directors and Senior Management	董事及高級管理層之簡歷	58
Environmental, Social and Governance Report	環境、社會及管治報告	65
Corporate Governance Report	企業管治報告	77
Directors' Report	董事會報告	95
Independent Auditor's Report	獨立核數師報告	115
Consolidated Statement of Comprehensive Income	綜合全面收益表	122
Consolidated Statement of Financial Position	綜合財務狀況表	123
Consolidated Statement of Changes in Equity	綜合權益變動表	125
Consolidated Cash Flow Statement	綜合現金流量表	126
Notes to the Financial Statements	財務報表附註	128
Five-year Financial Summary	五年財務摘要	224

Corporate Information 公司資料

EXECUTIVE DIRECTORS

Mr. Yip Mow Lum (Chairman)

Mr. Hui Yik Bun (Chief Executive Officer)

Mr. Chan Wing Shing, Wilson

INDEPENDENT NON-EXECUTIVE DIRECTORS

Mr. Yu Yun Kong Mr. Szeto Wai Sun

Mr. Ling Kwok Fai, Joseph

AUTHORISED REPRESENTATIVES

Mr. Hui Yik Bun

Mr. Chan Wing Shing, Wilson

COMPANY SECRETARY

Mr. Chan Kwan Pak

MEMBERS OF AUDIT COMMITTEE

Mr. Yu Yun Kong (Chairman)

Mr. Szeto Wai Sun

Mr. Ling Kwok Fai, Joseph

MEMBERS OF REMUNERATION COMMITTEE

Mr. Yu Yun Kong (Chairman)

Mr. Yip Mow Lum

Mr. Szeto Wai Sun

Mr. Ling Kwok Fai, Joseph

MEMBERS OF NOMINATION COMMITTEE

Mr. Yip Mow Lum (Chairman)

Mr. Yu Yun Kong

Mr. Szeto Wai Sun

Mr. Ling Kwok Fai, Joseph

執行董事

葉茂林先生(主席) 許繹彬先生(行政總裁)

陳永誠先生

獨立非執行董事

余韌剛先生 司徒維新先生 凌國輝先生

授權代表

許繹彬先生 陳永誠先生

公司秘書

陳筠栢先生

審核委員會成員

余韌剛先生(主席) 司徒維新先生 凌國輝先生

薪酬委員會成員

余韌剛先生(主席)

葉茂林先生

司徒維新先生

凌國輝先生

提名委員會成員

葉茂林先生(主席)

余韌剛先生

司徒維新先生

凌國輝先生

Corporate Information 公司資料

MEMBERS OF RISK MANAGEMENT COMMITTEE

Mr. Yu Yun Kong (Chairman)

Mr. Yip Mow Lum Mr. Hui Yik Bun Mr. Szeto Wai Sun

Mr. Ling Kwok Fai, Joseph

REGISTERED OFFICE

P.O. Box 31119
Grand Pavilion, Hibiscus Way
802 West Bay Road
Grand Cayman
KY1-1205
Cayman Islands

HEAD OFFICE AND PRINCIPAL PLACE OF BUSINESS

10th Floor and 23rd Floor, Wing On House 71 Des Voeux Road Central Central, Hong Kong

PRINCIPAL SHARE REGISTRAR AND TRANSFER OFFICE

Ocorian Trust (Cayman) Limited Clifton House, 75 Fort Street P.O. Box 1350 Grand Cayman KY1-1108 Cayman Islands

風險管理委員會成員

余韌剛先生(主席) 葉茂林先生 許繹彬先生 司徒維新先生 凌國輝先生

註冊辦事處

P.O. Box 31119 Grand Pavilion, Hibiscus Way 802 West Bay Road Grand Cayman KY1-1205 Cayman Islands

總辦事處及主要營業地點

香港中環 德輔道中71號 永安集團大廈10樓及23樓

主要股份過戶登記處

Ocorian Trust (Cayman) Limited Clifton House, 75 Fort Street P.O. Box 1350 Grand Cayman KY1-1108 Cayman Islands

Corporate Information 公司資料

HONG KONG SHARE REGISTRAR

Tricor Investor Services Limited Level 54, Hopewell Centre 183 Queen's Road East Hong Kong

PRINCIPAL BANKERS

Bank of China (Hong Kong) Limited Bank of Communications Co., Ltd. Hong Kong Branch China CITIC Bank International Limited China Construction Bank (Asia) Corporation Limited China Merchants Bank Co., Ltd., Hong Kong Branch China Minsheng Banking Corp., Ltd., Hong Kong Branch Chong Hing Bank Limited CMB Wing Lung Bank Limited Dah Sing Bank, Limited DBS Bank (Hong Kong) Limited Fubon Bank (Hong Kong) Limited Hang Seng Bank Limited Industrial and Commercial Bank of China (Asia) Limited OCBC Wing Hang Bank Limited Shanghai Commercial Bank Limited The Bank of East Asia, Limited The Hongkong and Shanghai Banking Corporation Limited

AUDITOR

KPMG

Certified Public Accountants
Public Interest Entity Auditor registered in accordance with the
Financial Reporting Council Ordinance

WEBSITE

https://www.bsgroup.com.hk

香港股份過戶登記處

卓佳證券登記有限公司 香港 皇后大道東183號 合和中心54樓

主要往來銀行

中國銀行(香港)有限公司 交通銀行股份有限公司香港分行 中信銀行(國際)有限公司 中國建設銀行(亞洲)股份有限公司 招商銀行股份有限公司香港分行 中國民生銀行股份有限公司香港分行 創興銀行有限公司 招商永隆銀行有限公司 大新銀行有限公司 星展銀行(香港)有限公司 富邦銀行(香港)有限公司 恒生銀行有限公司 中國工商銀行(亞洲)有限公司 華僑永亨銀行有限公司 上海商業銀行有限公司 東亞銀行有限公司 香港上海滙豐銀行有限公司

核數師

畢馬威會計師事務所 執業會計師 按照財務匯報局條例註冊之公眾利益實體 核數師

網站

https://www.bsgroup.com.hk

2019

二零一九年

April 4月

Two state-of-the-art mobile trading applications (apps), namely BS Securities (Baobao) and BS Futures (Doudou), have been well received by the market and were downloaded over 30,000 times in the first month since their launch in early February 2019. In recognition of its outstanding results in the development of these two trading apps, the Group won the "Outstanding Stock and Futures Trading App Development Award" in the 19th Capital Outstanding Enterprise Awards granted by CAPITAL

自二零一九年二月初推出「耀才證券(寶寶)」和「耀才期貨(豆豆)」兩大頂尖交易手機應用程式(APP)後,轉瞬間備受市場好評,首月下載量即已突破三萬,更榮獲《資本雜誌》舉辦之「第十九屆資本傑出企業成就獎」頒發「傑出股票及期貨交易App程式研發」獎,以表彰本集團於兩大交易APP研發上取得的卓越成效

To express gratitude to both the frontline and back office staff for their hard work and contributions to the steady growth of the Group's profit, Ms. Yip Wing Yan, Jacquelyn, the Assistant to Chairman of the Group, organised and held a staff barbecue to show appreciation to the entire staff, boost their morale and forge closer internal relationships

為答謝一眾前線後防員工一直為本集團默 默耕耘,令本集團盈利得以保持穩健增長, 集團主席助理葉頴恩全力策劃及籌辦「耀才 BB『燒』同樂日」慰勞全體員工,藉此強化員 工士氣,促進企業內部關係更融洽



Mr. Hui Yik Bun, the executive director and Chief Executive Officer of the Group, received the award from Mr. Jimmy Kwok (left), the chairman of Federation of Hong Kong Industries (FHKI)

香港工業總會主席郭振華先生(左)頒授殊榮予本集團執 行董事兼行政總裁許繹彬先生



Ms. Yip Wing Yan, Jacquelyn (front row, sixth from left), the Assistant to Chairman of the Group, organised the staff barbecue with lucky draw and group games that brought cheer to the staff

集團主席助理葉頴恩小姐(前排左六)策動「耀才BB 『燒』 同樂日」,並大搞抽獎及團體遊戲,一眾員工雀躍萬分

May 5月

To support charities, Mr. Yip Mow Lum, the Chairman of the Group, donated over HK\$1 million to charities by making a gift of HK\$300,000 to the Community Chest of Hong Kong and placing a successful bid of nearly HK\$800,000 for a precious fish maw in a charity auction named Renowned Chefs for the Chest Charity Dinner — Greater Bay Area Night

集團主席葉茂林先生為善不甘後人,不但慷慨捐款三十萬港元予香港公益金,更在「名廚薈萃為公益晚宴之大灣區之夜」上參與慈善拍賣,豪斥近八十萬港元投得名貴花膠,合共捐出逾百萬港元



Mr. Yip Mow Lum (third from left), the Chairman of the Group, participated and placed a successful bid of nearly HK\$800,000 for a precious fish maw in a charity auction named Renowned Chefs for the Chest Charity Dinner — Greater Bay Area Night

集團主席葉茂林先生(左三)參與「名廚薈萃為公益晚宴之 大灣區之夜」之慈善拍賣,豪斥近八十萬港元投得名貴 花膠



On behalf of the Group, Mr. Hui Yik Bun, the executive director and Chief Executive Officer of the Group, handed a cheque to Mr. Stan Tang, the chairman of the organising committee of Community for the Chest on TV, on stage at the Community Chest Charity Show 2019 集團執行董事兼行政總裁許繹彬先生於「公益金萬眾同心50年」電視籌款活動上,代表集團上台頒贈支票予「萬眾同心公益金」籌委會主席鄧耀昇先生

Organised by Bright Smart in collaboration with the Chicago Mercantile Exchange (CME), an investment seminar about the stock and property markets of Hong Kong and the United States was attended by an audience of over 1,000 investors. The seminar analyzed the future trends of Hong Kong's stock and property markets as well as the US stock market in order to help investors devise their investment plans for the second half of the year

耀才夥拍芝加哥商品交易所合辦《港美股樓 大拆解》過千人投資講座,為一眾投資者分 析本港股市、樓市以及美股市場的前瞻走 勢,助投資者部署下半年的投資策略



Several experts were invited to speak to over 1,000 investors at the investment seminar about the stock and property markets of Hong Kong and the United States organised by Bright Smart in collaboration with CME. From left: Mr. Chik Yiu Fai, Stanley, the head of the Group's research department, Mr. Hui Yik Bun, the executive director and Chief Executive Officer of the Group, Ms. Rachel Wong, the Manager of Client Development & Sales-Retail of CME, Mr. Jonathan Ng, the "US Stock Captain", Dr. Jacinto M L Tong, the Vice-Chairman and Chief Executive Officer of Gale Well Group, and Mr. Wong Kwok Ying, Alex, the director of asset management of Ample Capital

耀才夥拍芝加哥商品交易所合辦《港美股樓大拆解》過千人投資講座,邀請多位投資專家擔任主講嘉賓。左起:集團研究部總監植耀輝先生、集團執行董事兼行政總裁許繹彬先生、芝商所零售業務客戶發展與銷售經理王聞惠小姐、美股隊長吳瑞麟先生、紀惠集團副主席及行政總裁湯文亮博士、豐盛金融資產管理董事黃國英先生

Bearing its corporate social responsibility in mind, the Group continued to make contributions to charities and has been named a Caring Company by the Hong Kong Council of Social Service (HKCSS) for 9 consecutive years

本集團不忘履行社會企業責任,致力為慈善業務作出貢獻,連續九年榮膺由《香港社會服務聯會》(社聯)頒發的「商界展關懷」的獎項



with professional services and great strength, the Group was granted the Junding Award for comprehensive securities brokers in Hong Kong by two media in China, namely Securities Times and Quanshang CN. Being the first award under the Junding Awards designated for Hong Kong, this award was granted by an expert panel comprised of representatives from regulators and major players in the industry. Winning this award demonstrated the market's recognition of the brand name of the Group's broking services

本集團憑着專業的服務及雄厚的實力,榮 獲由內地媒體《證券時報》及《券商中國》頒 發「香港全能證券經紀商君鼎獎」。該獎項 更首次增設香港區大獎,並由監管機構 業界代表組成專家評審委員會,本集團 幸成為箇中得獎企業獲此殊榮,足證集團 在經紀業務服務品牌上備受肯定



Mr. Hui Yik Bun, the executive director and Chief Executive Officer of the Group, received the award from a representative of Securities Times, a mainland media 集團執行董事兼行政總裁許繹彬先生從內地媒體《證券時報》之頒獎代表手上接受獎項

June

6月

In active support of charities, the Group donated a seven-digit amount to Caritas Hong Kong with the aim of spurring donations and services and enlisting every little help from the public to advance the cause of love

> 本集團為善最樂,慷慨捐贈七位數字金額 的善款鼎力贊助香港明愛,藉此呼籲社會 大眾共襄善舉,集腋成裘,實行出錢出力 弘揚愛心



Being generous in spirit, the Group, donated a seven-digit amount to Caritas Hong Kong. Cardinal John Tong Hon (fourth from left) took a picture with public benefactors including Mr. Yip Mow Lum (third from the left), the Chairman of the Group, and Dr. Jacinto M L Tong (fifth from left)

本集團為慈善毫不吝嗇,慷慨捐贈七位數字金額的善款 予香港明愛,圖為集團主席葉茂林先生(左三)與湯漢樞機(左四)及湯文亮博士(左五)等一眾社會賢達合照

The Group is a longtime supporter of a healthy lifestyle. With the aim of supporting the development of squash, advocating an active and healthy lifestyle and promoting the philosophy and practice of "lifetime sports", the Group title-sponsored the Bright Smart Securities Hong Kong Squash Championships 2019 again during the year in full support of Hong Kong Squash for the third consecutive year since 2017

本集團一直提倡健康生活,自二零一七年起連續三年鼎力支持香港壁球總會,今年再度冠名贊助「耀才證券香港壁球錦標賽2019」,以此推動壁球運動的發展,以及推廣運動建立健康人生,培養「終身運動」的思想和習慣



Mr. Hui Yik Bun (fourth from right), the executive director and Chief Executive Officer of the Group, and Mr. Duncan Chiu (third from right) presented awards to the winners of the Bright Smart Securities Hong Kong Squash Championships 2019

集團執行董事兼行政總裁許繹彬先生(右四)及丘達根先生(右三)頒授獎項予「耀才證券香港壁球錦標賽2019」之優勝者

July 7月

In collaboration with Samsung Asset Management, the Group organised the Stock, Residential Property, Shop, Fortune-telling and ETF Investment Conference, which was a multi-disciplinary event that comprehensively analyzed the momentum and trends in the investment market. This event attracted an audience of nearly 500 and the response was overwhelming

本集團與三星資產運用合作,再度跨界舉辦《2019下半年「股、樓、舖、玄、ETF投資攻略大型講座》,與投資者以不同的角度一同分析投資市場的動態和走勢,吸引近五百名觀眾參加,反應熱烈



Prominent experts from a wide range of disciplines spoke at this conference organised by the Group in collaboration with Samsung Asset Management. From left: Mr. Chik Yiu Fai, Stanley, the head of the Group's research department, Mr. Thomas Lam, the executive director and Head of Valuation & Advisory of Knight Frank, Mr. Hui Yik Bun, the executive director and Chief Executive Officer of the Group, Master Szeto Ken, an expert in Chinese astrology, fortune-telling, rites and feng shui, Ms. Joanne Siu, the ETF Sales Director of Samsung Asset Management, and Prof. Chong Tai Leung, Terence, an associate professor of Economics, The Chinese University of Hong Kong

本集團與三星資產運用合辦大型講座,雲集各界重量級名家,左起:集團研究部總監植耀輝先生、萊坊高級董事及估價及諮詢主管林浩文先生、集團執行董事兼行政總裁許繹彬先生、六壬玄術法科風水師傅司徒法基先生、三星資產運用ETF業務銷售總管蕭曉婷小姐、香港中文大學經濟學系副教授莊太量先生

November

11月

The Group held a press conference in relation to Bright Smart's latest strategies and economic forecast for 2020 as well as the results of its retail investor survey. At this press conference, the Group unveiled its groundbreaking strategies for 2020, announced the results of its large-scale retail investor survey and revealed its latest forecast for the stock and futures market in 2020. The conference was attended and widely reported and covered by many well known media in China and Hong Kong 本集團舉行「2020年耀才最新攻勢、經濟前



瞻暨散戶民意調查結果媒體發佈會」,於會上揭曉集團二零二零年震撼性的最新攻勢,並公佈大型散戶民意調查結果,以及披露二零二零年股票及期貨市場的最新走勢前瞻。是次發佈會獲中

港大部分知名傳媒機構出席,發表內容亦獲媒體廣泛報道

December

12月

Famous for its quality, tailored, comprehensive and professional services, the Group received the Hong Kong Outstanding Enterprise Award for the eighth consecutive year as well as the Extraordinary Enterprise Award for its years of outstanding achievements from Economic Digest, thereby demonstrating the extraordinary strength of the Group 本集團以優質、貼身、全面、專業的服務而聞名,連續八年榮獲《經濟一週》頒授「香港傑出企業大獎」,並憑着連續多年獲獎,一同獲頒「非凡企業大獎」,足證本集團實力非凡



Furthermore, the Group won the Listed Company Award of Excellence in 2019 from Hong Kong Economic Journal for the third consecutive year

本集團再下一城,連續三年勇奪由《信報財經新聞》頒發的「上市公司卓越大獎2019」

In recognition of the outstanding performance of its fast, stable, convenient and safe securities trading apps, namely Baobao and Doudou, as well as Bright Smart's contribution to industry development, the Group, among all the financial institutions, obtained the award for outstanding securities and futures trading app in the Banking & Finance Awards 2019 granted by Sky Post

憑藉快速、穩健、方便、安全的證券交易 手機程式,成功於云云金融機構中脱穎而 出,獲《晴報》舉辦之「Banking & Finance Awards 2019」頒發「傑出證券及期貨交易手 機程式大獎」,以嘉許耀才集團於「寶寶」及 「豆豆」APP提供的卓越表現,並為業界發 展作出重要的推動

To reflect its philosophy of treasuring, retaining and nurturing talents, the Group spent six digits on holding a Christmas celebration at Disneyland to show its appreciation to its dedicated staff for their year-long contributions to the Group's reputation. This social activity fostered interaction, communication and cohesion among the staff

本集團秉承「愛才、惜才、育才」的理念,為感激員工整年來盡心盡力與耀才打拼,令本集團贏得各界褒獎,本集團斥資六位數銀碼,舉辦「耀才迪士尼聖誕同樂日」以示鼓勵,藉着聯誼活動促進員工之間的互動和溝通,增強彼此凝聚力



Mr. Hui Yik Bun (right), the executive director and Chief Executive Officer of the Group, received the award for outstanding securities and futures trading app from Prof. Francis T. Lui, the former Head of the Department of Economics at the Hong Kong University of Science and Technology

集團執行董事兼行政總裁許繹彬先生(右)從香港科技大學經濟系前系主任雷鼎鳴教授手中接受「傑出證券及期貨交易手機程式大獎」殊榮



To honour the value of the staff, invest in talent development and improve staff benefits, Ms. Yip Wing Yan, Jacquelyn (front row, eighth from left), the Assistant to Chairman of the Group, served as the organiser of the Christmas celebration at Disneyland

主席助理葉頴恩小姐(前排左八)作為「迪士尼聖誕同樂日」的活動策劃人,尤其重視員工,不斷投放資源培育優秀人才,以及積極優化員工福利

2020

二零二零年

January

1月

> In celebration of the tenth anniversary of its listing, the Group declared to distribute a one-time special dividend of 80.00 HK cents per ordinary share in order to express its gratitude to the shareholders for their support over the years

本集團為慶祝「上市十週年」,宣派一次性特別股息每股普通股80.00港仙,以答謝股東多年來的支持

The Group has been sponsoring the Joyful Charity Run organised by Joyful (Mental Health) Foundation for 11 consecutive years to arouse public concern over, and understanding of, mood disorder

本集團連續十一年鼎力贊助由「心晴行動慈善基金」舉辦的「心晴跑◆跑傳情」慈善跑活動,藉此喚起社會大眾對情緒病的關注及認識



With the enthusiastic participation of Mr. Hui Yik Bun, the executive director and Chief Executive Officer of the Group, together with a group of staff members, the Group won the most active participant award

集團執行董事兼行政總裁許繹彬先生身體力行與多名員工一同投入賽事,更摘取「最踴躍參與大獎」之殊榮

In full support of a forum on new investment opportunities across the globe in 2020, Mr. Hui Yik Bun, the executive director and Chief Executive Officer of the Group, and Mr. Chik Yiu Fai, Stanley, the head of the Group's research department, acted as the main speakers of the forum and analysed the latest development in the stock market for investors

本集團鼎力贊助「2020環球投資新機遇論壇」,集團執行董事兼行政總裁許繹彬先生以及研究部總監植耀輝先生擔任主講嘉賓,為投資者分析股票市場的最新動態

Q,

February

2月

In view of the impact of the novel coronavirus epidemic on Hong Kong, Mr. Yip Mow Lum, the Chairman of the Group, showed his support for frontline medical workers by donating HK\$10 million in the name of the Yip Mow Lum Charity Fund to the Hospital Authority (HA) of Hong Kong for its use during the fight against the virus with the aim of arousing public concern over the difficulties faced by the frontline medical workers during the epidemic

鑑於香港飽受新冠病毒疫情肆虐,集團主席葉茂林先生盼能為前線醫護人員盡一份綿力,以「葉茂林慈善基金」名義捐款一千萬港元予香港醫院管理局,作為醫管局抗疫的相關用途,以喚醒社會各界人士對抗疫戰中的前線醫護人員的苦況多多關注



Mr. Yip Mow Lum (third from left), the Chairman of the Group, donated HK\$10 million in the name of the Yip Mow Lum Charity Fund to HA to support its fight against the epidemic. Representatives including Mr Henry FAN Hung-ling (fourth from left), the chairman of HA, and Dr. Ko Wing Man (fifth from left) received the cheque. From left: Dr. Chan Chun Kwong (first from left), Mr. Raymond Wong (second from left), the senior advisor of Bright Smart Securities, Dr. Ko Pat Sing, Tony (sixth from left), the Chief Executive of HA, and Dr. Chan Yu-Sang Dickson (seventh from left)

集團主席葉茂林先生(左三)以「葉茂林慈善基金」名義,捐款一千萬港元予醫管局協助抗疫,並由醫管局主席范鴻齡先生(左四)及高永文醫生(左五)等代表接受支票。左起:陳真光醫生(左一)、耀才證券高級顧問黃健財先生(左二)、醫管局行政總裁高拔陞先生(左六),及陳雨生醫生(左七)等代表一齊合照

The Group has always had a keen sense of proactive planning and forward thinking, and set up a backup office with an area of over 20,000 square feet as well as equipment and facilities equivalent to the head office in Central as early as 5 years ago in a core area of Kowloon. This move is unique in the industry. During the epidemic this year, the Group has made arrangement for its staff members to work at the head office in Central and the backup office in Kowloon in order to maintain quality customer services while safeguarding the health of the staff and preventing overcrowding. On the other hand, some of the peers could only provide limited service under workin-shifts arrangement due to regulatory requirements

· 本集團具備「未雨綢繆,居安思危」的觸覺, 早在五年前,已在九龍核心地段設立超過





二萬平方呎的後備辦公室,無論設備及規格均與中環總辦事處無異,全行獨有。今年疫情肆虐期間,本集團為員工健康着想,避免過度聚集,故安排員工於中環總辦事處及九龍後備辦公室工作,以繼續為客戶提供高水平的服務;而部份同業亦因監管機構條例所限而只能分批上班,僅能提供有限度的服務

The Group endeavours to provide education to the investors by holding regular investment seminars of different kinds as well as stock and futures investment simulation competitions with a view to exposing investors to different financial products. As such, the Group ranked first among Top 3 Active Exchange Participant in Stock Futures, Top 3 Active Exchange Participant in Stock Options and Top 3 Active Exchange Participant in Weekly Index Options by HKEx, thereby becoming the biggest winner in the HKEx Equity Derivatives Awards in 2019

本集團致力推廣投資者教育,定期籌辦各類型的投資教學講座,和舉行股票與期及模擬投資比賽,讓更多投資者可以接別個完體,因而連奪香港與人會。 一個第一,包括:「三大最活躍股票期別經紀商大獎」第一名、「三大最活躍股票期期經經紀商大獎」第一名,成為是次「股本衍生產品大獎2019」中,獲獎最多的「大贏家」



Mr. Yip Mow Lum (left), the Chairman of the Group, received three awards from Mr. Joe Zhou, the Senior Vice President of Global Client Development, Markets Division, HKEx

集團主席葉茂林先生(左)從香港交易所市場科客戶業務發展部高級副總裁周曉殷先生手中,接受三項殊榮

Branch Network 分行網絡

HONG KONG 香港

Hong Kong Headquarters	10/F & 23/F (Sales & Customer Services Department),	(852) 2537 1371
	Wing On House, 71 Des Voeux Road Central, Central	
香港總辦事處	中環德輔道中71號永安集團大廈10樓全層及23樓全層	
	(銷售及客戶服務部)	
Central Branch	Mezzanine Floor, Peter Building, 58-60 Queen's Road Central	(852) 3961 6688
中環分行	中環皇后大道中58-60號振邦大廈閣樓	
Wanchai Branch	1/F, Henning House, 385-391 Hennessy Road	(852) 3127 0888
灣仔分行	灣仔軒尼詩道385-391號軒寧大廈1樓全層	

KOWLOON 九龍

Kowloon Headquarters	Mezzanine Floor and First Floor, Honour House, 375-381 Nathan Road	(852) 3604 1888
九龍總辦事處	九龍彌敦道375-381號金勳大廈閣樓及1樓全層	
Mongkok Golden Hill Branch	1/F, Golden Hill Commercial Building, 39-41 Argyle Street	(852) 3188 0928
旺角金山分行	旺角亞皆老街39-41號金山商業大廈1樓	
Kwun Tong Branch	Shops 4-6, G/F, Yee On Centre, 45 Hong Ning Road	(852) 3768 0888
觀塘分行	觀塘康寧道45號宜安中心地下4至6號舖	
Sham Shui Po Branch	G/F, 39 Yen Chow Street	(852) 3666 5688
深水埗分行	深水埗欽州街39號舖地下	

NEW TERRITORIES 新界

Tsuen Wan Branch	G/F & Cockloft, Sze Yuen Mansion, 253 Sha Tsui Road	(852) 3929 2798
荃灣分行	荃灣沙咀道253號思源樓地下及閣樓	
Tai Wai Branch	Shop 2B, G/F & Cockloft, On Tai Building, 11 Chik Fai Street	(852) 3763 3488
大圍分行	大圍積輝街11號安泰樓2B號舖地下及閣樓	
Tai Po Branch	G/F, 141-145 Kwong Fuk Road	(852) 3763 3388
大埔分行	大埔廣福道141-145號舖地下	
Sheung Shui Branch	Shop D, G/F & Cockloft, 80 Lung Sum Avenue	(852) 3768 7188
上水分行	上水龍琛路80號地下D舖及閣樓	
Yuen Long Branch	Shop No. 5, G/F., Kan Yip Building, No. 225-237 Castle Peak Road, Yuen Long	(852) 3926 2688
元朗分行	元朗青山公路元朗段225-237號勤業樓地下5號舖	
Tuen Mun Branch	Shop 23, G/F, Honley Court, Nos.94-110 Tuen Mun Heung Sze Wui Road,	(852) 3193 1688
	Tuen Mun	
屯門分行	屯門鄉事會路 94-110 號康利中心地下 23 號舖	

BRIGHT SMART MOBILE TEACHING CENTRE 耀才教學專車

(852) 6282 6635

Branch Network 分行網絡



Awards 獎項



Awards 獎項

- Caring Company by the Hong Kong Council of Social Service
- Outstanding Social Caring Organisation Award by Social Enterprise Research
- Top 3 Active Exchange Participant in Weekly Index Options by HKEx
- Top 3 Active Exchange Participant in Stock Options by HKEx
- Top 3 Active Exchange Participant in Stock Futures by HKEx
- Listed Company Award of Excellence 2019 by Hong Kong Economic Journal
- Medal of Gratitude by Hong Kong Squash
- Medal of Gratitude by Joyful (Mental Health) Foundation
- The award for outstanding securities and futures trading app by Sky Post
- Junding Award for comprehensive securities brokers in Hong Kong by Securities Times and Quanshang CN

 11. Outstanding Stock and Futures Trading App Development Award by CAPITAL

 12. Hong Kong Top Brand Mark ("Top Mark") by Hong Kong Top Service Brand

- Became a derivatives trading member of the Singapore Exchange
 Top Securities Firms in RMB Currency Futures Trading by HKEx
 Extraordinary Enterprise Award 2019 by Economic Digest

- 16. Hong Kong Outstanding Enterprise Award 2019 by Economic Digest

- 香港社會服務聯會 商界展關懷 社會企業研究院 社會關愛企業卓越獎

 - 香港交易所 「三大最活躍每周指數期權經紀商」大獎香港交易所 「三大最活躍股票期權經紀商」大獎香港交易所 「三大最活躍股票期貨經紀商」大獎

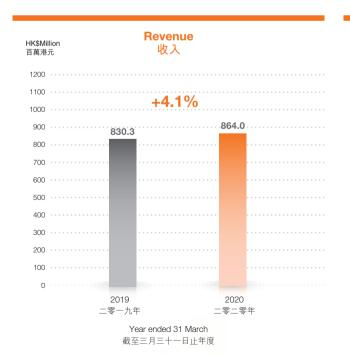
 - 《信報財經新聞》-上市公司卓越大獎2019
 - 香港壁球總會感謝獎座
- 心晴行動慈善基金感謝獎座
- 《晴報》-傑出證券及期貨交易手機程式大獎
- 《證券時報》/《券商中國》- 香港全能證券經紀商 君鼎獎
- 11. 《資本雜誌》— 傑出股票及期貨交易 App 程式研發大獎 12. 香港服務名牌 香港名牌標識(TOP嘜) 13. 成為新加坡期貨交易所會員

- 14. 香港交易所一「人民幣貨幣期貨最高交易量之證券商」 15. 《經濟一週》—非凡企業大獎 2019 16. 《經濟一週》— 香港傑出企業大獎2019



Financial Highlights 財務摘要

		Year ended 31 March 截至三月三十一日止年度		
		2020	2019	Increment/ (Decrement) 增加/
		二零二零年 \$'000 千元	二零一九年 \$'000 千元	(減少) %
Revenue Other income	收入 其他收益	864,017 239,503	830,305 212,440	4.1 12.7
Profit from operations Profit before taxation	經營溢利 除税前溢利	667,089 528,911	639,785 499,185	4.3 6.0
Profit for the year	年內溢利	470,978	440,928	6.8
Total comprehensive income attributable to equity shareholders	權益股東應佔全面收益總額	471,211	441,178	6.8
Basic earnings per share (HK cents)	每股基本盈利(港仙)	27.75	25.98	6.8
Diluted earnings per share (HK cents)	每股攤薄盈利(港仙)	27.75	25.98	6.8
Special dividend per share on 1,697,296,308 shares	就1,697,296,308股股份宣派之 每股特別股息	80.00	_	_
Final dividend per share (HK cents) (31 March 2020: 1,697,296,308 shares, 31 March 2019: 1,697,296,308 shares)	每股末期股息(港仙) (二零二零年三月三十一日: 1,697,296,308股, 二零一九年三月三十一日: 1,697,296,308股)	28.00	7.80	259.0







In 2019, Hong Kong suffered from both external and internal blows. The stock market of Hong Kong started the year with a strong rally as the Hang Seng Index ("HSI") soared above 30,000 points. However, the bullish HSI retreated by over 3,000 points in May since the trade war between China and the United States ("US") intensified and Donald Trump, the US President, unexpectedly implemented hefty duties on Chinese imports. Following that, social unrest in Hong Kong persisted and intensified since June. Given such external and internal pressures, Hong Kong's stock market has plummeted down. What is more, misfortunes seldom come singly. Another grave unexpected "black swan" event erupted at the start of 2020. The sudden outbreak of novel coronavirus pneumonia (COVID-19) in mainland China prompted the Hong Kong government to unprecedentedly close most of its busy sea, land and air border crossings with the mainland to curb incoming travellers. It also imposed extraordinary measures such as shutting down schools and businesses and implementing a prohibition on group gathering. A number of sectors, such as the travel, retail, catering, hotel, education, physical store shopping, recreation and even beauty industries, were the first to bear the brunt of the epidemic. As the whole world shuts down, all industries go down. Hong Kong's unemployment rate surged from 2.8%, which was the lowest rate in two decades, in the second quarter last year to 4.2% in the first guarter this year. Future economy and employment market look bleak.

二零一九年香港備受外憂內患挾擊,港股去年 一開局勢頭強勁,恒生指數一度升穿三萬點大 關,惟五月份中美貿易戰激化,美國總統特朗 普突然反面落實重税,拖累原本士氣如虹的 港股急挫逾三千點。及後踏入六月起,本港社 會風波不斷,並愈趨白熱化,令港股備受內外 交困,不斷向下沉底。所謂福無重至、禍不單 行,進入二零二零年,更大的一隻無法預算的 「黑天鵝」又出現,內地爆發新型冠狀病毒肺炎 (COVID-19)疫症,疫情來勢洶洶,中港兩地交往 頻繁,港府隨即更史無前例地下令封閉大部分 海陸空關口以遏制入境人流,並宣布停學、停 工、社交限聚令等非常措施,旅遊、零售、餐 飲、酒店、教育、商舖,甚至康體美容等行業, 首當其衝陷入困境,在世界停頓下瀕臨百業蕭 條,拖累本港失業率由去年次季2.8%的二十年 低位,大幅上升至今年首季的4.2%,未來經濟 及就業前景不容樂觀。

Hit by the epidemic, the GDP of mainland China for the first quarter of the year dipped by 6.8% as compared with the corresponding period of last year, marking the first negative growth since records began in 1992. Given the uncertain economic outlook, consumer sentiment in China tumbled. On the other hand, the bullish US stock market also drifted with the stream and fell from its highs. In just about a month, all of the accumulated growth of 36% since 2019 in Dow Jones Industrial Average has evaporated. Hong Kong's stock market sentiment was inevitably affected. According to the statistics of Hong Kong Exchanges and Clearing Limited ("HKEx"), average daily transaction volume for the year was approximately HK\$92.24 billion, representing a decrease of approximately 4.1% from approximately HK\$96.23 billion for the corresponding period of last year. Due to the lingering unfavourable market sentiment. a total of about 37 securities firms have ceased operation between 1 March 2019 and 1 April 2020. With the uncertain economic outlook, the consolidation of the securities industry is expected to continue. Unlisted securities firms with smaller scale and capital will face difficulties in winning clients' trust and unavoidably be prone to closure. Only top-notch big firms with superior strength can survive in the fierce competition.

According to statistics, the Group outperformed the market as a whole. Notwithstanding a decrease of 4.1% in the average daily transaction volume of HKEx, not only did the Group maintain positive results, but it also recorded a year-on-year increase of 6.8% in net profit for the year. I am pleased to present the results of Bright Smart Securities & Commodities Group Limited (the "Company") and its subsidiaries (collectively, the "Group") for the year ended 31 March 2020 (the "Year") to the shareholders. The Group recorded a total revenue for the Year of HK\$864.0 million (2019: HK\$830.3 million), representing an increase of 4.1% as compared to that for the year ended 31 March 2019 (the "Prior Year"). In particular, brokerage commission income increased by 4.0% year-on-year to HK\$516.2 million (2019: HK\$496.3 million), while interest from margin financing increased by 0.3% to HK\$302.5 million (2019: HK\$301.5 million) as compared with the Prior Year.

受到疫情衝擊,內地今年第一季國內生產總值 較去年同期下降6.8%,是一九九二年有紀錄以 來,首次出現負值。市道前景不明朗,內地居 民消費意欲大減,同時,牛氣衝天的美股亦無 一倖免,指數由高位跌落凡間,短短一個多月 間,道瓊斯工業平均指數自二零一九年起累積 的36%升幅已經全數蒸發,拖累港股交投氣氛 自然大受影響。根據香港交易及結算所有限公 司(簡稱[交易所])的統計資料,本年度日均交 易額約為922.4億港元,較去年度日均交易額約 962.3億港元,下跌約4.1%。由於市況持續低迷 拖累,自二零一九年三月一日至二零二零年四月 一日為止,總共錄得約37間證券商停止營運;未 來經濟前景未明的情況下,證券業汰弱留強潮 相信會仍然持續,規模較小、資本額少而又非 上市券商難獲得客戶的信任,倒閉潮將勢所難 免,只有實力超卓的龍頭大行才能在淘汰賽中 屹立不倒。

由數據反映,本集團業績優於大市,交易所日均交易額下跌4.1%,集團業績非但沒有跟隨大市下跌,本年度純利反而按年上升6.8%。本人欣然向各位股東提呈耀才證券金融集團有限公司(「本公司」)及其附屬公司(統稱「本集團」)截至二零二零年三月三十一日止年度(「本年度」)之二零一九年:830.3百萬港元),較截至二零一九年:496.3百萬港元),按年上升4.0%,孖展借貸利息達302.5百萬港元(二零一九年:301.5百萬港元),較上年度上升0.3%。

Profit for the Year increased by 6.8% to HK\$471.0 million (2019: HK\$440.9 million) as compared with the Prior Year. Basic earnings per share were 27.75 HK cents (2019: 25.98 HK cents), representing a year-on-year increase of 6.8%. In celebration of the tenth anniversary of its listing, the Group declared and paid a one-off special dividend of 80.00 HK cents per ordinary share during the year. On the other hand, the worldwide spread of the unforeseen novel coronavirus epidemic during the Year has dragged the global economy to its trough with no recent recovery expected to be seen, and the situation is grimmer than that caused by the SARS outbreak in 2003 and the financial crisis in 2008. As such, the Company timely reviewed its dividend policy without affecting its foreseeable future cash flow, financial condition and sustainable operation, and decided to increase dividends this year to help shareholders resolve their urgent needs. Therefore, the board of directors of the Company (the "Board") recommended the payment of a final dividend of 28.00 HK cents per share (2019: 7.80 HK cents per share) for the Year. As at 31 March 2020, the total number of the Group's client accounts reached 337,804, representing an increase of 19.3% over that of 283.181 as at 31 March 2019. Client assets (including cash and stocks) was HK\$41.9 billion (31 March 2019: HK\$46.1 billion), representing a decrease of 9.1% as compared with the Prior Year.

百萬港元),較上年度上升6.8%,而每股基本盈 利為27.75港仙(二零一九年:25.98港仙),同比 上升6.8%。早前,本集團為慶祝上市踏入十周 年,於本年度內宣派及派付一次性特別股息每股 普通股80.00港仙。另外,鑑於本年度全球各國 受到突如其來的新冠狀病毒持續肆虐的影響, 全球經濟陷於前所未見困境,全球經濟估計復 原無期,相比二零零三年沙士及二零零八年金融 海嘯更見嚴重。有見及此,本公司在沒有影響 可見將來的現金流、財政及持續營運下,適時 檢討派息政策,決定於本年度增加派息,以助 股東解決燃眉之急。因此,本公司董事會(「董 事會」)建議就本年度派發末期股息每股28.00 港仙(二零一九年:每股7.80港仙)。本集團於二 零二零年三月三十一日之客戶口總數達337,804 個,較二零一九年三月三十一日之客戶戶口總數 283,181個,增幅達19.3%。客戶資產(包括現金 及股票)為419億港元(二零一九年月三十一日: 461億港元),較上年度下跌9.1%。

本年度溢利為471.0百萬港元(二零一九年:440.9

The outstanding performance of the Group was attributable to the following comparative advantages:

I. The Group has always had a keen sense of proactive planning and forward thinking. As early as 2015, it set up a backup office to cope with major unexpected crises such as epidemics, natural disasters and accidents. With the unprecedented pandemic outbreak in Hong Kong this year, this backup office is put into good use. This move is unprecedented and unique in Hong Kong's securities industry. Located in the core area of Kowloon, the backup office has a total area of over 20,000 square feet as well as equipment and facilities equivalent to the head office in Central. As such, the Group can still operate as usual without interruption despite any emergencies. On the other hand, most of the peers can only provide limited services or even go out of business when faced with unexpected incidents.

本集團取得驕人業績,全賴具備以下優勢:

- 2. Two proprietary trading apps, BS Securities (Baobao) and BS Futures (Doudou), have been well received by investors since their eye-catching launch last year. The following statistics show that the unfailing effort paid off:
 - i. The number of transactions conducted via Baobao app during the first quarter of 2020 surged by 91.7% as compared with the prior quarter
 - ii. The number of accounts opened through Baobao and Doudou apps during the first quarter of 2020 jumped by 64.4% as compared with the prior quarter
 - iii. The usage volume of active users of Baobao app for the first quarter of 2020 leaped by over 57.8% as compared with the prior quarter
 - iv. The total number of orders for the first quarter of 2020 was nearly 4 million, representing a substantial increase of approximately 47.6% as compared with the prior quarter
 - v. The total number of downloads of Baobao and Doudou apps for the first quarter of 2020 rose by approximately 40.8% as compared with the prior quarter of nearly 300,000
 - vi. The total number of active users of the online trading system for the first quarter of 2020 increased by 26.7% as compared with the prior quarter

- 2. 「耀才證券(寶寶)」和「耀才期貨(豆豆)」兩大交易APP自去年強勢推出後,深受投資者歡迎,從以下數據顯示,本集團的努力終得到回報,詳情如下:
 - i. 二零二零年首季「寶寶」APP的交易宗 數較上季度大幅飆升91.7%
 - ii. 二零二零年首季透過「寶寶」和「豆豆」 兩大交易APP之開戶量,較上季度飆 升64.4%
 - iii. 二零二零年首季「寶寶」APP的活躍用 戶用量較上季度激增超過57.8%
 - iv. 二零二零年首季落盤總量更直逼四百 萬次,較上季度大升約47.6%
 - v. 二零二零年首季「寶寶」和「豆豆」兩大 交易APP總下載量,較上季度上升約 40.8%,總下載量直逼三十萬次
 - vi. 二零二零年首季網上交易系統的活躍 用戶總量較上季度增加26.7%



主席報告

- 3. Staying abreast of market trend, the Group has adopted some market-oriented strategies and put forth some offers such as:
 - i. Margin lending ratio up to 95% at interest rates as low as 2%
 - ii. Rewards of 20 shares of Tracker Fund (2800) and 10 shares of HSBC (005) for opening new accounts
 - iii. 1-month genuine zero commission for trading of Hong Kong stocks and A-shares by new clients
 - iv. Waiver of platform charge etc

The Group adheres to its proactive operating model by adopting a cautious and prudent strategy involving both offensive and defensive tactics in all market conditions. Apart from the tremendous efforts in optimising and perfecting its online trading platforms, the Group also perpetuated the expansion of its offline network by operating 15 business locations including headquarters and branches. It has also launched a Bright Smart Mobile Teaching Centre that travels around major areas in Hong Kong Island, Kowloon and New Territories. This mobile teaching centre is the first of its kind in Hong Kong and provides services within reach of all clients. Over 90% of the Group's locations now open seven days a week with the aim of providing clients with the best comprehensive services. However, the Group will not stay put in respect of branch network development. To further refine this branch network and improve its customised service coverage, the Group will consider any site with low rent, prime location and heavy traffic.

In addition, the Group stays abreast of the latest development and offers diversified products to provide clients with comprehensive and professional brokerage services. Its wide range of businesses covers the whole financial market in Hong Kong and includes Hong Kong stocks, US stocks, Shanghai-Hong Kong Stock Connect A shares, Shenzhen-Hong Kong Stock Connect A shares, China B shares, Japanese stocks, Taiwanese stocks, Singaporean stocks, UK stocks, Australian stocks, Hong Kong futures, HSI options, Hong Kong stock options, other index futures, interest rate futures, foreign exchange futures, bullion and energy futures, cash crop and staple food futures, bond futures, leveraged foreign exchange products, initial public offering (IPO) shares subscription, and margin financing. With such a comprehensive portfolio, the clients can trade a whole array of financial products around the world with just one account.

- 本集團因時制宜,推出緊貼市場步伐的營 銷策略,優惠包括:
 - i. 孖展比率高達9成半,利息特平低至 2%
 - ii. 開戶獲贈20股盈富基金(2800)及10股 滙豐(005)
 - iii. 新客戶買賣港股及A股更可享1個月真 正零佣金
 - iv. 免收平台費,等等

本集團一貫採用積極進取的經營模式,無論市 旺市靜均採取「審時度勢、積極進攻」的市場場 略。除優化及完善網上交易平台毫不手動行及總子 下拓展亦保持強勢,現時全線分行及總行 15間,加上全港首創的「耀才教學專車」,走 港九新界主要地區,為客戶提供貼身服務; 遠九成分行更實施一週七天營業,致力為續進 提供最優質而全面的專業服務。今年繼續 提供最優低,只要具備「租金平、地點好長 分行網絡優化,只要具備「租金平、地點好集」 會進一步完善分行佈局以貼身服務廣大客戶。

本集團與時俱進推出多元化產品,為客戶提供 全面而專業的經紀服務,業務涵蓋範圍廣泛 決指全港金融市場,包括:港股、美股、 滬港通A股、中國B股、日股、台股、 海股、漢港通A股、中國B股、日股、台股、 新加坡股、英股、澳股、港期、恒生指數期權、 指數期貨、利率期貨、外滙期貨、 屬及能源期貨、農產品及食品期貨、債 屬及能源期貨、 積桿式外滙、新股認購以及孖展融資等全球各 地的金融產品。

The Group's high quality and professional services have been well recognised and praised by the market. During the Year, the Group received various awards including Top 3 Active Exchange Participant in Stock Futures, Top 3 Active Exchange Participant in Stock Options and Top 3 Active Exchange Participant in Weekly Index Options by HKEx, making the Group the biggest winner among its peers in the HKEx Awards. The Group received the Hong Kong Outstanding Enterprise Award for the eighth consecutive year as well as the Extraordinary Enterprise Award from Economic Digest. Furthermore, the Group won the Listed Company Award of Excellence in 2019 from Hong Kong Economic Journal for the third consecutive year. In recognition of its high transaction execution speed and mobile trading apps with high safety and stability level, the Group obtained the award for outstanding securities and futures trading app in the Banking & Finance Awards 2019 granted by Sky Post. In honour of its outstanding results in the development of Baobao and Doudou apps, the Group won the Outstanding Stock and Futures Trading App Development Award in the 19th Capital Outstanding Enterprise Awards granted by CAPITAL. The Group was also granted the Junding Award for comprehensive securities brokers in Hong Kong by two renowned media in China, namely Securities Times and Quanshang CN. This long list of awards received during the Year is a testimony to the Group's significant position and leading competitiveness in the industry.

本集團憑着最優質專業的服務,屢獲市場的肯 定和表揚。本年度獲得多個獎項,包括交易所 頒發三項大獎:「三大最活躍股票期貨經紀商」、 [三大最活躍股票期權經紀商]及[三大最活躍 每周指數期權經紀商」, 冠絕同行。本集團連續 八年榮獲《經濟一週》頒發「香港傑出企業大獎」 及「非凡企業大獎」;並第三年獲得《信報財經新 聞》頒發「上市公司卓越大獎2019」。同時,本集 團憑着極速的落盤速度及安全穩健的手機交易 平台,榮獲《晴報》「Banking & Finance Awards 2019 | 頒發「傑出證券及期貨交易手機程式 | 大 獎。更獲《資本雜誌》舉辦之「第十九屆資本傑出 企業成就獎」頒發「傑出股票及期貨交易App程 式研發」獎,以表彰本集團於寶寶及豆豆APP研 發上取得的卓越成效。內地知名財經媒體《證 券時報》及《券商中國》,頒授「香港全能證券經 紀商君鼎獎」殊榮。由上述可見,本集團本年度 榮獲多項獎項,碩果纍纍,足證於業界地位舉 足輕重,實力傲領同儕。



As network and mobile communication technologies become increasingly popular, Internet finance grows rapidly and inevitably gives rise to online transaction security issues. Investors are increasingly aware of risks and attach great importance to online transaction security. The Group understands that online transaction security is the primary concern of the investors, and has therefore always been committed to maintaining a stable and safe transaction environment. To increase the security level of online transactions for the protection of clients' assets, the Group stays ahead of its peers in terms of network security. Clients are required to enter the "second password" when logging into the Group's trading system. After completing the transaction, they will receive a text message from the Group. The Group has further enhanced online transaction security by implementing the "twofactor authentication (2FA)" service. Regarding the provision of the safest and most reliable trading platform and therefore gain the trust of its clients, the Group continues to test the security system regularly and invest in the perfection of the security level of online transactions while strengthening the capacity and speed of its trading system.

As for investor education, the Group often organises seminars with renowned exchanges and major financial institutions across the globe to introduce new investment products and the latest market dynamics to investors. The Group partnered with, among others, the HKEx and the Chicago Mercantile Exchange (CME) to hold large seminars to analyse the latest trends in the market and investment techniques. These seminars received overwhelming responses and were all fully booked. The Group also carried on its famed large-scale multi-sector seminars covering stocks, residential properties and shops hosted by heavyweight speakers. At the same time, the Group's BSTV was the first in the industry to hold investment seminars with global live streaming online. Prominent guests were invited to share their analyses of market trends, investment strategies and insightful professional advice in relation to a wide variety of financial products, and to answer clients' questions about their investments. To cater to the market needs for information about all kinds of financial products and to provide investors with comprehensive and in-depth financial information, BSTV will diversify its programmes to strategies for investments in index futures, stock options, warrants and ETF products according to market trends.

至於投資者教育方面,本集團經常聯同全球知 名交易所及大型金融機構合辦講座,向投資者 介紹全新投資產品及市場最新動向。本集團夥 拍交易所、芝加哥商品交易所等,舉辦大型講 座,剖析市場最新走勢及投資心法,反應非常 踴躍,場場爆滿。本集團亦繼續秉承傳統,舉 辦跨業界的股樓舖大型講座,重量級名家薈聚, 口碑載道。與此同時,旗下耀才財經台更首創 全球網上直播投資講座,邀請重量級嘉賓分析 大市走勢,並為客戶部署各類金融產品的投資 策略及提供專業而獨到的意見,協助他們解決 投資疑難。耀才財經台將推出更多元化的節目, 包括因應市況的走向,推出針對指數及股票期 權、輪證入市部署及ETF產品的投資節目,以迎 合市場對多種金融產品的資訊需求,為投資者 提供全面而深入的財經資訊。

The Group upholds the principle of "giving back to where one takes from" and has always been actively undertaking social responsibility while expanding its business. The Group actively participated in various charitable events, such as sponsoring the Junior Squash Championships held by Hong Kong Squash for the third consecutive year to facilitate exchange among young athletes from different countries. Over the years, the Group has been supporting Joyful (Mental Health) Foundation, a charity group, by sponsoring the Joyful Charity Run event for 11 consecutive years to promote mental health. The Group has also been named a Caring Company by the Hong Kong Council of Social Service for 9 consecutive years. In the meantime, the Group received a Platinum Award under the Charter on External Lighting from the Environmental Bureau of Hong Kong for its contribution to environmental protection.

With a view to promoting social care, the Group has been actively supporting charitable events and education by making donations to Hong Kong Baptist University, the Rev. Bro. Paul Sun Education Foundation, Louis Mak Charitable Foundation and other charities for years. To support the underprivileged, Mr. Yip Mow Lum, the Chairman of the Group, proudly donated over HK\$1 million and HK\$6 million to the Community Chest of Hong Kong and Caritas Hong Kong, respectively, in 2019. In light of the outbreak of the novel coronavirus pneumonia epidemic in 2020, Mr. Yip also supported the frontline medical workers by donating HK\$10 million in the name of his personal charity fund to the Hospital Authority of Hong Kong for its use during the fight against the virus. The Group spares no efforts and resources to make contributions to the society and foster reciprocation.

本集團在各方面一直為社會延續關愛力量,大力支持公益及教育事業,過去多年來持續基金 善款支持香港浸會大學「孫保祿修士教育基金」及「麥羅武慈善基金」等;二零一九年集更入 葉茂林先生分別慷慨捐贈逾一百萬港元鼎力支持香港公益金和香港可要。 萬港元鼎力支持香港公益金和香港四零二五 萬港元鼎力支持香港公益金和香港公司 萬港元鼎力支持香港公益金,以個人慈等是 新冠肺炎疫情爆發期間,以個人慈等是 新冠肺炎疫情爆發期間,以個人慈有 指款一千萬港元予香港醫管局作抗疫用途。 集團不遺餘力出錢出力回饋社稷,盼助宣揚「達 則兼濟天下」的精神。

OUTLOOK

Looking forward to the second half of this year, the epidemic will continue to be the crucial factor affecting the world economy. The timing of the completion of a vaccine and cure for the disease will be the key to global economic development. Only after the epidemic is under effective control can the global supply chain be reopened and the real economy be restarted. Although the number of newly confirmed novel coronavirus cases has fallen to single digit and the death rate of the disease is as low as 0.39% in Hong Kong, the city has to remain vigilant as the epidemic is still out of control in Europe, Americas and even nearby Singapore. Nevertheless, it is believed that once the epidemic is fully under control, Hong Kong will return to harmony and rebound faster than its neighbours thanks to the city's high public consciousness of the epidemic and the high efficiency of its medical profession.

展望

展望下半年,「疫情」將會繼續左右全球經濟的發展,何時成功研製疫苗及找到根治的。會是主宰全球經濟走向的決定性議題動,全球生產鏈大定性產面啟動,一體經濟就難言真正復甦,來亡率亦低至0.39%左右,但環顧歐天能掉以輕不過過,不過過一旦受控,社會能做到化戾度之份,社會能做到化戾度會比鄰近地區為快。



In the first quarter of this year, mainland China unusually recorded a negative GDP growth of 6.8%. As the development of the epidemic remains unpredictable, it is still too early to say whether positive growth can be achieved in 2020. Notwithstanding the severe blow to the real economy and most industries, the online trading segment outshone the market. According to the latest report issued by China Internet Network Information Center, as at March this year, a whopping 64.5% of the Chinese population, that is 904 million Chinese, has been using the internet; online sales of China's retail sector amounted to RMB10.63 trillion and accounted for 20.7% of the total retail sales of consumer goods; and the Chinese digital consumer market ranked first across the globe for 7 consecutive years with a year-on-year growth of 16.5%. Being one of the first movers in the industry, the Group has developed its own online trading platforms, which, together with the newly launched BS Securities (Baobao) and BS Futures (Doudou) apps, were well received by users in China and Hong Kong. They accounted for up to 95% of the Group's online transactions. The number of new accounts opened through both aforementioned apps also accounted for nearly 70% of the Group's total. Furthermore, the Group has always had a keen sense of proactive planning and forward thinking. As early as 2015, it set up a backup office with a total area of more than 20,000 square feet in a core area of Kowloon. This move is unique in the industry. As such, the Group can still operate as usual and maintain quality services in general without interruption despite the spread of the epidemic this year.

今年首季內地GDP罕有地錄得負增長6.8%,鑑 於疫情發展的不可預知性,二零二零年全年能否 實現增長仍言之尚早。實體經濟元氣大傷,百 業待興之際,網上交易市場表現卻一枝獨秀, 中國互聯網絡信息中心最新報告顯示,截至今 年三月,內地網民規模達9.04億,互聯網普及率 達64.5%,去年全國網上零售額達10.63萬億元 人民幣,佔社會消費品零售總額比重20.7%。 按年增長16.5%, 連續十年佔領全球數碼消費市 場之首。本集團早着先機,領先全行開發網上 交易平台,加上耀才證券寶寶及耀才期貨豆豆 APP推出後,備受中港用家歡迎,帶動網上交 易高達九成半及透過上述兩個APP開戶佔比, 亦近七成。再者,本集團一向也有居安思危的 意識,早在二零一五年已於九龍核心地段設立 逾二萬平方呎後備辦公室,為行業獨有;因此即 使今年在疫情肆虐期間,業務仍運作有序及保 持高水平的服務質素,總括而言,絲毫不受影

Notwithstanding the rapid spread of the epidemic, the Hong Kong stock market held on to the fourth runner-up position across the globe in the first quarter in terms of year-todate proceeds from 35 new listings on the Main Board of approximately HK\$14.1 billion, which represented a year-on-year decrease of 32%. Rumour has it that several US-listed Chinarelated stocks, including JD.com, Baidu, NetEase and Ctrip, intend to follow Alibaba (9988) and conduct secondary listing in Hong Kong. The total market capitalisation of these 21 Chinarelated stocks is nearly HK\$3 trillion. If a majority of them do list in Hong Kong, they will become the key engines to boost the total capitalisation and stimulate the transaction volume of the Hong Kong stock market. Celebrating 5 years of connection between the Chinese and Hong Kong stock markets, HKEx further enhances the Stock Connect with the introduction of Special Segregated Account (SPSA) for institutional investors, the abolishment of the aggregate quota, an increase in daily quota, the addition of Real-time Delivery versus Payment for settling Northbound transactions and the launch of the investor identification model for Northbound trading. In October last vear. Hong Kong-listed companies with weighted voting rights were successfully included in Southbound trading. In addition, a new Master SPSA Service was launched as the latest enhancement to Northbound trading in Stock Connect. In spite of the epidemic, A-shares in mainland China outperformed other overseas stock markets, thereby stabilising Hong Kong's stock market sentiment. It is believed that as the development of the epidemic is expected to change for the better in the third quarter, IPOs and the secondary listings of China-related stocks in Hong Kong will be accelerated and foreign investment will return to Hong Kong. A blooming stock market will boost every industry and business, and the market will certainly bounce back.

今年至今,本港股市在疫情壓境的情況,首季 新股集資額的全球排名仍力守第五位,錄得35 宗新股於主板上市,集資額約141億港元,按年 回調32%。未來預計在美國上市的中概股,包 括市傳的京東、百度、網易及攜程均有意效法 阿里巴巴(9988)來港作第二上市。該批二十一隻 中概股總市值近3萬億港元,倘大多數來港勢將 壯大港股市值,成為激活港股的重要動能。交 易所在中港互聯互通迎來五周年之際,不斷完 善互聯互通機制,先後推出針對機構投資者的 特別獨立戶口,取消了總額度限制並提升每日 額度,對北向通提供即時貨銀對付結算服務, 推出了北向通投資者識別碼。去年十月份,在 港上市的不同投票權架構公司股票也成功納入 港股通交易,又推出滬深港通北向交易優化措 施-SPSA集中管理服務等。今年內地A股在疫 情衝擊下,表現仍然相對其他國家較為穩定, 有助鞏固港股軍心。相信第三季疫情料可撥雲 見日,屆時有望帶動新股上市潮及中概股回歸 潮,吸引外資重回香港,股市興旺必有利催旺 各行各業,令市面回復昔日生氣。

With 25 years of operating history in Hong Kong, the Group is celebrating its silver jubilee and the 10th anniversary of its listing on the Main Board of HKEx. With a sound financial foundation and competitive edge, the Group will carry on its proactive business model in order to take on new challenges. To strengthen its competitiveness and seize market share, the Group will maintain its prudent, flexible and innovative operating approach in seeking breakthrough on its existing businesses while actively exploring new markets and new financial products.

本集團扎根香港廿五載,昂然踏入銀禧之年,並於交易所主板上市已十週年,擁有優厚的營資本及競爭力,將繼續採取積極進攻的營運模式,並做好充份準備以迎接新挑戰。本集團將一如既往以穩健、靈活、敢於創新的營運團將一如既往以穩健、靈活、敢於創新的營運事法,在原有的業務基礎上尋求新突破,積極開拓新市場及發掘全新金融產品,進一步提升競爭力及增加市場佔有率。

In addition to the unceasing support and trust of all its clients, Bright Smart's continuous success is also attributable to the concerted and determined effort of the entire staff to provide quality and sincere services with good value for money to the clients. I would like to thank the directors, the management team and all staff members for their efforts and contributions in achieving the remarkable performance during the Year. The Group is proud to share its success with the staff by offering large bonuses to them. In particular, staff members with the best performances during the Year received generous bonuses that beat their peers. The Group wished to leverage on such rewards to motivate the whole staff to join hands and take the Group to new heights in the future.

本集團屢創佳績,除全賴客戶的一直支持和信任外,更有賴耀才證券全體員工團結一致,提供「平 情投入工作,以真誠的心對待客戶,提供「平 能正」的高質素服務。本人衷心感謝各位董事、 理團隊以及全體員工在過去一年付出的多 質素服務。本集團亦樂意與 貢獻,成就驕人的成績。本集團亦樂意與工 可以 分享成果,派發豐厚花紅予全體員工, 起表現的員工們更享優於大市的優厚花紅新高 望藉此激勵員工上下齊心繼續努力,屢創新高 峰。

At the beginning of the Year, I laid down clear target earnings for the Group and guided the team towards the goal. Thanks to the close collaboration and endeavour of all staff, the Group has achieved its outstanding objectives. Looking forward to the next year, it has already formulated comprehensive business development strategies and set a clear target. It is hoped that the entire staff will develop their potential, excel themselves and go beyond their limits again and again so as to strive for further success. Being guided by the principles of integrity, sincerity, equity and conscience, I will also lead Bright Smart to work its way through obstacles, continue to fulfil its duties and do its best to provide clients with the best services in recognition of their continual trust and support while striving for optimal returns for the investors.

Yip Mow Lum

Chairman

Hong Kong 29 June 2020 *主席* 葉茂林

香港 二零二零年六月二十九日

Management Discussion and Analysis

管理層討論與分析

MARKET REVIEW

For the year under review, stock markets across the world had their ups and downs. Firstly, the market was dented by the resurrection of the US-China trade war as well as the grim global economic prospect. Afterwards, the stock market of Hong Kong was hard hit by continuous political and economic turmoil, which began in June 2019. Later on, at the start of 2020, the petrifying novel coronavirus swiftly spread from the mainland to the whole world within months. The epidemic, still being out of control, disrupted global production and supply chains, exposed the economic weaknesses of many countries and further crushed stock markets around the globe. The eruption of these "black swans" dragged global stock markets down and investors are increasingly pessimistic and cautious about the market. According to the statistics of Hong Kong Exchanges and Clearing Limited, average daily transaction volume for the Year was approximately HK\$92.24 billion, representing a decrease of approximately 4.1% from that of approximately HK\$96.23 billion for the Prior Year. Nevertheless, with total proceeds of HK\$314 billion from initial public offerings (IPO) for 2019, Hong Kong ranked first amongst major stock exchanges across the world in terms of IPO fundraising proceeds for the fourth time in the last 5 years.

During the Year, HSI came in like a lion and went out like a lamb. Since May 2019, HSI started to retreat and plummeted by 9,141 points from its high of 30,280 points to its low of 21,139 points during the Year due to the resurrection of the US-China trade war coupled with the social movements in Hong Kong and the outbreak of COVID-19. Above and beyond the financial market, these uncertainties also had lasting impact on the Hong Kong economy. In particular, a number of sectors, such as the retail, physical store shopping, export, airline and travel industries, were the first to bear the brunt. Given weak internal and external demand as well as deteriorating business environment of the city, Hong Kong's real gross domestic product (GDP) decreased by 1.2% in 2019 as compared with that for 2018, marking the first negative annual growth in Hong Kong's economy since 2009. What is more, Hong Kong's GDP recorded a year-on-year decline of 8.9% in the first quarter this year. On the other hand, the seasonally adjusted unemployment rates in Hong Kong started to climb rapidly by 1.4 percentage points from 2.8% for the first quarter last year to 4.2% for the corresponding period of this year. All these data demonstrated that Hong Kong's economy shrank faster over the year and its future is alarming.

市場回顧

回顧本年度,環球股市經歷多番波折,先有中 美貿易戰重啟和環球經濟前景面臨下行壓力的 消息甚囂塵上,令大市蒙上陰霾;而本港政經 局勢自二零一九年六月起一直未見穩定,港股 形勢急轉直下;再加上踏入二零二零年初,新 型冠狀病毒來勢洶洶,於數月內從內地急速蔓 延至全球,疫情至今仍未受控,造成全球生產 及供應鏈斷裂,各國經濟弊端盡現,更是令環 球股市雪上加霜。多隻黑天鵝的出現令全球股 市氣氛陷入一片低迷,投資者入市態度變得審 慎悲觀。根據香港交易及結算所有限公司的統 計資料,本年度每日平均交易額約為922.4億港 元,較上年度約962.3億港元,下跌約4.1%。然 而值得慶幸的是,二零一九年本港首次公開招 股(IPO)集資額直逼3,140億港元,是香港近五年 來第四次位居全球主要交易所IPO募資額排名 榜首。

本年度恒指呈現先高後低的格局。自二零一九 年五月,中美貿易戰火重燃後,港股從盤中高 位30,280點開始拾級而下,再加上本港社會運 動和新冠肺炎的迎面夾擊,更令大市表現受到 重挫,跌至本年度的盤中低位21,139點,波幅達 9.141點。在金融市場經歷考驗的同時,上述不 穩定因素亦持續打擊本港經濟氣氛,其中零售、 商舖、出口、航空、旅遊等多個行業更是首當 其衝。由於內部和對外需求均表現疲弱,再加 上香港營商環境越見艱難,二零一九年香港本 地生產總值(GDP)較二零一八年實質下跌1.2%, 亦是香港經濟自二零零九年以來首次出現年度 負增長;更令人擔憂的是,香港今年首季GDP按 年倒退8.9%。另一方面,香港的失業率亦有急 升的現象,今年首季經季節性調整的失業率為 4.2%,較去年同期經季節性調整的失業率2.8% 上揚1.4個百分點,多項數據均顯示過去一年香 港經濟衰退的步伐加快,前景令人堪憂。

Management Discussion and Analysis 管理層討論與分析

The securities industry unavoidably faced a challenging business environment due to deteriorating market sentiment caused by the host of "black swans", the transformation of the industry by the emergence of financial technologies, as well as the tightening policies implemented by Hong Kong's regulators. Given the declining operating environment, 37 securities firms have ceased operation between 1 March last year and 1 April this year. Only large and established firms with superior competitiveness can survive in the fierce consolidation of the securities industry.

隨着多隻黑天鵝打擊投資者信心、金融科技的 興起顛覆傳統證券業生態,加上本港監管機構 逐步收緊政策等,證券業營商環境亦無可避免 地面臨重大挑戰。自去年三月一日至今年四月 一日為止,已經迎來37間證券商停止營運,證 券業生存空間一再受壓,唯有競爭力最強的實 力大行方能於汰弱留強潮中屹立不倒。

After plunging into a technical decline in 2019, the Hong Kong economy has not only remained depressed, but also slid further in tandem with the world economy and overseas financial markets, which were impacted by the global COVID-19 pandemic. As the epidemic is still out of control, investors are losing confidence, thus inducing turbulences in financial and capital markets. In particular, Dow Jones Industrial Average tumbled by 38.4% in just one and a half months from its peak of 29,568 points to the yearly low of 18,213 points. Its circuit breaker was triggered four times within less than 2 weeks between 9 and 18 March. The Chicago Board Options Exchange (CBOE) Volatility Index (VIX), often referred to as the fear index, shot up to 85.47 points, demonstrating widespread uncertainty and pessimistic market sentiment. In contrast, the A-share market adjusted by 15.4% from its high of 3,127 points in January to a low of 2,646 points in March, exhibiting relatively lower volatility as compared with other markets around the world in spite of the epidemic.

二零一九年本港經濟步入技術性衰退,惟今年經濟不僅未見改善,更因新冠肺炎的全球性大爆發而令本港以至環球經濟加劇下滑,更對資球金融市場造成衝擊。疫情久未受控,投而引發金融和資本市場動盪。其中美股在一個半月內從高位29,568點暴瀉38.4%至年內低位18,213點,更在不足兩周內(三月九日至十八日)四度觸發熔斷機制,而俗稱VIX恐慌指數(芝加哥選擇權交易所波動率指數,CBOE Volatility Index)更曾高見85.47,可見市場瀰漫一片不安及悲觀情緒。相反,在疫情肆虐下,A股市場的波動性反而較環球市場低,從一月高位3,127點調整15.4%至三月低位2,646點。

Management Discussion and Analysis

管理層討論與分析

To control the epidemic, many countries has shut their borders, strictly enforced social distancing and implemented other measures that have disrupted the movement of people and goods and therefore innumerable business activities as well as the economy as a whole. In particular, the GDP of mainland China for the first quarter this year dipped exceptionally by 6.8%; the initial value of Eurozone's Purchasing Managers' Index (PMI) dropped unprecedentedly to 13.5 in April 2020; approximately 26.5 million people in the US lost their jobs between mid-March and 18 April this year, offsetting all new jobs created since the financial crisis in 2008; and US GDP for the first quarter shrank by 4.8%. All these data point to the severe blow of the epidemic to business activities. The resultant drastic decline in consumption and production demand, the stoppage of business and production activities, the rupture of capital chain, and the subsequent bankruptcy crisis will have a grave impact on the global economy.

各國為控制疫情傳播,實施封關、嚴格限制社交距離等措施,無數商業活動因人流和物流所限而受到干擾,多國經濟陷入停頓。其中令元國經濟陷入停頓。其中令元零二零年四月之採購經理人指數(PMI)數據宗,初值跌至13.5的驚人低位,可謂史無前例,如上美國從今年三月中旬到四月十八日錄明,如上美國從今年三月中旬到四月十八日錄明,如上美國從今年三月中旬到四月十八日錄明,如上美國從今年三月中旬到四月十八日錄明,如上美國統令年三月中旬到四月十八日錄明,如上美國統令年三月中旬到四月十八日,數據例,如上數據例,可見發情對於商業活動的於其數。

The chain effect of COVID-19 must not be underestimated. Many governments and central banks have already undertaken bailouts with a series of monetary and fiscal policies, such as interest rate cut, tax reduction, subsidies and refinancing in order to stimulate their economies and boost liquidity. For instance, the US Congress passed a US\$4 trillion bailout in March this year while the Federal Reserve lowered its interest rate to nearly zero and launched unlimited quantitative easing in an emergency with the aim of stabilising the financial market.

新冠肺炎所帶來的連鎖效應不容小覷,多國政府及央行早已紛紛出手救市,透過一連串貨幣及財政政策,包括降息、減税、補貼、再融資等,以提振經濟及增加流動性。例如今年三月美國國會已推出規模達四萬億美元的救市計劃,而聯儲局不僅緊急將利率調低至接近零水平,更啟動無限量寬政策,以支持金融市場正常運轉。

Management Discussion and Analysis 管理層討論與分析

As for the IPO market, despite the impact of the epidemic since the start of this year, the number of IPOs in Hong Kong increased in the first guarter as market sentiment was boosted by the encouraging negotiation progress of the "phase one" trade deal between the US and China while the preparation work of several projects had been completed by the end of last year. Nonetheless, the lack of sizeable IPO projects has cut the amount of proceeds to HK\$14.1 billion, representing a significant drop of about one-third as compared to that for the corresponding period of last year. As such, Hong Kong only held on to the fourth runner-up position across the globe in terms of IPO proceeds for the first guarter. In comparison, the IPO market in the mainland grew by 209% in the first guarter as compared with the corresponding period of last year to RMB78.6 billion and ranked first in the world in terms of IPO proceeds, thanks to the support of mega listing projects and the introduction of SSE STAR Market.

The stoppage of people and goods movement during the epidemic has disrupted the approval of listing projects and delayed the listing of several applicants. However, as the epidemic in Hong Kong and the mainland is gradually coming under control and businesses are progressively resuming production and operation, the IPO market in Hong Kong may be able to recover lost ground in the second half of this year. HKEx is also striving to improve its competitiveness and market standard by amending the Listing Rules in respect of back door listings and the activities of shell companies' stocks. It is also studying how to refine its IPO mechanism, such as simplifying IPO procedures and shortening the settlement time of IPO. Early this year, HKEx began consultation on the proposed expansion of the weighted voting right (WVR) regime subsequent to the introduction thereof and the secondary listing of Alibaba (9988) in Hong Kong last year with the aim of attracting more companies with WVR from different sectors to the capital market in Hong Kong. It is hoped that the proposed expansion will attract sizeable China-related stocks to the Hong Kong capital market, thereby giving new impetus to the local IPO market.

管理層討論與分析

Meanwhile, the mainland economy faces downward pressure brought by the US-China trade war and COVID-19. To help private enterprises overcome their operating and financing difficulties and to boost market sentiment, the mainland government has rolled out a series of bailout measures such as lowering the reserve requirement ratio multiple times to increase liquidity, cutting taxes and surcharges in an amount of RMB2 trillion, and stimulating nighttime economy in order to boost domestic consumption. It is also reforming and opening up the capital market further with a number of measures such as luring the listing of high-tech and emerging enterprises by the introduction of the SSE STAR Market, lowering market barriers, lifting shareholding restrictions and facilitating investment. In particular, the mainland will formally abolish the shareholding restrictions on foreign investors in Chinese financial institutions such as futures and securities firms as well as mutual funds this year. It is believed that this move will bring mutual benefits by increasing the globalisation and diversification levels of the mainland capital market while providing Hong Kong and foreign investors with a golden opportunity to expand into the mainland market.

The spread of the epidemic has caused unrecoverable losses to the world and come as a devastating blow to the real economy spanning from the retail, food and beverage, hospitality and travel, transportation, cultural and entertainment to manufacturing, real estate and construction industries. However, an optimist sees opportunity in every difficulty. The epidemic is stimulating the internet, knowledge-based and digital industries, and triggers the growth of the stay-at-home economy by boosting electronic transactions. Online businesses are boosting their online sales aggressively to grasp opportunities during the epidemic. According to the statistics of the National Bureau of Statistics of China, retail e-commerce sales of goods in China for the first quarter this year recorded a year-on-year growth of 5.9%, representing a rise of 5.4 percentage points as compared with the corresponding period of last year. Total mobile internet usage in China for the first quarter this year also grew by almost 40% year-on-year to 35.7 billion GB.

Management Discussion and Analysis 管理層討論與分析

In Hong Kong, online transaction channels are also being used by more and more people. According to the information of the Hong Kong Monetary Authority, the usage of the Faster Payment System (FPS) is surging at an average rate of 100,000 additional transactions each day during the first guarter this year. The Group also noticed an increasing usage of its digital channels by its clients to conduct remittance and securities trading and to set up accounts online as compared with the last quarter. In particular, the number of transactions conducted via the BS Securities (Baobao) application (app(s)) during the first quarter this year jumped by over 90% as compared with the last guarter. The number of new accounts opened via both BS Securities (Baobao) and BS Futures (Doudou) online trading apps rose by 64.4% as compared with the last period while the total number of orders made amounted to nearly 4 million, representing an upsurge of almost 50% as compared with the last guarter. Being streets ahead of its peers, the Group noted the rapid development of financial technologies and invested heavily on its online business at a very early time. As such, it has successfully seized the opportunities during the epidemic by maintaining steady operation, attaining business growth and delivering outstanding results against market contraction.

OPERATIONAL RESULTS

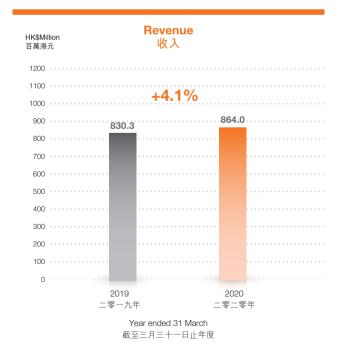
For the Year, the Group recorded revenue of HK\$864.0 million (2019: HK\$830.3 million), representing an increase of 4.1% as compared to that for the Prior Year. Profit for the Year was HK\$471.0 million (2019: HK\$440.9 million), representing an increase of 6.8% as compared to that for the Prior Year. Total comprehensive income attributable to equity shareholders amounted to HK\$471.2 million (2019: HK\$441.1 million), representing an increase of 6.8% as compared to that for the Prior Year. Basic and diluted earnings per share were 27.75 HK cents (2019: 25.98 HK cents). In celebration of the tenth anniversary of its listing, the Group distributed a one-time special dividend of 80.00 HK cents per ordinary share. The worldwide spread of the unforeseen novel coronavirus epidemic during the Year has dragged the global economy to its trough with no recent recovery expected to be seen, and the situation is grimmer than that caused by the SARS outbreak in 2003 and the financial crisis in 2008. As such, the Company timely reviewed its dividend policy without affecting its foreseeable future cash flow, financial condition and sustainable operation, and decided to increase dividends this year to help shareholders resolve their urgent needs. Therefore, the Board recommended the payment of a final dividend of 28.00 HK cents (2019: 7.80 HK cents) per share for the Year.

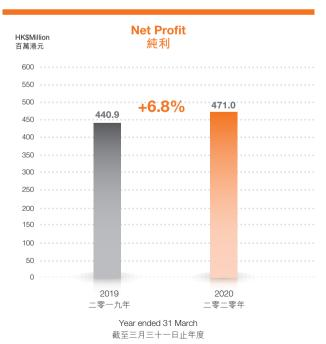
經營業績

本年度,本集團收入錄得864.0百萬港元(二零 一九年:830.3百萬港元),較上年度上升4.1%; 本年度溢利為471.0百萬港元(二零一九年:440.9 百萬港元),較上年度上升6.8%;權益股東應 佔全面收益總額為471.2百萬港元(二零一九年: 441.1百萬港元),較上年度上升6.8%;每股基本 盈利及每股攤薄盈利為27.75港仙(二零一九年: 25.98港仙)。本集團為慶祝「上市十週年」,派發 一次性特別股息每股普通股80.00港仙。鑑於本 年度全球各國受到突如其來的新冠狀病毒持續 肆虐的影響,全球經濟陷於前所未見困境,全 球經濟估計復原無期。相比二零零三年沙士及 二零零八年金融海嘯更見嚴重。有見及此,本 公司在沒有影響可見將來的現金流、財政及持 續營運下,適時檢討派息政策,決定於本年度 增加派息,以助股東解決燃眉之急。因此,董 事會建議就本年度派發末期股息每股28.00港仙 (二零一九年: 7.80港仙)。

管理層討論與分析

Notwithstanding a decrease in the annual transaction volume of HKEx, the Group recorded a growth in revenue for the Year. According to the statistics of Hong Kong Exchanges and Clearing Limited, average daily transaction volume of the Stock Exchange for the Year was approximately HK\$92.24 billion, representing a decrease of 4.1% from that of approximately HK\$96.23 billion for the Prior Year. In view of the market conditions, the Group adjusted its marketing and operating strategies in a timely and appropriate manner. In addition, BS Securities (Baobao) and BS Futures (Doudou), being one-stop mobile trading apps developed by the Group in the Prior Year with substantial investments, successfully drew nearly 300,000 downloads by mainland and Hong Kong investors. They raised the proportion of mainland clients in the Group's clientele. thus marking a significant step in its expansion in the mainland market. The Group will continue to improve its trading platforms and services while upgrading its network security infrastructure in order to strengthen the protection of its clients' interests, be well-prepared for market fluctuations, overcome challenges and seize opportunities.





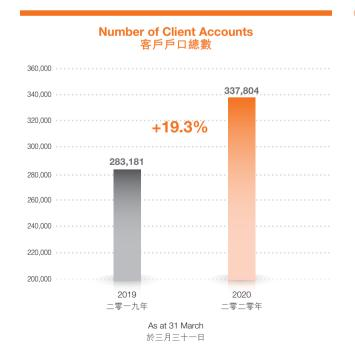
管理層討論與分析

TOTAL NUMBER OF CLIENT ACCOUNTS AND ASSETS

Given the downward pressure faced by the world economy during the COVID-19 epidemic as well as the impact of social movements, the US-China trade war and other uncertainties on Hong Kong, productivity, consumption power and enthusiasm for investment of the public have been waning, which put a great deal of stress on the market. Nevertheless, having gone through thick and thin all these years, the Group has maintained its strategy of active expansion regardless of bull or bear markets and endeavoured to deliver more comprehensive, quality and professional services to the clients. The Group had various branches covering all of the core districts in Hong Kong and most of them open seven days a week, which is a breakthrough in the industry. Moreover, adhering to the customer-oriented principle as always, the Group is the first mover in the securities industry by launching a Bright Smart Mobile Teaching Centre that travels around Hong Kong Island, Kowloon and New Territories. This centre improved customer service quality and offered convenience to all customers. The Group's proactive expansion successfully led to a steady growth in the total number of client accounts. During the Year, the number of new accounts (after deducting the number of client accounts closed) reached 54,623. As a result, the total number of client accounts increased to 337,804, representing an increase of 19.3% as compared to 283,181 as at 31 March 2019. As at 31 March 2020, client assets (including cash, stocks and margin deposits) under management decreased by 9.1% to approximately HK\$41.9 billion (31 March 2019: approximately HK\$46.1 billion).

客戶戶口總數及資產

在新冠肺炎的打擊下,全球經濟面臨下行風險, 加上香港亦受到社會運動及中美貿易戰等不穩 定因素的困擾,民眾的生產力、消費力及投資 意欲漸顯疲態,令大市逐步受壓。然而,本集 團多年來秉承精進不休的態度,無論市況順逆 均投放大量資源,竭誠為客戶提供更全面、更 優質和更專業的服務。本集團分行網絡覆蓋香 港核心區域,當中大部份更實施七天營業,打 破業界傳統。此外,本集團貫徹一向以客戶為 先的精神,推出開創證券界先河的「耀才教學 專 車」, 走 遍 港 九 新 界 , 致 力 提 升 客 戶 服 務 質 素,為客戶帶來便利。本集團積極進取的拓展 步伐,成功令客戶戶口總數保持穩健增長,本 年度內新開立戶口達54,623個(已扣減結束賬戶 之客戶),令客戶戶口總數增加至337,804個,相較於二零一九年三月三十一日的283,181個,增幅達19.3%。於二零二零年三月三十一日,管理 客戶資產(包括現金、股票及保證金)約419億港 元(二零一九年三月三十一日:約461億港元),下 跌9.1%。





管理層討論與分析

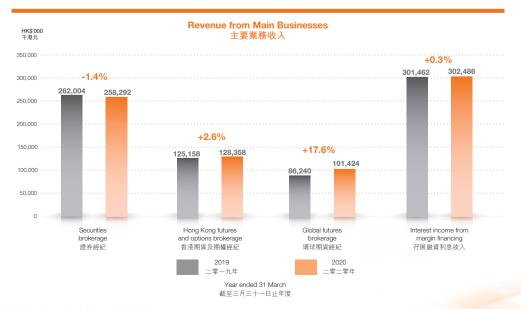
REVENUE

During the Year, the Group recorded revenue of HK\$864.0 million (2019: HK\$830.3 million), representing an increase of 4.1% as compared to that for the Prior Year. A summary of revenue from the business segments of the Group is set out below:

收入

本年度,本集團收入錄得864.0百萬港元(二零一九年:830.3百萬港元),較上年度上升4.1%。 本集團各業務分部之收益概要載列如下:

		revenuerevenuerevenue (decreme佔總收入佔總收入増加之比例之比例(減)			Increment/ (decrement) 增加/ (減少) %	
		HK\$'000 千港元	%	HK\$'000 千港元		70
Revenue from:	來自以下各項之收入:					
 Securities brokerage 	- 證券經紀	258,292	29.9%	262,004	31.5%	(1.4%)
 Hong Kong futures and 	- 香港期貨及期權經紀	400.000	4.4.00/	105.150	45.40/	0.00/
options brokerage	TIII T-1- ++11	128,358	14.9%	125,158	15.1%	2.6%
 Global futures brokerage 	- 環球期貨經紀	101,424	11.7%	86,240	10.4%	17.6%
 Bullion trading 	- 貴金屬交易	10,423	1.2%	10,489	1.3%	(0.6%)
 Leveraged foreign 	- 槓桿式外滙交易					
exchange trading	00 TT 110 Hb (- (-	1,385	0.2%	655	0.1%	111.5%
 Stock option brokerage 	- 股票期權經紀	12,445	1.4%	12,520	1.5%	(0.6%)
IPO brokerage	- 首次公開發售經紀	15,730	1.8%	10,366	1.2%	51.7%
Interest income from IPO	首次公開發售融資					
financing	利息收入	33,474	3.9%	21,411	2.6%	56.3%
Interest income from margin	孖展融資利息收入					
financing		302,486	35.0%	301,462	36.3%	0.3%
		864,017	100.0%	830,305	100.0%	4.1%



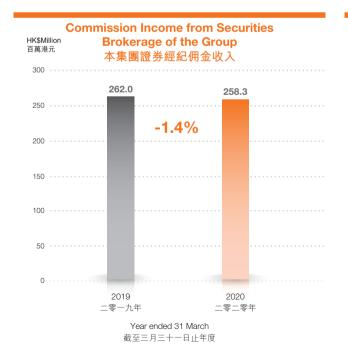
Management Discussion and Analysis 管理層討論與分析

I. Securities brokerage

HKEx recorded a total transaction volume for the Year of HK\$22,875.3 billion (2019: HK\$23,576.2 billion), representing a year-on-year decrease of 3.0%. The decrease in HKEx's transaction volume affected the performance of the Group's securities brokerage business. Commission income from the Group's securities brokerage business amounted to HK\$258.3 million (2019: HK\$262.0 million) and accounted for 29.9% (2019: 31.5%) of the total revenue, a drop of 1.4% as compared with the Prior Year.

I. 證券經紀

港交所於本年度之總成交金額錄得228,753億港元,同比下跌3.0%(二零一九年:235,762億港元)。港股成交金額下滑,拖累本集團證券經紀業務的表現。本集團證券經紀佣金收入錄得258.3百萬港元(二零一九年:262.0百萬港元),佔總收入29.9%(二零一九年:31.5%),較上年度下跌1.4%。





管理層討論與分析

II. Hong Kong futures and options brokerage

In view of the fluctuations in the market, clients of the Group used futures increasingly as hedging instruments. Although the number of derivative contracts traded on Hong Kong Futures Exchange Limited (the "HKFE") for the Year decreased by 3.3% to 161.7 million (2019: 167.2 million), commission income from the Group's Hong Kong futures and options brokerage business increased by 2.6% to HK\$128.4 million for the Year as compared to that for the Prior Year (2019: HK\$125.2 million) and accounted for 14.9% (2019: 15.1%) of the total revenue.

香港期貨及期權經紀 II.

由於市況波動,本集團之客戶利用期貨進 行對沖。雖然香港期貨交易有限公司(「期 交所1)之衍生產品全年合約成交張數為 161.7百萬張(二零一九年:167.2百萬張), 錄得3.3%的跌幅,但本集團本年度錄得香 港期貨及期權經紀佣金收入達128.4百萬 港元(二零一九年:125.2百萬港元),較上 年度上升2.6%,佔總收入14.9%(二零一九 年:15.1%)。

Commission Income from Hong Kong Futures and Options Brokerage of the Group 來自本集團香港期貨及期權經紀之佣金收入



Transaction Volume of Derivative Contracts at the HKFE

衍生合約於期交所之交易量



Management Discussion and Analysis 管理層討論與分析

III. Global futures brokerage

Hong Kong's investment market continued to be active and diversified, driving investors' interests in investing in the global market. What is more, in view of the increasingly volatile global market caused by the US-China trade war and COVID-19, investors are flocking to the futures market. Commission income from global futures brokerage for the Year increased by 17.6% to HK\$101.4 million as compared to that for the Prior Year (2019: HK\$86.2 million) and accounted for 11.7% (2019: 10.4%) of the total revenue.

IV. Bullion trading

Income from the Group's bullion trading business for the Year decreased by 0.6% to HK\$10.4 million as compared to that for the Prior Year (2019: HK\$10.5 million) and accounted for 1.2% (2019: 1.3%) of the total revenue.

V. Leveraged foreign exchange trading

Income from the Group's leveraged foreign exchange trading business for the Year increased by 111.5% to HK\$1.4 million as compared to that for the Prior Year (2019: HK\$0.7 million) and accounted for 0.2% (2019: 0.1%) of the total revenue. The Group believes that the interest of investors in diversified financial investment products is growing. Therefore, the Group will actively identify business opportunities to expand into more business lines and provide more comprehensive investment instruments to investors.

VI. Stock options brokerage

Commission income from the Group's stock options brokerage business for the Year decreased slightly by 0.6% to HK\$12.4 million as compared to that for the Prior Year (2019: HK\$12.5 million) and accounted for 1.4% (2019: 1.5%) of the total revenue. Stock options are highly leveraged investment products. The Group closely monitors the margin levels maintained in stock option accounts and adjusts them according to market conditions in order to ensure proper risk control.

III. 環球期貨經紀

本港投資市場交投持續活躍及多元化,帶動投資者投資環球市場之意欲:加上在中美貿易戰及新冠肺炎的衝擊下,環球市場變得更動盪不定,投資者轉移投資期貨市場,本年度環球期貨經紀佣金收入為101.4百萬港元(二零一九年:86.2百萬港元),較上年度上升17.6%,佔總收入11.7%(二零一九年:10.4%)。

IV. 現貨金交易

本年度,本集團錄得現貨金交易收入為10.4 百萬港元(二零一九年:10.5百萬港元), 較上年度下跌0.6%,佔總收入1.2%(二零 一九年:1.3%)。

V. 槓桿式外滙交易

本年度,本集團錄得槓桿式外滙交易收入為1.4百萬港元(二零一九年:0.7百萬港元),較上年度上升111.5%,佔總收入0.2%(二零一九年:0.1%)。本集團相信投資者對多元化的金融投資產品之需求有增無減,因此本集團將會積極物色商機,拓展更多的業務,提供更全面的投資工具予投資者選擇。

VI. 股票期權經紀

本集團於本年度錄得股票期權經紀佣金收入為12.4百萬港元(二零一九年:12.5百萬港元),較上年度輕微下跌0.6%,佔總收入1.4%(二零一九年:1.5%)。股票期權為高槓桿的投資產品,本集團嚴謹監察股票期權戶口的按金水平,並根據市況作出調整,以妥善控制風險。

管理層討論與分析

VII. IPO brokerage and IPO financing

Commission income from the Group's IPO brokerage business for the Year increased substantially by 51.7% to HK\$15.7 million as compared to that for the Prior Year (2019: HK\$10.4 million) and accounted for 1.8% (2019: 1.2%) of the total revenue. Interest income from IPO financing also surged by 56.3% correspondingly to HK\$33.5 million (2019: HK\$21.4 million) and accounted for 3.9% (2019: 2.6%) of the total revenue.

VIII. Margin financing

The average daily margin financing provided by the Group during the Year decreased by 15.3% to HK\$5.85 billion (2019: HK\$6.91 billion). Driven by the rise in Hong Kong Interbank Offered Rate, interest income from margin financing provided by the Group for the Year increased slightly by 0.3% to HK\$302.5 million as compared to that for the Prior Year (2019: HK\$301.5 million) and accounted for 35.0% (2019: 36.3%) of the total revenue. The Group implements effective credit control procedures and did not have any bad debts in the last few years.

LOSS FROM INVESTMENT

To enhance its financial performance, the Group held Hong Kong-listed securities and futures contracts as investment during the Year. As at 31 March 2020, the carrying amount of the Group's investment in stocks was HK\$48.5 million (2019: HK\$8.7 million). During the Year, loss from investment in financial assets at fair value through profit or loss amounted to HK\$2.1 million (2019: loss of HK\$5.0 million).

VII. 首次公開發售經紀及首次公開發售 融資

本集團本年度來自首次公開發售經紀業務之佣金收入錄得15.7百萬港元(二零一九年:10.4百萬港元),較上年度大幅上升51.7%,佔總收入1.8%(二零一九年:1.2%);首次公開發售融資利息收入亦相應急升56.3%至33.5百萬港元(二零一九年:21.4百萬港元),佔總收入3.9%(二零一九年:2.6%)。

VIII. 孖展融資

本年度本集團之日均孖展借貸下跌15.3%至58.5億港元(二零一九年:69.1億港元)。本年度,本集團之孖展融資利息收入為302.5百萬港元(二零一九年:301.5百萬港元),在香港銀行同業拆息上升帶動下,較上年度輕微上升0.3%,佔總收入35.0%(二零一九年:36.3%)。本集團實施有效的信貸監控程序,於過往幾年間並無錄得任何壞賬。

投資虧損

為提升本集團財務業績,本集團於本年度持有香港上市證券及期貨合約作為投資。於二零二零年三月三十一日,股票投資之賬面值為48.5百萬港元(二零一九年:8.7百萬港元)。於本年度,來自按公平值計入損益之金融資產的投資虧損為2.1百萬港元(二零一九年:5.0百萬港元虧損)。

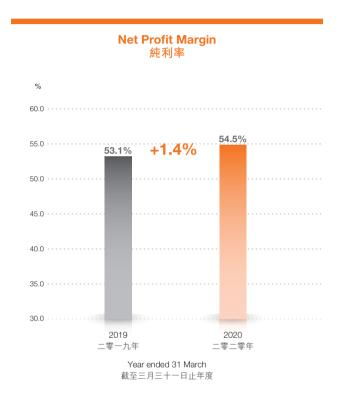
Management Discussion and Analysis 管理層討論與分析

OPERATING EXPENSES AND NET PROFIT MARGIN

Operating expenses of the Group for the Year increased by 2.9% to HK\$554.3 million as compared to that for the Prior Year (2019: HK\$538.9 million). Nevertheless, net profit margin of the Group rose to 54.5% (2019: 53.1%).

經營開支及純利率

本年度本集團之經營開支較上年度上升2.9%, 為554.3百萬港元(二零一九年:538.9百萬港元):惟本集團純利率上升至54.5%(二零一九年:53.1%)。



管理層討論與分析

A breakdown of operating expenses is as follows:

經營開支明細如下:

		2020 二零二零年 HK\$'000 千港元	2019 二零一九年 HK\$'000 千港元	Increment/ (decrement) 增加/(減少) %
Staff cost	員工成本	127,472	136,333	(6.5%)
Amortisation and depreciation	攤銷及折舊	89,635	18,839	375.8%
Finance costs	財務成本	138,178	140,600	(1.7%)
Advertising and promotion	廣告及宣傳開支			
expenses		15,595	7,983	95.4%
Auditors' remuneration	核數師酬金	1,704	1,657	2.8%
Commission, handling and	經紀佣金、手續費及結算			
settlement expenses	費用	88,593	83,103	6.6%
Information and communication	資訊及通訊開支			
expenses		46,740	38,840	20.3%
Rental, rates and building	租金、差餉及樓宇管理費			
management fees		5,733	71,116	(91.9%)
Legal and professional fee	法律及專業費用	2,783	3,921	(29.0%)
Miscellaneous expenses	雜項開支	37,906	36,484	3.9%
		554,339	538,876	2.9%

FUTURE PLANS

In view of the downward pressure faced by the world economy, coupled with the never-ending US-China trade war and worldwide spread of COVID-19, every industry is gradually feeling the impact, the global financial market is fluctuating violently, investors are increasingly cautious in making investment and market sentiment is more and more wary. Governments and central banks across the globe are doing everything possible to stabilise the economy and market confidence. What is more, as Donald Trump, the President of the US, plans to claim for damages for COVID-19 from China, the US-China relationship is clouded by uncertainty and may continue to dominate market development. Nevertheless, the Group has maintained its strategy of active expansion regardless of bull or bear markets. It has been constantly expanding its team of elites in order to enhance its network and service of 15 branches at prime locations across Hong Kong. It will continue to identify sites at prime locations with heavy traffic for new branches, and will also hold regular job fairs to attract talent with the aim of securing high quality human resources to meet its needs during business expansion as well as taking up the responsibility to nurture the next generation of elites for the industry.

未來計劃

全球經濟存在出現衰退的憂慮,加上中美貿易 戰拉鋸不斷、新冠疫情橫掃全球,對各行各業 的影響將會陸續浮現,環球金融市場出現震蕩, 投資者入市態度變得更謹慎,令大市氣氛變得 緊張,各國政府及央行各出奇招穩定經濟及人 民信心。再加上美國總統特朗普就新冠肺炎一 事,欲向中方索取賠償,此舉再為中美磨擦埋下 伏線,未來雙方關係或會繼續左右大市走勢。 然而,本集團無懼市況順逆,採取積極進取的 發展策略,15間分行網絡覆蓋全港核心區域, 以及持續招攬大批精英人才,藉以壯大分行網 絡及提升服務質素。本集團未來會繼續物色地 理位置優越和人流繁密的舖位開設分行,同時 因應業務擴充需要,定期舉辦招聘會吸納優秀 人才,除可廣納賢才外,更以培育業界下一代 精英為己任。

Management Discussion and Analysis 管理層討論與分析

At the same time, the Group believes that investors' education should be open for all, easy to understand and diversified so as to enhance wealth management knowledge and ability and foster responsible wealth management habit, behaviour and decision-making amongst the public. To take up an important role in investors' education, the Group actively organises all kinds of investment seminars and investment simulation competitions free of charge. For example, the Group partnered with renowned overseas stock exchanges, financial institutions and leading experts to provide investors with comprehensive, reliable and free wealth management information so as to enhance their knowledge about financial products and economic trends across the world and broaden their investment choices. Looking forward, the Group will continue to adopt different promotional and marketing strategies with a view to grasping all valuable business opportunities and building up itself.

DEVELOP DIVERSIFIED GLOBAL FINANCIAL PRODUCTS

The Group has thoroughly studied consumers' behaviour and investment trend and analysed them according to customer data and survey. In view of the rising attention to and concern about global financial products and the growing interest in investment therein, the Group has connected its online securities and futures trading platforms as well as mobile trading apps to markets around the world, provides comprehensive and professional brokerage services, and brings together Hong Kong stocks, US stocks, Shanghai-Hong Kong Stock Connect A shares, Shenzhen-Hong Kong Stock Connect A shares, China B shares, Japanese stocks, Taiwanese stocks, Singaporean stocks, Australian stocks, UK stocks, Hong Kong futures, Hang Seng Index options, Hong Kong stock options, Dow Jones Futures, A50 Futures, foreign exchange futures, gold futures, oil futures, copper futures, HKEx's CNH Gold Futures, HKEx's USD Gold Futures, leveraged foreign exchange products, iron ore futures, IPO share subscription and margin financing, so as to cater to the needs of different clients. The Group believes that investors' interest in global financial products is growing. Therefore, it will continue to develop more global financial products to meet market demand.

開拓多元化環球金融產品

本集團仔細觀察消費者行為和投資趨勢,根據 客戶數據及問卷調查進行分析,有見環球金融 產品備受關注及歡迎,投資者對環球金融產品 的投資意欲漸趨濃厚。本集團的證券及期貨網 上交易平台及手機應用程式,早已貫通全球, 為客戶提供全面而專業的經紀服務,業務涵蓋 港股、美股、滬港通A股、深港通A股、中國B 股、日股、台股、新加坡股、澳股、英股、港 期、恒生指數期權、港股期權、道指期貨、A50 期貨、外滙期貨、期金、期油、期銅、人民幣 (香港)黃金期貨、美元(香港)黃金期貨、槓桿式 外滙產品、鐵礦石期貨、新股認購以及孖展融 資等,以迎合不同客戶的需要。本集團相信投 資者對環球金融產品的興趣與日俱增。因此, 本集團會持續開拓更多環球金融產品,以滿足 市場需要。

管理層討論與分析

PROMOTE DIGITALISED AND SMART TRADING SERVICES AMONGST CLIENTS

The Group is fully aware of investors' need for financial technologies and therefore actively engages in digitalising investment services in the Prior Year by making substantial investments in half a year of time to develop two mobile trading apps, namely BS Securities (Baobao) and BS Futures (Doudou). They are equipped with Al3.0 features (such as behavioural authentication, news tracking and personalised portfolio monitoring). The Group's mobile trading platforms can fulfil all the investment needs of our clients, enabling them to open accounts, trade global financial products and read global financial news right away at anytime and anywhere. Since the Group always strives for excellence and invests substantially in financial technologies and software and hardware support, new features were developed and added to the Baobao and Doudou apps with a view to satisfying market's need. For examples, the Baobao app now allows users to check the gain or loss of their positions, sell odd lots automatically, browse trading records within a month, search for warrants and Callable Bull/ Bear Contracts (CBBC), check the amount of CBBC in public hand, and obtain Al stock recommendations. In recognition of the Group's outstanding results in the development of the Baobao and Doudou apps, the Group's trading systems have won the trust of the clients and praises from the industry and media such as the Outstanding Securities Trading Mobile APP award by the Chamber of Hong Kong Computer Industry and Metro Broadcast, the Best Securities Mobile Apps in Greater China Award by Metro Daily/METRO PROSPERITY, the award for outstanding securities and futures trading app by Sky Post and the Outstanding Stock and Futures Trading App Development Award in the 19th Capital Outstanding Enterprise Awards granted by CAPITAL, demonstrating the popularity of the Group's online trading system amongst the clients, the industry and the media for its speed, stability, security and reliability.

As the application of financial technologies in the wealth management industry matures, the Group plans to promote digitalised and smart trading services amongst its clients, combine online and offline marketing and operating strategies, reduce costs, enhance its efficiency, expand its clientele and enhance users' experience using financial technologies in order to strengthen its core competitiveness and leadership position in the industry.

推動客戶交易服務邁向數碼化和智能化

上年度本集團洞悉到投資者對金融科技的需要, 因而積極推行投資數碼化,斥資巨額、花半年 時間研發「耀才證券(寶寶)」及「耀才期貨(豆豆)」 APP,更特設AI3.0功能(行為認證、新聞追蹤、 自選組合偵察),客戶只要掌握一個手機應用程 式,便能滿足各種投資需要,足不出戶仍可極 速完成開戶程序、買賣全球金融產品及瀏覽環 球財經資訊。正因本集團力求進步,不斷加大 金融科技、軟件及硬件配套的資源投入,致力 開發「寶寶」、「豆豆」APP的新功能,以迎合市場 需要,例如在「耀才寶寶」APP增設「持倉賺蝕」、 「自行沽碎股」、「一個月成交紀錄」、「窩輪牛熊 證搜尋」、「牛熊證街貨量」及「智能選股」等多種 功能,加強了客戶對集團交易系統的信心,並屢 獲業界和媒體褒揚,包括:榮獲香港電腦商會 及《新城電台》頒發「傑出證券交易手機程式」殊 榮,並榮獲由《都市日報》及《都市盛世》頒授「最 佳大中華證券手機App大獎」,更獲《晴報》頒授 「傑出證券及期貨交易手機程式大獎」,以及由 《資本雜誌》舉辦之「第十九屆資本傑出企業成 就獎」頒發「傑出股票及期貨交易App程式研發」 獎,以表彰本集團於寶寶及豆豆APP研發上取 得的卓越成效,並足以證明本集團網上交易系 統快速、穩健、安全、可靠,深受客戶、業界及 傳媒歡迎。

隨着金融科技在財富管理業務領域應用的發展 變得更成熟,本集團期望推動客戶交易服務將 更趨數碼化和智能化,結合線上線下的市場營 銷及業務營運策略,善用金融科技達至降低成 本、增加效益、開拓客戶群、提升客戶體驗的 目標,以進一步加強核心競爭力,鞏固本集團 在業界的領先地位。

Management Discussion and Analysis 管理層討論與分析

ENHANCE ONLINE TRADING SECURITY

At the same time, the Group has invested substantial resources to enhance the speed and capacity of our online trading systems in order to meet clients' needs and improve service quality. In order to offer a more convenient and stable online trading platform, the Group has also made huge investment in improving its trading systems, relocated its central computer system to the centralised data centre of HKEx in Tseung Kwan O and conducted large-scale tests on all transaction systems, including regular simulated tests involving a trading volume exceeding five times of the existing peak volume on HKEx, so as to continuously enhance the efficiency and stability of the existing securities and futures trading platforms. As for network security, the Group has implemented the "dual password" security measure and authentication by which two different passwords are required for logging into the trading systems and conducting transactions in order to provide adequate security to online transactions. Furthermore, email notifications are delivered instantly to notify the clients of any login or any transaction conducted electronically through their accounts in accordance with the regulatory requirements. In addition, the Group also closely monitors and counteracts any unrelated fake website. If any such website is identified, the Group will notify the clients and take legal actions against the website in order to prevent its clients from suffering unnecessary loss. The Group will keep abreast of the latest market developments and study the need and room for capacity expansion. It will also step up client education on online trading security and enhance their awareness and skills of risk prevention.

致力加強網上交易安全度

與此同時,本集團投放大量資源提高網上交易 系統處理交易的效率及容量,以滿足客戶需要及 不斷改善服務質素。為使網上交易平台更快捷 及穩定,本集團過去已耗資巨額提升交易系統, 更將電腦中樞設備系統遷往位於將軍澳的港交 所中央機樓,並會為所有交易系統進行大規模 測試,包括定期進行比現時港交所高峰期交易 量高五倍的模擬測試,以持續優化現有的證券 及期貨交易平台的效率與穩健程度。同時,在 網絡保安上,本集團為保障客戶網上交易的安 全性,早前已率先推出「第二重密碼」保安措施 及行為認證,每位客戶登入交易系統前必須輸 入兩組不同的密碼才可進行交易,並會因應監 管機構要求,客戶透過電子渠道登入或成交, 本集團即時以電郵方式向客戶發出相關提示。 除此之外,本集團亦嚴密監控並慎防與本集團 無關的虛假網站出現,一旦發現相關網站,將 即時通知客戶並採取法律行動作出追究,避免 客戶造成不必要的損失。本集團會密切留意市 場的最新形勢,研究交易系統擴容的需要及空 間,並會加強教育客戶網上交易安全的重要性, 以提升客戶風險防範意識和技能。

管理層討論與分析

TAP INTO MAINLAND MARKET

The mainland has been actively reforming and opening up its capital market and attempting globalisation in recent years. This year, the mainland will formally abolish the shareholding restrictions on foreign investors in Chinese financial institutions such as futures and securities firms as well as mutual funds. It means that Hong Kong investors can also wholly-own mainland securities firms. With a huge population, the mainland enjoys enormous potential in terms of consumption power, productivity and investment capacity. Furthermore, by maintaining a GDP growth rate of over 6% last year, the mainland is poised to surpass the US and become the largest economy in the world, thereby exhibiting room for economic growth. Therefore, the Group is determined to tap into the mainland market which has great potential and prospects. To do so, the Group will not only recruit talents interested in working in the securities market, but also further raise its brand awareness and establish a unique brand image in the mainland based on its high quality and costperformance ratio supported by its online and offline hardware and software support, professional and caring customer service team and up-to-date promotional and marketing strategies.

鋭意開拓內地業務版圖



Management Discussion and Analysis 管理層討論與分析

CONCLUSION

The Group firmly believes that its success in the fierce competition hinges on thorough understanding of its clients' needs and rapid response to market changes. During the Year, the Group remained customer-oriented, strove for excellence, upheld "Best Value for Money" as its business philosophy, demonstrated its ability to expand and consolidate at the same time, enhanced the features and user experience of the Baobao and Doudou apps, and invested additional resources to conduct promotional campaigns on a number of platforms with the aim of attracting more investors in the mainland and Hong Kong to open accounts and trade via Bright Smart. As some of its branches face saturation of demand in the area they serve. the Group has already closed down some of the branches and optimised its network while actively identifying neighourhoods with potential for new branches in order to expand its market share and strengthen its brand competitiveness. In celebration of its silver jubilee and the tenth anniversary of its listing, the Group attributes its growth and accomplishments to the continuous support, trust and recognition of its clients, who have been supporting the Group as they have always done. In the future, the Group will provide more high quality customer services with a homely atmosphere and develop more highly secured and convenient trading platforms so as to appreciate the long-term support from its clients. At the same time, the Group will strengthen its existing competitive edges, diversify its businesses, identify professional talents and seize every opportunity in order to increase the Group's operational efficiency and bring better returns to the shareholders.

總結

本集團深信只有聚焦客戶需要,對市場變化作 出快速響應,才能在激烈的競爭中取勝。本年 度,本集團抱着「以客為本、力臻完善」的態度, 秉持一貫[平靚正]的經營理念,發揮攻守兼容 的能力,致力提升「寶寶」、「豆豆」APP的功能和 用戶體驗,加上本集團在各平台上投放了更多 資源進行宣傳推廣工作,吸納更多中港投資者 透過耀才開戶及交易。由於本集團旗下部份分 行覆蓋的地區面臨需求趨於飽和的階段,本集 團已經去蕪存菁,進一步優化分行網絡,積極 物色具潛質的區域建立新據點,擴展市場佔有 率,並強化品牌競爭力。本集團發展至今天的 成就,昂然迎來銀禧之喜及上市十週年誌慶, 確實有賴客戶長期支持、信賴和肯定,不離不 棄;未來本集團將竭誠為客戶提供更優質服務, 研發更安全更快速的交易平台,以回饋客戶的 愛戴,務求使客戶有賓至如歸的感覺。同時本 集團將加強深化原有優勢,透過發展更多元化 的業務、物色各界專才、抓緊每個黃金機遇, 藉此提高本集團營運效益,為股東爭取更豐厚 的回報。

管理層討論與分析

CAPITAL STRUCTURE, LIQUIDITY AND FINANCIAL RESOURCES

The Group's operations were financed by shareholders' equity, cash generated from operation and bank borrowings.

The Group maintains sufficient liquidity with total bank deposits, bank balances and cash amounting to HK\$477.7 million as at 31 March 2020 (2019: HK\$401.3 million). The Group had bank borrowings of HK\$2,858.8 million as at 31 March 2020 (2019: HK\$3,445.5 million) which bore interest primarily at floating rate. The bank borrowings were primarily collateralised by its margin clients' securities pledged to the Group. As at 31 March 2020, unutilised banking facilities amounted to HK\$18,049.6 million (2019: HK\$17,277.3 million). The Group's gearing ratio (total bank borrowings divided by the total shareholders' equity) was 150.3% (2019: 117.9%). As at 31 March 2020, the Group had net current assets of HK\$1,708.3 million (2019: HK\$2,797.4 million) and a current ratio (current assets divided by current liabilities) of 1.4 times (2019: 1.6 times).

The Group actively and regularly reviews and manages its capital structure and makes adjustments in light of changes in economic conditions. For the licensed subsidiaries, the Group ensures that each of the subsidiaries maintains a liquidity level adequate to support the level of activities with a sufficient buffer to accommodate increases in liquidity requirements arising from potential increases in the level of business activities. During the Year, all the licensed subsidiaries complied with the liquidity requirements under the Securities and Futures (Financial Resources) Rules ("FRR").

CHARGES ON ASSETS

No asset of the Group was subject to any charge as at 31 March 2020 and 2019.

資本結構、流動資金及財務資源

本集團以股東權益、經營業務所得現金及銀行 借貸為營運提供資金。

本集團維持充裕流動資金。於二零二零年三月三十一日,其銀行存款、銀行結餘及現金合共為477.7百萬港元(二零一九年:401.3百萬港元)。於二零二零年三月三十一日,本集團之銀行借貸為2,858.8百萬港元(二零一九年:3,445.5百萬港元),主要按浮動利率計息。銀行借貸主要以召展客戶質押予本集團之證券作抵押。於二零二零年三月三十一日,未動用銀行融資為18,049.6百萬港元(二零一九年:17,277.3百萬港元)。本集團之資產負債比率(按總銀行借貸除以總股東權益計算)為150.3%(二零一九年:117.9%)。於二零二零年三月三十一日,本集團之流動資產淨值為1,708.3百萬港元(二零一九年:2,797.4百萬港元),流動比率(流動資產除以流動負債)為1.4倍(二零一九年:1.6倍)。

本集團積極定期檢討及管理資本結構,並因應經濟環境之轉變作出調整。就持牌附屬公司而言,本集團確保各附屬公司均保持資金靈活週轉,足以支持業務經營,以及在業務活動可能轉趨頻繁而引致對流動資金之需求上升時亦能應付自如。於本年度,所有持牌附屬公司均遵守證券及期貨(財政資源)規則(「財政資源規則」)項下之流動資金規定。

資產抵押

於二零二零年及二零一九年三月三十一日,本集 團之資產並無受限於任何抵押。

Management Discussion and Analysis 管理層討論與分析

CONTINGENT LIABILITIES

As at the end of the reporting period, corporate guarantees provided by the Company in respect of banking facilities granted by authorised institutions to its subsidiaries engaging in securities and futures broking amounted to HK\$15,947.5 million (2019: HK\$15,953.3 million). As at 31 March 2020, the subsidiaries of the Company have utilised HK\$2,334.0 million of these aggregate banking facilities (2019: HK\$3,040.5 million).

As at the end of the reporting period, the directors did not consider that any claim would be made against the Group under any of the guarantees.

CAPITAL COMMITMENTS

The capital commitments as at 31 March 2020 were approximately HK\$2.7 million (2019: HK\$3.4 million).

EMPLOYMENT AND REMUNERATION POLICIES

As at 31 March 2020, the Group had a work force of 263 employees (2019: 283 employees). Staff costs, excluding directors' emoluments, amounted to approximately HK\$112.7 million for the Year (2019: HK\$120.1 million). The Group's remuneration policy aims to offer competitive remuneration packages to recruit, retain and motivate competent employees. The Group believes that the remuneration packages are reasonable and competitive and in line with market trends. The Group has put in place a share option scheme and a bonus scheme for its executives and employees as a measure to provide a competitive remuneration package for the Group's long-term growth and development. The Group also provides appropriate training and development programmes to its employees to enhance the staff's work ability and personal efficiency.

SIGNIFICANT ACQUISITION AND DISPOSAL OF SUBSIDIARIES

During the Year, the Group did not make any significant acquisitions or disposals of subsidiaries.

或然負債

於報告期末,本公司就從事證券及期貨經紀業務之附屬公司獲認可機構授出之銀行融資提供15,947.5百萬港元(二零一九年:15,953.3百萬港元)之公司擔保。於二零二零年三月三十一日,本公司之附屬公司已動用該等銀行融資總額之2,334.0百萬港元(二零一九年:3,040.5百萬港元)。

於報告期末,董事認為就任何擔保對本集團提 出任何申索的機會不大。

資本承擔

於二零二零年三月三十一日,資本承擔約為2.7 百萬港元(二零一九年:3.4百萬港元)。

僱員及薪酬政策

於二零二零年三月三十一日,本集團共有263名 僱員(二零一九年:283名僱員)。本年度之員工成本(不包括董事酬金)約為112.7百萬港元(二零一九年:120.1百萬港元)。本集團之薪酬政院司、按留案團之薪酬方案,以吸引、挽紧等之僱員。本集團相信該等薪酬方案,以與野人員及僱員設立一項購股權計劃,藉此提供具競爭力之薪酬的方案,以是升員工之工作能力及個人效率。

重大收購及出售附屬公司

於本年度,本集團並無進行任何重大附屬公司 收購或出售。

管理層討論與分析

LITIGATION

As at 31 March 2020 and up to the date of this report, the Group has not been involved in any litigation of significance.

RISK MANAGEMENT

Credit risk

The Group's credit risk is primarily attributable to amounts due from clients, brokers and clearing houses. The management has a credit policy in place and the exposure to the credit risk is monitored on an ongoing basis.

In respect of amounts due from clients, individual evaluations are performed on all clients (including cash and margin clients) based on the underlying collateral. Cash clients are required to place deposits as prescribed in the Group's policy before execution of any purchase transactions. Receivables due from cash clients are due within the settlement period commonly adopted in the relevant market practices, which is usually within a few days from the trade date. Because accounts receivable from cash clients relate to a wide range of customers for whom there was no recent history of default, there has not been a significant change in credit quality and the balances are considered fully recoverable, and the prescribed deposit requirements and the short settlement period involved, the credit risk arising from the amounts due from cash clients is considered low. The Group normally obtains liquid securities and/or cash deposits as collateral for providing financing to its cash and margin clients and has policy to manage these exposures on a fair value basis. Margin loans due from margin clients are repayable on demand. For commodities and futures brokerage, an initial margin is required prior to opening transaction. Market conditions and adequacy of securities collateral and margin deposits of each cash account, margin account and futures account are monitored by the management on a daily basis. Margin calls and forced liquidation are made where necessary.

In respect of amounts receivable from brokers and clearing houses, credit risks are considered low as the Group normally enters into transactions with brokers and clearing houses which are registered with regulatory bodies and enjoy sound reputation in the industry.

訴訟

於二零二零年三月三十一日及直至本報告日期 為止,本集團並無涉及任何重大訴訟。

風險管理

信貸風險

本集團之信貸風險主要來自應收客戶、經紀及 結算所之賬款。管理層訂有信貸政策,並持續 監控信貸風險。

應收客戶賬款方面,所有客戶(包括現金及召展 客戶)均須基於相關抵押品接受個別評估。於執 行任何購買交易前,現金客戶須按本集團之政 策存款。應收現金客戶款項乃於相關市場慣例 普遍採用之結算期內到期,一般為交易日後數 天內。由於應收現金客戶賬款涉及多名近期並 無欠款紀錄之客戶,信貸質素並無重大變動, 且有關結餘被視為可全數收回,而指定存款規 定及所涉及結算期短,故應收現金客戶賬款產 生之信貸風險甚微。本集團一般會向現金及孖 展客戶取得流動證券及/或現金存款作為向彼 等提供融資之抵押品,並訂有政策按公平值管 理該等風險。應收孖展客戶之孖展貸款須按要 求償還。就商品及期貨經紀業務而言,於開倉 前須支付基本按金。管理層會每日監察市況以 及各現金賬戶、孖展賬戶及期貨賬戶之證券抵 押品及保證金是否足夠,如有需要,會追繳保 證金及強行斬倉。

由於本集團一般與已向監管機構註冊且業內聲 譽良好之經紀及結算所進行交易,故應收經紀 及結算所賬款之信貸風險甚低。

Management Discussion and Analysis 管理層討論與分析

The Group has no significant concentration of credit risk as credits are granted to a large population of clients.

The Group does not provide any other guarantees which would expose the Group to credit risk.

Liquidity risk

Individual operating entities within the Group are responsible for their own cash management, including the raising of loans to cover expected cash demands, and to ensure compliance with FRR. The Group's policy is to regularly monitor its current and expected liquidity requirements and its compliance with lending covenants, to ensure that it maintains sufficient reserves of cash and adequate committed lines of funding from major financial institutions to meet its liquidity requirements in the short and long term.

Interest rate risk

The Group charges interest on its margin clients and cash clients with outstanding loan amounts on the basis of its cost of funding plus a mark-up. Financial assets (such as margin loans and deposits with banks) and financial liabilities (such as bank loans) are primarily at floating rates. The Group's income and operating cash flows are not subject to significant interest rate risk.

Foreign exchange risk

The Group is exposed to currency risk primarily arising from financial instruments that are denominated in United States dollars ("USD"), Renminbi ("RMB"), Singapore dollars ("SGD"), Japanese Yen ("JPY"), Australian dollars ("AUD") and British pound ("GBP"). As the Hong Kong dollar ("HKD") is pegged to the USD, the Group considers the risk of movements in exchange rates between the HKD and the USD as insignificant. In respect of financial instruments denominated in other currencies, the Group ensures that the net exposure is kept at an acceptable level by buying or selling foreign currencies at spot rates where necessary to address short-term imbalances. The management monitors all the foreign currency positions on a daily basis.

由於本集團向眾多客戶提供信貸,故並無信貸風險高度集中的情況。

本集團並無提供任何其他擔保,致令本集團面 對信貸風險。

流動資金風險

本集團內個別經營實體負責各自之現金管理, 包括籌措貸款應付預期現金需要,並確保符合 財政資源規則。本集團之政策為定期監察當前 及預期流動資金需要,並遵守借貸契諾,確保 維持足夠現金儲備及來自大型財務機構之充足 承諾融資額度,以應付長短期流動資金需要。

利率風險

本集團按資金成本另加漲價向孖展客戶及有貸款尚未償還之現金客戶收取利息。金融資產(如 孖展貸款及銀行存款)及金融負債(如銀行貸款) 主要按浮動利率計息。本集團之收入及經營現 金流量並無面對重大利率風險。

外滙風險

本集團承受的外滙風險主要源自以美元、人民 幣、新加坡元、日圓、澳元及英鎊計值之金融 工具。由於港元與美元掛鈎,故本集團認為港 元與美元之間滙率變動風險輕微。就以其他貨 幣計值之金融工具而言,本集團在有需要的情 況下按即期滙率購入或出售外幣以處理短期之 不平衡情況,藉以確保風險淨額維持於可接受 之水平。管理層每日監察所有外幣持倉。

管理層討論與分析

Price risk

The Group is exposed to price changes arising from listed equity investments, futures contracts and accounts receivable classified as financial assets at fair value through profit or loss.

The Group's equity investments are listed on HKEx while investment in futures contracts are traded on HKFE. Listed investments held in the financial assets at fair value through profit or loss portfolio have been chosen based on their longer term growth potential and are monitored regularly for performance against expectations.

Accounts receivable from margin, cash and IPO clients expose the Group to price risk as their fair value is made with reference to the fair value of collaterals.

價格風險

就分類為按公平值計入損益之金融資產的上市 股本投資、期貨合約及應收賬款而言,本集團 面對其價格變動風險。

本集團的股本投資於聯交所上市,而期貨合約 投資乃於期交所進行交易。持作按公平值計入 損益之金融資產組合內持有的上市投資乃根據 其較長遠增長潛力挑選,並定期監察表現與預 期是否相符。

由於應收孖展、現金及首次公開發售客戶賬款 之公平值乃參照抵押品之公平值作出,故該等 賬款令本集團面對價格風險。

EXECUTIVE DIRECTORS

Mr. YIP Mow Lum

Chairman & Executive Director

(Appointed as a director on 4 August 2009 and elected as the chairman on 4 August 2010)

Aged 68, is the founder, the Chairman of the Board, an Executive Director and the controlling shareholder of the Company. Mr. Yip is also the Chairman of the Nomination Committee, a member of the Remuneration Committee and Risk Management Committee of the Company. He is responsible for the formulation of corporate strategies, overseeing operations and the overall steering of the Group's management. Mr. Yip has solid experience in brokerage industry and investment and has over 20 years' management experience in securities and futures brokerage. He is a director of certain subsidiaries of the Group. Mr. Yip is a responsible officer recognised by the Securities and Futures Commission of Hong Kong ("SFC") for engaging in the Type 2 (dealing in futures contracts) regulated activity. He is the sole director of New Charming Holdings Limited, the controlling shareholder of the Company and the uncle of Mr. Chan Wing Shing, Wilson, one of the Executive Directors of the Company and the father of Ms. Yip Wing Yan, Jacquelyn, the Assistant to Chairman of the Group.

執行董事

葉茂林先生

主席及執行董事

(於二零零九年八月四日獲委任為董事,並於二零一零年八月四日獲推選為主席)



Mr. HUI Yik Bun

Executive Director & Chief Executive Officer

(Appointed as a director and Co-Chief Executive Officer on 5 October 2015 and re-designated as Chief Executive Officer on 31 May 2016)

Aged 46, is an Executive Director and the Chief Executive Officer of the Company. He is responsible for overall business development, operations and management of the Group. He is also a member of the Risk Management Committee and a director of certain subsidiaries of the Group. He has over 20 years of experience in securities and futures businesses, and has worked in a number of securities firms. Mr. Hui has expertise in brokerage operations, sales management and market operations of securities and futures businesses, particularly with over 10 years of experience in frontline branch management. Mr. Hui is also a responsible officer recognised by the Securities and Futures Commission for engaging in the Type 1 (dealing in securities), Type 2 (dealing in futures contracts), Type 4 (advising on securities), Type 5 (advising on futures contracts), Type 7 (providing automated trading services) and Type 9 (asset management) regulated activities.

許繹彬先生

執行董事及行政總裁

(於二零一五年十月五日獲委任為董事及聯席行政總裁,並於二零一六年五月三十一日調任行政總裁)

46歲,為本公司之執行董事及行政總裁。彼自 責本集團之整體業務發展、營運及管理集集 新先生亦為風險管理委員會之成員及及期 逾20年經驗,曾任職多間證券行紀置 動20年經驗,曾任職多間證券行紀之 期貨各部門的運作,專長負責經過10年經驗 管理銷售及市場營運,並擁有超過10年經驗。第二類(期貨合約交易)、第二類(就別貨合約提供意見)、第四類(就別 供意見)、第五類(就期貨合約提供意見)、第五類(提供自動化交易服務)及第九類(提供資 理)受規管活動之負責人員。



Mr. CHAN Wing Shing, Wilson

Executive Director & Dealing Director

(Appointed on 4 August 2010)

Aged 55, is an Executive Director of the Company and the Dealing Director of the Group in charge of the daily dealing operations of securities and futures businesses. Mr. Chan is also a director of Bright Smart Securities International (H.K.) Limited and Bright Smart Futures & Commodities Company Limited. He has over 20 years' experience in securities and futures businesses and is a responsible officer recognised by the SFC for engaging in the Type 1 (dealing in securities), Type 2 (dealing in futures contracts), Type 4 (advising on securities), Type 5 (advising on futures contracts), Type 7 (providing automated trading services) and Type 9 (asset management) regulated activities. Mr. Chan is the nephew of Mr. Yip, the founder, the Chairman of the Board and the controlling shareholder of the Company and the cousin of Ms Yip Wing Yan, Jacquelyn, the Assistant to Chairman of the Group.

INDEPENDENT NON-EXECUTIVE DIRECTORS

Mr. YU Yun Kong

Independent Non-executive Director

(Appointed on 4 August 2010)

Aged 54, is an Independent Non-executive Director, the chairman of the Audit Committee, the Remuneration Committee, and the Risk Management Committee as well as a member of the Nomination Committee of the Company. Mr. Yu is a practising certified public accountant with over 20 years' experience in public accounting practice. He is a fellow member of both the Association of Chartered Certified Accountants and the Hong Kong Institute of Certified Public Accountants and also an associate member of the Taxation Institute of Hong Kong.

陳永誠先生

執行董事及交易總監

(於二零一零年八月四日獲委任)

55歲,為本公司之執行董事及本集團之交易總監,負責證券及期貨業務之日常交易運作。陳先生亦為耀才證券國際(香港)有限公司及耀才期貨及商品有限公司之董事。彼於證券及期貨及商品有限公司之董事。彼於證券及期貨及商品有限公司之董事。彼於證券及期貨合約交易)、第四類(就證券是供意見)、第五類(就期貨合約提供意見)、第五類(就期貨合約提供意見)、第五類(提供自動化交易服務)及第九類(提供公司制辦人、董事會主席及控股股東葉先生之外甥,以及本集團主席助理葉顯恩小姐之表哥。

獨立非執行董事

余韌剛先生

獨立非執行董事

(於二零一零年八月四日獲委任)

54歲,為本公司之獨立非執行董事、審核委員會、薪酬委員會及風險管理委員會之主席以及提名委員會之成員。余先生為執業會計師,於會計界積逾20年執業經驗。彼為英國特許公認會計師公會及香港會計師公會資深會員,並為香港稅務學會會員。

Mr. SZETO Wai Sun

Independent Non-executive Director

(Appointed on 4 August 2010)

Aged 61, is an Independent Non-executive Director, a member of the Audit Committee, the Nomination Committee, the Remuneration Committee and the Risk Management Committee of the Company. Mr. Szeto holds a Bachelor's Degree in Laws (Hons) and a Postgraduate Certificate in Laws from the University of Hong Kong, and obtained the Professional Certificate in Chinese Civil & Commercial Law, a course jointly organised by Tsinghua University in the PRC and the School of Professional and Continuing Education of the University of Hong Kong in 2002. He also holds a Professional Diploma for the Financial Times Non-Executive Director issued in May 2015, and is a fellow of the Hong Kong Institute of Directors. Mr. Szeto was admitted as a solicitor in Hong Kong in 1985 and worked in a number of law firms in Hong Kong including Edmund Cheung & Co. and Y.T. Chan & Co., before founding his own firm Sun Lawyers (formerly known as W.S. Szeto & Lee, Solicitors) in 2003. He remains the Senior Partner of Sun Lawyers and is a practicing Notary Public in Hong Kong. He is also an independent non-executive director of Target Insurance (Holdings) Limited (Stock Code: 6161), a company listed on the Main Board of the Hong Kong Stock Exchange.

司徒維新先生

獨立非執行董事

(於二零一零年八月四日獲委任)

Mr. LING Kwok Fai, Joseph

Independent Non-executive Director

(Appointed on 4 August 2010)

Aged 64, is an Independent Non-executive Director, a member of the Audit Committee, the Nomination Committee, the Remuneration Committee and Risk Management Committee of the Company. Mr. Ling has over 20 years' experience in accounting, finance and administration and has been a director and the company secretary of a charitable organisation since 2004. Mr. Ling joined Midland Realty (Holdings) Limited in 1990 and was the executive director when he left the company in 1997. Prior to that, he was a controller of Hong Kong Telephone Company Limited and has also worked at Chase Manhattan Bank and the First National Bank of Boston in accounting field. Mr. Ling is an associate member of the Institute of Chartered Secretaries and Administrators and the Hong Kong Institute of Company Secretaries, holding Chartered Secretary and Chartered Governance Professional dual designations.

凌國輝先生

獨立非執行董事

(於二零一零年八月四日獲委任)

SENIOR MANAGEMENT

Mr. YIP Mow Lum

(Biographical details are set out on page 58)

Mr. HUI Yik Bun

(Biographical details are set out on page 59)

Mr. CHAN Wing Shing, Wilson

(Biographical details are set out on page 60)

高級管理層

葉茂林先生

(簡歷已列於第58頁)

許繹彬先生

(簡歷已列於第59頁)

陳永誠先生

(簡歷已列於第60頁)

Ms. YIP Wing Yan, Jacquelyn

Assistant to Chairman

(Joined the Group in July 2018)

Aged 39, is the Assistant to Chairman of the Group with the responsibilities for assisting the Chairman of the Board to oversee the Group's daily internal operation and devising key strategies for future development plan. She leads, coordinates and gives advices to various departments to provide optimum supports and quality services. She holds a Bachelor's Degree in Business Administration (major in Accountancy) from the City University of Hong Kong. Ms. Yip is the daughter of Mr. Yip, the founder, the Chairman of the Board and the controlling shareholder of the Company and the cousin of Mr. Chan Wing Shing, Wilson, one of the Executive Directors of the Company.

葉頴恩小姐

主席助理

(於二零一八年十月加入本集團)

39歲,為本集團之主席助理,負責協助董事會主席監督本集團之日常內部營運及為未來發展計劃制訂主要策略,彼領導、協調多個部門並給予意見,以提供最適當之支持及優質服務。彼持有香港城市大學工商管理學士學位,主修會計學。葉小姐為本公司創辦人、董事會主席兼控股股東葉先生之女兒,亦為本公司其中一名執行董事陳永誠先生之表妹。



Ms. LI Wan Mei

Chief Financial Officer

(Joined the Group in November 2008)

Aged 36, is the Chief Financial Officer in charge of the overall financial and accounting management of the Group. Ms. Li has over 10 years' accounting experience, including three years' experience gained in PricewaterhouseCoopers. She holds a Bachelor's Degree in Business Administration from the Lingnan University and is a member of the Hong Kong Institute of Certified Public Accountants.

COMPANY SECRETARY

Mr. CHAN Kwan Pak

(February 2011–May 2012; re-appointed in October 2012)

Aged 63, is a member of the Institute of Chartered Secretaries and Administrators and Hong Kong Institute of Chartered Secretaries, holding dual designations of Chartered Secretary and Chartered Governance Professional. He is also a fellow member of the Association of Chartered Certified Accountants and a member of the Hong Kong Institute of Certified Public Accountants. Mr. Chan has extensive experience in company secretarial practices in respect of listed companies.

李韻媚小姐

財務總監

(於二零零八年十一月加入本集團)

36歲,為本集團之財務總監,負責本集團之整體財務及會計管理工作。李小姐擁有超過10年之會計經驗,包括三年於羅兵咸永道會計師事務所之經驗。彼持有嶺南大學工商管理學士學位,並為香港會計師公會會員。

公司秘書

陳筠栢先生

(二零一一年二月至二零一二年五月;於二零一二年十月再獲委任)

63歲,為英國特許秘書及行政人員公會及香港特許秘書公會會員,持有特許秘書及特許管治專業人員雙重資格。彼亦為英國特許公認會計師公會資深會員及香港會計師公會會員,具有豐富之上市公司秘書實務經驗。

Environmental, Social and Governance Report 環境、社會及管治報告

SCOPE AND PERIOD OF REPORTING

A major trend for corporate development, sustainability has become a key topic that draws the attention of stakeholders. Policies set out in this report have been prepared with the participation of and upon the consideration by major stakeholders including substantial shareholders, directors, the management and employees to address future challenges.

To achieve sustainability, the Group strives to promote environmental protection, instilling corporate social responsibilities to its business and management strategies and maintaining a culture of sound governance. This report covers a reporting period from 1 April 2019 to 31 March 2020. Disclosure are made primarily under the Environmental, Social and Governance Reporting Guide set out in Appendix 27 to the Rules Governing of the Listing of Securities on The Stock Exchange of Hong Kong Limited (the "Main Board Listing Rules"), to inform stakeholders of the Group's performance in environmental, social and governance terms.

ENVIRONMENTAL, SOCIAL AND GOVERNANCE POLICIES

The Group's environmental, social and governance policies are based on five basic principles set out below:

- To enhance corporate value and focus on shareholders' return;
- To foster financial transparency and boost investors' confidence;
- To cater to customers' needs and protect customers' interests;
- To develop employees and safeguard employees' interests;
 and
- To support environmental protection and seek to give back to the community.

滙報範圍及期間

可持續發展為企業發展的大趨勢,同時亦為持份者所關注的重大議題。本報告中的各項政策由各重要持份者(包括主要股東、董事、管理層及僱員)共同參與、審議及制定,以應付未來的挑戰。

為使企業得以持續發展,本集團致力推動環境保護,將企業社會責任融入其業務及管理策略,並維持良好的管治文化。本報告的滙報期間由二零一九年四月一日起至二零二零年三月三十一日止,主要根據香港聯合交易所有限公司證券上市規則(「主板上市規則」)附錄二十七所載的《環境、社會及管治報告指引》作出披露,以便向各持份者滙報本集團於環境、社會及管治方面的表現。

環境、社會及管治政策

本集團環境、社會及管治政策的五項基本原則 載列如下:

- 提升公司價值,關注股東回報;
- 推動財務透明,增強投資信心;
- 滿足客戶所需,保護客戶權益;
- 培育僱員成長,保障僱員權益;及
- 支持環境保護,致力回饋社區。

Environmental, Social and Governance Report 環境、社會及管治報告

A. Environmental

Policies on environment and energy

Environmental protection and energy conservation form an important part of our corporate social responsibilities. Apart from full compliance with laws and regulations relating to environmental protection, the Group also seeks to prevent pollution, conserve energy and reduce emission, with a view to achieving sustainability in the course of its day-to-day operations.

Use of resources

Operating in the financial services sector, the Group upholds energy conservation and advocates the best use of resources. Disclosures on emissions and use of resources primarily relate to the use of electricity, water and paper in its head office and branch offices, as well as the greenhouse gas emissions in the course of petrol consumption by vehicles of the Company. Except for the mentioned emissions and use of resources, the Group's business has no direct impact on the environment and natural resources.

A. 環境

環境及能源政策

保護環境及節約能源為重要的企業社會責任。本集團一方面完全遵守環境保護方面的法律及法規,另一方面竭力防止污染、節約能源及減少排放,務求於日常營運中令環境得以可持續發展。

資源使用

本集團的業務範疇為金融服務,並十分主 張節約能源及善用資源,披露的排放及資 源使用資料主要為總辦事處及各分行所使 用的電力、水及紙張,以及本公司車輛耗 用汽油所產生的温室氣體排放。除上述排 放及資源使用外,本集團的業務對環境及 天然資源並無直接影響。

Environmental, Social and Governance Report

環境、社會及管治報告

Environment and natural resources

環境及天然資源

1. Greenhouse gases

1. 溫室氣體

Scope of greenhouse gas emissions	Sources of emissions	Volume of emissions (in tonnes of CO ₂ e) 排放量	Emissions as a percentage of total emission
溫室氣體排放範圍	排放源	(以噸二氧化碳 當量計)	總排放量 佔比
Scope 1	11 100 111	四里前7	III PO
Direct emissions	Consumption of petrol by the Group's fleet of vehicles	73.8	5.4%
範 圍1	·		
直接排放	本集團車隊的汽油消耗		
Scope 2			
Indirect emissions 範 圍2	Purchase and use of electricity	1,232.6	90.4%
間接排放	購用電力		
Scope 3			
Other indirect emissions	Consumption of paper	57.5	4.2%
範圍3			
其他間接排放	紙張消耗		
Total			
總計		1,363.9	100.0%

During the reporting period, a total of 1,363.9 tonnes of $\mathrm{CO}_2\mathrm{e}$, which mainly comprises carbon dioxide, methane and nitrous oxide, were emitted from the Group's operations as greenhouse gas emissions.

2. Electricity

During the reporting period, the Group consumed 1,764,474 kilowatt-hours of electricity. Measures were taken for energy conservation, including the purchase of energy-saving office equipment and appliances, such as the use of LED lights and energy-saving light bulbs; setting the default mode of printers and computers at energy-saving; encouraging switching off computers, air-conditioners and illumination systems during non-office hours or periods of extended away; and ongoing improvements to equipment including illumination and air-conditioning systems to uplift the overall energy efficiency.

在報告期間,本集團業務產生的總溫室氣體排放量為1,363.9噸二氧化碳當量(主要為二氧化碳、甲烷、氧化亞氮)。

2. 電力

在報告期間,本集團的耗電量為 1,764,474千瓦時。已實行的節能措施 包括:購置節能的辦公電器設備(如: 使用LED燈及慳電燈泡);打印機及 電腦預設為節能模式:鼓勵員工於 辦公時間或離開崗位一段時間時關閉 電腦、空調及照明系統;以及持續改 善照明及空調系統等設備以提升整 體能源效益。

Environmental, Social and Governance Report 環境、社會及管治報告

3. Water

During the reporting period, the Group consumed approximately 1,551 cubic metres of water. As part of the water usage fee was included in the management fee paid to landlord, full data on water consumption are not available. The Group also encourages saving on water use among employees.

4. Petrol

During the reporting period, the Group consumed 27,393 litres of petrol in its vehicles, representing emission of 73.8 tonnes of ${\rm CO_2}{\rm e}$ in aggregate. In purchasing its vehicles, the Group takes environmental protection and energy efficiency into due consideration.

5. Hazardous wastes and packaging materials

No hazardous wastes or packaging materials are produced from the business operations of the Group. In selecting suppliers or cooperation partners, the Group takes into consideration, among others, their environmental and energy policies, to maximise environmental protection and minimise pollution.

6. Non-hazardous wastes

Non-hazardous wastes produced from the operations of the Group primarily comprise paper used in offices, which amounted to a total of approximately 12.0 tonnes of paper and in turn 57.5 tonnes of $\mathrm{CO}_2\mathrm{e}$ emission during the reporting period. To minimise paper consumption, a number of measures are in place, including measures to encourage setting double-sided printing as the default mode and reuse of paper and so forth.

In recent years, the Group has sought for a paperless working environment by adopting electronic means for internal dissemination of information, such as payroll notices, circulars, memoranda and so forth. This has saved the use of space, facilitated the sharing of information on our intranet, and cut down on the use of paper, and in turn augmented efficiency in our day-to-day operations.

3. 用水

在報告期間,本集團的耗水量約為 1,551立方米,由於部分水費計入向 業主支付的管理費內,因而未能計算 完整的耗水量。此外,本集團亦積極 鼓勵僱員節約用水。

4. 汽油

在報告期間,本集團汽車耗用的汽油 總量為27,393公升,合共排放73.8噸 二氧化碳當量。環保及能源效益均 為本集團選購汽車時的重要考慮要 素。

5. 有害廢棄物及包裝材料

本集團的業務營運並無產生任何有 害廢棄物或包裝材料。在選擇供應 商或合作夥伴時,其環境及能源政 策亦為本集團考慮的要素之一,務求 盡力保護環境,減少污染。

6. 無害廢棄物

在報告期間,本集團營運產生的無害廢棄物主要為辦公室用紙,合共約12.0噸,排放57.5噸二氧化碳當量。 為盡量減少耗紙量,本集團推行多項措施,包括鼓勵預設雙面列印及循環再用廢紙等。

近年,本集團已就僱員薪金通知書、 通函及備忘錄等內部資訊發佈實行 電子化,務求創造一個無紙的工作環 境。此舉能節約空間,方便透過內聯 網共用資料及可以減少用紙,使日常 營運更有效率。

Environmental, Social and Governance Report

環境、社會及管治報告

Further, digitised services including electronic statements, account opening through mobile apps and account opening through the internet have been made available. We also use electronic mails and messaging tools in disseminating latest promotional materials to our customers.

We also recommend shareholders to access information including HKEx announcements and shareholders' correspondences via the internet. The policies for a paperless workplace contribute to environmental protection as well as saving on operating expenses.

7. Measures for green offices

To produce less wastes and recycle resources, suppliers are regularly arranged to collect used printing cartridges and toners for recycling purpose, while recycling bins are placed at its head and branch offices for collecting used paper.

B. Social

Employment and labour practices

1. Employment

The Group cares about the health and well-being of its employees. All employees are entitled to life insurance, discretionary bonus, medical benefits, paid annual leaves, paid sick leaves, educational subsidies, examination subsidies and so forth. Details are set out in a staff handbook to ensure that employees fully understand their rights and duties.

此外,本集團亦推出電子結單、手機 應用程式開戶及網上開戶等電子化服 務,同時亦透過電郵及短訊向客戶發 送最新的推廣資訊。

我們亦建議股東透過互聯網查閱港 交所公告及股東通訊等資料。上述的 無紙工作間政策有助保護環境,亦可 節省營運開支。

7. 綠色環保辦公措施

本集團會定時安排供應商回收所有用 過的打印機墨盒及碳粉盒循環再用, 並於總辦事處及各分行設置廢紙回 收箱,務求減少廢物及重用資源。

B. 社會

僱傭及勞工常規

1. 僱傭

本集團非常關注僱員的健康及福祉, 所有僱員均可享有人壽保險、酌情 花紅、醫療福利、有薪年假、有薪病 假、進修津貼及考試津貼等福利。詳 情已載於員工手冊,確保僱員明瞭其 一切權利及職務。

Environmental, Social and Governance Report 環境、社會及管治報告

2. Health and safety

The Group provides a safe and healthy workplace for its employees in compliance with the Occupational Safety and Health Ordinance in Hong Kong.

We care about the physical and mental health of each and every one of our employees, with frequent production of posters to remind its employees of occupational safety and health.

3. Development and training

The Group acknowledges that employees are the most important assets of the Company. To maintain its leading position in the vibrant and versatile financial market, the Group encourages and subsidises employees at different job grades to enroll and/or participate in development or training courses in support of their career and professional development.

Trainings in preparation for sitting qualification examinations for securities and futures practitioners, continuing professional training and customer services training are offered to new hires at the Group.

4. Labour standards

Recruitment are conducted by the human resources department of the Group according to the Employment Ordinance in Hong Kong. Personal data collected in the course of recruitment are only used for selecting suitable candidates. Further, employees' background information are verified in detail to ensure that no illegal workers, compulsory labour or child labour are hired.

2. 健康與安全

本集團遵循香港的《職業安全及健康 條例》,為僱員提供安全及健康的工 作環境。

我們關注和重視每一位僱員的身心健康,經常製作海報以提醒僱員注意 職業安全及健康。

3. 發展及培訓

本集團深明僱員是本公司最重要的資產,為了能夠於活躍多變的金融市場中保持領先地位,本集團鼓勵並資助各級僱員報讀及/或參與有助事業及專業發展的進修或培訓課程。

本集團會為每一位新入職員工安排 證券及期貨從業員資格考試的培訓、 持續專業培訓及客戶服務培訓。

4. 勞工準則

本集團的人力資源部根據香港的《僱傭條例》進行招聘。在招聘過程中收集的個人資料只會用於甄選合適人選。此外亦會仔細核查僱員背景資料,以確保不會出現僱用非法勞工、強制勞工及童工的情況。

Environmental, Social and Governance Report

環境、社會及管治報告

Operating practices

1. Supply chain management

The Group attaches great importance to the mutually beneficial and long-term relationship with its suppliers. In its procurement policies, the Group adheres to the principle of "cost effectiveness", under which high-quality customer services are ensured while costs are minimised. Different departments stay in good communication with its suppliers, conduct review and checking processes from time and time. In making decisions for procurement, factors including historical price quotations, product offering, service offering, performance and environmental and social policies by suppliers are all taken into consideration, so that suppliers adhering to similar notions and offering reasonable prices are selected.

2. Product responsibility

Internal control and compliance procedures are in place to ensure compliance with all relevant laws and regulations by the Group's frontline staff members. The Group also provides relevant training to its employees, thereby ensuring that employees apprehend the nature and risks underlying financial services and that they are equipped with professional knowledge sufficient for them to provide the most suitable advice to their customers under all circumstances.

Customer opinions/complaints

With clear black-and-white procedures within the Group, all disputes and complaints are investigated and resolved in an impartial and rapid manner. General complaints are dealt with by the customer services department, which replies accordingly to the respective customers. Compliance-related complaints are dealt with independently by the compliance department, which replies accordingly to the respective customers and/or relevant law enforcement bodies.

營運慣例

1. 供應鏈管理

本集團重視與供應商的互惠及長遠關係,採購政策以「成本效益」為確則,於盡力降低成本的同時,亦確保可以提供優質的客戶服務。各時與供應商保持良好溝通,不亦將進會大會及檢討。在決定採購時,亦服務理應商過往的報價、產品、選取環境社會政策等,藉以選取意相近而又價格合理的供應商。

2. 產品責任

本集團已制定內部監控和合規程序, 確保前線員工遵守所有相關法律及法 規。本集團亦向僱員提供各項相關培 訓,確保僱員了解各項金融服務的性 質及風險,並具備足夠專業知識在 所有情況下向客戶提供最為合適的意 見。

客戶意見/投訴

本集團透過清晰的內部明文程序,公 正及迅速地調查和解決所有爭議及 投訴。一般的投訴會交由客戶服務部 負責處理,並向有關客戶作出回覆。 有關合規的投訴則會交由法規部獨 立處理,並負責向有關客戶及/或相 關執法機構作出回覆。

Environmental, Social and Governance Report 環境、社會及管治報告

Laws and regulations

The Group has obtained all licences, qualifications and permits required of its business operations. The compliance department is responsible for ensuring that business operations comply with laws and regulations. Updates on relevant laws and regulations are notified to relevant operating units and employees from time to time. During the Year, there had been no violation of any laws or regulations on the part of the Group that would have or would likely have material adverse effect on the Group.

Privacy of personal data

For the protection of privacy in respect of personal data, the Group has developed its policies for the protection of personal data on the basis of the Personal Data (Privacy) Ordinance. With due regards to personal data privacy, the Group is committed to fully enforcing and observing the principles of data protection as well as all relevant provisions in the Personal Data (Privacy) Ordinance. The Group seeks to ensure that appropriate measures are in place to prevent the misuse or leakage of personal data, and shall hold such personal data only for the purpose of such collection.

The Group's Personal Data (Privacy) Ordinance/ Privacy Policy Statement are made available on its website to disclose the relevant protection policies to its customers.

法律及法規

本集團已取得其業務營運需要的所有 牌照、資格及許可。法規部負責確保 業務營運符合法律及法規,相關營運 單位及僱員會不時獲通知相關法律 及法規的更新。本集團於本年度並無 違反任何會對或可能會對本集團造 成重大不利影響的法律或法規。

個人資料私隱

為保障個人資料私隱,本集團以《個人資料(私隱)條例》為藍本,制訂保障個人資料政策。本集團尊重個人資料私隱,並承諾會全面落實和遵行保障資料原則,以及《個人資料(私隱)條例》的所有相關條文。本集團竭力確保設有合適措施防止個人資料遭濫用或外洩,並僅會就其收集目的而持有相關資料。

本集團亦於網站上發佈《個人資料(私隱)條例/私隱政策聲明》,向客戶披露相關保障政策。

Environmental, Social and Governance Report

環境、社會及管治報告

3. Anti-corruption

Anti-corruption/Anti-money laundering ("AML")

To build its corporate culture and procedures that stay in line with laws and regulations as well as ethics, the Group has established policies on anticorruption and AML, which stipulate procedures for screening customers, "know your customers" policy, rules for archiving and rules for whistleblowing in case of suspected deals.

Gifts and benefits

The Group has developed its policies against bribery and the receipt or provision of gifts. In all circumstances, employees must declare any receipt of gifts or benefits to the compliance department, which would advise based on the circumstances, for example whether such gifts or benefits can be accepted, should be rejected or other ways of handling.

Policies for handling internal complaints

We have policies for handling internal complaints, whereby employees may report to the chairman of the Board any improper behaviours on an anonymous basis. Such improper behaviours include but are not limited to:

- improper behaviours involving financial reporting;
- improper behaviours involving internal control;
- behaviours in violation of any applicable laws;
- behaviours posing threat to the safety or health of the others; and
- wilful concealment of any one of the above.

3. 反貪污

反貪污/反洗黑錢

為建立合乎法律及法規和道德的企業 文化及程序,本集團設有反貪污及反 洗黑錢的政策。有關政策訂明篩選 客戶的程序、「了解你的客戶」政策、 備存紀錄規則以及報告可疑交易的規 則。

饋贈及利益

本集團已制定防止賄賂及收受或作出 饋贈的政策。在所有情況下,僱員必 須向法規部申報獲得的饋贈或利益。 法規部會因應情況作出建議,如應否 接受、退回或採取其他處理方式等。

內部投訴處理政策

我們設有內部投訴處理政策,僱員可 以匿名的方式向董事會主席舉報任 何不當行為,包括但不限於:

- 涉及財務滙報的不當行為;
- 涉及內部監控的不當行為;
- 違反任何適用法律的行為;
- 危害他人健康安全的行為;及
- 蓄意隱瞞以上的任何一項。

Environmental, Social and Governance Report 環境、社會及管治報告

Whistleblowers do not face intimidation, retaliation or improper disciplinary actions in any form as a result of reporting the aforesaid behaviours. The Company uses its best endeavours to keep all disclosed information confidential and to handle the same in a prudent manner. Without consent of the respective employees, the Company will not disclose the identity of the reporting employees. However, under certain circumstances such as where it becomes necessary to initiate litigation procedures due to investigation, the Company may be required by law or be obliged under law to disclose the identity of the reporting employees. In such event, all reasonable steps will be taken by the Company to ensure that such employees will not get affected. Any acts to harass or affect the whistleblowers will be considered serious misconducts and once established would result in termination of employment.

4. Customer services

Dedicated customer services have bestowed on the Group trust and support from its customers. With clear and black-and-white internal procedures, the Group impartially and rapidly investigates and resolves all disputes and complaints. As an integrated financial services provider, we have set up service teams that are comprised of different professionals to provide diversified financial services, including securities brokerage, margin financing, commodities and futures brokerage, bullion trading, forex trading and so forth. As of 31 March 2020, 131 of the Group's employees were persons licenced by the Securities and Futures Commission to engage in one or more of the regulated activities.

4. 客戶服務

Environmental, Social and Governance Report

環境、社會及管治報告

During the Year, the Group was granted the following accolades with its caring and professional service attitudes:

- Top 3 Active Exchange Participant in Weekly Index Options, Top 3 Active Exchange Participant in Stock Options and Top 3 Active Exchange Participant in Stock Futures by HKEx
- Listed Company Award of Excellence 2019 by Hong Kong Economic Journal
- award for outstanding securities and futures trading app by Sky Post
- Junding Award for comprehensive securities brokers in Hong Kong by Securities Times and Quanshang CN
- Outstanding Stock and Futures Trading App Development Award by CAPITAL
- Extraordinary Enterprise Award and the Hong Kong Outstanding Enterprise Award 2019 by Economic Digest

C. Community C. 社區

Community investment

Recognising the responsibility of a good corporate citizen to contribute to the community, the Group has long maintained its eagerness to serve and give back to the community, with active participation in various community activities. The management of the Group advocates staff participation in philanthropic deeds, to arouse attention to the community and drive further participation from other people in community services.

In view of the impact of the novel coronavirus epidemic on Hong Kong early this year, Mr. Yip Mow Lum, the Chairman of the Group, supported the frontline medical workers by donating HK\$10 million in the name of the Yip Mow Lum Charity Fund to the Hospital Authority of Hong Kong for its use during the fight against the virus.

本年度,本集團憑藉其貼心及專業的 服務態度榮獲下列獎項:

- 香港交易所頒發的「最活躍每周 指數期權經紀商」大獎、「最活 躍股票期權經紀商」大獎及「最 活躍股票期貨經紀商」大獎
- 《信報財經新聞》頒發的「上市公司卓越大獎2019」
- 《晴報》頒發的「傑出證券及期貨 交易手機程式大獎」
- 《證券時報》/《券商中國》頒發 的「香港全能證券經紀商君鼎 獎」
- 《資本雜誌》頒發的「傑出股票及 期貨交易App程式研發大獎」
- 《經濟一週》頒發的「非凡企業大獎2019」及「香港傑出企業大獎2019」

社區投資

本集團明瞭作為良好企業公民有責任為社 區作出貢獻,長久以來均熱衷社區服務, 致力回饋社區,並經常參與各項社區活 動。本集團的管理層十分鼓勵員工參加不 同的慈善活動,藉以提高大家對社區的關 注,並鼓勵更多人參與社區服務。

今年初香港飽受新冠病毒疫情肆虐,本集團主席葉茂林先生盼能為前線醫護人員盡一份綿力,以「葉茂林慈善基金」名義捐款一千萬港元予香港醫院管理局,作為醫管局抗疫的相關用途。

Environmental, Social and Governance Report 環境、社會及管治報告

In the Year, the Group donated over HK\$1 million to the Community Chest of Hong Kong with the aim of improving social welfare and alleviating social problems in general.

During the Year, the Group also donated HK\$1 million to Caritas Hong Kong to help it provide diversified community services and support the underprivileged.

The Group has been supporting a charitable organisation named Joyful (Mental Health) Foundation as a sponsor for 11 years in the philanthropic running event called Joyful Charity Run and obtained the Caring Company Award. During the Year, the Group donated HK\$100,000 to this organisation.

The Group also endeavours to promote in the educational spectrum. The Group donated HK\$100,000 to the Hong Kong Baptist University during the Year.

The Group has also been awarded the following certificates of appreciation and commendation:

- Medal of Gratitude from Hong Kong Squash
- Medal of Gratitude from Joyful (Mental Health)
 Foundation
- Caring Company Award granted by the Hong Kong Council of Social Service

Caring Company Scheme



本年度,本集團向香港公益金捐贈逾一百 萬港元,用以提升整體社會福利水準,紓 緩各種社會問題。

本年度,本集團向香港明愛捐款一百萬港元,藉着善款支持香港明愛提供多元化的 社區服務,扶助弱勢社群。

本集團一直支持慈善組織「心晴行動慈善基金」,十一年間一直擔任「心情跑◆跑傳情」慈善跑的贊助商,並獲「商界展關懷」嘉許。本年度,本集團向其捐款十萬港元。

本集團亦熱心教育事業。本年度,本集團 向香港浸會大學捐款十萬港元。

本集團亦獲頒下列感謝及嘉許狀:

- 香港壁球總會感謝獎座
- 心晴行動慈善基金感謝獎座
- 香港社會服務聯會頒發的「商界展關懷」

商界展關懷計劃



Corporate Governance Report

企業管治報告

CORPORATE GOVERNANCE PRACTICES

The Board is committed to maintaining high standards of corporate governance and complying with regulatory requirements, to secure and uplift confidence of shareholders as well as potential investors. In order to meet expectations of the public and shareholders and fulfill its commitment to good corporate governance, the Board reviews the Company's corporate governance practices from time to time.

Throughout the Year, the Company has fully complied with the Corporate Governance Codes and Corporate Governance Report ("CG Codes") set out in Appendix 14 to the Rules Governing the Listing of Securities on The Stock Exchange of Hong Kong Limited (the "Listing Rules").

BOARD OF DIRECTORS

The Board's primary responsibilities are to formulate the Company's long term corporate strategy, oversee the management of the Group, and evaluate the business performance. In addition, the Board has established four committees, namely, the Audit Committee, the Nomination Committee, the Remuneration Committee and Risk Management Committee; and has delegated various responsibilities to these committees under the Board as set out in their respective terms of reference.

BOARD COMPOSITION

The Board comprises six Directors, half of whom are nonexecutive directors independent from the management. The Board is responsible for formulating the overall strategies of the Company, ensuring the availability of sufficient funds and resources for implementing such strategies, overseeing the financial position of the Company, and complying with laws and regulations in the course of business operations. All members of the Board possess the skills and experience required by the businesses of the Group. As at 31 March 2020, the Board comprised three executive Directors, namely, Mr. Yip Mow Lum (Chairman), Mr. Hui Yik Bun (CEO) and Mr. Chan Wing Shing, Wilson; and three independent non-executive Directors, namely, Mr. Yu Yun Kong, Mr. Szeto Wai Sun and Mr. Ling Kwok Fai, Joseph. The biographical details of the current Directors are set out in the "Biographies of Directors and Senior Management" section of this annual report.

企業管治常規

董事會恪守維持高水平之企業管治之承諾,同時確切遵守各項監管要求,以維持及提高股東及潛在投資者之信心。董事會一方面滿足公眾及股東之期望,另一方面堅守實踐良好企業管治之承諾,並不時檢討本公司之企業管治常規。

本年度,本公司已全面遵守香港聯合交易所有限公司證券上市規則(「上市規則」)附錄十四所載之《企業管治守則》及《企業管治報告》(「企業管治守則」)。

董事會

董事會之主要職責為制定本公司之長遠策略、 監督本集團之管理層以及評估業務表現。此外, 董事會已分別成立四個轄下委員會,包括審核 委員會、提名委員會、薪酬委員會及風險管理 委員會,並按該等委員會之職權範圍,將不同 責任授予該等委員會。

董事會組成

During the Year, the Company was in full compliance with the requirements under the Listing Rules, with three independent non-executive Directors on the Board throughout the year. In addition, Mr. Yu Yun Kong and Mr. Ling Kwok Fai, Joseph have the appropriate professional qualifications of accounting and related financial management experience. The Company has received written confirmation from each of the independent non-executive Directors of his independence from the Company.

本年度,本公司完全符合上市規則的要求,董事會一直委任三名獨立非執行董事為董事會成員。此外,余韌剛先生及凌國輝先生均具備適當的專業會計資格及相關財務管理經驗。本公司亦已收到各獨立非執行董事就其獨立於本公司而發出之書面確認。

Mr. Chan Wing Shing, Wilson is a nephew of Mr. Yip Mow Lum. Mr. Yip Mow Lum, Mr. Hui Yik Bun and Mr. Chan Wing Shing, Wilson concurrently are directors of several subsidiaries of the Company. Save as disclosed above, there are no other relationships between the Board members, including financial, business, family or other material/relevant relationships.

陳永誠先生為葉茂林先生之外甥。葉茂林先生、 許繹彬先生及陳永誠先生同時出任本公司多間 附屬公司之董事。除上述披露外,董事會成員 間並無任何關係,包括財務、業務、家屬或其 他重大或相關關係。

BOARD DIVERSITY POLICY

The Company acknowledges the importance of diversity at the Board in contributing to the quality of performance of the Company. The Board has adopted a Board Diversity Policy. In determining the composition of the Board, the Company takes into account a number of factors, including but not limited to gender, age, cultural and educational background or professional experience. Appointment of Directors is solely based on meritocracy. The Board Diversity Policy is among the criteria used in selecting members to join the Board. Furthermore, the Company also takes into consideration its own business model and specific needs form time to time in determining the optimal composition of the Board.

董事會成員多元化政策

本公司明白董事會成員多元化對提升本公司明白董事會成員多元化對提升本公會成員事會已採納量期之一。 多元化政策,因此在決定董事會內別, 會從多方面考慮其成員,包括經驗。所有會 年齡、文化及教育背景或則之一。此所有會 的委任均以用人雖才為原則,並以董事會 多元化政策為會選人選的準則之一。此時 多元化政策事會最佳成員時,亦不時考慮 其本身業務模式及具體需要。

BOARD PRACTICES

The Board holds at least four regular meetings annually at approximately quarterly intervals to discuss the Group's business development, operations and financial performance. Notice of at least 14 days is given to all Directors for all regular Board meetings. All regular Board meetings adhere to a formal agenda in which a schedule of matters is addressed to the Board and the Directors are invited to include matters of special concerns for discussion in the agenda. All Directors have access to the Board papers and all related materials, and are provided with adequate information by the management to enable the Board to make informed decisions on the matters to be discussed. The minutes of the Board meetings have sufficient details of the matters discussed at Board meetings which are prepared and kept by the Company Secretary and are opened for inspection by any Director. The Directors are free to access to the management for enquiries about further information, when required, and the Directors can obtain independent professional advice at the Company's expense.

During the Year, four regular Board meetings and one general meeting were held. Details of the attendance of the Directors to the regular Board meetings and general meetings are as follows:

董事會常規

本年度,董事會已舉行四次董事會定期會議及 一次股東大會。各董事於董事會定期會議及股 東大會之出席率詳情如下:

Name of Director	董事姓名	Number of regular Board meetings 出席董事會 定期會議之次數	Number of general meeting attended 出席 股東大會之次數
Executive Directors:	執行董事:		
Mr. Yip Mow Lum	葉茂林先生	4/4	1/1
Mr. Hui Yik Bun	許繹彬先生	4/4	1/1
Mr. Chan Wing Shing, Wilson	陳永誠先生	4/4	0/1
Independent Non-executive Directors:	獨立非執行董事:		
Mr. Yu Yun Kong	余韌剛先生	4/4	1/1
Mr. Szeto Wai Sun	司徒維新先生	4/4	1/1
Mr. Ling Kwok Fai, Joseph	凌國輝先生	4/4	1/1

CONTINUOUS PROFESSIONAL DEVELOPMENT

Every newly appointed Director will receive comprehensive, formal and tailored induction package from the company secretary ensuring that he/she has a proper understanding of the Company's operation, business, the relevant laws and regulations, the Listing Rules and governance policies. The Company Secretary also provides the updates on latest development and changes in the Listing Rules and other relevant legal and regulatory requirements to the Board from time to time.

In addition, all Directors are encouraged to participate in continuous professional development to develop and refresh their knowledge and skills. During the Year, the Company arranged Directors to join seminar on Update Trends of New Tech & Cyber Security organised by the Hong Kong Institute of Directors. In addition, the Directors are updated with latest developments regarding the Listing Rules and other applicable legal and regulatory requirements from time to time to ensure compliance of the same by all Directors. The training undertaken by the Directors during the Year is summarised as follows:

持續專業發展

每名新委任董事均會獲公司秘書提供全面、正式及專屬的入職培訓,確保其對本公司之運作、業務、相關法律及法規、上市規則及管治政策有確切了解。公司秘書亦會不時提醒董事會關於上市規則及其他相關法律及監管規定之更新、最新發展及變動。

此外,本公司積極鼓勵全體董事參與持續專業培訓,讓彼等對其知識及技能溫故知新。本年度,本公司就網絡安全和技術新趨勢安排董事參與由香港董事學會舉辦的研討會。此外,董事獲不時更新有關上市規則及其他適用法律及監管規定的最新發展,以確保全體董事均有遵守該等規定。董事於本年度進行之培訓概述如下:

Name of Director	董事姓名	In-house training 內部培訓	Type of trainings 培訓種類 Seminars and/or conferences and/or forums 研討會及/或 會議及/或論壇	Reading and online studying
Executive Directors	執行董事			
Mr. Yip Mow Lum	葉茂林先生	✓	✓	✓
Mr. Hui Yik Bun	許繹彬先生	✓	✓	✓
Mr. Chan Wing Shing, Wilson	陳永誠先生	✓	✓	✓
Independent Non-executive Directors	獨立非執行董事			
Mr. Yu Yun Kong	余韌剛先生	✓	✓	✓
Mr. Szeto Wai Sun	司徒維新先生	✓	✓	✓
Mr. Ling Kwok Fai, Joseph	凌國輝先生	✓	✓	✓

ACCESS TO INFORMATION BY DIRECTORS

In relation to regular Board meetings, notice of at least 14 days shall be given to Directors allowing them to have sufficient time to participate. Meanwhile, Agendas and meeting documents are sent to all Directors three days prior to the respective meeting to ensure that Directors have sufficient time to familiarize themselves with the matters to be discussed and to play their roles of supervision. For meetings of committees under the Board, notice of at least 14 days shall also be given to Directors, and agendas and meeting documents are also sent to all Directors three days prior to the respective meeting.

All Directors are entitled to have access to Board papers, minutes and financial information, and also entitled to make enquiry to the management regarding operating data and financial information of the Company. The management must submit the information requested by the Directors within reasonable time so that the Board can play its role effectively.

Further, the Company provides all Directors with monthly updates on the Company's performance, financial position and prospects, so that Directors are well aware of the affairs of the Group and can in turn perform its duties under the Listing Rules.

董事獲取資料之權利

就董事會定期會議而言,會議通告會於最少14日前向董事發出,以便董事有充足時間準備出席。除此之外,所有董事均會於3日前獲呈送會議議程及議事文件,確保董事有足夠時間了解所議事項並能發揮其監察功能。董事委員會會議同樣會於最少14日前發出會議通告,及於3日前呈送會議議程及議事文件予全體董事。

全體董事均有權查閱董事會文件、會議記錄及 財務資料,亦有權向管理層查詢任何關於本公 司之營運資訊及財務資料。管理層必須於合理 時間內呈交董事要求查閱之資料,使董事會能 有效發揮其角色。

除此之外,本公司每月向全體董事提供有關本公司表現、財務狀況及前景之最新資料。讓董事得悉本集團之事務,使其得以履行上市規則下之責任。

APPOINTMENT AND RE-ELECTION OF DIRECTORS

Each executive Director has entered into a service agreement with the Company for a fixed term of three years, which will automatically be renewable for one successive year, and will continue thereafter unless and until terminated by either party giving the other prior notice in writing (not less than three months' notice for Mr. Yip Mow Lum and Mr. Hui Yik Bun; and not less than twelve months' notice for Mr. Chan Wing Shing, Wilson). They are subject to retirement from office by rotation and re-election by shareholders at annual general meetings in accordance with the articles of association of the Company (the "Articles").

CG Code provision A.4.1 stipulates that non-executive Directors should be appointed for a specific term subject to re-election. Each of the three independent non-executive Directors of the Company are appointed for a fixed term of one year, which will automatically be renewable for one successive year, and will continue thereafter unless and until terminated by either party by giving the other party a three months' prior notice in writing. All three independent non-executive Directors are also subject to retirement by rotation and re-election by shareholders at the annual general meetings of the Company according to the provisions of the Articles.

According to the Articles, at each annual general meeting of the Company, one-third of the current Directors, or if there are not three or a multiple of three, then the number nearest to but not less than one-third, should retire from office by rotation at least once every three years. A retiring Director shall be eligible for re-election. Furthermore, any Director appointed to fill a casual vacancy or as an addition to the Board should hold office only until the first general meeting of the Company after his appointment and shall be subject to re-election at such meeting.

委任及重選董事

各執行董事已與本公司訂立服務協議,固定年期為三年,屆滿時會自動續期一年,並會一直延續,除非及直至任何一方向對方發出事先書面通知(就葉茂林先生及許繹彬先生而言不少於三個月通知;而就陳永誠先生而言不少於十二個月通知)終止為止。彼等須按本公司之組織會程細則(「章程細則」)之規定於股東週年大會上輪值告退並由股東重選。

企業管治守則條文A.4.1規定,非執行董事之委任應有指定任期,並須接受重新選舉。本公司三名獨立非執行董事之固定委任年期為一年,屆滿時均會自動續期一年,並會一直延續,除非及直至任何一方向對方發出三個月之事先書面通知終止為止。而三名獨立非執行董事亦須根據章程細則之條文於本公司之股東週年大會上輪值告退並由股東重選。

根據章程細則,當時三分之一董事(如人數不是三的倍數,以最接近且不少於三分之一)將於本公司每次股東週年大會上輪席告退,各董事須最少每三年輪席告退一次。退任董事可合資格膺選連任。此外,為填補臨時空缺或作為董事會增補而委任之任何董事僅應任職至其獲委任後本公司之首個股東大會為止,並於該大會上鷹選連任。

MODEL CODE FOR SECURITIES TRANSACTIONS

The Company has adopted the Model Code for Securities Transactions by Directors of Listed Issuers (the "Model Code") set out in Appendix 10 to the Listing Rules as its own code of conduct regarding securities transactions by the Directors. All the Directors have confirmed that they have complied with the Model Code throughout the Year.

COMPLIANCE MANUAL

The compliance manual of the Company has been prepared by the Company with reference to relevant regulatory guidelines and other industry best practices, setting out ethical standards, values and specific obligations on topics such as dealing in securities, anti-money laundering and personal benefits, thereby ensuring that all Directors, management members and staff members abide by the ethics and integrity in compliance with standards of the Company.

CHAIRMAN AND CHIEF EXECUTIVE OFFICER

CG Code provision A.2.1 stipulates that the roles of chairman and CEO should be separate and should not be performed by the same individual. To balance power and authority, Mr. Yip Mow Lum acts as the Chairman of the Company, whereas Mr. Hui Yik Bun acts as CEO.

Their respective responsibilities are clearly established. The Chairman is responsible for ensuring that the Board properly discharges its responsibilities and conforms to good corporate governance practices and procedures. In addition, he is also responsible for ensuring that all Directors are sufficiently briefed on issues arising at Board meetings and that all Directors receive adequate, complete and reliable information in a timely manner. The CEO is responsible for day-to-day management and administration of the Group's business, including the implementation of significant strategies formulated by the Board.

證券交易之標準守則

本公司已採納上市規則附錄十所載之上市發行人董事進行證券交易的標準守則(「標準守則」) 作為董事進行證券交易之行為守則。全體董事均已確認,彼等於本年度內已全面遵守標準守則。

合規手冊

本公司參照相關的監管指引及其他同業之最佳 常規制作本公司之合規手冊,該手冊載有關於買 賣證券、反洗黑錢及私人利益等之道德標準、 價值觀以及具體責任。從而確保全體董事、管 理層及員工均具有符合本公司標準之道德及誠 信。

主席及行政總裁

企業管治守則條文A.2.1規定,主席與行政總裁之角色應有區分,不應由一人同時兼任。為平衡權力及權限,葉茂林先生擔任本公司之主席,而許繹彬先生則擔任行政總裁。

彼等各自之責任均已清楚界定。主席負責確保董事會適當地履行其職責,貫徹良好企業管治常規及程序,同時亦負責確保所有董事能充份知悉於董事會議上審議之事項,並適時得到完備、可靠及充足之信息。行政總裁則負責本集團業務之日常管理及行政,包括履行董事會制定之重要策略。

COMMITTEES OF THE BOARD

Audit Committee

The Audit Committee comprises three members, all of whom are independent non-executive Directors, namely, Mr. Yu Yun Kong, Mr. Szeto Wai Sun and Mr. Ling Kwok Fai, Joseph. None of them are involved in the day-to-day management of the Company. Mr. Yu Yun Kong is the chairman of the Audit Committee.

The Audit Committee is responsible for reviewing the Company's financial information (including the Company's financial statements, annual reports, interim reports and major comments on financial reporting contained in the financial statements), examining the Company's financial reporting system and procedures for internal supervision and control, and making recommendations to the Board on matters regarding the appointment of external auditors and the fixing of the audit fee, etc. The Audit Committee is provided with sufficient resources enabling it to discharge its duties.

A summary of work performed by the Audit Committee during the Year is set out as follows:

- reviewed the audited financial statements of the Company for the year ended 31 March 2019;
- reviewed the interim financial statements of the Company for the six months ended 30 September 2019;
- reviewed the effectiveness of the accounting and financial reporting function of the Group; and
- reviewed and recommended the Board on the reappointment of external auditor.

董事會轄下之委員會

審核委員會

審核委員會由三名成員組成,全部均為獨立非執行董事,分別為余韌剛先生、司徒維新先生及凌國輝先生,彼等並無參與本公司之日常管理。余韌剛先生為審核委員會之主席。

審核委員會負責審閱本公司之財務資料(包括本公司之財務報表、年度報告、中期報告及有關財務報表所載有關財務申報之重大意見)、檢討本公司之財務申報系統及進行內部監督及監控之程序,以及就委任外聘核數師及審核費用等事宜向董事會提供建議。審核委員會獲提供充足資源,以履行職責。

審核委員會於本年度之工作概述如下:

- 審閱本公司截至二零一九年三月三十一日 止年度之經審核財務報表;
- 審閱本公司截至二零一九年九月三十日止 六個月之中期財務報表;
- 檢討本集團會計及財務申報職能之效能;及
- 就續聘外聘核數師進行檢討並向董事會提供建議。

Corporate Governance Report

企業管治報告

Two Audit Committee meetings were held during the Year. Attendance records of relevant Directors are set out as follows:

審核委員會於本年度共舉行了兩次會議,有關 董事之出席記錄詳列如下:

Name of Director	董事姓名	Number of meetings attended 出席會議之次數
Mr. Yu Yun Kong (Chairman)	余韌剛先生(主席)	2/2
Mr. Szeto Wai Sun	司徒維新先生	2/2
Mr. Ling Kwok Fai, Joseph	凌國輝先生	2/2

The Audit Committee has recommended to the Board that KPMG, Certified Public Accountants ("KPMG"), be nominated for re-appointment as the external auditor of the Company at the forthcoming annual general meeting of the Company.

審核委員會已向董事會建議,在本公司應屆股 東週年大會上提名續聘執業會計師畢馬威會計 師事務所(「畢馬威」)為本公司之外聘核數師。

Risk Management Committee

The Risk Management Committee comprises five members, namely, Mr. Yip Mow Lum, Chairman of the Board and Mr. Hui Yik Bun, an executive Director and the CEO, together with three independent non-executive Directors, namely, Mr. Yu Yun Kong, Mr. Szeto Wai Sun and Mr. Ling Kwok Fai, Joseph. Mr. Yu Yun Kong is the chairman of the Risk Management Committee.

The major duties of the Risk Management Committee are to review the risk management and internal control systems other than the financial control and reporting system and to consider major investigation findings on the risk management and internal control matters of the Company. The Risk Management Committee is provided with sufficient resources enabling it to discharge its duties.

A summary of the work performed by the Risk Management Committee during the Year is set out as follows:

- reviewed the effectiveness of the internal control system; and
- reviewed the risk register to identify, mitigate and monitor significant risks.

風險管理委員會

風險管理委員會由五名成員組成,包括董事會主席葉茂林先生和執行董事兼行政總裁許繹彬 先生,以及三名獨立非執行董事余韌剛先生、 司徒維新先生及凌國輝先生。余韌剛先生為風 險管理委員會主席。

風險管理委員會之主要職責包括除財務監控及 滙報系統外,檢討本公司風險管理及內部監控 系統和研究有關風險管理及內部監控事宜的重 要調查結果。風險管理委員會獲提供充足資源, 以履行職責。

風險管理委員會於本年度之工作概述如下:

- 檢討內部監控系統之效能;及
- 審閱風險登記冊,以識別、降低及監察重 大風險。

A Risk Management Committee meeting was held during the Year. Attendance records of relevant Directors are set out as follows:

風險管理委員會於本年度舉行了一次會議,有關董事之出席記錄載列如下:

Name of Director	董事姓名	Number of meeting attended 出席會議之次數
Mr. Yu Yun Kong (Chairman)	余韌剛先生(主席)	1/1
Mr. Yip Mow Lum	葉茂林先生	1/1
Mr. Hui Yik Bun	許繹彬先生	1/1
Mr. Szeto Wai Sun	司徒維新先生	1/1
Mr. Ling Kwok Fai, Joseph	凌國輝先生	1/1

Nomination Committee

The Nomination Committee comprises four members, namely Mr. Yip Mow Lum, Chairman of the Board, together with three independent non-executive Directors, Mr. Yu Yun Kong, Mr. Szeto Wai Sun and Mr. Ling Kwok Fai, Joseph. Mr. Yip Mow Lum is the chairman of the Nomination Committee.

The Nomination Committee is responsible for, among others, reviewing the structure, size and composition (including the skills, knowledge and experience) of the Board at least annually and make recommendations on any proposed changes to the Board to complement the Company's strategy; reviewing the Board's diversity policy, as appropriate; and review the measurable objectives that the Board has set for implementing the Board's diversity policy, and the progress on achieving the objectives; identifying individuals suitably qualified to become members of the Board and selecting or making recommendations to the Board on selection of individual nominated for directorships; assessing the independence of the independent non-executive Directors; making recommendations to the Board on the appointment or re-appointment of Directors and succession planning for Directors, in particular the Chairman and the CEO; and determining the policy for nomination of Directors. The Nomination Committee is provided with sufficient resources enabling it to discharge its duties.

提名委員會

提名委員會由四名成員組成,分別為董事會主 席葉茂林先生及三名獨立非執行董事余韌剛先 生、司徒維新先生及凌國輝先生。葉茂林先生 為提名委員會主席。

A summary of the work performed by the Nomination Committee during the Year is set out as follows:

提名委員會於本年度之工作概述如下:

- reviewed the structure, size, diversity of composition and
- succession of the Board;
- reviewed the independence of the independent nonexecutive Director; and
- made recommendation to the Board on the re-election of Directors.
- 評核獨立非執行董事之獨立性;及

繼任計劃;

檢討董事會之架構、人數、組成多樣性及

就重選董事向董事會提供建議。

A Nomination Committee meeting was held during the Year. Attendance records of relevant Directors are set out as follows:

提名委員會於本年度舉行了一次會議,有關董事 之出席記錄載列如下:

Name of Director	董事姓名	Number of meeting attended 出席會議之次數
Mr. Yip Mow Lum (Chairman)	葉茂林先生(主席)	1/1
Mr. Yu Yun Kong	余韌剛先生	1/1
Mr. Szeto Wai Sun	司徒維新先生	1/1
Mr. Ling Kwok Fai, Joseph	凌國輝先生	1/1

Nomination Policy

The nomination policy aims to set out the nomination criteria and procedures to select suitable candidates to the Board for consideration.

The selection criteria in assessing the suitability of potential candidates includes, but not limited to, their character and integrity, professional qualifications, skills, knowledge, experience, expertise and measurable objectives set out in the board diversity policy.

The nomination procedures for each appointment and reelection of Directors shall be evaluated using a substantially similar process and shall be fair and transparent. The Nomination Committee is responsible for reviewing this policy to ensure its effectiveness.

提名政策

提名政策旨在列載提名標準及程序,以甄選合 適候選人以供董事會考慮。

評定潛在候選人是否合適之甄選條件包括但不 限於彼等之品格及誠信、專業資格、技能、知 識、經驗、專才以及董事會成員多元化政策所 載之可計量目標。

每次委任及重選董事之提名程序應利用大致相 同之流程進行評核,並應公平及透明。提名委 員會負責檢討政策以確保行之有效。

Remuneration Committee

The Remuneration Committee comprises four members, namely, Mr. Yip Mow Lum, Chairman of the Board, and three independent non-executive Directors, Mr. Yu Yun Kong, Mr. Szeto Wai Sun and Mr. Ling Kwok Fai, Joseph. Mr. Yu Yun Kong is the chairman of the Remuneration Committee.

The Remuneration Committee is responsible for, among others, making recommendations to the Board on the Company's remuneration policy and structure for all Directors' and senior management's remuneration and on the establishment of a formal and transparent procedure for developing remuneration policy; reviewing and approving the management's remuneration proposals with reference to the Board's corporate goals and objectives; making recommendations to the Board on the remuneration packages of individual executive Director and senior management; making recommendations to the Board on the remuneration of non-executive Directors; considering salaries or fees paid by comparable companies, time commitment and responsibilities and employment conditions elsewhere in the Group; and ensuring that no Director or any of his associates is involved in deciding his own remuneration. The Remuneration Committee is provided with sufficient resources enabling it to discharge its duties.

A summary of the work performed by the Remuneration Committee during the Year is set out as follows:

- reviewed the Directors' fees and made recommendation to the Board; and
- reviewed the current remuneration package of the executive Directors and senior management and made recommendation to the Board.

Details of the amount of Directors' emoluments during the Year are set out in note 9 to the financial statements in this annual report. The Directors' emoluments are determined with reference to the Company's operating results, individual performance and the prevailing market rates. The emolument policy of the employees of the Group is set up on the basis of their performance, qualifications and competence, as well as market trends. The work performed by the Remuneration Committee during the Year included the review and approval of remuneration scheme of the Group and the remuneration of all Directors and submission of the same to the Board.

薪酬委員會

薪酬委員會由四名成員組成,分別為董事會主席葉茂林先生及三名獨立非執行董事余韌剛先生、司徒維新先生及凌國輝先生。余韌剛先生 為薪酬委員會主席。

薪酬委員會於本年度之工作概述如下:

- 檢討董事袍金並向董事會提供建議;及
- 檢討執行董事及高級管理人員現時之薪酬 待遇並向董事會提供建議。

本年度之董事酬金金額詳情載於本年報財務報表附註9。董事酬金乃參考本公司之經營業績、個人表現及現行市場水平而釐定。本集團僱員之酬金政策則按彼等之表現、資歷及能力以及市場趨勢訂立。薪酬委員會於本年度之工作包括審議、審批及向董事會提呈本集團之薪酬制度及所有董事之薪酬。

A Remuneration Committee meeting was held during the Year. Attendance records of relevant Directors are set out as follows: 薪酬委員會於本年度舉行了一次會議,有關董事之出席記錄載列如下:

Name of Director	董事姓名	Number of meeting attended 出席會議之次數
Mr. Yu Yun Kong (Chairman)	余韌剛先生(主席)	1/1
Mr. Yip Mow Lum	葉茂林先生	1/1
Mr. Szeto Wai Sun	司徒維新先生	1/1
Mr. Ling Kwok Fai, Joseph	凌國輝先生	1/1

REMUNERATION OF DIRECTORS/SENIOR MANAGEMENT

董事/高級管理人員薪酬

The following table lists out in bands the remuneration of the Directors and senior management whose names appear in the "Biographies of Directors and Senior Management" section for the Year:

下表列出「董事及高級管理層之簡歷」一節之董事及高級管理人員於本年度之薪酬組別:

HK\$ 港元	Number of persons 人數
8,000,001-9,000,000	1
7,000,001-8,000,000	_
6,000,001–7,000,000	_
5,000,001-6,000,000	_
4,000,001-5,000,000	1
3,000,001-4,000,000	1
2,000,001-3,000,000	_
1,000,001–2,000,000	2
1–1,000,000	3
Total 總數	8

Corporate Governance Report

企業管治報告

ACCOUNTABILITY AND AUDIT

The Board is responsible for overseeing the preparation of financial statements for each financial period, which give a true and fair view of the state of affairs of the Company, and of the results and cash flow for that period. In preparing the financial statements for the Year, the Board has selected suitable accounting policies and has applied them consistently, adopted appropriate Hong Kong Financial Reporting Standards and Hong Kong Accounting Standards which are pertinent to its operations and relevant to the financial statements, made judgments and estimates that are prudent and reasonable, and has prepared the financial statements on a going concern basis.

問責及審核

董事會負責監察各財政期間之財務報表編製工作,有關財務報表須真實及公平地反映本公司之狀況及該期間之業績及現金流量。於編製本年度之財務報表時,董事會已選擇並貫徹務報告適之會計政策、採納與本集團業務及財務報告,並已按持續經營基準編製財務報表。

COMPANY SECRETARY

Mr. Chan Kwan Pak, the Company Secretary, is an external service provider and was appointed by the Board. He is a fellow member of the Association of Chartered and Certified Accountants, a member of the Hong Kong Institute of Chartered Secretaries and the Institute of Chartered Secretaries and Administrators. He reports to the Chairman and CEO and assists the Board in functioning effectively. All the Directors could have access to the advice and services of the Company Secretary at any time in relation to their duties and operation of the Board. During the Year, he undertook not less than 15 hours of professional training to update his knowledge and skills.

公司秘書

公司秘書陳筠栢先生為外聘服務提供者,由董事會委任。彼為英國特許公認會計師公會會員以及香港特許秘書公會及英國特許秘書公會及英國特許秘書公會內政總裁不會員公會會員。彼向主席及行政總裁職報報,及協助董事會有效運作。所有董事均均不可能,以重新直入服務。本年度,公司秘書已參與不少於15個小時之專業培訓,以更新其知識及技能。

INDEPENDENT AUDITOR

During the Year, KPMG, the external auditor of the Group, provided the following services to the Group:

獨立核數師

本年度,本集團之外聘核數師畢馬威向本集團 提供以下服務:

Service rendered	所提供服務	HK\$'000 千港元
Audit services	審核服務	
Annual audit	年度審核	1,457
Non-audit services	非審核服務	
Interim review	中期審閱	247
Taxation service	税務服務	60
Total	總計	1,764

Corporate Governance Report

企業管治報告

RISK MANAGEMENT AND INTERNAL CONTROL

The Board has ultimate responsibility to establish and maintain adequate risk management and internal control systems and to review their effectiveness. Hence, such systems are designed to manage rather than eliminate the risk of failure to achieve business objectives, and can only provide reasonable, but not absolute, assurance against material misstatement or loss.

Process used to Identify, Evaluate and Manage Significant Risk

Pursuant to the Group's framework, senior management is primarily responsible for designing and implementing the policies and procedures of internal controls, while the Board and the Risk Management Committee oversee the actions of senior management and review the effectiveness of the controls established on an annual basis in respect of the financial year.

Risk management of the Group is a continuous process carried out at all levels of the Group. Each management team is required to identify the risks in their division faces and classify them into appropriate categories. All risks identified are given a risk rating which is evaluated based on the likelihood and consequence of the risks. Mitigation measures and plans are then developed based on the control gaps evaluated and the predetermined risk appetite to manage the risks to an acceptable level.

All risks identified and the corresponding mitigation measures are recorded in the relevant risk register to facilitate review of the senior management, the Risk Management Committee and the Board on an ongoing basis.

Internal Audit Function

The Group's internal audit function for the Year has been performed by the Internal Audit Department which has unrestricted access to review all aspects of the Group's business activities and is responsible for quarterly monitoring and reviews on internal and operational controls. They directly report to the Chairman of the Board and the Risk Management Committee.

The Risk Management Committee and the Board have confirmed that there is no fundamental deficiencies with material adverse consequences.

風險管理及內部監控

董事會肩負建立及維持足夠的風險管理及內部監控系統,以及檢討其成效的最終責任。因此,該等系統旨在管理而非消除未能達成業務目標之風險,且只能就並無重大失實陳述或損失提供合理而非絕對的保證。

用於識別、評估及管理重大風險之程序

根據本集團之框架,高級管理層主要負責設計 及執行內部監控政策及程序,而董事會及風險 管理委員會則監督高級管理層之行動,並按年 審閱該財政年度所制訂的監控之成效。

本集團的風險管理會於所有層面持續進行。各 管理層團隊須識別其部門所面臨之風險,並將 其分類至適當類別。所有已識別之風險均會給 予風險等級,有關等級乃根據風險之可能性及 後果進行評估,隨後會根據評估得出之監控缺 失及預設之承險能力制訂舒緩措施及計劃,以 使風險維持於可接受的水平。

所有已識別之風險及相應之舒緩措施均會記入 相關風險登記冊,以便高級管理層、風險管理 委員會及董事會持續進行檢討。

內部審核職能

本年度,本集團的內部審核職能由內部審核部履行,其可以不受限制地審閱本集團各方面業務活動,專責季度監控及檢討內部及營運管理,並直接向董事會主席及風險管理委員會報告。

風險管理委員會及董事會確定概無可造成重大 不利後果之根本缺陷。

Internal Control System

For the Year, the Board has, through management, the Audit Committee and the Risk Management Committee, conducted a review of the effectiveness of the Group's risk management and internal control systems.

The review covered all material controls over financial, operational and compliance issues, risk management, information systems security, the effectiveness of financial reporting and compliance with the Listing Rules.

In view of the improvements made to the systems and the appropriate measures taken, the Board considered that the systems are effective and adequate.

The Board has also reviewed and is satisfied with the adequacy of resources, staff qualifications and experience, training programmes and budget of the Group's accounting, internal audit and financial reporting functions.

Handling and Dissemination of Inside Information

The Board has adopted the Disclosure of Inside Information Manual to handle and disseminate inside information to comply with the requisite inside information disclosure requirements as specified under the Securities and Futures Ordinance and the Listing Rules.

Dividend Policy

The dividend policy aims to set out key criteria on payment of dividends of the Company.

Payment of dividends shall remain to be determined at the sole discretion of the Board of the Company, except the final dividend shall be subjected to shareholders' approval at general meeting.

In proposing any dividend payout, the Board shall also take into account, inter alia, the operating results, cash flow, financial condition and capital requirements of the Group and the interests of the shareholders of the Company as a whole. The Company's distribution of dividends shall also be subject to any restrictions under the Companies Law of the Cayman Islands and the Articles as well as all applicable laws, rules and regulations.

The dividend policy will be reviewed from time to time. The dividend policy allows the Board to declare special dividends from time to time in addition to the interim and/or annual dividends. There is no guarantee that any particular amount of dividends will be distributed for any specific periods.

內部監控系統

本年度,董事會透過管理層、審核委員會及風險管理委員會對本集團風險管理及內部監控系統之成效進行檢討。

該檢討涵蓋所有重大監控,包括財務、營運及 法規事項、風險管理、資訊系統安全、財務報 告成效及遵守上市規則方面。

由於該等系統已進行優化及已採取適當之措施,故董事會認為該等系統有效及足夠。

董事會亦已檢討並滿意本集團於會計、內部審 核及財務報告等方面有足夠資源、員工資歷及 經驗、培訓項目及預算。

處理及發佈內幕消息

董事會已採納內幕消息披露手冊,以遵照《證券及期貨條例》與上市規則所訂明之內幕消息披露規定處理及發佈內幕消息。

股息政策

股息政策旨在列載本公司派發股息之主要標準。

股息派發由本公司之董事會全權酌情決定,惟 末期股息須由股東於股東大會上批准。

董事會在建議派發任何股息時,會考慮(其中包括)本集團之經營業績、現金流量、財務狀況、 資本需求以及本公司股東之整體利益。本公司 分派股息亦受開曼群島公司法及章程細則以及 所有適用法律、規則及法規之限制規限。

股息政策將會不時檢討。股息政策容許董事會可以在中期及/或全年股息外不時宣派特別股息。概不保證於任何特定期間派發任何特定金額之股息。

Corporate Governance Report

企業管治報告

SHAREHOLDERS' RIGHTS

Shareholders are entitled to convene an extraordinary general meeting and propose a person for election as a director. Please see the detailed procedures as follows:

• the way in which shareholders can convene an extraordinary general meeting:

Any shareholder(s) holding, at the date of deposit of the requisition, not less than 10% of the paid up capital of the Company may request the Board of Directors to convene an extraordinary general meeting. The requisition, duly signed by the shareholder(s) concerned, must clearly state the objects of the meeting and must be deposited at the head office of the Company at 10/F, Wing On House, 71 Des Voeux Road Central, Central, Hong Kong. The Company takes appropriate action and make arrangements in accordance with the requirements under Article 64 of the Articles once a valid requisition is received.

• the procedure for Director's nomination and election by shareholders:

If a shareholder wishes to propose a person other than a retiring Director for election as a Director at a general meeting, the shareholder should lodge at the head office of the Company at 10/F, Wing On House, 71 Des Voeux Road Central, Central, Hong Kong (i) a notice signed by such shareholder (other than the proposed person) duly qualified to attend and vote at the meeting of his/her intention to propose such person for election; (ii) a notice signed by the proposed person indicating his/her willingness to be elected together with the information as required to be disclosed under Rule 13.51(2) of the Listing Rules; and (iii) a written consent by the proposed person for the publication of his/her personal data.

The period during which the aforesaid notices may be given within the period of not fewer than seven days, commencing no earlier than the day after the dispatch of the notice of the meeting appointed for such election, and ending no later than seven days prior to the date of such meeting. The Company would take appropriate actions and make necessary arrangements once valid notices are received.

股東權利

股東有權召開股東特別大會及提名任何人士參 與董事選舉。詳細程序請參見下文:

● 股東召開股東特別大會之方式:

任何於寄存有關要求當日持有不少於本公司實繳股本10%之股東可要求董事會召開股東特別大會。經由有關股東正式簽署之要求須述明會議目的,並須交到本公司總辦事處(香港中環德輔道中71號永安集團大廈10樓)。於收到有效要求後,本公司將按章程細則第64條的規定採取適當行動,並作出安排。

股東提名及選舉董事之程序:

任何股東如擬提名某位人士(並非依次退任之董事)於股東大會上參選董事,應向在公司之總辦事處(香港中環德輔道中71號永安集團大廈10樓)提交(i)經該名具正式資格出席大會並於會上表決之股東(或者是名候選人)簽署之通知,表示願意參選,並連同按上及(证)類別第13.51(2)條規定須予披露之資料;及(证)獲提名候選人同意公佈其個人資料之同意費提名候選人同意公佈其個人資料之同意

發出該通知之期間最早可於指定進行有關 選舉的大會之通告寄發翌日開始計算,且 不遲於該大會舉行日期7天前結束,該期間 至少應為7天。於收到該等有效通知後,本 公司將採取適當行動,並作出必要安排。

Shareholders are welcome to send in any written enquiries to the Board for the attention of the Company Secretary by post to the head office of the Company at 10/F, Wing On House, 71 Des Voeux Road Central, Central, Hong Kong. The Company Secretary would direct the enquiries received to appropriate Board Member(s) or the Chairman of the Board Committee(s) who is in charge of the areas of concern referred therein for further handling. The Board, assisted by the Company Secretary, would make its best efforts to ensure that all such enquiries are addressed in a timely manner.

本公司歡迎股東向董事會提出任何書面查詢, 股東可將該等查詢郵遞至本公司總辦事處(香港 中環德輔道中71號永安集團大廈10樓)公司秘書 收。公司秘書會將收到之查詢直接轉交有關董 事會成員或負責該等事務之相關董事委員會主 席以作跟進處理。董事會在公司秘書協助下, 將竭盡所能確保即時處理所有查詢。

INVESTOR RELATIONS

In order to develop and maintain a continuing investors' relationship with the Company's shareholders, the Company has compiled a Shareholders Communication Policy and established various channels of communication with its shareholders, such as publication of interim and annual reports, press releases and announcements of the latest development of the Company in a timely manner. The annual general meetings provide an opportunity for shareholders to exchange views with the Board. The Chairman and members of different committees are available to answer shareholders' questions. Moreover, resolutions are proposed at annual general meetings on each substantially separate issue, including the election of individual Directors and details of the proposed resolutions are set out in a circular.

The financial and other information relating to the Group has been published on the websites of the HKEXnews (https://www.hkexnews.hk) and the Company (https://www.bsgroup.com.hk).

投資者關係

為與本公司股東發展及維繫持續之投資者關係,本公司已制定股東通訊政策並建立多個渠道與股東溝通,如刊發中期報告及年報。 於 內 司之最新發展適時發出新聞稿及公佈。 股東週年大會與董事會交換意見,主問以及各委員會之成員會親自解答股東之提門 官以及各委員會之成員會親自解答股東之提實 的人名英国德人名英国第一个人,本公司將於股東週年大會上就各項決議案之詳情會載於通函內。

有關本集團之財務及其他資料已登載於披露易網站(https://www.hkexnews.hk)及本公司網站(https://www.bsgroup.com.hk)。

The Board of Directors is pleased to present their report together with the audited consolidated financial statements of the Company and its subsidiaries (the "Group") for the Year.

董事會謹此提呈本年度之董事會報告及本公司及其附屬公司(「本集團」)之經審核綜合財務報表。

PRINCIPAL ACTIVITIES

The principal activity of the Company is investment holding, while the principal activity of the Group is the provision of financial services, including securities broking, margin financing, commodities & futures broking, bullion trading and leveraged foreign exchange trading.

主要業務

本公司之主要業務為投資控股,而本集團之主要業務則為提供金融服務,包括證券經紀、孖展融資、商品及期貨經紀、貴金屬交易以及槓桿式外滙交易。

ANALYSIS OF OPERATIONS

Details of the analysis of the Group's revenue and profit for the Year contributed by operating segments are set out in note 12 to the financial statements.

業務分析

本集團本年度按經營分部劃分之收入及溢利之 分析詳情載於財務報表附註12。

BUSINESS REVIEW

A review of the Group's business during the Year, which includes a discussion of the principal risks and uncertainties facing by the Group, an analysis of the Group's financial key performance, particulars of important events affecting the Group during the Year, and an indication of likely future developments in the Group's business, can be found in the Management Discussion and Analysis set out on pages 33 to 57 and the Environmental Policies can be found in the ESG report on pages 65 to 76 of this annual report.

業務回顧

本集團於本年度的業務回顧包括本集團所面對的主要風險及不明朗因素的討論、本集團主要財務表現的分析、本年度影響本集團的重大事件詳情以及本集團業務之未來可能發展的展望。此業務回顧載於本年報第33至57頁的管理層討論與分析,而環境政策則載於本年報第65至76頁的環境、社會及管治報告。

COMPLIANCE WITH RELEVANT LAWS AND REGULATIONS

During the Year, as far as the Board and management are aware, there was no material breach of or non-compliance with the applicable laws and regulations by the Group that has a significant impact on the businesses and operations of the Group.

遵守相關法律及法規

於本年度,據董事會及管理層所知悉,本集團 並無重大違反或不遵守對本集團的業務及營運 有重大影響的適用法律及法規。

RELATIONSHIP WITH KEY STAKEHOLDERS

The Group's success depends on the support from key stakeholders including employees and customers.

The Group provides a harmonious working environment to employees and ensures all of them are reasonably remunerated. The Company regularly reviews and updates its policies on remuneration and benefits, training as well as occupational health and safety.

The Group has the mission to provide excellent customer service while maintaining long term profitability and business growth. The Group pays close attention to various stakeholders and maintains frequent communication with them, with a view to fully understanding and listening to their appeals and making positive responses based on the actual circumstances of the Group.

FINANCIAL STATEMENTS

The profit and affairs of the Group for the Year are set out in the financial statements on pages 122 to 223.

DIVIDENDS

In celebration of the tenth anniversary of its listing, the Group declared and paid a one-time special dividend of 80.00 HK cents per ordinary share during the year.

The worldwide spread of the unforeseen novel coronavirus epidemic during the Year has dragged the global economy to its trough with no recent recovery expected to be seen, and the situation is grimmer than that caused by the SARS outbreak in 2003 and the financial crisis in 2008. As such, the Company timely reviewed its dividend policy without affecting its foreseeable future cash flow, financial condition and sustainable operation, and decided to increase dividends this year to help shareholders resolve their urgent needs. Therefore, the Board recommended the payment of a final dividend of 28.00 HK cents per share for the year ended 31 March 2020, subject to the approval of the final dividend by the Company's shareholders at the forthcoming annual general meeting ("AGM") to be held on Thursday, 20 August 2020. If approved, the final dividend will be paid to the Company's shareholders on Wednesday, 9 September 2020. Shareholders whose names appear on the register of members of the Company on Monday, 31 August 2020 will be entitled to the proposed final dividend.

與主要持份者的關係

本集團的成功仰賴主要持份者,包括僱員及客 戶的支持。

本集團為僱員提供和諧的工作環境,確保彼等 獲得合理報酬。本公司定期檢討及更新其有關 薪酬福利、培訓、職業健康及安全的政策。

本集團的使命是提供卓越的客戶服務,同時維持長遠盈利能力和業務增長。本集團密切關注 各持份者的需要並經常與他們保持溝通,充份 了解並聆聽他們的訴求,因應本集團的實際情 況作出積極回應。

財務報表

本集團於本年度之溢利以及事務狀況載於第122 至223頁的財務報表。

股息

本集團為慶祝「上市十週年」,於本年度內宣派及派付一次性特別股息每股普通股80.00港仙。

鑑於本年度全球各國受到突如其來的新冠狀病 毒持續肆虐的影響,全球經濟陷於前所未見困 境,全球經濟估計復原無期。相比二零零三年 沙士及二零零八年金融海嘯更見嚴重。有見及 此,本公司在沒有影響可見將來的現金流、財 政及持續營運下,適時檢討派息政策,決定於 本年度增加派息,以助股東解決燃眉之急。因 此,董事會建議派發截至二零二零年三月三十一 日止年度之末期股息每股28.00港仙,惟須待本 公司股東於二零二零年八月二十日(星期四)舉 行之應屆股東週年大會(「股東週年大會」)上批 准末期股息後方可作實。如獲批准,末期股息 將於二零二零年九月九日(星期三)派付予本公司 股東。於二零二零年八月三十一日(星期一)名列 本公司股東名冊之股東將有權收取擬派末期股 息。

CLOSURE OF REGISTER OF MEMBERS FOR ENTITLEMENT TO ATTEND AND VOTE AT THE ANNUAL GENERAL MEETING

The Register of Members of the Company will be closed, for the purpose of determining shareholders' entitlement to attend and vote at the AGM, from Friday, 14 August 2020 to Thursday, 20 August 2020 (both days inclusive), during this period no transfer of shares will be registered. In order to attend and vote at the AGM, shareholders should ensure that all transfer documents, accompanied by the relevant share certificates, are lodged with the Company's branch share registrar in Hong Kong, Tricor Investor Services Limited, at Level 54, Hopewell Centre, 183 Queen's Road East, Hong Kong for registration, not later than 4:30 p.m. on Thursday, 13 August 2020. The AGM will be held at 10:00 a.m. on Thursday, 20 August 2020.

CLOSURE OF REGISTER OF MEMBERS FOR ENTITLEMENT TO THE PROPOSED FINAL DIVIDEND

The Register of Members of the Company will be closed, for the purpose of determining shareholders' entitlement to the proposed final dividend, from Thursday, 27 August 2020 to Monday, 31 August 2020 (both days inclusive), during this period no transfer of shares will be registered. In order to qualify for the proposed final dividend, shareholders should ensure that all transfer documents, accompanied by the relevant share certificates, are lodged with the Company's branch share registrar in Hong Kong, Tricor Investor Services Limited, at Level 54, Hopewell Centre, 183 Queen's Road East, Hong Kong for registration, not later than 4:30 p.m. on Wednesday, 26 August 2020. Shares of the Company will be traded exdividend as from Tuesday, 25 August 2020.

SHARE CAPITAL

Details of the movements in the share capital of the Company are set out in note 26(a) to the financial statements.

暫停辦理股東登記手續以確定享有出 席股東週年大會並於會上投票之權利

本公司將於二零二零年八月十四日(星期五)至二零二零年八月二十日(星期四)(包括首尾兩天)暫停辦理股份過戶登記,以釐定股東出席股東出席股東之權利,期間將不會並於會上投票之權利,期間將取東別軍大會並於會上投票,則須於二零二零年八月有份登記分處卓佳證券登記有限公司(地址為香記分處卓佳證券登記有限公司(地址辦理登記十道東183號合和中心54樓),以辦理登記手續。股東週年大會將於二零二零年八月二十日(星期四)上午十時正舉行。

暫 停 辦 理 股 東 登 記 手 續 以 確 定 享 有 收 取 擬 派 末 期 股 息 之 權 利

本公司將於二零二零年八月二十七日(星期四)至二零二零年八月三十一日(星期一)(包括首尾兩天)暫停辦理股份過戶登記,以釐定股東享有收取擬派末期股息之權利,期間將不會辦理股份過戶登記手續。股東如欲符合資格收取擬派末期股息,則須於二零二零年八月二十六日(全期三)下午四時三十分或之前,將所有過戶文的處卓佳證券登記有限公司(地址為香港皇后大處卓佳證券登記有限公司(地址為香港皇后大道東183號合和中心54樓),以辦理登記手續率公司股份將由二零二零年八月二十五日(星期二)起除息買賣。

股本

本公司之股本變動詳情載於財務報表附註 26(a)。

DISTRIBUTABILITY OF RESERVE

The reserves of the Company are distributable to the equity shareholders subject to the provisions of the Company's Memorandum and Articles of Association and provided that immediately following the distribution the Company is able to pay its debts as they fall due in the ordinary course of business.

At 31 March 2020, the aggregate amount of reserves available for distribution to equity shareholders of the Company was HK\$740,569,000 (2019: HK\$753,050,000).

DONATIONS

Charitable donations made by the Group during the Year amounted to HK\$2,280,000 (2019: HK\$850,000).

FIVE-YEAR FINANCIAL SUMMARY

A summary of the results, assets and liabilities of the Group for the last five years ended 31 March 2020 are set out in the "Fiveyear Financial Summary" section on page 224 of this annual report.

PRE-EMPTIVE RIGHTS

There are no provisions for pre-emptive rights under the Company's Articles of Association or the relevant laws of the Cayman Islands which would oblige the Company to offer new shares on a pro-rata basis to its existing shareholders.

PURCHASE, SALE OR REDEMPTION OF THE COMPANY'S SHARES

During the Year, neither the Company nor any of its subsidiaries has purchased, sold or redeemed any of the Company's listed securities.

分派儲備

根據本公司之組織章程大綱及細則條文,並在 緊隨作出分派後本公司有能力償還於日常業務 過程中到期債務之前提下,本公司可向權益股 東分派儲備。

於二零二零年三月三十一日,可供分派予本公司權益股東之儲備總金額為740,569,000港元(二零一九年:753,050,000港元)。

捐款

於本年度,本集團作出之慈善捐款達2,280,000 港元(二零一九年:850,000港元)。

五年財務摘要

本集團截至二零二零年三月三十一日止過往五個年度之業績、資產及負債概要載於本年報第 224頁之「五年財務摘要」一節。

優先購買權

本公司組織章程細則或開曼群島相關法律並無 優先購買權之條文規定本公司須按比例向現有 股東發售新股份。

購買、出售或贖回本公司之股份

於本年度,本公司或其任何附屬公司概無購買、 出售或贖回本公司之任何上市證券。

EQUITY-LINKED AGREEMENTS

Details of the equity-linked agreements entered into during the Year or subsisting at the end of the Year are set out below:

Share Option Scheme

On 4 August 2010, the Company conditionally approved and adopted a share option scheme (the "Scheme") for the purpose of enabling the Group to grant share options (the "Options") to selected participants as incentives or rewards for their contribution to the Group. The major terms of the Scheme are set out as follows:

- (i) The participants include any employees (whether full time or part time), executives and officers (including Executive and Non-executive Directors), shareholders, suppliers, customers, consultants, advisors, business or joint venture partners, franchisees, contractors, agents or representatives of any members of the Group;
- The maximum number of shares which may be allotted and issued upon exercise of all Options to be granted under the Scheme and any other share option scheme of the Group must not in aggregate exceed 10% of the shares in issue as at the Listing Date (the "Scheme Mandate Limit") provided that the Company may seek approval from its shareholders in general meeting to refresh the Scheme Mandate Limit to the extent not exceeding 10% of the shares in issue as at the date of the aforesaid shareholders' approval. The Scheme Mandate Limit has been refreshed after the approval of the Company's shareholders at the annual general meeting held on 8 August 2013. After the refreshment of the Scheme Mandate Limit, the maximum number of shares which may be allotted and issued upon exercise of all Options to be granted under the Scheme was 118,887,698 shares. However, the maximum number of shares which may be allotted and issued upon exercise of all outstanding Options granted and yet to be exercised under the Scheme and any other options granted and yet to be exercised under any other share option scheme shall not exceed 30% of the Company's issued share capital from time to time;

股票掛鈎協議

於本年度訂立或於本年度末存續之股票掛鈎協 議的詳情載列如下:

購股權計劃

於二零一零年八月四日,本公司有條件地批准及 採納一項購股權計劃(「該計劃」),以使本集團 可授出購股權(「購股權」)予選定參與者,作為 激勵或回報彼等對本集團所作之貢獻。該計劃 之主要條款載列如下:

- (i) 參與者包括本集團任何成員公司之任何僱員(不論全職或兼職)、行政及高級人員(包括執行及非執行董事)、股東、供應商、顧客、顧問、諮詢人士、業務或合營夥伴、特許經營商、承包商、代理或代表;
- 因行使根據該計劃及本集團任何其他購股 權計劃將予授出之所有購股權而可能配發 及發行之最高股份數目,合共不得超過於 上市日期已發行股份數目之10%(「計劃授權 上限」),惟本公司可於股東大會上尋求其 股東批准更新計劃授權上限,數目不得超 過於上述股東批准當日已發行股份之10%。 計劃授權上限已於二零一三年八月八日舉 行之股東週年大會上經本公司股東批准後 更新。於更新計劃授權上限後,因行使根 據該計劃將予授出之所有購股權而可能配 發及發行之最高股份數目為118,887,698股 股份。然而,可能因悉數行使根據該計劃 已授出但尚未行使之購股權及根據任何其 他購股權計劃已授出但尚未行使之任何其 他購股權而配發及發行之最高股份數目, 不得超過本公司不時已發行股本之30%;

- (iii) No Options may be granted to any one person such that the total number of shares issued and to be issued upon exercise of Options granted and to be granted to that person in any 12-month period up to the date of the latest grant exceeds 1% of the Company's issued share capital from time to time:
- (iv) There is no minimum period for which an Option must be held before it can be exercised save as determined by the Board of the Company and provided in the offer of grant of Options;
- (v) Subject to the terms of the Scheme where any offer of an Option is proposed to be made to any Director, CEO or substantial shareholder of the Company or any of their respective associates, such offer must first be approved by the independent non- executive Directors; where any grant of Options to a substantial shareholder or an independent non-executive Director, or any of the respective associates, would result in the shares issued and to be issued upon exercise of all Options already granted and to be granted (including Options exercised, cancelled and outstanding) to such person in the 12-month period up to and including the date of such grant:
 - representing in aggregate over 0.1% of the shares in issue; and
 - having an aggregate value, based on the closing price of the shares at the date of each offer, in excess of HK\$5 million;

then such further grant of Options must be approved by shareholders;

(vi) An offer of the grant of an Option shall remain open for acceptance by the grantee for a period of 28 days from the offer date. An Option shall have been accepted by the grantee and to have taken effect when the duplicate offer letter comprising acceptance of the offer of the Option duly signed by the grantee together with a remittance in favour of the Company of HK\$1 by way of consideration for the grant thereof is received by the Company on or before 30 days after the offer date. Such remittance shall in no circumstances be refundable;

- (iii) 倘任何一名人士在截至最後授出日期止任何12個月期間內因行使已獲授及將獲授之購股權,而已經及將會獲發行之股份總數超過本公司不時已發行股本1%,則不得向該名人士授出任何購股權;
- (iv) 除本公司董事會釐定及授出購股權要約規 定外,於購股權可獲行使前並無必須持有 購股權之最短期限:
- (v) 根據該計劃條款,向任何本公司董事、行政總裁或主要股東或任何彼等各自之聯繫人建議提呈之任何購股權要約,必須經獨立非執行董事事先批准;倘向主要股東獨近非執行董事或任何彼等各自之聯繫出授出購股權,將致使該人士於截至授出日期止12個月期間(包括授出日期當日)因行使所有已獲授及將獲授之購股權(包括已行使、已註銷及尚未行使之購股權)而已經及將會獲發行之股份:
 - 合共超過已發行股份之0.1%;及
 - 根據各要約日期之股份收市價計算, 總值超過5百萬港元;

則進一步授出購股權必須經股東批准;

(vi) 購股權之承授人可由要約日期起計28日之期間接納授出購股權之要約。當本公司於要約日期後30日或之前收到要約由承授人正式簽署構成接納購股權要約之函件副本連同支付本公司之款項1港元作為獲授購股權之代價後,購股權已獲承授人接納及生效。上述款項在任何情況下均不可退還;

- (vii) The Board shall not make an offer to grant any Option under the Scheme after a price sensitive event has occurred or a price sensitive matter has been the subject of a decision until such price sensitive information has been announced in accordance with the requirements of the Listing Rules. In particular, no Option shall be granted on any day on which the Company's financial results are published and (a) during the period of 60 days immediately preceding the publication date of its annual results or, if shorter, the period from the end of the relevant financial year up to the publication date of the results; and (b) during the period of 30 days immediately preceding the publication date of its quarterly results (if any) and half-year results or, if shorter, the period from the end of the relevant quarterly or half-year period up to the publication date of the results:
- (vii) 董事會於可能影響股價之事件發生後,或已就可能影響股價之事項作出決定時,內有根據該計劃建議授出任何購股權,至該等可能影響股價的資料根據上市規定公佈為止。尤其是,於本公司刊發明,或(尚屬較短期間)的人類。或(尚屬較短期間)的人類。或(過屬較短期間)的人類。與其季度業績(如有)及等接其季度業績(如有)及等接其季度業績(如有)及等短期間,以(過屬較短期間)的有關季度或半年期間結算日起至業績刊發日期止期間,概不得授出購股權等
- (viii) The exercise price of an Option shall not be less than whichever is the highest of:
 - the nominal value of a share;
 - the closing price of a share as stated in the Stock Exchange's daily quotations sheet on the offer date; and
 - the average closing price of a share as stated in the Stock Exchange's daily quotation sheets for the five business days immediately preceding the offer date;
- (ix) The life of the Scheme is effective for 10 years from 25 August 2010.

During the Year, no share options were granted, exercised, lapsed or cancelled pursuant to the Scheme.

Apart from the foregoing, at no time during the Year was the Company, or any of its holding company, subsidiaries or fellow subsidiaries a party to any arrangement to enable the Directors to acquire benefits by means of the acquisition of shares in or debentures of the Company or any other body corporate.

- (viii) 購股權之行使價須不低於以下最高者:
 - 股份面值;
 - 股份於要約日期在聯交所每日報價表 所列收市價;及
 - 股份於緊接要約日期前五個營業日在 聯交所每日報價表所列平均收市價;
- (ix) 該計劃之有效期由二零一零年八月二十五 日起為期十年。

於本年度並無購股權根據該計劃獲授出、行使、 失效或遭註銷。

除上文所述者外,本公司或其任何控股公司、 附屬公司或同系附屬公司於本年度內任何時間 均無任何安排,使董事藉購買本公司或任何其 他法人團體之股份或債券而獲益。

SUBSIDIARIES

Details of the Company's subsidiaries as at 31 March 2020 are set out in note 19 to the financial statements.

MAJOR CUSTOMERS

During the Year, the percentage of the Group's revenue attributable to the Group's largest client and the five largest clients in aggregate were 1.9% and 6.0% (2019: 3.0% and 7.3% respectively) respectively. The Group's principal activities are providing securities, commodities and futures brokerage, margin financing, bullion trading and leveraged foreign exchange trading financial services. In the Board's opinion, the Group has no major suppliers due to the nature of the Group's principal activities.

To the best knowledge of the Directors, during the Year, none of the Directors nor any of their associates nor any shareholders who own more than 5% of the Company's issued share capital, had any interest in any of the Group's five largest customers.

DIRECTORS' INTERESTS IN COMPETING BUSINESS

As at 31 March 2020, none of the Directors is interested in any business, apart from the Group's businesses, which competes or is likely to compete, either directly or indirectly, with the businesses of the Group.

RETIREMENT SCHEME

The Group has a Mandatory Provident Fund Scheme. Particulars of the Mandatory Provident Fund Scheme is set out in note 24 to the financial statements.

附屬公司

於二零二零年三月三十一日,本公司附屬公司之 詳情載於財務報表附註19。

主要客戶

於本年度,本集團最大客戶及五大客戶合共佔本集團之收入分別為1.9%及6.0%(二零一九年:分別為3.0%及7.3%)。本集團之主要業務為提供證券、商品及期貨經紀、孖展融資、貴金屬交易及槓桿式外滙交易金融服務。董事會認為,基於本集團主要業務之性質,本集團並無主要供應商。

於本年度,據董事所知,概無董事或任何彼等之聯繫人或任何股東(擁有本公司已發行股本超過5%者)於本集團任何五大客戶中擁有任何權益。

董事於競爭業務中之權益

於二零二零年三月三十一日,概無董事於任何 直接或間接與本集團業務構成競爭或可能會構 成競爭之業務(惟本集團之業務除外)中擁有任 何權益。

退休計劃

本集團設有強制性公積金計劃。強制性公積金計劃詳情載於財務報表附註24。

REMUNERATION POLICY

The primary goal of our policy for remuneration packages is to ensure that the Directors are fairly rewarded and that they receive appropriate incentives to maintain high standards of performance.

Employees' remuneration are determined in accordance with individual's responsibility, competence and skills, experiences, performance and market pay level.

Details of the Director's emoluments and the five highest paid individuals of the Group for the year ended 31 March 2020 are set out in notes 9 and 10 to the financial statements.

DIRECTORS

The Directors of the Company during the Year and up to the date of this report were:

Executive Directors:

Mr. Yip Mow Lum (Chairman)

Mr. Hui Yik Bun (Chief Executive Officer)

Mr. Chan Wing Shing, Wilson

Independent Non-executive Directors:

Mr. Yu Yun Kong Mr. Szeto Wai Sun

Mr. Ling Kwok Fai, Joseph

In accordance with the Company's Articles of Association, Mr. Yip Mow Lum and Mr. Szeto Wai Sun will retire at the forthcoming annual general meeting. Both of them being eligible, will offer themselves for re-election.

The biographical details of the Directors and senior management of the Company as at the date of this annual report are set out in the "Biographies of Directors and Senior Management" section on pages 58 to 64 of this annual report.

薪酬政策

本公司薪酬政策之主要目標乃確保董事獲得合 理報酬及適當激勵,以保持高水準表現。

僱員薪酬按照個人職責、能力及技能、經驗及 表現以及市場薪酬水平釐定。

截至二零二零年三月三十一日止年度之董事酬金及本集團五位最高薪酬人士之詳情載於財務報表附註9及10。

董事

於本年度及直至本報告日期,本公司之董事為:

執行董事:

葉茂林先生(主席) 許繹彬先生(行政總裁) 陳永誠先生

獨立非執行董事:

余韌剛先生 司徒維新先生 凌國輝先生

根據本公司組織章程細則,葉茂林先生及司徒 維新先生將於應屆股東週年大會上退任。彼等 均符合資格並願意膺選連任。

於本年報日期,本公司之董事及高級管理層之 簡歷載於本年報第58至64頁之「董事及高級管理 層之簡歷」一節。

DIRECTORS' SERVICE AGREEMENTS

No Director offering for re-election at the forthcoming annual general meeting has a service contract with the Company or its subsidiaries which is not determinable by the employing company within one year or with payment of compensation other than statutory compensation.

INDEMNITY OF DIRECTORS

The Company has arranged for Directors' liability insurance policy for indemnifying their liabilities arising from corporate activities. The coverage and the amount insured under such policy are reviewed annually by the Company.

DIRECTORS' INTERESTS IN TRANSACTIONS, ARRANGEMENTS OR CONTRACTS

Save for the contracts described under the section headed "Connected Transactions/Continuing Connected Transactions" below, no contracts of significance in relation to the Group's business to which the Company, its holding company or any of its subsidiaries or fellow subsidiaries was a party and in which a Director of the Company had a material interest, whether directly or indirectly, subsisted at the end of the Year or at any time during the Year.

董事之服務協議

在即將舉行之股東週年大會上膺選連任之董事 概無與本公司或其附屬公司訂立不得由聘用的 公司於一年內或支付賠償(法定賠償除外)終止 之服務合約。

董事彌償保證

本公司已購買董事責任保險,以彌償彼等因企業活動而引起之法律責任。本公司會每年檢討保單的保障範圍及保額。

董事於交易、安排或合約之權益

除下文「關連交易」持續關連交易」一節所述合 約外,於年終或本年度內任何時間,本公司、 其控股公司或其任何附屬公司或各同系附屬公 司概無就本集團業務訂立本公司董事直接或間 接擁有重大權益之重要合約。

CONNECTED TRANSACTIONS/CONTINUING CONNECTED TRANSACTIONS

關連交易/持續關連交易

1. Tenancy Agreements

The Group had entered into several tenancy agreements (as the tenant) with some connected persons, which constituted continuing connected transactions of the Group under the Listing Rules:

1. 租賃協議

本集團(作為租戶)與若干關連人士訂立若 干租賃協議,此等租賃協議構成上市規則 項下本集團之持續關連交易:

Transaction (Note 1) 交易 (附註1)	Name of counterparty (Note 2) 交易對方 (附註2)	Term of agreement 協議年期	Address of premises 物業地址	Amount for the Year HK\$'000 本年度金額 千港元
Tenancy made on 3 January 2019 (monthly rental: HK\$1,142,000)	Victory Beauty Limited as the landlord	1 April 2019 to 31 March 2022	10/F, Wing On House, 71 Des Voeux Road Central, Central, Hong Kong	13,704
於二零一九年一月三日訂立之租約 (月租:1,142,000港元)	冬勝有限公司作為業主	二零一九年四月一日至 二零二二年三月三十一日	香港中環德輔道中 71號永安集團大廈10樓	
Tenancy made on 3 January 2019 (monthly rental: HK\$430,000)	Well Point Limited as the landlord	1 April 2019 to 31 March 2022	Mezzanine Floor, Peter Building, 58–60 Queen's Road Central, 13–17 Stanley Street, Central, Hong Kong	5,160
於二零一九年一月三日訂立之租約 (月租:430,000港元)	泓鼎有限公司作為業主	二零一九年四月一日至 二零二二年三月三十一日	香港中環皇后大道中58-60號及士丹 利街13-17號振邦大廈閣樓	
Tenancy made on 3 January 2019 (monthly rental: HK\$240,000)	Sea Magic Limited as the landlord	1 April 2019 to 31 March 2022	G/F. & Cockloft, Nos. 141–145 Kwong Fuk Road, Tai Po, New Territories, Hong Kong	2,880
於二零一九年一月三日訂立之租約 (月租:240,000港元)	妙詩有限公司作為業主	二零一九年四月一日至 二零二二年三月三十一日	香港新界大埔廣福道	
Tenancy made on 3 January 2019 (monthly rental: HK\$180,000)	Top Sunshine Development Limited as the landlord	1 April 2019 to 31 March 2022	1/F, Golden Hill Commercial Building, Nos. 39-41 Argyle Street, Kowloon, Hong Kong	2,160
於二零一九年一月三日訂立之租約 (月租:180,000港元)	冠旭發展有限公司 作為業主	二零一九年四月一日至 二零二二年三月三十一日	香港九龍亞皆老街 39-41號金山商業大廈 1樓全層	
Tenancy made on 3 January 2019 (monthly rental: HK\$218,000) (Note 3)	Resultever Limited as the landlord	1 April 2019 to 30 September 2019	Shop No. 7 on G/F & Cockloft and Cockloft Nos.1-6, Tak Lee Building, No. 993 King's Road, Quarry Bay, Hong Kong	1,406
於二零一九年一月三日訂立之租約 (月租:218,000港元) (附註3)	Resultever Limited 作為業主	二零一九年四月一日至 二零一九年九月三十日	香港鰂魚涌英皇道 993號得利樓7號地舖及閣樓以及 1-6號閣樓	

Transaction (Note 1) 交易 (附註1)	Name of counterparty (Note 2) 交易對方 (附註2)	Term of agreement 協議年期	Address of premises 物業地址	Amount for the Year HK\$'000 本年度金額 千港元
Tenancy made on 3 January 2019 (monthly rental: HK\$861,000) 於二零一九年一月三日訂立之租約 (月租:861,000港元)	Fortunate State Limited as the landlord 福治有限公司作為業主	1 April 2019 to 31 March 2022 二零一九年四月一日至 二零二二年三月三十一日	The Entrance (at Left Frontage) of Portion A1 of Shops Nos. 6, 7 and 8 on G/F, M/F and 1/F of Honour House, Nos. 375–381 & 375A-379A Nathan Road, No. 24 Kansu Street and Nos. 2–10 Woosung Street, Kowloon 九龍彌敦道375-381及375A-379A 號、甘肅街24號及吳松街2-10號金勳大廈6、7及8號地舖A1部分之	10,332
Tenancy made on 3 January 2019	Peaceful Smart Limited	1 April 2019 to	金割入度6、7及8派 地湖AI 部分之 左正面之入口部分、閣樓全層及 一樓全層Room 2301 & 2302 on 23/F., Wing	9,420
(monthly rental: HK\$785,000)	as the landlord	31 March 2022	On House, 71 Des Voeux Road Central, Central, Hong Kong	3,420
於二零一九年一月三日訂立之租約 (月租:785,000港元)	捷威行有限公司 作為業主	二零一九年四月一日至 二零二二年三月三十一日	香港中環德輔道中71號 永安集團大廈23樓 2301及2302室	
Tenancy made on 3 January 2019 (monthly rental: HK\$550,000) 於二零一九年一月三日訂立之租約 (月租:550,000港元)	Realmate Limited as the landlord 維漢有限公司作為業主	1 April 2019 to 31 March 2022 二零一九年四月一日至 二零二二年三月三十一日	5th to 9th floor and Roof, 79 Pok Fu Lam Road, Hong Kong 香港薄扶林道79號5至9樓全層連天台	6,600
Tenancy made on 3 January 2019 (monthly rental: HK\$ \$19,800)	Great Challenge Limited as the landlord	31 March 2022	Car Parking Space Nos. 1, 2, 3, 4, 5, & 5S on Lower Ground Floor of Floral Tower, Nos. 1–9 Mosque Street, Hong Kong	238
於二零一九年一月三日訂立之租約 (月租:19,800港元)	溢暢有限公司作為業主	二零一九年四月一日至 二零二二年三月三十一日	香港摩羅廟街1至9號福熙苑地下低層 1、2、3、4、5及5S號之停車位	
TOTAL 總計				51,900

Notes:

1. Monthly rental was exclusive of management fees, government rent and rates.

- Each an associate of Mr. Yip Mow Lum ("Mr. Yip"), Chairman, executive Director and controlling shareholder of the Company.
- A surrender agreement was entered with Resultever Limited on 24 September 2019, which the existing tenancy was ceased and terminated on 30 September 2019.
- 4. The annual cap for the Year was HK\$53,110,000.

附註:

- 1. 月租不包括管理費、地租及差餉。
- 2. 各自為本公司主席、執行董事兼控股股 東葉茂林先生(「葉先生」)之聯繫人。
- 3. 於二零一九年九月二十四日與Resultever Limited訂立之退租協議已於二零一九年 九月三十日結束及終止現有租約。
- 4. 本年度之年度上限為53,110,000港元。

2. Financial Services Agreements

2. 金融服務協議

Name of connected person	Annual cap	HK\$'000	Payment from/ to the Group 本集團支付/	Maximum amount for the Year HK\$'000 本年度 最高金額	Amount for the Year HK\$'000 本年度金額
關連人士姓名	年度上限	千港元	付予本集團之金額	千港元	千港元
Mr. Yip and his associates, together as "Mr. Yip's Group"	IPO Annual Cap 首次公開發售年度上限		Advance from the Group 本集團之墊款	1,462,785	
葉先生及其聯繫人, 統稱「葉先生集團」	Margin Annual Cap 孖展年度上限	1,000,000	Advance from the Group 本集團之墊款	139,309	
			Interest paid to the Group 支付予本集團之利息		2,532
Mr. Hui Yik Bun ("Mr. Hui") and his associates	IPO Annual Cap 首次公開發售年度上限	100,000	Advance from the Group 本集團之墊款	5,565	
許繹彬先生(「許先生」)及其聯繫人	Margin Annual Cap 孖展年度上限	10,000	Advance from the Group 本集團之墊款	1,162	
			Interest paid to the Group 支付予本集團之利息		38
Mr. Chan Wing Shing, Wilson ("Mr. Chan") and his associates,	IPO Annual Cap 首次公開發售年度上限	20,000	Advance from the Group 本集團之墊款	960	
together as "Mr. Chan's Group" 陳永誠先生(「陳先生」)及其聯繫人	Margin Annual Cap 孖展年度上限	10,000	Advance from the Group 本集團之墊款	_	
統稱「陳先生集團」			Interest paid to the Group 支付予本集團之利息		1
Mr. Yu Yun Kong ("Mr. Yu") and his associates	IPO Annual Cap 首次公開發售年度上限	20,000	Advance from the Group 本集團之墊款	_	
余韌剛先生(「余先生」)及其聯繫人	Margin Annual Cap 孖展年度上限	10,000	Advance from the Group 本集團之墊款	214	
			Interest paid to the Group 支付予本集團之利息		2
Mr. Szeto Wai Sun ("Mr. Szeto") and his associates	IPO Annual Cap 首次公開發售年度上限	20,000	Advance from the Group 本集團之墊款	_	
司徒維新先生(「司徒先生」)及其聯繫人	Margin Annual Cap 孖展年度上限	10,000	Advance from the Group 本集團之墊款	-	
			Interest paid to the Group 支付予本集團之利息		-
Mr. Ling Kwok Fai, Joseph ("Mr. Ling") and his associates	IPO Annual Cap 首次公開發售年度上限	20,000	Advance from the Group 本集團之墊款	-	
凌國輝先生(「凌先生」)及其聯繫人	Margin Annual Cap 孖展年度上限	10,000	Advance from the Group 本集團之墊款	_	
			Interest paid to the Group 支付予本集團之利息		_

Note:

Mr. Yip, Mr. Hui and Mr. Chan are executive Directors of the Company. Mr. Yu, Mr. Szeto and Mr. Ling are independent non-executive Directors of the Company. Mr. Chan is a nephew of Mr. Yip.

3. Brokerage Services Agreements

The aggregate amount of brokerage commission income paid by the relevant connected persons for the brokerage services provided by the Group for the Year are set out as below:

附註:

葉先生、許先生及陳先生為本公司執行董事。 余先生、司徒先生及凌先生為本公司獨立非執 行董事。陳先生為葉先生之外甥。

3. 經紀服務協議

本年度,相關關連人士就本集團提供之經 紀服務所付經紀佣金收入總額載列如下:

Name of connected person 關連人士姓名	Annual Cap HK\$'000 年度上限 千港元	Amount for the Year HK\$'000 本年度金額 千港元
Mr. Yip's Group 葉先生集團	10,000	601
Mr. Chan's Group 陳先生集團	2,900	1

4. Annual review of the continuing connected transactions

The independent non-executive Directors had reviewed the above continuing connected transactions and confirmed that the transactions were:

- (a) entered into in the ordinary and usual course of business of the Group;
- (b) conducted on normal commercial terms or on terms no less favorable to the Group than terms available to or from independent third parties; and
- (c) entered into in accordance with the relevant agreements governing them on terms that are fair and reasonable and in the interests of the shareholders of the Company as a whole.

The Company's auditor was engaged to report on the Group's continuing connected transactions in accordance with Hong Kong Standard on Assurance Engagements 3000 (Revised) "Assurance Engagements Other Than Audits or Reviews of Historical Financial Information" and with reference to Practice Note 740 "Auditor's Letter on Continuing Connected Transactions under the Hong Kong Listing Rules" issued by the Hong Kong Institute of Certified Public Accountants. The auditor has issued his unqualified letter containing his findings and conclusions in respect of the continuing connected transactions disclosed by the Group in accordance with Main Board Listing Rule 14A.56. A copy of the auditor's letter has been provided by the Company to the Stock Exchange.

4. 持續關連交易之年度審核

獨立非執行董事已審核上述持續關連交易 並確認該等交易:

- (a) 於本集團之日常及一般業務過程中訂立;
- (b) 按一般商業條款或按不遜於本集團 給予或來自獨立第三方之條款進行: 及
- (c) 根據相關監管協議,按公平合理及符合本公司股東整體利益之條款訂立。

RELATED PARTY TRANSACTIONS

Details of the material related party transactions undertaken by the Group in its normal course of business are set out in note 30 to the consolidated financial statements. Those related party transactions which constituted connected transactions/continuing connected transactions under the Listing Rules, which are set out in the section headed "Connected Transactions/Continuing Connected Transactions" on pages 105 to 109, have complied with Chapter 14A of the Listing Rules. However certain transactions are exempt from the disclosure requirements in Chapter 14A of the Listing Rules as they are below the de minimis threshold under Rule 14A.76(1) or financial assistances received on normal commercial terms and were fair and reasonable and were for the benefit of the Group and no security over the assets of the Group was granted in respect of those transactions under Rule 14A.76(2).

DIRECTORS' AND CHIEF EXECUTIVE OFFICER' S INTERESTS IN SHARES AND UNDERLYING SHARES

As at 31 March 2020, the Directors and the CEO of the Company and their respective associates had the following interests in the shares and underlying shares of the Company as recorded in the register required to be kept by the Company pursuant to section 352 of the Securities and Futures Ordinance (the "SFO") or as otherwise notified to the Company and the Stock Exchange pursuant to the Model Code for Securities Transactions by Directors of Listed Issuers (the "Model Code"):

關聯方交易

本集團於日常業務過程中進行之重大關聯方交易之詳情載於綜合財務報表附註30內。根據第105至109頁「關連交易/持續關連交易」一節)之關聯方交易已遵守上市規則第十四A章。然而,若干交易獲豁免遵守上市規則第十四A章的的最低水平或所收取的財務援助乃按一般商業人工。 條款且屬公平合理並符合本集團利益,及並無就第14A.76(2)項下之該等交易抵押本集團的資產。

董事及最高行政人員於股份及相關 股份之權益

於二零二零年三月三十一日,本公司董事及行政總裁以及彼等各自之聯繫人於本公司之股份及相關股份中擁有以下權益,而該等權益是於本公司根據《證券及期貨條例》第352條規定須備存之登記冊內記錄或根據《上市發行人董事進行證券交易的標準守則》(「標準守則」)已知會本公司及聯交所之權益:

		Long/short	Number of shares and underlying	Approximate percentage of the issued
Name of Director	Nature of interest	positions	shares 股份數目及	share capital 佔已發行股本
董事姓名	權益性質	好/淡倉	相關股份數目	之概約百分比 (%)
Mr. Yip Mow Lum <i>(Note)</i> 葉茂林先生 <i>(附註)</i>	Interest in a controlled corporation 受控法團權益	Long position 好倉	900,000,000	53.02%
Mr. Yip Mow Lum 葉茂林先生	Beneficial owner 實益擁有人	Long position 好倉	265,746,280	15.65%
Mr. Hui Yik Bun 許繹彬先生	Beneficial owner 實益擁有人	Long position 好倉	600,000	0.03%
Mr. Yu Yun Kong 余韌剛先生	Beneficial owner 實益擁有人	Long position 好倉	608,829	0.03%
Mr. Szeto Wai Sun 司徒維新先生	Beneficial owner 實益擁有人	Long position 好倉	631,666	0.03%
Mr. Ling Kwok Fai, Joseph 凌國輝先生	Beneficial owner 實益擁有人	Long position 好倉	210,700	0.01%

Note:

附註:

900,000,000 shares were held by New Charming Holdings Limited, a company wholly owned by Mr. Yip Mow Lum, the Chairman of the Board. Therefore, Mr. Yip Mow Lum is deemed to be interested in these shares.

900,000,000股股份由新長明控股有限公司(董事會主席葉茂林先生全資擁有之公司)持有。因此,葉茂林 先生被視為於該等股份中擁有權益。

Save as disclosed above, as at 31 March 2020, none of the Directors or the CEO of the Company or their respective associates had any interest or short positions in the shares, underlying shares and debentures of the Company or any of its associated corporations (within the meaning of Part XV of the SFO) as recorded in the register required to be kept by the Company pursuant to section 352 of the SFO or as otherwise notified to the Company and the Stock Exchange pursuant to the Model Code.

除上文所披露者外,於二零二零年三月三十一日,本公司各董事、行政總裁或彼等各自之聯繫人概無在本公司或其任何相聯法團(按《證券及期貨條例》第XV部所指之定義)之股份、相關股份及債券中擁有任何權益或淡倉,而該等權益或淡倉是於本公司根據《證券及期貨條例》第352條規定須備存之登記冊內記錄,或根據標準守則已知會本公司及聯交所之權益或淡倉。

At no time during the Year, the Directors and CEO (including their spouses and children under 18 years of age) had any interest in, or had been granted, or exercised, any rights to subscribe for shares (or warrants or debentures, if applicable) of the Company or its associated corporations required to be disclosed pursuant to the SFO.

於本年度任何時間,各董事及行政總裁(包括彼 等之配偶及未滿18歲之子女)概無擁有任何根據 《證券及期貨條例》須予披露之本公司或其相聯 法團股份(或認股權證或債券,如適用)權益, 亦無獲授或行使任何可認購該等股份之權利。

INTERESTS AND SHORT POSITIONS OF SUBSTANTIAL SHAREHOLDERS IN THE SHARE CAPITAL OF THE COMPANY

As at 31 March 2020, the interests of substantial shareholders (other than the Directors and chief executives) in the shares or the underlying shares of the Company which were required to be notified to the Company pursuant to Divisions 2 and 3 of Part XV of the SFO, or which were required to be recorded in the register required to be kept by the Company under section 336 of the

主要股東於本公司股本中之權益及 淡倉

於二零二零年三月三十一日,根據《證券及期貨條例》第XV部第2及第3分部須知會本公司,或須記錄於本公司根據《證券及期貨條例》第336條規定須備存之登記冊內之主要股東(董事及最高行政人員除外)於本公司股份或相關股份之權益如下:

Name of Shareholder 股東姓名	Nature of interest 權益性質	Long/short positions 好/淡倉	Number of shares and underlying shares 股份數目及 相關股份數目	Approximate percentage of the issued share capital 佔已發行股本之概約百分比
New Charming Holdings Limited <i>(Note)</i> 新長明控股有限公司 <i>(附註)</i>	Beneficial owner 實益擁有人	Long position 好倉	900,000,000	53.02%

Note:

SFO were as follows:

附註:

900,000,000 shares were held by New Charming Holdings Limited, a company wholly owned by Mr. Yip Mow Lum, the chairman of the Board. Therefore, Mr. Yip Mow Lum is deemed to have an interest in these shares.

900,000,000股股份由新長明控股有限公司(董事會主席葉茂林先生全資擁有之公司)持有。因此,葉茂林先生被視為於該等股份中擁有權益。

Save as disclosed above, as at 31 March 2020, there was no other person who had any interest or short position in the shares or underlying shares of the Company which would fall to be disclosed to the Company under the provisions of Divisions 2 and 3 of Part XV of the SFO, or which were recorded in the register required to be kept by the Company under Section 336 of the SFO, or as otherwise notified to the Company and the Stock Exchange.

除上文所披露者外,於二零二零年三月三十一日,概無其他人士於本公司股份或相關股份中,擁有根據《證券及期貨條例》第XV部第2及第3分部規定須向本公司披露,或已記錄於本公司根據《證券及期貨條例》第336條規定須備存之登記冊內,或須以其他方式知會本公司及聯交所之任何權益或淡倉。

SUFFICIENCY OF PUBLIC FLOAT

Based on the information that is publicly available to the Company and within the knowledge of the Board of Directors, as at the date of this report, there has been sufficient public float of more than 25% of the Company's issued shares as required under the Listing Rules.

充足公眾持股量

根據本公司可取得之公開資料及據董事會所知, 截至本報告日期,本公司已發行股份中有超過 25%由公眾持有,符合上市規則所規定之充足 公眾持股量要求。

MANAGEMENT CONTRACTS

No contracts concerning the management and administration of the whole or any substantial part of the business of the Company were entered into or existed during the Year.

管理合約

本年度內本公司並無訂立或存續與其整體或任 何重要業務有關之管理及行政合約。

CORPORATE GOVERNANCE

Principal corporate governance practices adopted by the Company are set out in the "Corporate Governance Report" section on pages 77 to 94 of this annual report.

企業管治

本公司所採納之主要企業管治常規載於本年報 第77至94頁之「企業管治報告」一節。

CONFIRMATION OF INDEPENDENCE OF INDEPENDENT NON-EXECUTIVE DIRECTORS

The Company has received from each of the independent non-executive Directors an annual confirmation of his independence pursuant to Rule 3.13 of the Listing Rules. The Company considers all of the independent non-executive Directors to be independent.

確認獨立非執行董事之獨立性

本公司已接獲各獨立非執行董事根據上市規則 第3.13條就其獨立性發出之年度確認。本公司認 為全體獨立非執行董事均為獨立人士。

INDEPENDENT AUDITOR

The financial statements for the year ended 31 March 2020 have been audited by Messrs. KPMG, who will retire at the conclusion of the forthcoming annual general meeting. Messrs. KPMG, being eligible, will offer themselves for re-appointment. A resolution for the re-appointment of Messrs. KPMG as the independent auditor of the Company will be proposed at the forthcoming annual general meeting.

PROFESSIONAL TAX ADVICE RECOMMENDED

If the shareholders of the Company are unsure about the taxation implications of purchasing, holding, disposing of, dealing in, or the exercise of any rights in relation to the shares of the Company, they are advised to consult an expert.

BOARD OF DIRECTORS' RESPONSIBILITIES FOR THE ACCOUNTS

The Board of Directors is responsible for the preparation of accounts for each financial period, which gives a true and fair view of the state of affairs of the Group and of the results and cash flows for that period. In preparing the accounts for the year ended 31 March 2020, the Board of Directors has selected suitable accounting policies and applied them consistently, made judgments and estimates that are prudent and reasonable, and has prepared the accounts on a going concern basis. The Board of Directors is responsible for keeping proper accounting records which disclose, with reasonable accuracy at any time, the financial position of the Group.

On behalf of the Board

Hui Yik Bun

Executive Director & Chief Executive Officer

Hong Kong 29 June 2020

獨立核數師

截至二零二零年三月三十一日止年度之財務報 表已由畢馬威會計師事務所審核。畢馬威會計 師事務所將於應屆股東週年大會結束時退任, 惟合資格並願意接受續聘。董事會將於應屆股 東週年大會上提呈續聘畢馬威會計師事務所為 本公司獨立核數師之決議案。

建議之專業税務意見

如本公司股東未能確定購買、持有、出售、處 理或行使有關本公司股份之任何權利之稅務影 響,謹請彼等諮詢專業人士。

董事會就賬目須承擔的責任

董事會須負責編製各財政期間能真實及公平地反映本集團之事務狀況、該期間業績及現金流量之賬目。於編製截至二零二零年三月三十一日止年度之賬目時,董事會已選取並貫徹應用合適之會計政策、作出審慎合理之判斷及估計,並已按持續經營基準編製賬目。董事會負責保存適當之會計紀錄,以能隨時合理準確地披露本集團之財務狀況。

代表董事會

執行董事兼行政總裁

許繹彬

香港 二零二零年六月二十九日

獨立核數師報告



To the shareholders of Bright Smart Securities & Commodities Group Limited

(Incorporated in the Cayman Islands with limited liability)

OPINION

We have audited the consolidated financial statements of Bright Smart Securities & Commodities Group Limited ("the Company") and its subsidiaries ("the Group") set out on pages 122 to 223, which comprise the consolidated statement of financial position as at 31 March 2020, the consolidated statement of comprehensive income, the consolidated statement of changes in equity and the consolidated statement of cash flows for the year then ended and notes to the consolidated financial statements, including a summary of significant accounting policies.

In our opinion, the consolidated financial statements give a true and fair view of the consolidated financial position of the Group as at 31 March 2020 and of its consolidated financial performance and its consolidated cash flows for the year then ended in accordance with Hong Kong Financial Reporting Standards ("HKFRSs") issued by the Hong Kong Institute of Certified Public Accountants ("HKICPA") and have been properly prepared in compliance with the disclosure requirements of the Hong Kong Companies Ordinance.

BASIS FOR OPINION

We conducted our audit in accordance with Hong Kong Standards on Auditing ("HKSAs") issued by the HKICPA. Our responsibilities under those standards are further described in the Auditor's responsibilities for the audit of the consolidated financial statements section of our report. We are independent of the Group in accordance with the HKICPA's Code of Ethics for Professional Accountants ("the Code") together with any ethical requirements that are relevant to our audit of the consolidated financial statements in the Cayman Islands, and we have fulfilled our other ethical responsibilities in accordance with these requirements and the Code. We believe that the audit evidence we have obtained is sufficient and appropriate to provide a basis for our opinion.



致耀才證券金融集團有限公司股東

(於開曼群島註冊成立之有限公司)

意見

本核數師行(以下簡稱「我們」)已審計列載於第 122至223頁耀才證券金融集團有限公司(「貴公司」)及其附屬公司(「貴集團」)的綜合財務報表, 此綜合財務報表包括於二零二零年三月三十一 日的綜合財務狀況表,截至該日止年度的綜合 全面收益表、綜合權益變動表和綜合現金流量 表,以及綜合財務報表附註,包括主要會計政 策概要。

我們認為,該等綜合財務報表已根據香港會計師公會(「香港會計師公會」)頒佈的《香港財務報告準則》(「香港財務報告準則」)真實且公平地反映 貴集團於二零二零年三月三十一日的綜合財務狀況及截至該日止年度的綜合財務表現及綜合現金流量,並已按照香港《公司條例》之披露準則妥為編製。

意見基準

我們已根據香港會計師公會頒佈的《香港審計準則》(「香港審計準則」)進行審核工作。我們於該等準則下的責任在報告內核數師就審核綜合財務報表須承擔的責任部分詳述。根據香港的計師公會頒佈之《專業會計師職業道德守則》(「守則」),連同與在開曼群島審核綜合財務報表有關的任何道德要求,我們獨立於 貴集團,且我們已根據該等要求及守則履行其他道德責任我們相信,我們所獲得的審計憑證能充足及適當地為我們的意見提供基礎。

獨立核數師報告

KEY AUDIT MATTERS

Key audit matters are those matters that, in our professional judgement, were of most significance in our audit of the consolidated financial statements of the current period. These matters were addressed in the context of our audit of the consolidated financial statements as a whole, and in forming our opinion thereon, and we do not provide a separate opinion on these matters.

Revenue recognition: Brokerage commission income

Refer to note 4 to the consolidated financial statements and the accounting policies on page 167.

The Key Audit Matter

year ended 31 March 2020.

Brokerage commission income arising from • brokerage trading of securities, commodities and futures is recognised on a trade date basis. Where the customer is given rights to additional discounted or free services in the future as a result of paying brokerage commission, an appropriate amount of the brokerage commission income is deferred and recognised when those material rights are utilised by the customers or expire. Other commission income subject to volume rebate arrangements is recognised once it is highly probable that a significant reversal in the amount of cumulative revenue recognised will not occur.

We identified the recognition of brokerage commission income as a key audit matter because revenue is one of the key performance indicators of the Group and therefore there is an inherent risk that the timing of recognition of revenue could be manipulated to meet specific targets or expectations.

How the matter was addressed in our audit

Brokerage commission income represented Our audit procedures to assess the recognition 60% of the total revenue of the Group for the of brokerage commission income included the

- assessing the design, implementation and operating effectiveness of key internal controls relating to revenue recognition. For the key underlying systems used for the processing of transactions in relation to the brokerage commission income, trading volumes, commission rates and volume rebates, this included involving our information technology specialists to assess the design, implementation and operating effectiveness of a selection of relevant key internal controls over access to these systems and controls over data and change management:
- developing an expectation of brokerage commission income and deferred revenue for the current year based on our consideration of trading volumes, commission rates and historical data, comparing our expectation with the actual brokerage commission income recorded by the Group and investigating any significant differences between our expectation and the amounts recorded by the Group:
- performing retrospective review on the material rights estimated to be utilised by customers by comparing estimates against the Group's internal records, our prior year records and other factors, if any; and
- comparing details of journal entries raised during the current year which affected revenue with underlying documentation on a sample basis.

關鍵審計事項

關鍵審計事項是根據我們的專業判斷,認為對 本期綜合財務報表的審計最為重要的事項。這 些事項是在我們審計整體綜合財務報表及出具 意見時進行處理的。我們不會對這些事項提供 單獨的意見。

收入確認 — 經紀佣金收入

參閱綜合財務報表附註4及第167頁之會計政策。

關鍵審計事項

我們的審計如何處理該等事項

貴集團經紀佣金收入佔 貴集團截 我們評估確認經紀業務收入之審計 至二零二零年三月三十一日止年度 程序包括以下內容: 之總收入之60%。

由證券、商品及期貨經紀交易產生 • 評估與收入確認有關之關鍵內 的經紀佣金收入按交易日期基準確 認。倘客戶因支付經紀佣金而獲賦 予權利於日後享有額外折扣或免費 服務,則經紀佣金中適當金額會作 遞延,並於客戶行使該等重大權利 或權利到期時確認,其他佣金收入 涉及大量回扣安排,會於極有可能 不會撥回大額已確認累計收入金 額時確認。

部控制之設計、實施及運營有 效性。對於用於處理與經紀佣 金收入有關之交易、交易量、佣 金率及大量回扣之關鍵基礎系 統,我們利用我們的信息技術 專家來評估一系列相關關鍵內 部控制之設計、實施及運營有 效性,包括對該等系統之控制 及對數據及變更管理之控制;

我們已將經紀佣金收入確認為一 項關鍵審計事項,是由於該收入 為 貴集團關鍵業績指標之一,因 此存在收入之時間安排可能被操 縱以滿足特定目標或期望之固有風 險。

- 我們根據對本年度交易量、佣金 率及歷史數據的分析制定經紀 佣金收入及遞延收入之預期數 額,比較我們的預期值與 貴 集團記錄之實際經紀佣金收入, 我們分析預期值與 貴集團記 錄之金額之間的重大差異;
- 通過比對估計數字與 貴集團 內部紀錄、我們往年紀錄及其 他因素(如有),追溯檢討客戶將 行使之重大權利;及
- 抽樣比較本年度影響經紀業務 收入之會計分錄詳情與相關支 持文件。

獨立核數師報告

Valuation of accounts receivable from margin clients

Refer to note 16 to the consolidated financial statements and the accounting policies on pages 182 to 185.

The Key Audit Matter

representing 68% of the Group's total the following: assets.

The Group classified accounts receivable from margin clients as financial assets measured at fair value through profit or loss ("FVPL").

Margin clients are required to pledge securities as collateral in order to obtain credit facilities for securities trading. The amount of credit facilities granted to margin clients is determined based on the discounted value of securities accepted by the Group as collateral.

Management exercises judgement in determining whether credit risk adjustments are required when estimating the fair value . of accounts receivable from margin clients based on collateral valuation. Management assessed the value of collateral held at the reporting date, which principally comprised listed securities, with reference to quoted . prices. In cases of collateral shortfalls, management will also consider other factors such as available remedies for recovery and the financial situation of the borrower.

We identified assessing valuation of accounts receivable from margin clients as a key audit matter because of its significance in the context of the Group's financial statements.

How the matter was addressed in our audit

At 31 March 2020 accounts receivable from Our audit procedures to assess the valuation of margin clients totalled HK\$4,386 million, accounts receivable from margin clients included

- understanding and assessing the design, implementation and operating effectiveness of the key internal management controls over the approval, recording and monitoring of accounts receivable from margin clients and collateral shortfalls and valuation assessment procedures. For the key underlying systems used for the processing of transactions in relation to accounts receivable from margin clients, this included involving our information technology specialists to assess the design, implementation and operating effectiveness of a selection of relevant key internal controls over access to these systems and controls over data and change management;
- assessing the valuation of collateral held for a sample of accounts receivable balances as recorded in the margin shortfall report with publicly available market prices; and
- assessing the existence of collateral by comparing a sample of securities held as collateral as extracted from the Group's records with third party statements from brokers or clearing houses.

應收孖展客戶款項之估值

參閱綜合財務報表附註16及第182至185頁之會 計政策。

關鍵審計事項

我們的審計如何處理該等事項

於二零二零年三月三十一日,應收 我們評估應收召展客戶款項之減值 召展客戶款項總計4.386百萬港元, 之審計程序包括以下內容: 佔本集團總資產68%。

貴集團將應收孖展客戶款項分類為 按公平值計入損益計量之金融資 產。

开展客戶須向本集團抵押證券抵押 品,以就證券交易獲取信貸融資。 授予孖展客戶的信貸融資之金額按 本集團接納作抵押品之證券貼現價

應收孖展客戶款項及抵押敞口 以及估值評估程序的關鍵內部 管理控制之設計、實施及運營 成效。對於用於處理與應收召 展客戶款項有關之交易之關鍵 基礎系統,我們利用我們的信 息技術專家來評估一系列相關 關鍵內部控制之設計、實施及 運營有效性,包括對該等系統 之控制及對數據及變更管理之 控制;

了解及評估批准、記錄及監控

管理層需要判斷於按照抵押品估值 估計應收召展客戶款項之公平值時 是否須作出信貸風險調整。管理層 • 於報告日期參照報價評估所持抵押 品(主要包括上市證券)價值。倘抵 押品不足,則管理層亦會考慮其他 因素,如收回款項的可用補救措施 及借款人的財務狀況。

- 參考公開市場價評估孖展敞口 報告記錄的應收款項結餘樣本 的抵押品之估值:及
- 通過將摘錄自本集團記錄的抵 押品證券樣本與來自經紀或結 算所的第三方報表相比較,評 估抵押品存在與否。

由於應收召展客戶款項對 貴集團 之財務報表影響重大,故我們將評 估有關款項之估值視為關鍵審核 事項。

Independent Auditor's Report 獨立核數師報告

INFORMATION OTHER THAN THE CONSOLIDATED FINANCIAL STATEMENTS AND AUDITOR'S REPORT THEREON

The directors are responsible for the other information. The other information comprises all the information included in the annual report, other than the consolidated financial statements and our auditor's report thereon.

Our opinion on the consolidated financial statements does not cover the other information and we do not express any form of assurance conclusion thereon.

In connection with our audit of the consolidated financial statements, our responsibility is to read the other information and, in doing so, consider whether the other information is materially inconsistent with the consolidated financial statements or our knowledge obtained in the audit or otherwise appears to be materially misstated.

If, based on the work we have performed, we conclude that there is a material misstatement of this other information, we are required to report that fact. We have nothing to report in this regard.

RESPONSIBILITIES OF THE DIRECTORS FOR THE CONSOLIDATED FINANCIAL STATEMENTS

The directors are responsible for the preparation of the consolidated financial statements that give a true and fair view in accordance with HKFRSs issued by the HKICPA and the disclosure requirements of the Hong Kong Companies Ordinance and for such internal control as the directors determine is necessary to enable the preparation of consolidated financial statements that are free from material misstatement, whether due to fraud or error.

In preparing the consolidated financial statements, the directors are responsible for assessing the Group's ability to continue as a going concern, disclosing, as applicable, matters related to going concern and using the going concern basis of accounting unless the directors either intend to liquidate the Group or to cease operations, or have no realistic alternative but to do so.

綜合財務報表及我們的核數師報告以 外的信息

董事須對其他信息負責。其他資料包括在年報 內的全部信息,但不包括在綜合財務報表及我 們的核數師報告。

我們對綜合財務報表的意見並不涵蓋其他信息, 我們亦不對該等其他資料發表任何形式的鑒證 結論。

結合我們對綜合財務報表的審計,我們的責任 是閱讀其他信息,在此過程中,考慮其他信息 是否與綜合財務報表或我們在審計過程中所了 解的情況存在重大抵觸或者似乎存在重大錯誤 陳述的情況。

基於我們已執行的工作,如果我們認為其他信息存在重大錯誤陳述,我們需要報告該事實。 在這方面,我們沒有任何報告。

董事就綜合財務報表須承擔的責任

董事須負責根據香港會計師公會頒佈的香港財務報告準則及香港公司條例之披露要求擬備真實而中肯的綜合財務報表,並對其認為為使綜合財務報表的擬備不存在由於欺詐或錯誤而導致的重大錯誤陳述所需的內部控制負責。

在擬備綜合財務報表時,董事負責評估 貴集團之持續經營的能力,並在適用情況下披露與持續經營有關的事項,以及使用持續經營為會計基礎,除非董事有意將 貴集團清盤或停止經營,或別無其他實際的替代方案。

獨立核數師報告

The directors are assisted by the Audit Committee in discharging their responsibilities for overseeing the Group's financial reporting process.

董事獲審核委員會協助履行其監督 貴集團財 務報告流程的責任。

AUDITOR'S RESPONSIBILITIES FOR THE AUDIT OF THE CONSOLIDATED FINANCIAL STATEMENTS

Our objectives are to obtain reasonable assurance about whether the consolidated financial statements as a whole are free from material misstatement, whether due to fraud or error, and to issue an auditor's report that includes our opinion. This report is made solely to you, as a body, and for no other purpose. We do not assume responsibility towards or accept liability to any other person for the contents of this report.

Reasonable assurance is a high level of assurance, but is not a guarantee that an audit conducted in accordance with HKSAs will always detect a material misstatement when it exists. Misstatements can arise from fraud or error and are considered material if, individually or in the aggregate, they could reasonably be expected to influence the economic decisions of users taken on the basis of these consolidated financial statements.

As part of an audit in accordance with HKSAs, we exercise professional judgement and maintain professional scepticism throughout the audit. We also:

- Identify and assess the risks of material misstatement of the consolidated financial statements, whether due to fraud or error, design and perform audit procedures responsive to those risks, and obtain audit evidence that is sufficient and appropriate to provide a basis for our opinion. The risk of not detecting a material misstatement resulting from fraud is higher than for one resulting from error, as fraud may involve collusion, forgery, intentional omissions, misrepresentations or the override of internal control.
- Obtain an understanding of internal control relevant to the audit in order to design audit procedures that are appropriate in the circumstances but not for the purpose of expressing an opinion on the effectiveness of the Group's internal control.

核數師就審計綜合財務報表承擔的責 任

我們的目標,是對綜合財務報表整體是否不存在由於欺詐或錯誤而導致的重大錯誤陳述取得合理保證,並出具包括我們意見的核數師報告。我們僅向 閣下(作為整體)報告,除此之外本報告別不可用作其他用途。我們概不就本報告的內容向任何其他人士負上或承擔任何責任。

合理保證是高水平的保證,但不能保證按照香港審計準則進行的審計,在某一重大錯誤陳述 存在時總能發現。錯誤陳述可以由欺詐或錯誤 引起,如果合理預期它們單獨或滙總起來可能 影響使用者依賴綜合財務報表所作出的經濟決 定,則有關的錯誤陳述可被視作重大。

在根據香港審計準則進行審計的過程中,我們 運用了專業判斷,保持了專業懷疑態度。我們 亦:

- 識別和評估由於欺詐或錯誤而導致綜合財務報表存在重大錯誤陳述的風險,設計及執行審計程序以應對這些風險,以及獲取充足和適當的審計憑證,作為我們意見,基礎。由於欺詐可能涉及串謀、偽造、蓄意遺漏、虛假陳述,或凌駕於內部控制之上,因此未能發現因欺詐而導致的重大錯誤陳述的風險高於未能發現因錯誤而導致的重大錯誤陳述的風險。
- 了解與審計相關的內部控制,以設計適當 的審計程序,但目的並非對 貴集團內部 控制的有效性發表意見。

Independent Auditor's Report 獨立核數師報告

- Evaluate the appropriateness of accounting policies used and the reasonableness of accounting estimates and related disclosures made by the directors.
- Conclude on the appropriateness of the directors' use of the going concern basis of accounting and, based on the audit evidence obtained, whether a material uncertainty exists related to events or conditions that may cast significant doubt on the Group's ability to continue as a going concern. If we conclude that a material uncertainty exists, we are required to draw attention in our auditor's report to the related disclosures in the consolidated financial statements or, if such disclosures are inadequate, to modify our opinion. Our conclusions are based on the audit evidence obtained up to the date of our auditor's report. However, future events or conditions may cause the Group to cease to continue as a going concern.
- Evaluate the overall presentation, structure and content
 of the consolidated financial statements, including the
 disclosures, and whether the consolidated financial
 statements represent the underlying transactions and
 events in a manner that achieves fair presentation.
- Obtain sufficient appropriate audit evidence regarding the financial information of the entities or business activities within the Group to express an opinion on the consolidated financial statements. We are responsible for the direction, supervision and performance of the group audit. We remain solely responsible for our audit opinion.

We communicate with the Audit Committee regarding, among other matters, the planned scope and timing of the audit and significant audit findings, including any significant deficiencies in internal control that we identify during our audit.

We also provide the Audit Committee with a statement that we have complied with relevant ethical requirements regarding independence and communicate with them all relationships and other matters that may reasonably be thought to bear on our independence and, where applicable, related safeguards.

- 評價董事所採用會計政策的恰當性及作出 會計估計和相關披露的合理性。
- 對董事採用持續經營會計基礎的恰當性 作出結論。根據所獲取的審計憑證,確確 是否存在與事項或情況有關的重大經濟 性,從而可能導致對 貴集團的持續存在 性力產生重大疑慮。如果我們認為告 能力產生重大疑慮。如果我們認為告 大不確定性,則有必要在核數師報告中中 請注意綜合財務報表中的相關披露。 有關的披露不足,則修訂我們的意見 有關的披露不足,則修訂我們的意見取 得的結論是基於核數師報告日止所取 審計憑證。然而,未來事項或情況可能導 致 貴集團不能持續經營。
- 評價綜合財務報表的整體列報方式、結構 和內容,包括披露,以及綜合財務報表是 否中肯反映相關交易和事項。
- 就 貴集團內實體或業務活動的財務信息 獲取充足、適當的審計憑證,以便對綜合 財務報表發表意見。我們負責審計的方 向、監督與執行。我們為審計意見承擔全 部責任。

除其他事項外,我們與審核委員會溝通了計劃的審計範圍、時間安排及重大審計發現等,包括我們在審計中識別出內部控制的任何重大缺陷。

我們還向審核委員會提交聲明,説明我們已符合有關獨立性的相關道德要求,並與他們溝通有可能合理地被認為會影響我們獨立性的所有關係和其他事項,以及在適用的情況下,相關的防範措施。

Independent Auditor's Report 獨立核數師報告

From the matters communicated with the Audit Committee, we determine those matters that were of most significance in the audit of the consolidated financial statements of the current period and are therefore the key audit matters. We describe these matters in our auditor's report unless law or regulation precludes public disclosure about the matter or when, in extremely rare circumstances, we determine that a matter should not be communicated in our report because the adverse consequences of doing so would reasonably be expected to outweigh the public interest benefits of such communication.

從與審核委員會溝通的事項中,我們確定哪些 事項對本期間綜合財務報表的審計最為重要, 因而構成關鍵審計事項。我們在核數師報告中 描述這些事項,除非法律法規不允許公開披 這些事項,或在極端罕見的情況下,如果合理 預期在我們報告中溝通某事項造成的負面後果 超過產生的公眾利益,我們決定不應在報告中 溝通該事項。

The engagement partner on the audit resulting in this independent auditor's report is Ko Sze Man.

出具本獨立核數師報告的審計項目合夥人是高 思敏。

KPMG

Certified Public Accountants

8th Floor, Prince's Building 10 Chater Road Central, Hong Kong 29 June 2020

畢馬威會計師事務所

執業會計師

香港中環 遮打道十號 太子大廈8樓 二零二零年六月二十九日

Consolidated Statement of Comprehensive Income 綜合全面收益表

For the year ended 31 March 2020 (Expressed in Hong Kong dollars) 截至二零二零年三月三十一日止年度(以港元列示)

			2020 二零二零年	2019 二零一九年
		Note 附註	\$'000 <i>エ</i> =	\$'000 <i>エ</i> =
Revenue	收入	PN 計主 4	千元 864,017	千元 830,305
Other income	其他收益	5	239,503	212,440
Other net loss	其他虧損淨額	6	(20,270)	(4,684)
			1,083,250	1,038,061
Staff costs	員工成本	7(b)	(127,472)	(136,333)
Amortisation and depreciation	攤銷及折舊	7()	(89,635)	(18,839)
Other operating expenses	其他經營開支	7(c)	(199,054)	(243,104)
Profit from operations	經營溢利		667,089	639,785
Finance costs	財務成本	7(a)	(138,178)	(140,600)
Profit before taxation	除税前溢利	7	528,911	499,185
Income tax	所得税	8	(57,933)	(58,257)
Profit for the year	年內溢利		470,978	440,928
Other comprehensive income for the year:	年內其他全面收益:			
Items that may be reclassified subsequently to profit or loss — Exchange reserve	其後可能重新分類至 損益的項目 - 滙兑儲備		233	250
Total comprehensive income	權益股東應佔年內全面			
attributable to equity shareholders for the year	收益總額		471,211	441,178
	 每股盈利		4/1,211	441,170
Earnings per share	写 灰 笽 শ			
Basic (cents)	基本(仙)	11	27.75	25.98
Diluted (cents)	攤薄(仙)	11	27.75	25.98

The notes on pages 128 to 223 form part of these financial statements. Details of dividends declared for the year are set out in note 26(b).

第128至223頁之附註構成此等財務報表其中部分。年內宣派股息之詳情載於附註26(b)。

Note: The Group has initially applied HKFRS 16, Leases, at 1 April 2019 using the modified retrospective approach. Under this approach, the comparative information is not restated. See note 3.

附註:本集團已於二零一九年四月一日使用經修改 追溯法初始應用香港財務報告準則第16號「租 賃」。根據該方法,比較資料未經重述。見附 註3。

Consolidated Statement of Financial Position 綜合財務狀況表

At 31 March 2020 (Expressed in Hong Kong dollars) 於二零二零年三月三十一日(以港元列示)

		Note 附註	2020 二零二零年 \$'000 千元	2019 二零一九年 \$'000 千元
Non-current assets	非流動資產			
Property, plant and equipment	物業、廠房及設備	13	159,826	48,338
Intangible assets	無形資產	14	5,783	6,283
Deferred tax assets	遞延税項資產	25(b)	122	84
Other receivables, deposits and	其他應收款項、按金及			
prepayments	預付款項	17	16,944	21,109
Other non-current assets	其他非流動資產	15	77,715	50,084
Total non-current assets	非流動資產總值		260,390	125,898
Current assets	流動資產			
Accounts receivable	應收賬款	16	5,644,787	7,276,782
Other receivables, deposits and	其他應收款項、按金及		. ,	
prepayments	預付款項	17	26,441	26,840
Financial assets at fair value through	按公平值計入損益之			
profit or loss	金融資產		48,539	8,745
Tax recoverable	可退回税項	25(a)	1,321	11,822
Cash and cash equivalents	現金及現金等價物	18(a)	477,657	401,254
Total current assets	流動資產總值		6,198,745	7,725,443
Current liabilities	流動負債			
Accounts payable	應付賬款	20	1,301,268	1,226,209
Accrued expenses and other payables	應計開支及其他應付款項	21	65,071	53,747
Amount due to a related company	應付一間關連公司款項	30(c)(iv)	200,136	200,076
Bank loans	銀行貸款	22	2,858,789	3,445,515
Lease liabilities	租賃負債	23	59,845	_
Current taxation	即期税項	25(a)	5,378	2,487
Total current liabilities	流動負債總額		4,490,487	4,928,034
Net current assets	流動資產淨值		1,708,258	2,797,409
Total assets less current liabilities	資產總值減流動負債		1,968,648	2,923,307
Non-current liabilities	非流動負債 非流動負債			
Accrued expenses and other payables	應計開支及其他應付款項	21	7,238	_
Lease liabilities	租賃負債	23	59,104	_
Deferred tax liabilities	遞延税項負債	25(b)	_	17
Total non-current liabilities	非流動負債總額		66,342	17
NET ASSETS	資產淨值		1,902,306	2,923,290

Consolidated Statement of Financial Position 綜合財務狀況表

At 31 March 2020 (Expressed in Hong Kong dollars) 於二零二零年三月三十一日(以港元列示)

		Note 附註	2020 二零二零年 \$'000 千元	2019 二零一九年 \$'000 千元
EQUITY	權益			
Share capital Share premium Exchange reserve Merger reserve Retained profits	股本 股份溢價 滙兑儲備 合併儲備 保留溢利	26 26 26 26 26	509,189 738,020 498 (20,000) 674,599	509,189 738,020 265 (20,000) 1,695,816
TOTAL EQUITY	權益總值		1,902,306	2,923,290

Approved and authorised for issue by the board of directors on 29 June 2020.

經董事會於二零二零年六月二十九日批准並授 權刊發。

Directors 董事

Yip Mow Lum 葉茂林 Hui Yik Bun 許繹彬

The notes on pages 128 to 223 form part of these financial statements.

第128至223頁之附註構成此等財務報表其中部分。

Note: The Group has initially applied HKFRS 16, Leases, at 1 April 2019 using the modified retrospective approach. Under this approach, the comparative information is not restated. See note 3.

附註: 本集團已於二零一九年四月一日使用經修改 追溯法初始應用香港財務報告準則第16號「租 賃」。根據該方法,比較資料未經重述。見附 註3。

Consolidated Statement of Changes in Equity 綜合權益變動表

For the year ended 31 March 2020 (Expressed in Hong Kong dollars) 截至二零二零年三月三十一日止年度(以港元列示)

			Share capital	Share premium	Exchange reserve	Investment revaluation reserve 投資重估	Merger reserve	Share option reserve	Retained profits	Total equity
		Note	股本 \$'000	股份溢價 \$'000	滙兑儲備 \$'000	儲備 \$'000	\$'000	購股權儲備 \$'000	保留溢利 \$'000	權益總值 \$'000
		附註	千元	千元	千元	千元	千元	千元	千元	千元
At 1 April 2018	於二零一八年四月一日		509,189	738,020	15	3,977	(20,000)	7,399	1,398,362	2,636,962
First adoption of HKFRS 9	首次採用香港財務報告 準則第9號		_	_	_	(3,977)	_	-	3,581	(396)
Adjusted balance at 1 April 2018	於二零一八年四月一日 調整後之結餘		509,189	738,020	15	_	(20,000)	7,399	1,401,943	2,636,566
Changes in equity for the year ended 31 March 2019:	·截至二零一九年 三月三十一日止 年度之權益變動:									
Profit for the year Other comprehensive income	年內溢利 其他全面收益		-	-	_ 250	-	-	_	440,928	440,928 250
Total comprehensive income for the year	年內全面收益總額		_		250	_	_	_	440,928	441,178
Dividend paid during the year Transfer of reserve upon lapse of		26(b)	_	_	-	_	_	- (7.000)	(154,454)	(154,454)
share options	儲備							(7,399)	7,399	
At 31 March 2019	於二零一九年 三月三十一日		509,189	738,020	265	-	(20,000)	-	1,695,816	2,923,290
At 1 April 2019	於二零一九年四月一日		509,189	738,020	265	-	(20,000)	-	1,695,816	2,923,290
First adoption of HKFRS 16	首次採用香港財務報告 準則第16號		_	_	_	_	_	_	(1,969)	(1,969)
Adjusted balance at 1 April 2019	於二零一九年四月一日 調整後之結餘		509,189	738,020	265	-	(20,000)	-	1,693,847	2,921,321
Changes in equity for the year ended 31 March 2020:	· 截至二零二零年 三月三十一日止 年度之權益變動:									
Profit for the year Other comprehensive income	年內溢利 其他全面收益		-	-	_ 233	-	-	-	470,978 —	470,978 233
Total comprehensive income for the year	年內全面收益總額		_	_	233	_	_	-	470,978	471,211
Dividend paid during the year	年內派付的股息	26(b)	_	_	_	_	_	_	(1,490,226)	(1,490,226)
At 31 March 2020	於二零二零年 三月三十一日		509,189	738,020	498	_	(20,000)	_	674,599	1,902,306

The notes on pages 128 to 223 form part of these financial statements.

第128至223頁之附註構成此等財務報表其中部分。

Note: The Group has initially applied HKFRS 16, Leases, at 1 April 2019 using the modified retrospective approach. Under this approach, the comparative information is not restated. See note 3.

附註:本集團已於二零一九年四月一日使用經修改 追溯法初始應用香港財務報告準則第16號「租 賃」。根據該方法,比較資料未經重述。見附 註3。

Consolidated Cash Flow Statement 綜合現金流量表

For the year ended 31 March 2020 (Expressed in Hong Kong dollars) 截至二零二零年三月三十一日止年度(以港元列示)

		Note 附註	2020 二零二零年 \$'000 千元	2019 二零一九年 \$'000 千元
Operating activities	經營活動			
Cash generated from operations Hong Kong Profits Tax paid	經營業務所得現金 已付香港利得税	18(b)	2,297,392 (44,596)	4,645,560 (107,389)
Net cash generated from operating	經營活動所得現金淨額			
activities			2,252,796	4,538,171
Investing activities Purchase of intangible assets Purchase of financial assets at fair value	投資活動 購買無形資產 購買按公平值計入損益之金		_	(5,600)
through profit or loss Proceeds from disposal of financial assets	融資產出售按公平值計入損益之金		(108,317)	(94,311)
at fair value through profit or loss Proceeds from disposal of property,	融資產所得款項 出售物業、廠房及設備		66,452	141,951
plant and equipment Proceeds from redemption of intangible	所得款項 贖回無形資產所得款項		-	103
assets Payment for purchase of property,	購買物業、廠房及		_	600
plant and equipment	設備付款		(4,936)	(36,375)
Dividend received	已收股息		214	1,632
Interest received	已收利息		167,326	141,944
Net cash generated from investing	投資活動所得現金淨額			
activities			120,739	149,944

Consolidated Cash Flow Statement 綜合現金流量表

For the year ended 31 March 2020 (Expressed in Hong Kong dollars) 截至二零二零年三月三十一日止年度(以港元列示)

		Note 附註	2020 二零二零年 \$'000 千元	2019 二零一九年 \$'000 千元
Financing activities	融資活動	113 14-22		1,75
Capital element of lease rentals paid Interest element of lease rentals paid Repayment of bank loans Proceeds from amount due to a related company	已付租賃租金之資本部分 已付租賃租金之利息部分 銀行貸款還款 應付一間關連公司所得 款項		(70,244) (3,838) (582,204)	
Dividend paid Interest paid	已付股息 已付利息		(1,490,226) (134,340)	(154,454) (140,600)
Net cash used in financing activities			(2,280,792)	(4,800,272)
Net increase/(decrease) in cash and cash equivalents	現金及現金等價物增加/(減少)淨額		92,743	(112,157)
Cash and cash equivalents at 1 April	於四月一日之現金及 現金等價物		401,254	511,887
Effect of foreign exchange rates changes	滙率變動之影響		(16,340)	1,524
Cash and cash equivalents at 31 March	於三月三十一日之現金及 現金等價物	18(a)	477,657	401,254

The notes on pages 128 to 223 form part of these financial statements.

Note: The Group has initially applied HKFRS 16, Leases, at 1 April 2019 using the modified retrospective approach. Under this approach, the comparative information is not restated. See note 3.

第128至223頁之附註構成此等財務報表其中部分。

附註:本集團已於二零一九年四月一日使用經修改 追溯法初始應用香港財務報告準則第16號「租 賃」。根據該方法,比較資料未經重述。見附 註3。

(Expressed in Hong Kong dollars unless otherwise indicated) (除另有指明外,以港元列示)

1 GENERAL INFORMATION

Bright Smart Securities & Commodities Group Limited ("the Company") was incorporated in the Cayman Islands on 4 August 2009 as an exempted company with limited liability under the Companies Law, Cap 22 (Law 3 of 1961, as consolidated and revised) of the Cayman Islands. The registered office of the Company is P.O. Box 31119 Grand Pavilion, Hibiscus Way, 802 West Bay Road, Grand Cayman, KY1-1205, Cayman Islands. The consolidated financial statements for the year ended 31 March 2020 comprise the Company and its subsidiaries (together referred to as the "Group").

The principal activity of the Company is investment holding. The principal activities and other particulars of its subsidiaries are set out in note 19 to the financial statements.

2 SIGNIFICANT ACCOUNTING POLICIES

(a) Statement of compliance

These financial statements have been prepared in accordance with all applicable Hong Kong Financial Reporting Standards ("HKFRSs"), which collective term includes all applicable individual HKFRSs, Hong Kong Accounting Standards ("HKASs") and Interpretations issued by the Hong Kong Institute of Certified Public Accountants ("HKICPA"), and accounting principles generally accepted in Hong Kong and the disclosure requirements of the Hong Kong Companies Ordinance. These financial statements also comply with the applicable disclosure provisions of the Rules Governing the Listing of Securities on The Stock Exchange of Hong Kong Limited. Significant accounting policies adopted by the Group are disclosed below.

1 一般資料

耀才證券金融集團有限公司(「本公司」)於二零零九年八月四日根據開曼群島法例第22章公司法(一九六一年第三法例,經綜合及修訂)在開曼群島註冊成立為獲豁免有限公司。本公司之註冊辦事處為P.O. Box 31119 Grand Pavilion, Hibiscus Way,802 West Bay Road, Grand Cayman, KY1-1205, Cayman Islands。截至二零二零年三月三十一日止年度之綜合財務報表涵蓋本公司及其附屬公司(統稱「本集團」)。

本公司之主要業務為投資控股。其附屬公司之主要業務及其他詳情載於財務報表附註19。

2 主要會計政策

(a) 合規聲明

本財務報表乃按照香港會計師公會 頒佈之所有適用《香港財務報告準則》 (此統稱包括所有適用之個別《香港財務報告準則》、《香港會計準則》及香港公認會計原則以及香港《設 司條例》之披露規定編製。本財務公司條例》之披露規定編製。本財務公司表亦符合《香港聯合交易所有限公。本 證券上市規則》之適用披露條文。本集團採納之主要會計政策概要於下文披露。

(Expressed in Hong Kong dollars unless otherwise indicated) (除另有指明外,以港元列示)

2 SIGNIFICANT ACCOUNTING POLICIES

(Continued)

(a) Statement of compliance (Continued)

The HKICPA has issued certain new and revised HKFRSs that are first effective or available for early adoption for the current accounting period of the Group. Note 3 provides information on any changes in accounting policies resulting from initial application of these developments to the extent that they are relevant to the Group for the current and prior accounting periods reflected in these financial statements.

(b) Basis of preparation of the financial statements

The measurement basis used in the preparation of the financial statements is the historical cost basis, except that certain financial instruments are stated at their fair value in accordance with the accounting policy set out below.

The preparation of financial statements in conformity with HKFRSs require management to make judgements, estimates and assumptions that affect the application of policies and reported amounts of assets, liabilities, income and expenses. The estimates and associated assumptions are based on historical experience and various other factors that are believed to be reasonable under the circumstances, the results of which form the basis of making the judgements about carrying values of assets and liabilities that are not readily apparent from other sources. Actual results may differ from these estimates.

The estimates and underlying assumptions are reviewed on an ongoing basis. Revisions to accounting estimates are recognised in the year in which the estimate is revised if the revision affects only that year, or in the year of the revision and future years if the revision affects both current and future years.

2 主要會計政策(續)

(a) 合規聲明(續)

香港會計師公會已頒佈於本集團當前會計期間首次生效或可供提早採用之若干新訂及經修訂香港財務報告準則。初始應用與本財務報表內反映之本集團當前及過往會計期間有關之發展導致會計政策改變,有關資料載於附註3。

(b) 財務報表編製基準

除若干金融工具按照下文所載之會 計政策按公平值列賬外,編製財務 報表時使用之計量基準為歷史成本 法。

此等估計及相關假設會持續檢討。會計估計之修訂如僅影響作出修訂之年度,則在該年度確認;有關修訂如同時影響當前及未來年度,則會在作出該修訂年度及未來年度確認。

(Expressed in Hong Kong dollars unless otherwise indicated) (除另有指明外,以港元列示)

2 SIGNIFICANT ACCOUNTING POLICIES

(Continued)

(c) Basis of consolidation

(i) Subsidiaries

Subsidiaries are entities controlled by the Group. The Group controls an entity when it is exposed, or has rights, to variable returns from its involvement with the entity and has the ability to affect those returns through its power over the entity. When assessing whether the Group has power, only substantive rights (held by the Group and other parties) are considered.

An investment in a subsidiary is consolidated into the consolidated financial statements from the date that control commences until the date that control ceases. Intra-group balances and transactions and any unrealised profits arising from intra-group transactions are eliminated in full in preparing the consolidated financial statements. Unrealised losses resulting from intra-group transactions are eliminated in the same way as unrealised gains but only to the extent that there is no evidence of impairment.

In the Company's statement of financial position, an investment in a subsidiary is stated at cost less impairment losses (see note 2(h)(i)) unless the investment is classified as held for sale.

2 主要會計政策(續)

(c) 綜合賬目基準

(i) 附屬公司

附屬公司指受本集團控制之實體。當本集團因參與實體之之營運而承受或享有其可變回報,並有能力透過其實體之權力變之權力,則本集團對實體有控制權。當評估本集團是在擁有權力時,僅考慮實質力。

除非投資分類為可供出售,否則於本公司之財務狀況表內,於附屬公司之投資乃按成本減減值虧損列賬(見附註2(h)(i))。

(Expressed in Hong Kong dollars unless otherwise indicated) (除另有指明外,以港元列示)

2 SIGNIFICANT ACCOUNTING POLICIES

2 主要會計政策(續)

(Continued)

(c) Basis of consolidation (Continued)

(ii) Business combinations involving entities under common control

The consolidated financial statements incorporate the financial statements of the combining entities or businesses as if they had been combined from the date when the combining entities or business first came under the control of the controlling parties.

The net assets of the combining entities or business are recognised at the carrying values prior to the common control combination.

The consolidated financial statements include the results of each of the combining entities or business from the earliest date presented or since the date when combining entities or business first came under the control of the controlling parties, where this is a shorter period, regardless of the date of the common control combination.

The comparative amounts in the consolidated financial statements are presented as if the entities or businesses had been combined at the previous reporting date or when they first came under control of the controlling parties, whichever is shorter.

(c) 綜合賬目基準(續)

(ii) 涉及共同控制實體之業務合併

綜合財務報表包含合併實體或 業務之財務報表,猶如該等實 體或業務自控制方首次控制合 併實體或業務當日起經已合併。

合併實體或業務之資產淨值 於共同控制合併前以賬面值確 認。

綜合財務報表包括各合併實體 或業務自呈列最早日期起,或 自控制方首次控制合併實體或 業務當日起(不論共同控制合併 之日期)之較短期間之業績。

綜合財務報表呈列之比較金額 按猶如實體或業務於上一個報 告日期或首次受控制方控制時 (以較短者為準)經已合併之基 準呈列。

(Expressed in Hong Kong dollars unless otherwise indicated) (除另有指明外,以港元列示)

2 SIGNIFICANT ACCOUNTING POLICIES

2 主要會計政策(續)

(Continued)

(d) Property, plant and equipment

Property, plant and equipment are stated in the consolidated statement of financial position at cost less accumulated depreciation and impairment losses (see note 2(h)(ii)).

Gains or losses arising from the retirement or disposal of an item of property, plant and equipment are determined as the difference between the net disposal proceeds and the carrying amount of the item and are recognised in profit or loss on the date of retirement or disposal.

Depreciation is calculated to write off the cost of items of property, plant and equipment, less their estimated residual value, if any, using the straight-line method over their estimated useful lives as follows:

-	Properties leased for own use	Over the
		Lease term

Shorter of the

unexpired term of lease and 3 years

Leasehold improvements

Motor vehicles and yacht
 Office equipment
 Furniture and fixtures
 years

- Computers and software 5 years

Both the useful life of an asset and its residual value, if any, are reviewed annually.

(d) 物業、廠房及設備

物業、廠房及設備按成本減累計折舊及減值虧損(見附註2(h)(ii))於綜合財務狀況表列賬。

報廢或出售物業、廠房及設備項目所 產生之損益以該項目的出售所得款 項淨額與其賬面值之間之差額釐定, 並於報廢或出售當日在損益確認。

折舊以物業、廠房及設備項目成本減 其估計剩餘價值(如有)撇銷,並以直 線法按其預計可用年限計算如下:

- 自用租賃物業 租期內

租賃裝修 未屆滿租期及3年(以較短期 為準)

一 汽車及遊艇 5年

辦公室設備 5年

- 傢具及裝置 5年

電腦及軟件 5年

資產之可使用年限及其剩餘價值(如 有)會每年進行檢討。

(Expressed in Hong Kong dollars unless otherwise indicated) (除另有指明外,以港元列示)

2 SIGNIFICANT ACCOUNTING POLICIES

SIGNIFICANT ACCOUNTING FOLICI

Intangible assets

(Continued)

(e)

Intangible assets include club and school debentures.

The intangible assets that are acquired by the Group are stated at cost less accumulated amortisation (where the estimated useful life is finite) and impairment losses (see note 2(h)(ii)). Amortisation begins when the asset is available for use, i.e. when it is in the location and condition necessary for it to be capable of operating in the manner intended. Amortisation of intangible assets with finite useful lives is charged to profit or loss on a straight-line basis over the assets' estimated useful lives as follows:

Debentures are amortised over the unexpired term

Intangible assets are not amortised while their useful lives are assessed to be indefinite. Any conclusion that the useful life of an intangible asset is indefinite is reviewed annually to determine whether events and circumstances continue to support the indefinite useful life assessment for that asset. If they do not, the change in the useful life assessment from indefinite to finite is accounted for prospectively from the date of change and in accordance with the policy for amortisation of intangible assets with finite lives as set out above.

(f) Leased assets

At inception of a contract, the Group assesses whether the contract is, or contains, a lease. A contract is, or contains, a lease if the contract conveys the right to control the use of an identified asset for a period of time in exchange for consideration. Control is conveyed where the customer has both the right to direct the use of the identified asset and to obtain substantially all of the economic benefits from that use.

2 主要會計政策(續)

(e) 無形資產

無形資產包括會所及學校債券。

由本集團收購的無形資產按成本減累計攤銷(如估計可使用年期有限)及減值虧損(見附註2(h)(ii))列賬。攤銷於資產可供使用(即當其處於所需位置及狀況以供按指定方式營運)時開始。可使用年期有限之無形資產的攤銷是於下列資產估計可使用年期內以直線法在損益中扣除:

債券在未屆滿年期內攤銷

(f) 租賃資產

本集團於合約開始日評估合約是否屬 於或包含租賃。如果合約為換取對價 而讓渡在一段時期內使用一項可辨 認資產的控制權,則該合約屬於或包 含租賃。如果客戶有權指示可辨認資 產之使用並取得使用之絕大部分經 濟利益,即擁有控制權。

(Expressed in Hong Kong dollars unless otherwise indicated) (除另有指明外,以港元列示)

2 SIGNIFICANT ACCOUNTING POLICIES

(Continued)

(f) Leased assets (Continued)

As a lessee

(A) Policy applicable from 1 April 2019

Where the contract contains lease component(s) and non-lease component(s), the Group has elected not to separate non-lease components and accounts for each lease component and any associated non-lease components as a single lease component for all leases.

At the lease commencement date, the Group recognises a right-of-use asset and a lease liability, except for short-term leases that have a lease term of 12 months or less and leases of low-value assets which, for the Group are primarily office furniture. When the Group enters into a lease in respect of a low-value asset, the Group decides whether to capitalise the lease on a lease-by-lease basis. The lease payments associated with those leases which are not capitalised are recognised as an expense on a systematic basis over the lease term.

Where the lease is capitalised, the lease liability is initially recognised at the present value of the lease payments payable over the lease term, discounted using the interest rate implicit in the lease or, if that rate cannot be readily determined, using a relevant incremental borrowing rate. After initial recognition, the lease liability is measured at amortised cost and interest expense is calculated using the effective interest method. Variable lease payments that do not depend on an index or rate are not included in the measurement of the lease liability and hence are charged to profit or loss in the accounting period in which they are incurred.

2 主要會計政策(續)

(f) 租賃資產(續)

作為承租人

(A) 自二零一九年四月一日起適用 之政策

如果合約包含租賃部分及非租賃部分,本集團選擇不獨立呈列非租賃部分,並將所有租賃之各項租賃部分與任何相關非租賃部分入賬列作單一租賃部分。

(Expressed in Hong Kong dollars unless otherwise indicated) (除另有指明外,以港元列示)

2 SIGNIFICANT ACCOUNTING POLICIES (Continued)

(f) Leased assets (Continued)

As a lessee (Continued)

(A) Policy applicable from 1 April 2019 (Continued)

The right-of-use asset recognised when a lease is capitalised is initially measured at cost, which comprises the initial amount of the lease liability plus any lease payments made at or before the commencement date, and any initial direct costs incurred. Where applicable, the cost of the right-of-use assets also includes an estimate of costs to dismantle and remove the underlying asset or to restore the underlying asset or the site on which it is located, discounted to their present value, less any lease incentives received. The right-of-use asset is subsequently stated at cost less accumulated depreciation and impairment.

The lease liability is remeasured when there is a change in future lease payments arising from a change in an index or rate, or there is a change in the Group's estimate of the amount expected to be payable under a residual value guarantee, or there is a change arising from the reassessment of whether the Group will be reasonably certain to exercise a purchase, extension or termination option. When the lease liability is remeasured in this way, a corresponding adjustment is made to the carrying amount of the right-of-use asset, or is recorded in profit or loss if the carrying amount of the right-of-use asset has been reduced to zero.

(B) Policy applicable prior to 1 April 2019

Leases which do not transfer substantially all the risks and rewards of ownership to the Group are classified as operating leases. Where the Group has the use of assets under operating leases, payments made under the leases are charged to profit or loss in equal instalments over the accounting periods covered by the lease terms, except where an alternative basis is more representative of the pattern of benefits to be derived from the leased asset. Lease incentives received are recognised in profit or loss as an integral part of the aggregate net lease payments made. Contingent rentals are charged to profit or loss in the accounting period in which they are incurred.

2 主要會計政策(續)

(f) 租賃資產(續)

作為承租人(續)

(A) 自二零一九年四月一日起適用 之政策(續)

(B) 於二零一九年四月一日前適用 之政策

(Expressed in Hong Kong dollars unless otherwise indicated) (除另有指明外,以港元列示)

2 SIGNIFICANT ACCOUNTING POLICIES

(Continued)

(g) Financial assets and financial liabilities

Investments

Investments held by the Group are classified into one of the following measurement categories:

- amortised cost, if the investment is held for the collection of contractual cash flows which represent solely payments of principal and interest. Interest income from the investment is calculated using the effective interest method (see note 2(p)(iii)).
- fair value through other comprehensive income ("FVOCI") - recycling, if the contractual cash flows of the investment comprise solely payments of principal and interest and the investment is held within a business model whose objective is achieved by both the collection of contractual cash flows and sale. Changes in fair value are recognised in other comprehensive income, except for the recognition in profit or loss of expected credit losses, interest income (calculated using the effective interest method) and foreign exchange gains and losses. When the investment is derecognised, the amount accumulated in other comprehensive income is recycled from equity to profit or loss.
- FVPL if the investment does not meet the criteria for being measured at amortised cost or FVOCI (recycling). Changes in the fair value of the investment (including interest) are recognised in profit or loss.

2 主要會計政策(續)

(g) 金融資產及金融負債

投資

本集團持有的投資劃歸為以下計量 類別之一:

- 一 攤銷成本,如果投資僅是為了 收取僅代表本金和利息的支付 的合約現金流量而持有。投資 的利息收入採用實際利率法計 算(參閱附註2(p)(iii))。
- 如果投資不符合以攤銷成本或 按公平值計入其他全面收益(可 劃轉)的標準,則按公平值計入 損益。投資的公平值變動(包括 利息)在損益中確認。

(Expressed in Hong Kong dollars unless otherwise indicated) (除另有指明外,以港元列示)

2 SIGNIFICANT ACCOUNTING POLICIES

(Continued)

(h) Credit losses and impairment of assets

(i) Credit loss from financial instruments

The Group recognises a loss allowance for expected credit losses (ECLs) on the following items:

- financial assets measured at amortised cost (including cash and cash equivalents, trade and other receivables, insurance and reinsurance receivables, reinsurers' share of outstanding claims and loans to joint venture);
- debt securities measured at FVOCI (recycling); and
- loan commitments issued, which are not measured at FVPL.

Financial assets measured at fair value, including units in bond funds, equity securities measured at FVPL, equity securities designated at FVOCI (non — recycling) and derivative financial assets, are not subject to the ECL assessment.

Measurement of ECLs

ECLs are a probability-weighted estimate of credit losses. Credit losses are measured as the present value of all expected cash shortfalls (i.e. the difference between the cash flows due to the Group in accordance with the contract and the cash flows that the Group expects to receive).

2 主要會計政策(續)

(h) 信貸虧損及資產減值

(i) 金融工具的信貸虧損

本集團確認下列項目預期信貸 虧損的虧損撥備:

- 以攤銷成本計量的金融資產(包括現金及現金等值項目、應收賬款及其他應收款項、應收保費及分保賬款、再保險公司應佔未決賠款份額及向合營企業作出的貸款);
- 按公平值計入其他全面收益(可劃轉)的債務證券;以及
- 並非以按公平值計入損益 方式計量的已發出貸款承 諾。

以公平值計量的金融資產,包括債券基金單位、按公平值計入損益的權益證券、指定按公平值計入其他全面收益的權益證券(不可劃轉)以及衍生金融資產,均無需進行預期信貸虧損評估。

預期信貸虧損的計量

預期信貸虧損為信貸虧損之概率加權估計。信貸虧損按所有預期現金不足額之現值(即按照合約應付本集團之現金流與本集團預期收取之現金流之差額)計量。

(Expressed in Hong Kong dollars unless otherwise indicated) (除另有指明外,以港元列示)

2 SIGNIFICANT ACCOUNTING POLICIES

(Continued)

(h) Credit losses and impairment of assets (Continued)

(i) Credit loss from financial instruments (Continued)

Measurement of ECLs (Continued)

For undrawn loan commitments, expected cash shortfalls are measured as the difference between (i) the contractual cash flows that would be due to the Group if the holder of the loan commitment draws down on the loan and (ii) the cash flows that the Group expects to receive if the loan is drawn down.

The expected cash shortfalls are discounted using the following discount rates where the effect of discounting is material:

- fixed-rate financial assets, accounts receivable and other receivables: effective interest rate determined at initial recognition or an approximation thereof;
- variable-rate financial assets: current effective interest rate; and
- loan commitments: current risk-free rate adjusted for risks specific to the cash flows.

The maximum period considered when estimating ECLs is the maximum contractual period over which the Group is exposed to credit risk.

In measuring ECLs, the Group takes into account reasonable and supportable information that is available without undue cost or effort. This includes information about past events, current conditions and forecasts of future economic conditions.

2 主要會計政策(續)

(h) 信貸虧損及資產減值(續)

(i) 金融工具的信貸虧損(續)

預期信貸虧損的計量(續) 就未提取之貸款承擔而言,預 期現金不足額按(i)在貸款承擔 持有人提取貸款之情況下應付 本集團之合約現金流與(ii)在貸 款被提取之情況下本集團 收取之現金流之差額計量。

倘貼現影響重大,則預期現金 不足額乃採用以下貼現率貼現:

- 定息金融資產、應收賬款 及其他應收款項:於初始 確認時釐定之實際利率或 其近似值;
- 浮息金融資產:即期實際 利率;及
- 貸款承擔:就現金流特定 風險調整之即期無風險利 率。

估計預期信貸虧損時考慮之最 長期間為本集團面對信貸風險 之最長合約期間。

於計量預期信貸虧損時,本集團會考慮在無需付出過多成本或工序下即可獲得之合理而具理據支持的資料,包括有關過往事件、現時狀況及未來經濟狀況預測的資料。

(Expressed in Hong Kong dollars unless otherwise indicated) (除另有指明外,以港元列示)

2 SIGNIFICANT ACCOUNTING POLICIES

(Continued)

(h) Credit losses and impairment of assets (Continued)

(i) Credit loss from financial instruments (Continued)

Measurement of ECLs (Continued)
ECLs are measured on either of the following bases:

- 12-month ECLs: these are losses that are expected to result from possible default events within the 12 months after the reporting date; and
- lifetime ECLs: these are losses that are expected to result from all possible default events over the expected lives of the items to which the ECL model applies.

Loss allowances for trade receivables, lease receivables and contract assets are always measured at an amount equal to lifetime ECLs. ECLs on these financial assets are estimated using a provision matrix based on the Group's historical credit loss experience, adjusted for factors that are specific to the debtors and an assessment of both the current and forecast general economic conditions at the reporting date.

2 主要會計政策(續)

(h) 信貸虧損及資產減值(續)

(i) 金融工具的信貸虧損(續)

預期信貸虧損的計量(續) 預期信貸虧損採用以下基準計 量:

- 12個月預期信貸虧損:指 預期因報告日期後12個月 內可能發生之違約事件而 導致之虧損;及
- 全期預期信貸虧損:指因應用預期信貸虧損模型之項目之預期年期內所有可能違約事件而導致之虧損。

(Expressed in Hong Kong dollars unless otherwise indicated) (除另有指明外,以港元列示)

2 SIGNIFICANT ACCOUNTING POLICIES

(Continued)

(h) Credit losses and impairment of assets (Continued)

(i) Credit loss from financial instruments (Continued)

Measurement of ECLs (Continued)

For all other financial instruments (including loan commitments issued), the Group recognises a loss allowance equal to 12-month ECLs unless there has been a significant increase in credit risk of the financial instrument since initial recognition, in which case the loss allowance is measured at an amount equal to lifetime ECLs.

Significant increases in credit risk

In assessing whether the credit risk of a financial instrument (including a loan commitment) has increased significantly since initial recognition, the Group compares the risk of default occurring on the financial instrument assessed at the reporting date with that assessed at the date of initial recognition. In making this reassessment, the Group considers that a default event occurs when (i) the borrower is unlikely to pay its credit obligations to the Group in full, without recourse by the Group to actions such as realising security (if any is held); or (ii) the financial asset is 90 days past due. The Group considers both quantitative and qualitative information that is reasonable and supportable, including historical experience and forward-looking information that is available without undue cost or effort.

2 主要會計政策(續)

(h) 信貸虧損及資產減值(續)

(i) 金融工具的信貸虧損(續)

預期信貸虧損的計量(續)

至於所有其他金融工具,本集團確認等同於12個月預期信貨虧損的虧損撥備,除非金融工具的信貸風險自初始確認後,則作別論。為此大虧損撥備按等同於全期預期信貸虧損的金額計量。

信貸風險大幅上升

評估金融工具(包括貸款承擔) 之信貸風險自初始確認以來有 否大幅上升時,本集團會比較 於報告日期及於初始確認日期 評估之金融工具發生違約之風 險。作出重新評估時,本集團 認為,當(i)借款人不大可能在本 集團無追索權採取變現抵押(如 持有)等行動之情況下向本集團 悉數支付其信貸債務;或(ii)金 融資產已逾期90天時,即構成 違約事件。本集團會考慮合理 且具理據支持的定量及定性資 料,包括歷史經驗及在無需付 出過多成本或工序下即可獲得 之前瞻性資料。

(Expressed in Hong Kong dollars unless otherwise indicated) (除另有指明外,以港元列示)

2 SIGNIFICANT ACCOUNTING POLICIES

SIGNIFICANT ACCOUNTING FOLICIES

(Continued)

(h) Credit losses and impairment of assets (Continued)

(i) Credit loss from financial instruments (Continued)

Significant increases in credit risk (Continued) In particular, the following information is taken into account when assessing whether credit risk has increased significantly since initial recognition:

- failure to make payments of principal or interest on their contractually due dates;
- an actual or expected significant deterioration in a financial instrument's external or internal credit rating (if available);
- an actual or expected significant deterioration in the operating results of the debtor; and
- existing or forecast changes in the technological, market, economic or legal environment that have a significant adverse effect on the debtor's ability to meet its obligation to the Group.

2 主要會計政策(續)

(h) 信貸虧損及資產減值(續)

(i) 金融工具的信貸虧損(續)

信貸風險大幅上升(續) 具體而言,評估信貸風險自初 始確認以來有否大幅上升時會 考慮以下資料:

- 未能按合約到期日支付本 金或利息;
- 一 金融工具外部或內部信貸 評級(如有)之實際或預期 顯著倒退;
- 債務人經營業績之實際或 預期顯著倒退;及
- 科技、市場、經濟或法律環境之現時或預測變動對債務人履行其對本集團責任之能力構成重大不利影響。

(Expressed in Hong Kong dollars unless otherwise indicated) (除另有指明外,以港元列示)

2 SIGNIFICANT ACCOUNTING POLICIES

(Continued)

(h) Credit losses and impairment of assets (Continued)

(i) Credit loss from financial instruments (Continued)

Significant increases in credit risk (Continued)
For loan commitments, the date of initial recognition for the purpose of assessing ECLs is considered to be the date that the Group becomes a party to the irrevocable commitment. In assessing whether there has been a significant increase in credit risk since initial recognition of a loan commitment, the Group considers changes in the risk of default occurring on the loan to which the loan commitment relates.

Depending on the nature of the financial instruments, the assessment of a significant increase in credit risk is performed on either an individual basis or a collective basis. When the assessment is performed on a collective basis, the financial instruments are grouped based on shared credit risk characteristics, such as past due status and credit risk ratings.

ECLs are remeasured at each reporting date to reflect changes in the financial instrument's credit risk since initial recognition. Any change in the ECL amount is recognised as an impairment gain or loss in profit or loss. The Group recognises an impairment gain or loss for all financial instruments with a corresponding adjustment to their carrying amount through a loss allowance account, except for investments in debt securities that are measured at FVOCI (recycling), for which the loss allowance is recognised in other comprehensive income and accumulated in the fair value reserve (recycling).

2 主要會計政策(續)

(h) 信貸虧損及資產減值(續)

(i) 金融工具的信貸虧損(續)

取決於金融工具之性質,對信貸風險大幅上升之評估乃按個別基準或共同基準進行。當按共同基準進行評估時,金融工具乃按共同信貸風險特徵(如逾期狀況及信貸風險評級)分組。

(Expressed in Hong Kong dollars unless otherwise indicated) (除另有指明外,以港元列示)

2 SIGNIFICANT ACCOUNTING POLICIES

(Continued)

(h) Credit losses and impairment of assets (Continued)

(i) Credit loss from financial instruments (Continued)

Basis of calculation of interest income on creditimpaired financial assets

Interest income recognised in accordance with note 2(p)(iii) is calculated based on the gross carrying amount of the financial asset unless the financial asset is credit-impaired, in which case interest income is calculated based on the amortised cost (i.e. the gross carrying amount less loss allowance) of the financial asset.

At each reporting date, the Group assesses whether a financial asset is credit-impaired. A financial asset is credit-impaired when one or more events that have a detrimental impact on the estimated future cash flows of the financial asset have occurred.

Evidence that a financial asset is credit-impaired includes the following observable events:

- significant financial difficulties of the debtor;
- a breach of contract, such as a default or delinquency in interest or principal payments;
- it becoming probable that the borrower will enter into bankruptcy or other financial reorganisation;

2 主要會計政策(續)

(h) 信貸虧損及資產減值(續)

(i) 金融工具的信貸虧損(續)

計算信貸減值金融資產利息收 入之基準

根據附註2(p)(iii) 確認的利息收入基於金融資產之總賬面值計算,除非該金融資產出現信貸減值,在此情況下,利息收入基於金融資產之攤銷成本(即總賬面值減虧損撥備)計算。

於各報告日期,本集團會評估 金融資產是否出現信貸減值。 當發生一項或多項對金融資產 估計未來現金流構成不利影響 之事件時,金融資產即出現信 貸減值。

金融資產出現信貸減值之證據 包括以下可觀察事件:

- 債務人出現重大財務困 難;
- 違約行為,如拖欠或未能 償還利息或本金;
- 一 借款人有可能破產或進行 其他財務重組;

(Expressed in Hong Kong dollars unless otherwise indicated) (除另有指明外,以港元列示)

(Continued)

(Continued)

2 SIGNIFICANT ACCOUNTING POLICIES

SIGNIFICANT ACCOUNTING FOR

(h) Credit losses and impairment of assets

(i) Credit loss from financial instruments (Continued)

Basis of calculation of interest income on creditimpaired financial assets (Continued)

- significant changes in the technological, market, economic or legal environment that have an adverse effect on the debtor; or
- the disappearance of an active market for a security because of financial difficulties of the issuer.

Write-off policy

The gross carrying amount of a financial asset is written off (either partially or in full) to the extent that there is no realistic prospect of recovery. This is generally the case when the Group determines that the debtor does not have assets or sources of income that could generate sufficient cash flows to repay the amounts subject to the write-off.

Subsequent recoveries of an asset that was previously written off are recognised as a reversal of impairment in profit or loss in the period in which the recovery occurs.

2 主要會計政策(續)

(h) 信貸虧損及資產減值(續)

(i) 金融工具的信貸虧損(續)

計算信貸減值金融資產利息收 入之基準(續)

- 科技、市場、經濟或法律 環境出現重大變動而對債 務人造成不利影響;或
- 證券因發行人出現財務困 難而失去活躍市場。

撇銷政策

金融資產之總賬面值如無實際可能收回,則部分或全數撇銷, 一般情況為本集團釐定債務人 並無可產生足夠現金流償還須 撇銷金額之資產或收入來源之 時。

其後收回過往已撇銷資產之金 額於發生收回之期間在損益確 認為減值撥回。

(Expressed in Hong Kong dollars unless otherwise indicated) (除另有指明外,以港元列示)

2 SIGNIFICANT ACCOUNTING POLICIES

(Continued)

(h) Credit losses and impairment of assets (Continued)

(ii) Impairment of other assets

Internal and external sources of information are reviewed at each reporting date to identify indications that the following assets may be impaired or an impairment loss previously recognised no longer exists or may have decreased.

- property, plant and equipment, including right-of-use assets; and
- intangible assets

If any such indication exists, the asset's recoverable amount is estimated.

Calculation of recoverable amount

The recoverable amount of an asset is the greater of its fair value less costs to sell and value in use. In assessing value in use, the estimated future cash flows are discounted to their present value using a pre-tax discount rate that reflects current market assessments of time value of money and the risks specific to the asset. Where an asset does not generate cash inflows largely independent of those from other assets, the recoverable amount is determined for the smallest group of assets that generates cash inflows independently (i.e. a cash-generating unit).

2 主要會計政策(續)

(h) 信貸虧損及資產減值(續)

(ii) 其他資產減值

源自內部及外部之資料乃於各報告日期審閱,以識別下列資產可能出現減值或過往確認之減值虧損不再存在或可能已減少之跡象。

- 物業、廠房及設備,包括 使用權資產;及
- 無形資產

倘存在任何該跡象,則會估計 資產之可收回金額。

一 計算可收回金額

資平值使金價時貼產並生流現回產產值兩用流值市現生非者入金產之減者價量及場至現獨,之產額可以為有價量及場至現獨,之產額回成高,反特之值入其獨一位回成高,反特之值入其獨一位回於未幣險貼資程產生資定其用評來時之現產度所現值建立組釐。

(Expressed in Hong Kong dollars unless otherwise indicated) (除另有指明外,以港元列示)

2 SIGNIFICANT ACCOUNTING POLICIES

(Continued)

(h) Credit losses and impairment of assets (Continued)

(ii) Impairment of other assets (Continued)

Recognition of impairment losses

An impairment loss is recognised in profit or loss if the carrying amount of an asset, or the cash-generating unit to which it belongs, exceeds its recoverable amount. Impairment losses recognised in respect of cash-generating units are allocated to reduce the carrying amount of the assets in the unit (or group of units) on a pro rata basis, except that the carrying value of an asset will not be reduced below its individual fair value less costs to sell, or value in use, if determinable.

Reversals of impairment losses

An impairment loss is reversed if there has been a favourable change in the estimates used to determine the recoverable amount. A reversal of impairment loss is limited to the asset's carrying amount that would have been determined had no impairment loss been recognised in prior periods. Reversals of impairment losses are credited to profit or loss in the period in which the reversals are recognised.

(i) Account and other receivables

A receivable is recognised when the group has an unconditional right to receive consideration. A right to receive consideration is unconditional if only the passage of time is required before payment of that consideration is due. If revenue has been recognised before the group has an unconditional right to receive consideration, the amount is presented as a contract asset.

2 主要會計政策(續)

(h) 信貸虧損及資產減值(續)

(ii) 其他資產減值(續)

一確認減值虧損

一 撥回減值虧損

(i) 應收賬款及其他應收款項

應收款項於集團擁有收取代價之無條件權利時確認。僅代價到期支付前只須待時間流逝,收取代價之權利即屬無條件。倘收入於集團擁有收取代價的無條件權利前已確認,則該款項呈報為合約資產。

(Expressed in Hong Kong dollars unless otherwise indicated) (除另有指明外,以港元列示)

2 SIGNIFICANT ACCOUNTING POLICIES

(Continued)

(i) Account and other receivables (Continued)

Except for accounts receivable arising from cash clients, margin clients and subscriptions of new shares in IPO which are stated at financial assets measured at FVPL; receivables are stated at amortised cost using the effective interest method less allowance for credit losses (see note 2(h)(i)).

(j) Accounts payable and other payables

Accounts payable and other payables are initially recognised at fair value and thereafter stated at amortised cost unless the effect of discounting would be immaterial, in which case they are stated at cost.

(k) Interest-bearing borrowings

Interest-bearing borrowings are recognised initially at fair value less attributable transaction costs. Subsequent to initial recognition, interest-bearing borrowings are stated at amortised cost with any difference between the amount initially recognised and redemption value being recognised in profit or loss over the period of the borrowings, together with any interest and fees payable, using the effective interest method.

(l) Cash and cash equivalents

Cash and cash equivalents comprise cash at bank and on hand, and demand deposits with banks. Bank overdrafts that are repayable on demand and form an integral part of the Group's cash management are also included as a component of cash and cash equivalents for the purpose of the consolidated cash flow statement. Cash and cash equivalents are assessed for expected credit losses (ECL) in accordance with the policy set out in note 2(h)(i).

2 主要會計政策(續)

(i) 應收賬款及其他應收款項(續)

除以按公平值計入損益之方式計量 之金融資產列賬之現金客戶、孖展客 戶及認購首次公開發售新股之應收 賬款外:應收款項使用實際利息法按 攤銷成本扣除信貸虧損撥備(見附註 2(h)(i))列賬。

(j) 應付賬款及其他應付款項

應付賬款及其他應付款項初始按公平值確認,其後則按攤銷成本列賬,惟倘若貼現影響並不重大,則按成本列賬。

(k) 計息借貸

計息借貸初始以公平值減應佔交易成本確認。在初始確認後,計息借貸按攤銷成本列賬,而初始確認金額與贖回價值之間之任何差額連同任何應付利息及費用在借貸期間以實際利率法在損益確認。

(1) 現金及現金等價物

現金及現金等價物包括銀行及手頭 現金,以及活期銀行存款。即時償 還及構成本集團現金管理的重要組 成部分的銀行透支,亦因綜合現金 量表而包括成為現金及現金等價物 之一部分。現金及現金等價物照 附註2(h)(i)所載政策進行預期信貸虧 損評估。

(Expressed in Hong Kong dollars unless otherwise indicated) (除另有指明外,以港元列示)

2 SIGNIFICANT ACCOUNTING POLICIES

2 主要會計政策(續)

(Continued)

(m) Employee benefits

- (i) Salaries, annual bonuses, paid annual leave, contributions to defined contribution retirement plans and the cost of non-monetary benefits are accrued in the year in which the associated services are rendered by employees.
- (ii) Contributions to Mandatory Provident Funds as required under the Hong Kong Mandatory Provident Fund Schemes Ordinance are recognised as an expense in profit or loss as incurred.
- The fair value of share options granted to employees is recognised as an employee cost with a corresponding increase in a share option reserve within equity. The fair value is measured at the grant date using the Black-Scholes model, taking into account the terms and conditions upon which the options were granted. Where the employees have to meet vesting conditions before becoming unconditionally entitled to the options, the total estimated fair value of the options is spread over the vesting period, taking into account the probability that the options will vest.

Where the Company enters into equity-settled share-based payment arrangements involving employees of subsidiaries, the cost is recognised in "Investment in subsidiaries" and credited to the "Share option reserve" over the vesting period. The equity amount is recognised in the capital reserve until either the option is exercised (when it is included in the amount recognised in share capital for the shares issued) or the vested option expires (when it is released directly to retained profits).

(m) 僱員福利

- (i) 薪金、年終花紅、有薪年假、 向定額供款退休計劃作出之供 款及非貨幣福利成本於僱員提 供相關服務之年度計算。
- (ii) 根據香港《強制性公積金計劃條例》規定向強制性公積金作出之 供款於產生時在損益確認為開 支。

倘本公司訂立之權益結算以股份本公司訂立之權益結算以股份為基礎之付款安排涉及歸別內在「於附屬公司之投資」內在「於附屬公司之投儲備」於附屬公司之投儲備之。,並撥入「購股權儲內於資本儲備之。,發至至時股權獲行使(計入就額)公歸屬權已屆滿(直接撥入保留溢利)。

(Expressed in Hong Kong dollars unless otherwise indicated) (除另有指明外,以港元列示)

2 SIGNIFICANT ACCOUNTING POLICIES

2 主要會計政策(續)

(Continued)

(n) Income tax

Income tax for the year comprises current tax and movements in deferred tax assets and liabilities. Current tax and movements in deferred tax assets and liabilities are recognised in profit or loss except to the extent that they relate to items recognised in other comprehensive income or directly in equity, in which case the relevant amounts of tax are recognised in other comprehensive income or directly in equity, respectively.

Current tax is the expected tax payable on the taxable income for the year, using tax rates enacted or substantively enacted at the reporting date, and any adjustment to tax payable in respect of previous years.

Deferred tax assets and liabilities arise from deductible and taxable temporary differences respectively, being the differences between the carrying amounts of assets and liabilities for financial reporting purposes and their tax bases. Deferred tax assets also arise from unused tax losses and unused tax credits.

(n) 所得税

本年度之所得税包括即期税項及遞延税項資產與負債變動。即期税項及遞延税項資產與負債變動在損益確認,惟涉及於其他全面收益或直接於權益確認之項目,其相關稅款稅 別在其他全面收益或直接於權益確認。

即期税項指就本年度應課税收入採用於報告日期已頒佈或實質頒佈之稅率計算之預期應繳稅項,以及就過往年度應繳稅項所作之任何調整。

遞延税項資產及負債分別來自可扣稅 及應課税暫時差額,即就財務申報目 的之資產及負債賬面值與其稅基之 間之差額。遞延稅項資產亦源自未 動用稅項虧損及未動用稅項抵免。

(Expressed in Hong Kong dollars unless otherwise indicated) (除另有指明外,以港元列示)

2 SIGNIFICANT ACCOUNTING POLICIES

(Continued)

(n) Income tax (Continued)

Apart from certain limited exceptions, all deferred tax liabilities, and all deferred tax assets to the extent that it is probable that future taxable profits will be available against which the asset can be utilised, are recognised. Future taxable profits that may support the recognition of deferred tax assets arising from deductible temporary differences include those that will arise from the reversal of existing taxable temporary differences, provided those differences relate to the same taxation authority and the same taxable entity, and are expected to reverse either in the same period as the expected reversal of the deductible temporary difference or in periods into which a tax loss arising from the deferred tax asset can be carried back or forward. The same criteria are adopted when determining whether existing taxable temporary differences support the recognition of deferred tax assets arising from unused tax losses and credits, that is, those differences are taken into account if they relate to the same taxation authority and the same taxable entity, and are expected to reverse in a period, or periods, in which the tax loss or credit can be utilised.

The limited exceptions to recognition of deferred tax assets and liabilities are those temporary differences arising from goodwill not deductible for tax purposes, the initial recognition of assets or liabilities that affect neither accounting nor taxable profit (provided they are not part of a business combination), and temporary differences relating to investments in subsidiaries to the extent that, in the case of taxable differences, the Group controls the timing of the reversal and it is probable that the differences will not reverse in the foreseeable future, or in the case of deductible differences, unless it is probable that they will reverse in the future.

2 主要會計政策(續)

(n) 所得税(續)

除若干有限例外情況外,所有遞延税 項負債及遞延税項資產(僅限於有可 能用以抵銷日後應課税溢利之部分) 均予確認。可支持確認源自可扣税暫 時差額之遞延税項資產之未來應課 税溢利包括撥回現有應課税暫時差額 產生之款項,惟該等差額須與同一徵 税機關及同一應課稅實體有關,並預 期會於預料撥回可扣税暫時差額之同 一期間或遞延税項資產所產生税項 虧損可往撥回或結轉之期間內撥回。 該項準則亦適用於釐定現有應課税 暫時差額可否支持確認未動用税項 虧損及税項抵免所產生遞延税項資 產,即該等差額倘與同一徵稅機關及 同一應課税實體有關時將予以計入, 並預期於税項虧損或税項抵免可予 使用之一段期間或多段期間撥回。

確認遞延稅項資產及負債之有限例外情況包括:不可扣稅商譽產生之有限例外情況包括:不可扣稅商譽產生或的學會會議稅益利之資產或負債(不關之部分)以及與投資於附屬公司,與投資於附屬之暫時差額;如屬應課稅差可與是額為限。或與與人。

(Expressed in Hong Kong dollars unless otherwise indicated) (除另有指明外,以港元列示)

2 SIGNIFICANT ACCOUNTING POLICIES

2 主要會計政策(續)

(Continued)

(n) Income tax (Continued)

The amount of deferred tax recognised is measured based on the expected manner of realisation or settlement of the carrying amount of the assets and liabilities, using tax rates enacted or substantively enacted at the reporting date. Deferred tax assets and liabilities are not discounted.

The carrying amount of a deferred tax asset is reviewed at each reporting date and is reduced to the extent that it is no longer probable that sufficient taxable profit will be available to allow the related tax benefit to be utilised. Any such reduction is reversed to the extent that it becomes probable that sufficient taxable profits will be available.

Additional income taxes that arise from the distribution of dividends are recognised when the liability to pay the related dividends is recognised.

Current tax balances and deferred tax balances, and movements therein, are presented separately from each other and are not offset. Current tax assets are offset against current tax liabilities, and deferred tax assets against deferred tax liabilities if the Group has the legally enforceable right to set off current tax assets against current tax liabilities and the following additional conditions are met:

 in the case of current tax assets and liabilities, the Group intends either to settle on a net basis, or to realise the asset and settle the liability simultaneously; or

(n) 所得税(續)

已確認遞延税項金額按資產及負債 賬面值之預期變現或結算方式,採用報告日期已頒佈或實質頒佈之稅率計算。遞延税項資產及負債均不予貼現。

遞延稅項資產賬面值於各報告日期檢討,倘不再可能備有足夠應課稅溢 利可供動用相關稅務利益,則須削減遞延稅項資產賬面值。倘很可能 有足夠應課稅溢利,則會撥回有關減額。

派付股息所產生額外所得税乃於確 認支付相關股息之負債時確認。

即期税項結餘及遞延税項結餘以及其變動乃分開各自呈列,且不予抵銷。倘本集團有法定行使權以即期税項資產抵銷即期税項負債,且符合以下附帶條件,可以即期税項資產及遞延稅項資產分別抵銷即期税項負債及遞延税項負債:

就即期税項資產及負債而言, 本集團計劃按淨額基準結算, 或在變現資產之同時清償負債;或

(Expressed in Hong Kong dollars unless otherwise indicated) (除另有指明外,以港元列示)

2 SIGNIFICANT ACCOUNTING POLICIES

(Continued)

(n) Income tax (Continued)

- in the case of deferred tax assets and liabilities, if they relate to income taxes levied by the same taxation authority on either:
 - the same taxable entity; or
 - different taxable entities, which, in each future period in which significant amounts of deferred tax liabilities or assets are expected to be settled or recovered, intend to realise the current tax assets and settle the current tax liabilities on a net basis or realise and settle simultaneously.

(o) Provisions and contingent liabilities

Provisions are recognised for other liabilities of uncertain timing or amount when the Group has a legal or constructive obligation arising as a result of a past event, it is probable that an outflow of economic benefits will be required to settle the obligation and a reliable estimate can be made. Where the time value of money is material, provisions are stated at the present value of the expenditure expected to settle the obligation.

Where it is not probable that an outflow of economic benefits will be required, or the amount cannot be estimated reliably, the obligation is disclosed as a contingent liability, unless the probability of outflow of economic benefits is remote. Possible obligations, whose existence will only be confirmed by the occurrence or non-occurrence of one or more future events are also disclosed as contingent liabilities unless the probability of outflow of economic benefits is remote.

2 主要會計政策(續)

(n) 所得税(續)

- 就遞延税項資產及負債而言, 倘該等資產及負債與同一稅務 機關就下列任何實體徵收之所 得稅有關:
 - 同一應課税實體;或
 - 一 不同應課稅實體,而該等 實體計劃在預期有大額 遞延稅項負債或資產須予 清償或收回之各個未來期間,按淨額基準變現即期 稅項資產及清償即期稅項 負債,或同時進行變現及 清償。

(o) 撥備及或然負債

於本集團須就過往事件承擔法律或推定責任,而履行該責任很可能須流出經濟利益,且能夠作出可靠估計時,將就不確定時間或款額之其他負債確認撥備。倘貨幣時間價值重大,則按預計履行責任所需開支之現值撥備。

倘需要經濟利益流出之可能性不大, 或無法對有關款額作出可靠估計,則 會將該責任披露為或然負債,惟該等 經濟利益流出之機會極低則除外。除 非經濟利益流出之可能性極低,否則 視乎某宗或多宗未來事件是否發生 方可確定是否存在之潛在責任,亦 會披露為或然負債。

(Expressed in Hong Kong dollars unless otherwise indicated) (除另有指明外,以港元列示)

2 SIGNIFICANT ACCOUNTING POLICIES

2 主要會計政策(續)

(Continued)

(p) Revenue recognition

Revenue is recognised when control over a product or service is transferred to the customer, at the amount of promised consideration to which the Group is expected to be entitled, excluding those amounts collected on behalf of third parties. Revenue excludes value added tax or other sales taxes and is after deduction of any trade discounts.

Further details of the Group's revenue and other income recognition policies are as follows:

(i) Brokerage commission income

Brokerage commission income is recognised on a trade date basis when the relevant transactions are executed. Volume rebate to customers is recognised to the extent that it is highly probable that a significant reversal in the amount of cumulative revenue recognised will not occur when the uncertainty associated with the variable consideration is subsequently resolved. Where the customer is given rights to additional discounted or free services in the future as a result of paying brokerage commission, an appropriate amount of the brokerage commission income is deferred and recognised when those material rights are utilised by the customers or expire.

(ii) Income from bullion trading

Income from bullion trading is recognised when the related services are rendered.

(iii) Interest income

Interest income is recognised as it accrues using the effective interest method.

(iv) Handling and settlement fee income

Handling and settlement fee income are recognised when the related services are rendered.

(p) 收入確認

當對產品或服務的控制權按本集團 預期有權獲得的承諾代價數額(不包 括代表第三方收取的金額)轉移至客 戶時,本集團會確認收入。收入不包 括增值税或其他銷售税,並經扣除 任何貿易折扣。

本集團收入及其他收入確認政策的 進一步詳情如下:

(i) 經紀佣金收入

(ii) 貴金屬交易收入

貴金屬交易收入於相關服務提 供時確認。

(iii) 利息收入

利息收入按實際利率法於產生 時確認。

(iv) 手續費及結算費用收入

手續費及結算費用收入於相關 服務提供時確認。

(Expressed in Hong Kong dollars unless otherwise indicated) (除另有指明外,以港元列示)

2 SIGNIFICANT ACCOUNTING POLICIES

(Continued)

(p) Revenue recognition (Continued)

(v) Dividends

Dividend income from listed investments is recognised when the share price of the investment goes ex-dividend.

(vi) Investment trading

Income from investment including realised fair value gains or losses on trading investment on a trade date basis.

(q) Translation of foreign currencies

Foreign currency transactions during the year are translated at the foreign exchange rates ruling at the transaction dates. Monetary assets and liabilities denominated in foreign currencies are translated at the foreign exchange rates ruling at the end of reporting period. Exchange gains and losses are recognised in profit or loss.

Non-monetary assets and liabilities that are measured in terms of historical cost in a foreign currency are translated using the foreign exchange rates ruling at the transaction dates.

The results of foreign operations are translated into Hong Kong dollars at the exchange rates approximating the foreign exchange rates ruling at the dates of the transactions. Statement of financial position items, including goodwill arising on consolidation of foreign operations acquired on or after 1 January 2005, are translated into Hong Kong dollars at the closing foreign exchange rates at the end of the reporting period. The resulting exchange differences are recognised in other comprehensive income and accumulated separately in equity in the exchange reserve.

2 主要會計政策(續)

(p) 收入確認(續)

(v) 股息收入

上市投資的股息收入在該投資 項目的股價除息時確認。

(vi) 投資交易

投資收入包括按交易日計算的 交易投資已變現公平值收益或 虧損。

(q) 外幣換算

本年度之外幣交易按交易日之滙率換 算。以外幣計值之貨幣資產及負債 按報告期末之滙率換算。滙兑盈虧 於損益確認。

以外幣按歷史成本計量之非貨幣資 產及負債使用交易日之滙率換算。

海外業務的業績乃按與交易日滙率相若的滙率換算為港元。財務狀況表的項目(包括因二零零五年一月一可或之後收購的外國業務綜合列賬的產生的商譽)按報告期末的收市外外產率換算為港元。所產生的滙兑差額在其他全面收益確認並個別在滙兑儲備的權益累計。

(Expressed in Hong Kong dollars unless otherwise indicated) (除另有指明外,以港元列示)

2 SIGNIFICANT ACCOUNTING POLICIES

(Continued)

(q) Translation of foreign currencies (Continued)

On disposal of a foreign operation, the cumulative amount of the exchange differences relating to that foreign operation is reclassified from equity to profit or loss when the profit or loss on disposal is recognised.

(r) Fiduciary activities

The Group commonly acts as trustees and in other fiduciary capacities that result in the holding or placing of assets on behalf of its customers. These assets arising thereon are excluded from the consolidated financial statements, as they are not assets of the Group.

(s) Related parties

- (i) A person, or a close member of that person's family, is related to the Group if that person:
 - (1) has control or joint control over the Group;
 - (2) has significant influence over the Group; or
 - (3) is a member of the key management personnel of the Group or the Group's parents.
- (ii) An entity is related to the Group is any of the following conditions applies:
 - (1) The entity and the Group are members of the same group (which means that each parent, subsidiary and fellow subsidiary is related to the others).
 - (2) One entity is an associate or joint venture of the other entity (or an associate or joint venture of a member of a group of which the other entity is a member).

2 主要會計政策(續)

(q) 外幣換算(續)

在出售海外業務時,倘已確認出售損益,則與該海外業務有關之累計滙 兑差額會自權益重新分類至損益。

(r) 受信活動

本集團一般以信託人及以導致代客戶 持有或配售資產之其他受信人身分 行事。由於就此產生之該等資產並 非本集團資產,故並無包括於綜合 財務報表內。

(s) 關連人士

- (i) 倘屬以下人士,則該人士或該 人士之近親與本集團有關連:
 - (1) 控制或共同控制本集團;
 - (2) 對本集團有重大影響力;或
 - (3) 為本集團或本集團母公司 之主要管理人員。
- (ii) 倘符合下列任何條件,則該實 體與本集團有關連:
 - (1) 該實體與本集團屬同一集 團之成員公司(即各母公司、附屬公司及同系附屬 公司之間互有關連)。
 - (2) 一間實體為另一實體之聯營公司或合營企業(或為該另一實體所屬集團旗下成員公司之聯營公司或合營企業)。

(Expressed in Hong Kong dollars unless otherwise indicated) (除另有指明外,以港元列示)

2 SIGNIFICANT ACCOUNTING POLICIES

(Continued)

(s) Related parties (Continued)

- (ii) An entity is related to the Group is any of the following conditions applies: (Continued)
 - (3) Both entities are joint ventures of the same third party.
 - (4) One entity is a joint venture of a third entity and the other entity is an associate of the third party.
 - (5) The entity is a post-employment benefit plan for the benefit of employees of either the Group or an entity related to the Group.
 - (6) The entity is controlled or jointly controlled by a person identified in (i).
 - (7) A person identified in (i)(1) has significant influence over the entity or is a member of the key management personnel of the entity (or of a parent of the entity).
 - (8) The entity, or any member of the Group of which it is a part, provides key management personnel services to the Group or to the Group's parent.

Close members of the family of a person are those family members who may be expected to influence, or be influenced by, that person in their dealings with the entity.

2 主要會計政策(續)

(s) 關連人士(續)

- (ii) 倘符合下列任何條件,則該實 體與本集團有關連:(續)
 - (3) 兩間實體均為同一第三方 之合營企業。
 - (4) 一間實體為某第三方實體 之合營企業,而另一實體 為該第三方之聯營公司。
 - (5) 該實體為本集團或與本集 團有關連之實體就僱員利 益設立之離職後福利計 劃。
 - (6) 該實體受(i)項所識別人士 控制或共同控制。
 - (7) (i)(1)項所識別人士對該實體有重大影響力或屬該實體(或該實體之母公司)之主要管理人員。
 - (8) 該實體或該實體所屬集團 之任何成員公司為本集團 或本集團之母公司提供主 要管理人員服務。

任何人士之近親是指與該實體交易 時預期可影響該名人士或受該名人士 影響之家庭成員。

(Expressed in Hong Kong dollars unless otherwise indicated) (除另有指明外,以港元列示)

2 SIGNIFICANT ACCOUNTING POLICIES

(Continued)

(t) Segment reporting

Operating segments, and the amounts of each segment item reported in the consolidated financial statements, are identified from the financial information provided regularly to the Group's most senior executive management for the purposes of allocating resources to, and assessing the performance of, the Group's various lines of business and geographical locations.

Individually material operating segments are not aggregated for financial reporting purposes unless the segments have similar economic characteristics and are similar in respect of the nature of products and services, the nature of production processes, the type or class of customers, the methods used to distribute the products or provide the services, and the nature of the regulatory environment. Operating segments which are not individually material may be aggregated if they share a majority of these criteria.

3 CHANGES IN ACCOUNTING POLICIES

The HKICPA has issued a new HKFRS, HKFRS 16, *Leases*, and a number of amendments to HKFRSs that are first effective for the current accounting period of the Group.

Except for HKFRS 16, *Leases*, none of the developments have had a material effect on how the Group's results and financial position for the current or prior periods have been prepared or presented. The Group has not applied any new standard or interpretation that is not yet effective for the current accounting period.

2 主要會計政策(續)

(t) 分部報告

經營分部及綜合財務報表所呈報之各分部項目金額,乃根據就分配資源 予本集團各業務及地區分部及評估其 表現而定期提供予本集團最高行政管理人員之財務資料確定。

就財務報告而言,個別重要經營分部 不會綜合呈報,除非此等分部具有類 似經濟特徵以及在產品及服務性質、 生產程序性質、客戶類型或類別式 銷產品或提供服務所採用之方 對產品或提供服務所採用之 監管環境性質方面類似。倘個別並 非屬重大之經營分部共同存在上述 大部分特徵,則可綜合計算。

3 會計政策變動

香港會計師公會已頒佈一項新訂香港財務報告準則(香港財務報告準則第16號「租賃」)及多項香港財務報告準則之修訂。該等準則及修訂在本集團之當前會計期間首次生效。

除香港財務報告準則第16號「*租賃*」外,相關發展並未對本集團編製或列報當期或過往期間業績及財務狀況之方式產生重大影響。本集團並無應用任何於當前會計期間尚未生效之新訂準則或詮釋。

(Expressed in Hong Kong dollars unless otherwise indicated) (除另有指明外,以港元列示)

3 CHANGES IN ACCOUNTING POLICIES

(Continued)

HKFRS 16, Leases

HKFRS 16 replaces HKAS 17, Leases, and the related interpretations, HK(IFRIC) 4, Determining whether an arrangement contains a lease, HK(SIC) 15, Operating leases — incentives, and HK(SIC) 27, Evaluating the substance of transactions involving the legal form of a lease. It introduces a single accounting model for lessees, which requires a lessee to recognise a right-of-use asset and a lease liability for all leases, except for leases that have a lease term of 12 months or less ("short-term leases") and leases of low-value assets. The lessor accounting requirements are brought forward from HKAS 17 substantially unchanged.

HKFRS 16 also introduces additional qualitative and quantitative disclosure requirements which aim to enable users of the financial statements to assess the effect that leases have on the financial position, financial performance and cash flows of an entity.

The Group has initially applied HKFRS 16 from 1 April 2019. The Group has elected to use the modified retrospective approach and has therefore recognised the cumulative effect of initial application as an adjustment to the opening balance of equity at 1 April 2019. Comparative information has not been restated and continues to be reported under HKAS 17.

(a) Definition of a lease

Previously, the Group determined at contract inception whether an arrangement was or contained a lease under HK(IFRIC) Interpretation 4 *Determining Whether an Arrangement contains a Lease*. The Group now assesses whether a contract is or contains a lease based on the new definition of a lease. Under HKFRS 16, a contract is, or contains, a lease if the contract conveys a right to control the use of an identified asset for a period of time in exchange for consideration.

3 會計政策變動(續)

香港財務報告準則第16號「租賃 |

香港財務報告準則第16號取代了香港會計準則第17號「租賃」及相關詮釋、香港(屬財務報告詮釋委員會)詮釋第4號「釐一項安排是否包含租賃」、香港(常設施養」、香港(常設解釋委員會)解釋公告第15號「經營租賃、瀏齡一個人工體現的租賃交易的實質型,與其為承租人就所有租賃企場的計算與產租人就所有租赁負債,惟租期為12個月極更更強強的,和賃與期租賃)及低價值資產租賃出號,和賃出號的規定,相關要求基本維持不變。

香港財務報告準則第16號亦增加了定性和 定量披露要求,旨在使財務報表使用者能 夠評估租賃對主體的財務狀況、財務表現 及現金流量的影響。

本集團已於二零一九年四月一日初始應用香港財務報告準則第16號。本集團已選擇使用經修改追溯法,因此已將初始應用的累積影響確認為對二零一九年四月一日權益年初結餘的調整。比較資料未經重述,並繼續根據香港會計準則第17號報告。

(a) 租賃定義

本集團以往在合約開始日根據香港 (國際財務報告詮釋委員會)詮釋第4 號「釐定一項安排是否包含租賃」 定一項安排是否屬於或包含租赁。 前本集團根據租賃的新定義來。根 為是否屬於租賃或包含租赁。 香港財務報告準則第16號,如果內 為換取對價而讓渡在一段時期該合 約屬於或包含租賃。

(Expressed in Hong Kong dollars unless otherwise indicated) (除另有指明外,以港元列示)

3 CHANGES IN ACCOUNTING POLICIES

(Continued)

(a) **Definition of a lease** (Continued)

On transition to HKFRS 16, the Group elected to apply the practical expedient to grandfather the assessment of which transactions are leases. It applied HKFRS 16 only to contracts that were previously identified as leases. Contracts that were not identified as leases under HKAS 17 and HK(IFRIC) Interpretation 4 were not reassessed. Therefore, the definition of a lease under HKFRS 16 has been applied only to contracts entered into or changed on or after 1 April 2019.

At inception or on reassessment of a contract that contains a lease component, the Group allocates the consideration in the contract to each lease and non-lease component on the basis of their relative stand-alone prices. However, for leases of properties in which it is a lessee, the Group has elected not to separate non-lease components and will instead account for the lease and non-lease components as a single lease component.

(b) As a lessee

As a lessee, the Group previously classified leases as operating or finance leases based on its assessment of whether the lease transferred substantially all of the risks and rewards of ownership. Under HKFRS 16, the Group recognises right-of-use assets and lease liabilities for most leases — i.e. these leases are on-balance sheet.

However, the Group has elected not to recognise right-of-use assets and lease liabilities for some leases of low-value assets. The Group recognises the lease payments associated with these leases as an expense on a straight-line basis over the lease term.

3 會計政策變動(續)

(a) 租賃定義(續)

於開始或重新評估包含租賃組成部分的合約時,本集團基於相對單獨售價的比例將合約的對價分攤至各租賃組成部分和非租賃組成部分。然而,對於本集團作為承租人的物業租賃,或不集團已選擇不拆分非租賃組成部分,而是將租賃與非租賃組成部分作為單一的租賃組成部分入賬。

(b) 作為承租人

作為承租人,本集團以往根據對租賃是否實質上將所有權的絕大部分風險和報酬轉移的評估,將租賃分類為經營租賃或融資租賃。根據香港財務報告準則第16號,本集團確認大部分租賃的使用權資產和租賃負債,即該等租賃為表內資產和負債。

然而,本集團已選擇不確認某些低價 值資產租賃的使用權資產和租賃負 債。本集團在租賃期內以直線法將 與該類租賃相關的租賃付款額確認 為開支。

(Expressed in Hong Kong dollars unless otherwise indicated) (除另有指明外,以港元列示)

3 CHANGES IN ACCOUNTING POLICIES

3 會計政策變動(續)

(Continued)

(b) As a lessee (Continued)

The Group presents right-of-use assets that do not meet the definition of investment property in 'property, plant and equipment', the same line item as it presents underlying assets of the same nature that it owns. The carrying amounts of right-of-use assets recognised on 1 April 2019 and 31 March 2020 are as below:

(b) 作為承租人(續)

本集團於「物業、廠房及設備」內列示不符合投資物業定義的使用權資產,恰如其列示所擁有相同性質相關資產的相同分項。於二零一九年四月一日及二零二零年三月三十一日確認之使用權資產的賬面值如下:

		Property, plant and equipment 物業、廠房及 設備 \$'000 千元
Balance at 1 April 2019	於二零一九年四月一日的餘額	35,939
Balance at 31 March 2020	於二零二零年三月三十一日的餘額	122,292

(i) Significant accounting policies

The Group recognises a right-of-use asset and a lease liability at the lease commencement date. The right-of-use asset is initially measured at cost, and subsequently at cost less any accumulated depreciation and impairment losses, and adjusted for certain remeasurements of the lease liability.

(i) 主要會計政策

在租賃開始日,本集團確認使 用權資產和租賃負債。使用權 資產初始按成本計量,其後按 成本減去任何累計折舊及減值 虧損計量,並就租賃負債的若 干重新計量進行調整。

(Expressed in Hong Kong dollars unless otherwise indicated) (除另有指明外,以港元列示)

3 CHANGES IN ACCOUNTING POLICIES

(Continued)

(b) As a lessee (Continued)

(i) Significant accounting policies (Continued)

The lease liability is initially measured at the present value of the lease payments that are not paid at the commencement date, discounted using the interest rate implicit in the lease or, if that rate cannot be readily determined, the Group's incremental borrowing rate. Generally, the Group uses its incremental borrowing rate as the discount rate.

The lease liability is subsequently increased by the interest cost on the lease liability and decreased by lease payment made. It is remeasured when there is a change in future lease payments arising from a change in an index or rate, a change in the estimate of the amount expected to be payable under a residual value guarantee, or as appropriate, changes in the assessment of whether a purchase or extension option is reasonably certain to be exercised or a termination option is reasonably certain not to be exercised.

The Group has applied judgement to determine the lease term for some lease contracts in which it is a lessee that includes renewal options. The assessment of whether the Group is reasonably certain to exercise such options impacts the lease term, which significantly affects the amount of lease liabilities and right-of-use assets recognised.

3 會計政策變動(續)

(b) 作為承租人(續)

(i) 主要會計政策(續)

租賃負債初始按於租賃開始日尚未支付的租賃付款額的現值計量,並使用租賃內含利率貼現。若無法確定租賃內含利率,則使用本集團增量借貸利率作為貼現率。一般情況下,本集團使用增量借貸利率作為貼現率。。

本集團已運用判斷,釐定其為 東租人的某些包含續租選擇 的租賃合約的租期。對選擇 是否合理確定行使對選擇權團 的 是否合理確期,這對理確認 租賃負債和使用權資產金額產 生重大影響。

(Expressed in Hong Kong dollars unless otherwise indicated) (除另有指明外,以港元列示)

3 CHANGES IN ACCOUNTING POLICIES

(Continued)

(b) As a lessee (Continued)

(ii) Transition

Previously, the Group classified property leases as operating leases under HKAS 17. These include office building. The leases typically run for a period of 1 to 4 years.

At transition, for leases classified as operating leases under HKAS 17, lease liabilities were measured at the present value of the remaining lease payments, discounted at the Group' incremental borrowing rate as at 1 April 2019. Right-of-use assets are measured at either:

- their carrying amount as if HKFRS 16 had been applied since the commencement date, discounted using the lessee's incremental borrowing rate at the date of initial application — the Group applied this approach to its property leases; or
- an amount equal to the lease liability, adjusted by the amount of any prepaid or accrued lease payments.

3 會計政策變動(續)

(b) 作為承租人(續)

(ii) 過渡

本集團早前根據香港會計準則 第17號將物業租賃劃分為經營 租賃。這些物業租賃包括寫字 樓。該等租賃一般為期一至四 年。

於過渡時,以剩餘租賃付款額按二零一九年四月一日本集團的增量借貸利率貼現的現值計量根據香港會計準則第17號劃分為經營租賃的租賃負債。使用權資產的計量按照:

- 視同自租賃開始日已採用 香港財務報告準則第16 號、並按初始應用日的承 租人增量借貸利率貼現的 賬面值 - 此方法應用於 本集團的物業租賃;或
- 與租賃負債相等的金額, 並根據任何預付或應計的 租賃付款額的金額進行調 整。

(Expressed in Hong Kong dollars unless otherwise indicated) (除另有指明外,以港元列示)

3 CHANGES IN ACCOUNTING POLICIES

(Continued)

(b) As a lessee (Continued)

(ii) Transition (Continued)

The Group used the following practical expedients when applying HKFRS 16 to leases previously classified as operating leases under HKAS 17.

- Applied the exemption not to recognise right-of-use assets and liabilities for leases with less than 12 months of lease term.
- Excluded initial direct costs from measuring the right-of-use asset at the date of initial application.
- Used hindsight when determining the lease term if the contract contains options to extend or terminate the lease.

3 會計政策變動(續)

(b) 作為承租人(續)

(ii) 過渡(續)

將香港財務報告準則第16號應 用於此前根據香港會計準則第 17號劃分為經營租賃的租賃時, 本集團使用以下實際可行權宜 方法。

- 應用豁免不確認租期少於 12個月的租賃的使用權資 產和負債。
- 在初始應用日計量使用權 資產時不包括初始直接成 本。
- 如果合約包含續租或終止 租賃的選擇權,則事後釐 定租期。

(Expressed in Hong Kong dollars unless otherwise indicated) (除另有指明外,以港元列示)

3 CHANGES IN ACCOUNTING POLICIES

3 會計政策變動(續)

(Continued)

(c) Impacts on financial statements

(c) 對財務報表的影響

(i) Impacts on transition

On transition to HKFRS 16, the Group recognised additional right-of-use assets and additional lease liabilities, recognising the difference in retained profits. The impact of transition on the Group's consolidated statement of financial position is summarised below:

(i) 對過渡的影響

過渡至香港財務報告準則第16 號時,本集團額外確認使用權 資產和租賃負債,並於保留溢 利確認差異。過渡對本集團綜 合財務狀況表之影響概述如 下:

		Carrying amount at 31 March 2019 於二零一九年 三月三十一日 的賬面金額 \$'000 千元	Capitalisation of operating lease contracts 將經營租賃 合約撥充資本 \$'000 千元	Carrying amount at 1 April 2019 於二零一九年 四月一日 的賬面金額 \$'000 千元
Line items in the statement of financial position impacted by the adoption of HKFRS 16:	受採納香港財務報告準則 第16號影響的財務 狀況表分項:			
Property, plant and equipment	物業、廠房及設備	48,338	35,939	84,277
Total non-current assets	非流動資產總值	125,898	35,939	161,837
Accrued expenses and other payables Lease liabilities (current)	應計開支及 其他應付款項 租賃負債(流動)	(53,747)	113 (19,521)	(53,634) (19,521)
Current liabilities	流動負債	(4,928,034)	(19,408)	(4,947,442)
Net current assets	流動資產淨值	2,797,409	(19,408)	2,778,001
Total assets less current liabilities	資產總值減流動負債	2,923,307	16,531	2,939,838
Accrued expenses and other payables Lease liabilities (non-current)	應計開支及 其他應付款項 租賃負債(非流動)	<u>-</u>	(1,762) (16,738)	(1,762) (16,738)
Total non-current liabilities	非流動負債總額	(17)	(18,500)	(18,517)
Net assets	資產淨值	2,923,290	(1,969)	2,921,321

(Expressed in Hong Kong dollars unless otherwise indicated) (除另有指明外,以港元列示)

3 CHANGES IN ACCOUNTING POLICIES

3 會計政策變動(續)

(Continued)

(c) Impacts on financial statements (Continued)

(c) 對財務報表的影響(續)

(i) Impacts on transition (Continued)

When measuring lease liabilities for leases that were classified as operating leases, the Group discounted lease payments using its incremental borrowing rate at 1 April 2019. The weighted-average incremental borrowing rate applied is 2.625%.

(i) 對過渡的影響(續)

在計量劃分為經營租賃的租賃 負債時,本集團以二零一九年四 月一日的增量借貸利率貼現租 賃付款。所應用的加權平均增 量借貸利率為2.625%。

		1 April 2019 二零一九年 四月一日 \$'000 千元
Operating lease commitment at 31 March 2019 as disclosed in the Group's consolidated financial statements	在本集團綜合財務報表中披露的於 二零一九年三月三十一日的經營 租賃承擔	198,437
Commitments relating to leases not yet commenced	有關未開始租賃的承擔	(160,541)
Discounted using the incremental borrowing rate at 1 April 2019	借貸利率貼現	(1,132)
Short-term leases and other leases with remaining lease term ending on or before 31 March 2020	短期租賃及其他餘下租期 於二零二零年三月三十一日 或之前結束之租賃	(80)
Leases of low-value assets	低價值資產租賃	(425)
Lease liabilities recognised at 1 April 2019	於二零一九年四月一日確認的租賃 負債	36,259

(Expressed in Hong Kong dollars unless otherwise indicated) (除另有指明外,以港元列示)

3 CHANGES IN ACCOUNTING POLICIES

(Continued)

(c) Impacts on financial statements (Continued)

(ii) Impacts for the period

After the initial recognition of right-of-use assets and lease liabilities as at 1 April 2019, the Group as a lessee is required to recognise interest expense accrued on the outstanding balance of the lease liability, and the depreciation of the right-of-use asset, instead of the previous policy of recognising rental expenses incurred under operating leases on a straight-line basis over the lease term. This results in a positive impact on the reported profit from operations in the Group's consolidated statement of comprehensive income, as compared to the results if HKAS 17 had been applied during the year.

In the cash flow statement, the Group as a lessee is required to split rentals paid under capitalised leases into their capital element and interest element. These elements are classified as financing cash outflows, similar to how leases previously classified as finance leases under HKAS 17 were treated, rather than as operating cash outflows, as was the case for operating leases under HKAS 17. Although total cash flows are unaffected, the adoption of HKFRS 16 therefore results in a significant change in presentation of cash flows within the cash flow statement.

3 會計政策變動(續)

(c) 對財務報表的影響(續)

(ii) 本期間的影響

(Expressed in Hong Kong dollars unless otherwise indicated) (除另有指明外,以港元列示)

4 REVENUE

The principal activities of the Group are securities broking, margin financing, commodities and futures broking, bullion trading and leveraged foreign exchange trading.

The amount of each significant category of revenue is as follows:

4 收入

本集團主要業務為證券經紀、孖展融資、 商品及期貨經紀、貴金屬交易以及槓桿式 外滙交易。

各重要類別收入金額:

		2020 二零二零年 \$'000 千元	2019 二零一九年 \$'000 千元
Revenue from contracts with customers within the scope of HKFRS 15	香港財務報告準則第15號 範圍內之客戶合約收入		
Brokerage commission	經紀佣金	516,249	496,288
Revenue from other sources Dealing income from bullion trading Dealing income from leveraged foreign	其他來源收入 貴金屬交易收入 槓桿式外滙交易收入	10,423	10,489
exchange trading		1,385	655
Interest income from margin financing	孖展融資利息收入	302,486	301,462
Interest income from IPO financing	首次公開發售融資利息收入	33,474	21,411
		347,768	334,017
		864,017	830,305

The Group's customer base is diversified and no customer had transactions which exceeded 10% of the Group's revenue.

The Group has applied the practical expedient in paragraph 121 of HKFRS 15 and does not disclose information about the remaining performance obligation that have original expected durations of one year or less.

本集團客戶基礎甚廣,概無與單一客戶進 行之交易超過本集團收入10%。

本集團已應用香港財務報告準則第15號第 121段之可行權宜方法,並無披露有關原 預期時間為一年或以下之其餘履約責任之 資料。

(Expressed in Hong Kong dollars unless otherwise indicated) (除另有指明外,以港元列示)

5 OTHER INCOME

5 其他收益

		2020 二零二零年 \$'000 千元	2019 二零一九年 \$'000 千元
Interest income from	利息收入來自		
Financial assets carried at	按攤銷成本列賬之金融資產		
amortised cost			
 Authorised institutions 	- 認可機構	141,933	117,135
- Others	- 其他	4,064	1,057
		145,997	118,192
Financial assets carried at FVPL	以按公平值計入損益之方式 列賬之金融資產		
Cash clients	- 現金客戶	21,329	23,752
		167,326	141,944
Handling and settlement fees	手續費及結算費用	65,142	63,849
Dividend income	股息收入	214	1,641
Sundry income	雜項收入	6,821	5,006
		239,503	212,440

6 OTHER NET LOSS

6 其他虧損淨額

		2020 二零二零年 \$'000 千元	2019 二零一九年 \$'000 千元
Realised loss from — Financial assets at fair value through profit or loss Unrealised gain/(loss) from — Financial assets at fair value through	已變現虧損來自 - 按公平值計入損益之 金融資產 未變現收益/(虧損)來自 - 按公平值計入損益之	(3,130)	(4,124)
profit or loss	金融資產	1,059	(889)
		(2,071)	(5,013)
Net foreign exchange (loss)/gain	外滙(虧損)/收益淨額	(10,033)	4,473
(Loss)/gain on disposals of property,	出售物業、廠房及		
plant and equipment	設備(虧損)/收益	(385)	102
Error trades arising from dealings	錯盤交易	(345)	(55)
Others	其他	(7,436)	(4,191)
		(20,270)	(4,684)

(Expressed in Hong Kong dollars unless otherwise indicated) (除另有指明外,以港元列示)

7 PROFIT BEFORE TAXATION

7 除税前溢利

Profit before taxation is arrived at after charging:

除税前溢利已扣除下列各項:

				2020 二零二零年 \$'000 千元	2019 二零一九年 \$'000 千元
(a)	Finance costs	(a)	財務成本		
	Interest expense on — Bank loans for IPO financing		以下各項利息開支 - 首次公開發售融資之 銀行貸款	28,565	16,884
	 Other bank loans 		- 其他銀行貸款	93,788	112,758
	 Lease liabilities 		- 租賃負債	3,838	_
	 Loans from related companies 		- 來自關連公司貸款	11,014	9,888
	Others		- 其他	973	1,070
				138,178	140,600
(b)	Staff costs	(b)	員工成本		
	Salaries, allowances and benefits in		薪金、津貼及實物福利		400 750
	kind		酌情花紅	105,253	102,756 29,676
	Discretionary bonuses Contributions to Mandatory Provident		強制性公積金供款	18,360	29,070
	Fund		医明正公顶亚 // //	3,859	3,901
				127,472	136,333
(c)	Other operating expenses	(c)	其他經營開支		
	Advertising and promotion expenses		廣告及宣傳開支	15,595	7,983
	Auditors' remuneration		核數師酬金	1,704	1,657
	Commission, handling and		經紀佣金、手續費及		
	settlement expenses		結算費用	88,593	83,103
	Information and communication		資訊及通訊開支	40.740	00.040
	expenses Legal and professional fees		法律及專業費用	46,740 2,783	38,840 3,921
	Operating lease payments —		运	2,103	ડ,∀∠ I
	property rentals		- 物業租金	98	65,198
	Rates and building management fees		差餉及樓宇管理費	5,635	5,918
	Miscellaneous expenses		雜項開支	37,906	36,484
				199,054	243,104

(Expressed in Hong Kong dollars unless otherwise indicated) (除另有指明外,以港元列示)

- 8 INCOME TAX IN THE CONSOLIDATED STATEMENT OF COMPREHENSIVE INCOME
- 8 綜合全面收益表之所得税
- (a) Taxation in the consolidated statement of comprehensive income represents:
- (a) 綜合全面收益表之税項指:

		2020 二零二零年 \$'000 千元	2019 二零一九年 \$'000 千元
Current tax — Hong Kong Profits Tax	即期税項 — 香港利得税		
Provision for the year Under/(over)-provision in respect of	年內撥備 過往年度	57,867	54,776
prior years	不足/(超額)撥備	121	(520)
Deferred tax	遞延税項	57,988	54,256
Origination and reversal of temporary	暫時差額之產生及撥回		
differences (note 25(b)(i))	(附註25(b)(i))	(55)	4,001
Total tax charge for the year	年內税項支出總額	57,933	58,257

The provision for Hong Kong Profits Tax for 2020 is calculated at 16.5% (2019: 16.5%) of the estimated assessable profits for the year, except for one subsidiary of the Group which is a qualifying corporation under the two-tiered Profits Tax rate regime.

For this subsidiary, the first \$2 million of assessable profits are taxed at 8.25% and the remaining assessable profits are taxed at 16.5%. The provision for Hong Kong Profits Tax for this subsidiary was calculated at the same basis in 2019.

二零二零年之香港利得税撥備乃以年內估計應課税溢利按16.5%(二零一九年:16.5%)計算,惟本集團一間附屬公司符合兩級制利得税之條件除外。

就該附屬公司而言,首2,000,000元應 課税溢利按8.25%徵税,餘下應課税 溢利則按16.5%徵税。該附屬公司之 香港利得稅撥備按與二零一九年相同 之基準計算。

(Expressed in Hong Kong dollars unless otherwise indicated) (除另有指明外,以港元列示)

8 INCOME TAX IN THE CONSOLIDATED STATEMENT OF COMPREHENSIVE

INCOME (Continued)

(a) Taxation in the consolidated statement of comprehensive income represents: (Continued)

The provision for Hong Kong Profits Tax for 2020 is taken into account a reduction granted by the Hong Kong SAR Government of 100% of the tax payable for the year of assessment 2019–20 subject to a maximum reduction of \$20,000 for each business (2019: a maximum reduction of \$20,000 was granted for the year of assessment 2018–19 and was taken into account in calculating the provision for 2019).

(b) Reconciliation between tax expense and accounting profit at applicable tax rates:

8 綜合全面收益表之所得税(續)

(a) 綜合全面收益表之税項指:(續)

二零二零年之香港利得稅撥備已計及香港特別行政區政府就二零一九至二零年課稅年度授予每一業務100%(上限為20,000元)之應付稅項寬減(二零一九年:二零一九年之撥備已計及就二零一八至一九年課稅年度授予之最高20,000元寬減)。

(b) 按適用税率計算之税項開支與會 計溢利對賬:

		2020 二零二零年 \$'000 千元	2019 二零一九年 \$'000 千元
Profit before taxation	除税前溢利	528,911	499,185
Notional tax on profit before taxation calculated at the rates applicable to profits in the countries concerned	按適用於相關國家溢利之 税率計算之除税前 溢利名義税項	87,105	82,200
Tax effect of non-deductible expenses Tax effect of non-taxable revenue Tax effect of unused tax losses not	不可扣税開支之税務影響 毋須課税收益之税務影響 未確認未動用税項虧損之	3,313 (29,702)	3,129 (24,573)
recognised Utilisation of tax loss carried forward	税務影響 動用結轉之税項虧損	17 —	63 (19)
Under/(over)-provision in respect of prior years Others	過往年度不足/ (超額)撥備 其他	121 (2,921)	(520) (2,023)
Total tax charge for the year	年內税項支出總額	57,933	58,257

(Expressed in Hong Kong dollars unless otherwise indicated) (除另有指明外,以港元列示)

9 DIRECTORS' EMOLUMENTS

Directors' emoluments disclosed pursuant to section 383(1) of the Hong Kong Companies Ordinance and Part 2 of the Companies (Disclosure of Information about Benefits of Directors) Regulations are as follows:

9 董事酬金

參照香港《公司條例》第383(1)條及《公司(披露董事利益資料)規則》第2部所披露之董事酬金如下:

				2020 二零二零年		
		Directors' fees	Salaries, allowances and benefits in kind	Discretionary bonuses	Contributions to Mandatory Provident Fund	Total
		董事袍金 \$'000 千元	薪金、津貼及 實物福利 \$'000 千元	酌情花紅 \$'000 千元	強積金供款 \$'000 千元	總計 \$'000 千元
Yip Mow Lum	葉茂林	_	7,909	948	-	8,857
Hui Yik Bun	許繹彬	_	2,230	1,968	18	4,216
Chan Wing Shing, Wilson	陳永誠	-	947	148	18	1,113
Yu Yun Kong	余韌剛	242	-	-	_	242
Szeto Wai Sun	司徒維新	210	-	-	-	210
Ling Kwok Fai, Joseph	凌國輝	178	_	_	_	178
Total	總計	630	11,086	3,064	36	14,816

				2019 二零一九年		
		Directors'	Salaries, allowances and benefits	Discretionary	Contributions to Mandatory Provident	
		fees	in kind 薪金、津貼及	bonuses	Fund	Total
		董事袍金	實物福利	酌情花紅	強積金供款	總計
		\$'000	\$'000	\$'000	\$'000	\$'000
		千元				
Yip Mow Lum	葉茂林	_	7,783	814	_	8,597
Hui Yik Bun	許繹彬	_	2,093	3,720	18	5,831
Chan Wing Shing, Wilson	陳永誠	_	906	304	18	1,228
Yu Yun Kong	余韌剛	231	_	_	_	231
Szeto Wai Sun	司徒維新	200	_	_	_	200
Ling Kwok Fai, Joseph	凌國輝	169	_	_	_	169
Total	總計	600	10,782	4,838	36	16,256

(Expressed in Hong Kong dollars unless otherwise indicated) (除另有指明外,以港元列示)

9 DIRECTORS' EMOLUMENTS (Continued)

No director received any emoluments from the Group as an inducement to join or leave the Group or compensation for loss of office and, no director waived or has agreed to waive any emoluments.

10 INDIVIDUAL WITH HIGHEST EMOLUMENTS

Included in the emoluments of the five individuals with the highest emoluments were the emoluments of 2 (2019: 2) Directors. The emoluments of Directors have been disclosed in note 9 above. The aggregate of the emoluments in respect of the other 3 (2019: 3) individuals are as follows:

9 董事酬金(續)

概無董事自本集團收取任何酬金,作為加 盟或離開本集團之獎金或離職補償,亦無 董事放棄或同意放棄任何酬金。

10 最高薪酬人士

五名薪酬最高的僱員中包括兩名(二零一九年:兩名)董事。董事酬金已於上文附註9披露。餘下三名(二零一九年:三名)人士之酬金總額如下:

		2020 二零二零年 \$'000 千元	2019 二零一九年 \$'000 千元
Salaries, allowances and benefits in kind Discretionary bonuses Contributions to Mandatory Provident Fund	薪金、津貼及實物福利 酌情花紅 強積金供款	4,989 1,430 54	4,135 6,281 50
		6,473	10,466

The emoluments of the 3 (2019: 3) individuals with the highest emoluments are within the following bands:

該三名(二零一九年:三名)最高薪酬人士之酬金介乎以下範圍:

		2020 二零二零年 \$'000 千元	2019 二零一九年 \$'000 千元
Nil to \$1,000,000	零至1,000,000元	_	_
\$1,000,001 to \$2,000,000	1,000,001元至2,000,000元	2	2
\$2,000,001 to \$3,000,000	2,000,001元至3,000,000元	_	_
\$3,000,001 to \$4,000,000	3,000,001元至4,000,000元	1	_
\$4,000,001 to \$5,000,000	4,000,001元至5,000,000元	_	_
\$5,000,001 to \$6,000,000	5,000,001元至6,000,000元	_	_
\$6,000,001 to \$7,000,000	6,000,001元至7,000,000元	_	1

No emoluments have been paid to these individuals as an inducement to join or upon joining the Group or as compensation for loss of office during the financial year (2019: Nil). 於財政年度內概無向該等人士支付任何酬 金作為加盟本集團或於加入時之獎金或作 為離職補償(二零一九年:無)。

(Expressed in Hong Kong dollars unless otherwise indicated) (除另有指明外,以港元列示)

11 EARNINGS PER SHARE

11 每股盈利

Basic earnings per share

Basic earnings per share is calculated by dividing the profit for the year attributable to owners of the Company by the weighted average number of ordinary shares in issue during the year.

每股基本盈利

每股基本盈利是以本年度本公司擁有人應 佔溢利除以年內已發行普通股之加權平均 數計算。

		2020 二零二零年 \$'000 千元	2019 二零一九年 \$'000 千元
Earnings	盈利		
Profit for the year attributable to owners of the Company (\$'000)	本年度本公司擁有人 應佔溢利 <i>(千元)</i>	470,978	440,928
Number of shares	股份數目		
Weighted average number of ordinary shares in issue (in thousands)	已發行普通股之 加權平均數 <i>(千股)</i>	1,697,296	1,697,296
Basic earnings per share (cents)	每股基本盈利(仙)	27.75	25.98

Diluted earnings per share

There was no dilutive potential ordinary share during the year (2019: Nil) and diluted earnings per share is therefore equal to basic earnings per share.

每股攤薄盈利

年內並無攤薄性潛在普通股(二零一九年:無),因此,每股攤薄盈利相等於每股基本盈利。

(Expressed in Hong Kong dollars unless otherwise indicated) (除另有指明外,以港元列示)

12 SEGMENT REPORTING

The Group manages its businesses by divisions, which are organised by business lines. In a manner consistent with the way in which information is reported internally to the Group's most senior executive management for the purposes of resource allocation and performance assessment, the Group has presented the following three reportable segments. No operating segments have been aggregated to form the following reportable segments.

- Securities broking provision of broking services in securities traded in Hong Kong and selected overseas markets, and margin financing services to those broking clients.
- Commodities and futures broking provision of broking services in commodities and futures contracts traded in Hong Kong and overseas markets.
- Bullion trading provision of trading services in bullion contracts traded in overseas markets.

(a) Segment results, assets and liabilities

For the purposes of assessing segment performance and allocating resources between segments, the Group's senior executive management monitors the results, assets and liabilities attributable to each reportable segment on the following bases:

Segment assets include all tangible assets and current assets with the exception of unallocated corporate assets. Segment liabilities include liabilities and accruals attributable to the activities of the individual segments.

The measure used for reporting segment profit is earnings before finance costs and taxes ("EBIT"). To arrive at EBIT, the Group's earnings are further adjusted for items not specifically attributed to individual segments, such as corporate administration costs.

12 分部報告

本集團按分部(按業務線組織)管理其業務。本集團按與就資源分配及表現評估向本集團最高行政管理人員內部呈報資料一致之方式呈列以下三個可報告分部。概無合併經營分部以組成下列可報告分部。

- 證券經紀 提供於香港及特定海外市場買賣之證券之經紀服務及向經紀客戶提供孖展融資服務。
- 商品及期貨經紀 提供於香港及海 外市場買賣之商品及期貨合約之經紀 服務。
- 一 貴金屬交易 提供於海外市場買賣 貴金屬合約的交易服務。

(a) 分部業績、資產及負債

為評估分部表現及於各分部間分配 資源,本集團最高行政管理人員按以 下基準監察各可報告分部應佔業績、 資產及負債:

分部資產包括所有有形資產及流動 資產,惟未分配之公司資產除外。分 部負債包括個別分部活動應佔之負債 及應計負債。

就報告分部溢利採用之計量標準為除 財務成本及税項前之盈利(「EBIT」)。 於得出EBIT時,本集團盈利就並無指 定歸屬個別分部之項目(如公司行政 成本)作出進一步調整。

(Expressed in Hong Kong dollars unless otherwise indicated) (除另有指明外,以港元列示)

12 SEGMENT REPORTING (Continued)

12 分部報告(續)

(b) Segment information

(b) 分部資料

		2020 二零二零年 Commodities			
		Securities broking 證券經紀 \$'000	and futures broking 商品及 期貨經紀 \$'000	Bullion trading 貴金屬交易 \$'000	Total 總計 \$'000
		千元	千元	千元	千元
Revenue from customers: — Brokerage commission — Dealing income — Interest income from margin financing — Interest income from IPO financing	來自客戶之收入: - 經紀佣金 - 交易收入 - 孖展融資利息收入 - 首次公開發售融資 利息收入	286,467 — 302,486	230,754 - -	_ 10,423 _ _	517,221 10,423 302,486
Reportable segment revenue	可報告分部收入	622,427	230,754	10,423	863,604
Interest income from cash clients Other interest income Handling and settlement fees	現金客戶利息收入 其他利息收入 手續費及結算費用	21,329 121,738 65,130	23,880 12	- 336 -	21,329 145,954 65,142
Reportable segment profit (EBIT)	可報告分部溢利(EBIT)	557,626	98,268	7,163	663,057
Amortisation and depreciation for the year Finance costs Additions to non-current segment assets during the year	年內攤銷及折舊 財務成本 年內添置之非流動分部資產	(17,764) (137,383) 4,931	(8) (25)	- - -	(17,772) (137,408) 4,931
Reportable segment assets Reportable segment liabilities	可報告分部資產 可報告分部負債	5,761,546 (4,069,128)	706,429 (363,944)	43,693 (24,789)	6,511,668 (4,457,861)

(Expressed in Hong Kong dollars unless otherwise indicated) (除另有指明外,以港元列示)

12 SEGMENT REPORTING (Continued)

12 分部報告(續)

(b) Segment information (Continued)

(b) 分部資料(續)

		2019 二零一九年			
		Securities broking 證券經紀	Commodities and futures broking 商品及 期貨經紀	Bullion trading 貴金屬交易	Total 總計
		超分經紀 \$'000 千元	朔貝紐紀 \$'000 千元	貝並屬父勿 \$'000 千元	總訂 \$'000 千元
Revenue from customers:	來自客戶之收入:				
 Brokerage commission 	- 經紀佣金	284,890	213,381	_	498,271
 Dealing income 	- 交易收入	_	_	10,489	10,489
 Interest income from margin financing 		301,323	139	_	301,462
 Interest income from IPO financing 	一首次公開發售融資				
	利息收入	21,411	_	_	21,411
Reportable segment revenue	可報告分部收入	607,624	213,520	10,489	831,633
Interest income from cash clients	現金客戶利息收入	23,752	_	_	23,752
Other interest income	其他利息收入	100,454	17,009	593	118,056
Handling and settlement fees	手續費及結算費用	63,839	9	1	63,849
Reportable segment profit (EBIT)	可報告分部溢利(EBIT)	544,256	86,333	5,639	636,228
Amortisation and depreciation	年內攤銷及折舊				
for the year		(18,429)	(35)	_	(18,464)
Finance costs	財務成本	(149,696)	(11)	_	(149,707)
Additions to non-current segment assets	年內添置之非流動分部資產				
during the year		41,975		_	41,975
Reportable segment assets	可報告分部資產	7,067,763	797,088	86,111	7,950,962
Reportable segment liabilities	可報告分部負債	(4,446,144)	(478,299)	(73,222)	(4,997,665)

(Expressed in Hong Kong dollars unless otherwise indicated) (除另有指明外,以港元列示)

12 SEGMENT REPORTING (Continued)

12 分部報告(續)

- (c) Reconciliation of reportable segment revenue, profit, assets and liabilities
- (c) 可報告分部收入、溢利、資產及 負債之對賬

		2020 二零二零年 \$'000 千元	2019 二零一九年 \$'000 千元
Revenue	收入		
Reportable segment revenue Elimination Unallocated corporate revenue	可報告分部收入 對銷 未分配公司收入	863,604 (972) 1,385	831,633 (1,983) 655
Consolidated revenue	綜合收入	864,017	830,305
Profit	溢利		
Reportable segment profit (EBIT) Finance costs Unallocated corporate income Unallocated corporate expenses	可報告分部溢利(EBIT) 財務成本 未分配公司收入 未分配公司開支	663,057 (138,178) 107,446 (103,414)	636,228 (140,600) 67,073 (63,516)
Consolidated profit before taxation	綜合除稅前溢利	528,911	499,185
Assets	資產		
Reportable segment assets Elimination Unallocated corporate assets	可報告分部資產 對銷 未分配公司資產	6,511,668 (226,695) 174,162	7,950,962 (133,941) 34,320
Consolidated total assets	綜合資產總值	6,459,135	7,851,341
Liabilities	負債		
Reportable segment liabilities Elimination Unallocated corporate liabilities	可報告分部負債 對銷 未分配公司負債	(4,457,861) 562,213 (661,181)	(4,997,665) 452,626 (383,012)
Consolidated total liabilities	綜合負債總額	(4,556,829)	(4,928,051)

(Expressed in Hong Kong dollars unless otherwise indicated) (除另有指明外,以港元列示)

13 PROPERTY, PLANT AND EQUIPMENT

13 物業、廠房及設備

		Properties leased for own use 自用租賃物業 \$'000 千元	Leasehold improvements 租賃裝修 \$'000 千元	Motor vehicles and yacht 汽車及遊艇 \$'000 千元	Office equipment 辦公室設備 \$'000 千元	Furniture and fixtures 傢具及裝置 \$'000 千元	Computers and software 電腦及軟件 \$'000 千元	Total 總計 \$'000 千元
Cost:	成本:							
At 1 April 2018	於二零一八年四月一日	_	51,847	4,288	17,915	14,882	27,245	116,177
Additions	添置	_	1,877	27,140	1,380	279	5,699	36,375
Disposals	出售	_	_	_	(322)	_	_	(322)
Exchange adjustments	滙率調整	-	(12)	_	(16)	-	(25)	(53)
At 31 March 2019	於二零一九年三月三十一日		53,712	31,428	18,957	15,161	32,919	152,177
Adoption of HKFRS 16 (Note)	採用香港財務報告準則 第16號 <i>(附註)</i>	35,939	_	-	_	-	_	35,939
At 1 April 2019	於二零一九年四月一日	35,939	53,712	31,428	18,957	15,161	32,919	188,116
Additions	添置	173,339	1,250	888	406	12	2,380	178,275
Disposals	出售	-	(7,971)	-	(506)	(2,107)	(69)	(10,653)
Derecognition of right-of-use assets	終止確認使用權資產	(20,293)	-	-	-	-	-	(20,293)
Exchange adjustments	滙率調整	-	(11)	-	(14)	-	(22)	(47)
At 31 March 2020	於二零二零年三月三十一日	188,985	46,980	32,316	18,843	13,066	35,208	335,398
Accumulated depreciation:	累積折舊:							
At 1 April 2018	於二零一八年四月一日	_	42,391	1,303	14,585	11,364	22,303	91,946
Charge for the year	年內開支	-	5,888	1,434	1,306	1,254	2,373	12,255
Written back on disposals	於出售時撥回	_	_	_	(321)	_	_	(321)
Exchange adjustments	滙率調整	_	(12)	_	(11)		(18)	(41)
At 31 March 2019	於二零一九年三月三十一日		48,267	2,737	15,559	12,618	24,658	103,839
At 1 April 2019	於二零一九年四月一日	-	48,267	2,737	15,559	12,618	24,658	103,839
Charge for the year	年內開支	73,781	4,210	5,770	1,227	1,165	2,982	89,135
Written back on disposals	於出售時撥回	-	(7,821)	-	(402)	(1,983)	(62)	(10,268)
Derecognition of right-of-use assets		(7,088)	-	-	-	-	-	(7,088)
Exchange adjustments	涯率調整	-	(11)		(13)	-	(22)	(46)
At 31 March 2020	於二零二零年三月三十一日	66,693	44,645	8,507	16,371	11,800	27,556	175,572
Net book value:	賬面淨值:							
At 31 March 2020	於二零二零年三月三十一日	122,292	2,335	23,809	2,472	1,266	7,652	159,826
At 31 March 2019	於二零一九年三月三十一日	_	5,445	28,691	3,398	2,543	8,261	48,338

Note: The Group has initially applied HKFRS 16 using the modified retrospective method and adjusted the opening balances at 1 April 2019 to recognise right-of-use assets relating to leases which were previously classified as operating leases under HKAS 17. See note 3.

附註: 本集團已於二零一九年四月一日使用經修改追溯法初始應用香港財務報告準則第16號,並調整期初結餘以確認與以往根據香港會計準則第17號分類為經營租賃之租賃有關之使用權資產。見附註3。

(Expressed in Hong Kong dollars unless otherwise indicated) (除另有指明外,以港元列示)

13 PROPERTY, PLANT AND EQUIPMENT

13 物業、廠房及設備(續)

(Continued)

Right of use asset

The analysis of the net book value of right-of-use assets by class of underlying asset is as follows:

使用權資產

按相關資產類別劃分之使用權資產賬面淨 值分析如下:

		31 March 2020 二零二零年 三月三十一日 \$'000 千元	1 April 2019 二零一九年 四月一日 \$'000 千元
Properties leased for own use, carried at	自用租賃物業,按折舊成本	1 70	
depreciated cost	列賬	122,292	35,939

The analysis of expense items in relation to leases recognised in profit or loss is as follows:

與於損益確認之租賃有關之開支項目分析 如下:

		2020 二零二零年 \$'000 千元	2019 二零一九年 \$'000 千元
Depreciation charge on properties leased	自用租賃物業折舊開支		
for own use		73,781	_
Interest on lease liabilities (note 7(a))	租賃負債利息(附註7(a))	3,838	_
Expense relating to short-term leases and	與短期租賃及其他餘下租期於		
other leases with remaining lease term	二零二零年三月三十一日或		
ending on or before 31 March 2020	之前結束之租賃有關之開支	98	_
Total minimum lease payments for leases	以往根據香港會計準則第17號		
previously classified as operating leases	分類為經營租賃之租賃之最		
under HKAS 17	低租賃款項總額	_	65,198

Note: The Group has initially applied HKFRS 16 using the modified retrospective approach and adjusted the opening balances at 1 April 2019 to recognise right-of-use assets relating to leases which were previously classified as operating leases under HKAS 17. After initial recognition of right-of-use assets at 1 April 2019, the Group as a lessee is required to recognise the depreciation of right-of-use assets, instead of the previous policy of recognising rental expenses incurred under operating leases on a straight-line basis over the lease term. Under this approach, the comparative information is not restated. See note 3.

附註:本集團已於二零一九年四月一日使用經修改追溯法初始應用香港財務報告單則第16號,並調整期初結餘以確認與以往根據香港會計準則第17號分類為經營租賃之租賃有關之使用權資產。於二零一九年四月一日初始確認使用權資產之折舊,而非如以往政策在租期內以直線法確認經營租賃之已產生租金開支。根據該方法,比較資料未經重列。見附註3。

(Expressed in Hong Kong dollars unless otherwise indicated) (除另有指明外,以港元列示)

13 PROPERTY, PLANT AND EQUIPMENT

(Continued)

Right of use asset (Continued)

During the year, additions to right-of-use assets were \$173,339,000, which primarily related to the capitalised lease payments payable under new tenancy agreements.

Details of total cash outflow for leases and the maturity analysis of lease liabilities as of 31 March 2020 are set out in notes 18(d) and 23, respectively.

As of 31 March 2020, there are no leases subject to variable lease payment arrangement.

13 物業、廠房及設備(續)

使用權資產(續)

年內添置之使用權資產為173,339,000元, 主要與根據新租賃協議應付之資本化租賃 款項有關。

截至二零二零年三月三十一日之租賃現金 流出總額及租賃負債到期日分析詳情分別 載於附註18(d)及23。

於二零二零年三月三十一日, 概無租賃涉 及可變租賃款項安排。

14 INTANGIBLE ASSETS

14 無形資產

		Debentures 債券 \$'000 千元
Cost:	成本:	
At 1 April 2018	於二零一八年四月一日	13,120
Addition	添置	5,600
Disposal	出售	(12,120)
At 31 March 2019	於二零一九年三月三十一日	6,600
At 1 April 2019 and at 31 March 2020	於二零一九年四月一日及	
	二零二零年三月三十一日	6,600
Accumulated amortisation:	累積攤銷:	
At 1 April 2018	於二零一八年四月一日	5,253
Charge for the year	年內開支	6,584
Written back on disposal	於出售時撥回	(11,520)
At 31 March 2019	於二零一九年三月三十一日	317
At 1 April 2019		317
Charge for the year	年內開支	500
At 31 March 2020	於二零二零年三月三十一日	817
Net book value:		
At 31 March 2020	於二零二零年三月三十一日	5,783
At 31 March 2019	於二零一九年三月三十一日	6,283

(Expressed in Hong Kong dollars unless otherwise indicated) (除另有指明外,以港元列示)

15 OTHER NON-CURRENT ASSETS

15 其他非流動資產

		2020 二零二零年 \$'000 千元	2019 二零一九年 \$'000 千元
Statutory deposits with exchanges and	交易及結算所之法定按金		
clearing houses		77,715	50,084

16 ACCOUNTS RECEIVABLE

16 應收賬款

		2020 二零二零年 \$'000 千元	2019 二零一九年 \$'000 千元
Accounts receivable from:	應收賬款來自:		
 Clearing houses 	- 結算所	785,804	741,019
 Brokers and dealers 	- 經紀及交易商	210,195	240,356
Less: Loss allowance	減:虧損撥備	(505)	(183)
Financial assets measured at amortised	按攤銷成本計量之金融資產		
cost		995,494	981,192
Accounts receivable from:	應收賬款來自:		
Cash clients	- 現金客戶	263,480	225,351
Margin clients	- 孖展客戶	4,385,813	6,069,755
 Subscription of new shares in IPO 	- 認購首次公開發售新股	_	484
Financial assets measured at FVPL			
	方式計量之金融資產	4,649,293	6,295,590
		5,644,787	7,276,782

(Expressed in Hong Kong dollars unless otherwise indicated) (除另有指明外,以港元列示)

16 ACCOUNTS RECEIVABLE (Continued)

16 應收賬款(續)

(a) Ageing analysis

The ageing analysis of accounts receivable from cash clients based on the settlement date as of the end of the reporting period is as follows:

(a) 賬齡分析

於報告期末之應收現金客戶賬款按 結算日之賬齡分析如下:

		2020 二零二零年 \$'000 千元	2019 二零一九年 \$'000 千元
Current	即期	65,283	48,011
Less than 1 month	少於1個月	141,064	122,437
1 to 3 months	1至3個月	34,543	16,317
More than 3 months	多於3個月	22,590	38,586
		198,197	177,340
		263,480	225,351

Accounts receivable from cash clients relate to a wide range of customers for whom there was no recent history of default. These receivables are secured by their portfolios of securities. Cash clients are required to place deposits as prescribed in the Group's credit policy before execution of any purchase transactions. At 31 March 2020, the total market value of their portfolios of securities was \$1,669,623,000 (2019: \$1,420,498,000).

應收現金客戶賬款涉及多名近期並無欠款記錄之客戶。該等應收款項由其證券組合作抵押。於執行任何購買交易前,現金客戶須按本集團之信貸政策存款。於二零二零年三月三十一日,其證券組合之總市值為1,669,623,000元(二零一九年:1,420,498,000元)。

(Expressed in Hong Kong dollars unless otherwise indicated) (除另有指明外,以港元列示)

16 ACCOUNTS RECEIVABLE (Continued)

(a) Ageing analysis (Continued)

Margin clients are required to pledge securities collateral to the Group in order to obtain credit facilities for securities trading. The amount of credit facilities granted to them is determined by the discounted value of securities accepted by the Group. At 31 March 2020, margin loans due from margin clients were current and repayable on demand except for \$90,000 (2019: \$908,000) where the margin loans were past due. \$18,000 (2019: \$850,000) were past due for less than 1 month. \$1,000 (2019: \$Nil) were past due for 1 to 3 months. \$5,000 (2019: \$33,000) were past due for 3 months to 1 year. \$66,000 (2019: \$25,000) were past due for over 1 year following the trading suspension of the pledged securities. At 31 March 2020, the total market value of securities pledged as collateral in respect of the loans to borrowing margin clients and all margin clients were \$10,376,614,000 and \$14,641,209,000 respectively (2019: \$12,935,717,000 and \$17,689,627,000 respectively). Margin loans that were past due relate to a number of independent customers that have a good track record with the Group.

For accounts receivable relating to subscriptions of new shares in IPO, no ageing analysis of subscriptions of new shares in IPO is disclosed as the ageing analysis does not give additional value in view of the nature of this business.

The fair value of accounts receivables from cash client, margin clients and subscription in new shares in IPO is determined by the fair value of collaterals, capped by the principal amount and accrued interest, without discounting.

16 應收賬款(續)

(a) 賬齡分析(續)

孖展客戶須向本集團抵押證券抵押 品,以就證券交易獲取信貸融資。 授予彼等之信貸融資金額按本集團 所接納證券之貼現價值釐定。於二 零二零年三月三十一日,除90,000元 (二零一九年:908,000元)之孖展貸 款逾期外,應收孖展客戶之孖展貸 款為即期及須按要求償還。18,000 元(二零一九年:850,000元)逾期少 於一個月,1,000元(二零一九年:無) 逾期一至三個月,5,000元(二零一九 年:33,000元)逾期三個月至一年, 66,000元(二零一九年:25,000元)於 已抵押證券暫停買賣後逾期超過一 年。於二零二零年三月三十一日, 就有關借款孖展客戶及全部孖展客 戶獲授貸款已抵押作為抵押品之證 券總市值分別為10.376,614,000元及 14,641,209,000元(二零一九年:分別 為12.935.717.000元及17.689.627.000 元)。逾期孖展貸款涉及若干與本集 團有良好往績紀錄之獨立客戶。

就認購首次公開發售新股之應收賬款而言,鑑於此項業務之性質,賬齡分析並無帶來額外價值,故無披露任何認購首次公開發售新股之賬齡分析。

應收現金客戶、孖展客戶及認購首次 公開發售新股之賬款之公平值乃按 抵押品之公平值釐定,上限為本金額 及應計利息,不予貼現。

(Expressed in Hong Kong dollars unless otherwise indicated) (除另有指明外,以港元列示)

16 ACCOUNTS RECEIVABLE (Continued)

(a) Ageing analysis (Continued)

Accounts receivable from clearing houses, brokers and dealers are current. These represent (1) pending trades arising from the business of dealing in securities, which are normally due within a few days after the trade date and (2) margin deposits arising from the business of dealing in futures and options contracts.

(b) Loss allowance of accounts receivable

Loss allowance in respect of accounts receivable are recorded using an allowance account unless the Group is satisfied that recovery of the amount is remote, in which case the loss is written off against the accounts receivable directly.

The movement in the loss allowance during the year is as follows:

16 應收賬款(續)

(a) 賬齡分析(續)

應收結算所、經紀及交易商之賬款 為即期,有關賬款來自(1)買賣證券業 務之待結算買賣交易,一般於交易日 後數日內到期及(2)買賣期貨及期權 合約業務之孖展保證金。

(b) 應收賬款虧損撥備

應收賬款之虧損撥備以撥備賬記賬, 惟本集團信納收回款項之可能性渺 茫者除外,在此情況下,虧損直接與 應收賬款撇銷。

虧損撥備年內之變動如下:

		2020 二零二零年 \$'000 千元	2019 二零一九年 \$'000 千元
At 1 April	於四月一日	183	331
Amounts written off as uncollectible	因不可收回而撇銷之款項	_	(331)
First adoption of HKFRS 9	首次採用香港財務報告		
	準則第9號	_	183
Provision for impairment loss recognised	已確認減值虧損之撥備	322	_
At 31 March	於三月三十一日	505	183

(Expressed in Hong Kong dollars unless otherwise indicated) (除另有指明外,以港元列示)

17 OTHER RECEIVABLES, DEPOSITS AND 17 其他應收款項、按金及預付款項 PREPAYMENTS

		2020 二零二零年 \$'000 千元	2019 二零一九年 \$'000 千元
Rental and utility deposits	租金及水電費按金	20,875	32,999
Prepayments	預付款項	4,642	6,745
Other receivables	其他應收款項	17,911	8,232
		43,428	47,976
Less: Loss allowance	減:虧損撥備	(43)	(27)
		43,385	47,949

Included in the above balances are amounts of \$16,944,000 as at 31 March 2020 (2019: \$21,109,000) which are expected to be recovered in more than one year.

於二零二零年三月三十一日,計入上述結 餘之款項為16,944,000元(二零一九年: 21,109,000元),預期將於一年後收回。

18 CASH AND CASH EQUIVALENTS

18 現金及現金等價物

(a) Cash and cash equivalents comprise:

(a) 現金及現金等價物包括:

		2020 二零二零年 \$'000 千元	2019 二零一九年 \$'000 千元
Deposits with banks	銀行存款	56,253	71,891
Cash at bank and in hand	銀行及手頭現金	421,721	329,627
		477,974	401,518
Less: Loss allowance	減:虧損撥備	(317)	(264)
		477,657	401,254

The Group maintains segregated accounts with authorised institutions to hold client money in the normal course of business.

At 31 March 2020, client money maintained in segregated accounts not otherwise dealt with in the financial statements amounted to \$8,355,102,000 (2019: \$8,127,351,000).

本集團於認可機構設有獨立賬戶,於日常 業務過程中持有客戶資金。

於二零二零年三月三十一日,存置於獨立 賬戶且並無於財務報表其他部分處理之 客戶資金為8,355,102,000元(二零一九年: 8,127,351,000元)。

(Expressed in Hong Kong dollars unless otherwise indicated) (除另有指明外,以港元列示)

18 CASH AND CASH EQUIVALENTS (Continued)

18 現金及現金等價物(續)

- (b) Reconciliation of profit before taxation to cash generated from operating activities:
- (b) 除税前溢利與經營業務所得現金 之對賬:

		2020 二零二零年 \$'000 千元	2019 二零一九年 \$'000 千元
Profit before taxation	除税前溢利	528,911	499,185
Adjustments for: Amortisation and depreciation	就以下各項作出調整: 攤銷及折舊	89,635	18,839
Finance costs	財務成本	138,178	140,600
Dividend income	股息收入	(214)	(1,641)
Interest income (excluding interest income from	利息收入(不包括孖展及 首次公開發售		
margin and IPO financings)	融資之利息收入)	(167,326)	(141,944)
Net foreign exchange loss/(gain)	外滙虧損/(收益)淨額	10,033	(4,473)
Loss/(gain) on disposals of property,	出售物業、廠房及		
plant and equipment	設備之虧損/(收益)	385	(102)
Net loss arising from disposal of	出售按公平值計入損益之		
financial assets at fair value	金融資產所產生之		4.404
through profit or loss	淨虧損	3,130	4,124
Net unrealised (gain)/loss on financial assets at fair value through	按公平值計入損益之 金融資產之未變現		
profit or loss	^{並 融 員 産 と 不 愛 境 淨 (收 益) ∕ 虧 損}	(1,059)	889
Others	其他	111	(264)
Citions	八匹		(204)
Changes in working capital:	營運資金變動:		
(Increase)/decrease in other	其他非流動資產		
non-current assets	(增加)/減少	(27,631)	60,338
Decrease in accounts receivable	應收賬款減少	1,617,016	4,587,298
Decrease/(increase) in other receivables,	其他應收款項、按金及		
deposits and prepayments	預付款項減少/(增加)	4,546	(15,345)
Increase/(decrease) in accounts payable	應付賬款增加/(減少)	91,719	(469,548)
Increase/(decrease) in accrued expenses	應計開支及其他應付		
and other payables	款項增加/(減少)	9,958	(32,396)
Cash generated from operations	經營業務所得現金	2,297,392	4,645,560

Note: The Group has initially applied HKFRS 16 at 1 April 2019 using the modified retrospective approach. Under this approach, the comparative information is not restated. See note 3.

附註: 本集團已於二零一九年四月一日 使用經修改追溯法初始應用香港 財務報告準則第16號。根據該方 法,比較資料未經重列。見附註 3。

(Expressed in Hong Kong dollars unless otherwise indicated) (除另有指明外,以港元列示)

18 CASH AND CASH EQUIVALENTS (Continued) 18 現金及現金等價物(續)

(c) Reconciliation of liabilities arising from financing activities:

(c) 融資活動產生的負債之對賬:

		Bank loans	Lease liabilities	Amount due to a related company 應付一間 關連款	Accounts payable	Total
		銀行貸款 \$'000 千元	租賃負債 \$'000 千元	款項 \$'000 千元	應付賬款 \$'000 千元	總計 \$'000 千元
At 1 April 2018	於二零一八年	0.405.005			. 705 . 05	
Changes from financing cash flows:	四月一日 融資現金流之變動:	8,165,885	_	_	1,705,125	9,871,010
Repayment of bank loans Proceeds from amount due to a related company	償還銀行貸款 應付一間關連 公司款項之	(4,705,294)	_	_	_	(4,705,294)
Other borrowing cost paid	所得款項 已付其他借貸	_	_	200,076	_	200,076
Changes from operating cash	成本	(129,642)	_	(9,888)	(1,070)	(140,600)
flows: Change in accounts payable	變動: 應付賬款變動				(469,548)	(469,548)
Exchange adjustments Interest expenses	滙兑調整 利息開支	(15,076) 129,642	_ _ _	9,888	(9,368) 1,070	(24,444) 140,600
At 31 March 2019	於二零一九年 三月三十一日	3,445,515	_	200,076	1,226,209	4,871,800
Impact on initial adoption of HKFRS 16	初始採用香港財務 報告準則第16號 之影響	_	36,259	_	_	36,259
At 1 April 2019	於二零一九年	0.445.545		000.070	4 000 000	
Changes from financing cash flows:		3,445,515	36,259	200,076	1,226,209	4,908,059
Repayment of bank loans Proceeds from amount due to a related company	償還銀行貸款 應付一間關連 公司款項之	(582,204)	-	-	-	(582,204)
Other borrowing cost paid	所得款項 已付其他借貸	-	-	60	-	60
Capital element of lease	成本 已付租賃租金之	(122,353)	_	(11,014)	(973)	(134,340)
rentals paid Interest element of lease	資本部分 已付租賃租金之	-	(70,244)	-	-	(70,244)
rentals paid Changes from operating cash	利息部分	-	(3,838)	-	-	(3,838)
flows:	變動: 應付賬款變動					
Change in accounts payable	應 的 账 从 変 勤		_	_	91,719	91,719
Exchange adjustments Increase in lease liabilities from entering into new	世兄嗣登 因訂立新租賃而 増加租賃負債	(4,522)	_	_	(16,660)	(21,182)
leases Interest expenses	利息開支	_ 122,353	152,934 3,838	_ 11,014	_ 973	152,934 138,178
At 31 March 2020	於二零二零年 三月三十一日	2,858,789	118,949	200,136	1,301,268	4,479,142

(Expressed in Hong Kong dollars unless otherwise indicated) (除另有指明外,以港元列示)

18 CASH AND CASH EQUIVALENTS (Continued)

18 現金及現金等價物(續)

(d) Total cash outflow for leases

(d) 租賃現金流出總額

Amounts included in the cash flow statement for leases comprise the following:

現金流量表所列租賃款項包括:

		2020 二零二零年 \$'000 千元	2019 二零一九年 \$'000 千元
Within operating cash flows	於經營活動現金流量內	98	65,198
Within financing cash flows	於融資活動現金流量內	74,082	
		74,180	65,198

Note: As explained in the note to note 18(b), the adoption of HKFRS 16 introduces a change in classification of cash flows of certain rentals paid on leases. The comparative amounts have not been restated.

附註: 誠如附註18(b)之附註所闡釋,採 用香港財務報告準則第16號引入 若干已付租賃租金現金流量分類 變動,比較數字未經重列。

19 INVESTMENT IN SUBSIDIARIES

19 於附屬公司之投資

At 31 March 2020, the Company had direct or indirect interests in the following subsidiaries, all of which are private companies, particulars of which are set out below:

於二零二零年三月三十一日,本公司於以 下附屬公司擁有直接或間接權益,該等附 屬公司均為私人公司,詳情載列如下:

Name of company 公司名稱	Place and date of incorporation 註冊成立地點及日期	Issued and fully paid-up capital 已發行及繳足股本	Attributable equity interest 應佔股本權益 Direct Indire 直接 問	st Principal activities 主要業務
Bright Smart Investment Holdings Limited 耀才投資控股有限公司	British Virgin Islands (BVI)/ 22 October 2009 英屬處女群島/ 二零零九年十月二十二日	US\$100 100美元	100%	— Investment holding 投資控股
Choice Max Limited 滿擇有限公司	British Virgin Islands (BVI)/ 2 April 2014 英屬處女群島/ 二零一四年四月二日	US\$1 1美元	100%	 Investment holding 投資控股
Fine Profit Investments Limited 秀潤投資有限公司	British Virgin Islands (BVI)/ 21 August 2018 英屬處女群島/ 二零一八年八月二十一日	US\$1 1美元	100%	 Investment holding 投資控股
Marick Investments Limited	British Virgin Islands (BVI)/ 15 April 2014 英屬處女群島/ 二零一四年四月十五日	US\$1 1美元	100%	 Investment holding 投資控股

(Expressed in Hong Kong dollars unless otherwise indicated) (除另有指明外,以港元列示)

19 INVESTMENT IN SUBSIDIARIES (Continued) 19 於附屬公司之投資(續)

Name of company 公司名稱	Place and date of incorporation 註冊成立地點及日期	Issued and fully paid-up capital 已發行及繳足股本	paid-up capital equity intere 已發行及繳足股本 應佔股本權義 Direct Indi		Principal activities 主要業務
Bright Smart Advertising Company Limited	Hong Kong/ 2 March 2020 香港/ 二零二零年三月二日	HK\$1 1港元	五 以	間接 100%	Inactive 暫無營業
Bright Smart Asset Management Limited 耀才資產管理有限公司	Hong Kong/ 18 August 2011 香港/ 二零一一年八月十八日	HK\$5,000,000 5,000,000港元	-	100%	Asset management services 資產管理服務
Bright Smart Easy Finance Company Limited 耀才易借財務有限公司	Hong Kong/ 6 March 2014 香港/ 二零一四年三月六日	HK\$1 1港元	-	100%	Inactive 暫無營業
Bright Smart Finance Channel Management Limited 耀才財經台管理有限公司	Hong Kong/ 22 May 2014 香港/ 二零一四年五月二十二日	HK\$1 1港元	-	100%	Administrative services 行政服務
Bright Smart Finance Online Channel Limited 耀才財經網上直播有限公司	Hong Kong/ 22 May 2014 香港/ 二零一四年五月二十二日	HK\$1 1港元	-	100%	Production and broadca finance programs 製作及廣播財經節目
Bright Smart Financial Technology Limited 耀才金融科技有限公司	Hong Kong/ 7 September 2018 香港/ 二零一八年九月七日	HK\$1 1港元	-	100%	Inactive 暫無營業
Bright Smart Forex Limited 耀才環球外滙有限公司	Hong Kong/ 23 April 2012 香港/ 二零一二年 四月二十三日	HK\$30,000,000 30,000,000港元	-	100%	Forex trading service 外滙交易服務
Bright Smart Futures & Commodities Co., Ltd 耀才期貨及商品有限公司	Hong Kong/ 14 November 1995 香港/ 一九九五年十一月十四日	HK\$214,000,000 214,000,000港元	-	100%	Futures and commoditie broking 期貨及商品經紀
Bright Smart Global Bullion Limited 羅才環球金業有限公司	Hong Kong/ 10 October 2012 香港/ 二零一二年十月十日	HK\$10,000 10,000港元	_	100%	Bullion dealing and provision of bullion trading service to customer 貴金屬買賣及向客戶提付貴金屬交易服務

(Expressed in Hong Kong dollars unless otherwise indicated) (除另有指明外,以港元列示)

19 INVESTMENT IN SUBSIDIARIES (Continued) 19 於附屬公司之投資(續)

Name of company 公司名稱	Place and date of incorporation 註冊成立地點及日期	Issued and fully paid-up capital 已發行及繳足股本	Attribu equity in 應佔股本 Direct 直接	terest	Principal activities 主要業務
Bright Smart Investment Consultancy (China) Company Limited 耀才投資諮詢顧問(中國)有限公司	Hong Kong/ 9 November 2010 香港/ 二零一零年十一月九日	HK\$1 1港元	-	100%	Investment holding 投資控股
Bright Smart Promotion Limited 耀才推廣有限公司	Hong Kong/ 25 August 2015 香港/ 二零一五年八月二十五日	HK\$1 1港元	-	100%	Administrative services 行政服務
Bright Smart Property Management Limited 耀才物業管理有限公司	Hong Kong/ 31 March 2014 香港/ 二零一四年三月三十一日	HK\$1 1港元	-	100%	Administrative services 行政服務
Bright Smart Property Management Service Limited 耀才物業管理服務有限公司	Hong Kong/ 22 August 2017 香港/ 二零一七年八月二十二日	HK\$1 1港元	-	100%	Administrative services 行政服務
Bright Smart Securities International (H.K.) Limited 耀才證券國際(香港)有限公司	Hong Kong/ 10 August 1998 香港/ 一九九八年八月十日	HK\$1,141,000,000 1,141,000,000港元	-	100%	Securities broking and margin financing 證券經紀及孖展融資
Charm Capital Limited 曦資有限公司	Hong Kong/ 18 February 2016 香港/ 二零一六年二月十八日	HK\$1 1港元	-	100%	Administrative services 行政服務
Everlasting Source Limited 粵彩有限公司	Hong Kong/ 8 December 2010 香港/ 二零一零年十二月八日	HK\$1 1港元	-	100%	Administrative services 行政服務
Glow Dragon Limited 晴龍有限公司	Hong Kong/ 21 January 2010 香港/ 二零一零年一月二十一日	HK\$1 1港元	-	100%	Administrative services 行政服務
Huge Dynasty Limited 展躍有限公司	Hong Kong/ 13 January 2010 香港/ 二零一零年一月十三日	HK\$1 1港元	-	100%	Administrative services 行政服務

(Expressed in Hong Kong dollars unless otherwise indicated) (除另有指明外,以港元列示)

19 INVESTMENT IN SUBSIDIARIES (Continued) 19 於附屬公司之投資(續)

Name of company 公司名稱	Place and date of incorporation 註冊成立地點及日期	Issued and fully paid-up capital 已發行及繳足股本	Attributable equity interest 應佔股本權益 Direct Indirect 直接 間接	
Ideal Magic Limited 裕驊有限公司	Hong Kong/ 13 January 2010 香港/ 二零一零年一月十三日	H K\$1 1港元	– 100%	Administrative services 行政服務
Merit Act Limited 浤烽有限公司	Hong Kong/ 3 November 2009 香港/ 二零零九年十一月三日	HK\$1 1港元	- 100%	Administrative services 行政服務
Rainbow Town Limited 虹域有限公司	Hong Kong/ 8 October 2015 香港/ 二零一五年十月八日	HK\$1 1港元	– 100%	Administrative services 行政服務
Victor Tone Limited 圍通有限公司	Hong Kong/ 21 January 2010 香港/ 二零一零年一月二十一日	HK\$1 1港元	– 100%	Administrative services 行政服務
耀才投資諮詢(深圳)有限公司 (Note)(附註)	People's Republic of China/ 10 January 2011 中華人民共和國/ 二零一一年一月十日	HK\$1,600,000 1,600,000港元	– 100%	Inactive 暫無營業

Note: It is registered as a wholly foreign-owned enterprise under the laws of the People's Republic of China.

附註: 此公司乃根據中華人民共和國法律註冊 為一間外商獨資企業。

20 ACCOUNTS PAYABLE

20 應付賬款

		2020 二零二零年 \$'000 千元	2019 二零一九年 \$'000 千元
Accounts payable	應付賬款		
 Cash clients 	- 現金客戶	343,920	298,822
 Margin clients 	- 孖展客戶	628,132	750,347
 Clearing houses 	- 結算所	307,416	139,275
- Brokers	— 經紀	21,800	37,765
		1,301,268	1,226,209

All of the accounts payable are expected to be settled within one year or are repayable on demand.

所有應付賬款預期於一年內償還或須按要 求償還。

(Expressed in Hong Kong dollars unless otherwise indicated) (除另有指明外,以港元列示)

21 ACCRUED EXPENSES AND OTHER PAYABLES

21 應計開支及其他應付款項

		2020 二零二零年 \$'000 千元	2019 二零一九年 \$'000 千元
Commission rebate payable	應付佣金回贈	26,948	19,128
Accrued bonuses	應計花紅	6,180	7,902
Stamp duty, trading levy and trading fee	應付印花税、交易徵費及		
payables	交易費	8,572	6,473
Receipt in advance	預收款項	2,891	2,166
Other payables	其他應付款項	27,718	18,078
		72,309	53,747

Included in the above balances are amounts of \$7,238,000 as at 31 March 2020 (2019: \$Nil) which are expected to be settled in more than one year.

於二零二零年三月三十一日,計入上述結 餘之款項為7,238,000元(二零一九年:零元),乃預期於一年後償付。

22 BANK LOANS

22 銀行貸款

		2020 二零二零年 \$'000 千元	2019 二零一九年 \$'000 千元
Secured loans — Bank loans	有抵押貸款 - 銀行貸款	2,423,789	3,265,515
Unsecured loans	無抵押貸款	, 2, 22	-,,-
- Bank loans	- 銀行貸款	435,000	180,000
		2,858,789	3,445,515

All the bank loans are repayable within one year and classified as current liabilities. The carrying amounts of the bank borrowings approximate their fair value.

The bank loans as at 31 March 2020 are interest-bearing. Securities collateral deposited by the Group's margin clients was re-pledged to banks to secure loan facilities. Such banking facilities were utilised to the extent of \$2,423,789,000 (2019: \$3,265,515,000). The fair value of the collateral re-pledged to banks as at 31 March 2020 amounted to \$5,918,574,000 (2019: \$7,306,728,000).

所有銀行貸款須於一年內償還及分類為流動負債。銀行借貸之賬面值與其公平值相 若。

於二零二零年三月三十一日之銀行貸款均須計息。本集團孖展客戶存置之證券抵押品再抵押予銀行,以取得貸款融資。有關銀行融資已動用2,423,789,000元(二零一九年:3,265,515,000元)。於二零二零年三月三十一日,再抵押予銀行之抵押品公平值為5,918,574,000元(二零一九年:7,306,728,000元)。

(Expressed in Hong Kong dollars unless otherwise indicated) (除另有指明外,以港元列示)

23 LEASE LIABILITIES

23 租賃負債

The Group had obligations under contractual maturities of the lease liabilities as follows: 本集團應償還租賃負債之合約到期日如下:

	As at 31 M 於二零二零年		As at 1 April 2019 於二零一九年四月一日		
	Present value		Present value		
	of the minimum	Total minimum	of the minimum	Total minimum	
	lease payments	lease payment	lease payments	lease payment	
	最低租賃款項現值	最低租賃款項總額	最低租賃款項現值	最低租賃款項總額	
	\$'000	\$'000	\$'000	\$'000	
	千元	千元			
Within one year 一年內	59,845	62,245	19,521	20,222	
After one year but within 一年後但於五年內					
five years	59,104	59,983	16,738	17,169	
	118,949	122,228	36,259	37,391	
Less: total future lease 減:未來租賃開支總額					
expense		(3,279)		(1,132)	
Present value of lease 租賃負債現值					
liabilities		118,949		36,259	

24 EMPLOYEE RETIREMENT BENEFITS — DEFINED CONTRIBUTION RETIREMENT PLAN

The Group operates a Mandatory Provident Fund Scheme ("the MPF scheme") under the Hong Kong Mandatory Provident Fund Schemes Ordinance for employees employed under the jurisdiction of the Hong Kong Employment Ordinance and not previously covered by the defined benefit retirement plan. The MPF scheme is a defined contribution retirement plan administered by independent trustees. Under the MPF scheme, the employer and its employees are each required to make contributions to the plan at 5% of the employees' relevant income, subject to a cap of monthly relevant income of \$30,000 (2019: \$30,000). Contributions to the plan vest immediately.

24 僱員退休福利 ─ 定額供款退休 計劃

本集團根據香港強制性公積金計劃條例為根據香港僱傭條例於司法權區聘用及以往不受定額福利退休計劃保障之僱員營辦強制性公積金計劃(「強積金計劃」)。強積金計劃為定額供款退休計劃,由獨立信託人管理。根據強積金計劃,僱主及其僱員相關收入之5%向計劃作出供款,惟以每月相關收入30,000元(二零一九年:30,000元)為上限。計劃供款即時歸屬。

(Expressed in Hong Kong dollars unless otherwise indicated) (除另有指明外,以港元列示)

25 INCOME TAX IN THE CONSOLIDATED STATEMENT OF FINANCIAL POSITION

25 綜合財務狀況表之所得税

- (a) Current taxation in the consolidated statement of financial position represents:
- (a) 綜合財務狀況表之即期税項指:

		2020 二零二零年 \$'000 千元	2019 二零一九年 \$'000 千元
Provision for Hong Kong Profits Tax	年內香港利得税開支		
expense for the year	撥備	57,867	54,776
Provisional Profits Tax paid	已付暫繳利得税	(53,810)	(64,111)
		4,057	(9,335)
Represented by:	以下列各項表示:		_
Current taxation	即期税項	5,378	2,487
Tax recoverable	可退回税項	(1,321)	(11,822)

(Expressed in Hong Kong dollars unless otherwise indicated) (除另有指明外,以港元列示)

25 INCOME TAX IN THE CONSOLIDATED

STATEMENT OF FINANCIAL POSITION

(Continued)

(b)(i) Deferred tax assets and liabilities represents:

The components of deferred tax liabilities/(assets) recognised in the consolidated statement of financial position and the movements during the year are as follows:

25 綜合財務狀況表之所得税(續)

(b)(i) 遞延税項資產及負債指:

於綜合財務狀況表確認之遞延税項 負債/(資產)組成部分及年內變動如

		Credit loss allowance 信貸虧橫 器(\$'000 千元	Accrued bonuses 應計花紅 \$'000 千元	Differences between depreciation allowance and the related depreciation 折舊撥備與 相關折舊之差異 \$'000 千元	Total 總計 \$'000 千元
Deferred tax liabilities/(assets) arising from:	因以下各項而產生之遞延税項 負債/(資產):				
At 1 April 2018 Impact on initial adoption of HKFRS 9	於二零一八年四月一日 初始採用香港財務報告準則 第9號之影響	— (78)	(2,332)	(1,658)	(3,990) (78)
Adjusted balance at 1 April 2018 Charged to consolidated statement of	於二零一八年四月一日 調整後之結餘 於綜合全面收益表扣除	(78)	(2,332)	(1,658)	(4,068)
comprehensive income (note 8(a))	(附註8(a))	_	1,022	2,979	4,001
At 31 March 2019	於二零一九年三月三十一日	(78)	(1,310)	1,321	(67)
At 1 April 2019 (Credited)/charged to consolidated statement of comprehensive income	於二零一九年四月一日 於綜合全面收益表(計入)/ 扣除 <i>(附註8(a))</i>	(78)	(1,310)	1,321	(67)
(note 8(a))		(65)	281	(271)	(55)
At 31 March 2020	於二零二零年三月三十一日	(143)	(1,029)	1,050	(122)

(b)(ii) Reconciliation to the consolidated statement of financial position

(b)(ii) 與綜合財務狀況表之對賬

		2020 二零二零年 \$'000 千元	2019 二零一九年 \$'000 千元
Net deferred tax asset recognised in the consolidated statement of financial position Net deferred tax liabilities recognised in the consolidated statement of financial	已於綜合財務狀況表中確認之遞延税項資產淨值 已於綜合財務狀況表中確認	(122)	(84)
position	淨值	_	17
		(122)	(67)

(Expressed in Hong Kong dollars unless otherwise indicated) (除另有指明外,以港元列示)

26 CAPITAL, RESERVES AND DIVIDENDS

26 資本、儲備及股息

(a) Movement in components of equity

The reconciliation between the opening and closing balances of each component of the Group's consolidated equity is set out in the consolidated statement of changes in equity. Details of the changes in the Company's individual components of equity between the beginning and the end of the year are set out below:

(a) 權益組成部分之變動

本集團綜合權益各組成部分年初與 年末結餘之對賬載於綜合權益變動 表。本公司個別權益組成部分於年初 及年末間之變動詳情載列如下:

The Company

本公司

		Share capital 股本 \$'000 千元	Share premium 股份溢價 \$'000 千元	Share option reserve 購股權儲備 \$'000 千元	Retained profits 保留溢利 \$'000 千元	Total equity 權益總值 \$'000 千元
At 1 April 2018	於二零一八年四月一日	509,189	738,020	7,399	51,110	1,305,718
Profit and total comprehensive	年內溢利及全面收益總額					
income for the year		_	_	_	110,975	110,975
Dividend paid during the year	年內派付之股息	_	_	_	(154,454)	(154,454)
Transfer of reserve upon lapse of	購股權失效後轉撥					
share options	儲備	_	_	(7,399)	7,399	_
At 31 March 2019	於二零一九年					
	三月三十一日	509,189	738,020	_	15,030	1,262,239
At 1 April 2019	於二零一九年四月一日	509,189	738,020	-	15,030	1,262,239
Profit and total comprehensive	年內溢利及全面收益總額					
income for the year		-	-	_	1,477,745	1,477,745
Dividend paid during the year	年內派付之股息	-	-	-	(1,490,226)	(1,490,226)
At 31 March 2020	於二零二零年					
	三月三十一日	509,189	738,020	-	2,549	1,249,758

(Expressed in Hong Kong dollars unless otherwise indicated) (除另有指明外,以港元列示)

26 CAPITAL, RESERVES AND DIVIDENDS

26 資本、儲備及股息(續)

(Continued)

(b) Dividends

(b) 股息

(i) Dividends payable to equity shareholders of the Group attributable to the year

Dividends declared in respect of the current year are as follows:

(i) 本集團權益股東應佔本年度 應付股息

就本年度已宣派之股息如下:

		2020 二零二零年 \$'000 千元	2019 二零一九年 \$'000 千元
Final dividend proposed after the end of the reporting period of 28.0 cents per ordinary share (2019: 7.8 cents per ordinary share) (2019 and 2020: 1,697,296,308 shares)	於報告期末後建議末期 股息每股普通股28.0仙 (二零一九年:每股普通股 7.8仙)(二零一九年及二零二 零年:1,697,296,308股)	475,243	132,389
Special dividend declared and paid of 80.0 cents per share on 1,697,296,308 shares	就1,697,296,308股股份 宣派及支付特別股息 每股80.0仙	1,357,837	

The final dividend proposed after the end of the reporting period is subject to approval of the shareholders at the forthcoming annual general meeting of the Company and has not been recognised as a liability at the end of the reporting period. 報告期末後建議末期股息須待 股東於本公司應屆股東週年大 會上批准後方可作實,且並無 於報告期末確認為負債。

(ii) Dividends payable to equity shareholders of the Group attributable to the previous financial year, approved and paid during the year: (ii) 本集團權益股東應佔上一財政 年度之應付股息(年內已批准及 派付):

		2020 二零二零年 \$'000 千元	2019 二零一九年 \$'000 千元
Final dividend in respect of previous financial year, approved and paid during the year, of 7.8 cents per ordinary share (2019: 9.1 cents per ordinary share) (2019 and 2020: 1,697,296,308 shares)	上一財政年度之末期股息每股普通股7.8仙(年內已批准及派付)(二零一九年:每股普通股9.1仙)(二零一九年及二零二零年:1,697,296,308股)	132,389	154,454

(Expressed in Hong Kong dollars unless otherwise indicated) (除另有指明外,以港元列示)

26 CAPITAL, RESERVES AND DIVIDENDS

26 資本、儲備及股息(續)

(Continued)

(c) Share capital

(c) 股本

			20 ニ零年		
		No. of shares 股份數目	Nominal value 面值 \$'000 千元	No. of shares 股份數目	Nominal value 面值 \$'000 千元
Authorised ordinary shares of \$0.30 each:	每股面值 0.30 元的 法定普通股:				
At 1 April/31 March	於四月一日/ 三月三十一日	10,000,000,000	3,000,000	10,000,000,000	3,000,000
Issued and fully paid:	已發行及繳足:				
At 1 April/31 March	於四月一日/ 三月三十一日	1,697,296,308	509,189	1,697,296,308	509,189

The holders of ordinary shares are entitled to receive dividends as declared from time to time and are entitled to one vote per share at meetings of the Company. All ordinary shares rank equally with regard to the Company's residual assets.

During the year ended 31 March 2019 and 31 March 2020, no share options were exercised to subscribe for any ordinary shares.

(d) Nature and purpose of reserve

(i) Share premium

Under the Companies Law of the Cayman Islands, the share premium account of the Company may be applied for payment of distributions or dividends to shareholders provided that immediately following the date on which the distribution or dividend is proposed to be paid, the Company is able to pay its debts as they fall due in the ordinary course of business.

普通股持有人有權收取不時宣派之 股息及有權於本公司大會上就每股股份投一票。就本公司剩餘資產而言, 所有普通股均享有同等地位。

於截至二零一九年三月三十一日及二 零二零年三月三十一日止年度,並無 行使購股權認購普通股。

(d) 儲備性質及目的

(i) 股份溢價

根據開曼群島公司法,本公司 之股份溢價賬可用於向股東支 付分派或股息,前提是緊隨擬 支付分派或股息日期後,本公司 有能力在日常業務過程中償付 其到期債務。

(Expressed in Hong Kong dollars unless otherwise indicated) (除另有指明外,以港元列示)

26 CAPITAL, RESERVES AND DIVIDENDS

(Continued)

(d) Nature and purpose of reserve (Continued)

(ii) Exchange reserve

The exchange reserve comprises all foreign exchange differences arising from the translation of the financial statements of foreign operations as well as the effective portion of any foreign exchange differences arising from hedges of the net investment in these foreign operations. The reserve is dealt with in accordance with the accounting policies set out in note 2(q).

(iii) Merger reserve

On 29 June 2010, the Company acquired the entire issued share capital of Bright Smart Futures & Commodities Co., Ltd, Bright Smart Securities International (H.K.) Limited and Merit Act Limited through Bright Smart Investment Holdings Limited from their respective shareholders. The difference between the nominal value of the share capital of the subsidiaries acquired as a result of the restructuring exercise and the nominal value of the share capital of the Company issued in exchange thereof is treated as an equity movement and recorded in "Merger reserve".

(vi) Distributability of reserve

The reserves of the Company are distributable to the equity shareholders subject to the provisions of the Company's Memorandum and Articles of Association and provided that immediately following the distribution the Company is able to pay its debts as they fall due in the ordinary course of business.

At 31 March 2020, the aggregate amount of reserves available for distribution to equity shareholders of the Company was \$740,569,000 (2019: \$753,050,000).

26 資本、儲備及股息(續)

(d) 儲備性質及目的(續)

(ii) 雁 兑 儲 備

滙兑儲備包含所有產生自換算海外業務財務報表之外滙差額及因對沖此等海外業務淨投資而產生之任何有效外滙差額部分。有關儲備按照附註2(q)所載之會計政策處理。

(iii) 合併儲備

(vi) 分派儲備

根據本公司之組織章程大綱及 細則條文,並在緊隨作出分派 後本公司可償還於日常業務過 程中到期債務之前提下,本公司 可向權益股東分派儲備。

於二零二零年三月三十一日,可供分派予本公司權益股東之儲備總金額為740,569,000元(二零一九年:753,050,000元)。

(Expressed in Hong Kong dollars unless otherwise indicated) (除另有指明外,以港元列示)

26 CAPITAL, RESERVES AND DIVIDENDS

26 資本、儲備及股息(續)

(Continued)

(e) Capital management

The Group's primary objective when managing capital is to safeguard the Group's ability to continue as a going concern, so that it can continue to provide returns for shareholders and benefits for other stakeholders, by pricing products and services commensurately with the level of risk and by securing access to finance at a reasonable cost. In addition, certain subsidiaries of the Group licensed by the Securities and Futures Commission ("SFC") are obliged to meet the regulatory liquid capital requirements under the Securities and Futures (Financial Resources) Rules ("FRR") at all times.

The Group actively and regularly reviews and manages its capital structure to maintain a balance between the higher shareholder returns that might be possible with higher levels of borrowings and the advantages and security afforded by a sound capital position, and make adjustments to the capital structure in light of changes in economic conditions. For the licensed subsidiaries, the Group ensures each of them maintains a liquid capital level adequate to support the level of activities with sufficient buffer to accommodate for increases in liquidity requirements arising from potential increases in the level of business activities. During the financial year, all the licensed subsidiaries complied with the liquid capital requirements under the FRR.

(e) 資本管理

本集團管理資本之首要目標為保障本 集團持續經營之能力,透過因應理檢 水平為產品及服務定價以及以合理 ,繼續為股東帶來可 為其他權益持有人帶來利益。(「「 養證券及期貨事務監察委員會(「「證」 會」)認可發牌之本集團若干附屬公財 資源)規則(「財政資源規則」)項下之 監管流動資金規定。

(Expressed in Hong Kong dollars unless otherwise indicated) (除另有指明外,以港元列示)

27 COMMITMENTS

27 承擔

(a) Capital commitments

Capital commitments outstanding at 31 March 2020 not provided for in the financial statements were as follows:

(a) 資本承擔

於二零二零年三月三十一日尚未於財 務報表撥備之資本承擔如下:

		2020 二零二零年 \$'000 千元	2019 二零一九年 \$'000 千元
Contracted for	 已訂約	2,745	3,408

(b) Operating lease commitments

(b) 經營租賃承擔

		2019 二零一九年 \$'000 千元
Within one year	一年內	70,208
After one year but within five years	一年後但於五年內	128,229
		198,437

The Group is the lessee in respect of a number of properties held under leases which were previously classified as operating leases under HKAS 17. The Group has initially applied HKFRS 16 using the modified retrospective approach. Under this approach, the Group adjusted the opening balances at 1 April 2019 to recognise lease liabilities relating to these leases (see note 3). From 1 April 2019 onwards, future lease payments are recognised as lease liabilities in the statement of financial position in accordance with the policies set out in note 2(f), and the details regarding the Group's future lease payments are disclosed in note 23.

(Expressed in Hong Kong dollars unless otherwise indicated) (除另有指明外,以港元列示)

28 FINANCIAL RISK MANAGEMENT AND FAIR VALUES

Exposure to credit, liquidity, interest rate, foreign currency and equity price risks arises in the normal course of the Group's business. The Group's exposure to these risks and the financial risk management policies and practices used by the Group to manage these risks are described below.

(a) Credit risk

The Group's credit risk is primarily attributable to amounts due from clients, brokers and clearing houses. The management has a credit policy in place and the exposure to the credit risk is monitored on an ongoing basis.

In respect of amounts due from clients, individual evaluations are performed on all clients (including cash and margin clients) based on underlying collateral. Cash clients are required to place deposits as prescribed in the Group's policy before execution of any purchase transactions. Receivables due from cash clients are due within the settlement period commonly adopted in the relevant market practices, which is usually within a few days from the trade date. Because accounts receivable from cash clients relate to a wide range of customers for whom there was no recent history of default, there has not been a significant change in credit quality and the balances are considered fully receivable, and the prescribed deposit requirements and the short settlement period involved, the credit risk arising from the amounts due from cash clients is considered low. The Group normally obtains liquid securities and/or cash deposits as collateral for providing financing to its cash and margin clients and has policy to manage these exposures on a fair value basis. Margin loans due from margin clients are repayable on demand. For commodities and futures brokerage, an initial margin is required prior to opening transaction. Market conditions and adequacy of securities collateral and margin deposits of each cash account, margin account and futures account are monitored by the management on a daily basis. Margin calls and forced liquidation are made where necessary.

28 財務風險管理及公平值

本集團之日常業務產生信貸、流動資金、 利率、外滙及股價風險。下文載述本集團 所面對之該等風險及本集團就管理此等風 險所採取之財務風險管理政策及慣例。

(a) 信貸風險

本集團之信貸風險主要來自應收客 戶、經紀及結算所之賬款。管理層 訂有信貸政策,並持續監控信貸風 險。

應收客戶賬款方面,所有客戶(包括 現金及孖展客戶)均須基於相關抵押 品接受個別評估。於執行任何購買 交易前,現金客戶須按本集團之政策 存款。應收現金客戶款項乃於相關市 場慣例普遍採用之結算期內到期,一 般為交易日後數天內。基於應收現金 客戶賬款涉及多名近期並無欠款紀 錄之客戶,信貸質素並無重大變動, 且有關結餘被視為可全數收回,而指 定存款規定及所涉及結算期短,故 應收現金客戶賬款產生之信貸風險 甚微。本集團一般會向其現金及孖展 客戶取得流動證券及/或現金存款作 為向彼等提供融資之抵押品,並訂有 政策按公平值管理該等風險。應收 孖展客戶之孖展貸款須按要求償還。 就商品及期貨經紀業務而言,於開倉 前須支付基本按金。管理層會每日 監察市況以及各現金賬戶、孖展賬戶 及期貨賬戶之證券抵押品及保證金 是否足夠,如有需要,會追繳保證金 及強行斬倉。

(Expressed in Hong Kong dollars unless otherwise indicated) (除另有指明外,以港元列示)

28 FINANCIAL RISK MANAGEMENT AND FAIR VALUES (Continued)

(a) Credit risk (Continued)

In respect of amounts receivable from brokers and clearing houses, credit risks are considered low as the Group normally enters into transactions with brokers and clearing houses which are registered with regulatory bodies and enjoy sound reputation in the industry.

The Group has no significant concentration of credit risk as credits are granted to a large population of clients.

The Group does not provide any other guarantees which would expose the Group to credit risk.

(b) Liquidity risk

Individual operating entities within the Group are responsible for their own cash management, including the raising of loans to cover expected cash demands, and to ensure compliance with FRR. The Group's policy is to regularly monitor its current and expected liquidity requirements and its compliance with lending covenants, to ensure that it maintains sufficient reserves of cash and adequate committed lines of funding from major financial institutions to meet its liquidity requirements in the short and long term.

The Group's policy is to regularly monitor current and expected liquidity requirements to ensure that it maintains sufficient reserves of cash and funding in the short and longer term. Except deferred tax liabilities, all of the Group's liabilities are expected to be settled within one year. The carrying amounts of all financial liabilities equal the contractual undiscounted cash outflow, except for bank loans of which the contractual undiscounted cash outflow as at 31 March 2020 amounted to \$2,859,590,000 (2019: \$3,445,546,000).

28 財務風險管理及公平值(續)

(a) 信貸風險(續)

由於本集團一般與已向監管機構註冊 且業內聲譽良好之經紀及結算所進 行交易,故應收經紀及結算所賬款 之信貸風險甚低。

由於本集團向眾多客戶提供信貸,故並無重大集中信貸風險。

本集團並無提供任何其他擔保,致 令本集團面對信貸風險。

(b) 流動資金風險

本集團內個別經營實體負責各自之現金管理,包括籌措貸款應付預期現金需要,並確保符合財政資源規則。本集團之政策為定期監管當前及預期流動資金需要,並遵守借貸契諾,確保維持足夠現金儲備及來自大型財務機構之充足承諾融資額度,以應付長短期流動資金需要。

本集團之政策為定期監管當前及預期流動資金需要,確保維持足夠現金及資金儲備應付長短期需要。除遞延税項負債外,本集團之所有負債直期期於一年內償付。所有金融負債之限期面值相等於已訂約未貼現現金流出量之已訂約未貼現是完計量為2,859,590,000元(二零一九年:3,445,546,000元)。

(Expressed in Hong Kong dollars unless otherwise indicated) (除另有指明外,以港元列示)

28 FINANCIAL RISK MANAGEMENT AND FAIR VALUES (Continued)

(c) 利率風險

(c) Interest rate risk

(i) Interest rate profile

The Group charges interest on its margin clients and cash clients with outstanding loan amounts on the basis of its cost of funding plus a markup. Financial assets (such as margin loans and deposits with banks) and financial liabilities (such as bank loans) are primarily at floating rates. The Group's income and operating cash flows are not subject to significant interest rate risk.

The interest rate profile of the Group at the reporting date is as follows:

(i) 利率組合 本集團按其資金成本另加漲價 向尚未償還貸款之孖展客戶及

財務風險管理及公平值(續)

向尚未償還貸款之孖展客戶及 現金客戶收取利息。金融資產 (如孖展貸款及銀行存款)及金融負債(如銀行貸款)主要按浮 動利率計息。本集團之收入及 經營現金流量並無面對重大利 率風險。

下表載列本集團於報告日期之利率組合:

		2020 二零二零年 \$'000 千元	2019 二零一九年 \$'000 千元
Assets	資產		
Deposits with banks	銀行存款	56,253	71,797
Statutory deposits with exchanges	交易及結算所之法定按金		
and clearing houses		75,365	47,733
Accounts receivable from	應收賬款		
– Margin loans	- 孖展貸款	4,385,813	6,069,755
 Cash clients with outstanding 	- 尚未償還貸款的		
loan amounts	現金客戶	198,197	177,340
 Subscription of new shares in 	- 認購首次公開發售		
IPO	新股	_	484
		4,715,628	6,367,109

		2020 二零二零年 \$'000 千元	2019 二零一九年 \$'000 千元
Liabilities	負債		
Secured bank loans	有抵押銀行貸款	2,423,789	3,265,515
Unsecured bank loans	無抵押銀行貸款	435,000	180,000
Amount due to a related company	應付一間關連公司款項	200,000	200,000
Lease liabilities	租賃負債	118,949	_
		3,177,738	3,645,515

(Expressed in Hong Kong dollars unless otherwise indicated) (除另有指明外,以港元列示)

28 FINANCIAL RISK MANAGEMENT AND FAIR VALUES (Continued)

(c) Interest rate risk (Continued)

(i) Interest rate profile (Continued)

All the above interest-bearing financial assets are receivable on demand or within one year.

All the above interest-bearing financial liabilities are repayable within one year.

(ii) Sensitivity analysis

As at 31 March 2020, if interest rates had been 100 basis points higher with all other variables held constant, the Group's profit before taxation would have increased by approximately \$15,379,000 (2019: \$27,216,000).

As at 31 March 2020, if interest rates had been 100 basis point lower with all other variables held constant, the Group's profit before taxation would have decreased by approximately \$14,859,000 (2019: \$26,857,000).

The increased/decreased profit before taxation results mainly from higher/lower interest income from deposits with banks, statutory deposits with exchanges and clearing houses and margin loans and higher/lower interest expense on bank loans. Other components of equity would not be significantly affected by the changes in interest rates.

The sensitivity analysis above indicates the instantaneous change in the Group's profit before taxation that would arise assuming that the change in interest rates had occurred at the reporting dates and had been applied to remeasure those financial instruments held by the Group which expose the Group to interest rate risk at the reporting dates. The analysis is performed on the same basis for 2019.

28 財務風險管理及公平值(續)

(c) 利率風險(續)

(i) 利率組合(續)

所有上述計息金融資產為可按 要求收回或於一年內收回。

所有上述計息金融負債須於一 年內償還。

(ii) 敏感度分析

於二零二零年三月三十一日,在所有其他變數維持不變之情況下,倘利率上調100個基點,則本集團之除稅前溢利應增加約15,379,000元(二零一九年:27,216,000元)。

於二零二零年三月三十一日,在所有其他變數維持不變之情況下,倘利率下調100個基點,則本集團之除稅前溢利應減少約14,859,000元(二零一九年:26,857,000元)。

除稅前溢利增加/減少主要由於銀行存款、交易及結算所之法定按金及孖展貸款之利息息入增加/減少及銀行貸款利息則支增加/減少所致。權益之其他組成部分不會因利率變動而有重大影響。

(Expressed in Hong Kong dollars unless otherwise indicated) (除另有指明外,以港元列示)

28 FINANCIAL RISK MANAGEMENT AND FAIR VALUES (Continued)

(d) Foreign currency risk

The Group is exposed to currency risk primarily arising from financial instruments that are denominated in United States dollars ("USD"), Renminbi ("RMB"), Singapore dollars ("SGD"), Japanese Yen ("JPY"), Australian dollars ("AUD") and British pound ("GBP"). As the Hong Kong dollar ("HKD") is pegged to the USD, the Group considers the risk of movements in exchange rates between the HKD and the USD as insignificant. In respect of financial instruments denominated in other currencies, the Group ensures that the net exposure is kept at an acceptable level by buying or selling foreign currencies at spot rates where necessary to address short-term imbalances. The management monitors all the foreign currency positions on a daily basis.

Exposure to currency risk and sensitivity analysis

The Group's significant net exposure to RMB, SGD, JPY, AUD and GBP at the reporting date and the estimated impact to the Group's profit/(loss) for the year had the foreign exchange rates of RMB, SGD, JPY, AUD and GBP changed at that date are illustrated below. In this respect, it is assumed that the pegged rate between the HKD and the USD would be materially unaffected by any changes in movement in value of the USD against other currencies.

28 財務風險管理及公平值(續)

(d) 外滙風險

本集團所承受外滙風險主要源自以 美元、人民幣、新加坡元、日日園、 元及英鎊計值之金融工具。由由於 元與美元掛鈎,故本集團風險輕型 元與美元之間的滙率變動風及輕型 就以其他貨幣計值之金融工具即與 其他貨幣計值之金融工具即 本集團在有需要的情況下按期 事 事 情況,藉以確保風險淨額維持可幣持 之水平。管理層每日監控所有外幣持 倉。

外幣風險承擔及敏感度分析

倘報告日期之人民幣、新加坡元、日 圓、澳元及英鎊滙率有所變動,本集、 團於報告日期就人民幣、新加坡元、 日圓、澳元及英鎊所承受重大風險 淨額,以及其對本集團年內之溢利人 (虧損)之估計影響列示如下。就此而 言,已假設港元與美元滙率掛鈎不會 因美元兑其他貨幣滙價之任何變動 而受到重大影響。

(Expressed in Hong Kong dollars unless otherwise indicated) (除另有指明外,以港元列示)

28 FINANCIAL RISK MANAGEMENT AND 28 財務風險管理及公平值(續) FAIR VALUES (Continued)

(d) Foreign currency risk (Continued)

(d) 外滙風險(續)

			2020 二零二零年			2019 二零一九年	
				Effect on			Effect on
			Appreciation/	profit before		Appreciation/	profit before
		Net asset	(depreciation)	tax and	Net asset	(depreciation)	tax and
		in foreign	in foreign	retained	in foreign	in foreign	retained
		currency	currency	profits	currency	currency	profits
				對除税前			對除稅前
		以外幣計算之	外幣升值/	溢利及保留	以外幣計算之	外幣升值/	溢利及保留
		資產淨值	(貶值)	溢利之影響	資產淨值	(貶值)	溢利之影響
		\$'000	%	\$'000	\$'000		\$'000
		千元	%	千元			千元
RMB	人民幣	138,122	5	6,906	144,318	5	7,216
			(5)	(6,906)		(5)	(7,216)
SGD	新加坡元	4,431	5	222	4,121	5	206
			(5)	(222)		(5)	(206)
JPY		6,436	5	322	6,674	5	334
			(5)	(322)		(5)	(334)
AUD	澳元	3,828	5	191	4,794	5	240
			(5)	(191)		(5)	(240)
GBP	英鎊	2,106	5	105	3,538	5	177
			(5)	(105)		(5)	(177)

The sensitivity analysis assumes that the change in foreign exchange rates had been applied to remeasure those financial instruments which expose the Group to foreign currency risk at the reporting date. The analysis is performed on the same basis for 2019.

敏感度分析已假設外幣滙率之變動已 應用於重新計量於報告日期導致本 集團面臨外滙風險之金融工具。該 項分析乃採用與二零一九年相同之基 準進行。

(Expressed in Hong Kong dollars unless otherwise indicated) (除另有指明外,以港元列示)

28 FINANCIAL RISK MANAGEMENT AND FAIR VALUES (Continued)

(e) Equity price risk

The Group is exposed to equity price changes arising from listed equity investments classified as financial assets at fair value through profit or loss.

The Group's listed investments are listed on the Stock Exchange of Hong Kong, which have been chosen based on their longer term growth potential and are monitored regularly for performance against expectations.

The following table shows the approximate change in the Group's other components of equity in response to reasonable change in the value of listed equity investments classified as financial assets at fair value through profit or loss:

28 財務風險管理及公平值(續)

(e) 股價風險

本集團須承受源於分類為按公平值 計入損益之金融資產的上市股本投 資之股價變動風險。

本集團的上市投資均在香港聯交所 上市,乃根據其長期增長潛力挑選, 並定期監察表現與預期是否相符。

下表載列因分類為按公平值計入損益之金融資產的上市股本投資價值 出現的合理變動導致本集團權益其 他組成部分產生的概約變動:

		2020 二零二零年 % %	Effects on other components of equity 對權益 其他組成部分 的影響 \$'000 千元	2019 二零一九年 % %	Effects on other components of equity 對權益 其他組成部分 的影響 \$'000 千元
Change in the relevant equity price risk variable: Financial assets at fair value through profit or loss: Increase Decrease	相關股價風險變數的 變動: 按公平值計入損益之 金融資產: 增加 減少	10 (10)	4,854 (4,854)	10 (10)	875 (875)

The Group is also exposed to equity price risk in relation to collaterals held for cash clients and margin clients. Detailed analysis of the fair value of collaterals held is set out in note 16.

本集團亦面對有關為現金客戶及孖展客戶持有的抵押品的股價風險。所持抵押品公平值的詳細分析載於附註16。

(Expressed in Hong Kong dollars unless otherwise indicated) (除另有指明外,以港元列示)

28 FINANCIAL RISK MANAGEMENT AND FAIR VALUES (Continued)

(f) Fair values measurement

(i) Financial assets measured at fair value Fair value hierarchy

The following table presents the fair value of the Group's financial instruments measured at the end of the reporting period on a recurring basis, categorised into the three-level fair value hierarchy as defined in HKFRS 13, Fair value measurement. The level into which a fair value measurement is classified is determined with reference to the observability and significance of the inputs used in the valuation technique as follows:

- Level 1 valuations: Fair value measured using only Level 1 inputs i.e. unadjusted quoted prices in active markets for identical assets or liabilities at the measurement date
- Level 2 valuations: Fair value measured using Level 2 inputs i.e. observable inputs which fail to meet Level 1, and not using significant unobservable inputs. Unobservable inputs are inputs for which market data are not available
- Level 3 valuation: Fair value measured using significant unobservable inputs

The Group has a finance team performing daily valuations for the financial instruments. The team reports directly to the chief financial officer.

28 財務風險管理及公平值(續)

(f) 公平值計量

(i) 按公平值計量的金融資產 公平值層級

下表載列於報告期末按經常性基準計量並分類為香港財務報告準則第13號「公平值計量」所界定的三級公平值等級架構的本集團金融工具公平值。考別的平值計量的等級分類乃值的可觀察估值法所使用輸入值的可觀察性及重要性釐定:

- 第一級估值:只使用第一級輸入值(即相同資產或負債於計量日在活躍市場的未經調整報價)計量的公平值
- 第二級估值:使用第二級輸入值(即未能符合第一級的可觀察輸入值)且並未使用重要不可觀察輸入值計量的公平值。不可觀察輸入值指無法獲取市場數據的輸入值
- 第三級估值:使用重要不可觀察輸入值計量的公平值

本集團擁有一支財務團隊為金 融工具每天進行估值。該團隊 直接向財務總監滙報。

(Expressed in Hong Kong dollars unless otherwise indicated) (除另有指明外,以港元列示)

28 FINANCIAL RISK MANAGEMENT AND FAIR VALUES (Continued)

28 財務風險管理及公平值(續)

(f) Fair values measurement (Continued)

- (f) 公平值計量(續)
- (i) Financial assets measured at fair value (Continued)

(i) 按公平值計量的金融資產(*續*)

Fair value hierarchy (Continued)

公平值層級(續)

		Fair value measurement as at 31 March 2020 categorised into 於二零二零年三月三十一日的 公平值計量分類為		31 March 2020 categorised into 於二零二零年三月三十一日的		31 March 於二零-	ue measurement a n 2019 categorised -九年三月三十一 平值計量分類為	d into
		Level 1 第一級 \$'000 千元	Level 2 第二級 \$'000 千元	Level 3 第三級 \$'000 千元	Level 1 第一級 \$'000 千元	Level 2 第二級 \$'000 千元	Level 3 第三級 \$'000 千元	
Recurring fair value measurements Assets: Financial assets at fair value through profit or loss	經常性公平值計量 資產: 按公平值計入損益之 金融資產							
Listed securitiesAccounts receivable	- 上市證券 - 應收賬款	48,539 —	- 4,649,293	-	8,745 —	– 6,295,590	- -	

During the year ended 31 March 2020, there were no transfers between Level 1 and Level 2, or transfers into or out of Level 3. The Group's policy is to recognise transfers between levels of fair value hierarchy as at the end of the reporting period in which they occur.

截至二零二零年三月三十一日止 年度,第一層與第二層之間並 無發生任何轉讓,亦無任何第 三層轉入或轉出。本集團之政 策乃於發生轉讓之報告期末確 認公平值等級架構各級別之間 的轉讓。

(ii) Valuation techniques and inputs used in Level 2 fair value measurements

The fair value of fully collateralised accounts receivables from cash clients, margin clients and subscription in new shares in IPO is determined by the fair value of collaterals, capped by the principal amount and accrued interest, without discounting.

(ii) 第二層公平值計量所用估值 方法及輸入值

全數有抵押品之來自現金客戶、 孖展客戶及認購首次公開發售 新股之應收賬款之公平值乃按 抵押品之公平值釐定,上限為本 金額及應計利息,不予貼現。

(Expressed in Hong Kong dollars unless otherwise indicated) (除另有指明外,以港元列示)

28 FINANCIAL RISK MANAGEMENT AND FAIR VALUES (Continued)

- (f) Fair values measurement (Continued)
 - (iii) Fair value of financial assets and liabilities carried at other than fair valueThe carrying amount of the Group's financial

instruments carried at cost are not materially different from their fair values as at 31 March 2020 and 31 March 2019.

- (g) Offsetting financial assets and financial liabilities
 - (i) Financial assets subject to offsetting, enforceable master netting arrangements or similar agreements

- (f) 公平值計量(續)
 - (iii) 並非以公平值列賬的金融資產 及負債之公平值 本集團按成本列賬的金融工具 之賬面值與其於二零二零年三 月三十一日及二零一九年三月 三十一日之公平值並無重大差 異。
- (g) 抵銷金融資產及金融負債
 - (i) 受抵銷、總淨額交割安排或 類似協議約束之金融資產

					arch 2020		
				於二零二零年	手三月三十一日		
			Gross				
			amount of	Net amount			
			recognised	of financial			
			financial	assets			
			liabilities	presented			
		Gross	offset in the	in the	Related amou	unts not offset	
		amount of	consolidated	consolidated	in the consolic	lated statement	
		recognised	statement	statement	of financi	al position	
		financial	of financial	of financial	Collateral	Financial	
Type of financial assets		assets	position	position	received	instruments	Net amoun
			於綜合				
			財務狀況表	於綜合			
			抵銷之	財務狀況表	並無於綜合	対務狀況表	
		已確認金融	已確認金融	呈列之金融	抵銷之	相關金額	
金融資產類別		資產總額	負債總額	資產淨額	已收抵押品	金融工具	淨額
		\$'000	\$'000	\$'000	\$'000	\$'000	\$'00
		千元	千元	千元	千元	千元	千万
Accounts receivable due from	應收結算所之賬款						
clearing houses		2,056,549	(1,830,351)	226,198	_	(226,198)	
Accounts receivable due	應收客戶之賬款						
from clients		6,249,861	(1,605,465)	4,644,396	(4,644,280)	-	11
		8,306,410	(3,435,816)	4,870,594	(4,644,280)	(226,198)	11

(Expressed in Hong Kong dollars unless otherwise indicated) (除另有指明外,以港元列示)

28 FINANCIAL RISK MANAGEMENT AND FAIR VALUES (Continued)

- (g) Offsetting financial assets and financial liabilities (Continued)
- (g) 抵銷金融資產及金融負債(續)
- (i) Financial assets subject to offsetting, enforceable master netting arrangements or similar agreements (Continued)
- (i) 受抵銷、總淨額交割安排或 類似協議約束之金融資產(續)

				As 31 Ma			
				於二零一九年	三月三十一日		
			Gross				
			amount of	Net amount			
			recognised	of financial			
			financial				
			liabilities	presented			
		Gross	offset in the	in the	Related amou	nts not offset	
		amount of	consolidated	consolidated	in the consolida	ited statement	
		recognised	statement	statement	of financia	l position	
		financial	of financial	of financial	Collateral	Financial	
Type of financial assets		assets	position	position	received		Net amoun
			於綜合				
			財務狀況表	於綜合			
			抵銷之	財務狀況表	並無於綜合則	财務狀況表	
		已確認金融	已確認金融	呈列之金融	抵銷之相	關金額	
金融資產類別		資產總額	負債總額	資產淨額	已收抵押品	金融工具	淨額
		\$'000	\$'000	\$'000	\$'000	\$'000	\$'000
Accounts receivable due from	應收結算所之賬款						
clearing houses		1,749,254	(1,687,528)	61,726	_	(61,726)	
·			, , , ,			, , ,	
Accounts receivable due	應收客戶之賬款						
from clients		7,659,409	(1,364,349)	6,295,060	(6,294,128)	_	93
		9,408,663	(3,051,877)	6,356,786	(6,294,128)	(61,726)	93

(Expressed in Hong Kong dollars unless otherwise indicated) (除另有指明外,以港元列示)

28 FINANCIAL RISK MANAGEMENT AND FAIR VALUES (Continued)

- (g) Offsetting financial assets and financial liabilities (Continued)
- (g) 抵銷金融資產及金融負債(續)
- (ii) Financial liabilities subject to offsetting, enforceable master netting arrangements or similar agreements
- (ii) 受抵銷、總淨額交割安排或 類似協議約束之金融負債

		As 31 March 2020 於二零二零年三月三十一日					
			Gross				
			amount of	Net amount			
			recognised	of financial			
			financial	liabilities			
			assets offset	presented			
		Gross	in the	in the	Related amour	nts not offset in	
		amount of	consolidated	consolidated	the consolidate	ed statement of	
		recognised	statement of	statement of	financia	position	
		financial	financial	financial	Collateral	Financial	
Type of financial liabilities		liabilities	position	position	pledged	instruments	Net amount
			於綜合				
			財務狀況表	於綜合			
			抵銷之	財務狀況表	並無於綜合	財務狀況表	
		已確認金融	已確認金融	呈列之金融	抵銷之	相關金額	
金融負債類別		負債總額	資產總額	負債淨額	已付抵押品	金融工具	淨額
		\$'000	\$'000	\$'000	\$'000	\$'000	\$'000
		千元	千元	千元	千元	千元	千元
Accounts payable due to	應付結算所之賬款						
clearing houses		2,137,767	(1,830,351)	307,416	(226,198)	_	81,218
Accounts payable due	應付客戶之賬款						
to clients		2,012,049	(1,605,465)	406,584	-	-	406,584
		4,149,816	(3,435,816)	714,000	(226,198)	_	487,802

(Expressed in Hong Kong dollars unless otherwise indicated) (除另有指明外,以港元列示)

28 FINANCIAL RISK MANAGEMENT AND FAIR VALUES (Continued)

- (g) Offsetting financial assets and financial liabilities (Continued)
- (g) 抵銷金融資產及金融負債(續)
- (ii) Financial liabilities subject to offsetting, enforceable master netting arrangements or similar agreements (Continued)
- (ii) 受抵銷、總淨額交割安排或 類似協議約束之金融負債(續)

				As 31 Ma	rch 2019		
				於二零一九年	三月三十一日		
			Gross				
			amount of	Net amount			
			recognised	of financial			
			financial	liabilities			
			assets	presented			
		Gross	offset in the	in the	Related amou	nts not offset	
		amount of	consolidated	consolidated	in the consolida	ated statement	
		recognised	statement	statement	of financia	l position	
		financial	of financial	of financial	Collateral	Financial	
Type of financial liabilities		liabilities	position	position	pledged		Net amour
			於綜合				
			財務狀況表	於綜合			
			抵銷之	財務狀況表	並無於綜合則	財務狀況表	
		已確認金融	已確認金融	呈列之金融	抵銷之相	關金額	
金融負債類別		負債總額	資產總額	負債淨額	已付抵押品	金融工具	淨客
		\$'000	\$'000	\$'000	\$'000	\$'000	\$'000
		千元	千元	千元	千元	千元	千五
Accounts payable due to	應付結算所之賬款						
clearing houses		1,826,802	(1,687,528)	139,274	(61,726)	_	77,5
Accounts payable due to clients	應付客戶之賬款	1,692,813	(1,364,349)	328,464	_	_	328,4
		3,519,615	(3,051,877)	467,738	(61,726)	_	406,0

(Expressed in Hong Kong dollars unless otherwise indicated) (除另有指明外,以港元列示)

28 FINANCIAL RISK MANAGEMENT AND FAIR VALUES (Continued)

(g) Offsetting financial assets and financial liabilities (Continued)

(iii) The tables below reconcile the "net amounts of financial assets and financial liabilities presented in the consolidated statement of financial position", as set out above, to the accounts receivable and accounts payable presented in the consolidated statement of financial position

28 財務風險管理及公平值(續)

(g) 抵銷金融資產及金融負債(續)

(iii) 下表為「綜合財務狀況表呈列 之金融資產及金融負債之淨額」 (如上文所載)與綜合財務狀況 表呈列之應收賬款及應付賬款 之對賬

		2020 二零二零年 \$'000 千元	2019 二零一九年 \$'000 千元
Net amount of financial assets after offsetting as stated above Financial assets not in scope of	如上述抵銷後金融資產 淨額 並非抵銷披露範圍之	4,870,594	6,356,786
offsetting disclosure Impairment losses	金融資產減值虧損	774,698 (505)	920,179 (183)
		5,644,787	7,276,782
Net amount of financial liabilities after offsetting as stated above Financial liabilities not in scope of	如上述抵銷後金融負債 淨額 並非抵銷披露範圍之	714,000	467,738
offsetting disclosure	金融負債	587,268	758,471
•		1,301,268	1,226,209

(Expressed in Hong Kong dollars unless otherwise indicated) (除另有指明外,以港元列示)

29 CONTINGENT LIABILITIES

As at the end of the reporting period, corporate guarantees provided by the Company in respect of banking facilities granted by authorised institutions to its subsidiaries engaging in securities and futures broking amounted to \$15,948,000,000 (2019: \$15,953,000,000). As at 31 March 2020, the subsidiaries of the Company have utilised \$2,334,000,000 of these aggregate banking facility (2019: \$3,040,515,000).

As at the end of the reporting period, the directors did not consider that any claim would be made against the Group under any of the guarantees. The Group has not recognised any deferred income in respect of the guarantees as their fair value cannot be reliably measured and the transaction price was nil.

30 MATERIAL RELATED PARTY TRANSACTIONS

In addition to the related party information disclosed elsewhere in the financial statements, the Group entered into the following material related party transactions.

(a) Key management personnel remuneration

Remuneration for key management personnel of the Group, including amounts paid to the Company's directors as disclosed in note 9 and certain of the highest paid employees as disclosed in note 10, is as follows:

29 或然負債

於報告期末,本公司就從事證券及期貨經紀業務之附屬公司自認可機構取得之銀行融資發出15,948,000,000元(二零一九年:15,953,000,000元)之公司擔保。於二零二零年三月三十一日,本公司之附屬公司已動用該等銀行融資總額之2,334,000,000元(二零一九年:3,040,515,000元)。

於報告期末,董事認為就任何擔保對本集團提出任何申索的機會不大。由於擔保之公平值不能可靠計量及交易價為零,故本集團並無就該等擔保確認任何遞延收入。

30 重大關連人士交易

除財務報表其他部分披露之關連人士資料 外,本集團訂有下列重大關連人士交易。

(a) 主要管理人員薪酬

本集團主要管理人員之薪酬(包括附註9所披露向本公司董事及附註10所披露向若干最高薪酬僱員支付之金額)如下:

		2020 二零二零年 \$'000 千元	2019 二零一九年 \$'000 千元
Directors' fees	董事袍金	630	600
Salaries, allowances and benefits in kind	薪金、津貼及實物福利	14,749	13,725
Discretionary bonuses	酌情花紅	4,254	10,247
Contributions to Mandatory	強制性公積金供款		
Provident Fund		72	68
		19,705	24,640

Total remuneration is included in "staff costs" (see note 7(b)).

薪 酬 總 額 計入「員 工 成 本」(見 附 註 7(b))。

(Expressed in Hong Kong dollars unless otherwise indicated) (除另有指明外,以港元列示)

30 MATERIAL RELATED PARTY

30 重大關連人士交易(續)

TRANSACTIONS (Continued)

(b) Loans to directors and entities connected with directors

(b) 董事及與董事有關連實體的貸款

Name of borrower	Yip Mow Lum and his connected entities	Hui Yik Bun and his connected entities	Chan Wing Shing, Wilson and his connected entities	Yu Yun Kong	
	葉茂林及	許繹彬及	陳永誠及		
借款人名稱	其關連實體	其關連實體	其關連實體	余韌剛	
Relationship with the Company	Director of the Company and entities connected to director	Director of the Company and entities connected to director	Director of the Company and entities connected to director	Director of the Company	
與本公司之關係	本公司董事及與董事 有關連實體	本公司董事及與董事 有關連實體	本公司董事及與董事 有關連實體	本公司董事	
Terms of the loan 貸款條款					
Terms of the loan借款期及清還條款	Repayable on demand 須按要求償還	Repayable on demand 須按要求償還	Repayable on demand 須按要求償還	Repayable on demand 須按要求償還	
Facilities granted獲授之融資					
IPO loan首次公開發售貸款	4,000,000,000	100,000,000	20,000,000	20,000,000	
— Margin loan — 孖展貸款	1,000,000,000	10,000,000	10,000,000	10,000,000	
Interest rate利率					
IPO loan首次公開發售貸款	2.28%-3.90%	1.88%-4.08%	2.58%	2.32%-4.08%	
— Margin loan	HIBOR plus 2% per annum – Hong Kong Dollar Prime Rate plus 5% per annum	HIBOR plus 4% per annum – Hong Kong Dollar Prime Rate plus 5% per annum	Hong Kong Dollar Prime Rate plus 5% per annum	HIBOR plus 4% per annum	
- 孖展貸款	香港銀行同業拆息加2% 年利率 - 港元最優惠利率 加5%年利率	香港銀行同業拆息加4% 年利率 - 港元最優惠利率 加5%年利率	港元最優惠利率 加5%年利率	香港銀行同業拆息加4%年利率	
Security證券	Marketable securities 有價證券	Marketable securities 有價證券	Marketable securities 有價證券	Marketable securities 有價證券	

(Expressed in Hong Kong dollars unless otherwise indicated) (除另有指明外,以港元列示)

30 MATERIAL RELATED PARTY TRANSACTIONS (Continued)

30 重大關連人士交易(續)

- (b) Loans to directors and entities connected with directors (Continued)
- (b) 董事及與董事有關連實體的貸款 (續)

Name of borrower	Yip Mow Lum and his connected entities 葉茂林及	Hui Yik Bun and his connected entities 許繹彬及	Chan Wing Shing, Wilson and his connected entities 陳永誠及	Yu Yun Kong
借款人名稱	其關連實體	其關連實體	其關連實體	余韌剛
Balance of the loan 貸款結餘 — At 1 April 2018 — 於二零一八年四月一日 — IPO loan — 首次公開發售貸款 — Margin loan — 孖展貸款	- 281,571,000	- -	- -	-
- At 31 March 2019 and 1 April 2019 - 於二零一九年 三月三十一日及 二零一九年四月一日 - IPO loan - 首次公開發售貸款	_	_	_	_
— Margin loan — 孖展貸款	68,761,000	57,000	-	-
 At 31 March 2020 於二零二零年 三月三十一日 IPO loan 首次公開發售貸款 Margin loan 子展貸款 	- 30,036,000	-	- -	-
Maximum balance outstanding 未償還最高結欠 — During 2020 — 於二零二零年				
- IPO loan	1,462,785,000	5,565,000	960,000	_
首次公開發售貸款Margin loan开展貸款	139,309,000	1,162,000	-	214,000
During 2019於二零一九年IPO loan	26,438,000	8,789,000	4,984,000	1,495,000
首次公開發售貸款Margin loan开展貸款	306,989,000	623,000	_	525,000

(Expressed in Hong Kong dollars unless otherwise indicated) (除另有指明外,以港元列示)

30 MATERIAL RELATED PARTY TRANSACTIONS (Continued)

(c) Balances with related parties

- (i) As at 31 March 2020, the Group had accounts receivable from related parties of \$30,036,000 (2019: \$68,818,000) and accounts payable due to related parties of \$44,019,000 (2019: \$43,359,000) respectively which was arising from the Group's ordinary course of business in securities broking, margin financing and commodities and futures broking. Accounts receivable/payable from/to related parties are set at the same terms as those normally offered to third party clients.
- (ii) As at 31 March 2020, included in the other receivables, deposits and prepayments were rental and office management deposits of \$13,592,000 (2019: \$24,787,000) which had been made to related companies owned by Mr. Yip. These amounts were unsecured, interestfree and repayable upon expiry of the respective leases.
- (iii) As at 31 March 2020, right-of-use assets and lease liabilities arising from the lease arrangements with related companies owned by Mr. Yip were amounted to \$101,827,000 and \$98,604,000 respectively. For the year ended 31 March 2020, the depreciation of the right-of-use assets and the interest expense of the lease liabilities were amounted to \$52,119,000 and \$3,017,000 respectively.
- (iv) On 9 July 2018, the Company entered into a loan facility letter with World Mix Limited ("WML"), a company which is 100% beneficially owned by Mr. Yip, for the provision of \$1,000,000,000 revolving loan facility from WML to the Company for the Company's general working capital purpose. The loan bore interest at HIBOR plus 2.75% per annum, is unsecured and repayable on demand. Interest expense of \$11,014,000 was incurred during the year (2019: \$9,888,000). As at 31 March 2020, the Company had an amount of \$200,136,000 (2019: \$200,076,000) due to WML under the facility.

30 重大關連人士交易(續)

(c) 與關連人士之結餘

- (i) 於二零二零年三月三十一日,本集團應收關連人士之賬款為30,036,000元(二零一九年 68,818,000元)及應付關連人士之賬款為44,019,000元(二零一九年:43,359,000元),分會本集團日常業務中所進入證券經紀、孖展融資收開之證券經紀、業務。應人士之賬款與一般提供予第三方客戶者條款相同。
- (ii) 於二零二零年三月三十一日,其他應收款項、按金及預付款項中有13,592,000元(二零一九年:24,787,000元)屬於向葉先生所擁有之關連公司支付之租金及辦公室管理按金。此等款項為無抵押及免息,並將於個別租約屆滿時償還。
- (iii) 於二零二零年三月三十一日,因與葉先生所擁有之關連公司之租賃安排而產生之使用權資產及租賃負債分別為101,827,000元及98,604,000元。截至二零二零年三月三十一日止年度,使用權資產折舊及租賃負債利息開支分別為52,119,000元及3,017,000元。
- (iv) 於二零一八年七月九日,本公司 與世綸有限公司(「世綸」,本公司 生全資實益擁有之公司)有關 倫向本公司提供循環查款公 為向本公司提供循環本 行同業拆息加2.75%年利 息,為無抵押及須按要求償還 年內產生利息開支11,014,000元 (二零一九年:9,888,000元)。 二零二根據融資應付世綸之款 為200,136,000元(二零一九年: 200,076,000元)。

(Expressed in Hong Kong dollars unless otherwise indicated) (除另有指明外,以港元列示)

30 MATERIAL RELATED PARTY TRANSACTIONS (Continued)

(d) Other transactions with related parties

- Brokerage income of \$673,000 (2019: \$276,000) and interest income of \$2,573,000 (2019: \$5,662,000) was received from the directors of the Company, their close family members and related companies owned by a director of the Company in the ordinary course of the Group's business of securities broking, commodities and futures broking and margin and IPO financings. Commission rates are set at the same level as those normally offered to third party clients.
- International (H.K.) Limited ("BSSI"), an indirect wholly-owned subsidiary of the Company, entered into a loan facility letter with China Finance (Worldwide) Limited ("CFW"), a company which is 100% beneficially owned by Mr. Yip, for the provision of a revolving loan facility of \$1,000,000,000 by CFW to BSSI for BSSI's general working capital purposes. The facility bore interest at HIBOR plus 2.75% per annum, was unsecured and repayable on demand. No interest expense was incurred during the year (2019: \$Nil). As at 31 March 2020, no drawing was made (2019: \$Nil) under the facility.

30 重大關連人士交易(續)

(d) 與關連人士之其他交易

- (i) 經紀收入673,000元(二零一九年:276,000元)及利息收入2,573,000元(二零一九年)5,662,000元)乃本集團日常期份。 中進行證券經紀、首次公開。 經紀以及孖展及首次公開。 經紀以及召展及首次公開。 經過業初家族人國連公司, 等之密切家族人國連公司, 名董事擁有之關連公司, 名董事擁有之關連公第。 戶提供之相同水平制訂。
- 於二零一八年七月九日,耀才 證券國際(香港)有限公司(「耀 才證券」,本公司之間接全資附 屬公司)與中國財務(國際)有限 公司(「中國財務」,葉先生全資 實益擁有之公司)訂立一份貸款 融資函件,內容有關中國財務 向耀才證券提供循環貸款融資 1.000.000.000元,以供耀才證 券用作一般營運資金。該筆融 資按香港銀行同業拆息加2.75% 年利率計息,為無抵押及須按 要求償還。年內並無產生利息 開支(二零一九年:零元)。於二 零二零年三月三十一日, 概無根 據該項融資提取任何款項(二零 一九年:零元)。

(Expressed in Hong Kong dollars unless otherwise indicated) (除另有指明外,以港元列示)

31 COMPANY-LEVEL STATEMENT OF FINANCIAL POSITION

31 公司層面之財務狀況表

At 31 March 2020

於二零二零年三月三十一日

		Note 附註	2020 二零二零年 \$'000 千元	2019 二零一九年 \$'000 千元
Non-current asset	非流動資產			
Investment in subsidiaries	於附屬公司之投資		19,887	19,887
Total non-current asset	非流動資產總值		19,887	19,887
Current assets	流動資產			
Amounts due from subsidiaries Tax recoverable Cash and cash equivalents	應收附屬公司款項 可退回税項 現金及現金等價物		1,763,593 932 3,377	1,632,681 535 5,500
Total current assets	流動資產總值		1,767,902	1,638,716
Current liabilities	流動負債			
Other payables Amounts due to subsidiaries Amount due to a related company Bank loans	其他應付款項 應付附屬公司款項 應付一間關連公司款項 銀行貸款		235 2,660 200,136 335,000	438 15,850 200,076 180,000
Total current liabilities	流動負債總額		538,031	396,364
Net current assets	流動資產淨值		1,229,871	1,242,352
NET ASSETS	資產淨值		1,249,758	1,262,239
EQUITY	權益			
Share capital Share premium Retained profits	股本 股份溢價 保留溢利	26 26 26	509,189 738,020 2,549	509,189 738,020 15,030
TOTAL EQUITY	權益總值		1,249,758	1,262,239

Approved and authorised for issue by the board of directors on 29 June 2020.

經董事會於二零二零年六月二十九日批准 並授權刊發。

Directors 董事

Yip Mow Lum 葉茂林 Hui Yik Bun 許繹彬

(Expressed in Hong Kong dollars unless otherwise indicated) (除另有指明外,以港元列示)

32 IMMEDIATE AND ULTIMATE HOLDING COMPANY

The directors consider the immediate parent and ultimate holding company of the Company as at 31 March 2020 to be New Charming Holdings Limited which was incorporated on 6 July 2009 in the British Virgin Islands under the laws of the British Virgin Islands and beneficially owned by Mr Yip Mow Lum. New Charming Holdings Limited does not produce financial statements available for public use.

33 POSSIBLE IMPACT OF AMENDMENTS, NEW STANDARDS AND INTERPRETATIONS ISSUED BUT NOT YET EFFECTIVE FOR THE YEAR ENDED 31 MARCH 2020

Up to the date of issue of these financial statements, the HKICPA has issued a number of amendments and a new standard, HKFRS 17, Insurance contracts, which are not yet effective for the year ended 31 March 2020 and which have not been adopted in these financial statements. These developments include the following which may be relevant to the Group.

Amendments to HKFRS 3,

Definition of a business1

Amendments to HKAS 1 and HKAS 8

Definition of material¹

Effective for accounting periods beginning on or after 1 January 2020

The Group is in the process of making an assessment of what the impact of these developments is expected to be in the period of initial application. So far it has concluded that the adoption of them is unlikely to have a significant impact on the consolidated financial statements.

32 直接及最終控股公司

董事認為,於二零二零年三月三十一日, 本公司之直接母公司及最終控股公司為新 長明控股有限公司,該公司乃於二零零九 年七月六日在英屬處女群島根據英屬處女 群島之法例註冊成立,並由葉茂林先生實 益擁有。新長明控股有限公司並無編製可 供公眾使用之財務報表。

33 於截至二零二零年三月三十一日 止年度已頒佈但尚未生效之 修訂、新準則及詮釋可能產生之 影響

截至此等財務報表刊發日期,香港會計師公會已頒佈於截至二零二零年三月三十一日止年度尚未生效且並未在此等財務報表內採用之多項修訂及一項新準則(香港財務報告準則第17號「保險合約」)。該等修訂包括可能與本集團相關之下列各項。

香港財務報告準則 業務之定義1 第3號之修訂 香港會計準則第1號及 重大之定義1 香港會計準則第8號 之修訂

於二零二零年一月一日或之後開始之會計 期間生效

本集團正在評估該等修訂預計將於初始應 用期間產生之影響。截至目前,本集團認 為採用該等修訂不大可能對綜合財務報表 造成重大影響。

Five-year Financial Summary 五年財務摘要

		Year ended 31 March 截至三月三十一日止年度				
		2020	2019	2018	2017	2016
Results	業績	二零二零年	二零一九年	二零一八年	二零一七年	二零一六年
		HK\$'000	HK\$'000	HK\$'000	HK\$'000	HK\$'000
		千港元	千港元	千港元	千港元	千港元
Revenue	收入	864,017	830,305	944,440	562,517	675,967
Profit before taxation	除税前溢利	528,911	499,185	600,592	314,589	383,693
Income tax	所得税	(57,933)	(58,257)	(84,493)	(42,679)	(58,218)
Profit for the year	年內溢利	470,978	440,928	516,099	271,910	325,475
Other comprehensive income	其他全面收益	233	250	2,241	(13,369)	15,120
Total comprehensive income for the year	年內全面收益總額	471,211	441,178	518,340	258,541	340,595

			As at 31 March 於三月三十一日					
Assets and Liabilities	資產及負債	2020 二零二零年 HK\$'000 千港元	2019 二零一九年 HK\$'000 千港元	2018 二零一八年 HK\$'000 千港元	2017 二零一七年 HK\$'000 千港元	2016 二零一六年 HK\$'000 千港元		
Current assets Non-current assets	流動資產 非流動資產	6,198,745 260,390	7,725,443 125,898	12,425,457 213,647	8,402,230 120,723	5,431,923 261,148		
Total assets	資產總值	6,459,135	7,851,341	12,639,104	8,522,953	5,693,071		
Current liabilities Non-current liabilities	流動負債 非流動負債	4,490,487 66,342	4,928,034 17	10,002,103 39	6,323,168 94	3,655,590 137		
Total liabilities	負債總值	4,556,829	4,928,051	10,002,142	6,323,262	3,655,727		
Net assets	資產淨值	1,902,306	2,923,290	2,636,962	2,199,691	2,037,344		

