

Solargiga Energy Holdings Limited

陽光能源控股有限公司

(Incorporated in the Cayman Islands with limited liability) (於開曼群島註冊成立的有限公司)
Stock Code 股份編號: 757





2020 Annual Report 年報



CORPORATE INFORMATION

公司資料

Board of Directors

Executive Directors

Mr. TAN Wenhua (Chairman)

Mr. TAN Xin

Mr. WANG Junze

Non-executive Director

Mr. HSU You Yuan

Independent Non-executive Directors

Dr. WONG Wing Kuen, Albert

Ms. FU Shuangye

Ms. FENG Wenli

Company Secretary

Mr. YUEN Kin Shan (resigned with effect from 17 September 2020) Ms. TSANG Pui Kiu (appointed with effect from 17 September 2020)

Audit Committee

Dr. WONG Wing Kuen, Albert (Chairman)

Ms. FU Shuangye

Ms. FENG Wenli

Remuneration Committee

Ms. FU Shuangye (Chairman)

Dr. WONG Wing Kuen, Albert

Mr. TAN Wenhua

Ms. FENG Wenli

Nomination Committee

Ms. FENG Wenli (Chairman)

Dr. WONG Wing Kuen, Albert

Ms. FU Shuangye

Mr. HSU You Yuan

Auditor

Ernst & Young

Certified Public Accountants

Registered Public Interest Entity Auditor

董事會

執行董事

譚文華先生(主席)

譚鑫先生

王鈞澤先生

非執行董事

許祐淵先生

獨立非執行董事

王永權博士

符霜葉女士

馮文麗女士

公司秘書

袁建山先生(自二零二零年九月十七日起辭任) 曾培嬌女士(自二零二零年九月十七日起獲委任)

審核委員會

王永權博士(主席)

符霜葉女士

馮文麗女士

薪酬委員會

符霜葉女士(主席)

王永權博士

譚文華先生

馮文麗女士

提名委員會

馮文麗女士(主席)

王永權博士

符霜葉女士

許祐淵先生

核數師

安永會計師事務所

執業會計師

註冊公共利益實體審計師

Corporate Information 公司資料

Principal Bankers

Jinzhou Rural Commercial Bank
Bank of Jinzhou
Entie Commercial Bank
Taiwan Cooperative Bank
China Merchants Bank
China Zheshang Bank
Shanghai Pudong Development Bank
Jiangsu Jianhu Rural Commercial Bank
China Construction Bank

Registered Office

Cricket Square Hutchins Drive P.O. Box 2681 Grand Cayman, KY1-1111 Cayman Islands

Head Office and Principal Place of Business in Hong Kong

Room 1402, Harbour Centre 25 Harbour Road Wanchai Hong Kong

Principal Share Registrar

Suntera (Cayman) Limited Suite 3204, Unit 2A, Block 3, Building D, P.O. Box 1586, Gardenia Court, Camana Bay, Grand Cayman, KY1-1100, Cayman Islands

Hong Kong Share Registrar

Computershare Hong Kong Investor Services Limited Rooms 1712–16, 17th Floor Hopewell Centre 183 Queen's Road East Wanchai Hong Kong

Authorised Representatives

Mr. WANG Junze

Mr. YUEN Kin Shan (resigned with effect from 17 September 2020) Ms. TSANG Pui Kiu (appointed with effect from 17 September 2020)

Corporate Website

www.solargiga.com

主要往來銀行

錦州農村商業銀行 錦州銀行 安泰企庫銀行 招商商銀行 招商商銀行 招商商銀行 上海連盟 上海建湖農村 中國建設銀行

註冊辦事處

Cricket Square Hutchins Drive P.O. Box 2681 Grand Cayman, KY1-1111 Cayman Islands

香港總辦事處暨主要營業地址

香港 灣仔 港灣道25號 海港中心1402室

股份過戶登記總處

Suntera (Cayman) Limited Suite 3204, Unit 2A, Block 3, Building D, P.O. Box 1586, Gardenia Court, Camana Bay, Grand Cayman, KY1-1100, Cayman Islands

香港股份過戶登記處

香港中央證券登記有限公司香港 灣仔 皇后大道東183號 合和中心 17樓1712-16室

法定代表

王鈞澤先生 袁建山先生 (自二零二零年九月十七日起辭任) 曾培嬌女士 (自二零二零年九月十七日起獲委任)

企業網站

www.solargiga.com

COMPANY PROFILE 公司簡介

Solargiga Energy Holdings Limited (the "Company" or "Solargiga", together with its subsidiaries, the "Group", Hong Kong stock code: 757) is a leading supplier of upstream and downstream vertically integrated solar energy services. Its products are not only sold to customers in the upstream and mid-stream industries, but also directly to end users.

During the year, the Group was mainly engaged in four main businesses:

- (a) the manufacture of, trading of and provision of processing services for monocrystalline silicon solar ingots/wafers;
- (b) the manufacture and trading of monocrystalline silicon solar cells;
- (c) the manufacture and trading of photovoltaic modules; and
- (d) the construction and operating of photovoltaic power plants.

The production line of the Group previously covered the upstream photovoltaic monocrystalline silicon ingots and wafers, mid-stream solar cells and downstream photovoltaic modules. However, due to the ageing of the production line of the solar cell and its low production capacity without economies of scale, the Group adjusted its operating strategy to utilise its resources in developing niche products and no longer continued to manufacture any solar cells.

The Group now focuses on the manufacturing and sales of upstream monocrystalline silicon ingots and wafers and downstream photovoltaic modules in the photovoltaic industry. Among them, the major customers of monocrystalline silicon ingots and wafers are large midstream solar cell manufacturers and the major customers of photovoltaic modules are large domestic state-owned enterprises, multinational corporations and other photovoltaic end-user customers. This enables the Group to fully demonstrate its current advantages in the production of such products. Moreover, the Group is engaged in the installation of photovoltaic systems and the development, design, construction, operation and maintenance of photovoltaic generation plants.

Currently, our integrated business model includes monocrystalline silicon solar ingot production with annual capacity of 3.45GW, solar wafer production with annual capacity of 2.5GW and modules production with annual capacity of 3.7GW, respectively.

陽光能源控股有限公司(「本公司」或「陽光能源」, 連同其附屬公司統稱「本集團」,香港股份代號: 757)為上下游垂直整合太陽能服務的領先供應 商。其產品不僅向上游及中游工業客戶出售,而 且直接向終端客戶出售。

年內,本集團主要從事的四項主要業務分別為:

- (a) 太陽能單晶硅棒/硅片的製造、買賣及提供 太陽能單晶硅棒/硅片加工服務;
- (b) 製造及買賣太陽能單晶硅電池;
- (c) 製造及買賣光伏組件;及
- (d) 興建及經營光伏電站。

本集團生產線原來涵蓋光伏產業上游的單晶硅棒、單晶硅片、中游的電池與下游的組件,惟因電池 產能規模較小且產線較為老舊,並不符合經濟規 模生產效益,故為了集中資源以發展其他更具利 基的產品,本集團調整營運策略,決定不再繼續 自行生產電池。

本集團現專注於光伏產業上游單晶硅棒、單晶硅 片與下游光伏組件的製造及銷售,其中單晶硅棒 與單晶硅片的主要客戶是位於產業中游的電池片 生產大廠,而光伏組件的主要客戶則為大型央企 大型跨國企業與其他終端光伏應用客戶,充分 揮了本集團既有之單晶硅棒、單晶硅片及組件的 生產優勢。另本集團亦從事光伏系統安裝及光伏 電站之開發、設計、建設、運營及維護的一站式光 伏發電解決方案。

目前,本集團的整合業務模式包括年產能3.45吉瓦的太陽能單晶硅棒生產業務、年產能2.5吉瓦的太陽能硅片生產業務以及年產能3.7吉瓦的組件生產業務。

FINANCIAL HIGHLIGHTS

財務摘要

Five-Year Financial Summary

五年財務概要

RMB'000	人民幣千元					
		2016	2017	2018	2019	2020
		二零一六年	二零一七年	二零一八年	二零一九年	二零二零年
Revenue	收入	3,020,976	3,999,616	4,022,452	4,425,552	6,051,956
Gross profit	毛利	329,077	657,873	397,550	341,368	585,852
Operating (loss)/profit	經營(虧損)/利潤	(74,289)	251,595	(95,271)	(184,107)	(32,781)
(Loss)/profit attributable to	權益股東應佔(虧損)/					
equity shareholders	利潤	(239,149)	107,462	(222,402)	(355,492)	(215,648)
Basic (loss)/earnings per share	每股基本(虧損)/盈利					
(RMB cents)	(人民幣分)	(7.45)	3.35	(6.92)	(11.07)	(6.82)
Non-current assets	非流動資產	1,990,045	1,789,319	1,811,054	1,606,272	1,743,154
Current assets	流動資產	2,284,503	2,821,891	2,754,947	2,822,908	3,858,549
Current liabilities	流動負債	2,937,233	3,170,491	3,431,772	3,578,792	4,822,316
Non-current liabilities	非流動負債	458,627	405,290	326,238	394,822	439,391
Net assets	資產淨值	878,688	1,035,429	807,991	455,566	339,996

CHAIRMAN'S STATEMENT

主席報告書

Sustainable Development

Grow To 持續發展 創建成就 Achieve Success

Dear honourable shareholders,

On behalf of the board of directors (the "Board") of Solargiga Energy Holdings Limited, I hereby present the annual report of the Company for the year ended 31 December 2020.

各位尊敬的股東:

本人謹代表陽光能源控股有限公司董事會同仁,向各位股東提呈本公司截至二零二零年十二月三十一日 止年度之業績報告。

∍优



In 2020, all global industries have been greatly affected by the outbreak of COVID-19. However, the epidemic had only resulted in minimal effect to the photovoltaic industry caused by COVID-19. The photovoltaic industry recovered speedy in the second half of the year. China continues to lead the market. The future prospect of the photovoltaic industry continues to be optimistic.

As a clean energy source, photovoltaic power generation had to rely on government subsidies to compete with the selling price of traditional petrochemical energy in the past. As such, with the advancement of photovoltaic production technology in the past ten years, the production cost per watt of power generation has dropped sharply. It has reached the target of market price, and explosive sales growth is foreseeable in the future. The Group has continued to invest in upgrading and transforming the existing production capacity and engage in mass production adjustment of new production capacity since 2018. Also, ageing production capacity had been eliminated. It reached the goal of comprehensive upgrade of existing production capacity and mass output of new high-efficiency production capacity.

二零二零年,全球各行各業皆受著新冠疫情帶來了巨大影響,然而,疫情為光伏產業只帶來有限的短期壓力,光伏產業於下半年強勁復甦。中國仍將蟬聯全球第一大太陽能市場的桂冠,光伏行業前景持續樂觀。

作為清潔能源的光伏發電過去必須仰賴政府補貼, 其銷售價格才能與傳統石化能源競爭,因此,在 光伏產品生產技術於近十多年來日進千里下,每 瓦發電的生產成本已急速大幅下降,已達到了 電平價的目標,爆發式的銷售增長即將到來。 集團自二零一八年起持續投入既有產能的升級改 造與新增產能的量產調適,也將落後產能進行了 清理與淘汰,現時達到了既有產能全面升級與新 增高效產能可大量產出的目標。

Chairman's Statement 主席報告書

The types of photovoltaic products were originally divided into two technologies, monocrystalline and multicrystalline, for many years. The production ways of their corresponding monocrystalline silicon ingot and multicrystalline silicon ingots are different. With the conversion efficiency improvement of monocrystalline silicon products and the ability of continuously reducing production costs becoming clearer and more feasible, the market share of the multicrystalline technology has been quickly replaced by the monocrystalline technology. Yet, production of monocrystalline and multicrystalline silicon wafers in the manufacturing process are the same and therefore the production capacity of multicrystalline slicing with multicrystalline silicon ingots has been greatly released. Hence, the difference in the production capacity of the Group's monocrystalline silicon ingots of 3.45GW and that of monocrystalline silicon wafers of 2.5GW will be smoothly compensated by third-party processing service providers that have already released multicrystalline slicing capacity. As a result, the Group could focus on its limited resources on the development of monocrystalline ingots and niche module products.

多年來光伏產品類型原本分有單晶與多晶兩種技術路線,與其相應之單晶硅棒與多晶硅確換充式並不相同,而隨著單晶產品光電轉換充式並不相同,有實際低的能力更為明確可所為。 多晶技術路線的市場份額已快速被單晶技術路級取代,然而,由於在硅片的製造環節中,晶 單品切的多晶 是 單級多 取代相同的,故原來搭配多晶硅碇的多晶瓦瓦 的最是已大幅釋出。因此,本集團約3.45吉 年產能多於約2.50吉瓦的單晶硅片單的多量。 差異數,將可順利利用被釋出的多晶可將有限資源集中發展於單晶晶棒和組件利基產品。

In addition, regarding the production of upstream mono-crystalline silicon ingot and wafer products, the Group's low-cost high-efficiency production base of mono-crystalline silicon ingot and wafer located in Qujing, Yunnan has completed its production adjustment, and the results of which have been showing gradually. Further, after the Group's transformation and upgrading works performed at the original production bases in Jinzhou, Liaoning and Xining, Qinghai, increase in the production capacity and cost reduction have been demonstrated, which further improve the Group's overall gross profit margin.

此外,在上游單晶硅棒與單晶硅片方面,本集團於雲南省曲靖市所新建的低本高效單晶硅棒與單晶硅片生產基地,經過生產調適後,目前已開始逐漸展現成效,而原遼寧錦州與青海西寧的生產基地,經本集團技術改造與提升後,亦可彰顯其產量提升與成本降低的優勢,持續改善集團整體毛利率。

Regarding the downstream photovoltaic modules, since our photovoltaic module customers are mostly domestic state-owned enterprises or large multinational corporations, the market position and strength possessed by these module customers are the strongest in the overall photovoltaic industry chain. Therefore, the Group has established a direct supply relationship with large module customers through significant module production capacity, which maintains a more stable terminal product estuary. As such, the newly-established module manufacturing base in Yancheng, Jiangsu has commenced production in addition to the current module capacity owned by its wholly-owned subsidiaries based in Jinzhou, Liaoning, in order to meet the needs of module customers. The Group's effective module production capacity is then increased to 3.7GW which can greatly increase the economies of scale in module products.

在下游光伏組件方面,由於光伏組件客戶多為國內央企或是國外大型跨國企業,故在於光伏體門內,組件客戶所佔有的市場地位和實力是整體光伏產業鏈中最強大的。因此,本集團透過顯係的組件產能,已與大型組件客戶建立直接供貨關係,保有更穩固的終端組件產品出海口。為了滿設的保存更穩固的終端組件產品出海區城市新設的保存。 供客戶的需求,本集團於江蘇省鹽城市新設組件內製造基地亦已大量投入生產,故本集團組件產品的經濟規模優勢。

Chairman's Statement 主席報告書

Although the unit selling price per watt of photovoltaic products has been reducing year by year as a result of the removal of government subsidies so that the price can be marketized, the Group's revenue still increase from RMB4,426 million in 2019 to RMB6,052 million in 2020, representing a significant increase of 37%. However, even though the net loss for the year dropped significantly from RMB354.358 million in 2019 to RMB196.367 million in 2020, the Group could not turn loss into profit, mainly due to the following reasons which cannot be reasonably foreseen: (1) as high-efficiency production capacity has successively commenced mass production during the year and the transformation of existing production capacity was completed, it was originally expected that the gross profit margin could be greatly improved. However, some of the suppliers of polysilicon had temporary suspended their operations during the year which resulted in a supply shortage and surging price of polysilicon. In addition, the procurement costs of auxiliary materials increased significantly during the year as the supply of major auxiliary materials was affected by the outbreak of the COVID-19. The increase in the price of materials had led to the actual gross profit margin increased only from 7.7% in 2019 to 9.7% in 2020 and the growth in gross profit margin has been restricted; (2) as the production line of Group previously covered the upstream photovoltaic mono-crystalline silicon ingots and wafers, mid-stream solar cells and downstream photovoltaic modules, the scale of solar cell production was relatively small and outdated. It was no longer in line with the economic scale production efficiency. As a result, the Group adjusted its operating strategy and utilises limited resources to fully develop niche products such as upstream monocrystalline silicon ingots, monocrystalline silicon wafers and downstream modules. Since the Group is not expected to produce solar cells on its own, the net amount of such aged production line and the related machinery and equipment was recognised as a one-off asset impairment loss during the year; and (3) unexpected increase in selling expenses (such as shipment costs) as a result of the outbreak of COVID-19.

Looking ahead, as a result of (1) leading technology cost advantages and large-size product lines with higher bargaining power, the Group will be able to increase the market share and further drive a significant increase in gross profit margin; (2) the new production base with a lower electricity costs and with policy support, the Group can significantly reduce the production cost of the local external environment; (3) the high-efficiency new production capacity has begun mass production as expected, the existing production capacity had also been upgraded, which could lead to the advantages of economies of scale; (4) the long-term diversified technological advantages of each product line; and (5) the strong client base in China and overseas, with increasing demand from new and old customers, it is expected that the Group's external shipments and revenue would continue to grow, and the operations performance will then return to a normal level.

雖然光伏產品每瓦銷售單價因需要脱離政府補貼 以便能價格市場化下而逐年降低,但本集團營業 收入仍由二零一九年的人民幣4,426百萬元提高至 二零二零年的人民幣6,052百萬元,大幅成長 37%。然而,雖然年內淨虧損由二零一九年的人 民幣354.358百萬元大幅下降至二零二零年的人民 幣196.367百萬元,但未能轉虧為盈,主要係為下 列無法合理預期的原因所造成:(1)隨著年內高效 產能陸續開出與既有產能的改造完成,原預估毛 利率應可大幅提高,但由於年內國內水災以及工 廠爆炸所引發的多家原材料多晶硅供應商停工檢 修,造成多晶硅供應吃緊,多晶硅價格不斷飆高, 且多個主要輔助材料亦受到新冠疫情影響也供給 受阻,故原輔材料採購成本皆超乎預期的大幅提 高,造成實際毛利率僅由二零一九年的7.7%上升 至二零二零年的9.7%,毛利率成長顯著受到壓縮; (2)本集團原生產線涵蓋上游單晶硅棒、單晶硅片、 中游電池與下游組件,惟因電池產能規模較小且 產線較為老舊,並不符合經濟規模生產效益,故 本集團於年內調整營運策略,而是利用有限資源 全力發展上游單晶硅棒、單晶硅片與下游組件等 利基產品。由於預期不再自行生產電池,故需於 年內將原老舊電池產線之相關機器設備淨值,提 列了一次性的大額減值損失;及(3)新冠疫情的影 響所造成銷售費用(如:運費)超乎預期的大幅增 加。

展望未來,本集團憑藉著(1)領先的技術成本優勢與議價能力更高的大尺寸產品線,將可搶佔市場與達一步帶動毛利率顯著提高:(2)新生產基境較低的電費成本與政策支持,使得外部環境上之產產成本也大幅降低:(3)高效新產能已如顯現大經產產,既有產能亦已升級改造完成,可顯現大經量產的優勢;(4)長期以來各產品線多元化的與與人變勢;加上(5)國內外堅實的客戶基礎,則與量個體不變更,對應到,以與量數,對應到,與

Chairman's Statement 主席報告書

Photovoltaic policy of China in 2020 has continued the overall framework of 2019. It entered the final year of parallel development of grid parity and subsidised bidding projects by stepping out of government subsidies. Although demand was temporarily dampened due to the outbreak of COVID-19 pandemic in 2020, the overall new installations continued to grow rapidly. It is expected that mid and long-term demand will continue to grow strongly in China and globally. In order to respond to the rapid increase in global demand, the Group is actively planning to continue with the expansion of production capacity of monocrystalline silicon ingot, wafer and modules to take advantage of the external production environment in different areas, enabling the Group to fully utilise its current technological advantages in production. In the planning for 2022, the upstream monocrystalline silicon ingot production capacity will be significantly higher than the downstream module production capacity. It is to consider that the future supply and demand is growing rapidly. Compared with downstream modules, production of upstream monocrystalline silicon ingot needs higher technical thresholds and higher gross profit margins. Therefore, the oligopoly market trend of the monocrystalline silicon ingot suppliers will continue to exist. As the first batch of domestic enterprises engaging in the production of monocrystalline silicon ingot, with 20 years experience in manufacturing of monocrystalline silicon ingot, leading the industry with accumulated technological advantages, when more resources would be invested in the oligopoly market of upstream monocrystalline silicon ingots, there would be better market bargaining power which can strengthen the Group's profitability.

Photovoltaic industry is not only supported by national policy, but also highly regarded by the world. The era of grid parity has arrived and the market will continue to experience explosive growth. By focusing our resources on the development of upstream monocrystalline silicon ingots and wafers and downstream photovoltaic modules, making them two of our key products, together with our capability in producing large-size wafers as a fruitful result of our continuous technological R&D, complemented by a strengthened and more cost-effective production capacity layout, we are well prepared to embrace the robust growth in the photovoltaic industry after realizing grid parity.

二零二零年中國光伏政策延續二零一九年的整體 框架, 進入到平價上網和競價項目有補貼的併行 發展的最後一年。雖然二零二零年受到新冠疫情 蔓延影響,需求因而出現短暫遞延,但整體新增 裝機量仍持續快速成長,預計中國及全球中長期 需求向上的勢頭仍然強勁。為了因應全球急速向 上的需求,本集團積極籌備持續擴充單晶硅棒與 單晶硅片及組件產能,以期進一步充分利用不同 地區所擁有較佳的外部生產環境,使得集團現已 具有的生產技術優勢更能充分發揮。於二零二二 年的規劃之中,上游單晶晶棒年產能將顯著高於 下游組件年產能,考量在未來供給與需求皆不斷 快速成長下,相較於下游組件,上游單晶硅棒的 技術門檻更高,正常毛利率亦更高,故單晶晶棒 供給方的寡頭市場趨勢將會持續,本集團作為國 內第一批從事單晶硅棒生產的企業,二十年來深 耕於單晶硅棒製造,技術累積優勢領先同業,若 能將更多的資源投入於上游單晶硅棒的寡頭市場 中,將可保有更多的市場話語權,也能更強化集 團的獲利能力。

光伏行業不僅受惠於國策支持,且受到世界各國的重視,平價上網的時代已經到來,市場需求包括會不斷的爆發增長,我們已做好積極部署,包括集中資源發展上游單晶硅棒/硅片與下游光伏組件產品,成為雙主力產品,同時在不斷的技術研發下也已展現成果,可生產大尺寸硅片,再加上更完善、更具成本優勢的產能佈局,將可擁抱平價上網後行業蓬勃發展的美好時代。

MANAGEMENT DISCUSSION AND ANALYSIS

管理層討論及分析



Market Overview

In 2020, despite the resulting impacts caused by the outbreak of COVID-19 including global economic downturn and recession in various industries, the demand for renewable energy is still up-lifting. According to the analysis of the international analyst, IHS Markit, the epidemic had brought short-term pressure to the photovoltaic industry, but a speedy recovery was recorded in the second half of 2020. The long-term demand for photovoltaics is still high, resulting in a minimal effect to the industry caused by COVID-19. IHS Markit also predicted that 158GW of new photovoltaic installations will be made next year worldwide. This represented an increase of 34% compared with the predicted figure in 2020. China, U.S., Europe and India are expected to be the major markets for solar energy, where China continues to lead the market. The future prospect of the photovoltaic industry continues to be optimistic.

市場概覽

回顧二零二零年,縱使各國受著新冠疫情下的連 鎖影響,包括環球低迷經濟,導致各行各業長。 臨衝擊,但再生能源的需求卻仍然向上增長。國 際分析機構IHS Markit分析,二零二零年光伏產 雖然受疫情的影響不大,且下半年強勁復甦, 仍為光伏行業帶來了有限的短期壓力,但長東期 求依然強勁。IHS Markit預測至二零二一年全球 新增158吉瓦的光伏裝機,比其預期二零二零年的 數字增加34%。中國、美國、歐洲、印度被第一大 太陽能市場的桂冠,光伏行業前景持續樂觀。

Management Discussion and Analysis 管理層討論及分析





Market Overview (Continued)

2020 was the final year of "13th Five-Year Plan" of China. It was a critical year for the industry shifting from subsidised bidding photovoltaics to grid parity in China towards a self-sustaining development path. Because of the COVID-19 pandemic, the new photovoltaic installation and export volume of modules recorded negative growth in first quarter of 2020. Nevertheless, the market recovered rapidly in the second quarter. According to the data from the China Photovoltaic Industry Association (CPIA) (中國光伏行業協 會), the overall production of the photovoltaic industry grew steadily in first three guarters of 2020. The export volume of polysilicon, wafers, cells and modules was higher than that in the same period last year. It indicates that China's photovoltaic development is still progressing steadily. China's National Energy Administration (NEA) announced that in the newly installed capacity of China's power supply in 2020 was 190.87GW, in which 48.2 GW was photovoltaic capacity. The newly installed photovoltaic capacity was 18.7GW in the first three quarters announced by the NEA, which means there was 29.5GW installed in the fourth quarter. This is a new high of nearly three years since the peak of the installed capacity in 2017. In addition, the President of China, Xi Jinping, announced during the United Nations General Assembly held in September 2020 that China strives to reach the peak of carbon dioxide emissions by 2030 and to achieve carbon neutrality by 2060, whilst the total installed capacity of wind and solar power generation will reach 1.2 billion kilowatts or even more. China enters the "14th Five-Year Plan" in 2021. Photovoltaic power generation will no longer be subsidized and enter into the grid parity generation. It is foreseeable that the Chinese government will continue to introduce various photovoltaic policies to support the "14th Five-Year" energy plan in 2021 in order to stimulate the development of the photovoltaic industry and achieve the country's overall energy goals. Besides, some industrial projects that were delayed by the epidemic in early 2020 will also be completed in 2021. CPIA predicted that during the "14th Five-Year Plan" period, the average annual domestic photovoltaic installed capacity will be 70 to 90GW. It is predicted that the development of China's photovoltaic industry will continue to improve in 2021.

市場概覽(續)

二零二零年為中國十三個五年規劃的最後一年, 亦是光伏由競價補貼向平價上網過渡的關鍵之年, 為光伏產業走出國家補貼,邁向自我穩定發展奠 定基石。雖然首季受疫情影響,不論發電裝機、組 件出口產量錄得負增長,但在第二季已迅速收復。 根據中國光伏行業協會統計數據,二零二零年前 三季度光伏產業製造保持穩定增長,硅料、硅片、 電池片及光伏組件出口量已經超過去年同期,可 見中國的光伏發展仍穩中有進。根據國家能源局 發布二零二零年全國電源新增裝機容量190.87吉 瓦,其中太陽能發電佔48.2吉瓦,對比國家能源局 公佈的前三季度光伏新增裝機數據為18.7吉瓦,意 味 著 第 四 季 度 光 伏 搶 裝 了29.5 吉 瓦。 這 是 自 二 零 一七年的裝機高峰後,光伏新增裝機再創近三年 新高。另外,中國國家主席習近平於二零二零年 九月舉行的聯合國大會宣佈,中國二氧化碳排放 力爭於二零三零年前達到峰值,並爭取二零六零 年前實現碳中和,風電、太陽能發電總裝機容量 將達到12億千瓦以上。二零二一年中國踏入 [十四五]規劃,光伏發電將脱離補貼進入平價時 代,預期中國政府在二零二一年將繼續推出各種 光伏政策支持[十四五]能源規劃,以刺激光伏行 業發展而達到國家整體的能源目標。此外,受二 零二零年初疫情而延誤的產業項目,也將在二零 二一年陸續完成,中國光伏行業協會預測, [十四五]期間,國內年均光伏新增裝機規模預計 為70-90吉瓦,預期中國光伏產業於二零二一年發 展繼續向好。

for identification only

Market Overview (Continued)

According to the Sustainable Energy in America Factbook, an annual joint report from Bloomberg New Energy Finance (BNEF) and the Business Council for Sustainable Energy (BCSE), US made 16.5GW of photovoltaic installations in 2020, a recorded high since 13.6GW in 2016, representing an increase of 24% compared to 13.3GW in 2019. Due to the outbreak of COVID-19, only 3.5GW of photovoltaic installations were added in the second guarter decreased by 6% comparing to the data of the previous quarter. However, newly installed capacity in the third guarter in 2020 increased to 3.8GW, representing an increase of 9%. The data reflects that the US photovoltaic industry was not greatly affected by the epidemic where only a short-term decline is recorded. This shows that the US photovoltaic industry is entering a period of recovery and the industry is getting rid of the haze of the epidemic faster than expected. At the end of 2020, the US government transited and a two-year extension on tax relief measures for the US solar energy industry was introduced, whilst more clean energy policies is expected to be introduced in 2021 and the US would return to the Paris Climate Agreement which aims for a carbon-free power generation to be reached in 2035. These factors above would all be beneficial to the development of the US solar industry. Based on the data from the US Energy Information Administration (EIA), the US solar public power generation in 2021 is expected to reach 15.4GW, which will exceed nearly 12GW in comparison to 2020.

SolarPower Europe released the latest EU Market Outlook for Solar Power. It states that despite the huge impact brought by the epidemic to Europe, Europe's new photovoltaic installed capacity in 2020 was 18.2GW, representing an increase of 11% comparing to 2019. It was the fastest growing year since 2011. Among EU member states, Germany, the Netherlands, Spain, Poland, and France have become the top five European new photovoltaic installation markets and Germany continues to be the largest photovoltaic market in Europe. In September 2020, the European Commission officially released the 2030 Climate Target Plan and the policy impact assessment report. It proposed the greenhouse gas emission reduction target in 2030 from 40% to 55% and achieving net zero greenhouse gas emissions by 2050. Relevant legislation will be amended by June 2021. Based on the interim forecast of SolarPower Europe, the demand is expected to increase by 23% in 2021, and the installed capacity will reach 22.4GW, which will break the record set since 2011.

市場概覽(續)

根據彭博新能源財經(BNEF)與可持續能源商業委員 會(BCSE)的年度聯合報告《美國可持續能源實錄》, 二零二零年美國光伏新增裝機16.5吉瓦,創下自二 零一六年13.6吉瓦以來的歷史新高,比二零一九年 13.3吉瓦增長24%。雖然受疫情影響,第二季組裝 機新增3.5吉瓦,比上一季數據下跌6%。第三季度 新增裝機更增長至3.8吉瓦,上升9%。數據反映出 美國光伏產業受疫情的影響不大,只維持了短時 間的降幅,可見光伏行業於美國正進入復甦期, 顯示光伏產業比預期更快擺脱疫情陰霾。二零二 零年末,美國政府換屆及對美國太陽能產業的延 長兩年税額減免措施,加上預計二零二一年偏向 推出更多清潔能源的政策及重返巴黎氣候協定, 期望於二零三五年達成無碳發電計劃,皆有利美 國太陽能行業發展前景。美國能源信息管理局(EIA) 數據顯示,二零二一年的美國太陽能公用發電量 預計為15.4吉瓦,將超過二零二零年近12吉瓦。

Management Discussion and Analysis 管理層討論及分析

Market Overview (Continued)

India is the most affected market as a result of the epidemic. A sluggish demand in the installed capacity in the country and a sharp slowdown in the progress of various constructions has been shown in the past year. According to the latest report of Mercom India Research, India's newly installed photovoltaic capacity was 3.2GW in 2020, a decrease of 56% compared to 7.3GW in 2019, representing a five-year low. The international analysist IHS Markit predicted that India's installed capacity will exceed 14GW in 2020, which clearly shows a huge difference. However, India still has a high potential for installed capacity of India will exceed 10GW in 2021, and the potential for development is still considerable.

In other regions, more than 110 countries have clear expectations of zero carbon emissions in the coming decades. As such, Canada, Japan and South Korea have successively announced the zero carbon commitment by 2050 and carbon neutral has become the major global consensus. Since the third quarter of 2020, all regions have entered a period of recovery. Although the actual development of the photovoltaic industry in 2021 still depends on the trend of the new crown epidemic and the progress of vaccine research and development, the prospect of renewable energy represented by solar energy continues to be optimistic in overall.

市場概覽(續)

印度市場是最受疫情影響的市場,造成該國裝機需求低迷,各類建設進度大幅放緩。根據Mercom India Research最新報告指出,二零二零年印度新增光伏裝機容量3.2吉瓦,與二零一九年的7.3吉瓦相比下降了56%,創五年新低,與國際分析機構IHS Markit預測印度於二零二零年裝機量可突破14吉瓦明顯顯示其落差。雖然如此,印度仍有較高的裝機潛力,預計二零二一年印度太陽能安裝量將超過10吉瓦,發展潛力依然可觀。

其他市場方面,超過110個國家明確未來數十年預期碳零排放,包括加拿大、日韓先後宣告了二零五零年零碳承諾,碳中和的成為全球主要共識。二零二零年第三季度起各地區亦相繼進入復甦期,雖然二零二一年光伏行業實際發展仍要視乎新冠疫情走勢及疫苗研發的進展,但總體來說,以太陽能為代表的可再生能源前景仍然持續看好。

Management Discussion and Analysis 管理層討論及分析

Operations Review

Operations Summary

As a clean energy source, photovoltaic power generation replacing traditional petrochemical energy sources has become a global trend. Even though the current COVID-19 epidemic has suppressed the growth in the demand for photovoltaic products temporarily, the trend of rapid growth in the demand for photovoltaic products in the future is unwavering. The Group focuses on the manufacturing and sales of upstream monocrystalline silicon ingots, wafers and downstream photovoltaic modules in the photovoltaic industry. Among them, the major customers of monocrystalline silicon ingots and wafers are large midstream solar cell manufacturers and the major customers of photovoltaic modules are large domestic state-owned enterprises, multinational corporations and other photovoltaic end-user customers. This enables the Group to fully demonstrate its current advantages in the production of such products. Moreover, the Group is engaged in the installation of photovoltaic systems and the development, design, construction, operation and maintenance of photovoltaic generation plants.

Silicon ingot and wafer business

Monocrystalline silicon ingot products are mostly used for the internal production of monocrystalline silicon wafers within the Group, and are less engaged in external sales. Monocrystalline silicon wafer products of the Group are mostly sold to third-party professional solar cell manufacturers. During the year, with the advantages in the application of monocrystalline products over multicrystalline products in photovoltaic power generation, the market share of monocrystalline products has continued to increase rapidly. As such, demand for monocrystalline silicon wafers of the Group has continued to increase. Further, in addition to the traditional monocrystalline P-type products, shipment volume of monocrystalline N-type products with higher conversion efficiencies are also increasing. With the continuing realisation of advantages in the improvement in conversion efficiency, more stable decay rate in its photovoltaic systems, continued reduction in unit costs, etc, it is expected that the advantages of monocrystalline products will become more obvious in the field of photovoltaic power generation. The monocrystalline technology focused by the Group in the past two decades has officially defeated that of multicrystalline and became the only mainstream in the market.

營運回顧

業務介紹

單晶硅棒及單晶硅片業務

Management Discussion and Analysis 管理層討論及分析

Operations Review (Continued)

Operations Summary (Continued)

Silicon ingot and wafer business (Continued)

The Group has a leading position in the monocrystalline silicon solar ingot and wafer manufacture industry in terms of technology, whilst product quality and stability are amongst those of the industry leaders. During the year, since most of the ingot products have been reserved for internal use, the external shipment volume of monocrystalline silicon ingots was 710.8MW (204.2MW in 2019). External shipment volume of monocrystalline silicon wafers increased significantly to 3,145.8MW (2,014.6MW in 2019). Major customers of external sales included TW Solar Group (通威太陽能集團), Sumin New Energy Group (蘇民新能源集團), Shangrao Jietai New Energy Technology Co., Ltd. (上饒捷泰新能源科技有限公司), Aiko Solar Energy Technology Co., Ltd (愛旭太陽能科技有限公司) and huge state-owned enterprises in China, such as Huanghe Hydropower Development Co., Ltd. (黃河上游水電開發有限責任公司) ("Qinghai SPI").

The Group has completed the testing and adjustments of its newly invested low-cost high-efficiency monocrystalline silicon solar ingot and wafer project, located in Qujing, Yunnan, the PRC. It commenced manufacturing in scale from 2020 onwards. Not only do the relevant investments enjoy various preferential investment policies from the local government, but more importantly, the local electricity cost, which is the major manufacturing cost of ingot-pulling, is also lower than that at previous major production base in Jinzhou, Liaoning, by more than 50% which strengthened the ability to increase gross profit margin. Accordingly, the Group is currently actively planning the expansion of the monocrystalline silicon solar ingot and wafer capacities in Qujing, Yunnan in order to take advantage of the local external production environment, and enable the Group to fully demonstrate its current technological advantages in production.

Solar cell and module businesses

The production line of the Group previously covered the upstream photovoltaic monocrystalline silicon ingots and wafers, mid-stream solar cells and downstream photovoltaic modules. However, due to the ageing of the production line of solar cell and its low production capacity without economies of scale, the Group adjusted its operating strategy to utilise its resources in developing niche products and no longer continued to manufacture any solar cells. The net amount of existing ageing production line of solar cells and related machinery equipment was accounted for as one-off asset impairment loss during the year. This resulted in unsatisfactory operating performance during the year.

營運回顧(續)

業務介紹(續)

單晶硅棒及單晶硅片業務(續)

本集團擁有行業領先的單晶硅棒及單晶硅片製造技術,其產品品質優良及質量穩定皆位於同業領先位置。年內,由於大部分的單晶硅棒多供集團內部後續生產自用,單晶硅棒對外付運量為710.8 兆瓦(二零一九年:204.2兆瓦),而單晶硅片對外付運量則大幅上升為3,145.8兆瓦(二零一九年:2,014.6兆瓦)。對外銷售的主要客戶為通威太陽能集團、蘇民新能源集團、上饒捷泰新能源科技有限公司、愛旭太陽能科技有限公司、及國內大型央企,如黃河上游水電開發有限責任公司(「青海國電投」)。

本集團位於中國雲南省曲靖市新增投資之低本高 效單晶硅棒及單晶硅片項目已調適完畢,享受品 工零年起大規模量產,相關投資不僅可享完為 政府各項優惠的招商政策,更重要的是,作遼 品主要製造成本的電費,於當地約僅需原遼 制生產基地的50%,更強化了提升毛利率的能力。 因此,目前本集團亦正積極籌備於雲南曲靖充分 續擴充單晶硅棒與硅片產能,以期進一步充分的 用當地的外部生產環境優勢,使得集團現有的生 產技術優勢更能充分發揮。

電池及組件業務

本集團生產線原來涵蓋光伏產業上游的單晶硅棒、單晶硅片、中游的電池與下游的組件,惟因電池 產能規模較小且產線較為老舊,並不符合經濟規 模生產效益,故為了集中資源以發展其他更具利 基的產品,本集團調整營運策略,決定不再繼續 自行生產電池,因而於年內將原電池產線之相關 機器設備淨值,全數一次性提列為資產減值損失, 造成年內營運表現較不理想。

管理層討論及分析

Operations Review (Continued)

Operations Summary (Continued)

Solar cell and module businesses (Continued)

Regarding the photovoltaic module business, in order to meet the needs of module customers, the Group established a new module manufacturing base in Yancheng, Jiangsu. The area around the Yangtze River Delta is an agglomeration area for the supply of raw and auxiliary materials which provides advantage in terms of procurement. In addition to various preferential policies offered by the local government, the company also gained advantage in significantly reducing the investment in fixed assets by renting plant buildings. From 1 April 2020 onwards, this project has been included in the Group's consolidated financial statements, and hence the Group's effective module production capacity has been increased to 3.7GW. This allows the Group to enjoy economies of scale in module products, and a more stable export channel for the Group's 3.45GW production capacity of upstream monocrystalline silicon ingots.

The Group recorded external shipment volume of photovoltaic modules of 2,865MW in 2020, which grew by 54% when compared to external shipment volume of 1,855.7MW in 2019. The Group's module sales increased from RMB3,199.102 million last year to RMB4,272.656 million in 2020. The excellent product quality and price competitiveness, combined with the commencement of large scale production using the new high-efficiency equipment and technical transformation and equipment upgrades on the existing module manufacturing capacity, led to a continuation of rapid growth in external shipment volume and total sales. External sales were mainly made to large state-owned enterprises and international multinational enterprises, such as State Power Investment Corporation (中國國家電力投資集團公司) ("SPIC"), SHARP Corporation ("SHARP"), Xinyi Glass Holdings Limited and Xinyi Solar Group, Suntech Power Holdings Co., Ltd. (無錫尚德太陽能電力有限 公司), Sungrow Power Supply Co., Ltd (陽光電源股份有限公司), CGN New Energy Holdings Co., Ltd. (中國廣核新能源控股有限公司) and SANSHIN ELECTRONICS CO., LTD. etc. The Group has been providing processing services of photovoltaic products for SHARP all year round and it has become SHARP's largest processing services partner for photovoltaic module for eight consecutive years.

營運回顧(續)

業務介紹(續)

電池及組件業務(續)

關於組件業務方面,為了滿足組件客戶的需求,本集團於江蘇省鹽城市新增組件製造基地,由域於長江三角附近原本即為原輔材料供應的集聚區區域,具備較好的採購優勢,且除了已享受當地政區府的各項招商優惠政策外,更有利的是可藉由租赁資產投入。自二零二四月一日起江蘇鹽城的項目已被包括於本集團可有效使用的組件產能已提升至3.70吉瓦,已開始顯現組件產品的經濟規模優勢,亦可使得本集團上游單晶硅棒之3.45吉瓦產能有更穩定的出海口。

二零二零年本集團的組件對外付運量為2.865兆 瓦,較二零一九年的1,855.7兆瓦增長54%,組件 銷售總額則由去年的人民幣3,199.102百萬元上升 至二零二零年的人民幣4,272.656百萬元。本集團 憑藉著優良的產品品質與價格競爭力,加上高效 新設備大幅量產與既有設備全面技術升級完成, 使得對外付運量以及銷售總額都持續錄得快速增 長。組件對外銷售的主要客戶為國內大型央企和 國際跨國企業,如中國國家電力投資集團公司(「國 投」)、日本夏普(SHARP Corporation 「SHARP」)、信義玻璃與信義光能集團、無錫尚德 太陽能電力有限公司、陽光電源股份有限公司、 中國廣核集團有限公司(「中廣核」)、SANSHIN ELECTRONICS CO., LTD.等。本集團常年為日本夏 普進行光伏產品代工,更連續8年成為其最大的光 伏組件代工廠。

管理層討論及分析

Operations Review (Continued)

Operations Summary (Continued)

Solar cell and module businesses (Continued)

In response to the opportunity offered by grid parity, the technical level of multi-crystalline photovoltaic products has been replaced by monocrystalline products. The P-type PERC (Passivated Emitter and Rear Cell) module of the monocrystalline product that the Group focused on has not only become the mainstream in the market, but the Group also further expanded and strengthened the development and sales of monocrystalline silicon high-efficiency module products such as N-type double-sized glass photovoltaic modules, half-cell photovoltaic modules, smart photovoltaic modules, and related high-end products. Among them, the Group is the first in the country and also leading in the industry to utilise internationally-leading FPC manufacturing technique in our BS modules of N-type monocrystalline IBC solar cell, which produces higher current output, open circuit voltage, fill factor and other electrical performance advantages.

As a company focusing on monocrystalline silicon photovoltaic products, equipped with high-quality, self-produced upstream monocrystalline silicon ingots and mono-crystalline silicon wafers, customers' demand for the Group's mono-crystalline modules has always remained high. Currently, proportion of sales of the Group's mono-crystalline silicon photovoltaic modules has reached around 95%. Further, the Group has also added in SHARP's global leading 40-year quality assurance system for photovoltaic products. The quality of the products is stable and reliable, which could bring long-term and stable income to end-user owners.

Construction and operation of photovoltaic system business

The Group has been actively expanding the end-user power plants construction business apart from devoting its efforts in stabilising its upstream and midstream business development, thereby driving demand for products from downstream to upstream. As such, the Group explores business opportunity derived from the construction of distributed power plants. Apart from establishing internal photovoltaic power plant system companies, the Group also plans to establish joint venture companies with companies from other industries in order to share the profits and also provide extra distribution channels for the Group's module sales.

營運回顧(續)

業務介紹(續)

電池及組件業務(續)

呼應著平價上網的機遇,光伏產品之技術路線已由單晶取代多晶,本集團所專注的單晶產品之P型PERC (Passivated Emitter and Rear Cell)組件不僅已成為市場主流,集團更進一步拓展並強化單晶高效組件產品的開發與銷售,如N型雙面玻璃組件、半片電池組件、智能光伏組件等等高端產品。其中,可呈現出較高的輸出電流、開路電壓、填充因子等電性能優勢的N型單晶IBC電池之BS組件產品,本集團係採用國際領先且國內首家採用的FPC組件封裝技術,位居同業領先。

本集團作為專注於單晶光伏產品製造商,配套著高品質自家生產的上游單晶硅棒和單晶硅片,使得客戶對本集團的單晶組件的需求高企,目前單晶組件銷售比例已近95%的水準,且本集團亦導入夏普光伏產品全球領先的40年品質保障體系,產品品質穩定可靠,可為終端電站業主帶來長期穩定的收益。

興建及經營光伏系統業務

在穩固製造業務發展的同時,本集團積極多方開拓終端電站建設業務,期能以由下而上拉動產品需求。因此,針對分佈式電站建設商機,除了透過集團內部光伏電站系統開發的子公司之外,本集團亦透過異業合作以設立系統開發合資公司,擴展分佈式光伏系統建設商機,分享系統開發業務利潤,並增加本集團組件銷售的渠道。

Operations Review (Continued)

Operation Strategy

As a clean energy source, photovoltaic power generation had to rely on government subsidies to compete with the selling price of traditional petrochemical energy in the past. If production costs can be reduced and be competitive in the normal market without government subsidies, photovoltaic power generative may lead to a widespread application. As such, with the advancement of photovoltaic production technology in the past ten years, the production cost per watt of power generation has dropped sharply. Strictly speaking, the current photovoltaic application has reached the target of market price, and explosive sales growth is foreseeable in the future. In this case, production related equipment also needs to be upgraded or added in order to be in line with technological development. Accordingly, the Group has continued to invest in upgrading and transforming the existing production capacity and engage in mass production adjustment of new production capacity since 2018. Also, ageing production capacity had been eliminated. The upgrading, adjustment and elimination of production equipment during this period led to the increase in production costs and expenses of the Group. Thus, the operating performance was less satisfactory. However, in 2020, the Group has finally passed the painful period and reached the goal of comprehensive upgrade of existing production capacity and mass output of new high-efficiency production capacity. Currently, the annual production capacity of monocrystalline silicon ingot of the Group is 3.45GW, monocrystalline silicon wafer capacity is 2.50GW, and module production capacity is increased to 3.70GW.

The major concern for the aforementioned monocrystalline silicon wafer production capacity being less than that of monocrystalline silicon ingot, is that the types of photovoltaic products were originally divided into two technologies, monocrystalline and multicrystalline, for many years. The production ways of their corresponding monocrystalline silicon ingot and multicrystalline silicon ingots are different. With the conversion efficiency improvement of monocrystalline silicon products and the ability of continuously reducing production costs becoming clearer and more feasible, the market share of the multicrystalline technology has been quickly replaced by the monocrystalline technology. Yet, production of monocrystalline and multicrystalline silicon wafers in the manufacturing process are the same and therefore the production capacity of multicrystalline slicing with multicrystalline silicon ingots has been greatly released. Hence, the difference in the production capacity of the Group's monocrystalline silicon ingots and that of monocrystalline silicon wafers will be smoothly compensated by third-party processing service providers that have already released multicrystalline slicing capacity. As a result, the Group could focus on its limited resources on the development of monocrystalline ingots and niche module products.

營運回顧(續)

營運策略

作為清潔能源的光伏發電過去必須仰賴政府補貼, 其銷售價格才能與傳統石化能源競爭,若能降低 生產成本以擺脱政府補貼並進入正常的市場化競 爭後,光伏發電將會掀起廣泛的應用熱潮,因此, 在光伏產品生產技術於近十多年來日進千里下, 每瓦發電的生產成本已急速大幅下降,嚴格來說, 目前光伏應用已達到了市電平價的目標,爆發式 的銷售增長即將到來,故在此情形下,相關的生 產設備也需配合技術發展而升級改造或新增,故 本集團自二零一八年起持續投入既有產能的升級 改造與新增產能的量產調適,也將落後產能進行 了清理與淘汰,雖然這段期間中生產設備的升級, 調適與淘汰,皆造成本集團生產成本增加或費用 提高,以致營運表現較不理想,但於二零二零年 總算走過了陣痛期而達到了既有產能全面升級與 新增高效產能可大量產出的目標。本集團目前單 晶硅棒年產能為3.45吉瓦,單晶硅片年產能為2.50 吉瓦,組件年產能亦提升至3.70吉瓦。

管理層討論及分析

Operations Review (Continued)

Operation Strategy (Continued)

By adopting a dual-track strategy of continuous development of upstream mono-crystalline silicon ingots and wafer products, as well as downstream module products, the Group effectively utilises its resources. Regarding the production of upstream mono-crystalline silicon ingot and wafer products, the Group's low-cost high-efficiency production base of mono-crystalline silicon ingot and wafer located in Qujing, Yunnan has completed its production adjustment, and the results of which have been showing gradually. Efficiency of production is comparable to that of the industry, and it will become the main production base of the Group's monocrystalline silicon ingot and monocrystalline silicon wafer. Further, after the Group's transformation and upgrading works performed at the original production bases in Jinzhou, Liaoning and Xining, Qinghai, increase in the production capacity and cost reduction have been demonstrated, which further improve the Group's overall gross profit margin.

Regarding the downstream photovoltaic modules, since our photovoltaic module customers are mostly domestic state-owned enterprises or large multinational corporations, the market position and strength possessed by these module customers are the strongest in the overall photovoltaic industry chain. Therefore, the Group has established a direct supply relationship with large module customers through significant module production capacity, which maintains a more stable terminal product estuary. As such, the newly-established module manufacturing base in Yancheng, Jiangsu has commenced production in addition to the current module capacity owned by its wholly-owned subsidiaries based in Jinzhou, Liaoning, in order to meet the needs of module customers. The Group's effective module production capacity is then increased to 3.7GW which can greatly increase the economies of scale in module products.

營運回顧(續)

營運策略(續)

在下游光伏組件方面,由於光伏組件客戶多為國 內央企或是國外大型跨國企業,故在於光大整體 中,組件客戶所佔有的市場地位和實力是整體著 伏產業鏈中最強大的。因此,本集團透過顯屬 組件產能,已與大型組件客戶建立直接供貨關係 保有更穩固的終端組件產品出海軍。為了資 條內需求,本集團除了由遼寧錦州全資 司所擁有的組件產能之外,江蘇省鹽城市集 的組件製造基地亦已大量投入生產,故本集 的組件製造基地亦已大量 件產能已達目前3.70吉瓦,顯著提高組件產品的經 濟規模優勢。

管理層討論及分析

Operations Review (Continued)

Operating Performance

Reaping the benefits of the results from strengthening the customer relationship of downstream module products over the years, the Group's high-end photovoltaic products continued to be welcomed by domestic state-owned enterprises and multinational corporations. Total shipment volume increased from 4,134MW in 2019 to 6,811MW in 2020, representing a growth of 65%. Although the unit selling price per watt of photovoltaic products has been reducing year by year as a result of the removal of government subsidies so that the price can be marketized, the Group's revenue still increase from RMB4,426 million in 2019 to RMB6,052 million in 2020, representing a significant increase of 37%. However, even though the net loss for the year dropped significantly from RMB354.358 million in 2019 to RMB196.367 million in 2020, the Group could not turn loss into profit, mainly due to the following reasons which cannot be reasonably foreseen:

(1) as high-efficiency production capacity has successively commenced mass production during the year and the transformation of existing production capacity was completed, it was originally expected that the gross profit margin could be greatly improved. However, some of the suppliers of polysilicon had temporary suspended their operations during the year which resulted in a supply shortage and surging price of polysilicon. In addition, the procurement costs of auxiliary materials increased significantly during the year as the supply of major auxiliary materials was affected by the outbreak of the COVID-19. The increase in the price of materials had led to the actual gross profit margin increased only from 7.7% in 2019 to 9.7% in 2020 and the growth in gross profit margin has been restricted.

營運回顧(續)

營運實績

本集團憑藉著多年來深化下游組件產品客戶群合作關係的成果,高端光伏產品受國內央企及海外跨國企業歡迎,總出貨量由二零一九年的4,134兆瓦提高至二零二零年的6,811兆瓦,成長幅度65%。雖然光伏產品每瓦銷售單價因需要脱來有補貼以便能價格市場化下而逐年降低,但至實際,但是實際,但是實際,與大仍是由二零一九年的人民幣4,426百萬元提高至二零二零年的人民幣6,052百萬元,一年的人民幣354.358百萬元大幅下降至二零二零年的人民幣196.367百萬元,但未能轉虧為一支票額

(1) 隨著年內高效產能陸續開出與既有產能的改 造完成,原預估毛利率應可大幅提高,但由 於年內國內水災以及工廠爆炸所引發的多家 原材料多晶硅供應商停工檢修,造成多晶硅 供應吃緊,多晶硅價格不斷飆高,且多個主 要輔助材料亦受到新冠疫情影響也供給受 阻,故原輔材料採購成本皆超乎預期的大幅 提高,造成實際毛利率僅由二零一九年的 7.7%上升至二零二零年的9.7%,毛利率成 長顯著受到壓縮。

管理層討論及分析

Operations Review (Continued)

Operating Performance (Continued)

- as the Group previously focused on the vertical integration of photovoltaic products, where its production line covered the upstream photovoltaic mono-crystalline silicon ingots and wafers, mid-stream solar cells and downstream photovoltaic modules, the scale of solar cell production was relatively small and outdated. It was no longer in line with the economic scale production efficiency. As a result, the Group adjusted its operating strategy during the year by suspending the in-house manufacturing of solar cells due to the aged production line with a low production capacity and efficiency. Instead, it utilises limited resources to fully develop niche products such as upstream monocrystalline silicon ingots, monocrystalline silicon wafers and downstream modules. Since the Group is not expected to produce solar cells on its own, the net amount of such aged production line and the related machinery and equipment was recognised as a one-off asset impairment loss during the year.
- (3) unexpected increase in selling expenses (such as shipment costs) as a result of the outbreak of COVID-19.

營運回顧(續)

營運實績(續)

(2) 本集團原本專注於光伏產品垂直一體化生產,生產線涵蓋上游單晶硅棒、單晶硅片、中游電池與下游組件,惟因電池產能規模較小且產線較為老舊,並不符合經濟規模生產效益,故本集團於年內調整營運策略,發達生產電池,而是利用有限資源全力發展上游單晶硅棒、單晶硅片與下游組件等利養品。由於預期不再自行生產電池,故需於年內將原老舊電池產線之相關機器設備淨值,提列了一次性的大額減值損失。

(3) 新冠疫情的影響所造成銷售費用(如:運費) 超乎預期的大幅增加。

管理層討論及分析

Operations Review (Continued)

Operating Performance (Continued)

To summarise, due to the aforementioned unexpected reasons, the growth of the Group's gross profit margin reduced drastically and unexpected costs also increased significantly. However, due to the successful research and development of the Group and breakthroughs in various production bottlenecks during the year, the most advanced production technology had been smoothly applied to mass production. Thus, if the unexpected factors were not present, the production cost of each product line of the Group should reduce greatly, and the overall gross profit margin should also improve. For example, the Group's monocrystalline silicon ingot production system adopted fast closing technology, which shortened the closing time by 70%. Further, through the transformation and upgrading of the water cooling device, the growth rate of monocrystalline silicon ingot can be increased from 1.25mm/min to 2.0mm/min. Whilst we had also developed a 500-hour long-life crucible, a major auxiliary material for the production of monocrystalline silicon ingot, jointly with specific suppliers, it could realise the RCZ production process of continuously drawing 9 ingots in one pot, which can significantly reduce the production cost. On the other hand, the module production line of the Group can also produce multi-busbar half-cell double-sided double glass 182mm and 210mm large-size modules which the conversion could reach more than 600 watts. In addition, the related equipment automation intelligence and packaging technology are in the leading position in the industry. According to the analysis of the recent bidding in China's photovoltaic market, 182mm and above photovoltaic modules accounted for more than two-third of the bidding product specifications. Since the Group's monocrystalline silicon ingot, monocrystalline silicon wafer and photovoltaic module production lines can all produce large-size scarce products such as 182mm and 210mm, they could further enhance the Group's ability to increase the selling price and provide opportunity for a substantial increase in gross profit margin.

營運回顧(續)

營運實績(續)

綜上,雖然因為前述各項非預期的原因,大幅壓 低了本集團毛利率的數額,也大幅提高了非預期 的費用開支,但由於年內本集團研發有成並突破 各項生產瓶頸,已將最先進的生產技術順利運用 於量產之中,所以,若將該等非預期的因素排除 後,本集團各產品線的生產成本應可大幅降低, 整體毛利率亦應再提升。例如本集團單晶硅棒生 產係採用快速收尾技術,縮短了70%的收尾時間, 且通過對水冷裝置的改造升級,單晶硅棒生長速 度 可 從1.25mm/min提 高 到2.0mm/min。又 例 如 生 產單晶硅棒之主要輔材石英坩堝,亦已與特定供 應商共同研發出500小時長壽命之石英坩堝,可實 現1堝連續拉制9根晶棒的RCZ生產工藝,皆可顯著 降低生產成本。其次,本集團的組件產線亦可生 產多主柵半片雙面雙玻182mm和210mm大尺寸組 件,其組件功率可達600瓦以上,且相關設備自動 化智慧化與封裝技術皆位於行業領先。根據中國 光伏市場近期招標的信息分析,182mm及其以上 規格之光伏組件約佔招標產品規格的2/3以上,由 於本集團單晶硅棒與單晶硅片與光伏組件生產線 皆均可以生產182mm和210mm等大尺寸產品,此 等大尺寸硅片和大尺寸組件均為現行市場上的稀 缺產品,故可更進一步提高本集團銷售端的溢價 能力,創造毛利率大幅提高的契機。

管理層討論及分析

Operations Review (Continued)

Operating Performance (Continued)

Looking ahead, as a result of (a) leading technology cost advantages and large-size product lines with higher bargaining power, the Group will be able to increase the market share and further drive a significant increase in gross profit margin; (b) the new production base with a lower electricity costs and with policy support, the Group can significantly reduce the production cost of the local external environment; (c) the high-efficiency new production capacity has begun mass production as expected, the existing production capacity had also been upgraded, which could lead to the advantages of economies of scale: (d) the long-term diversified technological advantages of each product line; and (e) the strong client base in China and overseas, with increasing demand from new and old customers, it is expected that the Group's external shipments and revenue would continue to grow, and the production cost would decrease more than the selling price. The gross profit margin and gross profit ratios will return to a normal level.

Financial Review

Revenue

The cost of photovoltaic power generation must continue to decline as technology continues to improve in order to replace traditional petrochemical energy on a large scale basis and to effectively achieve the goal of green and clean energy. Although the average selling price of photovoltaic product declined gradually over the year, and the growth in overall market demand has been suppressed due to the COVID-19 pandemic, the Group has been striving to strengthen the relationship with its customers of both upstream monocrystalline silicon ingots and wafers and downstream modules over the years, hence the high-end photovoltaic products remain welcomed by state owned enterprises and multinational enterprises. As a result, total external shipment volume increased significantly by 65% as compared to last year. The Group has continued to maintain its growth and recorded a revenue of RMB6,051.956 million for the year ended 31 December 2020, represented a growth rate of 36.8% from RMB4,425.552 million in 2019.

營運回顧(續)

營運實績(續)

展望未來,本集團憑藉著(a)領先的技術成本優勢 與議價能力更高的大尺寸產品線,將可搶佔市場, 進一步帶動毛利率顯著提高;(b)新生產基地具有 較低的電費成本與政策支持,使得外部預期之生 產成本也大幅降低;(c)高效新產能已如顯現生 產產,既有產能亦已升級改造完成,可顯現大經 量產的優勢;(d)長期以來各產品線多元化的,與 規模的優勢;加上(e)國內外堅實的客戶基礎, 體客戶的需求增加,故預期本集團對外付運量 發銷售金額應可持續增長,生產成本降幅亦則 發銷售價格降幅更多,毛利總額和毛利率表現將會 回復正常水平。

財務回顧

收益

Financial Review (Continued)

Cost of sales

For the year ended 31 December 2020, cost of sales increased from RMB4,084.184 million in 2019 to RMB5,466.104 million, representing an increase of 33.8%, mainly due to the increase in shipment volume. Cost of sales represented 90.3% of total revenue, representing a limited decrease of 2.0 percentage points from 2019. Some suppliers of polysilicon had temporary suspended their operations because of floods and factories explosion during the year, resulting in a supply shortage and surging price of polysilicon. In addition, the procurement costs of auxiliary materials increased significantly during the year as the supply of a number of major auxiliary materials was being affected by the outbreak of the COVID-19.

Gross profit and gross profit margin

With the commencement of high-efficiency production capacity and transformation of existing production capacity, the total gross profit and gross profit margin were expected to improve significantly. However, as mentioned above, the outbreak of COVID-19 has led to a significant increase in procurement costs. The Group recorded gross profit amounted to RMB585.852 million, at a gross profit margin of 9.7% during the year, as compared to RMB341.368 million gross profit and gross profit margin of 7.7% in 2019, both figures have increased but in a limited growth rate.

Selling and distribution expenses

Selling and distribution expenses mainly comprised of packaging expenses, freight charges and insurance expenses. Selling and distribution expenses increased to RMB136.331 million in 2020 from RMB84.583 million in 2019. The increase in selling and distribution expenses were mainly due to the increase in external shipment volume in 2020 and the unexpected increase in overseas shipment costs as a result of outbreak of COVID-19.

Administrative expenses

Administrative expenses mainly comprised of staff costs and research and development expenses. The administrative expenses for the year amounted to RMB452.827 million, as compared to RMB409.458 million in 2019. The increase was mainly due to increase in investment in research and development of various niche products and technological innovations in production and related expenses.

財務回顧(續)

銷售成本

截至二零二零年十二月三十一日,銷售成本由去年的人民幣4,084.184百萬元增加至人民幣5,466.104百萬元,升幅為33.8%,主要原因為出貨量增加所致。銷售成本佔總營業額的90.3%,雖然仍較二零一九年下降2.0百分點,但降幅有限,主要是年內國內水災以及工廠爆炸所引發的多限。它緊,多晶硅價格不斷飆高,且多個主要輔助材料亦受到新冠疫情影響也供給受阻,故原輔材料採購成本皆超平預期的大幅提高所致。

毛利及毛利率

隨著年內高效產能陸續開出與既有產能的改造完成,原本預估集團經濟規模優勢將可開始展現, 毛利總額與毛利率應可明顯提高,然而,誠如前 述,因新冠疫情等等非合理預期的因素所導致之 外部採購成本大幅增加,雖然本集團二零二零年 錄得人民幣585.852百萬元的毛利及9.7%的毛利 率,對比二零一九年人民幣341.368百萬元的毛利 與7.7%的毛利率皆錄得增長,但成長幅度受到大 幅壓縮。

銷售及分銷開支

銷售及分銷開支主要包括包裝開支、運費及保險費。銷售及分銷開支由二零一九年的人民幣84.583 百萬元,增加至二零二零年的人民幣136.331百萬元。銷售及分銷開支上升主要原因除了本年度內對外付運量大幅上升所致外,新冠疫情影響亦造成各項銷售費用非預期的大幅增加,其中海外出貨運費的提高最為明顯。

行政開支

行政開支主要包括員工成本及研發開支。由較二零一九年人民幣409.458百萬元,增加至二零二零年的人民幣452.827百萬元,上升主要原因是本集團持續投入各項利基產品的研發與生產技術革新所造成的相關研發費用增加,與相關擴產後的行政開支提高所致。

管理層討論及分析

Financial Review (Continued)

Impairment of property, plant and equipment

An impairment of property, plant and equipment, amounting to RMB68.587 million, was recognised during the year, increased by RMB53.42 million from 2019. The production line of the Group previously covered the upstream photovoltaic monocrystalline silicon ingots and wafers, mid-stream solar cells and downstream photovoltaic modules. However, the scale of solar cell production was relatively small and outdated, the Group has changed its operating strategy to discontinue the production of photovoltaic solar cells and reserved more resources on other profitable products.

Impairment losses on trade receivables and contract assets

An impairment losses on trade receivables and contract assets of RMB38.598 million was recognised during the year (2019: RMB5.262 million). Affected by the outbreak of COVID-19 in 2020, part of the photovoltaic power station project construction was delayed, and credit period of some large-scale state-owned enterprises and multinational enterprises was extended. In addition, the default in the domestic bond market has caused the credit ratings of some large-scale state-owned enterprises, which below the second level, to be downgraded, and the overall market credit risk has increased compared to previous years. In response to the overall market credit risk increase caused by this change, management assessed credit risk of large-scale state-owned enterprises and multinational enterprises, made the provision for impairment loss accordingly.

Finance costs

Finance costs mainly represented bank loan interests. The Group's finance costs increased from RMB123.130 million in 2019 to RMB133.156 million in 2020, representing an increase of 8.1%. As mentioned above, external shipment volume of the Group has grown significantly by 65%. Given the significant increase in corresponding shipment volume, the Group's finance cost has increased in a lesser extent. It was a result of better financial control on the use of funds during the year. The Group expects to lower the finance costs gradually in the future and to obtain more sources of financing.

Income tax

Income tax expense was RMB30.273 million in 2020, while income tax expense amounted to RMB41.308 million in 2019. The income tax expense was mainly derived from the provision of income tax for the profitable subsidiaries of the Group. The decrease in income tax expense was mainly due to the Group reversed deferred tax assets in 2019, and no material reversal made in 2020.

財務回顧(續)

物業、廠房及設備減值

二零二零年本集團物業、廠房及設備減值為人民幣68.587百萬元,較二零一九年上升53.42百萬元。本集團生產線原涵蓋光伏產業上游的單晶硅棒、單晶硅片、中游的電池與下游的組件,惟因電池產能規模較小且產線較為老舊,故為了集中資源以發展其他更具利基的產品,本集團調整營運策略,不再繼續自行生產電池,故年內將原電池產線之相關機器設備淨值,提列了一次性的大額減值損失。

應收貿易賬款及合約資產減值損失的計提

融資成本

融資成本主要為銀行貸款的利息。本集團的融資成本由二零一九年的人民幣123.130百萬元上升至二零二零年的人民幣133.156百萬元,上升8.1%。然而,誠如前述所提,本集團出貨總量成長65%,故在其相應的採購金額亦有所增長之下,本集團融資成本總額卻無同比增加,其原因係為年內集團對資金用途繼續保持較佳財務控制。本集團未來將可持續有效控管融資成本,且取得更多不同的融資管道。

所得税

二零二零年的所得税支出為人民幣30.273百萬元,而二零一九年的所得税支出為人民幣41.308百萬元。所得税支出乃主要為本集團盈利子公司計提所得税所致,所得税支出減少主要由於二零一九年回沖以前年度認列遞延税項資產較大所致,而二零二零年並沒有重大回沖。

管理層討論及分析

Financial Review (Continued)

Loss attributable to the equity shareholders

In 2020, the Group recorded a loss attributable to the equity shareholders of RMB215.648 million as compared to a loss attributable to the equity shareholders of RMB355.492 million in 2019.

Inventory turnover days

It is the Group's strategy to maintain a high inventory turnover rate and low inventory turnover days, in order to mitigate the impact of falling average price of photovoltaic products caused by technological improvement. At the same time, it can also reduce the backlog of funds and better utilise the operating funds. The inventory turnover days of the Group during the year was reduced to 27 days (2019: 33 days).

Trade receivable turnover days

In response to the increasing demand for photovoltaic modules, the revenue derived from the sales of photovoltaic modules has increased significantly and accounted for over 70% of the Group's overall revenue. According to the general terms module sales contract in the industry, the recovery of module receivable depends on the construction progress of the photovoltaic power plant. For instance, some trade receivables can only be recovered after the customer's photovoltaic power plant is connected to the grid. As a result, the trade receivables turnover days of module business are generally longer. Even so, due to the constant effective management of accounts receivables, the collection of receivables has been improved. Furthermore, transactions with certain major customers with stronger settlement ability has increased, resulting in the Group's trade receivables turnover days being reduced to 95 days in 2020 (2019: 113 days).

Trade payable turnover days

As the business development becomes more stable, the proportion of sales derived from the Group's modules has increased gradually, leading to an increase in purchase of solar cells for which its credit period is relatively shorter than other materials. As a result, the trade payable turnover days during the year was reduced to 116 days (2019: 130 days).

財務回顧(續)

權益持有人應佔虧損

二零二零年,本集團錄得權益股東應佔虧損人民幣215.648百萬元,二零一九年,本集團錄得權益股東應佔虧損人民幣355.492百萬元。

存貨週轉日

本集團在存貨的儲備策略上,主要是提高存貨周轉率而降低存貨集團周轉天期,以期避免在光伏產品因技術提升而造成售價不斷下滑的市場趨勢中,進而造成相關存貨價格快速下跌的風險,同時亦可減少資金積壓而進一步充實營運周轉金,故年內本集團存貨周轉日降低至27日(二零一九年:33日)。

應收貿易賬款週轉日

自本集團為了因應終端光伏組件市場的客戶需求, 近年來組件銷售持續大幅成長,目前組件銷售 重已佔集團整體銷售之70%以上。根據行業一般 組件銷售合同條款,組件應收帳款的回收需取決 於電站建設的進度,例如:部分應收帳款的回收需 於電站併網後始能收回,故組件業務應收 帳款週轉日普遍較長。即使如此,憑藉著優化 收帳款的有效管理,收款情況因而得到優化 外,本年度集團與回款能力較快的主要客戶貿易 財 別類轉日下跌至95日(二零一九年:113日)。

應付貿易賬款週轉日

由於業務發展穩定,組件銷售佔整體銷售比重上升,令電池採購量上升,而電池採購賬期通常較短,因此年內的應付貿易賬款周轉日減少至116日(二零一九年:130日)。

管理層討論及分析

Financial Review (Continued)

Liquidity and financial resources

The principal source of working capital of the Group during the year were cash flows from bank borrowings. As at 31 December 2020, the current ratio (current assets divided by current liabilities) of the Group was 0.80 (31 December 2019: 0.79). The Group had net borrowings of RMB1,337.214 million as at 31 December 2020 (31 December 2019: RMB1,010.194 million), including cash and cash equivalents of RMB456.265 million (31 December 2019: RMB396.854 million), pledged deposits of RMB686.100 million (31 December 2019: RMB403.191 million), bank and other loans due within one year of RMB2,475.519 million (31 December 2019: RMB1,680.914 million) and non-current bank and other loans of RMB4.060 million (31 December 2019: RMB129.325 million). The net debt to equity ratio (net debt divided by total equity) was 393.3% (31 December 2019: 221.7%).

Net cash inflow from operating activities

As mentioned above, as the Group's inventory turnover days and trade receivable turnover days have been improved during the year, the net cash flows from operating activities has grown by 37% from RMB410.143 million in 2019 to RMB563.539 million in 2020.

Earnings before interest, taxes, depreciation and amortisation ("EBITDA")

During the period, earnings before interest, taxes, depreciation and amortisation ("EBITDA") amounted to RMB276.003 million, represented a significant increase of 462% as compared to RMB49.126 million during the year ended 31 December 2019. The main reason for the increase in EBITDA was due to the substantial growth in revenue derived from the Group's major products, monocrystalline silicon wafers and modules and the achievement of efficiency in production during the year.

財務回顧(續)

流動資金及財務資源

本集團於年內主要營運資金來源為銀行借貸所得 款項。於二零二零年十二月三十一日,本集團的 流動比率(流動資產除流動負債)為0.80(二零一九 年十二月三十一日:0.79)。本集團於二零二零年 十二月三十一日有借貸淨額人民幣1.337.214百萬 元(二零一九年十二月三十一日:人民幣1.010.194 百萬元),其中包括現金及現金等價物人民幣 456.265百萬元(二零一九年十二月三十一日:人 民幣396.854百萬元)、已抵押存款人民幣686.100 百萬元(二零一九年十二月三十一日:人民幣 403.191百萬元)、一年內到期銀行及其他貸款人 民幣2,475.519百萬元(二零一九年十二月三十一 日:人民幣1,680.914百萬元)以及非流動銀行及其 他貸款人民幣4.060百萬元(二零一九年十二月 三十一日:人民幣129.325百萬元)。淨借貸權益比 率(借貸淨額除權益總額)為393.3%(二零一九年 十二月三十一日:221.7%)。

經營活動所得現金淨額

如上述提及,於日常運營上,集團存貨週轉持續改善及應收賬款週轉日減少等原因,經營活動所得現金淨額由二零一九年的410.143百萬上升至二零二零年的人民幣563.539百萬元,成長幅度為37%。

未計利息、税項、折舊及攤銷前盈利(「税息折舊及攤銷前利潤」)

年內,本集團錄得未計利息、稅項、折舊及攤銷前盈利為人民幣276.003百萬元較去年同期人民幣49.126百萬元,大幅增加462%。稅息折舊及攤銷前利潤上升的主要原因是本集團年內的主力產品單晶硅片與組件收益錄得大幅增長及生產效益逐漸開始顯現。

Financial Review (Continued)

Foreign currency risk

The Group is exposed to foreign currency risk primarily through sales and purchases, cash, bank deposits and bank loans that are denominated in a currency other than the functional currency, Renminbi, of the operations to which they relate. The currencies giving rise to this risk are primarily the US Dollar and Euro. The Directors do not expect any significant impact from the change in exchange rates since the Group uses foreign currencies received from customers to settle the amounts due to suppliers which naturally mitigates the exchange rate risk. In addition, the Group will consider the differences in interest rates and fluctuations in the exchange rates of foreign currency denominated and local currency-denominated loan balance, and the need to mitigate the risk through low-risk forward contracts, in order to strike a balance between the exposure to the variations in interest costs and fluctuations in foreign exchange rates.

Contingent liabilities

As at 31 December 2020, the Group did not have any material contingent liabilities (31 December 2019: Nil).

Human resources

As at 31 December 2020, the Group had 3,890 (31 December 2019: 4,025) employees.

Future prospects and strategies

Photovoltaic policy of China in 2020 has continued the overall framework of 2019. It entered the final year of parallel development of grid parity and subsidised bidding projects by stepping out of government subsidies, and progressing towards self sustainable development, advancing technological progress, reducing cost of power generation to promote the achievement in comprehensive grid parity. Although demand was temporarily dampened due to the outbreak of COVID-19 pandemic in 2020, the overall new installations continued to grow rapidly. It is expected that mid and long-term demand will continue to grow strongly in China and globally. As for the photovoltaic products, due to the advantages of high conversion ratios, stable photovoltaic system decay rate, continued reduction in unit cost, etc. of monocrystalline products, market share of monocrystalline products will continue to rise and replace multicrystalline products. Hence, the number of solar plants equipped with mono-crystalline photovoltaic systems and the number of mono-crystalline products used in distributed power plants have been increasing.

財務回顧(續)

外幣風險

本集團所承受的外匯風險主要來自以相關業務的功能貨幣人民幣以外貨幣進行的買賣交易與 金、銀行存款及銀行貸款,當中主要來自美元及歐元。由於本集團以從客戶所收取的外幣清償來應付予供應商款額形成匯率自然避險,故如,內 期匯率變動不會構成任何重大影響。此外,及 期匯率變動不會構成任何重大影響。此外,及 團會考慮外幣與本幣借款利息成本差異性及 變化,並進一步考量搭配風險較低的遠期合約 易來避險,使得於利息成本高低和外幣匯率變化 風險中取得平衡。

或然負債

於二零二零年十二月三十一日,本集團並無任何重大或然負債(二零一九年十二月三十一日:無)。

人力資源

於二零二零年十二月三十一日,本集團的僱員數目為3,890名(二零一九年十二月三十一日:4,025名)。

未來展望及策略

管理層討論及分析

Future prospects and strategies (Continued)

In order to respond to the rapid increase in global demand, the Group is actively planning to continue with the expansion of production capacity of monocrystalline silicon ingot, wafer and modules to take advantage of the external production environment in different areas, enabling the Group to fully utilise its current technological advantages in production. It is estimated that the production capacity of monocrystalline silicon ingot would be expanded from the current 3.45GW to 8.55GW by the end of 2021, and further expanded to 20.05GW by the end of 2022. The production capacity of monocrystalline silicon wafer would be expanded from the current 2.50GW to 4.60GW by the end of 2021, and further expanded to 14.60GW by the end of 2022. The production capacity of modules would be expanded from the current 3.70GW to 8.86GW by the end of 2021, and further expanded to 14.46GW by the end of 2021.

As mentioned above, the production capacity of monocrystalline silicon wafer is lower than that of monocrystalline silicon ingot was mainly due to the current trend of rapid replacement of multicrystalline products by monocrystalline products. Hence, a substantial amount of production capacity of multicrystalline slicing with multicrystalline silicon ingots has been released. The difference in the production capacity of the Group's monocrystalline silicon ingots and that of monocrystalline silicon wafers will be gradually eliminated by third-party processing service providers that have excess multicrystalline slicing capacity. As a result, the Group could focus on its limited resources on the development of monocrystalline ingots and niche module products. Besides, in the planning for 2022, the upstream monocrystalline silicon ingot production capacity will be significantly higher than the downstream module production capacity. It is to consider that the future supply and demand is growing rapidly. Compared with downstream modules, production of upstream monocrystalline silicon ingot needs higher technical thresholds and higher gross profit margins. Therefore, the oligopoly market trend of the monocrystalline silicon ingot suppliers will continue to exist. As the first batch of domestic enterprises engaging in the production of monocrystalline silicon ingot, with 20 years experience in manufacturing of monocrystalline silicon ingot, leading the industry with accumulated technological advantages, when more resources would be invested in the oligopoly market of upstream monocrystalline silicon ingots, there would be better market bargaining power which can strengthen the Group's profitability. Additionally, to avoid sales competition with existing overseas OEM customers, the Group has not yet engaged in large-scale self-owned module brand sales. The overseas module sales strategy still focus on processing services. Therefore, the module's capacity expansion plan would have a lower growth rate and resources could be concentrated on the development of upstream monocrystalline ingot products.

未來展望及策略(續)

為了因應全球急速向上的需求,本集團積極籌備持續擴充單晶硅棒與單晶硅片及組件產能,以期進一步充分利用不同地區所擁有較佳的外部生產環境,使得集團現已具有的生產技術優勢更能充分發揮,預估單晶硅棒產能將由目前3.45吉瓦擴充至二零二一年底前的8.55吉瓦,二零二二年底前則再擴充至14.60吉瓦,組件產能將由目前3.70吉瓦擴充至二零二一年底前的8.86吉瓦,二零二二年底前則再擴充至14.46吉瓦。

誠如前述,單晶硅片年產能低於單晶硅棒主要是 由於目前於單晶產品快速取代多晶產品的趨勢下, 造成原來搭配多晶產品的多晶切片產能已大幅釋 出,因此,單晶硅棒年產能多於單晶硅片年產能 的差異數,未來將可順利利用被釋出的多晶切片 產能之第三方代工廠來彌補,以便本集團可集中 有限資源以發展單晶晶棒和組件利基產品。此外, 於二零二二年的規劃之中,上游單晶晶棒年產能 將顯著高於下游組件年產能,則是考量在未來供 給與需求皆不斷快速成長下,相較於下游組件, 上游單晶硅棒的技術門檻更高,正常毛利率亦更 高,故單晶晶棒供給方的寡頭市場趨勢將會持續, 本集團作為國內第一批從事單晶硅棒生產的企業, 二十年來深耕於單晶硅棒製造,技術累積優勢領 先同業,若能將更多的資源投入於上游單晶硅棒 的寡頭市場中,將可保有更多的市場話語權,也 能更強化集團的獲利能力。此外,為了避免與現 有的組件海外代工客戶形成銷售競爭,本集團目 前尚未從事大規模的自有組件品牌銷售,故海外 組件銷售策略仍以代工為主,因此,組件的產能 擴充計劃增幅較低,亦可集中資源發展上游單晶 晶棒產品。

Future prospects and strategies (continued)

The road to grid parity may be a painful change, but the expected explosive growth in the market after reaching grid parity will provide an opportunity for the industry. The Group is fully prepared and will do its utmost, to embrace the growth and development in the photovoltaic industry in the good times after reaching grid parity.

Event after reporting period

On 21 January 2021, the Company entered into the subscription agreement with the Madam SZE Tan Hung (the "Subscriber"), an independent third party, pursuant to which the Subscriber conditionally agreed to subscribe for, and the Company conditionally agreed to allot and issue 180,000,000 subscription shares at the subscription price of HK\$0.29 per subscription share. The total consideration payable by the Subscriber under the subscription agreement amounts to HK\$52,200,000 (equivalent to RMB43,567,000). All of the conditions precedent of the subscription agreement have been fulfilled and completion took place on 28 January 2021.

Audit Committee

The Company's Audit Committee has reviewed the accounting principles and practices adopted by the Group and the Group's consolidated financial results for the year ended 31 December 2020, and has discussed and reviewed the risk management, internal control and reporting matters.

Dividend

No final dividend was paid in 2020 (2019: Nil). The Directors do not recommend the payment of a final dividend for 2020 (2019: Nil).

Closure of Register of Members

The register of members of the Company will be closed from 17 June 2021 to 24 June 2021, both days inclusive, during which period no transfer of shares will be effected. In order to be eligible to attend and vote at the forthcoming annual general meeting of the Company, all transfers accompanied by the relevant share certificates must be lodged with the branch share registrar of the Company in Hong Kong, Computershare Hong Kong Investor Services Limited at Shops 1712–1716, 17th Floor, Hopewell Centre, 183 Queen's Road East, Wanchai, Hong Kong not later than 4:30 p.m. on 16 June 2021.

未來展望及策略(續)

平價上網前的道路是痛苦蜕變,但平價上網後市場需求必定會出現爆發性的巨幅成長,這正是光伏行業新生的契機,本集團已經做好準備,將全力以赴,擁抱平價上網後行業蓬勃發展的美好時代。

報告期後事項

於二零二一年一月二十一日,本公司與獨立第三方施丹紅女士(「認購人」)訂立認購協議,據此,認購人有條件同意認購,而本公司有條件同意配發及發行180,000,000股認購股份,認購價為每股認購股份0.29港元。認購協議項下認購人應付總代價為52,200,000港元(相等於人民幣43,567,000元)。於二零二一年一月二十八日,認購協議項下所有先決條件均已達成並完成。

審核委員會

本公司審核委員會已審閱本集團採納的會計原則 及常規以及本集團截至二零二零年十二月三十一 日止年度的綜合財務業績,及就風險管理、內部 監控及匯報事宜進行討論及審閱。

股息

二零二零年內並無派付末期股息(二零一九年:無)。董事不建議就二零二零年派發末期股息(二零一九年:無)。

暫停辦理股份過戶登記

本公司將由二零二一年六月十七日至二零二一年六月二十四日(首尾兩天包括在內)暫停辦理股份過戶登記手續,期間不會登記股份過戶。如欲符合資格出席本公司應屆股東周年大會並於會上表決,所有股份過戶文件連同有關股票必須於二零二一年六月十六日下午四時三十分前,交回本公司之股份過戶登記處香港分處香港中央證券登記有限公司(地址為香港灣仔皇后大道東183號合和中心17樓1712-16室)。

CORPORATE GOVERNANCE REPORT

企業管治報告

Overview

The board of Directors (the "Board") strived to uphold good corporate governance and adopted sound corporate governance practices. This report outlines the principles and the code provisions set out in the Corporate Governance Code (the "Code"), as contained in Appendix 14 of the Rules (the "Listing Rules") Governing the Listing of Securities on The Stock Exchange of Hong Kong Limited (the "Stock Exchange") which have been adopted by the Group.

The Company has established the audit committee (the "Audit Committee") in compliance with the Code to oversee the financial reporting procedures and internal controls of the Group so as to ensure compliance with the Listing Rules. The Company has also established a nomination committee (the "Nomination Committee") and a remuneration committee (the "Remuneration Committee") (collectively, the "Board Committees") with defined terms of reference. The terms of reference of the Board Committees have been posted on the websites of Stock Exchange and the Company.

The Group has implemented a compliance manual which covers areas such as ongoing compliance obligations of the Company and the Directors, business operations of the Group, financial management systems, human resources management systems, internal control systems, quality assurance and property management systems. In the opinion of the Board, all the code provisions set out in the Code were met by the Company throughout the financial year ended 31 December 2020.

Compliance with the Model Code for Directors' Securities Transactions

The Company has adopted the Model Code for Securities Transactions by Directors of Listed Issuers (the "Model Code") as set out in Appendix 10 of the Listing Rules as the standard for securities transactions entered into by Directors. The Company has made specific enquiries of all the Directors and all the Directors confirmed that they have complied with the required standards as set out in the Model Code and its code of conduct regarding Directors' securities transactions throughout the financial year ended 31 December 2020.

概覽

董事會致力維持良好的企業管治,採納理想的企業管治常規。本報告簡述已獲本集團採納香港聯合交易所有限公司(「聯交所」)證券上市規則(「上市規則」)附錄十四載列之企業管治守則(「守則」)所載之原則及守則條文。

本公司已根據守則的規定成立審核委員會(「審核委員會」)監督本集團財務報告程序及內部監控,確保遵守上市規則。本公司亦已成立提名委員會(「提名委員會」)及薪酬委員會(「薪酬委員會」)(統稱「董事委員會」),均具有界定的職權範圍。董事委員會的職權範圍已刊登於聯交所及本公司網站。

本集團亦制定遵例手冊,範圍涵蓋本公司及董事的持續遵例責任、本集團的業務營運、財務管理制度、人力資源管理制度、內部監控制度、質量保證及物業管理制度等方面。董事會認為,本公司於截至二零二零年十二月三十一日止財政年度內一直遵守守則載列的全部守則條文。

遵守董事進行證券交易的標準守則

本公司已採納上市規則附錄十載列的上市發行人董事進行證券交易的標準守則(「標準守則」),作為董事進行證券交易的準則。本公司已特別向全體董事查詢,全體董事確認,於截至二零二零年十二月三十一日止財政年度內,彼等均已符合標準守則及其有關董事進行證券交易操守守則規定的準則。

The Board of Directors

The Board takes the responsibility to oversee all major matters of the Company, including the formulation and approval of overall business strategies, internal control and risk management systems, and monitoring the performance of the senior management. The Directors have the responsibility to act objectively in the interests of the Company. The Directors also assume the following responsibilities for corporate governance as set out in code provision D3.1 of the Code:

- (a) to develop and review an issuer's policies and practices on corporate governance and make recommendations to the Board:
- (b) to review and monitor the training and continuous professional development of directors and senior management;
- (c) to review and monitor the issuer's policies and practices on compliance with legal and regulatory requirements;
- (d) to develop, review and monitor the code of conduct and compliance manual (if any) applicable to employees and directors; and
- (e) to review the issuer's compliance with the code and disclosure in the Corporate Governance Report.

As at 31 December 2020, the Board comprises seven Directors, including three executive Directors: Mr. TAN Wenhua (Chairman), Mr. TAN Xin (Chief Executive Officer) and Mr. WANG Junze (Chief Financial Officer), one non-executive Director: Mr. HSU You Yuan, and three independent non- executive Directors: Dr. WONG Wing Kuen, Albert, Ms. FU Shuangye and Ms. FENG Wenli. The names and biographical details of the Directors are set out on pages 44 to 48 of the annual report. The Board has a strong independent element in its composition with over half of the board members being non-executive Directors to ensure that all decisions of the Board are made in the best interest of the Group's long-term development.

The Board has delegated various responsibilities to the Board Committees. Further details of these committees are set out below on pages 38 to 40.

董事會

董事會負責監督本公司所有重要事宜,包括制定及批准整體業務策略、內部監控及風險管理制度、 監察高級管理層的表現。董事有責任以本公司利 益按客觀標準行事。董事亦承擔載於守則之守則 條文第D3.1條有關企業管治之以下責任:

- (a) 發展及檢討有關企業管治之發行人政策及常 規並向董事會提供意見;
- (b) 檢討及監察董事及高級管理人員之培訓及持續專業發展;
- (c) 檢討及監察有關遵守法律及法規規定之發行 人政策及常規;
- (d) 發展、檢討及監察適用於僱員及董事之操守 及遵守手冊之守則(如有):及
- (e) 檢討發行人是否遵守企業管治報告之守則及 披露。

於二零二零年十二月三十一日,董事會現時由七名董事組成,包括三名執行董事(即譚文華先生(主席)、譚鑫先生(首席執行官)及王鈞澤先生(首席財務官))、一名非執行董事許祐淵先生及三名獨立非執行董事(即王永權博士、符霜葉女士及馬文麗女士)。本年報內第44頁至第48頁載有董事的姓名及履歷詳情。董事會的組成具高度獨立成份,過半數董事會成員為非執行董事,確保董事。以本集團長遠發展的最佳利益,作出所有決策。

董事會已委派董事委員會履行各種職責。有關該 等委員會的進一步詳情,載於下文第38頁至第40 頁。 企業管治報告

Board Meetings

The Company holds Board meetings regularly, at least four times a year at approximately quarterly intervals. Ad-hoc meetings will also be convened if necessary to discuss the overall strategy as well as the operation and financial performance of the Group. Notice of Board meeting will be sent to all Directors at least 14 days prior to a regular Board meeting. Reasonable notices will be given to the Directors for ad-hoc Board meetings. Directors may participate either in person or through electronic means of communications. The Company will provide relevant materials to all the Directors relating to the matters brought before the meetings. All the Directors will be provided with sufficient resources to discharge their duties, and, upon reasonable request, the Directors will be able to seek independent professional advice in appropriate circumstances, at the Company's expenses. All Directors will have the opportunity to include matters in the agenda for Board meetings.

During the year ended 31 December 2020, 9 Board meetings and 1 Shareholders meeting were held and the attendance of individual Directors at these meetings is set out below:

董事會會議

截至二零二零年十二月三十一日止年度內,董事會曾舉行9次董事會會議及1次股東大會,而個別董事出席有關會議的情況載列如下:

	Attendance/Numb Board	er of Meetings Shareholders		出席率/會議次數 董事會	
Name of Directors	meetings	meetings	董事姓名	會議	股東大會
Executive Directors			執行董事		
Mr. TAN Wenhua (Chairman)	9/9	1/1	譚文華先生(主席)	9/9	1/1
Mr. TAN Xin	9/9	1/1	譚鑫先生	9/9	1/1
Mr. WANG Junze	9/9	1/1	王鈞澤先生	9/9	1/1
Non-executive Director			非執行董事		
Mr. HSU You Yuan	9/9	1/1	許祐淵先生	9/9	1/1
Independent non-executive			獨立非執行董事		
Directors			- \ I# I# I		
Dr. WONG Wing Kuen, Albert	9/9	1/1	王永權博士	9/9	1/1
Ms. FU Shuangye	8/9	1/1	符霜葉女士	8/9	1/1
Ms. FENG Wenli	9/9	1/1	馮文麗女士	9/9	1/1

Independent Non-executive Directors

All independent non-executive Directors possess a wealth of professional and industry expertise and management experience and have provided their professional advices to the Board. They have played a significant role in the Board by virtue of their independent judgment and their views carry significant weight in the Board's decision. In particular, they bring impartial views to the Board on issues of the Company's strategy, performance and control. The Board also considers that independent non-executive Directors provide independent advice on the Company's business strategy, results and management so that all interests of shareholders are taken into consideration, and the interests of the Company and its shareholders are taken into account in all business decisions. The Company has received from each of the independent non-executive Directors an annual confirmation of his/her independence pursuant to the criteria Rule 3.13 of the Listing Rules. The Company considers that all the independent non-executive Directors are independent in accordance with the Listing Rules.

Any re-election of an independent non-executive director who has served the Board for more than nine years, his/her further appointment should be subject to a separate resolution to be approved by shareholders.

Where an individual is proposed to be elected as an Independent Non-executive Director at the general meeting, the circular to shareholders and/or explanatory statement accompanying the notice of the relevant general meeting will include:

- the process used for identifying the individual and why the Board believes the individual should be elected and the reasons why it considers the individual to be independent;
- if the proposed Independent Non-executive Director will be holding their seventh (or more) listed company directorship, why the Board believes the individual would still be able to devote sufficient time to the Board;
- the perspectives, skills and experience that the individual can bring to the Board; and
- how the individual contributes to diversity of the Board.

Each of Dr. WONG Wing Kuen, Albert and Ms. FU Shuangye has served as an Independent Non-executive Director of the Company for more than ten years. As Independent Non-executive Directors with extensive experience and knowledge and in-depth understanding of the Company's operations and business, each of them has expressed objective views and given independent guidance to the Company over the past years, and they continue to demonstrate a firm commitment to their role.

The Nomination Committee and the Board consider that the long service of Dr. WONG Wing Kuen, Albert and Ms. FU Shuangye would not affect their exercise of independent judgement and are satisfied that each of Dr. WONG Wing Kuen, Albert and Ms. FU Shuangye has the required character, integrity and experience to continue fulfilling the role of an Independent Non-executive Director.

獨立非執行董事

凡服務董事會超過九年的獨立非執行董事,須獲 股東以獨立決議案批准方可續任。

倘擬於股東大會上建議選任某人士為獨立非執行董事,則有關股東大會通告所隨附的致股東通函及/或説明函件中將包括:

- 用以物色該名人士的流程,董事會認為應選任該名人士的理由以及彼等認為該名人士屬獨立人士的原因;
- 倘候任獨立非執行董事將出任第七間(或以上)上市公司的董事,董事會認為該名人士仍可投入足夠時間履行董事責任的原因;
- 該名人士可為董事會帶來的觀點與角度、技能及經驗;及
- 該名人士如何促進董事會成員多元化。

王永權博士及符霜葉女士各自擔任本公司獨立非執行董事超過十年,各自具有豐富經驗、見識深廣,對本公司的業務營運有透徹瞭解,於過去數年一直以獨立非執行董事的身份向本公司表達客觀見解並給予獨立指導,對本身角色持續表現堅定的承擔。

提名委員會及董事會認為王永權博士及符霜葉女士的長期服務不會影響彼等作出獨立的判斷,並確信王永權博士及符霜葉女士各自具備繼續履行獨立非執行董事一職所需的品格、誠信及經驗。

Corporate Governance Report

企業管治報告

Appointments, Re-election and Removal of Directors

Mr. TAN Wenhua has been appointed as an executive Director for a specific term of three years commencing from 18 June 2019. Each of Mr. TAN Xin and WANG Junze has been appointed as an executive Director for a specific term of three years commencing from 30 June 2020. Such terms are subject to re-appointment by the Company at an annual general meeting upon retirement.

Mr. HSU You Yuan has been appointed as non-executive Director for a specific term of three years commencing from 30 June 2020. Such terms are subject to re-appointment by the Company at an annual general meeting upon retirements.

Ms. FU Shuangye has been appointed as an independent non-executive Director for a specific term of three years commencing from 21 June 2018, Dr. WONG Wing Kuen, Albert and Ms. Feng Wenli has been appointed as an independent non-executive Director for a specific term of three years commencing from 18 June 2019. Such terms are subject to retirement by rotation and re-election in accordance with the articles of association of the Company.

In accordance with the provisions of the Company's articles of association, Mr. TAN Wenhua and Dr. WONG Wing Kuen, Albert will retire by rotation at the forthcoming annual general meeting and being eligible, and will offer themselves for re-election at the annual general meeting. The Company was informed by Ms. FU Shuangye that she will not offer herself for re-election at the annual general meeting and will retire as an independent non-executive Director with effect from the close of the AGM.

Training and Professional Development

All Directors should participate in continuous professional development to develop and refresh their knowledge and skills. The Directors have been given relevant guideline materials to ensure that they are apprised of the latest changes in the commercial, legal and regulatory requirements in relation to the Company's businesses, and to refresh their knowledge and skills on the roles, functions and duties of a listed company director.

委任、重選及罷免董事

譚文華先生獲委任為執行董事,自二零一九年六月十八日起,特定年期為三年,而譚鑫先生及王鈞澤先生各獲委任為執行董事,自二零二零年六月三十日起,特定年期為三年。董事須於股東週年大會上退任後由本公司再度委任。

許祐淵先生獲委任為非執行董事,自二零二零年 六月三十日起,特定年期為三年。董事須於股東 週年大會上退任後由本公司再度委任。

符霜葉女士獲委任為獨立非執行董事,自二零一八年六月二十一日起,特定年期為三年,而王永權博士及馮文麗女士各自獲委任為獨立非執行董事,自二零一九年六月十八日起,特定年期為三年。有關任期須根據本公司的組織章程細則輪值告退並接受重選。

根據本公司組織章程細則的條文,譚文華先生及王永權博士將於應屆股東週年大會輪值退任,且均合資格並將於股東週年大會重選連任。符霜葉女士已告知本公司,表示彼將不會於股東週年大會重選連任,並將由股東週年大會結束起退任獨立非執行董事。

培訓及專業發展

所有董事均需參與持續專業發展,以發展及更新 彼等之知識及技能。董事已獲發有關指引資料, 確保彼等知悉與本公司業務相關之最新商業、法 律和監管要求變動,並增進彼等對上市公司董事 之職位、職能和職責之知識和技能。

Training and Professional Development

(continued)

All Directors had provided a record of training they received during the year to the Company. According to the training records provided by the Directors, the trainings attended by them during the reporting period is summarised as follows:

培訓及專業發展(續)

全體董事已向本公司提供年內彼等已接受之培訓記錄。根據董事提供之培訓記錄,彼等於報告期間參加之培訓概述如下:

Directors	Trainings on corporate governance and regulatory development	董事	企業管治及 監管發展 之培訓
Executive Directors		執行董事	
Mr. TAN Wenhua (Chairman)	✓	譚文華先生(主席)	✓
Mr. TAN Xin	✓	譚鑫先生	✓
Mr. WANG Junze	✓	王鈞澤先生	✓
Non-executive Director		非執行董事	
Mr. HSU You Yuan	✓	許祐淵先生	✓
Independent Non-executive Directors		獨立非執行董事	
Dr. WONG Wing Kuen, Albert	✓	王永權博士	✓
Ms. FU Shuangye	✓	符霜葉女士	✓
Ms. FENG Wenli	✓	馮文麗女士	✓
		> / / /-	

Chairman and Chief Executive Officer

Under code provision A.2.1 of the Code, the roles of the Chairman and the Chief Executive Officer ("CEO") should be separated and should not be performed by the same individual.

The role of the Chairman was performed by Mr. TAN Wenhua. Mr. TAN Wenhua is an executive Director who is responsible for the management of the Board and he also involves in the day-to-day management of the Group's business. The role of CEO is performed by Mr. TAN Xin.

The overall management of the Company was performed by the CEO, executive Directors and senior management of the Company. The executive Directors (Mr. TAN Wenhua, Mr. TAN Xin and Mr. WANG Junze) who have extensive experience in the solar energy industry and their respective areas of profession, spearhead the Group's overall development and business strategies.

主席及行政總裁

根據守則條文第A.2.1條,主席及行政總裁(「行政總裁」)的角色應分立,不應由同一人擔任。

譚文華先生擔任主席一職。譚文華先生為執行董事,負責管理董事會及參與本集團業務之日常管理事宜。行政總裁之角色由譚鑫先生擔任。

行政總裁、本公司執行董事及高級管理層管理本公司整體運作。執行董事譚文華先生、譚鑫先生及王鈞澤先生,於太陽能產業及各自專業領域中擁有豐富的經驗,為本集團整體發展及業務策略擔當領導角色。

Corporate Governance Report

企業管治報告

Board Committees

Audit Committee

The Company has established the Audit Committee with written terms of reference in compliance with Rules 3.21 to 3.23 of and Appendix 14 to the Listing Rules. The primary duties of the Audit Committee include overseeing the financial reporting processes and internal control procedures of the Group, reviewing the financial information of the Group and considering issues relating to the external auditor. Currently, the Audit Committee consists of three independent non-executive Directors, namely, Dr. WONG Wing Kuen, Albert (Chairman), Ms. FU Shuangye and Ms. FENG Wenli.

In 2020, the Audit Committee met 2 times and the attendance of individual Directors at these meetings is set out below:

董事委員會

審核委員會

本公司已遵照上市規則第3.21至3.23條及附錄十四的規定成立審核委員會,並以書面訂明其職權範圍。審核委員會的主要職責包括監督本集團的財務報告程序及內部監控程序、審閱本集團財務資料,以及考慮有關外聘核數師的事宜。審核委員會現時由三名獨立非執行董事組成,即王永權博士(主席)、符霜葉女士及馮文麗女士。

於二零二零年,審核委員會曾舉行2次會議,而個別董事出席有關會議的情況載列如下:

Name of Directors	Attendance/ Number of meetings	董事姓名	出席率/ 會議次數
Independent non-executive Directors		獨立非執行董事	
Dr. WONG Wing Kuen, Albert (Chairman)	2/2	王永權博士(主席)	2/2
Ms. FU Shuangye	1/2	符霜葉女士	1/2
Ms. FENG Wenli	2/2	馮文麗女士	2/2

The Audit Committee has reviewed the Group's interim financial report for the six months ended 30 June 2020 and annual consolidated financial statements for the year ended 31 December 2020, including the accounting principles and practices adopted by the Group, and has also discussed auditing, internal control and financial reporting matters with the management. The Audit Committee also monitored the Company's progress in implementing the Code as required under the Listing Rules.

Remuneration Committee

The Company established the Remuneration Committee pursuant to a resolution of the Directors passed on 27 February 2008 pursuant to Rules 3.25 to 3.27 of and Appendix 14 to the Listing Rules. The primary duties of the Remuneration Committee include making recommendations to the Board on the Company's structure for remuneration of Directors and senior management and on the establishment of a formal and transparent procedure for developing policy on such remuneration. Currently, the Remuneration Committee consists of four members; three of whom are independent non-executive Directors, namely, Ms. FU Shuangye (Chairman), Dr. WONG Wing Kuen, Albert and Ms. FENG Wenli, and one is an executive Director, namely, Mr. TAN Wenhua.

審核委員會已審閱本集團截至二零二零年六月三十日止六個月之中期財務報告及截至二零二零年十二月三十一日止年度之年度綜合財務報表,包括本集團採納的會計準則及慣例,亦已與管理層商討核數、內部監控及財務申報事宜。審核委員會亦監控本公司根據上市規則要求執行守則之進程。

薪酬委員會

根據上市規則第3.25至3.27條及附錄十四的規定,本公司已根據董事於二零零八年二月二十七日過的決議案成立薪酬委員會。薪酬委員會的薪酬責包括就本公司董事及高級管理人員的薪酬結構以及就制訂該等薪酬政策設立正式及具透明度的程序,向董事會作出推薦意見。目前,薪酬委員會由四名成員組成,當中三名為獨立非執行董事,即符霜葉女士(主席)、王永權博士及馮文麗女士以及一名執行董事譚文華先生。

Board Committees (continued)

Remuneration Committee (continued)

In 2020, the Remuneration Committee met once and the attendance of individual Directors at the meeting is set out below:

董事委員會(續)

薪酬委員會(續)

於二零二零年,薪酬委員會曾舉行1次會議,而個別董事出席有關會議的情況載列如下:

Name of Directors	Attendance/ Number of meetings	董事姓名	出席率/
Independent non-executive Directors Ms. FU Shuangye (Chairman) Dr. WONG Wing Kuen, Albert Ms. FENG Wenli	1/1 1/1 1/1	獨立非執行董事 符霜葉女士 <i>(主席)</i> 王永權博士 馮文麗女士	1/1 1/1 1/1
Executive Director Mr. TAN Wenhua	1/1	執行董事 譚文華先生	1/1

The Remuneration Committee has made recommendations to the Board regarding the remuneration policy of the Company. In addition, it has also reviewed and approved management's remuneration proposal and directors' service contracts by reference to corporate goals and objectives resolved by the Board, and ensured that no Director or any of his/her associates is involved in deciding his/her own remuneration.

薪酬委員會已就本公司薪酬政策向董事會提供建議。此外,該委員會亦已參考董事會決定之公司目標及宗旨,檢討及批准管理層薪酬建議及董事服務合同,並確保概無董事或其任何聯繫人士參與決定其本身薪酬。

Nomination Committee

The Company established a Nomination Committee pursuant to a resolution of the Directors passed on 27 February 2008 pursuant to Appendix 14 to the Listing Rules. The primary duties of the Nomination Committee include making recommendations to the Board on the Company's policy and structure for recruiting Directors and senior management and on the establishment of formal and transparent procedures for nomination procedures and process and criteria adopted by the Nomination Committee to select and recommend candidates for directorship and senior management. Currently, the Nomination Committee consists of four members; three of whom are independent non-executive Directors, namely, Ms. FENG Wenli (Chairman), Dr. WONG Wing Kuen, Albert and Ms. FU Shuangye, and one is a non-executive Director, namely, Mr. HSU You Yuan.

Nomination Committee

In 2020, the Nomination Committee met once and the attendance of individual Directors at the meeting is set out below:

提名委員會

於二零二零年,提名委員會曾舉行1次會議,而個別董事出席有關會議的情況載列如下:

Name of Directors	Attendance	董事姓名	出席率
Independent non-executive Directors Ms. FENG Wenli <i>(Chairman)</i> Dr. WONG Wing Kuen, Albert Ms. FU Shuangye	1/1 1/1 1/1	獨立非執行董事 馮文麗女士 <i>(主席)</i> 王永權博士 符霜葉女士	1/1 1/1 1/1
Non-executive Director Mr. HSU You Yuan	1/1	非執行董事 許祐淵先生	1/1

Corporate Governance Report

企業管治報告

Board Committees (continued)

Nomination Committee (continued)

The Nomination Committee has discussed matters relating to the appointment of senior management members during the year. The Nomination Committee also considered and resolved that all the existing Directors shall be recommended to be retained by the Company.

Board Diversity

The Board has a board diversity policy which is available on the Company's website. In order to achieve a diversity of perspectives among members of the Board, it is the policy of the Company to consider a number of factors when deciding on appointments to the Board and the continuation of those appointments. Such factors include gender, age, cultural and educational background, ethnicity, professional experience, skills, knowledge, length of service and the legitimate interests of the Company's principal shareholders. The Board considered the Company has achieved the objective of board diversity during the year.

Remuneration of Directors and Senior Management

Particulars of the Directors' remuneration for the year ended 31 December 2020 are set out in note 9 to the Financial Statements.

Pursuant to code provision B.1.5 of the CG Code, the remuneration of the members of the senior management (other than the Directors) whose particulars are contained in the section headed "Directors and Senior Management" in this annual report for the year ended 31 December 2020 by band is set out in note 10 to the Financial Statements.

NON-COMPETITION UNDERTAKING

During the year from 1 January 2020 to 31 December 2020, none of the Directors nor their respective associates (as defined in the Listing Rules) had any interest in a business that competed or might compete with the business of the Group.

Mr. TAN Wenhua has confirmed to the Company of his compliance with the non-competition undertakings provided to the Company under a non-competition undertaking dated 27 February 2008 ("Non-competition undertaking"). The independent non-executive Directors have reviewed the status of compliance and confirmed that all the undertakings under the Non-competition undertaking had been complied with and duly enforced from 1 January 2020 and up to 31 December 2020.

董事委員會(續)

提名委員會(續)

提名委員會年內已討論有關委任高級管理層成員 的事宜。提名委員會亦已考慮及決議所有現任董 事須由本公司推薦留任。

董事會成員多元化

董事會訂有董事會成員多元化政策,並已登載於本公司網站。為達致董事會成員範疇多元化,本公司奉行的政策是在決定委任及續聘董事會成員 前,會考慮多項因素。該等因素包括性別、年齡、 文化及教育背景、種族、專業經驗、技能、知識、 服務任期以及本公司主要股東的合法權益。 認為年內本公司已達到董事會成員多元化的目標。

董事和高級管理人員的薪酬

截至二零二零年十二月三十一日止年度之董事酬 金詳情載於財務報表附註9。

根據企業管治守則的守則條文第B.1.5條,本年報「董事及高級管理人員」一節所包括的高級管理人員(董事除外)於二零二零年十二月三十一日止年度按組別的酬金詳情載於財務報表附註10。

不競爭承諾

於二零二零年一月一日至二零二零年十二月三十一日年內,概無董事及彼等各自的聯繫人(定義見上市規則)於與本集團業務競爭或可能與本集團業務競爭的業務中擁有任何權益。

譚文華先生已向本公司確認其遵守根據日期為二零零八年二月二十七日的不競爭承諾(「不競爭承諾」)向本公司提供的不競爭承諾。獨立非執行董事已審閱合規情況,並確認由二零二零年一月一日至二零二零年十二月三十一日已遵守及不時履行不競爭承諾項下的所有承諾。

Financial Reporting and Internal Control

Financial Reporting

The Board, supported by the Chief Financial Officer and the Finance Department of the Company, is responsible for the preparation of the financial statements of the Company and the Group. In the preparation of financial statements, Hong Kong Financial Reporting Standards have been adopted and the appropriate accounting policies have been consistently used and applied. The Board aims to present a clear and balanced assessment of the Group's performance in the annual and interim reports to the shareholders, and make appropriate disclosure and announcements in a timely manner.

Auditors' Remuneration

The performance and remuneration of the external auditors of the Company, Ernst & Young, have been reviewed by the Audit Committee. For the year ended 31 December 2020, the fees paid and payable to Ernst & Young and other external auditors in respect of audit services amounted to approximately RMB3,321,000 (2019: RMB3,070,000). In addition, approximately RMB45,000 (2019: RMB295,000) was charged for other non-audit services.

Risk management and internal control

The Board is responsible for the risk management and the internal control of the Group and for reviewing its effectiveness. The Company conducted regular review to monitor the Company's internal management and operation during the year. Procedures have been designed to review the risk management functions and to ensure maintenance of proper accounting records for the provision of reliable financial information for internal use or for publication, ensure compliance of applicable laws, rules and regulations.

During the year, the Board supervised the management's design, implementation and monitoring of the risk management and internal control systems, and reviewed the adequacy and effectiveness of the risk management and internal control systems of the Group; such review covered all major control aspects of the Group, including financial, operational and compliance controls.

The Group's internal audit team plays an important role in monitoring the internal governance of the Company. The internal audit team mainly monitors and reviews the matters relating to the internal control and compliance of the Company, and provides regular risk-oriented internal audits for its subsidiaries. The internal audits cover sales, financial reporting and information security and so on. The internal audit team reports to the Board once a year. The review covered each of the twelve months of 2020.

財務報告及內部監控

財務報告

董事會在本公司首席財務官及財務部門的支援下, 負責編製本公司及本集團的財務報表。本公司在 編製財務報表時,已採納香港財務報告準則,並 貫徹使用及應用適當的會計政策。董事會旨在於 致股東年報及中期報告中,對本集團業績作出清 晰平衡的評估,並適時作出適當的披露及公佈。

核數師酬金

本公司的外聘核數師安永會計師事務所(「安永」) 之表現及酬金已由審核委員會審閱。截至二零二 零年十二月三十一日止年度,就審核服務已付及 應付安永及其他外聘核數師費用約人民幣 3,321,000元(二零一九年:人民幣3,070,000元)。 此外,約人民幣45,000元(二零一九年:人民幣 295,000元)已計入其他非核數服務。

風險管理及內部監控

董事會負責本集團的風險管理及內部監控,並檢討監控的成效。本年度內,本公司對其內部管理及營運,進行定期檢討及監察。本公司已設計程序,審視風險管理職能及確保保存適當的會計記錄,以便提供可靠的財務資料,以供內部使用或刊印發行,亦確保符合相關法律、規則及規例。

年內,董事會監督管理層 對風險管理及內部監控系統的設計、實施及監 察,並已檢討本集團的風險管理及內部監控系統 是否充足及有效,有關檢討涵蓋本集團所有重要 的監控方面,包括財務監控、營運監控及合規監控。

本集團的內部審核團隊於監察本公司內部管治方面扮演著重要角色。內部審核團隊的主要職責是 監督及檢討本公司的內部監控及合規相關事宜,並 定期對本公司的附屬公司開展風 險導向的內部審 計。其內部審計範圍涵蓋銷售、財務匯報和信息 安全等 方面。內部審核團隊每年向董事會匯報一次,而審核涵蓋了二零二零年十二個月。

Corporate Governance Report

企業管治報告

Financial Reporting and Internal Control (continued)

Risk management and internal control (continued)

In order to fulfil their fiduciary duties and duties of skill, care and diligence, the Directors will constantly seek advice and assistance from the Company's internal legal team and if necessary, seek advice from external legal advisors in Hong Kong and the PRC. The Company also adopted internal control procedures relating to, among others, signing authority and procedures since February 2007. The Company has an Audit and Legal Department consisting 3 members with extensive experience in the legal field. The main duties of the Audit and Legal department include:

- providing legal advice on major business decisions
- reviewing and drafting legal documents
- handling legal disputes
- advising on legal issues related to daily operations
- conducting internal training for compliance matters

For the year ended 31 December 2020, the Board considered that the Group's risk management and internal control systems are adequate and effective and the Company has complied with the Corporate Governance Code.

Directors' responsibility on the financial statements

The Directors acknowledged their responsibility for preparing the financial statements for the year ended 31 December 2020, which were prepared in accordance with applicable accounting standards.

The reporting responsibility of the external auditor of the Company, Ernst & Young, on the consolidated financial statements of the Group are set out in the independent auditor's report on pages 79 to 85.

Going concern

Other than the events stated in note 2.1 to the Financial Statements on pages 100 to 102, there are no material uncertainties relating to events or conditions that cast significant doubt upon the Group's ability to continue as a going concern.

Investors Relations

The Company places strong emphasis on its communications with investors, and considers that maintaining on-going and open communications with investors can promote investors' understanding of and confidence in the Company. The Company disclosed all necessary information to the Shareholders in compliance with the Listing Rules and met with media, securities analysts, fund managers and investors on a regular basis to respond to their enquiries so as to provide them with a clearer picture of the Company's achievements in business management and other aspects.

財務報告及內部監控(續)

風險管理及內部監控(續)

為履行其誠信責任及應有技能、謹慎和勤勉行事的責任,董事將不斷向本公司內部法律團隊徵的問題,倘若有需要,則向香港及中國國內部法律顧問徵求意見。本公司亦自二零零七年內月起採納有關(其中包括)簽署授權及程序的內二月起採納有關(其中包括)簽署授權及程序的內三部監控程序。本公司設有審核及法律部門,由三名成員組成,彼等在法律領域具備豐富經驗。審核及法律部門的主要職務包括:

- 就重大業務決策提供法律意見
- 審閱及草擬法律文件
- 處理法律爭議
- 就與日常營運有關的法律問題提供意見
- 就合規事宜提供內部培訓

截至二零二零年十二月三十一日止年度,董事會 認為本集團的風險管理及內部監控系統為適當及 有效,且本公司已遵守企業管治守則。

董事對財務報表的責任

董事知悉,彼等須按照適用的會計準則,編製截至二零二零年十二月三十一日止年度的財務報表。

本公司外聘核數師安永會計師事務所對本集團綜合財務報表的報告責任,載於第79頁至第85頁的獨立核數師報告。

持續經營能力

除第100至102頁財務報表附註2.1載列之事項外, 概無任何有關可對本集團持續經營能力構成重大 疑慮的事件或情況的重大不明朗因素。

投資者關係

本公司十分重視與投資者之溝通,並認為與投資者維繫持續和開放之溝通可有助投資者了解本公司及加強其對本公司之信心。本公司遵照上市規則之規定向股東披露所有必需資料,並與傳媒、證券分析員、基金經理及投資者定期會面回答其查詢,藉以向彼等提供有關本公司於業務、管理及其他方面成就之更清晰資料。

Corporate Governance Report

企業管治報告

The general meeting of the Company is also an effective communication channel between the Board and Shareholders. The Company will meet with the Shareholders and respond to their enquiries in the general meetings. The executive Directors attended the annual general meeting of the Company held on 30 June 2020.

本公司之股東大會亦為董事會與股東之間有效之 溝通渠道。於股東大會上,本公司將與股東會面 並回應其提出之查詢。執行董事曾出席二零二零 年六月三十日舉行之股東週年大會。

Company Secretary

The company secretary of the Company is Ms. TSANG Pui Kiu whose biographical details are set out in the section headed "Directors and Senior Management Profile" in this annual report.

Ms. TSANG Pui Kiu has confirmed that she had attained no less than 15 hours of relevant professional training for the year ended 31 December 2020, as required by Rule 3.29 of the Listing Rules.

Shareholders' Rights

Convening an extraordinary general meeting of the Company ("EGM")

Pursuant to article 58 of the articles of association of the Company, Shareholders holding at the date of deposit of the requisition not less than one-tenth of the paid up capital of the Company carrying the right of voting at general meetings of the Company shall at all times have the right, by written requisition to the Board or the Company Secretary, to require an EGM to be called by the Board for the transaction of any business specified in such requisition; and such meeting shall be held within 2 months after the deposit of such requisition.

There are no provisions allowing Shareholders to move new resolutions at general meetings under the Cayman Islands Companies Law (2011 Revision) or the articles of association of the Company. Shareholders who wish to move a resolution may request the Company to convene a general meeting following the procedures set out in the preceding paragraph.

Enquiries from Shareholders

Shareholders may send written enquiries, either by post or by facsimile, together with his/her contact details, such as postal address, email or fax, addressing to the Board at the head office of the Company at the following address or facsimile number:

Solargiga Energy Holdings Limited Room 1402, Harbour Centre 25 Harbour Road Wanchai Hong Kong Attention to: Board of Directors/Company Secretary

Fax: 852 3416 2111

Changes to Constitutional Documents

During the year ended 31 December 2020, there was no significant change in the Company's constitutional documents, and these documents are published on the websites of the Company and the Stock Exchange.

公司秘書

本公司之公司秘書為曾培嬌女士,其履歷詳情載 於本年報「董事和高級管理人員簡歷」一節。

曾培嬌女士已確認根據上市規則第3.29條,彼截至 二零二零年十二月三十一日已接受不少於15小時 的相關專業培訓。

股東權利

召開本公司股東特別大會(「股東特別大會」)

根據本公司組織章程細則第58條,任何於遞交請求日期持有不少於本公司實繳股本(附有於本公司股東大會表決權利)十分之一之股東,於任何時候有權透過董事會或公司秘書發出書面要求,要求董事會召開股東特別大會,以處理有關要求中訂明之任何事項;且該大會應於遞交該要求後兩個月內舉行。

於開曼群島公司法(二零一一年修訂版)或本公司 組織章程細則中,概無條文容許股東於股東大會 上動議新決議案。有意動議決議案的股東可依循 上一段所述的程序要求本公司召開股東大會。

股東查詢

股東可將書面查詢(不論郵寄或傳真)連同其詳細 聯絡資料(如郵寄地址、傳真或電郵)按以下地址 或傳真號碼送交於本公司總辦事處之董事會:

陽光能源控股有限公司 香港 灣仔 港灣道25號 海港中心1402室 經辦人:董事會/公司秘書

傳真號碼: 852 3416 2111

憲章文件變動

於截至二零二零年十二月三十一日止年度內,本公司之憲章文件並無任何變動。該等憲章文件刊 載於本公司及聯交所網站。

DIRECTORS AND SENIOR MANAGEMENT PROFILE

董事和高級管理人員簡歷

Directors

Executive Directors

Mr. TAN Wenhua (譚文華), aged 64, an executive Director and the Chairman of the Board. He was one of the founders of the Jinzhou Plants in 2001. He was conferred various honours including the Model for the Labour of the Nation, the medal of "May 1st" Labour of Liaoning Province, the Builders Merit award of Liaoning Province, the Outstanding Entrepreneur of the Building Materials Industry of the Nation, the Venture Entrepreneur of the Liaoning Province and First Prize Entrepreneur of Jinzhou. Prior to the founding of Jinzhou Plants, he was the Chairman of 錦州新華石英玻璃(集團)有限責任 公司 (Jinzhou Xinhua Ouartz Glass (Group) Co., Ltd.) and the Director of 錦州一五五廠 (Jinzhou 155 Factory), a state-owned factory engaging in quartz crucibles manufacturing. He has been granted a special subsidy by the State Council in 2004 for his contribution in engineering technology. He is the father of Mr. Tan Xin, the executive Director of the Company and Chief Executive Officer of the Company.

Mr. TAN Xin (譚鑫), aged 37, is an executive Director and the Chief Executive Officer of the Company. He holds a bachelor's degree of Marketing from the Macau University of Science and Technology, and a master's degree of Business Administration from University of East Anglia, the U.K. Mr. Tan is also the representative at the 11th and 12th member congress of the National Association of Industry and Commerce (全國工商聯), Representative at the 17th National Congress of the Communist Youth League (共青團), Standing Committee Member of the 11th and 12th Liaoning Province Association of Industry and Commerce (遼寧省工商業聯合會), and the Vice President of the Liaoning General Chamber of Commerce (遼寧省總商會), Standing member of the 10th and 11th Liaoning Province Youth Federation (遼寧省青年聯合會常務委員會成員), Member of the 12th and Standing Member of the 13th Jinzhou Municipal Committee of the Chinese People's Political Consultative Conference (錦州市第十二屆政協委員, 第十三屆政協常務委員), and the 1st and 2nd President of the Jinzhou Youth Chamber of Commerce. Mr. Tan was awarded the Liaoning "Excellent Entrepreneur" (優秀企業家), the 4th Constructors' Medal (第四屆建 設者獎章), the "May 1st Labour Medal" (五一勞動獎章), the Jinzhou "Model Workers" (勞動模範), "Meritorious Entrepreneur" (功勳企業家), "Technology Expert with Outstanding Contributions in Jinzhou" (錦州市有突出貢獻科技專家) "Outstanding Private Entrepreneurs" (優秀民營企業家) and "Top 10 New Industrial Enterprises" (工業十大新鋭企業家) and "Top Ten Young Entrepreneurs" (十佳青年企業家) and other honorary titles. Mr. TAN took up the position of Chief Executive Officer of the Group since October 2016. Before taking the role of the Chief Executive Officer, Mr. Tan also worked in other subsidiaries within the Group and accumulated plenty of experiences from his prior positions. He is the son of Mr. TAN Wenhua who is an executive Director and the Chairman of the Company.

董事

執行董事

譚鑫先生,37歲,執行董事兼本公司首席執行官。 彼持有澳門科技大學市場學學士學位,以及英國 東英吉利亞大學(University of East Anglia)工商管 理碩士學位。譚先生亦為全國工商聯第十一、十二 次會員代表大會代表、共青團第十七次全國代表 大會代表、遼寧省工商業聯合會第十一、十二屆 常務委員、總商會副會長、遼寧省第十、十一屆青 年聯合會常務委員、錦州市第十二屆政協委員、 第十三屆政協常務委員、錦州市第一、二屆青年 商會會長。譚先生曾榮獲遼寧省「優秀企業家」、 第四屆建設者獎章、「五一勞動獎章」、錦州市「勞 動模範」、「功勳企業家」、「錦州市有突出貢獻科技 專家」、「優秀民營企業家」、「工業十大新鋭企業 家」和「十佳青年企業家」等榮譽稱號。譚先生於二 零一六年十月開始出任本集團首席執行官,於出 任首席執行官前,譚先生曾於本集團旗下其他附 屬公司工作,於過往職位中積累豐富經驗。彼為 本公司執行董事兼主席譚文華先生的兒子。

董事和高級管理人員簡歷

Directors (continued)

Executive Directors (continued)

Mr. WANG Junze (王鈞澤), aged 49, is an executive Director and the Chief Financial Officer of the Company. He joined the Company on 1 January 2007 and was the Company is deputy general manager of China region, who was responsible for the accounting and finance matter of the Group. He obtained a Master of Business Administration from the State University of New Jersey (Rutgers). He is a certified public accountant in Maryland, the United States. Prior to joining the Group, he was a Special Assistant to President & Deputy Spokesman of The Office of General Manager of WWX, the Spokesman and Chief Financial Officer of Panram International Corp., a company listed on the Gre Tai Securities Market in Taiwan.

Non-executive Director

Mr. HSU You Yuan (許祐淵), aged 66, a non-executive Director of the Company. He joined the Group on 6 February 2007 and was appointed an executive Director on the same date. He graduated with a master degree in Business Administration from the Chinese Culture University in 1980. Prior to joining the Group, Mr. HSU was the Managing Director of Wafer Works Corp. ("WWX") from 1998 to 2003 and later became the Vice-Chairman of WWX in 2003. WWX is a manufacturer of silicon wafer for the semiconductor industry and is listed on the Gre Tai Securities Market in Taiwan in 2002. He was the managing director of Silicon Technology Investment (Cayman) Corp. and was appointed the Chief Executive Officer of Solar Technology Investment (Cayman) Corp., responsible for overseeing, amongst others, WWX's investment in the solar energy industry. In March 2006, he was appointed a director and he was subsequently appointed as the Chairman of the board of Jinzhou Youhua in September 2006. Mr. HSU's previous work credentials also include acting as Deputy General Manager of Mosel Vitelic Inc., a company listed on the Taiwan Stock Exchange and as a director and Executive Vice-President of Mosel Vitelic (Hong Kong) Limited, a subsidiary of Mosel Vitelic Inc. Mr. HSU had also made contributions to non-commercial sectors in the past. He served as a researcher, a deputy director, and the director of Business Department of the Executive Yuan Development Fund of Taiwan (Note: Executive Yuan Development Fund is now known as National Development Fund, Executive Yuan). He was also a lecturer of Statistics and Managerial Mathematics for the Business Administration department at the Chinese Culture University. Mr. HSU has been an independent non-executive director of China Shanshui Cement Group Limited, a company listed on the Main Board of the Hong Kong Stock Exchange, since September 2018.

董事(續)

執行董事(續)

王鈞澤先生,49歲,執行董事兼本公司首席財務官。彼於二零零七年一月一日加盟本公司,任職本公司中國區副總經理,負責本集團的會計及財務。彼獲新澤西州(Rutgers)州立大學頒授工商管理碩士學位。彼為美國馬里蘭州執業會計師。加盟本集團前,彼出任合晶科技總經理辦公室總裁特別助理兼副發言人以及台灣證券櫃檯買賣中心上市公司品安科技股份有限公司發言人兼首席財務官。

非執行董事

許祐淵先生,66歲,本公司非執行董事。彼於二零 零七年二月六日加盟本集團並於同日獲委任為執 行董事。彼於一九八零年畢業於中國文化大學, 獲頒企業管理碩士學位。加盟本集團前,許先生 自一九九八年至二零零三年出任合晶科技股份有 限公司(「合晶科技」)董事總經理,其後於二零零 三年間轉任合晶科技副董事長。合晶科技乃半導 體硅片製造商,該公司於二零零二年在台灣證券 櫃檯買賣中心上市。彼歷任Silicon Technology Investment (Cayman) Corp.董事總經理,並曾獲委 任為Solar Technology Investment (Cayman) Corp. 首席執行官,專責監督(其中包括)合晶科技於太 陽能產業的投資。於二零零六年三月,彼獲委任 為錦州佑華董事,並隨後於二零零六年九月獲委 任為該公司董事會主席。許先生曾出任台灣證交 所上市公司台灣茂矽電子股份有限公司副總經理 及台灣茂矽電子股份有限公司附屬公司香港華智 公司董事兼執行副總裁。許先生過往亦對非商業 領域作出貢獻。彼曾先後出任台灣的行政院開發 基金管理委員會業務組研究員、副組長及組長 (註:行政院開發基金管理委員會現已改名為行政 院國家發展基金管理會)。彼亦曾任中國文化大學 企管系講師,講授統計學及管理數學。彼並自二 零一八年零九月起為在香港聯交所主板上市的中 國山水水泥集團有限公司獨立非執行董事。

董事和高級管理人員簡歷

Directors (continued)

Independent Non-executive Directors

Dr. WONG Wing Kuen, Albert (王永權), aged 69, was appointed an Independent non-executive Director on 12 January 2008. Dr. Wong is a fellow member of The Institute of Chartered Secretaries and Administrators, The Hong Kong Institute of Chartered Secretaries, The Taxation Institute of Hong Kong, Chartered Institute for Securities and Investments, UK, Association of International Accountants, Society of Registered Financial Planners, Hong Kong, The Institute of Certified Public Accountants in Ireland, UK, as well as a member of Hong Kong Securities Institute, The Chartered Institute of Arbitrators, Macau Society of Certified Practising Accountants and an associate member of The Chartered Institute of Bankers in Scotland, UK. Dr. WONG had been a director and Chief Executive Officer of Minghua Group International Holdings Limited, a listed public company in the United States, until 30 September 2004. Dr. WONG had also been an independent non-executive director of Rare Earths Global Limited, a company listed on the London Stock Exchange — AIM Market, since March 2012, and retired as an independent non-executive director on 2 May 2014 because of the cancellation of admission on AIM of the ordinary shares of Rare Earths Global Limited. According to the filings made available to public through the EDGAR database in U.S., for the quarterly period ended 30 September 2005, Minghua Group International Holdings Limited was "a small business issuer" and "a development stage company". Dr. WONG was the Chief Consultant of KND & Co. CPA Limited. KND & Co. CPA Limited was deregistered on 31 December 2017.

Since 1 January 2018, Dr. WONG was appointed as the Principal Consultant of KND Associates CPA Limited. Dr. WONG has been an independent non-executive director of APAC Resources Limited, a company listed on the Main Board of the Hong Kong Stock Exchange, since July 2004: an independent non-executive director of China Merchants Land Limited, a company listed on the Main Board of the Hong Kong Stock Exchange, since June 2012; an independent non-executive director of China VAST Industrial Urban Development Company Limited, a company listed on the Main Board of the Hong Kong Stock Exchange, since August 2014; an independent nonexecutive director of China Wan Tong Yuan (Holdings) Limited, a company listed on the Main Board of the Hong Kong Stock Exchange, since September 2017; an independent non-executive director of Capital Finance Holdings Limited, a company listed on the GEM board of the Hong Kong Stock Exchange, since January 2018; an independent non-executive director of China Medical & HealthCare Group Limited, a company listed on the Main Board of the Hong Kong Stock Exchange, since December 2018; and an independent non-executive director of Dexin China Holdings Company Limited, a company listed on the Main Board of the Hong Kong Stock Exchange, since February 2019.

董事(續)

獨立非執行董事

王永權博士,69歲,二零零八年一月十二日獲委 任為獨立非執行董事。王博士為英國特許秘書及 行政人員公會、香港特許秘書公會、香港稅務學 會、英國特許證券及投資學會、英國國際會計師 公會、香港註冊財務策劃師協會及英國愛爾蘭公 認會計師公會資深會員以及香港證券專業學會、 英國特許仲裁師學會、澳門會計師公會及英國蘇 格蘭特許銀行家學會會員。王博士曾在美國一間 上市公司明華集團國際有限公司出任董事兼首席 執行官,直至二零零四年九月三十日止。王博士 自二零一二年三月起亦曾擔任英國倫敦交易所AIM 市場上市公司Rare Earths Global Limited的獨立非 執行董事,並已於二零一四年五月二日辭任獨立 非執行董事,原因是AIM已取消接納Rare Earths Global Limited的普通股。根據截至二零零五年九 月三十日止季度期間通過EDGAR在美國向公眾人 士發布的存檔資料,明華集團國際有限公司屬[小 型企業發行商」及「處於發展階段的公司」。王博士 原任職於冠達會計師事務所有限公司為首席顧問, 冠達會計師事務所有限公司己於二零一七年十二 月三十一日己申請取消登記。

董事和高級管理人員簡歷

Directors (continued)

Independent Non-executive Directors (continued)

Dr. WONG is an Independent Non-executive Director of the Company and has served on the Board for more than 10 years. As an Independent Non-executive Director with extensive experience and knowledge and in-depth understanding of the Company's operations and business, Dr. WONG has expressed objective views and given independent guidance to the Company over the past years. He continues to demonstrate a firm commitment to his role.

Pursuant to code provision A.5.5 of the Corporate Governance Code as set out in Appendix 14 of the Listing Rules, the Nomination Committee and the Board consider that Dr. WONG, being a Certified Public Accountant, is able to complement the professional background of the composition of the Board in terms of expertise in accounting and financial reporting. Notwithstanding Dr. WONG holds various company directorships in listed companies in Hong Kong, he devoted sufficient time in fulfilling his role in the Company. During the past year, he attended and actively participated in the discussions in all the Board meetings and committee meetings which he was eligible to attend.

The Nomination Committee and the Board consider that the long service of Dr. WONG would not affect his exercise of independent judgment and are satisfied that Dr. WONG has the required character, integrity and experience to continue fulfilling the role of an Independent Non-executive Director and consider Dr. WONG to be independent.

Ms. FU Shuangye (符霜葉), aged 52, was appointed an independent non-executive Director on 12 January 2008. Ms. FU graduated from Wuhan University with a bachelor degree in English Literature in 1990 and obtained her further legal studies certificate in the Law School of China Politics and Law University in 1997. She was qualified as a PRC lawyer in 1998. She was a partner of Zhong Lun W&D Law Firm in Beijing. Ms. FU is now the Managing Director Partner of Zhong Hao Attorneys-at-Law. She has extensive experience in the legal profession.

Ms. FU is an Independent Non-executive Director of the Company and has served on the Board for more than 10 years. As an Independent Non-executive Director with extensive experience and knowledge and in-depth understanding of the Company's operations and business, Ms. FU has expressed objective views and given independent guidance to the Company over the past years. She continues to demonstrate a firm commitment to her role.

Pursuant to code provision A.5.5 of the Corporate Governance Code as set out in Appendix 14 of the Listing Rules, the Nomination Committee and the Board consider that Ms. FU, being a practising solicitor, has extensive experience in legal profession. She is able to complement the professional background of the composition of the Board in terms of law and compliance.

The Nomination Committee and the Board consider that the long service of Ms. Fu would not affect her exercise of independent judgment and are satisfied that Ms. Fu has the required character, integrity and experience to continue fulfilling the role of an Independent Non-executive Director and consider Ms. Fu to be independent.

董事(續)

獨立非執行董事(續)

王博士擔任本公司獨立非執行董事超過十年。王博士經驗豐富、見識深廣,對本公司的業務營運瞭解透徹,過往一直以獨立非執行董事的身份向本公司表達客觀的見解及給予獨立的指導,對本身角色持續表現堅定的承擔。

根據上市規則附錄十四所載的企業管治守則第A.5.5條的守則條文,提名委員會及董事會認為, 王博士作為註冊會計師,能補充董事會成員於會 計及財務報告方面的專業背景。儘管王博士於 港多間上市公司擔任公司董事職務,彼仍有足夠 時間履行其於本公司的職責。於過往年度,彼出 席及積極參與其符合資格出席的全部董事會 議 及委員會會議的討論。

提名委員會及董事會認為王博士的長期服務不會 影響其作出獨立的判斷,並確信王博士具備繼續 履行獨立非執行董事一職所需的品格、誠信及經 驗,並相信王博士仍然屬獨立人士。

符霜葉女士,52歲,於二零零八年一月十二日獲委任為獨立非執行董事。符女士於一九九零年畢業於武漢大學,獲頒英國文學學士學位;於一九九七年獲頒中國政法大學法律系法律研究證書;及於一九九八年獲得中國律師資格。符女士曾任北京中倫文德律師事務所主任合夥人律師。彼於法律界有豐富經驗。

符女士擔任本公司獨立非執行董事超過十年。符 女士經驗豐富、見識深廣,對本公司的業務營運 了解透徹,過往一直以獨立非執行董事的身份向 本公司表達客觀的見解及給予獨立的指導,對本 身角色持續表現堅定的承擔。

根據上市規則附錄十四所載的企業管治守則第 A.5.5條的守則條文,提名委員會及董事會認為, 符女士作為執業律師,於法律專業方面擁有豐富 經驗。彼能補充董事會成員於法律及合規方面的 專業背景。

提名委員會及董事會認為符女士的長期服務不會 影響其作出獨立的判斷,並確信符女士具備繼續 履行獨立非執行董事一職所需的品格、誠信及經 驗,並相信符女士仍然屬獨立人士。

董事和高級管理人員簡歷

Directors (continued)

Independent Non-executive Directors (continued)

Ms. FENG Wenli (馮文麗), aged 64, graduated from Northeastern University in 1982 with a major in semiconductor materials. From the same year, she worked in 洛陽單晶硅廠工作 (Luoyang Monocrystalline Silicon Factory*). She was mainly engaged in semiconductor-grade monocrystalline silicon ingot-pulling technology. and technical quality management. In 1990, she served as Chief Engineer of Luoyang Monocrystalline Silicon Factory. In 1993, she served as the Secretary of Party Committee of Luoyang Monocrystalline Silicon Factory and from 1995 onwards, she concurrently served as General Manager of Sino-US joint venture company 麥斯克電子材料有限公司 (MCL Electronic Materials Co., Ltd.*) and has received training on monocrystalline silicon ingot and wafer technologies and management training from MEMC of the United States. In October 2000, she worked as Deputy General Manager of 有研硅股國泰公司 (GRINM Silicon Guotai Co., Ltd.*) under 北京有色金屬研究總院 (Beijing General Research Institute For Nonferrous Metals*). She was responsible for the technical quality and production of heavily blended monocrystalline silicon ingots and wafers, and participated in the national science and technology research and development project work on 8-inch heavily arsenic blended monocrystalline silicon. She served as the Deputy General Manager of 上海申和熱磁電子材料公司 (Shanghai Shenhe Thermomagnetic Electronic Materials Co., Ltd.*) in March 2003, where she was responsible for monocrystalline ingot and wafer production. She has also received training on wafer production, technology and management from 日本東芝陶瓷公司 (Toshiba Ceramics Co., Ltd.*) of Japan. She was the General Manager of 內 蒙古晟納吉光伏材料有限公司 (Inner Mongolia Minaji Photovoltaic Materials Co., Ltd.*) in 2006, where she was responsible for the production of solar monocrystalline silicon and the production of heavily blended monocrystalline silicon. She retired in 2016 and was appointed as an Independent non-executive Director of the Group on 18 June 2019.

The Directors' interest or short positions in the shares or underlying shares in the Company within the meaning of Part XV of the Securities and Futures Ordinance ("SFO") are set out in the section headed "Interest and Short Positions of the Directors and the Chief Executives of the Company in the Shares, Underlying Shares and Debentures of the Company and its Associated Corporations" in this annual report. Each Director has been appointed for a term of three years. The Directors' emoluments, the basis of determining the same (including any bonus payments, whether fixed or discretionary in nature, irrespective of whether the Director has or does not have a service contract) and the Directors' fees are set out in note 9 to the Financial Statements and the section headed and "Report of the Directors — Emolument Policy" of this annual report. Save as disclosed above, each Director confirmed that there are no other matters that need to be brought to the attention of the shareholders of the Company and there is no other information which is required to be disclosed pursuant to Rule 13.51(2) of the Listing Rules.

Senior Management

Ms. TSANG Pui Kiu (曾培嬌), aged 36, is the Financial Controller, Company Secretary and Investor Relations Director of the Company. She holds a Bachelor of Business Administration (Honors) in Accountancy from the City University of Hong Kong and she is a member of the Hong Kong Institute of Certified Public Accountants. She joined the Company in June 2015 and has over 10 years of experience in auditing, accounting, financial management and corporate finance.

董事(續)

獨立非執行董事(續)

高級管理人員

曾培嬌女士,36歲,為本公司財務總監、公司秘書及投資者關係總監。彼持有香港城市大學工商管理學(榮譽)學士學位,亦為香港會計師公會會員。彼於二零一五年六月加入本公司,具備逾十年審計、會計、財務管理及企業融資經驗。

Senior Management (continued)

Mr. LI Hongbang (李鴻邦), aged 48, the General Manager of Ingot Pulling and Wafer Slicing Business Department of the Group. He joined the Group in 2003. He graduated from Zhejiang University in 2010 with a bachelor's degree in marketing. From 2005, Mr. LI served as the office supervisor. Mr. LI was the head of Sales Department since 2007 and the supervisor of Shanghai Marketing Center and the head of Sales Department since 2009. Later, he became the director of Group Production Planning Department in 2013. He has served as the General Manager of Ingot Pulling Business Department since May 2014, and also served as the General Manager of Wafer Slicing Business Department since August 2015.

Mr. WANG Lixin (王立新), aged 53, the General Manager of Cell and Module Business Department of the Group. He graduated from the Party School of Liaoning Province in 2000. Prior to joining the Group, Mr. WANG was the Chief Engineer of Jinzhou Thermal Power Corporation (錦州熱電總公司) from April 1990 to May 2008. He joined the Group as the head of Cell Business Department and Equipment Department in 2008 and later became the plant head of Cell Business Department since 2012 and the general manager of Cell Business Department since 2014. He also served as the General Manager of Module Business Department since January 2018.

Mr. ZHANG Hai (張海), aged 38, the General Manager of Module Business Department and General Manager of R&D Quality Assurance Centre of the Group. He holds a bachelor's degree in information technology and business management at Northeastern University, Master's degree in energy management from Tulane University. He is a PhD candidate at the Forbes School of Business at the University of Arizona and is an electrical engineer. In 2010, Mr. ZHANG was employed by Huachang Photovoltaic Technology Co., Ltd (華昌光伏 科技有限公司) as the head of Quality Assurance Department. He served as the head of Group Quality Control Department in 2012 and the director of Group Quality Management Department in February 2014. In August 2014, he became the general manager of Module Business Department. Since January 2018, he served as the Vice General Manager and General Manager of R&D Quality Assurance Centre of the Group. He was appointed as the General Manager of Module Business Department in February 2021. He is currently vice chairman of China Photovoltaic Industry Association and a member of Technical Standards Committee of China Photovoltaic Industry Association, an executive director of China Electronic Materials Industry Association and vice chairman of Semiconductor Materials Branch. He was awarded the May 1st Labor Medal of Jinzhou City, one of the inventors of 16 patents, one of the third prize of Liaoning Province Science and Technology Progress Award and one of the first prize of Jinzhou Science and Technology Progress Award.

Ms. CHEN Linlin (陳琳琳), aged 43, is the General Manager of Administration Center of the Group's Crystalline Division. She graduated from Dalian University of Technology in 2000 with a bachelor's degree in chemical engineering. She obtained a Master of Business Administration from Dalian University of Technology in 2006. She joined the Group in 2006 and has held various positions including project manager, project director, production planning director, planning director, and administrative director. Since February 2021, she serves as the General Manager of Administration Center of the Group's Crystalline Division.

高級管理人員(續)

李鴻邦先生,48歲,本集團拉晶及切片事業部總經理。彼於二零零三年加盟本集團。彼於二零零三年加盟本集團。彼於二零年畢業於浙江大學,獲得市場營銷學士學白二零先生自二零零九年任上海營生產部長,其後於二零一三年任新銷售部部長,其後於二零一三年日,其後於二零中團部總經理一職,並於二零一五年八月兼任切片事業部總經理。

王立新先生,53歲,本集團電池片及組件事業部總經理。彼於二零零零年畢業於遼寧省黨校。加盟本集團前,王先生自一九九零年四月至二零八年五月出任錦州熱電總公司專責工程師。自三零零八年加盟本集團,任電池片事業部生產部生產,其後於二零一二年起任電池片事業部總長,二零一四年起任電池片事業部總經理一職,並於二零一八年一月兼任組件事業部總經理。

張海先生,38歲,本集團組件事業部總經理兼組 件事業部技術研發中心總經理。彼獲東北大學資 訊技術與商務管理學士學位,美國杜蘭大學能源 管理碩士學位,亞利桑那大學福布斯商學院博士 學位在讀,電氣工程師。張先生二零一零年獲聘 任為華昌光伏科技有限公司品保部部長,二零一 年任集團質檢部部長,二零一四年二月任集團質 量管理部總監,二零一四年八月任組件事業部總 經理一職,並於二零一八年一月任集團副總經理 兼研發品保中心總經理,二零二一年二月任組件 事業部總經理。現為中國光伏行業協會副理事長、 中國光伏行業協會技術標準委員會委員、中國電 子材料行業協會常務理事及半導體材料分會副理 事長。彼為錦州市五一勞動獎章獲得者、16項專 利的發明人之一、遼寧省科技進步三等獎一項及 錦州市科技進步一等獎一項。

陳琳琳女士,43歲,本集團晶體事業部行政中心總經理。彼於2000年,畢業於大連理工大學,獲得化學工程學士學位;於二零零六年獲得大連理工大學工商管理碩士學位。彼於二零零六年加盟本集團,歷任項目主管、項目總監、生產計劃總監、企劃總監、行政總監、服務保障中心總經理等職務,自二零二一年起,擔任本集團晶體事業部行政中心總經理。

董事和高級管理人員簡歷

Senior Management (continued)

Dr. LIU Aimin (劉愛民), aged 52, is a member of the Group's Corporate Strategy Committee. He joined the Group in 2017. He graduated from Lanzhou University in 1990 with a bachelor's degree in Physics and, in 1997, obtained a Ph.D. in Semiconductor Materials and Devices from the Institute of Semiconductors, Chinese Academy of Sciences. Thereafter, he studied abroad in Israel, Japan and New Zealand. After returning to China in 2002, Dr. Liu was appointed professor at the School of Physics of Dalian University of Technology and also the Director of its Solar Cell Research Centre. In 2014, cooperating with the Group's companies, they accomplished the "863" Black Silicon Solar Cell Technology Project ("863" 黑硅太陽電池技 術計劃) (the "Project") under the National High-Tech Development Research Program (國家高技術發展研究計劃) of the Ministry of Science and Technology (科學技術部). The Project covers the research on improving solar cell efficiency through nano-structures and passivation of the surface of black silicon. Dr. Liu was the Chief Scientist of the Project. He is also a Review Expert for the National Science and Technology Progress Award.

Mr. LUO Qian (羅乾), aged 52, the General Manager of Solargiga Energy (Qinghai) Co., Ltd of the Group. He is a delegate of the 15th People's Congress and the 16th National People's Congress Standing Committee of Xining City. He joined the Group in 2010. He graduated from the Faculty of Chinese of Qinghai Normal University in 1992. From 1992 to 1997, he worked in the labour service company of Qinghai Provincial People's Political Consultative Conference (青海省政協機關勞動服務公司). He served as General Manager of Xining Zhanging Electronics Co., Ltd. (西寧湛青電子有 限公司) from 1997 to 2009. In 2009, Mr. Luo invested in Qinghai Chenguang New Energy Co., Ltd. (青海辰光新能源有限責任公司) ("Qinghai Chenguang"). In 2010, the Group acquired Qinghai Chenguang and changed the name to Solargiga Energy (Qinghai) Co., Ltd. He then was appointed by the board of directors of the Company as the General Manager of Solargiga Energy (Qinghai) Co., Ltd.

Mr. ZHANG Yubo (張昱博), aged 40, is the General Manager of Marketing Operations Center of Qujing Yangguang Energy Silicon Materials Co., Ltd. of the Group. He joined the Group in 2005. He graduated from Shenyang Ligong University in 2004 with a bachelor's degree in Metalic Materials. Mr. Zhang became the Group's Head of Technical Department in 2007 and then the Head of the Group's Yangguang manufacturing plants in Jinzhou in 2009. Later in 2014, he served as the Production Planning Director. In 2017, he was appointed as General Manager of Qujing Yangguang Energy Silicon Material Co., Ltd. (曲靖陽光能源硅材料有限公司). And, he was appointed as General Manager of the Marketing Operation Center of Qujing Sunshine Energy Silicon Materials Co., Ltd. in 2021.

Mr. SATO Masanobu (佐藤正延), aged 51, is the Quality Director of Solar Cell Business Department and Technology and Quality Director of Module Business Department of the Group. Prior to joining the Group, he worked in Sharp Corporation from 1988 and had worked in the semiconductor field for 18 years. After which, for 10 years from 2006, he served as the Quality Manager in the Department of Photovoltaic Systems in Sharp Corporation. Since 2016, he serves as the Quality Director of Cell Business Department and Technology and Quality Director of Module Business Department of the Group.

高級管理人員(續)

羅乾先生,52歲,本集團陽光能源(青海)有限公司總經理。彼為西寧市第十五屆人大代表及第一屆人大常委,並於二零年加盟本一九九二年畢業於青海師範大學中文系。一九九七年就職於青海省政協機關勞動區之一九九七年就職於青海省政協機關勞西區之一九九七至二零零九年就職於西區子有限公司任總經理。二零零九年羅先生」),陽大能源(青海)有限公司,彼被公司董事會聘任為別代。(青海)有限公司總經理。

張昱博先生,40歲,本集團曲靖陽光能源硅材料有限公司營銷運營中心總經理。彼於二零零理五大加盟本集團。彼於二零零四年畢業於瀋陽平大學,獲得金屬材料學士學位。張先生於二零團技術部部長,於二零一九年任集團技術部部長後二零一四年轉任集團生產計劃總監,並於二零一七年出任曲靖陽光曲頭時間,於二零二一年出任四時時光能源硅材料有限公司營銷運營中心總經理。

佐藤正延先生,51歲,本集團電池業務部質量總 監以及組件業務部技術及質量總監。加入本集團 之前,自一九八八年彼於Sharp Corporation工作, 並在半導體領域工作十八年。其後,自二零零六 年起擔任Sharp Corporation質量經理,從事太陽能 系統部門工作十年。自二零一六年起擔任本集團 電池業務部質量總監以及組件業務部技術及質量 總監。

REPORT OF THE DIRECTORS

董事會報告書

The Directors present the annual report together with the audited consolidated financial statements for the year ended 31 December 2020.

董事提呈本年報連同截至二零二零年十二月三十一 日止年度的經審核綜合財務報表。

Principal Activities

The Company acts as an investment holding company of the Group. The principal activities of the Group are the trading of, manufacturing of and provision of processing services for polysilicon and monocrystalline silicon solar ingots/wafers, and the producing of and trading of photovoltaic modules, the installation of photovoltaic systems and the operating of photovoltaic power plants. The analysis of the principal activities and geographical locations of the operations of the subsidiaries during the financial year are set out in note 1 to the consolidated financial statements. Further discussion and analysis of these activities, including a description of an indication of likely future development in the Group's business, can be found in the Management Discussion and Analysis set out on pages 11 to 31 of this annual report. This discussion forms part of this directors' report. The description of the Group's Environmental, Social and Governance aspects during the financial year can also be found in the Environmental, Social and Governance (the "ESG") Report set out on pages 62 to 78 of this annual report.

Compliance with relevant laws and regulations

As far as the directors are aware, the group has complied in material respects with the relevant laws and regulations that have a significant impact on the business and operation of the Group. During the year ended 31 December 2020, there was no material breach of or non-compliance with the applicable laws and regulations by the Group.

Major Customers and Suppliers

The Group's top five customers are mainly silicon solar wafer, cell or modules manufacturers or traders. In aggregate, the largest and five largest customers did not exceed 11% (2019: 11%) and 37% (2019: 38%) of the Group's total sales in 2020 respectively.

The Group currently procures raw materials from about 178 major suppliers (2019: 142). In aggregate, purchases from its largest and five largest suppliers did not exceed 15% (2019: 13%) and 41% (2019: 39%) of the Group's total purchases in 2020 respectively. Save for WWX, at no time during the year have the Directors, their close associates or any shareholder of the Company (which to the knowledge of the Directors owns more than 5% of the Company's share capital) had any interest in these major suppliers and/or customers.

主要業務

本公司為本集團投資控股公司。本集團主要業務 為買賣及製造太陽能單晶硅棒/硅片,以及提供 實形伏組件、安裝光伏系統以及經營光伏區。 本財政年度內附屬公司之主要業務及按地區該 對的進一步討論及分析(包括本集團業務中可至31 動的進一步討論及分析(包括本集團業務中可至31 行的未來發展的跡象的描述)載於本年報第11至31 頁管理層討論及分析。此討論構成本董事會境 書的一部分。而有關本財政年度內本集團於環境、 社會及管治方面之描述,亦載於本年報第62至78 頁環境、社會及管治報告。

遵守相關法律法規

據董事所知,本集團已在重大方面遵守了對本集 團業務和運營有重大影響的相關法律法規。截至 二零二零年十二月三十一日止年度,集團沒有發 生重大違反適用法律法規的行為。

主要客戶及供應商

本集團五大客戶主要為太陽能硅片、電池或組件 製造商或貿易商。最大及五大客戶於二零二零年 的銷售總額分別不超過本集團銷售總額的11%(二 零一九年:11%)及37%(二零一九年:38%)。

本集團現時從約178家(二零一九年:142家)主要供應商採購原材料。最大及五大供應商於二零二零年的採購總額分別不超過本集團採購總額的15%(二零一九年:13%)及41%(二零一九年:39%)。除合晶科技外,董事、彼等的緊密聯繫人士或就董事所知擁有本公司股本5%以上之任何本公司股東,概無於本年度內任何時間,在該等主要供應商及/或客戶中擁有任何權益。

董事會報告書

Relationship with Employees, Suppliers, Customers and Other Stakeholders

The Group understands the importance of maintaining good relationships with its employees, suppliers, customers and other stakeholders to meet its immediate and long-term goals. During the year under review, there were no material and significant dispute between the Group and its suppliers, customers and/or stakeholders.

Financial Statements and Dividends

The profit of the Group for the year ended 31 December 2020 and the Group's financial position as at that date are set out in the financial statements on pages 86 to 216. The Directors do not recommend the payment of a final dividend for the years ended 31 December 2020 and 2019.

Transfer to Reserves

Loss attributable to shareholders of the Company for the year ended 31 December 2020 was RMB215,648,000 (2019: loss of RMB355,492,000) had been transferred to reserves. Other movements in reserves are set out in the consolidated statement of changes in equity on page 90.

As at 31 December 2020, distributable reserves of the Company amounted to approximately RMB1,115,694,000 (2019: RMB1,125,982,000).

Charitable Donations

Charitable donations made by the Group during the year amounted to RMB273,000 (2019: RMB192,000).

Bank Loans and Other Borrowings

Particulars of bank loans and other borrowings of the Group as at 31 December 2020 are set out in note 27 to the financial statements.

Property, Plant and Equipment

Details of acquisitions and other movements in property, plant and equipment are set out in note 14 to the financial statements.

Share Capital

Details of the movements in share capital of the Company during the year are set out in note 34 to the financial statements.

Five-year Financial Summary

A summary of the results and of the assets and liabilities of the Group for the last five financial years is set out on page 5 of the annual report.

與僱員、供應商、客戶及其他持份 者的關係

本集團深知維護與其僱員、供應商、客戶及其他 持份者的良好關係以達成其短期及長期目標的重 要性。於回顧年度,本集團與其供應商、客戶及/ 或持份者之間並無重大糾紛。

財務報表及股息

本集團截至二零二零年十二月三十一日止年度的 利潤,以及本集團於同日的財務狀況,載於第86 至216頁的財務報表。董事不建議就截至二零二零 年及二零一九年十二月三十一日止年度派付末期 股息。

轉撥至儲備

截至二零二零年十二月三十一日止年度本公司股東應佔虧損為人民幣215,648,000元(二零一九年:虧損人民幣355,492,000元)已轉撥入儲備。儲備的其他變動載於第90頁綜合權益變動表內。

於二零二零年十二月三十一日,本公司可分派儲備約為人民幣1,115,694,000元(二零一九:人民幣1,125,982,000元)。

慈善捐款

本年度內本集團所作慈善捐款為人民幣273,000元 (二零一九年:人民幣192,000元)。

銀行貸款及其他借貸

本集團於二零二零年十二月三十一日的銀行貸款 及其他借貸詳情,載於財務報表附註27。

物業、廠房及設備

收購物業、廠房及設備以及其他變動的詳情,載於財務報表附註14。

股本

本年度內本公司股本變動的詳情,載於財務報表 附註34。

五年財務摘要

本集團過去五個財政年度的業績以及資產與負債的概要,載於本年報第5頁。

董事會報告書

Directors

The Directors during the financial year and up to the date of this report were:

Executive Directors

Mr. TAN Wenhua, Chairman

Mr. TAN Xin Mr. WANG Junze

Non-executive Director

Mr. HSU You Yuan

Independent Non-executive Directors

Dr. WONG Wing Kuen, Albert

Ms. FU Shuangye Ms. FENG Wenli

In accordance with the provisions of the Company's articles of association, Mr. TAN Wenhua, Dr. WONG Wing Kuen, Albert and Ms. FU Shuangye will retire by rotation at the forthcoming annual general meeting. Mr. TAN Wenhua and Dr. WONG Wing Kuen, Albert, being eligible, and will offer themselves for re-election at the annual general meeting. The Company was informed by Ms. FU Shuangye that she will not offer herself for re-election at the annual general meeting and will retire as an independent non-executive Director with effect from the close of the AGM.

Directors' Service Contracts

None of the Directors being proposed for re-election at the forthcoming annual general meeting has a service agreement with the Company which is not determinable by the Company within one year without payment of compensation, other than statutory compensation.

董事

本財政年度內及直至本報告日期止的在任董事為:

執行董事

譚文華先生,主席

譚鑫先生

王鈞澤先生

非執行董事

許祐淵先生

獨立非執行董事

王永權博士

符霜葉女士

馮文麗女士

根據本公司組織章程細則的條文,譚文華先生、王永權博士及符霜葉女士將於應屆股東週年大會輪值退任。譚文華先生及王永權博士均合資格並將於股東週年大會重選連任。符霜葉女士已告知本公司,表示彼將不會於股東週年大會重選連任,並將由股東週年大會結束起退任獨立非執行董事。

董事服務合約

概無擬於應屆股東週年大會重選連任的董事與本公司訂立任何不可於一年內免付賠償(法定賠償除外)予以終止的服務協議。

董事會報告書

Related Party Transactions

During the year ended 31 December 2020, transactions with the following parties are considered to be related party transactions:

關聯方交易

截至二零二零年十二月三十一日止年度,與下列 人十的交易被視為關聯方交易:

Name of party 各方名稱

Jinzhou Huarong Property Management Company Limited 錦州華榮物業管理有限公司

Jinzhou Youlin Semi-Conductor Material Co., Ltd.

錦州佑林半導體材料有限公司

Jiangsu Oriental Huida New Energy Technology Co., Ltd. ("Huida") 江蘇東方惠達新能源科技有限公司([惠達|)

Jinzhou Huachang Photovoltaic Property Development Co., Ltd. 錦州華昌光伏房地產開發有限公司

Liaoning Little Giant Energy Technology Co., Ltd. 遼寧小巨人新能源科技有限公司

Jianhu High-tech Investment Development Co., Ltd 建湖縣高新投資發展有限公司

Relationship 關係

Controlled by Tan Wenhua, Chairman of the Company 受本公司主席譚文華控制

Controlled by spouse of Tanxin, an executive director of the Company 受本公司執行董事譚鑫的配偶控制

Associate of the Group 本集團的聯營公司

Controlled by Tan Wenhua, Chairman of the Company 受本公司主席譚文華控制

Associate of the Group 本集團的聯營公司

Investor of a subsidiary 一間附屬公司的投資者

Details of the related party transactions are disclosed in note 39 to the financial statements.

有關關聯方交易的詳情於財務報表附註39披露。

Continuing Connected Transactions

The Company confirms that it has complied with the disclosure requirements in accordance with Chapter 14A of the Listing Rules in respect of the Company's continuing connected transactions.

Connected Transaction

For the year ended 31 December 2020, the related party transactions disclosed in note 39 to the financial statements did not constitute connected transactions or continuing connected transactions under Chapter 14A of the Listing Rules.

Share Option Scheme

The Company did not have a share option scheme as at 31 December 2020.

Tax Relief

The Company is not aware of any relief on taxation available to the shareholders of the Company (the "Shareholder(s)") by reason of their holdings of the shares. If the Shareholders are unsure about the taxation implications of purchasing, holding, disposing of, dealing in or exercising of any rights in relation to the shares, they are advised to consult their professional advisers.

持續關連交易

本公司確認,其已根據上市規則第14A章就本公司 持續關連交易遵守有關披露規定。

關連交易

截至二零二零年十二月三十一日止年度,財務報表附註39所披露的關聯方交易並不構成上市規則 第14A章項下的關連交易或持續關連交易的交易。

購股權計劃

於二零二零年十二月三十一日,本公司沒有購股 權計劃。

税項寬免

本公司並不知悉本公司股東(「股東」)因持有股份 而可獲得的任何税項寬免。如股東不確定購買、 持有、處置、交易或行使與股份有關的任何權利 之稅務影響,建議彼等諮詢其專業顧問。

Purchase, Sale or Redemption of the Company's Listed Securities

68,009,433 units of TDRs representing 68,009,433 ordinary shares of the Company had been repurchased by the Company pursuant to the relevant rules of the Taiwan Stock Exchange and the underlying ordinary shares represented by such TDRs transferred to the Company on 7 April 2020, and were cancelled on 2 June 2020. Save as disclosed above, during the year, there was no purchase, sale or redemption by the Company or any of its subsidiaries of the Company's listed securities.

Interest and Short Positions of the Directors and the Chief Executives of the Company in the Shares, Underlying Shares and Debentures of the Company and its Associated Corporations

As at 31 December 2020, so far as the Directors are aware, the Directors and the chief executives of the Company and their associates had the following interests in the shares, underlying shares and debentures of the Company and its associated corporations (within the meaning of Part XV of the Securities and Futures Ordinance ("SFO")), as recorded in the register required to be kept under Section 352 of the SFO or as otherwise notified to the Company and the Stock Exchange pursuant to the Model Code:

購買、出售或贖回本公司上市證券

本公司已根據台灣證券交易所的有關規定購回代表本公司普通股68,009,433股股份的68,009,433份台灣存託憑證。該等代表普通股股份的台灣存託憑證已於二零二零年四月七日轉回給本公司並於二零二零年六月二日註銷。除上述內容外,年內本公司或其任何附屬公司概無購買、出售或贖回本公司任何上市證券。

董事及本公司最高行政人員於本公司及其相聯法團的股份、相關股份及債券的權益及淡倉

於二零二零年十二月三十一日,據董事所悉,董事及本公司最高行政人員及彼等之聯繫人士於本公司及其相聯法團(定義見證券及期貨條例(「證券及期貨條例」)第XV部)的股份、相關股份及債券中,擁有已記錄於根據證券及期貨條例第352條規定存置的登記冊或根據標準守則須另行知會本公司及聯交所的權益如下:

Name of 董事姓名	f Director	Nature interest 權益性質	Number of ordinary shares held (Note 1) 所持普通股數目 (附註1)	Approximate percentage of shareholding (%) 概約持股百分比 (%)
Mr. TAN 譚文華先	Wenhua E 生	Beneficial interest (Note 2) 實益權益(附註2)	556,924,443 (L)	17.72%
		Interest of a controlled corporation (Note 2) 受控法團權益(附註2)	155,320,308 (L)	4.94%
Mr. TAN 譚鑫先生		Beneficial interest 實益權益	41,762,000 (L)	1.33%
Mr. WAN 王鈞澤先	NG Junze E生	Beneficial interest 實益權益	100,500 (L)	0.01%
Mr. HSU 許祐淵先	You Yuan 主生	Beneficial interest 實益權益	15,591,016 (L)	0.50%

Notes

- 1. The letter "L" denotes the person's long position in such securities.
- As at 31 December 2020, Mr. Tan Wenhua is interested in an aggregate of 712,244,751 share of the Company, of which (i) 556,924,443 share of the Company are directly held by Mr. Tan Wenhua; and (ii) 155,320,308 share of the Company are held by You Hua Investment Corporation, which is wholly-owned by Mr. Tan Wenhua.

附註:

- 1. 字母「L」指該人士於該等證券的好倉。
- 2. 於二零二零年十二月三十一日,譚文華先生合共 於712,244,751股本公司股份中擁有權益,當中(i) 556,924,443股本公司股份由譚文華先生直接持 有,及(ii) 155,320,308股本公司股份由譚文華先生 全資擁有之佑華投資有限公司持有。

Substantial Shareholders' and Other Persons' Interests and Short Positions' in Shares and Underlying Shares

As at 31 December 2020, so far as the Directors are aware, save as disclosed above, the substantial shareholders and other persons or corporations (not being a Director, chief executive of the Company) who have interest or short positions in the shares and underlying shares of the Company as recorded in the register required to be kept under section 336 of the SFO or have otherwise notified to the Company were as follows:

主要股東及其他人士於股份及相關股份中的權益及淡倉

截至二零二零年十二月三十一日,據董事所悉,除上文披露者外,以下主要股東及其他人士或法團(並非董事,本公司最高行政人員)於本公司股份及相關股份中,擁有已記錄於根據證券及期貨條例第336條規定存置的登記冊或已另行知會本公司的權益或淡倉:

Name 名稱/姓名	Capacity 身分	Number of ordinary shares held (Note 1) 所持普通股數目 (附註1)	Approximate percentage of shareholding (%) 概約持股百分比 (%)
Hiramatsu International Corp.	Beneficial owner 實益擁有人	304,261,692 (L)	9.68%
Hiramatsu Hiroharu (Note 2) (附註2)	Interest of a controlled corporation 受控法團權益	304,261,692 (L)	9.68%
Wafer Works Investment Corp. ("WWIC")	Beneficial owner 實益擁有人	185,894,822 (L)	5.91%
Wafer Works Corp. ("WWX") (Note 3) 合晶科技股份有限公司(「合晶科技」)(附註3)	Interest of a controlled corporation 受控法團權益	185,894,822 (L)	5.91%

Notes:

- 1. The letter "L" denotes the person's long position in such securities.
- To the best of the Directors' knowledge, information and belief having made all reasonable enquiry, Hiramatsu International Corp. is whollyowned by Hiramatsu Hiroharu as at the date of this report. By virtue of the SFO, Hiramatsu Hiroharu is deemed to be interested in the shares of the Company held by Hiramatsu International Corp.
- To the best of the Directors' knowledge, information and belief having made all reasonable enquiry, WWIC is wholly-owned by WWX as at the date of this report. By virtue of the SFO, WWX is deemed to be interested in the Shares held by WWIC.

Save as disclosed above, as at 31 December 2020, the Directors are not aware of any other person or corporation having an interest or short position in shares and underlying shares of the Company which fall to be disclosed under the provisions of Division 2 and 3 of Part XV of the SFO.

附註:

- 1. 字母[L]指該人士於該等證券的好倉。
- 2. 據董事於作出一切合理查詢後所深知、全悉及確信,於本報告日期,Hiramatsu Hiroharu全資擁有Hiramatsu International Corp.。根據證券及期貨條例,Hiramatsu Hiroharu被視為於Hiramatsu International Corp.持有的本公司股份中擁有權益。
- 3. 據董事於作出一切合理查詢後所深知、全悉及確信,於本報告日期,合晶科技全資擁有WWIC。根據證券及期貨條例,合晶科技被視為於WWIC持有的股份中擁有權益。

除上文所披露者外,截至二零二零年十二月三十一日,董事並不知悉有任何其他人士或法團於本公司的股份及相關股份中擁有須根據證券及期貨條例第XV部第2及3分部之條文披露的權益或淡倉。

Non-competition Undertaking

During the year ended 31 December 2020, none of the Directors nor their respective associates (as defined in the Listing Rules) had any interest in a business that competed or might compete with the business of the Group.

The controlling shareholders of the Company has confirmed that he/ it has complied with the terms of non-competition undertakings ("Non-competition Undertakings") given in favour of the Company. The independent non-executive Directors have also reviewed the status of the compliance by each of the controlling shareholders with the undertakings stipulated in the Non-competition Undertakings and have confirmed that, as far as the independent non-executive Directors can ascertain, there is no breach of any of such undertakings.

Pursuant to the Non-competition Undertakings, Mr. TAN Wenhua shall continue to be bound by the terms of the non-competition undertaking in the event that he ceases to be a Director but remains a substantial shareholder of the Company.

The interested Director shall abstain from the meeting where there is actual or potential conflict in interest.

During the year ended 31 December 2020, the Company had not received any information in writing from Mr. TAN Wenhua in respect of any new business opportunity which competed or might compete with the existing and future business of the Group which were offered to or came to be the knowledge of the Mr. TAN Wenhua or their associates (other than any member of the Group), and the Company has received an annual written confirmation from Mr. TAN Wenhua in respect of him and his associates in compliance with the non competition undertaking. The independent non-executive Directors have also reviewed and were satisfied that Mr. TAN Wenhua had complied with the Non-competition undertaking.

Directors' Interests in Contracts

On 2 June 2020, Solargiga Energy (Hong Kong) Company Limited ("Solargiga HK"), a wholly-owned subsidiary of the Company, entered into a loan agreement with Mr. TAN Wenhua, our executive director, for a loan to Solargiga HK which is unsecured with a 5% annual interest rate. For details, please refer to Note 39 of the Consolidated Financial Statements of the Company for the year ended 31 December 2020 in this report.

Save as disclosed above, no transaction, arrangement or contract of significance to which the Company or any of its subsidiaries or fellow subsidiaries was a party, and in which a Director or an entity connected with a director is or had a material interest, whether directly or indirectly, subsisted at the end of the year or at any time during the year ended 31 December 2020.

不競爭承諾

截至二零二零年十二月三十一日止年度,董事或 彼等各自之聯繫人士(定義見上市規則)概無於與 本集團業務競爭或可能與本集團業務競爭之業務 中擁有任何權益。

本公司控股股東已確認其已遵守有利於本公司的 非競爭承諾(「非競爭承諾」)的條款。獨立非執行 董事亦已審查各控股股東遵守《不競爭承諾》所規 定的承諾的狀況,就獨立非執行董事所能確定的 而言,並確認沒有違反任何此類承諾。

根據不競爭承諾,倘若譚文華先生終止擔任董事 職務但繼續為本公司主要股東,彼亦須受不競爭 承諾的條款約束。

倘會議上討論的事宜與董事實際或可能存在利益 衝突,該涉及利益董事須放棄出席有關會議。

截至二零二零年十二月三十一日止年度,本公司 並無收到譚文華先生就任何與本集團現有及未來 業務競爭或可能競爭的新業務機會的書面資料。 是譚文華先生或其聯繫人(本集團任何成員除外) 的知情,而本公司已收到譚文華先生就其及其聯 繫人遵守非競爭承諾的年度書面確認。獨立非執 行董事亦已審閱並信納譚文華先生已遵守不競爭 承諾。

董事之合約權益

於二零二零年六月二日,陽光能源(香港)有限公司(「香港陽光」),一間本公司之全資子公司,與執行董事譚文華先生訂立了一項貸款協議,以向香港陽光提供無抵押且年利率為5%的貸款。詳情請參閱本報告截至二零二零年十二月三十一日止年度本公司合併財務報表附註39。

除上述披露外,本公司或其任何附屬公司或同系 附屬公司概無參與訂立任何於年終或截至二零二 零年十二月三十日止年度內任何時間仍然有效, 且董事或董事與關連的實體於當中直接或間接擁 有重大權益之重大交易、安排或合約。

董事會報告書

Controlling Shareholders' Interests in Contracts

On 2 June 2020, Solargiga Energy (Hong Kong) Company Limited ("Solargiga HK"), a wholly-owned subsidiary of the Company, entered into a loan agreement with Mr. TAN Wenhua, our executive director, for a loan to Solargiga HK which is unsecured with a 5% annual interest rate. For details, please refer to Note 39 of the Consolidated Financial Statements of the Company for the year ended 31 December 2020 in this report.

Save as disclosed above, as at 31 December 2020, no contract of significance and no contract of significance for the provision of services had been entered into between the Company or any of its subsidiaries and the controlling shareholders of the Company or any of its subsidiaries.

Permitted Indemnity Provision

During the year ended 31 December 2020 and as at the date of this report, the Company has arranged for appropriate insurance cover for Director's and officers' liabilities in respect of legal actions against its Directors and senior management arising out of corporate activities.

Pursuant to the Company's Articles of Association, the Directors shall be indemnified and secured harmless out of the assets of the Company from and against all actions, costs, charges, losses, damages and expenses which they shall or may incur or sustain by reason of any act done, concurred in or omitted in or about the execution of their duty.

Emolument Policy

The emolument policy of the employees of the Group is set out by the Remuneration Committee on the basis of their merit, qualifications and competence.

The emoluments of the Directors are decided by the Remuneration Committee, having regard to the Company's operating results, individual performance and comparable market statistics.

Retirement Benefit Schemes

Particulars of the retirement benefit schemes of the Group are set out in note 33 to the consolidated financial statements.

Pre-emptive Rights

There are no provisions for pre-emptive rights under the Company's articles of association, or the law of Cayman Islands, being the jurisdiction in which the Company is incorporated under which would oblige the Company to offer new shares of the Company on a pro-rata basis to existing shareholders.

控制股東在合同中的利益

於二零二零年六月二日,陽光能源(香港)有限公司(「香港陽光」),一間本公司之全資子公司,與執行董事譚文華先生訂立了一項貸款協議,以向香港陽光提供無抵押且年利率為5%的貸款。詳情請參閱本報告截至二零二零年十二月三十一日止年度本公司合併財務報表附註39。

除上述披露外,於二零二零年十二月三十一日, 本公司或其任何附屬子公司與本公司的控股股東 或其任何附屬公司之間沒有訂立任何重要合同及 提供服務的重要合同。

獲准許的彌償條文

於截至二零二零年十二月三十一日止年度及於本報告日期,本公司已就董事及高級管理人員因公司活動產生的法律訴訟安排適當的董事及高級人員責任保險。

根據本公司之組織章程細則,本公司董事可從本公司之資產獲得彌償,並確保該等董事就各自之職務執行其職責時免受因作出、發生之行為或遺漏作出行為而將或可能招致或蒙受之所有訴訟、費用、收費、損失、損害及開支而造成之損害。

薪酬政策

薪酬委員會按照僱員表現、資歷及能力,制定本 集團僱員之薪酬政策。

薪酬委員會參照本公司的營運業績、董事個別表 現及可比較市場統計數據,決定董事的薪酬。

退休福利計劃

本集團福利計劃詳情,載於財務報表附註33。

優先購股權

本公司之組織章程細則或開曼群島(即本公司註冊 成立的司法權區)法例均無有關優先購股權之條 文,規定本公司須按持股比例向現有股東提呈本 公司新股。

Model Code for Securities Transactions by Directors

The Company has adopted the Model Code as set out in Appendix 10 of the Listing Rules as the code of conduct regarding securities transactions by the Directors. Special enquiries have been made by the Company to confirm that all Directors have been complied with the Model Code for the year ended 31 December 2020.

Corporate Governance

Principal corporate governance practices adopted by the Company are set out in the corporate governance report on pages 32 to 43.

Audit Committee

The Company established an Audit Committee with written terms of references adopted in compliance with the Code set out in Appendix 14 of the Listing Rules. The members of the Audit Committee are the three independent non-executive Directors, and Dr. Wong Wing Kuen, Albert, an independent non-executive Director, is the Chairman of the Audit Committee.

The Audit Committee is to serve as a focal point for communication between other Directors, the external auditor and the internal auditor (where an internal audit function exists) of the Company as regards their duties relating to financial and other reporting, internal controls, external and internal audits and such other financial and accounting matters as the Board determines from time to time.

The Audit Committee is to assist the Board in providing an independent review of the effectiveness of the financial reporting process, internal control and risk management system of the Group, overseeing the audit process and performing other duties and responsibilities as may be assigned by the Board from time to time and the Company considers these systems effective and adequate. The audit committee has reviewed the Group's interim and annual consolidated financial statements for the year 2020, including the accounting principles and practices adopted by the Group.

Management Contracts

The Company did not enter into any contract with any individual, firm or body corporate to manage or administer the whole or any substantial part of any business of the Group for the year ended 31 December 2020.

董事進行證券交易的標準守則

本公司已採納上市規則附錄十所載標準守則作為董事進行證券交易的操守守則。本公司作出特定查詢後確認,全體董事於截至二零二零年十二月三十一日止年度已遵守標準守則。

企業管治

本公司採納的主要企業管治常規,載於第32至43 頁的企業管治報告。

審核委員會

本公司已成立審核委員會,並採納按照上市規則 附錄十四所載守則制定的書面職權範圍。審核委 員會成員由三名獨立非執行董事組成,而獨立非 執行董事王永權博士為審核委員會主席。

審核委員會乃作為其他董事、本公司外聘核數師與內部核數師(倘存在內部審核職能)之間的溝通橋樑,關乎彼等職責中相關的財務及其他報告、內部監控、外部及內部審核以及董事會不時決定的其他財務及會計事宜。

審核委員會負責協助董事會獨立檢討本集團的財務報告過程、內部監控及風險管理制度的成效、監管審核過程及履行董事會不時指派的其他職責及責任及本公司認為這些制度為適當及有效。審核委員會已審閱本集團的二零二零年度中期及年度綜合財務報表,包括本集團採納的會計原則及常規。

管理合約

截至二零二零年十二月三十一日止年度,本公司 並無與任何個人、公司或法人團體訂立任何合約 以管理或執行本集團全部或任何主要部分的業務。

Dividend Policy

In considering the payment of dividends, there shall be a balance between maintaining sufficient capital to grow the Group's business and rewarding the shareholders of the Company. The Board shall take into account the following factors, among other factors:

- (a) the Group's overall results of operation, financial position, liquidity position, capital requirements, cash flow and future prospects;
- (b) the amount of distributable reserves of the Company;
- (c) the expected capital requirements and future expansion plans of the Group;
- (d) the general business and regulatory conditions, the business cycle of the Group and other internal or external factors that may have an impact on the business or financial performance and position of the Group;
- (e) the statutory and regulatory restrictions;
- (f) the contractual restrictions on the payment of dividends by the Company to the Shareholders or by the subsidiaries of the Company to the Company;
- (g) the Shareholders' interests; and
- (h) other factors that the Board deems relevant.

Sufficiency of Public Float

As at the date of this annual report, the Company has maintained the prescribed public float of not less than 25% of the issued share capital of the Company pursuant to the Listing Rules and as agreed with the Stock Exchange, based on the information that is publicly available to the Company and within the knowledge of the Directors.

Confirmation of Independence

The Company has received from each of the independent non-executive Directors an annual confirmation of independence pursuant to Rule 3.13 of the Listing Rules and considers all the independent Non-Executive Directors to be independent.

股息政策

於考慮派付股息時,需要取得維持足夠資金以達 致本集團業務增長與回饋本公司股東之間之平衡。 董事會將計及(其中包括)以下因素:

- (a) 本集團之整體營運業績、財務狀況、流動資 金情況、現金流量及未來前景:
- (b) 本公司可供分派儲備之金額;
- (c) 公司預期資本要求及未來擴展計劃;
- (d) 商業及規管環境、集團的商業週期和其他可 能對集團業務或財務產生影響的內部或外部 因素:
- (e) 法定和監管限制;
- (f) 公司向股東或公司附屬公司向公司支付股息 的合約限制:
- (g) 股東利益;及
- (h) 董事會認為相關的其他因素。

足夠公眾持股量

根據本公司透過公開途徑獲得的資料及據董事所知悉,於本年報日期,本公司一直維持上市規則所訂明並經與聯交所協定本公司已發行股本不少於25%的公眾持股量。

獨立身分的確認

本公司已接獲各獨立非執行董事根據上市規則第 3.13條發出的年度獨立身分確認書,並認為全體 獨立非執行董事均為獨立人士。

董事會報告書

Auditors

Ernst & Young, registered public interest entity auditor, was appointed by the Directors to conduct audit on the financial statements of the Company for the year ended 31 December 2020. A resolution will be proposed at the forthcoming annual general meeting to reappoint Ernst & Young as the auditors of the Company.

By Order of the Board **TAN Wenhua** Chairman

Hong Kong, 31 March 2021

核數師

安永會計師事務所(註冊公共利益實體審計師)獲 董事委任審核本公司截至二零二零年十二月三十一 日止年度之財務報表。於應屆股東週年大會上將 提呈一項決議案以續聘安永會計師事務所為本公 司核數師。

承董事會命 主席 譚文華

香港,二零二一年三月三十一日

ABOUT ENVIRONMENTAL, SOCIAL AND GOVERNANCE REPORT

關於環境、社會及管治報告

Scope of report

The Environmental, Social and Governance Report (the "ESG Report") of the Group is prepared in accordance with the Environmental, Social and Governance Reporting Guide (the "ESG Reporting Guide") provided in Appendix 27 to Rules Governing the Listing of Securities on The Stock Exchange of Hong Kong Limited. The information stated in this report covers the period from 1 January 2020 to 31 December 2020 (the "reporting period"), which aligns with the financial year as the 2020 annual report of the Company. This report focuses on the business policies, measures and performance of the Group's core business, which is the provision of upstream and downstream vertically integrated solar energy services.

Reporting principles

The Group complies with the core reporting principles set out in the ESG Reporting Guide (i.e. materiality, quantitative, balance and consistency, and strives for enhancing the transparency and accountability through this report.

匯報範圍

本集團的環境、社會及管治報告,乃根據香港聯合交易所有限公司主板上市規則附錄27所載的環境、社會及管治報告指引而編製。本報告所載資料引述期間為二零二零年一月一日至二零二零年十二月三十一日止(「本年度」),與二零二零年度本公司的財政年度一致。本報告集中於本集團主要業務,即上下游垂直整合太陽能服務的業務政策、措施及表現。

匯報原則

本集團遵守環境、社會及管治報告指引所述的核心報告原則(即:重要性、量化、平衡及一致性),力求通過本報告提高其透明度和問責性。

Anniisation of voncution

		Application of reporting
Reporting principles 匯報原則	Definitions 釋義	principles 匯 報 原 則 的 應 用
Materiality 重要性	Where ESG issues are sufficiently important to investors and other stakeholders, they should be reported by issuers. 當董事會釐定有關環境、社會及管治事宜會對投資者及其他持份者產生重要影響時,發行人就應作出匯報。	We identified the concerns and expectations of our stakeholders through having interaction with them, and made relevant disclosures accordingly. 我們透過與關鍵持份者的互動,了解 彼等對環境、社會及管治議題的關 注及期望,並進行披露。
Quantitative 量化	Key performance indicators ("KPIs") for historical data should be measurable. Quantitative information should be accompanied by narrative, explaining its purpose, impacts, and giving comparative data where appropriate. 有關歷史數據的關鍵績效指標須可予計量。量化資料應附帶説明,闡述其目的及影響,並在適當的情況下提供比較數據。	The Report discloses quantitative information on KPIs, and compares historical performance where appropriate. 我們以量化方式密切監控及披露與環境、社會及管治方面相關的指標,並每年進行比較。

About Environmental, Social and Governance Report 關於環境、社會及管治報告

Reporting principles 匯報原則	Definitions 釋義	Application of reporting principles 匯報原則的應用
Balance 平衡	The ESG Report should impartially report the performance of the issuer to avoid selections, omissions, or presentation formats that may inappropriately influence a decision or judgment by the report reader. 環境、社會及管治報告應當不偏不倚地呈報發行人的表現,避免可能會不恰當地影響報告讀者決策或判斷的選擇、遺漏或呈報格式。	This report provides an objective and unbiased description of the environmental, social and governance performance of the Group during the reporting period. 本報告為本集團於報告期間內的環境、社會及管治績效提供客觀及公平的描述。
Consistency 一致性	The issuer should use consistent methodologies to allow for meaningful comparisons of ESG data over time. 發行人應使用一致的披露統計方法,令環境、社會及管治數據日後可作有意義的比較。	The Report used consistent methodologies wherever possible. If there is any change that may affect the comparison with previous reports, the Group will include a corresponding explanation in this report. 在可行情況下,本報告所採用的方式

與去年報告一致。若有任何可能影 響與過往報告作比較的變更,本集 團將於本報告相應內容加入註解。

關於環境、社會及管治報告

Stakeholder engagement

The opinions of stakeholders are the basis for the Group to formulate and implement short-term and long-term business strategies. In order to identify the insights and expectations on business operations of our stakeholders, the Group has been actively engaged with key stakeholders through various channels to collect and understand their opinions on our sustainability performance.

持份者參與

持份者的意見是本集團制定和實施短期及長期發展策略的基礎。為了識別持份者對業務運營的見解和期望,本集團積極透過各種渠道與關鍵持份者保持交流,收集及了解他們對我們於可持續發展表現的意見。

Key stakeholders 關鍵持份者	Communication channel 參與渠道
Employees 員工	Intranet 內聯網 Onboarding and on-the-job training 入職和在職培訓 Staff performance evaluation 員工績效評估 Staff activities 員工活動
Investors and shareholders 投資者和股東	Company's website 公司網站 Company's announcements 公司公告 Annual general meeting 股東大會 Annual and interim reports 年度和中期報告
Customers 客戶	Company's website 公司網站 Meetings 溝通會議 Customer's feedback and complaints 客戶反饋和投訴
Suppliers and business partners 供應商和業務夥伴	Performance evaluation 績效評估 Meetings 會議 On-site visit 實地考察
Government departments and regulatory bodies 政府部門和監管機構	Documentation 書面文件
Community 社區	Community activities 公益活動

關於環境、社會及管治報告

Environmental

Aspect A1: Emissions

As for environmental protection, the Group continues to invest in energy-saving equipment and emphasize green production while constantly advancing its technology in energy saving, emissions reduction and clean production. The Group also controls stringently the emission of wastes. According to its waste management policy, wastes have to be minimized, reused and recycled before the last resort of disposal. The Group regularly keeps track of the latest national and regional environmental laws and regulations, complies with relevant laws and rules such as the Environmental Protection Law of the People's Republic of China (中華人民共和國環境保護法). the Environmental Impact Assessment Law of the People's Republic of China (中華人民共和國環境影響評價法) and the Law of the People's Republic of China on Prevention and Control of Environmental Noise Pollution (中華人民共和國環境雜訊污染防治 法), and takes various measures to achieve better performance in environmental protection amid daily office activities and specific business operations. During the year, the Group was not subject to any fines or related litigation in relation to environmental pollution.

Air pollutant emissions

Air emissions include NOx, Fluoride, and other pollutants regulated under national laws and regulations. Pollutants are primarily emitted from the raw material cleaning process. The fumes produced during the acid treatment of silicon feedstock by hydrofluoric acid and nitric acid are eventually treated and emitted through the acid mist towers.

Air pollutant emissions of the Group are detailed below:

環境

層面A1:排放物

環保方面,本集團繼續投資於節能設備,重視綠色生產,並不斷精進其於節能、減排和清潔生產方面的科技。本集團亦嚴格控制廢料排放,根實廢料管理政策,須先盡量減少、重用及循環的環境不盡量減少、重用及循環的國家及地區環保法律法規,遵守《中華人民共和國環境保護法》、《中華人民共和國環境保護法》、《中華人民共和國環境保護法》等相關法律及規則,並採取多項措施,務求在日常辦公活動及具體業務中取得更佳的環保成效。年內,本集團並無就環境污染而面臨任何罰款或相關訴訟。

空氣污染物排放

廢氣排放包括氮氧化物、氟化物及其他受國家法 律及法規規管的污染物。污染物主要從原料清洗 工序排放,利用氫氟酸硝酸對硅料進行酸洗產生 煙霧,最終經過酸霧塔處理排放。

本集團之空氣污染物排放如下:

	2020 二零二零	2019 二零一九
Fluorochemicals 氟化物	0.95 tonnes噸	0.60 tonnes噸
Hydrogen fluoride 氟化氫	0.04 tonnes噸	0.03 tonnes噸
Hydrogen chloride 氯化氫	0.15 tonnes噸	0.13 tonnes噸
Chlorine gas 氯氣	0.26 tonnes噸	0.25 tonnes噸
Nitrogen oxides 氮氧化物	2.39 tonnes噸	2.84 tonnes噸

關於環境、社會及管治報告

Greenhouse gas emissions

Greenhouse gas emissions reflect the impact of our businesses on climate change. Greenhouse gases include carbon dioxide, methane, nitrous oxide, hydrofluorocarbons, perfluorocarbons and sulphur hexafluoride. Our greenhouse gas emissions were mainly attributable to the indirect emissions from purchased electricity.

Indirect greenhouse gas emissions (scope 2):

carbon dioxide (CO₂) equivalent emissions 2020: Approximately 383,909 tonnes 2019: Approximately 303,290 tonnes

Note: An emission factor of 0.792 tonnes to 1.083 tonnes CO₂-e/MWh was used for calculating electricity consumption. The emission factor is based on the "2019 China Regional Grid Baseline Emission Factors" published by the National Development and Reform Commission.

Hazardous wastes

The hazardous wastes generated by the Group mainly included:

溫室氣體排放

溫室氣體排放反映我們的業務對氣候變化的影響。 溫室氣體包括二氧化碳、甲烷、氧化亞氮、氫氟碳 化合物、全氟化碳及六氟化硫。我們的溫室氣體 排放主要來自外購電力產生的間接排放。

間接溫室氣體排放(範圍2):

二氧化碳當量排放(CO₂) 二零二零:約383,909噸 二零一九:約303,290噸

註: 以排放係數每兆瓦時0.792噸至1.083噸二氧化碳當量用於計算的電力消耗。排放係數乃根據國家發展和改革委員會出具之《2019年中國區域電網基準線排放因子》所得。

有害廢棄物

本集團所產生的有害廢棄物主要包括:

	2020 二零二零	2019 二零一九
Spent activated carbon felt cartridges 廢活性碳氈濾芯 Waste EVA/TPT edge strips 廢EVA/TPT邊條 Waste oil 廢油 Waste activated carbon 廢活性炭 Waste filter cotton 廢過濾棉 Waste plastic bucket 廢膠桶	4.8 tonnes噸 0.6 tonnes噸 139.3 tonnes噸 0.5 tonnes噸 1.0 tonnes噸 0.7 tonnes噸	5.3 tonnes噸 0.5 tonnes噸 209.0 tonnes噸 — —

Spent activated carbon felt cartridges are mainly used for temperature keeping in monocrystalline ingot pullers during the ingot pulling process and contain mainly activated carbon. Filtration through the activated carbon-based organic gas flaring towers gives rise to fluorochemical residues. Ethylene vinyl acetate ("EVA") is produced by our module assembly companies during the trimming of redundant edge strips in the process of module encapsulation. Tedlar polyester tedlar ("TPT"), a solar panel material, is also produced by our module assembly companies during the trimming of redundant edge strips in the course of module encapsulation, involving materials such as polyvinylidene fluoride and PMMA copolymers, polyethylene terephthalate and tetrafluoroethylene/vinyl ester copolymers. Waste oil is a result of the replacement of air compressor lubricants, in particular during the ingot pulling process. Spent activated carbon and waste filter cotton are used in replacement of off-gas treatment systems, while waste plastic buckets are used in the glue filling process of the production line.

關於環境、社會及管治報告

Non-hazardous wastes

The non-hazardous wastes generated by the Group mainly included:

無害廢棄物

本集團所產生的無害廢棄物主要包括:

	2020 二零二零	2019 二零一九
Waste steel wire 廢鋼線	13.5 tonnes噸	12.2 tonnes噸
Packaging waste 廢包裝物	239.9 tonnes噸	169.3 tonnes噸
Plastic waste 塑料製品	150.2 tonnes噸	160.5 tonnes噸

Waste steel wire is the major consumable used for cutting during the wafer slicing process, and the waste materials left behind are recovered by professional recycling companies. The Group's four major production operations all involve packaging equipment, raw materials, auxiliary raw materials and so forth, which produce paper, wood and plastic packaging waste, among others. Plastic waste is produced during plastic packaging in the production process.

廢鋼線是切片工序使用進行切割的主要耗材,使用完為廢棄物後,由專業回收公司進行回收。集團內的四個主要生產環節都含有包裝設備、原料、輔料等材料,均會產生紙質、木質、膠質等廢包裝物。塑料製品為產生過程中產生的塑料類包裝造成。

Prevention of emissions

We pursue to utilize energy efficiently and take this as the primary approach to reducing greenhouse gas emissions. In order to continuously improve energy performance and lower carbon footprint, we have implemented various energy-saving as well as emission and waste reduction measures such as the air compressor frequency conversion transformation and air compressor heat recovery projects. Frequency conversion transformation of air compressors can ensure not only the effective controls of frequency conversion in air compressors but also real-time monitoring of pressure conditions in production systems, therefore saving energy while coping with systems' energy demands. This can save us approximately RMB400,000 on electricity fee per year. Likewise, the air compressor heat recovery project can ensure effective recovery of heat energy and reduce energy use by recovering approximately 24,000 tonnes of hot water every year.

防止排放

我們追求高效利用能源作為減少溫室氣體排放的主要手段。為了不斷提高能源利用率和降低碳排放量,我們實施了多項節能及減少排放及廢棄物的措施,例如:空壓機變頻改造、空壓機熱回收項目等。空壓機變頻改造能有效地控制空壓機變頻,並檢測生產系統的實時壓力,以適應系統需求而節約能量,電費每年可節約人民幣400,000元。另外空壓機熱回收項目能有效回收熱能,減少能量的浪費,每年可回收約24,000噸熱能水。

Reduction of hazardous wastes and non-hazardous wastes

The Group has specially set up the Environmental and Safety Department for monitoring and administering its various eco-friendly facilities to ensure compliance with national standards for pollutant and waste emissions. All wastes shall be minimized, reused and recycled before the last resort of disposal. As for the hazardous wastes generated during the production process, industry professionals are engaged to handle their recovery and transposition, whereas non-hazardous wastes are sold to external parties to minimise disposal volume.

減少有害廢棄物及無害廢棄物

本集團特別設立環境安全部對各項環保設施進行 監督與管理,確保污染物及廢棄物達國家標準。 所有資源採取盡量減少、重用及循環再造廢料, 最後才能進行必要的棄置。對於生產程序上所產 生的有害廢棄物,均與有專業公司進行回收轉移 處理。而無害廢棄物則進行外售處理,盡量減低 棄置量。

關於環境、社會及管治報告

Aspect A2: Use of Resources

The Group strictly executes the policies, regulations and standards on energy conservation provided by national, local and industrial authorities, such as the Law of the People's Republic of China on Energy Conservation (中華人民共和國節約能源法). In order to achieve better efficiency of resources, the Group emphasizes on saving energy, water, materials and land, comprehensive use of resources, and development of circular economy. The Group also facilitates its sustainable development with better management measures, an enhanced awareness of saving resources, and efficient and cyclic use of resources. It strictly manages its use of resources to ensure reasonable use of resources in the course of operation and avoid waste. Upon assessment by our Environmental and Safety Department, there is no significant impact brought by the Group's environmental and natural resource use. The Group is active in practicing the concept of green development and promoting the green development of the production chain.

Electricity

In 2020, electricity consumption of the Group totaled 402,633 MWh (2019: 344,648 MWh). Electricity consumption of our four major production operations is detailed below:

層面A2:資源使用

本集團嚴格執行國家、地方及行業機關規定的節能政策、法規及準則,例如《中華人民共和國國籍、為達致更高的資源效益,本集團者制用水、材料和土地、資源全面利用水、材料和土地、資源管理措施、以循環經濟發展。本集團亦通過效及循環利用,以促進為不數量,與是不營運過程中合理使用資源,避免產生廢稅資源運用並無重大影響。本集團積極落實及天然資源運用並無重大影響。本集團積極落實級色發展概念,推動生產鏈的綠色發展。

電力

本集團電力於二零二零年總消耗量為402,633兆瓦時(二零一九:344,648兆瓦時)。四個主要生產環節耗電量如下:

	2020 二零二零		2019 二零一九	
	Power consumption (MWh) 電能耗量 (兆瓦時)	Approximate average consumption (kWh/unit) 平均耗量約 (千瓦時/單位)	Power consumption (MWh) 電能耗量 (兆瓦時)	Approximate average consumption (kWh/unit) 平均耗量約 (千瓦時/單位)
Ingots 硅棒 Wafers 硅片 Modules 組件	286,801 29,369 78,359	26.35/kg公斤 0.12/piece片 29.84/kW千瓦	249,191 26,388 46,926	25.58/kg公斤 0.12/piece片 28.0/kW千瓦

關於環境、社會及管治報告

Water

We are committed to using water in a responsible manner and have developed relevant strategies to reduce raw water consumption and meanwhile to review the relevant processes and perform regular monitoring. The Group's production plants use municipal water as their primary water source. The use of water is regulated in accordance with the prevailing energy management rules. Management of second-tier energy consumption is rationalized and measuring devices are installed to save water. The Group had no issue in sourcing water during the year. Concentrated water produced by ultrapure water equipment for production purpose is reused, with the annual reuse volume reaching 120,000 tonnes. Both ultrapure water production techniques and equipment are refined to increase pure water output and reduce consumption of raw water. During the year, the Group consumed a total of 1,379,181 tonnes (2019: 1,774,814 tonnes) of raw water. Water consumption density was 273.2 tonnes/MW (2019: 439.4 tonnes/MW).

Packing material

The main packaging material consumed by the Group is carton boxes. These are in line with main customers' standard packaging requirements. The total weight of carton boxes used in 2019 was approximately 1,763 tonnes (2019: approximately 3,108 tonnes). Packaging material consumption density is 0.35 tonnes/MW (2019: 0.75 tonnes/MW).

Aspect A3: The Environment and Natural Resources

There is no material impact to the environment and natural resources from our operation activities, yet to minimise the aforementioned impact on the environment from our business operations, the Group implements measures for environmental protection, including using energy-efficient equipment to achieve additional energy savings and reduce waste. To reduce energy use, circulating water instead of coal boiler is used to provide heating in winter seasons. Further, sewage treatment stations, acid mist treatment towers, purification towers and so on have been developed to achieve environmental sustainability. In future, we will continuously contribute to environmental protection and strive for a greener environment, in an effort to fulfill our duties as part of a sharing community.

水

我們致力於以負責任的方式用水,並已制定有關策略減少消耗原水量,同時檢討有關過程,定期監測。集團生產廠房水源主要使用市政自來水,對水的使用管理按照能源管理規定,完善次級用能管理,加裝計量儀表,節約用水。本集團於年內尋找適用水源時沒有出現任何問題。對於生產用超純水設備產生的濃水進行回用,年回用量120,000噸,改進超純水生產工藝及設備,提高純水產出,降低原水使用量。本集團於年內原水總使用量為1,379,181噸(二零一九:1,774,814噸)。耗水密度為273.2噸/兆瓦(二零一九:439.4噸/兆瓦)。

包裝物料

本集團之消耗的包裝物料主要為紙箱,符合主要客戶的標準包裝要求。二零一九年財政年度內消耗的紙箱,總重量約1,763噸(二零一九:約3,108噸)。使用的包裝物料密度為0.35噸/兆瓦(二零一九:0.75噸/兆瓦)。

層面A3:環境及天然資源

我們的營運活動不會對環境和自然資源造成重大 影響,但為降低前述業務營運對環境造成的影響, 本集團實行環保措施,包括使用高能源效益設備, 進一步節電減廢。為節省能源使用,本集團於冬 季期間並無使用燃煤鍋爐供暖,而使用循環水。 另外,我們已發展污水處理站、酸霧處理塔和 彩 化塔等,以達致環境的可持續發展。我們日後將 會繼續致力於環境保護,並努力建設更加綠色的 環境,履行我們作為共同生活社區一分子的責任。

關於環境、社會及管治報告

Aspect A4: Climate Change

Climate change is undoubtedly a challenge facing by various industries. In order to better manage the impacts that climate change brings to the Group's business, we have set out a series of countermeasures. Extreme weather may cause shortage in water and electricity supply. Utilisation of the recycling water from the preset sewage station can secure water supply temporarily, in addition. backup generators together with fuel are prepared to ensure emergency power supply in the event of electricity shortage. In order to mitigate the impact of natural disasters such as typhoons or floods, facilities with wind resistance materials were designed with reference to the historical typhoon levels, in addition, flood protection facilities were installed. Furthermore, to avoid staff working during periods of high temperature or heavy snow, operation hours will be adjusted flexibly according to the weather. Cooling and cold-resisting facilities are also available in the production plant.

Social

Employment and Labour Practices

Aspect B1: Employment

Employees are the important value of our Group. In 2020, the Group has complied with all relevant labour laws and regulations in respective countries and regions. The Group offers competitive remuneration, promotional opportunities, compensation and benefit packages to attract and retain talents. Salaries are reviewed regularly in reference to performance appraisals and market trends.

All employments are based on personal capabilities and qualifications regardless of race, religion, sex, age, national origin, citizenship or any other grounds of discrimination. The Group strictly prohibits discrimination among the employees in all business operations and also provides equal opportunity to all employees. Stringent and cautious measures such as training have been implemented by our human resources department in order to prevent cases of discrimination.

層面A4:氣候變化

社會

僱傭及和勞工常規

層面B1:僱傭

僱員為本集團的重要價值所在。二零二零年,本集團已遵守有關國家及地區所有相關的勞動法律及法規。本集團提供具競爭力的薪酬、晉陞機會、薪金及福利方案,藉以吸引和挽留人才。我們定期參照績效評核和市場趨勢檢討薪金。

所有僱員都是因應個人才能和資歷聘請,並不存在任何種族、宗教、性別、年齡、國籍、公民身份或任何其他形式的歧視。本集團嚴禁所有業務營運的僱員之間有任何歧視,全體僱員均享有平等的機會。我們的人力資源部分已實行嚴謹措施(例如培訓),以免出現歧視。

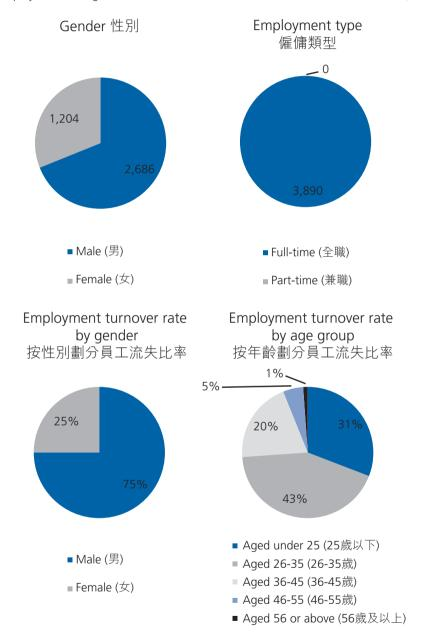
關於環境、社會及管治報告

Total number of employees by age group

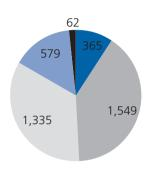
As of 31 December 2020, the Group had a total of 3,890 employees as categorized below:

按年齡組別劃分的僱員總數

於二零二零年十二月三十一日,本集團總員工人 數為3,890人,員工組成情況如下:







- Aged under 25 (25歲以下)
- Aged 26-35 (26-35歲)
- Aged 36-45 (36-45歲)
- Aged 46-55 (46-55歲)
- Aged 56 or above (56歲及以上)

關於環境、社會及管治報告

Aspect B2: Health and Safety

The Group has complied with all relevant laws and regulations in respective countries, especially those related to its production processes. A series of health and safety policies is in place to ensure the overall safety of our working environment.

Work safety management system

All employees strictly comply with all the health and safety codes and manuals of their production processes and departments. New join employees were required to have three-level safety training, occupational health and safety training and medical examination before onboarding. The Group also conducted regular inspections at its production plants and hired qualified professionals to identity the factors that may cause occupational hazard in work environment. Warning signs regarding occupational hazard were post at prominent positions within the working area to improve the safety level within the plants. Labour protective equipment such as safety shoes, masks, acid-proof gloves and boots, earplugs, insulating gloves and boots were provided to employees for work. In addition, physical examinations related to occupational hazard were provided to employees who were exposed to occupational hazards each year. No cases of work-related fatality occurred during the past three years ended 31 December 2020. However, there were 12 employees involved in work injury and lost 1,055 workings days in 2020. During the year, the Group did not have any non-compliance with any laws and regulations in respect of employees' health and safety.

Measures in response to COVID-19

At the time of the outbreak of epidemic, the group has set up an epidemic prevention and control leading group and published working guidelines regarding epidemic prevention and control to all employees according to relevant guidance published by government. The epidemic situation was closely monitored by the epidemic prevention and control leading group, all employees were required to wear mask at work and wash hands frequently. Measures such as regular disinfection within working environment, daily temperature monitoring of employees and restriction on visit from outsiders were strictly followed. During the period of the epidemic, work from home measures were applied where possible and closed-off management to employee in plants is carried out. Staff at all levels conscientiously follow the epidemic prevention and control policy to ensure the physical and mental health of all employees.

層面B2:健康與安全

本集團已遵守有關國家所有相關的法律及法規, 特別是在生產流程方面。本集團訂有一系列健康 與安全政策,確保工作環境的整體安全。

安全生產管理體系

新型冠狀病毒疫情的應對措施

在疫情的爆發之際,集團成立了疫情防控領導小組,並根據政府發佈的新型冠狀病毒感染的肺疫疫情防控工作的相關指導意見對全體員工發情防控工作指引。疫情防控領導小組緊貼關計算,要求全體人員在崗期間佩戴口罩、監測,手、每日定時對現場進行消毒及員工體溫監部分別,以上,與一個人員一個人。 嚴格管控外來人員等。與疫情防控政策,確保 員採用家遠程辦公方式,車間上班人員進行,確保 工學理。各級人員認真貫徹疫情防控政策,確保 全體員工身心健康。

關於環境、社會及管治報告

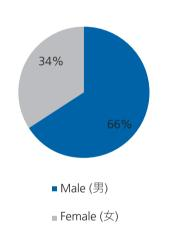
Aspect B3: Development and Training

Training and development always serve as the key factors for business success. The Group has provided various tailor-made training programs covering corporate culture, occupational safety, laws and regulations, professional skills and other aspects for employees from different departments to cope with their business needs. The training programs are evaluated regularly to review the effectiveness and compared to the business needs. The Group also updates its employees from time to time on the latest information of the industry and laws and regulations which is essential to the Group's operations and their job responsibilities.

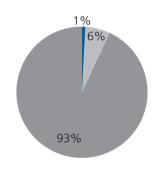
層面B3:發展及培訓

培訓及發展一直為業務成功的關鍵因素。本集團為不同部門僱員度身設計不同的培訓計劃,涵蓋企業文化、職業安全、法律法規、專業技能及其他方面,以應付其業務需要。我們定期評估培訓計劃的成效,並與業務需要互相對比。本集團亦不時向僱員提供對本集團營運及其職責至為重要的最新行業及法律法規信息。





Percentage of employees trained by employee type 按職級劃分受訓僱員百分比



- Senior mangement (高級管理層)
- Middle management (中級管理層)
- Other employees (一般員工)

Information on average training hours completed per employee is set 按員工類別計算的平均受訓時數及參訓人次如下:out below:

	Average training hour 平均受訓時數	Number of employee trained 參訓人數
By gender 按性別 Male 男 Female 女	76 hours 小時 95 hours 小時	1,294 663
By employee category 按職級 Senior management 高級管理層 Middle management 中級管理層 Other employees 一般員工	46 hours 小時 66 hours 小時 84 hours 小時	12 123 1,822

關於環境、社會及管治報告

Aspect B4: Labour Standards

Prevention of Child labour or forced labour

The Group has complied with all relevant local labour laws and regulations in respective countries. In PRC, the Group regularly keeps track of the latest laws and regulations such as the Labor Law of the People's Republic of China (中華人民共和國勞動法) and the Labor Contract Law of the People's Republic of China (中華人民共和國勞動合同法). The Group strictly prohibits the use of child or forced labour in its business operations. It is clearly stated in the application conditions that child labor and forced labor are prohibited. Identity verification and qualification review of applicant are strictly carried out during the recruitment process. Any information indicating violation of employment laws or standards is found after recruitment, the labor relationship will be terminated immediately to protect the rights and interests of both parties.

Operating Practices

Aspect B5: Supply Chain Management

The Group is committed to effectively managing its supply chain and providing customers with premium products and services, in an effort to meet and even exceed customers' expectations. When purchasing products and services, the Group complies with all applicable environmental laws, regulations and rules. Comprehensive assessment of suppliers is performed on an ad hoc basis to benchmark against customers' expectations of product quality. Most of the key suppliers maintain a close and long-term partnership with the Group. During the year, the Group maintained good and stable relationships with its suppliers.

Supply chain management mechanism

In accordance with supplier management control procedures, the Group has clear regulations on engaging new suppliers and the evaluating existing suppliers. Before engaging with a new supplier, the Group will review the company information provided by the potential supplier, including but not limited to business license, business and product information, production capacity, main customer groups, testing equipment, customer complaint managing procedures, material safety data sheet (MSDS), environmental safety related qualifications and other materials. After that, technicians and environmental and safety personnel will conduct site visit of the potential supplier, to better understand the management system of the factory and operation, and to verify the accuracy and completeness of the information provided previously.

層面B4: 勞工準則

預防章工及強制勞工

本集團已遵守有關國家所有相關的地方勞動法律 及法規。在中國,本集團定期留意最新的法律法 規信息,例如《中華人民共和國勞動法》及《中華人 民共和國勞動合同法》。本集團嚴禁在業務營運中 使用童工或強制勞工。應聘條件中亦註明不格 童工及強制勞動,並在招聘過程中進行嚴格的 份核實及資格審核。倘招聘後發現有任何違關 傭法律或標準的資料,將即時終止解除勞動關係 以保護雙方權益。

營運慣例

層面B5:供應鏈管理

本集團致力對供應鏈進行有效管理,為客戶提供 優質產品及服務,力求滿足乃至超越客戶期望。 並於採購產品及服務時,本集團會遵守適用的環 境法例、法規及規定。站在客戶對產品質量要求 的高度對供應商進行不定期的全面審核。大部分 主要供應商均與本集團維持緊密的長期合作關係。 年內,本集團與其供應商保持良好且穩定的關係。

供應鏈管理機制

本集團按照供應商管理控制程序,對開發新供應商及評估現有供應商有明確的規管。開發新供應商前會審查供應商所提供的企業信息,包括但不限於營業執照、商務及產品信息、產能、主要品好體、檢測設備、出貨客訴處理流程、化學品安全技術説明書 (MSDS)、環境安全相關資質等資料。期後由技術人員及環境安全部人員前往供應商,透過驗廠了解工廠的管理制度和運作情況,盡可能確認其資料的真實及完整性。

關於環境、社會及管治報告

The Group also conducts regular factory inspections and performance evaluation of existing suppliers. Once a supplier is found to have any improper behavior in the production process or fails to meet the performance standards of the Group, the Group will issue a warning to the supplier, and if the supplier does not make any remedy measures in time, its supplier qualification will be cancelled.

本集團對現有供應商亦會定期進行驗廠及供應商 績效評估,持續評估彼等的績效。倘發現供應商 在生產過程存在任何不當行為或未能達到本集團 的績效標準,本集團將向供應商發出警告,若供 應商沒有及時更改將取消其供應商資格。

Actively searching for sustainable suppliers

The Group concerned about the impact that supply chain brings to the environmental and occupational health and safety aspects. The materials provided by suppliers and the process of transporting these materials can directly affect the environmental, health and safety of the Group's production processes and products. There are clauses on environmental requirements in the contract with the supplier, and supplier is also encouraged to train its employees on the relevant content. Suppliers with environmental related certificates issued by the local government would be our prior choice.

Number of major suppliers by geographical locations during the year is set out below:

積極尋找可持續發展的供應商

本集團對於供應鏈有機會對環境、職業健康安全 造成的影響表示關注。供應商提供的物料及運輸 物料的過程能直接影響本集團生產過程及產品的 環保性、健康安全。與供應商的合同中有對環境 要求的條款,亦鼓勵供應商就有關內容對員工進 行培訓。集團亦優先選擇具有當地政府發放的環 評證書的供應商。

本年度按地區劃分的主要供應商數目如下:

Mainland China 中國168United States 美國8Europe 歐洲1Japan 日本1

關於環境、社會及管治報告

Aspect B6: Product Responsibility

The quality of products is the important key to customers' loyalty. The Group performs high quality controls in every production operation. Procedures and policies are established to govern all sorts of claims and complaints. If the Group receives any claims or complaints regarding its products and services, it will conduct investigation in order to provide immediate and appropriate responses to customers. This strengthens product quality and consequently enables us to stay competitive in the market.

Customer service and complaints management

In order to improve customer satisfaction, the Group attaches great importance to customer feedback and complaints. If any complaint is received, the Group will endeavor to take timely action to resolve the problem and take effective corrective measures. The Quality Management Department will also conduct regular discussions and reviews to prevent the same type of incident from happening again. In this reporting year, there were no cases of recalling sold or shipped products due to safety and health reasons. A total of 355 complaints about products and services were received throughout the year, most of which were minor defects or damage to the goods during transportation, and a small number of them were caused by customers not installing in accordance with the installation requirements. The complaints during the year have been communicated well with customers and replaced products for customers.

Quality control

The Group's quality control department conducts routine quality inspections on products to ensure that the manufactured products meet the requirements, technical specifications and quality standards set by customers. When receiving a customer's request for the return and exchange of defective products, the quality control department will first arrange re-inspection of the returned defective products and make corresponding measures based on the cause of the defective products.

Protection of intellectual property

The Group recognises intellectual property as an important asset and strictly follows relevant laws and regulations such as the "Patent Law of the People's Republic of China" and the "Copyright Law of the People's Republic of China". The Group adopts a zero-tolerance attitude towards any behavior that may infringe the intellectual property rights of third parties. Also, the Group raises employees' awareness of intellectual property protection through internal publicity and employee training from time to time.

層面B6:產品責任

產品質量是客戶忠誠度的關鍵所在。本集團對每一生產環節實行優質監控,並設有程序及政策規管各項申索和投訴。若本集團接獲任何有關產品及服務的申索或投訴,本集團將會進行調查,向客戶提供即時、適當的回應,此舉措可加強產品質量,從而保持我們在市場上的競爭力。

客戶服務及投訴管理

品質控制

本集團的品質保證部門對產品進行嚴格的常規質量檢查,確保已製造的產品符合客戶所規定的要求、技術規格及預定的質量標準。倘收到客戶提出不良品退換貨要求時,品質保證部門先對收回的不良品安排複檢工作。集團會根據造成不良品的成因,作出相應的處理辦法。

保護知識產權

本集團視知識產權為重要資產,並嚴格遵循《中華 人民共和國專利法》《中華人民共和國著作權法》等 相關法律法規。集團對可能侵犯第三方知識產權 的任何行為採取零容忍態度,並不定時透過內部 宣傳及員工培訓提高員工的知識產權保護意識。

關於環境、社會及管治報告

Privacy protection

In order to maintain mutual trust with our customers, the Group recognises the importance of privacy protection of individuals and business data. It is the Group's policy that, when handling confidential and sensitive information, only authorised staff of the relevant departments are allowed to collect, access and handle such information. All employees are prohibited from making copies or disclosing any form of confidential information to third parties without prior approval from management or clients.

Aspect B7: Anti-Corruption

The Group is committed to achieving the highest possible standards of openness and integrity. Hence, it strictly implements various operating procedures and codes of conduct to regulate the work ethic of the Group's staff. In order to prevent corruption from happening, the group has included a clause in the transaction contract, stating that the supplier shall not provide any direct or indirect benefits to the Group in any form for any reason. If the supplier is found to be in violation of this regulation, its supplier's qualification will be cancelled immediately on the grounds that the supplier has adopted unfair competition ways of business. The group also requires suppliers, construction units and relevant persons in charge of the project to sign an integrity declaration, and employees are required to declare potential conflicts of interest. During the year, the group also conducted trainings on financial security and anti-corruption for the department heads of the company, and organised visits to prisons to have sharing on integrity and anticorruption by prisoners. Further, a whistle-blowing policy is also in place to minimise the risk of fraudulent acts or criminal offences occurring in the workplace. During the year, the Group did not find any cases in breach of the relevant laws and regulations relating to corruption, bribery, extortion, fraud or money laundering.

私隱保障

為了維持與客戶的互信,本集團重視個人及商業資料的保護。針對處理機密及敏感資料方面,集團設有私隱保護管理措施,僅可由獲授權人員收集、存取及處理相關資料。未經管理層或客戶批准前,員工嚴禁複印或向第三方披露任何形式的機密資料。

層面B7:反貪污

本集團致力達致最高的開放及誠信水平。因此, 本集團嚴格執行各項作業程序及操守守則,以規 範本集團全體員工的職業道德。為了防範貪污事 件的發生,集團於在交易合同中加入廉政約定, 明確供方不得以任何理由及任何形式向需方提供 任何直接或間接的利益。若發現供方違反此規定, 集團將以供方採取了不正當競爭手段為由立即取 消供方供貨資格。集團亦要求供應商、工程施工 單位及項目相關負責人簽署廉潔承諾書,僱員亦 均須申報潛在的利益衝突。年內集團亦對公司各 部門的負責人進行相關財務安全及貪污、反貪污 事件的培訓及舉辦參觀監獄活動,由服刑人員做 報告,進行廉政教育培訓。另亦設有告密政策,以 盡量減少工作場所發生的詐騙行為或刑事罪行。 在本報告年度,本集團並無發現任何違反與貪污、 賄賂、勒索、欺詐或洗黑錢的相關法例及法規的 違規案例。

關於環境、社會及管治報告

Community

Aspect B8: Community Investment

Over the years, the Group has focused on community activities and placed great emphasis on both physical and mental health of employees. The Group continuously organizes activities such as badminton, billiards, basketball and table tennis, to enrich employees' health and cultural life and building a good corporate culture. The Group also shows its concerns to community investment for the elderly and social welfare. During the reporting period, it donated approximately RMB150,000 to support 80 elderly people in Taihe District, Linghe District and Guta District of Jinzhou City. In addition, RMB50,000 was used to purchase safflower seed oil and flour produced in impoverished areas in Xinjiang to the elderly.

Unfortunately, in order to reduce unnecessary social activities during the epidemic, the Group was unable to organise community activities and volunteer services as we used to. Apart from taking antiepidemic measures and not placing extra burden on medical staff, the Group donated 1,537 sets of purified suits and 512 sets of medical goggles to National Health Commission of Jinzhou, Third Affiliated Hospital of Jinzhou Medical University and Wuhan Leishenshan Hospital, and wish to show our support and respect to the medical staff.

The Group will continue to keep track on the policies and development of the community, share love and care with disadvantaged groups and those in need, and be a socially responsible enterprise.

社區

層面B8:社區投資

本集團多年來一直專注於社區活動,重視僱員的身心健康。本集團持續舉辦羽毛球、撞球、籃球和乒乓球等活動,以豐富僱員的健康及文化生活,建構企業文化。本集團亦關注長者及社會福利的社區投資,於本報告期間共捐款約人民幣150,000元資助錦州市太和區、凌河區、古塔區共80位三無老人。另出資人民幣約50,000元,用於購買新疆貧困縣出產的紅花籽油和福久牌麵粉送給三無老人,實現了雙扶貧。

遺憾在疫情期間,本集團為了減少不必要的社交活動,未能如以往舉辦社區活動及義工服務。除了做好防疫措施不為醫護人員增添負擔,本集團將1,537套淨化服和512副醫用護目鏡捐贈給錦州市衛生健康委員會和錦州醫科大學附屬第三醫院及武漢雷神山醫院,盼藉此表達對醫護人員的支持及敬意。

本集團將繼續關注社區的政策和發展,向弱勢社 群及有需要人士分享愛心及關懷,成為一家具社 會責任感的企業。

INDEPENDENT AUDITOR'S REPORT

獨立核數師報告



Ernst & Young 22nd Floor CITIC Tower 1 Tim Mei Avenue Central, Hong Kong 安永會計師事務所 香港中環 添美道1號 中信大廈 22樓

Tel 電話: +852 2846 9888 Fax 傳真: +852 2868 4432 ey.com

To the shareholders of Solargiga Energy Holdings Limited

(Incorporated in the Cayman Islands with limited liability)

Opinion

We have audited the consolidated financial statements of Solargiga Energy Holdings Limited (the "Company") and its subsidiaries (the "Group") set out on pages 86 to 216 which comprise the consolidated statement of financial position as at 31 December 2020, and the consolidated statement of profit or loss, the consolidated statement of comprehensive income, the consolidated statement of changes in equity and the consolidated statement of cash flows for the year then ended, and notes to the consolidated financial statements, including a summary of significant accounting policies.

In our opinion, the consolidated financial statements give a true and fair view of the consolidated financial position of the Group as at 31 December 2020, and of its consolidated financial performance and its consolidated cash flows for the year then ended in accordance with Hong Kong Financial Reporting Standards ("HKFRSs") issued by the Hong Kong Institute of Certified Public Accountants ("HKICPA") and have been properly prepared in compliance with the disclosure requirements of the Hong Kong Companies Ordinance.

Basis for opinion

We conducted our audit in accordance with Hong Kong Standards on Auditing ("HKSAs") issued by the HKICPA. Our responsibilities under those standards are further described in the *Auditor's responsibilities for the audit of the consolidated financial statements* section of our report. We are independent of the Group in accordance with the HKICPA's *Code of Ethics for Professional Accountants* (the "Code"), and we have fulfilled our other ethical responsibilities in accordance with the Code. We believe that the audit evidence we have obtained is sufficient and appropriate to provide a basis for our opinion.

Key audit matters

Key audit matters are those matters that, in our professional judgement, were of most significance in our audit of the consolidated financial statements of the current period. These matters were addressed in the context of our audit of the consolidated financial statements as a whole, and in forming our opinion thereon, and we do not provide a separate opinion on these matters. For each matter below, our description of how our audit addressed the matter is provided in that context.

致陽光能源控股有限公司股東

(於開曼群島註冊成立之有限公司)

意見

本核數師(以下簡稱「我們」)已審計列載於第86至216頁陽光能源控股有限公司(以下簡稱「貴公司」)及其附屬公司(「貴集團」)的綜合財務報表,此財務報表包括於二零二零年十二月三十一日的綜合財務狀況表,截至該日止年度的綜合損益表、綜合全面收入表、綜合權益變動表和綜合現金流量表以及綜合財務報表附註,包括主要會計政策概要。

我們認為,綜合財務報表已根據香港會計師公會(「香港會計師公會」)頒布的《香港財務報告準則》(「香港財務報告準則」)真實而公平地反映了貴集團於二零二零年十二月三十一日的綜合財務狀況及其截至該日止年度的綜合財務表現及綜合現金流量,並已遵照香港《公司條例》披露規定妥為擬備。

意見的基礎

我們已根據香港會計師公會頒布的《香港審計準則》(「香港審計準則」)進行審計。我們在該等準則下承擔的責任已在本報告「核數師就審計綜合財務報表承擔的責任」部分中作進一步闡述。根據香港會計師公會頒布的《專業會計師道德守則》(「守則」),我們獨立於貴集團,並已履行守則中的其他專業道德責任。我們相信,我們所獲得的審計憑證能充足及適當地為我們的意見提供基礎。

關鍵審計事項

關鍵審計事項是根據我們的專業判斷,認為對本期綜合財務報表的審計最為重要的事項。這些事項是在我們審計整體綜合財務報表及出具意見時進行處理的,我們不會對這些事項提供單獨的意見。就下列各事項而言,我們是在該背景下提供我們在審計中處理該事項的方式。

Independent Auditor's Report

獨立核數師報告

Key audit matters (continued)

We have fulfilled the responsibilities described in the *Auditor's responsibilities for the audit of the consolidated financial statements* section of our report, including in relation to these matters. Accordingly, our audit included the performance of procedures designed to respond to our assessment of the risks of material misstatement of the consolidated financial statements. The results of our audit procedures, including the procedures performed to address the matters below, provide the basis for our audit opinion on the accompanying consolidated financial statements.

關鍵審計事項(續)

我們已履行本報告「核數師就審計綜合財務報表承 擔的責任」部分所述的責任,包括與該等事項有關 的責任。因此,我們的審計包括執行程序,以應對 我們對綜合財務報表中的重大錯誤陳述風險的評 估。我們的審計程序(包括為處理下列事項而採取 的程序)結果,為我們對隨附綜合財務報表所發表 的審計意見提供了基礎。

Key audit matter

Impairment of property, plant and equipment

關鍵審計事項

物業、廠房及設備減值

As at 31 December 2020, the Group had property, plant and equipment of RMB1,513,287,000, which accounted for a significant portion of the Group's assets.

Certain subsidiaries of the Group suffered loss in year 2020 and there was an impairment indicator for property, plant and equipment of these subsidiaries. Management performed impairment test accordingly by comparing the recoverable amounts based on the value-in-use calculation of the cash-generating units that the property, plant and equipment belong to with the carrying amounts of the identified cash-generating units as at 31 December 2020 and did not recognise impairment loss during this year. Estimating the recoverable amounts requires significant management judgements and estimates including future sales, cost of inventories sold and the discount rates applied to these forecasted future cash flows.

於二零二零年十二月三十一日,本集團的物業、廠房及設備為人民幣1,513,287,000元,佔本集團資產的很大一部分。

本集團的部分附屬公司在二零二零年遭受了虧損,改等附屬公司的物業、廠房及設備存在減值迹象。管理層相應地進行了減值測試,方法是將根據物業、廠房及設備所屬的現金產生單位的使用價值計算得出的可收回金額與所識別的現金產生單位於截至二零二零年十二月三十一日的賬面價值進行比較。本年度未確認減值損失。估計可收回金額需要管理層作出重大判斷和估計,包括未來銷售,已售存貨成本以及應用於這些預測未來現金流量的折現率。

Key audit matters (continued)

關鍵審計事項(續)

Key audit matter

關鍵審計事項

Impairment of property, plant and equipment (continued)

物業、廠房及設備減值(續)

In addition to the above impairment test, due to the discontinued production of photovoltaic solar cells according to the revised group business strategy for the segment of manufacture and trading of monocrystalline silicon solar cell, management determined the recoverable amounts based on the fair value less costs of disposal for certain property, plant and equipment of the only photovoltaic solar cells production subsidiary of the Group. As a result, management assessed the recoverable amounts of those assets were minimal and a full impairment provision of RMB68,587,000 was provided.

除上述減值測試外,因集團對製造及買賣太陽能單晶硅電池業務改變了營運策略而而終止了光伏太陽能電池的生產,管理層基於本集團唯一的光伏太陽能電池生產附屬公司的某些物業、廠房及設備的公允價值減去處置成本而釐定可收回金額。因此,管理層認為這些資產的可收回金額極低,並全額計提了減值準備人民幣68.587.000元。

The accounting policies and disclosure of the impairment are included in note 2.4 "Summary of significant accounting policies", note 3 "Significant accounting judgements and estimates" and note 14 "Property, plant and equipment" to the consolidated financial statements.

有關減值準備的會計政策和披露載於財務報表中附註2.4 「主要會計政策概要」,附註3「重大會計估計及判斷」及附註 14「物業、廠房及設備」。

How our audit addressed the key audit matter

我們的審計如何處理關鍵審計事項

We evaluated management's assessment on the impairment indicators for property, plant and equipment, and management's identification of cash-generating units.

我們已就管理層對物業、廠房及設備減值跡象的評估及管理層對現金產生單位的識別作出評估。

We compared management's valuation methodology, that is, value-in-use calculation based on future discounted cash flows, to industry practice and assessed the key assumptions used, such as estimates of future sales and cost of inventories sold by analysing the historical accuracy of management's estimates, and discount rates by comparing them to external industry outlook reports. In addition, we involved our valuation specialists to assist us with assessing the valuation methodology and the discount rates.

我們將管理層的估值方法,即基於未來折現現金流量的使用價值計算,與行業慣例進行了比較,並評估了所使用的關鍵假設,例如,通過歷史數據來分析管理層對於估計未來銷售和已售存貨成本的準確性及將管理層使用的折現率與外部行業前景報告進行比較。此外,我們聘請了估值專家來協助我們評估估值方法和折現率。

We evaluated the sensitivity of the significant assumptions described above by assessing the changes to the recoverable amounts of the CGUs resulting from possible changes in these assumptions, both individually and in the aggregate.

我們通過評估因上述這些假設可能發生的變動而導致現金 產生單位可收回金額的變化去評估了上述重要假設的敏感 性,包括單獨和整體的變動。

We observed the status of discontinued production line, inquired senior management about the disposal plans and understood the economic rationale underlying the change of business strategy.

我們觀察了終止生產線的狀況,向高級管理層詢問了處置 計劃,並了解改變經營策略的經濟原因。

We also assessed the adequacy of the Group's disclosures included in the consolidated financial statements regarding the impairment assessment of property, plant and equipment.

我們亦評估了集團對有關物業、廠房及設備減值評估於合 併財務報表中的披露的充分性。

Independent Auditor's Report

獨立核數師報告

Key audit matters (continued)

關鍵審計事項(續)

Key audit matter

Impairment of trade receivables and contract assets

關鍵審計事項

應收貿易款項及合同資產之減值撥備

The amount of trade receivables and contract assets accounted for a significant portion of the Group's assets. As at 31 December 2020, the totalling book value and the impairment provision were RMB1,372,569,000 and RMB131,316,000 for trade receivables and contract assets.

The Group applied the simplified approach to determine the provision and recognised lifetime expected losses for trade receivables and contract assets. The Group has established a provision matrix that is based on the ageing of balances for groupings of various customers with similar loss patterns, repayment histories, and existing customer-specific and market conditions. In addition, management considered forward-looking information, including the forecast of industry situation and overall economic conditions. Estimating the expected credit loss requires significant management judgements and estimates.

The accounting policies and disclosure of the impairment are included in note 2.4 "Summary of significant accounting policies", note 3 "Significant accounting judgements and estimates", note 23 "Trade, bills receivables and contract assets" to the consolidated financial statements.

應收賬款及合同資產佔集團資產的很大一部分。於二零二零年十二月三十一日,應收賬款及合同資產的賬面價值及減值準備合計分別為人民幣1,372,569,000元和人民幣131.316,000元。

本集團採用簡化方法確定應收賬款和合同資產的減值準備和預剩餘週期預期損失。本集團已根據具有相似損失模式、還款歷史數據以及現有特定客戶和市場條件的各種客戶群的賬齡而建立了一個撥備矩陣。此外,管理層考慮了前瞻性信息,包括行業狀況和整體經濟狀況的預測。估計預期信貸虧損需要管理層作出重大判斷和估計。

有關減值準備的會計政策和披露載於財務報表中附註2.4 「主要會計政策概要」,附註3「重大會計估計及判斷」及附註 23「應收貿易賬款、應收票據及合約資產」。

How our audit addressed the key audit matter

We assessed management's processes and controls relating to the estimation of the expected credit loss by obtaining an understanding of the design, implementation and operation of key internal controls over the credit control, the receivables collection process and the process of recording expected credit loss for trade receivables and contract assets. We discussed with management on the estimation involved in determining the expected credit loss allowance regarding trade receivables and contract assets.

We tested the arithmetic accuracy of the provision matrix of simplified approach prepared by management to calculate the expected credit losses. We also assessed management's estimates on loss allowance by examining the information used by management, including testing the accuracy of the ageing report and repayment histories by vouching a sample of items with the relevant underlying documentation; and evaluating whether the estimated loss rates were adjusted based on forward-looking information. In addition, we evaluated the forward-looking information which the Group used to calibrate the matrix, such as the forecast of industry situation and overall economic conditions by comparing them to external industry outlook reports.

We also assessed the adequacy of the Group's disclosures included in the consolidated financial statements regarding the impairment assessment of trade receivables and contract assets.

我們的審計如何處理關鍵審計事項

我們通過了解管理層對信貸控制,應收賬款收款流程以及記錄應收賬款和合同資產的預期信用損失的流程的關鍵內部控制的設計、實施和操作,評估管理層對預期信用損失估算有關的流程和控制措施。我們與管理層討論有關計算應收賬款及合約資產預期信用損失撥備金額涉及的估計。

我們測試了管理層為計算預期信用損失而準備的簡化方法的撥備矩陣的算術準確性。我們亦通過檢查管理層使用的數據來評估管理層對損失準備金的估計,包括抽樣測試相關文件來測試賬齡報告和還款歷史的準確性;並評估是否根據前瞻性信息調整了估計損失率。此外,我們通過與外部行業前景報告進行比較,評估了本集團用於校準矩陣的前瞻性信息,例如行業狀況和整體經濟狀況的預測。

我們亦評估了集團對有關應收貿易賬款和合同資產減值評 估於合併財務報表中的披露的充分性。

Other information included in the Annual Report

The directors of the Company are responsible for the other information. The other information comprises the information included in the Annual Report, other than the consolidated financial statements and our auditor's report thereon. The Annual Report is expected to be made available to us after the date of this auditor's report.

Our opinion on the consolidated financial statements does not cover the other information and we will not express any form of assurance conclusion thereon.

In connection with our audit of the consolidated financial statements, our responsibility is to read the other information identified above when it becomes available and, in doing so, consider whether the other information is materially inconsistent with the consolidated financial statements or our knowledge obtained in the audit or otherwise appears to be materially misstated.

Responsibilities of the directors for the consolidated financial statements

The directors of the Company are responsible for the preparation of the consolidated financial statements that give a true and fair view in accordance with HKFRSs issued by the HKICPA and the disclosure requirements of the Hong Kong Companies Ordinance, and for such internal control as the directors determine is necessary to enable the preparation of consolidated financial statements that are free from material misstatement, whether due to fraud or error.

In preparing the consolidated financial statements, the directors of the Company are responsible for assessing the Group's ability to continue as a going concern, disclosing, as applicable, matters related to going concern and using the going concern basis of accounting unless the directors of the Company either intend to liquidate the Group or to cease operations or have no realistic alternative but to do so.

The directors of the Company are assisted by the Audit Committee in discharging their responsibilities for overseeing the Group's financial reporting process.

年報所載的其他資訊

貴公司董事須對其他信息負責。其他信息包括年報內的信息,但不包括綜合財務報表及我們的核數師報告。我們預期於本核數師報告日期後取得年報。

我們對綜合財務報表的意見並不涵蓋其他信息, 我們亦不對該等其他信息發表任何形式的鑒證結 論。

結合我們對綜合財務報表的審計,我們的責任是 在獲得以上指明的其他信息時閱讀有關信息,在 此過程中,考慮其他信息是否與綜合財務報表或 我們在審計過程中所了解的情況存在重大抵觸或 者似乎存在重大錯誤陳述的情況。

董事就綜合財務報表須承擔的責任

貴公司董事須負責根據香港會計師公會頒布的香港財務報告準則及香港《公司條例》的披露規定擬備真實而公平的綜合財務報表,並對其認為為使綜合財務報表的擬備不存在由於欺詐或錯誤而導致的重大錯誤陳述所需的內部控制負責。

在擬備綜合財務報表時,貴公司董事負責評估貴 集團持續經營的能力,並在適用情況下披露與持 續經營有關的事項,以及使用持續經營為會計基 礎,除非 貴公司董事有意將貴集團清盤或停止 經營,或別無其他實際的替代方案。

貴公司董事在審核委員會協助下,須負責監督 貴集團的財務報告過程。

Auditor's responsibilities for the audit of the consolidated financial statements

Our objectives are to obtain reasonable assurance about whether the consolidated financial statements as a whole are free from material misstatement, whether due to fraud or error, and to issue an auditor's report that includes our opinion. Our report is made solely to you, as a body, and for no other purpose. We do not assume responsibility towards or accept liability to any other person for the contents of this report.

Reasonable assurance is a high level of assurance, but is not a guarantee that an audit conducted in accordance with HKSAs will always detect a material misstatement when it exists. Misstatements can arise from fraud or error and are considered material if, individually or in the aggregate, they could reasonably be expected to influence the economic decisions of users taken on the basis of these consolidated financial statements.

As part of an audit in accordance with HKSAs, we exercise professional judgement and maintain professional scepticism throughout the audit. We also:

- Identify and assess the risks of material misstatement of the
 consolidated financial statements, whether due to fraud or
 error, design and perform audit procedures responsive to those
 risks, and obtain audit evidence that is sufficient and
 appropriate to provide a basis for our opinion. The risk of not
 detecting a material misstatement resulting from fraud is
 higher than for one resulting from error, as fraud may involve
 collusion, forgery, intentional omissions, misrepresentations, or
 the override of internal control.
- Obtain an understanding of internal control relevant to the audit in order to design audit procedures that are appropriate in the circumstances, but not for the purpose of expressing an opinion on the effectiveness of the Group's internal control.
- Evaluate the appropriateness of accounting policies used and the reasonableness of accounting estimates and related disclosures made by the directors.
- Conclude on the appropriateness of the directors' use of the going concern basis of accounting and, based on the audit evidence obtained, whether a material uncertainty exists related to events or conditions that may cast significant doubt on the Group's ability to continue as a going concern. If we conclude that a material uncertainty exists, we are required to draw attention in our auditor's report to the related disclosures in the consolidated financial statements or, if such disclosures are inadequate, to modify our opinion. Our conclusions are based on the audit evidence obtained up to the date of our auditor's report. However, future events or conditions may cause the Group to cease to continue as a going concern.

核數師就審計綜合財務報表承擔的責任

我們的目標,是對綜合財務報表整體是否不存在由於欺詐或錯誤而導致的重大錯誤陳述取得合理保證,並出具包括我們意見的核數師報告。我們僅向閣下(作為整體)報告,除此之外本報告別無其他目的。我們不會就本報告的內容向任何其他人士負上或承擔任何責任。

合理保證是高水平的保證,但不能保證按照香港審計準則進行的審計,在某一重大錯誤陳述存在時總能發現。錯誤陳述可以由欺詐或錯誤引起,如果合理預期它們單獨或匯總起來可能影響綜合財務報表使用者依賴綜合財務報表所作出的經濟決定,則有關的錯誤陳述可被視作重大。

在根據香港審計準則進行審計的過程中,我們運 用了專業判斷,保持了專業懷疑態度。我們亦:

- 識別和評估由於欺詐或錯誤而導致綜合財務 報表存在重大錯誤陳述的風險,設計及執行 審計程序以應對這些風險,以及獲取充足和 適當的審計憑證,作為我們意見的基礎。 於欺詐可能涉及串謀、偽造、蓄意遺漏、虛 假陳述,或凌駕於內部控制之上,因此未能 發現因欺詐而導致的重大錯誤陳述的 屬際。
- 了解與審計相關的內部控制,以設計適當的 審計程序,但目的並非對貴集團內部控制的 有效性發表意見。
- 評價所採用會計政策的恰當性及董事作出的 會計估計和相關披露的合理性。
- 對董事採用持續經營會計基礎的恰當性作否 結論。根據所獲取的審計憑證,確定是不確定性, 在與事項或情況有關的重大營能力產生性, 不可能導致對貴集團的持續經營能力產生性, 疑慮。如果我們認為存在重持 好不確定意 與不在核數師報告中提請使用 關於 對務報表中的相關披露。假若有關的 我們應當發表非無保留意見。 我們應當發表非無保留意 是基於核數師報告日止所取得的 結論是基於核數師報告日止所取得的 體 。然而,未來事項或情況可能導致貴集 不能持續經營。

Auditor's responsibilities for the audit of the consolidated financial statements (continued)

- Evaluate the overall presentation, structure and content of the consolidated financial statements, including the disclosures, and whether the consolidated financial statements represent the underlying transactions and events in a manner that achieves fair presentation.
- Obtain sufficient appropriate audit evidence regarding the financial information of the entities or business activities within the Group to express an opinion on the consolidated financial statements. We are responsible for the direction, supervision and performance of the group audit. We remain solely responsible for our audit opinion.

We communicate with the Audit Committee regarding, among other matters, the planned scope and timing of the audit and significant audit findings, including any significant deficiencies in internal control that we identify during our audit.

We also provide the Audit Committee with a statement that we have complied with relevant ethical requirements regarding independence and to communicate with them all relationships and other matters that may reasonably be thought to bear on our independence, and where applicable, actions taken to eliminate threats or safeguards applied.

From the matters communicated with the Audit Committee, we determine those matters that were of most significance in the audit of the consolidated financial statements of the current period and are therefore the key audit matters. We describe these matters in our auditor's report unless law or regulation precludes public disclosure about the matter or when, in extremely rare circumstances, we determine that a matter should not be communicated in our report because the adverse consequences of doing so would reasonably be expected to outweigh the public interest benefits of such communication.

The engagement partner on the audit resulting in this independent auditor's report is Tong Ka Yan, Augustine.

Ernst & Young

Certified Public Accountants Hong Kong 31 March 2021

核數師就審計綜合財務報表承擔的責任(續)

- 評價綜合財務報表的整體列報方式、結構和 內容,包括披露,以及綜合財務報表是否公 平反映相關交易和事項。
- 就貴集團內實體或業務活動的財務資訊獲取 充足、適當的審計憑證,以便對綜合財務報 表發表意見。我們負責貴集團審計的方向、 監督及執行。我們為審計意見承擔全部責任。

除其他事項外,我們與審核委員會溝通了計劃的 審計範圍、時間安排、重大審計發現等,包括我們 在審計中識別出內部控制的任何重大缺陷。

我們還向審核委員會提交聲明,說明我們已符合 有關獨立性的相關專業道德要求,並與他們溝通 有可能合理地被認為會影響我們獨立性的所有關 係和其他事項,以及在適用的情況下,為消除威 脅而採取的防範措施。

從與審核委員會溝通的事項中,我們確定哪些事項對本期綜合財務報表的審計最為重要,因而構成關鍵審計事項。我們在核數師報告中描述這些事項,除非法律法規不允許公開披露這些事項,或在極端罕見的情況下,如果合理預期在我們報告中溝通某事項造成的負面後果超過產生的公眾利益,我們決定不應在報告中溝通該事項。

出具本獨立核數師報告的審計項目合夥人是唐嘉 欣。

安永會計師事務所

執業會計師 香港

二零二一年三月三十一日

CONSOLIDATED STATEMENT OF PROFIT OR LOSS

綜合損益表

For the year ended 31 December 2020 截至二零二零年十二月三十一日止年度 (Expressed in Renminbi) (以人民幣列值)

		Notes 附註	2020 二零二零年 RMB′000 人民幣千元	2019 二零一九年 RMB′000 人民幣千元
Revenue	收益	5	6,051,956	4,425,552
Cost of sales	銷售成本		(5,466,104)	(4,084,184)
Gross profit	毛利		585,852	341,368
Other income and gains, net Selling and distribution expenses Administrative expenses Impairment losses on financial and	其他收入及收益,淨額 銷售及分銷開支 行政開支 財務及合約資產減值,淨額	6	77,710 (136,331) (452,827)	15,970 (84,583) (409,458)
contract assets, net Impairment of property, plant and equipment	物業、廠房及設備減值	7 7, 14	(38,598)	(5,262)
Impairment losses on prepayment	預付款項減值損失	7, 14	(68,587)	(15,167) (26,975)
Operating loss	經營虧損		(32,781)	(184,107)
Share of losses of associates Impairment of an associate Other investment loss Finance costs	應佔聯營公司虧損 聯營公司投資減值 其他投資減值 融資成本	8	(157) — — — (133,156)	(1,330) (4,104) (379) (123,130)
Loss before tax	除税前虧損	7	(166,094)	(313,050)
Income tax expense	所得税費用	11	(30,273)	(41,308)
Loss for the year	年度虧損		(196,367)	(354,358)
Attributable to: Equity holders of the Company Non-controlling interests	以下人士應佔: 本公司權益持有人 非控制性權益		(215,648) 19,281	(355,492) 1,134
Loss for the year	年度虧損		(196,367)	(354,358)
Basic and diluted loss per share attributable to ordinary equity holders	本公司普通股權益持有人應佔 每股基本及攤薄虧損			
of the Company (RMB cents)	(人民幣分)	13	(6.82)	(11.07)

CONSOLIDATED STATEMENT OF COMPREHENSIVE INCOME

綜合全面收入表

For the year ended 31 December 2020 截至二零二零年十二月三十一日止年度 (Expressed in Renminbi) (以人民幣列值)

		2020 二零二零年 RMB′000 人民幣千元	2019 二零一九年 RMB'000 人民幣千元
Loss for the year	年度虧損	(196,367)	(354,358)
Other comprehensive loss	年度其他全面虧損		
Other comprehensive income that may be reclassified to profit or loss in subsequent periods:	可於期後被重新分類至損益的 收益:		
 Exchange differences on translation of foreign operations 	- 換算海外業務時產生的 匯兑差額	32,323	(83)
Total comprehensive loss for the year, after tax	年度全面虧損總額 (扣除税項後)	(164,044)	(354,441)
Attributable to:	以下人士應佔:		
Equity holders of the Company Non-controlling interests	本公司權益持有人 非控制性權益	(183,325) 19,281	(355,575) 1,134
Total comprehensive loss for the year	年度全面虧損總額	(164,044)	(354,441)

CONSOLIDATED STATEMENT OF FINANCIAL POSITION

綜合財務狀況表

At 31 December 2020 於二零二零年十二月三十一日 (Expressed in Renminbi) (以人民幣列值)

		Notes 附註	2020 二零二零年 RMB′000 人民幣千元	2019 二零一九年 RMB′000 人民幣千元
Non-current assets	非流動資產			
Property, plant and equipment Long term prepayments and	物業、廠房及設備 長期預付款項及其他應收款項	14	1,513,287	1,407,159
other receivables			27,566	29,447
Goodwill	商譽	16	_	_
Right-of-use assets	使用權資產	17	192,449	151,136
Investments in associates Equity investments designated at fair value through	於聯營公司的投資 以公允價值計量且其變動計入 其他綜合收益的權益投資	19	_	157
other comprehensive income		20	190	1,800
Deferred tax assets	遞延税項資產 ————————————————————————————————————	21	9,662	16,573
Total non-current assets	非流動資產總額		1,743,154	1,606,272
Current assets	流動資產			
Inventories	存貨	22	435,087	394,110
Trade, bills receivables and	應收貿易賬款、應收票據及			
contract assets	合約資產	23	1,927,866	1,274,917
Prepayments, other receivables	預付款項、其他應收款項及			
and other assets	其他資產	24	353,163	350,476
Current tax recoverable Pledged deposits	即期可收回税項 已抵押存款	25	68 686,100	3,360 403,191
Cash and cash equivalents	現金及現金等價物	26	456,265	396,854
Total current assets	流動資產總額		3,858,549	2,822,908
Current liabilities	流動負債			
Interest-bearing borrowings	計息借貸	27	2,475,519	1,680,914
Trade and bills payables	應付貿易賬款及票據	28	2,011,213	1,502,624
Other payables and accruals	其他應付款項及應計開支	29	262,323	68,736
Contract liabilities	合約負債	30	61,318	265,979
Current tax payable	即期應付税項		3,379	10,476
Provision for inventory purchase	存貨購買承擔撥備			
commitments		31	_	49,687
Current portion of lease liabilities	一年內到期的租賃負債 ———	17	8,564	376
Total current liabilities	流動負債總額		4,822,316	3,578,792
Net current liabilities	流動負債淨額		(963,767)	(755,884)
Total assets less current liabilities	資產總值減流動負債		779,387	850,388

Consolidated Statement of Financial Position

綜合財務狀況表

At 31 December 2020 於二零二零年十二月三十一日 (Expressed in Renminbi) (以人民幣列值)

		Notes 附註	2020 二零二零年 RMB′000 人民幣千元	2019 二零一九年 RMB'000 人民幣千元
Non-current liabilities	非流動負債			
Interest-bearing borrowings Deferred tax liabilities Deferred income Lease liabilities Other non-current liabilities	計息借貸 遞延税項負債 遞延收入 租賃負債 其他非流動負債	27 21 32 17 31	4,060 3,777 239,281 40,786 151,487	129,325 2,564 134,509 1,012 127,412
Total non-current liabilities	非流動負債總額		439,391	394,822
Net assets	資產淨值		339,996	455,566
Equity Equity attributable to equity holders of the Company Share capital Reserves	權益 本公司權益持有人應佔權益 股本 儲備	34 35	270,867 (130,312)	276,727 156,967
Non-controlling interests	非控制性權益		140,555 199,441	433,694 21,872
Total equity	權益總額		339,996	455,566

CONSOLIDATED STATEMENT OF CHANGES IN EQUITY

綜合權益變動表

Year ended 31 December 2020 截至二零二零年十二月三十一日止年度 (Expressed in Renminbi) (以人民幣列值)

Attributable to equity shareholders of the Company 本公司權益股東應佔權益

		个厶可惟皿以不尽旧惟皿									
N 11		Share capital 股本 RMB'000 人民幣千元	Share premium 股份溢價 RMB'000 人民幣千元	General reserve fund 一般儲備金 RMB'000 人民幣千元	Capital reserve 資本儲備 RMB'000 人民幣千元	Exchange reserve 匯兑儲備 RMB'000 人民幣千元	Other reserve 其他儲備 RMB'000 人民幣千元	Accumulated losses 累計虧損 RMB'000 人民幣千元	Total 總計 RMB'000 人民幣千元	Non- controlling interests 非控制性權益 RMB'000 人民幣千元	Total equity 權益總額 RMB'000 人民幣千元
As at 1 January 2019	於二零一九年一月一日	276,727	1,731,645	222,390	42,768	(50,765)	(64,663)	(1,442,376)	715,726	92,265	807,991
(Loss)/profit for the year Other comprehensive (loss)/ income for the year: Exchange differences related to foreign	年度(虧損)/利潤 年度其他全面 (虧損)/利潤: 有關外國業務的 外匯差額	_	-	-	-	_	-	(355,492)	(355,492)	1,134	(354,358)
operations	八 医左眼	_	-	_	-	(83)	_	_	(83)	_	(83)
Total comprehensive (loss)/ income for the year Capital contribution from	年度全面(虧損)/ 收入總額 非控制性權益出資	_	-	-	-	(83)	-	(355,492)	(355,575)	1,134	(354,441)
non-controlling interests Appropriation to reserves	分配至儲備	_ _	_ _	_ 5,977	_	_ _	73,543 —	(5,977)	73,543 —	(71,527) —	2,016 —
As at 31 December 2019	於二零一九年 十二月三十一日	276,727	1,731,645	228,367	42,768	(50,848)	8,880	(1,803,845)	433,694	21,872	455,566
As at 1 January 2020	於二零二零年一月一日	276,727	1,731,645	228,367	42,768	(50,848)	8,880	(1,803,845)	433,694	21,872	455,566
(Loss)/profit for the year Other comprehensive (loss)/ income for the year: Exchange differences	年度(虧損)/利潤 年度其他全面 (虧損)/利潤: 有關外國業務的	-	-	-	-	-	-	(215,648)	(215,648)	19,281	(196,367)
related to foreign operations	外匯差額	_	-	-	-	32,323	-	_	32,323	_	32,323
Total comprehensive (loss)/ income for the year Acquisition of a subsidiary	年度全面(虧損)/ 收入總額 收購一間附屬公司	_	-	-	-	32,323	-	(215,648)	(183,325)	19,281	(164,044)
(note 36) Capital contribution from non-	(附註36) 非控制性權益出資	_	-	-	-	-	-	-	-	88,291	88,291
controlling interests Dividends paid to	非控股股東的股息支付	_	_	-	-	-	-	-	-	2,702	2,702
non-controlling shareholders Taiwan Depository Receipt	回購和註銷台灣存託憑證	-	-	-	-	-	-	-	-	(29,932)	(29,932)
("TDR") shares repurchased and cancelled (note 34)	(附註34)	(5,860)	(5,611)	_	_	_	_	_	(11,471)	_	(11,471)
Acquisition of non-controlling interests Appropriation to reserves	收購非控制性權益 分配至儲備	_		 7,602	_	_	(73,602) —	(24,741) (7,602)	(98,343) —	97,227 —	(1,116) —
As at 31 December 2020	於二零二零年 十二月三十一日	270,867	1,726,034*	235,969*	42,768*	(18,525)*	(64,722):	(2,051,836)*	140,555	199,441	339,996

^{*} These reserve accounts comprise the consolidated deficit of RMB130,312,000 (2019: reserve of RMB156,967,000) in the consolidated statement of financial position.

該等儲備構成綜合財務狀況表中的合併儲備虧損人民幣130,312,000元(2019年:儲備盈餘人民幣156,967,000元)。

CONSOLIDATED STATEMENT OF CASH FLOWS

綜合現金流量表

Year ended 31 December 2020 截至二零二零年十二月三十一日止年度 (Expressed in Renminbi) (以人民幣列值)

		Notes 附註	2020 二零二零年 RMB′000 人民幣千元	2019 二零一九年 RMB'000 人民幣千元
Cash flows from operating activities	經營活動現金流量			
Loss before tax	除税前虧損		(166,094)	(313,050)
Adjustments for: Depreciation and amortisation Loss on disposal of property,	調整: 折舊及攤銷 出售物業、廠房及設備	7(c)	308,941	239,046
plant and equipment Impairment loss on disposal of an	的虧損 出售聯營公司的減值損失	7(c)	22,660	128,879
associate Investment loss from disposal of equity investments designated at fair value through other	出售以公允價值計量且其變 動計入其他綜合收益的權 益投資的投資虧損		_	4,104
comprehensive income Share of losses of associates Write-down/(reversal of write-down)	應佔聯營公司虧損 存貨撇減/(撇減撥回)		157	379 1,330
of inventories		22(b)	5,185	(27,005)
Impairment losses on trade receivables and contract assets	應收貿易賬款及合約資產 減值損失的計提	23	38,598	5,262
Impairment of property, plant and equipment Impairment losses of prepayment Finance costs	物業、廠房及設備減值 預付款項減值損失 融資成本	7(c) 8	68,587 — 133,156	15,167 26,975 123,130
Provision for warranties Interest income from bank deposits Gain on fair value remeasurement of	保用撥備 自銀行存款的利息收入 重新計量投資公允價值之	31 6	24,075 (13,886)	18,394 (11,740)
an investment Net foreign exchange loss	收益 匯兑虧損淨額	7(c)	(1,278) (692)	— (9,412)
Changes in working capital: Increase/(decrease) in inventories Increase in trade receivables, prepayments, other receivables and	營運資金變動: 存貨增加/(減少) 應收貿易賬款、預付款項、 其他應收賬款及其他資產		68,839	(19,737)
other assets (Increase)/decrease in contract assets (Decrease)/increase in trade and other	增加 合約資產(增加)/減少 應付貿易賬款及其他應付		206,042 (131,239)	68,482 14,892
payables Increase/(decrease) in deferred	款項(減少)/增加 遞延收入增加/(減少)		(45,414)	208,133
income	·		71,856	(62,716)
Cash generated from operations	經營活動所得現金		589,493	410,513
The PRC income tax paid Withholding tax paid	支付中國企業所得税 支付預扣税		(24,455) (1,499)	(370)
Net cash generated from operating activities	經營活動所得現金淨額		563,539	410,143

Consolidated Statement of Cash Flows

綜合現金流量表

Year ended 31 December 2020 截至二零二零年十二月三十一日止年度 (Expressed in Renminbi) (以人民幣列值)

		Notes 附註	2020 二零二零年 RMB′000 人民幣千元	2019 二零一九年 RMB′000 人民幣千元
Cash flows from investing activities	投資活動現金流量			
Payments for the purchase of property, plant and equipment Payment for the acquisition of right-of-	就購置物業、廠房及設備支付 的款項 就購置使用權資產支付的款項		(218,876)	(204,105)
use assets Investment in equity investment	投資於公允價值計量且其變動		(1,584)	_
designated at fair value through other comprehensive income Net cash inflow from acquisition of a	計入其他綜合收益的權益 投資 收購一間附屬公司的淨現金		(31,292)	(1,800)
subsidiary Proceeds from disposal of property,	流入 出售物業、廠房及設備		2,990	40.350
plant and equipment Proceeds from disposal of equity investments designated at fair value	所得款項 出售公允價值計量且其變動 計入其他綜合收益的權益		12,811	10,350
through other comprehensive income Interest received	投資所得款項 已收利息		— 13,886	2,051 11,740
Net cash used in investing activities	投資活動所用現金淨額		(222,065)	(181,764)
Cash flows from financing activities	融資活動現金流量			
TDR shares repurchased Placement of pledged bank deposits Release of pledged bank deposits New bank loans and other loans Repayment of bank loans and other loans Principal portion of lease payments Capital contribution from non-controlling interests Interest paid	購回台灣存託憑證 置存已抵押銀行存款 解除已抵押銀行存款 銀行貸款及其他貸款所得款項 償還銀行貸款及其他貸款 租賃付款的本金部分 非控制性權益出資 已付利息		(12,120) (1,592,088) 1,309,179 2,613,226 (2,447,423) (4,132) 2,702	(1,000,371) 1,022,490 1,573,108 (1,553,326) (1,021) 1,601 (123,130)
Dividends paid to non-controlling shareholders	已付利息已付非控制性股東分配股利		(131,818)	(123,130)
Net cash used in financing activities	融資活動所用現金淨額		(292,406)	(80,649)

Consolidated Statement of Cash Flows

綜合現金流量表

Year ended 31 December 2020 截至二零二零年十二月三十一日止年度 (Expressed in Renminbi) (以人民幣列值)

		Notes 附註	2020 二零二零年 RMB′000 人民幣千元	2019 二零一九年 RMB'000 人民幣千元
Net increase in cash and cash equivalents	現金及現金等價物增加淨額		49,068	147,730
Cash and cash equivalents at the beginning of the year	年初現金及現金等價物		396,854	239,712
Effect of foreign exchange rate changes, net	匯率變動的影響淨額		10,343	9,412
Cash and cash equivalents at the end of the year	年末現金及現金等價物	26	456,265	396,854
Analysis of balances of cash and cash equivalents	現金及現金等價物結餘分析			
Cash and bank balances	現金及銀行結餘	26	456,265	396,854

NOTES TO CONSOLIDATED FINANCIAL STATEMENTS

財務報表附註

31 December 2020 於二零二零年十二月三十一日 (Expressed in Renminbi unless otherwise indicated) (除另有註明者外,以人民幣列值)

1. Corporate and group information

Solargiga Energy Holdings Limited (the "Company", together with its subsidiaries, the "Group", Hong Kong stock code: 757) is a limited liability company incorporated in Cayman. The registered office of the Company is located at Cricket Square Hutchins Drive P.O. Box 2681 Grand Cayman, KY1-1111 Cayman Islands.

The Group is a leading supplier of upstream and downstream vertically integrated solar energy services.

During the year, the Group was mainly engaged in the following four main businesses:

- (a) the manufacture of, trading of and provision of processing services for monocrystalline silicon solar ingots/wafers;
- (b) the manufacture and trading of monocrystalline silicon solar cells:
- (c) the manufacture and trading of photovoltaic modules; and
- (d) the construction and operating of photovoltaic power plants.

Information about subsidiaries

Particulars of the Company's principal subsidiaries are as follows:

1. 公司及集團資料

陽光能源控股有限公司(「本公司」,連同其附屬公司統稱「本集團」,香港股份代號:757)為一間於開曼群島註冊成立之有限公司。其註冊辦事處位於Cricket Square Hutchins Drive P.O. Box 2681 Grand Cayman, KY1-1111 Cayman Islands。

集團為上下游垂直整合太陽能服務的領先供 應商。

年內,本集團主要從事以下四項主要業務:

- (a) 太陽能單晶硅棒/硅片製造、買賣及提供太陽能單晶硅棒/硅片加工服務;
- (b) 製造及買賣太陽能單晶硅電池;
- (c) 製造及買賣光伏組件;及
- (d) 興建及經營光伏電站。

有關附屬公司的資料

本公司主要附屬公司的詳情如下:

			Proportion of ownership interest 所有權權益比例				
Name of company	Place and date of incorporation/ establishment and place of operation 註冊成立	Authorised/ registered/ paid-in/ issued capital	Group's effective interest	Held by the Company	Held by a subsidiary 由一間	Principal activities	Legal form
公司名稱	成立地點及日期及經營地點	法定/註冊/ 實繳/已發行資本		由本公司 持有 %		主要業務	法定形式
Jinzhou Rixin Silicon Materials Co., Ltd. ("Rixin") 錦州日鑫硅材料有限 公司(「日鑫」)	The PRC 9 May 2007, Mainland China 中國 二零零七年 五月九日 中國大陸	Registered and paid-in capital of RMB190,000,000 註冊及實繳資本 人民幣190,000,000元	100	-	100	Manufacture and trading of monocrystalline ingots/ wafers 製造及買賣單晶硅棒/硅片	Limited liability company 有限責任公司
Jinzhou Yangguang Energy Co., Ltd. ("Yangguang") 錦州陽光能源有限公司 (「陽光」)	The PRC 15 December 2004, Mainland China 中國 二零零四年 十二月十五日 中國大陸	Registered and paid-in capital of RMB1,151,565,479 註冊及實繳資本 人民幣1,151,565,479元	100	-	100	Manufacture and trading of photovoltaic modules 製造及買賣光伏組件	Limited liability company 有限責任公司

財務報表附註

31 December 2020 於二零二零年十二月三十一日 (Expressed in Renminbi unless otherwise indicated) (除另有註明者外,以人民幣列值)

1. Corporate and group information (continued) 1. 公司及集團資料(續)

Information about subsidiaries (continued)

				Proportion of ownership interest 所有權權益比例			
Name of company	Place and date of Authorised/ incorporation/ registered/ establishment and paid-in/ place of operation issued capital	incorporation/ registered/ Group's establishment and paid-in/ effective place of operation issued capital interest	incorporation/ registered/ establishment and paid-in/	Held by the Company	Held by a subsidiary 由一間	Principal activities	Legal form
公司名稱	成立地點及日期 及經營地點	法定/註冊/ 實繳/已發行資本	本集團的 實際權益 %	由本公司 持有 %	附屬 公司持有 %	主要業務	法定形式
Jinzhou Youhua Silicon Materials Co., Ltd. ("Youhua Silicon") 錦州佑華硅材料 有限公司 (「佑華硅」)	The PRC 12 September 2008, Mainland China 中國 二零零八年 九月十二日 中國大陸	Registered and paid-in capital of RMB320,000,000 註冊及實繳資本 人民幣320,000,000元	100	-	100	Manufacturing and trading of monocrystalline ingots/ wafers 製造及買賣單晶硅棒/硅片	Limited liability company 有限責任公司
Shanghai Jingji Electronic Materials Co., Ltd. ("Jingji") 上海晶技電子材料 有限公司 (「晶技」)	The PRC 16 March 1998, Mainland China 中國 一九九八年 三月十六日 中國大陸	Registered and paid-in capital of US\$6,950,000 註冊及實繳資本 6,950,000美元	100	-	100	Manufacturing and trading of polysilicon and monocrystalline ingots/wafers 製造及買賣多晶硅及單晶硅棒/硅片	Limited liability company 有限責任公司
Solar Technology Investment (Cayman) Corp ("STIC")	Cayman Islands 15 December 2006 開曼群島 二零零六年 十二月十五日	Authorised capital of	100	100	-	Investment holding 投資控股	Limited liability company 有限責任公司
Wealthy Rise International Limited 鉅升國際有限公司	Hong Kong 21 June 2007 香港 二零零七年 六月二十一日	HK\$778,001 778,001港元	100	-	100	Trading of polysilicon and monocrystalline ingots/ wafers/photovoltaic modules 買賣多晶硅及單晶硅棒/ 硅片/光伏組件	Limited liability company 有限責任公司

財務報表附註

31 December 2020 於二零二零年十二月三十一日 (Expressed in Renminbi unless otherwise indicated) (除另有註明者外,以人民幣列值)

1. Corporate and group information (continued) 1. 公司及集團資料(續)

Information about subsidiaries (continued)

			Proportion of ownership interest 所有權權益比例				
Name of company 公司名稱	Place and date of incorporation/establishment and place of operation 註冊成立/成立地點及日期及經營地點	Authorised/ registered/ paid-in/ issued capital 法定/註冊/ 實繳/已發行資本	Group's effective interest 本集團的 實際權益 %	Held by the Company 由本公司 持有 %	Held by a subsidiary 由一間 附屬 公司持有	Principal activities 主要業務	Legal form 法定形式
Jinzhou Yangguang Jinmao Photovoltaic Technology Co., Ltd. ("Jinzhou Jinmao") 錦州陽光錦懋光伏科技 有限公司 (「錦州錦懋」)	The PRC 17 July 2009, Mainland China 中國 二零零九年七月十七日 中國大陸	Registered and paid-in capital of RMB140,000,000 註冊及實繳資本 人民幣140,000,000元	100	-	100	Manufacture and trading of monocrystalline wafers 製造及買賣單晶硅片	Limited liability company 有限責任公司
Solargiga Energy (Hong Kong) Company Limited 陽光能源(香港)有限公司	Hong Kong 13 June 2008 香港 二零零八年六月十三日	H K\$1 1港元	100	100	-	Trading of polysilicon and monocrystalline ingots/wafers/photovoltaic modules 買賣硅棒/硅片/多晶硅及單晶光伏組件	Limited liability company 有限責任公司
Silicon Solar Materials Company Limited 太陽能硅材料有限公司	Hong Kong 26 November 2008 香港 二零零八年 十一月二十六日	HK \$ 1 1港元	100	-	100	Investment holding 投資控股	Limited liability company 有限責任公司
Solargiga Energy (Qinghai) Co., Ltd. ("Qinghai") 陽光能源(青海)有限公司 (「青海」)	The PRC 31 December 2008, Mainland China 中國 二零零八年 十二月三十一日 中國大陸	Registered and paid-in capital of RMB90,000,000 註冊及實繳資本 人民幣90,000,000元	51	-	51	Manufacture and trading of monocrystalline ingots 製造及買賣單晶硅棒	Limited liability company 有限責任公司

財務報表附註

31 December 2020 於二零二零年十二月三十一日 (Expressed in Renminbi unless otherwise indicated) (除另有註明者外,以人民幣列值)

1. Corporate and group information (continued) 1. 公司及集團資料(續)

Information about subsidiaries (continued)

	Place and date of incorporation/ establishment and place of operation 註冊成立/	Authorised/ registered/ paid-in/ issued capital	Proportion of ownership interest 所有權權益比例				
Name of company			Group's effective interest	Held by the Company	Held by a subsidiary 由一間	Principal activities	Legal form
公司名稱	成立地點及日期 及經營地點	法定/註冊/ 實繳/已發行資本	本集團的 實際權益 %	由本公司 持有 %	附屬 公司持有 %	主要業務	法定形式
Sino Light Investments Limited	British Virgin Islands 2 December 2009 英屬處女群島 二零零九年十二月二日	Authorized capital of US\$500,000 of US\$0.001 each and issued share capital of US\$53,920 法定資本500,000美元, 每股面值0.001美元及 已發行股本53,920美元	100	100	-	Investment holding 投資控股	Limited liability company 有限責任公司
You Xin Investments Limited 佑鑫投資有限公司	Hong Kong 29 July 2009 香港 二零零九年 七月二十九日	HK\$100,000 100,000港元	100	-	100	Investment holding 投資控股	Limited liability company 有限責任公司
Jinzhou Huachang Photovoltaic Technology Company Limited 錦州華昌光伏科技 有限公司	The PRC 23 October 2006, Mainland China 中國 二零零六年 十月二十三日 中國大陸	Registered and paid-in capital of RMB130,000,000 註冊及實繳資本 人民幣130,000,000元	100	-	100	Manufacture and trading of solar cells 製造及買賣太陽能電池	Limited liability company 有限責任公司

財務報表附註

31 December 2020 於二零二零年十二月三十一日 (Expressed in Renminbi unless otherwise indicated) (除另有註明者外,以人民幣列值)

1. Corporate and group information (continued) 1. 公司及集團資料(續)

Information about subsidiaries (continued)

		Authorised/ registered/ paid-in/ issued capital	Proportion of ownership interest 所有權權益比例				
inco esta Name of company plac 註冊	Place and date of incorporation/ establishment and place of operation 註冊成立/成立地點及日期		Group's effective interest		Held by a subsidiary 由一間 附屬	Principal activities	Legal form
公司名稱	及經營地點	法定/註冊/ 實繳/已發行資本	本集團的 實際權益 %	由本公司 持有 %	™屬 公司持有 %	主要業務	法定形式
Jinzhou Xinyangguang Photovoltaic Application Co., Ltd. ("Xinyangguang") 錦州新陽光光伏應用 有限公司(「新陽光」)	The PRC 24 September 2007, Mainland China 中國 二零零七年 九月二十四日 中國大陸	Registered and paid-in capital of RMB100,000,000 註冊及實繳資本 人民幣100,000,000元	100	-	100	Construction of photovoltaic power plant 建設光伏電站	Limited liability company 有限責任公司
Jinzhou Xinlin Solargiga Industrial and Trading Co., Ltd. ("Jinzhou Xinlin") 錦州鑫林陽光工貿有限 公司(「錦州鑫林」)	The PRC 26 June 2014, Mainland China 中國 二零一四年 六月二十六日 中國大陸	Registered and paid-in capital of RMB20,000,000 註冊及實繳資本 人民幣20,000,000元	100	-	100	Trading of solar cells and solar modules 買賣太陽能電池及太陽能組件	Limited liability company 有限責任公司
Jinzhou Jiuxin Solargiga Technology and Trading Co., Ltd. ("Jinzhou Jiuxin") 錦州玖鑫陽光科貿有限 公司(「錦州玖鑫」)	The PRC 26 June 2014, Mainland China 中國 二零一四年 六月二十六日 中國大陸	Registered and paid-in capital of RMB20,000,000 註冊及實繳資本 人民幣20,000,000元	100	-	100	Trading of solar cells and solar modules 買賣太陽能電池及太陽能組件	Limited liability company 有限責任公司
Jinzhou Yangguang Motech Renewable Energy Co., Ltd ("Motech") 錦州陽光茂迪新能源 有限公司(「茂迪」)	The PRC 26 October 2015, Mainland China 中國 二零一五年 十月二十六日 中國大陸	Registered and paid-in capital of RMB64,040,000 註冊及實繳資本 人民幣64,040,000元	100	-	100	Manufacture of monocrystalline ingots 製造單晶硅棒	Limited liability company 有限責任公司

財務報表附註

31 December 2020 於二零二零年十二月三十一日 (Expressed in Renminbi unless otherwise indicated) (除另有註明者外,以人民幣列值)

1. Corporate and group information (continued) 1. 公司及集團資料(續)

Information about subsidiaries (continued)

	Proportion of ownership intere 所有權權益比例						
Name of company	Place and date of incorporation/ establishment and place of operation 註冊成立/成立地點及日期	Authorised/ registered/ paid-in/ issued capital 法定/註冊/	Group's effective interest 本集團的	Held by the Company 由本公司	Held by a subsidiary 由一間 附屬	Principal activities	Legal form
公司名稱	及經營地點	實繳/已發行資本	實際權益	 持有 %	公司持有 %	主要業務	法定形式
Jinzhou Chuanghui New Energy Co. Ltd. ("Chuanghui") 錦州創惠新能源 有限公司(「創惠」)	The PRC 17 December 2010, Mainland China 中國 二零一零年 十二月十七日 中國大陸	Registered and paid-in capital of RMB200,000,000 註冊及實繳資本 人民幣200,000,000元	100	-	100	Manufacture of photovoltaic modules 製造光伏組件	Limited liability company 有限責任公司
Jinzhou Yiyang New Energy Co., Ltd. ("Jinzhou Yiyang") 錦州億陽新能源有限 公司([錦州億陽])	The PRC 19 January 2017, Mainland China 中國 二零一七年 一月十九日 中國大陸	Registered and paid-in capital of RMB25,000,000 註冊及實繳資本 人民幣25,000,000元	100	-	100	Manufacture and trading of monocrystalline ingots/wafers 製造及買賣單晶硅棒/硅片	Limited liability company 有限責任公司
Qujing Yangguang Energy Silicon Materials Co., Ltd. ("Qujing Yangguang") 曲靖陽光能源硅材料 有限公司 (「曲靖陽光」)	The PRC 29 August 2017, Mainland China 中國 二零一七年 八月二十九日 中國大陸	Registered and paid-in capital of RMB105,000,000 註冊及實繳資本 人民幣105,000,000元	70	-	70	Manufacture and trading of monocrystalline ingots/wafers 製造及買賣單晶硅棒/硅片	Limited liability company 有限責任公司
Liaoning Zhongdianke Semiconductor Material Co., Ltd. ("Liaoning Semiconductor") 遼寧中電科半導體 有限公司 (「遼寧半導體」)	The PRC 26 September 2018, Mainland China 中國 二零一八年 九月六日 中國大陸	Registered capital of RMB36,000,000 and paid-in capital of RMB8,710,000 註冊資本 人民幣36,000,000元及 實繳資本 人民幣8,710,000元	55	-	55	Manufacture and trading of electronic semiconductor materials 製造及買賣電子半導體物料	Limited liability company 有限責任公司
Jiangsu Yueyang Photovoltaic Technology Co., Ltd.* ("Jiangsu Yueyang") 江蘇悦陽光伏科技有限 公司* (江蘇悦陽)	The PRC 16 July 2019, Mainland China 中國 二零一九年 七月十六日 中國大陸	Registered and paid-in capital of RMB118,000,000 註冊及實繳資本 人民幣118,000,000元	28	-	28	Manufacture of photovoltaic modules 製造光伏組件	Limited liability company 有限責任公司

財務報表附註

31 December 2020 於二零二零年十二月三十一日 (Expressed in Renminbi unless otherwise indicated) (除另有註明者外,以人民幣列值)

1. Corporate and group information (continued)

Information about subsidiaries (continued)

* Jiangsu Yueyang is a non-wholly-owned subsidiary and is accounted for as a subsidiary of the Group even though the Group has only a 28% equity interest in this company based on acting-in-concert agreement signed with other investors explained in note 36 to the financial statements.

The above table lists the subsidiaries of the Company which, in the opinion of the directors, principally affected the results for the year or formed a substantial portion of the net assets of the Group. To give details of other subsidiaries would, in the opinion of the directors, result in particulars of excessive length.

2.1Basis of preparation

These financial statements have been prepared in accordance with Hong Kong Financial Reporting Standards ("HKFRSs") (which include all Hong Kong Financial Reporting Standards, Hong Kong Accounting Standards ("HKASs") and Interpretations) issued by the Hong Kong Institute of Certified Public Accountants ("HKICPA"), accounting principles generally accepted in Hong Kong and the disclosure requirements of the Hong Kong Companies Ordinance. They have been prepared under the historical cost convention except for equity investment which have been measured at fair value. These financial statements are presented in Renminbi ("RMB") and all values are rounded to the nearest thousand except when otherwise indicated.

As at 31 December 2020, the Group's current liabilities exceeded its current assets by RMB963,767,000. The liquidity of the Group is primarily depending on its ability to maintain adequate cash flows from operations, to renew its short-term bank loans and to obtain adequate external financing to support its working capital and meet its obligations and commitments when they become due.

1. 公司及集團資料(續)

有關附屬公司的資料(續)

* 江蘇悅陽為非全資附屬公司,集團雖然只擁有 該公司28%的股權,但根據財務報表註釋36中 集團與其他投資者簽訂的一致行動人協議,江 蘇悅陽被納入為集團的附屬公司。

上表為據董事認為主要影響年內業績或構成 本集團大部分淨資產的本公司附屬公司。董 事認為,如要詳列其他附屬公司的資料,會導 致篇幅過份冗長。

2.1編製基準

該等財務報表乃根據香港會計師公會(「香港會計師公會」)頒佈之香港財務報告準則(「香港財務報告準則」,包括所有香港財務報告準則、香港會計準則」)及香港公司條例披露之一。 釋)、香港公認會計原則及香港公司條例披露要求予以編製。除以公允價值計量的股權投資外,彼等乃根據歷史成本慣例編製。該等財務報表以人民幣(「人民幣」)列賬,除另有指明外,所有數值已調整至最接近千份位。

於二零二零年十二月三十一日,本集團的流動負債超逾其流動資產人民幣963,767,000元。本集團流動資金主要依靠其於經營中維持足夠營運現金流量、重續其短期銀行貸款及取得適合外部融資以支持其營運資金及於到期時履行其責任及承擔的能力。

財務報表附註

31 December 2020 於二零二零年十二月三十一日 (Expressed in Renminbi unless otherwise indicated) (除另有註明者外,以人民幣列值)

2.1Basis of preparation (continued)

The Group has carried out a review of its cash flow forecast for the twelve months ending 31 December 2021. Based on such forecast, the directors believe that adequate sources of liquidity exist to fund the Group's working capital and capital expenditure requirements, and to meet its short term debt obligations and other liabilities and commitments as they become due in the twelve months ending 31 December 2021. In preparing the cash flow forecast, management has considered historical cash requirements of the Group, as well as other key factors, including anticipated sales in the twelve months ending 31 December 2021 and unutilised banking facilities as at 31 December 2020 from the Group's major banks with an amount of RMB1,765,800,000 which will expire on 31 December 2023.

Based on the above factors, the directors are confident that the Group will have sufficient funding to enable the Group to operate as a going concern and meet its financial obligations as and when they fall due for at least 12 months from the reporting date. Accordingly, the financial statements have been prepared on a going concern basis.

Basis of consolidation

The consolidated financial statements include the financial statements of the Company and its subsidiaries (collectively referred to as the "Group") for the year ended 31 December 2020. A subsidiary is an entity (including a structured entity), directly or indirectly, controlled by the Company. Control is achieved when the Group is exposed, or has rights, to variable returns from its involvement with the investee and has the ability to affect those returns through its power over the investee (i.e., existing rights that give the Group the current ability to direct the relevant activities of the investee).

When the Company has, directly or indirectly, less than a majority of the voting or similar rights of an investee, the Group considers all relevant facts and circumstances in assessing whether it has power over an investee, including:

- (a) the contractual arrangement with the other vote holders of the investee;
- (b) rights arising from other contractual arrangements; and
- (c) the Group's voting rights and potential voting rights.

2.1編製基準(續)

本集團已對其截至二零二一年十二月三十一 日止十二個月的現金流量預測進行審閱。按 照該預測,董事認為有足夠流動資金資源可 撥付本集團的營運資金及資本開支需求及於 截至二零二一年十二月三十一日止十二個月 到期時履行其短期債務責任及其他負債與承 擔。就編製現金流量預測而言,管理層已考慮 本集團過往現金需求及其他主要因素,包括 截至二零二一年十二月三十一日止十二個月 的預計銷售、於二零二零年十二月三十一日 從本集團主要銀行獲得的未動用銀行融資人 民幣1.765.800.000元 (將於二零二三年十二月 三十一日到期)。

基於上文因素,董事有信心,本集團將擁有充 裕資金,以讓其能持續經營,並滿足本集團於 報告日期起最少十二個月的財務責任。因此, 財務報表乃按持續經營基準編製。

綜合賬目之基準

綜合財務報表包括本公司及其附屬公司(統稱 「本集團」) 截至二零二零年十二月三十一日止 年度之財務報表。附屬公司為本公司直接或 間接控制的實體(包括結構性實體)。當本集 團對參與投資對象業務的浮動回報承擔風險 或享有權利以及能透過對投資對象的權力(如 本集團獲賦予現有能力以主導投資對象相關 活動的既存權利)影響該等回報時,即取得控 制權。

倘本公司直接或間接擁有少於投資對象大多 數投票或類似權利的權利,則本集團於評估 其是否擁有對投資對象的權力時會考慮一切 相關事實及情況,包括:

- (a) 與投資對象的其他投票權持有人的合約 安排;
- (b) 其他合約安排所產生的權利;及
- (c) 本集團的投票權及潛在投票權。

財務報表附註

31 December 2020 於二零二零年十二月三十一日 (Expressed in Renminbi unless otherwise indicated) (除另有註明者外,以人民幣列值)

2.1Basis of preparation (continued)

Basis of consolidation (continued)

The financial statements of the subsidiaries are prepared for the same reporting period as the Company, using consistent accounting policies. The results of subsidiaries are consolidated from the date on which the Group obtains control, and continue to be consolidated until the date that such control ceases.

Profit or loss and each component of other comprehensive income are attributed to the owners of the parent of the Group and to the non-controlling interests, even if this results in the non-controlling interests having a deficit balance. All intra-group assets and liabilities, equity, income, expenses and cash flows relating to transactions between members of the Group are eliminated in full on consolidation.

The Group reassesses whether or not it controls an investee if facts and circumstances indicate that there are changes to one or more of the three elements of control described above. A change in the ownership interest of a subsidiary, without a loss of control, is accounted for as an equity transaction.

If the Group loses control over a subsidiary, it derecognises (i) the assets (including goodwill) and liabilities of the subsidiary; (ii) the carrying amount of any non-controlling interest; and (iii) the cumulative translation differences recorded in equity; and recognises (i) the fair value of the consideration received; (ii) the fair value of any investment retained; and (iii) any resulting surplus of deficit in profit or loss. The Group's share of components previously recognised in other comprehensive income is reclassified to profit or loss or retained profits, as appropriate, on the same basis as would be required if the Group had directly disposed of the related assets or liabilities.

2.1編製基準(續)

綜合賬目之基準(續)

附屬公司之財務報表使用與本公司一致之會 計政策按同一報告期間編製。附屬公司之業 績由本集團取得控制權當日起計入綜合賬目, 並持續計入綜合賬目至該控制權終止當日為 止。

損益及其他全面收入之各個組成部份歸屬於本集團母公司之擁有人及非控股權益,即使此舉會導致非控股權益有虧絀結餘。所有有關本集團各成員公司間之交易及集團內部公司間資產及負債、權益、收入、開支及現金流量會於綜合計算時全數抵銷。

倘事實及情況顯示下文附屬公司會計政策所 述三項控制因素之一項或多項出現變化,本 集團會重新評估其是否控制被投資方。並無 失去控制權之附屬公司擁有權權益變動以權 益交易入賬。

倘本集團失去附屬公司之控制權,則會終止確認(i)該附屬公司之資產(包括商譽)及負債;(ii)任何非控股權益之賬面值;及(iii)計入權益之累計匯兑差額;並確認(i)已收取代價之公平值;(ii)任何保留投資之公平值;及(iii)所至生並於損益確認之任何盈餘或虧絀。先前已於其他全面收入確認之本集團應佔組成部分對至損益或保留利潤(如適用),基準與本集團直接出售相關資產或負債所需使用之基準相同。

財務報表附註

31 December 2020 於二零二零年十二月三十一日 (Expressed in Renminbi unless otherwise indicated) (除另有註明者外,以人民幣列值)

2.2Changes in accounting policies and disclosures

The Group has adopted the *Conceptual Framework for Financial Reporting 2018* and the following revised HKFRSs for the first time for the current year's financial statements.

Amendments to HKFRS 3 Definition of a Business

Amendments to HKFRS 9, Interest Rate Benchmark
HKAS 39 and HKFRS 7 Reform

Amendment to HKFRS 16 Covid-19-Related Rent

Concessions (early adopted)

Amendments to HKAS 1 Definition of Material and HKAS 8

The nature and the impact of the Conceptual Framework for Financial Reporting 2018 and the revised HKFRSs are described below:

(a) Conceptual Framework for Financial Reporting 2018 (the "Conceptual Framework") sets out a comprehensive set of concepts for financial reporting and standard setting, and provides guidance for preparers of financial statements in developing consistent accounting policies and assistance to all parties to understand and interpret the standards. The Conceptual Framework includes new chapters on measurement and reporting financial performance, new guidance on the derecognition of assets and liabilities, and updated definitions and recognition criteria for assets and liabilities. It also clarifies the roles of stewardship, prudence and measurement uncertainty in financial reporting. The Conceptual Framework is not a standard, and none of the concepts contained therein override the concepts or requirements in any standard. The Conceptual Framework did not have any significant impact on the financial position and performance of the Group.

2.2會計政策變動及披露

本集團於本年度的財務報表中首次採用二零 一八年度財務報告的概念框架及下列經修訂 香港財務報告準則。

香港財務報告準則 *業務的定義*

第3號修訂本

香港財務報告準則 利率基準改革

第9號、香港會計 準則第39號及 香港財務報告準則 第7號修訂本

香港財務報告準則 第16號修訂本 新型冠狀病毒 相關租金寬免 (提早採納)

重大的定義

香港會計準則第1號及 香港會計準則第8號 修訂本

二零一八年度財務報告的概念框架及經修訂

香港財務報告準則的性質及影響載於下文:

財務報表附註

31 December 2020 於二零二零年十二月三十一日 (Expressed in Renminbi unless otherwise indicated) (除另有註明者外,以人民幣列值)

2.2Changes in accounting policies and disclosures (continued)

- (b) Amendments to HKFRS 3 clarify and provide additional quidance on the definition of a business. The amendments clarify that for an integrated set of activities and assets to be considered a business, it must include, at a minimum, an input and a substantive process that together significantly contribute to the ability to create output. A business can exist without including all of the inputs and processes needed to create outputs. The amendments remove the assessment of whether market participants are capable of acquiring the business and continue to produce outputs. Instead, the focus is on whether acquired inputs and acquired substantive processes together significantly contribute to the ability to create outputs. The amendments have also narrowed the definition of outputs to focus on goods or services provided to customers, investment income or other income from ordinary activities. Furthermore, the amendments provide guidance to assess whether an acquired process is substantive and introduce an optional fair value concentration test to permit a simplified assessment of whether an acquired set of activities and assets is not a business. The Group has applied the amendments prospectively to transactions or other events that occurred on or after 1 January 2020. The amendments did not have any impact on the financial position and performance of the Group.
- (c) Amendments to HKFRS 9, HKAS 39 and HKFRS 7 address issues affecting financial reporting in the period before the replacement of an existing interest rate benchmark with an alternative risk-free rate ("RFR"). The amendments provide temporary reliefs which enable hedge accounting to continue during the period of uncertainty before the introduction of the alternative RFR. In addition, the amendments require companies to provide additional information to investors about their hedging relationships which are directly affected by these uncertainties. The amendments did not have any impact on the financial position and performance of the Group as the Group does not have any interest rate hedging relationships.

2.2會計政策變動及披露(續)

- (b) 香港財務報告準則第3號修訂本澄清及就 業務的定義引入額外指引。該等修訂本 澄清,就將被視為一項業務的一組活動 和資產而言,其須至少包括一項輸入及 一個共同對創造輸出的能力作出重大貢 獻的實際過程。一項業務的存在要素無 須包括創造輸出所需的所有輸入及過程。 該等修訂本移除了市場參與者是否能夠 收購業務及繼續生產輸出的評估。相反, 重點在於所收購輸入及所收購實際過程 是否共同對創造輸出的能力作出重大貢 獻。該等修訂本亦將輸出的定義縮小至 專注於向客戶提供的商品或服務,投資 收入或日常活動的其他收入。此外,該等 修訂本為評估一項已收購過程是否屬實 際提供指引,並引入備用公允值集中測 試,以允許對一項已收購一組活動及資 產是否並非一項業務進行簡化評估。本 集團已就於二零二零年一月一日或之後 發生的交易或其他事件提前應用該等修 訂本。該等修訂本對本集團的財務狀況 及表現並無任何影響。
- (c) 香港財務報告準則第9號、香港會計準則 第39號及香港財務報告準則第7號修訂本 旨在解決以替代無風險利率(「替代無風險利率」)取代現有利率基準之前期間 響財務申報的問題。該等修訂本提明問 響財務申報的問題。該等修訂本提明明 在引入替代無風險利率前的暫時性期 內繼續進行對沖會計處理的暫時性補內 證績進行對沖會計處理的暫時性補內 資者提供有關直接受該等不確定因素影 響的對沖關係的額外資料。由於本 響的對沖關係的額外資料。由於訂響 並無任何利率對沖關係,該等修訂響。 本集團的財務狀況及表現並無任何影響。

財務報表附註

31 December 2020 於二零二零年十二月三十一日 (Expressed in Renminbi unless otherwise indicated) (除另有註明者外,以人民幣列值)

2.2 Changes in accounting policies and disclosures (continued)

(d) Amendment to HKFRS 16 provides a practical expedient for lessees to elect not to apply lease modification accounting for rent concessions arising as a direct consequence of the covid-19 pandemic. The practical expedient applies only to rent concessions occurring as a direct consequence of the pandemic and only if (i) the change in lease payments results in revised consideration for the lease that is substantially the same as, or less than, the consideration for the lease immediately preceding the change; (ii) any reduction in lease payments affects only payments originally due on or before 30 June 2021; and (iii) there is no substantive change to other terms and conditions of the lease. The amendment is effective for annual periods beginning on or after 1 June 2020 with earlier application permitted and shall be applied retrospectively.

During the year ended 31 December 2020, certain monthly lease payments for the leases of the Group's plant and machinery have been reduced or waived by the lessors upon reducing the scale of production as a result of the pandemic and there are no other changes to the terms of the leases. The Group has early adopted the amendment on 1 January 2020 and elected not to apply lease modification accounting for all rent concessions granted by the lessors as a result of the pandemic during the year ended 31 December 2020.

(e) Amendments to HKAS 1 and HKAS 8 provide a new definition of material. The new definition states that information is material if omitting, misstating or obscuring it could reasonably be expected to influence decisions that the primary users of general purpose financial statements make on the basis of those financial statements. The amendments clarify that materiality will depend on the nature or magnitude of information, or both. The amendments did not have any significant impact on the financial position and performance of the Group.

2.2 會計政策變動及披露(續)

(d) 香港財務報告準則第16號修訂本為承租 人提供一個實際可行的權宜方法以選擇 就新型冠狀病毒疫情的直接後果產生的 租金寬免不應用租賃修改會計處理。該 實際可行權宜方法僅適用於疫情直接後 果產生的租金克免,且僅當(i)租賃付款的 變動使租賃代價有所修改,而經修改的 代價與緊接變動前租賃代價大致相同, 或少於緊接變動前租賃代價;(ji)租賃付 款的任何減幅僅影響原到期日為二零二一 年六月三十日或之前的付款;及(iii)租賃 的其他條款及條件並無實質變動。該修 訂於二零二零年六月一日或之後開始的 年度期間有效,允許提早應用,並將追溯 應用。

於截至二零二零年十二月三十一日止年 度,由於疫情導致出租人減少或豁免本 集團若干廠房及設備的租賃的每月租賃 款項,且租賃條款並無其他變動。本集團 已於二零二零年一月一日提早採納該修 訂本, 並選擇不對截至二零二零年十二 月三十一日止年度由於新型冠狀病毒疫 情而出租人給予的所有租金減免進行租 賃修改會計處理。

(e) 香港會計準則第1號及香港會計準則第8 號修訂本提供了新的重大的定義。新定 義訂明,倘資料遺漏,失實或模糊不清而 可能合理預期影響一般用途財務報表的 主要使用者基於該等財務報表作出的決 定,則資料屬重大。該等修訂本澄清,重 大將視平資料的性質或量級而定,或兩 者兼而有之。該等修訂本對本集團的財 務狀況及表現並無任何重大影響。

財務報表附註

31 December 2020 於二零二零年十二月三十一日 (Expressed in Renminbi unless otherwise indicated) (除另有註明者外,以人民幣列值)

2.3Issued but not yet effective Hong Kong financial reporting standards

The Group has not applied the following new and revised HKFRSs, that have been issued but are not yet effective, in these financial statements.

Amendments to HKFRS 3 Amendments to HKFRS 9, HKAS 39, HKFRS 7, HKFRS 4 and HKFRS 16 Reference to the Conceptual Framework² Interest Rate Benchmark Reform — Phase 2¹

Amendments to
HKFRS 10 and
HKAS 28 (2011)
HKFRS 17
Amendments to
HKFRS 17
Amendments to
HKAS 1
Amendments to
HKAS 1
Amendments to
HKAS 37
Annual Improvements
to HKFRS 2018-

2020

Sale or Contribution of Assets between an Investor and its Associate or Joint Venture⁴ Insurance Contracts³ Insurance Contracts^{3, 6}

Classification of Liabilities as
Current or Non-current^{3, 5}
Property, Plant and Equipment:
Proceeds before Intended Use²
Onerous Contracts — Cost of
Fulfilling a Contract²
Amendments to HKFRS 1, HKFRS
9, Illustrative Examples
accompanying HKFRS 16, and
HKAS 41²

¹ Effective for annual periods beginning on or after 1 January 2021

- ² Effective for annual periods beginning on or after 1 January 2022
- ³ Effective for annual periods beginning on or after 1 January 2023
- No mandatory effective date yet determined but available for adoption
- As a consequence of the amendments to HKAS 1, Hong Kong Interpretation 5 Presentation of Financial Statements Classification by the Borrower of a Term Loan that Contains a Repayment on Demand Clause was revised in October 2020 to align the corresponding wording with no change in conclusion
- As a consequence of the amendments to HKFRS 17 issued in October 2020, HKFRS 4 was amended to extend the temporary exemption that permits insurers to apply HKAS 39 rather than HKFRS 9 for annual periods beginning before 1 January 2023

2.3已頒佈但尚未生效之香港財務報告準則

本集團並未於財務報表應用下列已頒佈但尚 未生效的新訂及經修訂香港財務報告準則:

香港財務報告準則第3號 的修訂 有關概念框架之提述2

香港財務報告準則第9號、 香港會計準則第39號、 香港財務報告準則 第7號、香港財務報告準 則第4號及香港財務報告 準則第16號的修訂

利率基準改革 一 第二階段¹

香港財務報告準則第10號 及香港會計準則第28號 (二零一一年)的修訂 香港財務報告準則第17號

香港財務報告準則第17號 香港財務報告準則第17號 的修訂

香港會計準則第1號的 修訂

香港會計準則第16號的 修訂

香港會計準則第37號的 修訂

香港財務報告準則 二零一八年至 二零二零年之年度改進 投資者與其聯營公司或合資 公司之間的資產出售或 注資⁴

保險合約³ 保險合約^{3,6}

將負債分類為流動或 非流動^{3,5}

物業、廠房及設備 — 作擬 定用途前之所得款項 有償合約 — 履行合約的 成本²

香港財務報告準則第1號、 香港財務報告準則 第9號、香港財務報告 準則第16號相應闡釋 範例及香港會計準則 第41號的修訂²

- 1 於二零二一年一月一日或之後開始之年度期間 牛效
- ² 於二零二二年一月一日或之後開始之年度期間 生物
- 3 於二零二三年一月一日或之後開始之年度期間
- 4 尚未釐定強制生效日期但可供採納
- 5 由於香港會計準則第1號修訂,香港詮釋第5號 財務報表的呈報 — 借款人對載有按要求償還 條款的定期貸款的分類已於二零二零年十月進 行修訂,以使相應措詞保持一致而結論不變
- 6 由於於二零二零年十月頒佈的香港財務報告準則第17號修訂,香港財務報告準則第4號獲修訂以擴大暫時豁免,允許保險公司於二零二三年一月一日之前開始的年度期間應用香港會計準則第39號而非香港財務報告準則第9號

財務報表附註

31 December 2020 於二零二零年十二月三十一日 (Expressed in Renminbi unless otherwise indicated) (除另有註明者外,以人民幣列值)

2.3Issued but not yet effective Hong Kong financial reporting standards (continued)

Further information about those HKFRSs that are expected to be applicable to the Group is described below.

Amendments to HKFRS 3 are intended to replace a reference to the previous Framework for the Preparation and Presentation of Financial Statements with a reference to the Conceptual Framework for Financial Reporting issued in June 2018 without significantly changing its requirements. The amendments also add to HKFRS 3 an exception to its recognition principle for an entity to refer to the Conceptual Framework to determine what constitutes an asset or a liability. The exception specifies that, for liabilities and contingent liabilities that would be within the scope of HKAS 37 or HK(IFRIC)-Int 21 if they were incurred separately rather than assumed in a business combination, an entity applying HKFRS 3 should refer to HKAS 37 or HK(IFRIC)-Int 21 respectively instead of the Conceptual Framework. Furthermore, the amendments clarify that contingent assets do not qualify for recognition at the acquisition date. The Group expects to adopt the amendments prospectively from 1 January 2022. Since the amendments apply prospectively to business combinations for which the acquisition date is on or after the date of first application, the Group will not be affected by these amendments on the date of transition.

2.3已頒佈但尚未生效之香港財務報告準則(續)

有關預期可供本集團採納的該等香港財務報 告準則的進一步資料於下文説明。

港財務報告準則第3號的修訂旨在以二零一八 年六月頒佈的財務報告概念框架之提述取代 先前財務報表編製及呈列框架之提述,而毋 須大幅更改其規定。該等修訂亦對香港財務 報告準則第3號有關實體參考概念框架以釐定 資產或負債之構成之確認原則加入一項例外 情況。該例外情況規定,對於屬香港會計準則 第37號或香港(國際財務報告詮釋委員會)— 詮釋第21號範圍內的負債及或然負債而言, 倘該等負債屬單獨產生而非於業務合併中產 生,則應用香港財務報告準則第3號的實體應 分別參考香港會計準則第37號或香港(國際財 框架。此外,該等修訂澄清或然資產於收購日 期不符合確認條件。本集團預計自二零二二 年一月一日起前瞻性採納該等修訂。由於該 等修訂前瞻性應用於收購日期為首次應用日 期或之後的業務合併,因此本集團於過渡日 期將不會受該等修訂的影響。

財務報表附註

31 December 2020 於二零二零年十二月三十一日 (Expressed in Renminbi unless otherwise indicated) (除另有註明者外,以人民幣列值)

2.3Issued but not yet effective Hong Kong financial reporting standards (continued)

Amendments to HKFRS 9, HKAS 39, HKFRS 7, HKFRS 4 and HKFRS 16 address issues not dealt with in the previous amendments which affect financial reporting when an existing interest rate benchmark is replaced with an alternative RFR. The Phase 2 amendments provide a practical expedient to allow the effective interest rate to be updated without adjusting the carrying amount when accounting for changes in the basis for determining the contractual cash flows of financial assets and liabilities, if the change is a direct consequence of the interest rate benchmark reform and the new basis for determining the contractual cash flows is economically equivalent to the previous basis immediately preceding the change. In addition, the amendments permit changes required by the interest rate benchmark reform to be made to hedge designations and hedge documentation without the hedging relationship being discontinued. Any gains or losses that could arise on transition are dealt with through the normal requirements of HKFRS 9 to measure and recognise hedge ineffectiveness. The amendments also provide a temporary relief to entities from having to meet the separately identifiable requirement when an RFR is designated as a risk component. The relief allows an entity, upon designation of the hedge, to assume that the separately identifiable requirement is met, provided the entity reasonably expects the RFR risk component to become separately identifiable within the next 24 months. Furthermore, the amendments require an entity to disclose additional information to enable users of financial statements to understand the effect of interest rate benchmark reform on an entity's financial instruments and risk management strategy. The amendments are effective for annual periods beginning on or after 1 January 2021 and shall be applied retrospectively, but entities are not required to restate the comparative information. The amendments are not expected to have any significant impact on the Group's financial statements.

2.3已頒佈但尚未生效之香港財務報 告準則(續)

香港財務報告準則第9號、香港會計準則第39 號、香港財務報告準則第7號、香港財務報告 準則第4號及香港財務報告準則第16號的修訂 解決先前修訂中現有利率基準被另類無風險 利率代替時未處理但影響財務報告之問題。 第二階段之修訂提供一項實際可行權宜方法, 允許對釐定金融資產及負債之合約現金流量 之基準變動進行會計處理時更新實際利率而 無需調整賬面值,前提是有關變動為利率基 準改革之直接後果且釐定合約現金流量的新 基準於經濟上等同於緊接變動前的先前基準。 此外,該等修訂允許就對沖指定項目及對沖 文件作出利率基準改革所要求的變動,而不 會終止對沖關係。過渡期間可能產生的任何 收益或虧損均通過香港財務報告準則第9號的 正常規定進行處理,以衡量及確認對沖無效 性。該等修訂亦為實體提供暫時寬免,於無風 險利率被指定為風險成份時毋須滿足可單獨 識別之規定。該寬免允許實體於指定對沖後 假定已滿足可單獨識別之規定,惟實體須合 理預期無風險利率風險成份於未來24個月內 將可單獨識別。此外,該等修訂要求實體須披 露額外資料,以使財務報表的使用者能夠瞭 解利率基準改革對實體的金融工具及風險管 理策略的影響。該等修訂於二零二一年一月 一日或之後開始的年度期間生效,並應追溯 應用,但實體毋須重列比較資料。預期該等修 訂不會對本集團的財務報表造成重大影響。

財務報表附註

31 December 2020 於二零二零年十二月三十一日 (Expressed in Renminbi unless otherwise indicated) (除另有註明者外,以人民幣列值)

2.3Issued but not yet effective Hong Kong financial reporting standards (continued)

Amendments to HKFRS 10 and HKAS 28 (2011) address an inconsistency between the requirements in HKFRS 10 and in HKAS 28 (2011) in dealing with the sale or contribution of assets between an investor and its associate or joint venture. The amendments require a full recognition of a gain or loss when the sale or contribution of assets between an investor and its associate or joint venture constitutes a business. For a transaction involving assets that do not constitute a business, a gain or loss resulting from the transaction is recognised in the investor's profit or loss only to the extent of the unrelated investor's interest in that associate or joint venture. The amendments are to be applied prospectively. The previous mandatory effective date of amendments to HKFRS 10 and HKAS 28 (2011) was removed by the HKICPA in January 2016 and a new mandatory effective date will be determined after the completion of a broader review of accounting for associates and joint ventures. However, the amendments are available for adoption now.

Amendments to HKAS 1 clarify the requirements for classifying liabilities as current or non-current. The amendments specify that if an entity's right to defer settlement of a liability is subject to the entity complying with specified conditions, the entity has a right to defer settlement of the liability at the end of the reporting period if it complies with those conditions at that date. Classification of a liability is unaffected by the likelihood that the entity will exercise its right to defer settlement of the liability. The amendments also clarify the situations that are considered a settlement of a liability. The amendments are effective for annual periods beginning on or after 1 January 2023 and shall be applied retrospectively. Earlier application is permitted. The amendments are not expected to have any significant impact on the Group's financial statements.

2.3已頒佈但尚未生效之香港財務報告準則(續)

香港財務報告準則第10號及香港會計準則第 28號(二零一一年)的修訂解決香港財務報告 準則第10號及香港會計準則第28號(二零一一 年)的規定於處理投資者與其聯營公司或合營 企業之間的資產出售或注資時的不一致性。 該等修訂規定投資者與其聯營公司或合營企 業之間的資產出售或注資構成一項業務時, 須全數確認盈虧。至於涉及不構成業務的資 產的交易,交易產生的盈虧於投資者的損益 確認,惟僅以非關連投資者於該聯營公司或 合營企業的權益為限。該等修訂將於日後應 用。香港會計師公會已於二零一六年一月撤 銷香港財務報告準則第10號及香港會計準則 第28號(二零一一年)的修訂的先前強制性生 效日期,而新強制性生效日期將於完成對聯 營公司及合營企業的更多會計審閱後釐定。 然而,該等修訂現時可供採納。

香港會計準則第1號的修訂澄清將負債分類為 流動或非流動的規定。該等修訂指明,倘實體 延遲償還負債的權利受限於該實體須符合當日之有關條件, 有權於報告期末延遲償還負債。負債的可 有權於報告期末延遲償還負債的可負債 不受該實體行使權利延遲償還負債的可 負債。該等修訂於二零二三年一月一日 後開始的年度期間生效,並應追溯應用。允許 提早應用。該等修訂預期不會對本集團的財 務報表產生任何重大影響。

財務報表附註

31 December 2020 於二零二零年十二月三十一日 (Expressed in Renminbi unless otherwise indicated) (除另有註明者外,以人民幣列值)

2.3Issued but not yet effective Hong Kong financial reporting standards (continued)

Amendments to HKAS 16 prohibit an entity from deducting from the cost of an item of property, plant and equipment any proceeds from selling items produced while bringing that asset to the location and condition necessary for it to be capable of operating in the manner intended by management. Instead, an entity recognises the proceeds from selling any such items, and the cost of those items, in profit or loss. The amendments are effective for annual periods beginning on or after 1 January 2022 and shall be applied retrospectively only to items of property, plant and equipment made available for use on or after the beginning of the earliest period presented in the financial statements in which the entity first applies the amendments. Earlier application is permitted. The amendments are not expected to have any significant impact on the Group's financial statements.

Amendments to HKAS 37 clarify that for the purpose of assessing whether a contract is onerous under HKAS 37, the cost of fulfilling the contract comprises the costs that relate directly to the contract. Costs that relate directly to a contract include both the incremental costs of fulfilling that contract (e.g., direct labour and materials) and an allocation of other costs that relate directly to fulfilling that contract (e.g., an allocation of the depreciation charge for an item of property, plant and equipment used in fulfilling the contract as well as contract management and supervision costs). General and administrative costs do not relate directly to a contract and are excluded unless they are explicitly chargeable to the counterparty under the contract. The amendments are effective for annual periods beginning on or after 1 January 2022 and shall be applied to contracts for which an entity has not yet fulfilled all its obligations at the beginning of the annual reporting period in which it first applies the amendments. Earlier application is permitted. Any cumulative effect of initially applying the amendments shall be recognised as an adjustment to the opening equity at the date of initial application without restating the comparative information. The amendments are not expected to have any significant impact on the Group's financial statements.

2.3已頒佈但尚未生效之香港財務報 告準則(續)

香港會計準則第37號的修訂澄清,就根據香 港會計準則第37號評估合約是否屬虧損性而 言,履行合約的成本包括與合約直接相關的 成本。與合約直接相關的成本包括履行該合 約的增量成本(例如直接勞工及材料)及與履 行合約直接相關的其他成本分配(例如分配履 行合約所用物業、廠房及設備項目的折舊費 用以及合約管理及監管成本)。一般及行政成 本與合約並無直接關連,除非根據合約明確 向對手方收取,否則不包括在內。該等修訂於 二零二二年一月一日或之後開始的年度期間 生效,並將應用於實體於其首次應用該等修 訂的年度報告期間開始尚未履行其所有責任 的合約。允許提早應用。初步應用該等修訂的 任何累計影響將確認為對首次應用日期之期 初權益的調整,而毋須重列比較資料。該等修 訂預期不會對本集團的財務報表產生任何重 大影響。

財務報表附註

31 December 2020 於二零二零年十二月三十一日 (Expressed in Renminbi unless otherwise indicated) (除另有註明者外,以人民幣列值)

2.3Issued but not yet effective Hong Kong financial reporting standards (continued)

Annual Improvements to HKFRSs 2018–2020 sets out amendments to HKFRS 1, HKFRS 9, Illustrative Examples accompanying HKFRS 16, and HKAS 41. Details of the amendments that are expected to be applicable to the Group are as follows:

- HKFRS 9 Financial Instruments: clarifies the fees that an entity includes when assessing whether the terms of a new or modified financial liability are substantially different from the terms of the original financial liability. These fees include only those paid or received between the borrower and the lender, including fees paid or received by either the borrower or lender on the other's behalf. An entity applies the amendment to financial liabilities that are modified or exchanged on or after the beginning of the annual reporting period in which the entity first applies the amendment. The amendment is effective for annual periods beginning on or after 1 January 2022. Earlier application is permitted. The amendment is not expected to have a significant impact on the Group's financial statements.
- HKFRS 16 Leases: removes the illustration of payments from the lessor relating to leasehold improvements in Illustrative Example 13 accompanying HKFRS 16. This removes potential confusion regarding the treatment of lease incentives when applying HKFRS 16.

2.3已頒佈但尚未生效之香港財務報 告準則(續)

香港財務報告準則二零一八年至二零二零年週期之年度改進載列香港財務報告準則第1號、香港財務報告準則第9號、香港財務報告準則第16號隨附之説明性示例及香港會計準則第41號的修訂。預期將適用於本集團之該等修訂詳情如下:

- 香港財務報告準則第9號金融工具:澄清實體於評估一項新訂或經修節金融的資源與人工。 實體於評估一項新訂或經修節金融負債之條款時所計入之費用。該等費用僅款人與貸款人之間已付或已收之時期,其中包括借款人或實體對於此表另實體對於與之大數,與對於數學之一,對於經濟,對於經濟,對於經濟,對於經濟,對於經濟,對於經濟,對於數學,
- 香港財務報告準則第16號租賃:於香港財務報告準則第16號隨附之第13項説明性示例中移除出租人就租賃物業裝修作出之付款説明。此舉消除了應用香港財務報告準則第16號時對租賃優惠進行處理之潛在混淆。

財務報表附註

31 December 2020 於二零二零年十二月三十一日 (Expressed in Renminbi unless otherwise indicated) (除另有註明者外,以人民幣列值)

2.4Summary of significant accounting policies

Investments in associates and joint ventures

An associate is an entity in which the Group has a long term interest of generally not less than 20% of the equity voting rights and over which it is in a position to exercise significant influence. Significant influence is the power to participate in the financial and operating policy decisions of the investee, but is not control or joint control over those policies.

A joint venture is a type of joint arrangement whereby the parties that have joint control of the arrangement have rights to the net assets of the joint venture. Joint control is the contractually agreed sharing of control of an arrangement, which exists only when decisions about the relevant activities require the unanimous consent of the parties sharing control.

The Group's investments in associates and joint ventures are stated in the consolidated statement of financial position at the Group's share of net assets under the equity method of accounting, less any impairment losses. Adjustments are made to bring into line any dissimilar accounting policies that may exist. The Group's share of the post-acquisition results and other comprehensive income of associates and joint ventures is included in the consolidated statement of profit or loss and consolidated other comprehensive income, respectively. In addition, when there has been a change recognised directly in the equity of the associate or joint ventures, the Group recognises its share of any changes, when applicable, in the consolidated statement of changes in equity. Unrealised gains and losses resulting from transactions between the Group and its associates or joint ventures are eliminated to the extent of the Group's investments in the associates or joint ventures, except where unrealised losses provide evidence of an impairment of the assets transferred. Goodwill arising from the acquisition of associates or joint ventures is included as part of the Group's investments in associates or joint ventures.

2.4主要會計政策概要

於聯營公司及合營企業之投資

聯營公司是本集團擁有一般不少於20%股份投票權的長期權益,並可對其發揮重大影響力的實體。重大影響力指參與投資對象財務及營運決策之權力,但對政策並無控制權或共同控制權。

合營企業是一種共同安排,共同控制該安排 的各方有權擁有合營企業的淨資產。共同控 制是指按照合同約定分享對安排的控制權, 只有在相關活動的決定需要共享控制權的各 方的一致同意時才存在。

本集團於聯營公司及合營企業之投資乃根據 權益會計法計算本集團所佔資產淨值減去任 何減值虧損後在綜合財務狀況表上列賬。會 計政策如有任何相異之處,會作出調整以使 兩者一致。本集團所佔聯營公司及合營企業 的收購後業績及其他全面收入,分別計入綜 合損益及綜合其他全面收入表內。此外,倘聯 營公司及合營企業權益項內直接確認一項變 動,本集團於綜合權益變動表內確認任何有 關變動的所佔部分(如適用)。本集團與聯營 公司及合營企業進行交易所產生的未變現盈 虧乃按其於本集團於聯營公司及合營企業投 資之相關部份作抵消,惟未變現虧損證明已 轉讓資產出現減值情況則除外。因收購聯營 公司及合營企業產生之商譽計入本集團於聯 營公司及合營企業之投資。

財務報表附註

31 December 2020 於二零二零年十二月三十一日 (Expressed in Renminbi unless otherwise indicated) (除另有註明者外,以人民幣列值)

2.4Summary of significant accounting policies 2.4主要會計政策概要(續)

(continued)

Investments in associates and joint ventures (continued)

If an investment in an associate becomes an investment in a ioint venture or vice versa, the retained interest is not remeasured. Instead, the investment continues to be accounted for under the equity method. In all other cases, upon loss of significant influence over the associate or joint control over the joint venture, the Group measures and recognises any retained investment at its fair value. Any difference between the carrying amount of the associate or joint ventures upon loss of significant influence or joint control and the fair value of the retained investment and proceeds from disposal is recognised in profit or loss.

When an investment in an associate or a joint venture is classified as held for sale, it is accounted for in accordance with HKFRS 5 Non-current Assets Held for Sale and Discontinued Operations.

Business combinations and goodwill

Business combinations are accounted for using the acquisition method. The consideration transferred is measured at the acquisition date fair value which is the sum of the acquisition date fair values of assets transferred by the Group, liabilities assumed by the Group to the former owners of the acquiree and the equity interests issued by the Group in exchange for control of the acquiree. For each business combination, the Group elects whether to measure the non-controlling interests in the acquiree that are present ownership interests and entitle their holders to a proportionate share of net assets in the event of liquidation at fair value or at the proportionate share of the acquiree's identifiable net assets. All other components of noncontrolling interests are measured at fair value. Acquisitionrelated costs are expensed as incurred.

The Group determines that it has acquired a business when the acquired set of activities and assets includes an input and a substantive process that together significantly contribute to the ability to create outputs.

When the Group acquires a business, it assesses the financial assets and liabilities assumed for appropriate classification and designation in accordance with the contractual terms, economic circumstances and pertinent conditions as at the acquisition date. This includes the separation of embedded derivatives in host contracts of the acquiree.

If the business combination is achieved in stages, the previously held equity interest is remeasured at its acquisition date fair value and any resulting gain or loss is recognised in profit or loss.

於聯營公司及合營企業之投資(續)

倘若於聯營公司之投資變成於合營公司之投 資(反之亦然),則保留權益不予以重新計量。 相反,該投資繼續按權益法計算入賬。在其他 所有情況下, 於失去對聯營公司的重大影響 力或對合營公司的共同控制的情況下,本集 **專按其公平值計量及確認其任何剩餘投資。** 聯營公司或合資企業喪失重大影響力或共同 控制權的賬面值與剩餘投資及出售所得款項 的公平值之間的任何差額乃於損益賬內確認。

倘於聯營公司及合營企業之投資分類為持有 作銷售,則其根據香港財務報告準則第5號持 作銷售之非流動資產及已終止經營業務入賬。

業務合併及商譽

業務合併乃採用收購法入賬。所轉讓代價乃 按收購日期公平值計量,收購日期公平值為 本集團所轉讓資產之收購日期公平值、本集 團為被收購方前擁有人所承擔之負債及本集 團於交換被收購方之控制權而發行之股本權 益之總和。就各業務併購而言,本集團選擇是 否以公平值或被收購方可識別資產淨值的應 佔比例, 計量於被收購方的非控股權益, 即於 被收購方中賦予持有人在清盤時按比例分佔 資產淨值的現有所有權權益。非控股權益的 所有其他組成部分乃按公平值計量。收購相 關成本於產生時支銷。

當所購入的一系列活動和資產包括一項投入 和一項實質性流程,共同對創造產出的能力 作出重大貢獻時,本集團確定其已收購一項 業務。

本集團收購業務時根據按合同條款、收購日 期的經濟狀況及相關條件所作適當分類及指 定用途評估所接收財務資產及負債,其中包 括分離被收購方主合約中的嵌入式衍生工具。

倘業務合併分階段進行,則先前所持股本權 益按收購日期公平值重新計量,而就此所產 生的任何收益或虧損於損益確認。

財務報表附註

31 December 2020 於二零二零年十二月三十一日 (Expressed in Renminbi unless otherwise indicated) (除另有註明者外,以人民幣列值)

2.4Summary of significant accounting policies 2.4主要會計政策概要(續)

(continued)

Business combinations and goodwill (Continued)

Any contingent consideration to be transferred by the acquirer is recognised at fair value at the acquisition date. Contingent consideration classified as an asset or liability is measured at fair value with changes in fair value recognised in profit or loss. Contingent consideration that is classified as equity is not remeasured and subsequent settlement is accounted for within equity.

Goodwill is initially measured at cost, being the excess of the aggregate of the consideration transferred, the amount recognised for non-controlling interests and any fair value of the Group's previously held equity interests in the acquiree over the identifiable net assets acquired and liabilities assumed. If the sum of this consideration and other items is lower than the fair value of the net assets acquired, the difference is, after reassessment, recognised in profit or loss as a gain on bargain purchase.

After initial recognition, goodwill is measured at cost less any accumulated impairment losses. Goodwill is tested for impairment annually or more frequently if events or changes in circumstances indicate that the carrying value may be impaired. The Group performs its annual impairment test of goodwill as at 31 December. For the purpose of impairment testing, goodwill acquired in a business combination is, from the acquisition date, allocated to each of the Group's cash-generating units, or groups of cash-generating units, that are expected to benefit from the synergies of the combination, irrespective of whether other assets or liabilities of the Group are assigned to those units or groups of units.

Impairment is determined by assessing the recoverable amount of the cash-generating unit (group of cash-generating units) to which the goodwill relates. Where the recoverable amount of the cash-generating unit (group of cash-generating units) is less than the carrying amount, an impairment loss is recognised. An impairment loss recognised for goodwill is not reversed in a subsequent period.

Where goodwill has been allocated to a cash-generating unit (or group of cash-generating units) and part of the operation within that unit is disposed of, the goodwill associated with the operation disposed of is included in the carrying amount of the operation when determining the gain or loss on the disposal. Goodwill disposed of in these circumstances is measured based on the relative value of the operation disposed of and the portion of the cash-generating unit retained.

業務合併及商譽(續)

收購方將轉讓的任何或然代價按收購日期之 公平值確認。歸類為資產或負債的或然代價 按公平值計量,公平值的變動於損益確認。歸 類為權益之或然代價毋須重新計量,而其後 結算在權益中入賬。

商譽初始按成本計量,即所轉讓代價、已確認 非控股權益數額以及本集團先前所持被收購 方權益的任何公平值超出所收購可識別資產 淨值及所承擔負債之差額。倘該代價及其他 項目總和低於所收購資產淨值的公平值,則 差額經重新評估後於損益確認為議價購買收 益。

於初始確認後,商譽乃按成本減任何累計減 值虧損計量。每年對商譽進行減值測試,倘出 現任何事件或情況轉變而顯示賬面值可能減 值,則會更頻繁地測試。本集團於每年十二月 三十一日對商譽進行減值測試。就減值測試 而言,業務合併所得的商譽自收購當日起分 配至本集團的各個現金產生單位或各組現金 產生單位(預期會產生合併協同效益),而不 論本集團其他資產或負債有否指定撥往該等 單位或單位組別。

減值數額通過評估商譽所屬的現金產牛單位 (現金產生單位組別)的可收回金額而釐定。 倘現金產生單位(現金產生單位組別)的可收 回金額低於賬面值,則確認減值虧損。就商譽 所確認的減值虧損不會於其後期間撥回。

倘商譽分配至現金產生單位(或現金產生單位 組別),且該單位內部分業務被出售,則於釐 定出售的盈虧時,有關所出售業務的商譽計 入業務的賬面值。在此情況下出售的商譽根 據所出售業務的相關價值及所保留的現金產 生單位部分而計算。

財務報表附註

31 December 2020 於二零二零年十二月三十一日 (Expressed in Renminbi unless otherwise indicated) (除另有註明者外,以人民幣列值)

2.4Summary of significant accounting policies 2.4主要會計政策概要(續)

(continued)

Fair value measurement

The Group measures its equity investments at fair value at the end of each reporting period. Fair value is the price that would be received to sell an asset or paid to transfer a liability in an orderly transaction between market participants at the measurement date. The fair value measurement is based on the presumption that the transaction to sell the asset or transfer the liability takes place either in the principal market for the asset or liability, or in the absence of a principal market, in the most advantageous market for the asset or liability. The principal or the most advantageous market must be accessible by the Group. The fair value of an asset or a liability is measured using the assumptions that market participants would use when pricing the asset or liability, assuming that market participants act in their economic best interest

A fair value measurement of a non-financial asset takes into account a market participant's ability to generate economic benefits by using the asset in its highest and best use or by selling it to another market participant that would use the asset in its highest and best use.

The Group uses valuation techniques that are appropriate in the circumstances and for which sufficient data are available to measure fair value, maximising the use of relevant observable inputs and minimising the use of unobservable inputs.

All assets and liabilities for which fair value is measured or disclosed in the financial statements are categorised within the fair value hierarchy, described as follows, based on the lowest level input that is significant to the fair value measurement as a whole:

- Level 1 based on quoted prices (unadjusted) in active markets for identical assets or liabilities
- Level 2 based on valuation techniques for which the lowest level input that is significant to the fair value measurement is observable, either directly or indirectly
- Level 3 based on valuation techniques for which the lowest level input that is significant to the fair value measurement is unobservable

公平值計量

本集團於各報告期間結算日按公平值計量其 權益投資。公平值乃在市場參與者於計量日 期進行之有序交易中出售資產所收取或轉移 負債所支付之價格。公平值計量乃基於假設 出售資產或轉移負債的交易於資產或負債的 主要市場或於未有主要市場的情況下,則於 資產或負債的最有利市場進行。主要或最有 利市場須位於本集團能到達的地方。資產或 負債的公平值乃基於市場參與者為資產或負 債定價所用的假設計量(假設市場參與者依照 彼等的最佳經濟利益行事)。

非財務資產的公平值計量考慮到市場參與者 能否利用資產來產生最大的經濟利益及善用 資產或能否將之出售予將利用資產來產生最 大的經濟利益及善用資產的另一市場參與者 的能力。

本集團使用適用於不同情況的估值方法,而 其有足夠資料計量公平值,以盡量利用相關 可觀察輸入數據及盡量減少使用不可觀察輸 入數據。

公平值於財務報表計量或披露的所有資產及 負債基於對公平值計量整體屬重要的最低輸 入數據水平按如下所述在公平值層級中分類:

- 根據已識別資產或負債於活躍 市場中所報未調整價格
- 第二級 根據對所記錄公平值計量有重 大影響之最低輸入數據可直接 或間接被觀察之估值方法
- 第三級 根據對不可觀察之公平值計量 有重大影響之最低輸入數據之 估值方法

財務報表附註

31 December 2020 於二零二零年十二月三十一日 (Expressed in Renminbi unless otherwise indicated) (除另有註明者外,以人民幣列值)

2.4Summary of significant accounting policies 2.4主要會計政策概要(續)

(continued)

Fair value measurement (continued)

For assets and liabilities that are recognised in the financial statements on a recurring basis, the Group determines whether transfers have occurred between levels in the hierarchy by reassessing categorisation (based on the lowest level input that is significant to the fair value measurement as a whole) at the end of each reporting period.

Impairment of non-financial assets

Where an indication of impairment exists, or when annual impairment testing for an asset is required (other than inventories, contract assets, deferred tax assets, financial assets, investment properties and non-current assets/a disposal group classified as held for sale), the asset's recoverable amount is estimated. An asset's recoverable amount is the higher of the asset's or cash-generating unit's value in use and its fair value less costs of disposal, and is determined for an individual asset, unless the asset does not generate cash inflows that are largely independent of those from other assets or groups of assets, in which case the recoverable amount is determined for the cashgenerating unit to which the asset belongs.

An impairment loss is recognised only if the carrying amount of an asset exceeds its recoverable amount. In assessing value in use, the estimated future cash flows are discounted to their present value using a pre-tax discount rate that reflects current market assessments of the time value of money and the risks specific to the asset. An impairment loss is charged to the statement of profit or loss in the period in which it arises in those expense categories consistent with the function of the impaired asset.

An assessment is made at the end of each reporting period as to whether there is an indication that previously recognised impairment losses may no longer exist or may have decreased. If such an indication exists, the recoverable amount is estimated. A previously recognised impairment loss of an asset other than goodwill is reversed only if there has been a change in the estimates used to determine the recoverable amount of that asset, but not to an amount higher than the carrying amount that would have been determined (net of any depreciation/ amortisation) had no impairment loss been recognised for the asset in prior years. A reversal of such an impairment loss is credited to the statement of profit or loss in the period in which it arises.

公平值計量(續)

對於在本財務報告以持續方式確認之資產及 負債, 本集團於各報告期間結算日根據對於 公平值計量整體有重大影響之最低輸入數據 通過重估分類以確定各層級之間是否出現轉 移。

非財務資產減值

倘出現減值跡象,或需要對資產進行年度減 值測試(存貨、合同資產、遞延所得稅資產、 財務資產、投資性房地產及非流動資產/分 類為持有待售的處置組除外),則估計資產的 可收回數額。資產之可收回數額乃資產或現 金產生單位之使用價值與其公平值扣除銷售 成本兩者中之較高者,並就個別資產釐定,除 非該資產並無產生大致上獨立於其他資產或 資產組別的現金流量,在此情況下,則就資產 所屬之現金產生單位釐定可收回數額。

減值虧損僅於資產賬面值超過其可收回數額 時確認。在評估使用價值時,估計日後現金流 量乃按除税前折現率計算其現值,該折現率 反映目前市場對貨幣時間值之評估及該資產 的特定風險。減值虧損乃在其產生期間自損 益表中在與減值資產之功能一致的開支類別 扣除。

於各報告期間結算日會評估有否任何跡象顯 示資產出現任何減值,或有否跡象顯示過往 確認之減值虧損已不再存在或有所減少。倘 出現任何該等跡象, 則會估計資產之可收回 數額。當用以釐定資產可收回數額之估計有 變時,方會撥回該資產先前確認之減值虧損 (不包括商譽),惟撥回之該等數額不可超過 過往年度倘並無就該項資產確認減值虧損而 應有之賬面值(扣除任何折舊/攤銷)。撥回 之減值虧損乃於產生期間計入損益表。

財務報表附註

31 December 2020 於二零二零年十二月三十一日 (Expressed in Renminbi unless otherwise indicated) (除另有註明者外,以人民幣列值)

2.4Summary of significant accounting policies 2.4主要會計政策概要(續)

(continued)

Related parties

A party is considered to be related to the Group if:

- (a) the party is a person or a close member of that person's family and that person
 - (i) has control or joint control over the Group;
 - (ii) has significant influence over the Group; or
 - (iii) is a member of the key management personnel of the Group or of a parent of the Group; or
- (b) the party is an entity where any of the following conditions applies:
 - (i) the entity and the Group are members of the same group;
 - (ii) one entity is an associate or joint venture of the other entity (or of a parent, subsidiary or fellow subsidiary of the other entity);
 - (iii) the entity and the Group are joint ventures of the same third party;
 - (iv) one entity is a joint venture of a third entity and the other entity is an associate of the third entity;
 - (v) the entity is a post-employment benefit plan for the benefit of employees of either the Group or an entity related to the Group;
 - (vi) the entity is controlled or jointly controlled by a person identified in (a);
 - (vii) a person identified in (a)(i) has significant influence over the entity or is a member of the key management personnel of the entity (or of a parent of the entity); and
 - (viii) the entity, or any member of a group of which it is a part, provides key management personnel services to the Group or to the parent of the Group.

關聯方

任何人士倘符合以下情況即屬本集團之關聯方:

- (a) 有關人士為下述人士或身為下述人士之 直系親屬:
 - (i) 對本集團擁有控制權或共同控制權;
 - (ii) 對本集團擁有重大影響力;或
 - (iii) 為本集團或本集團母公司的主要管 理人員;或
- (b) 有關人士為適用下列任何條件之實體:
 - (i) 該實體與本集團為同一集團的成員 公司;
 - (ii) 該實體為另一間實體(或另一間實體 的母公司、附屬公司或同系附屬公 司)的聯營公司或合營公司;
 - (iii) 該實體及本集團為同一第三方的合 營公司;
 - (iv) 該實體為第三方的合營公司, 而另一實體為該名第三方的聯營公 司;
 - (v) 該實體為申報本集團或本集團關聯 實體的員工福利之退休福利計劃中 的一方;
 - (vi) 該實體受(a)段所述人士的控制或共 同控制;
 - (vii) (a)(i)段所述之人士對該實體擁有重大 影響力或為該實體(或該實體母公司) 的主要管理人員;及
 - (viii) 該實體、或一間集團的任何成員公司 (為集團之一部份)向本集團或本集 團母公司提供主要管理人員服務。

財務報表附註

31 December 2020 於二零二零年十二月三十一日 (Expressed in Renminbi unless otherwise indicated) (除另有註明者外,以人民幣列值)

2.4Summary of significant accounting policies 2.4主要會計政策概要(續)

(continued)

Property, plant and equipment and depreciation

Property, plant and equipment, other than construction in progress, are stated at cost less accumulated depreciation and any impairment losses. When an item of property, plant and equipment is classified as held for sale or when it is part of a disposal group classified as held for sale, it is not depreciated and is accounted for in accordance with HKFRS 5. The cost of an item of property, plant and equipment comprises its purchase price and any directly attributable costs of bringing the asset to its working condition and location for its intended use.

Expenditure incurred after items of property, plant and equipment have been put into operation, such as repairs and maintenance, is normally charged to the statement of profit or loss in the period in which it is incurred. In situations where the recognition criteria are satisfied, the expenditure for a major inspection is capitalised in the carrying amount of the asset as a replacement. Where significant parts of property, plant and equipment are required to be replaced at intervals, the Group recognises such parts as individual assets with specific useful lives and depreciates them accordingly.

Depreciation is calculated on the straight-line basis to write off the cost of items of property, plant and equipment to its residual value over its estimated useful lives. The principal useful lives used for this purpose are as follows:

Buildings situated on leasehold land are depreciated over the shorter of the unexpired term of lease and their estimated useful lives, being no more than 50 years after the date of completion.

Plant and machinery

6 to 25 years

Other fixed assets

3 to 5 years

物業、廠房及設備及折舊

除在建工程外,物業、廠房及設備乃按成本值 減累計折舊及任何減值虧損列賬。當一項物 業、廠房及設備重新分類為持作出售或當其 為組成分類為持作出售的處置組合的一部分 時,其毋須折舊並根據香港財務報告準則第5 號入賬。物業、廠房及設備項目成本值包括其 購買價及將資產達至營運狀況及地點以作擬 定用途之任何直接應佔成本。

物業、廠房及設備項目開始運作後產生之支 出,如維修及保養費用等,一般於產生期間在 損益表中扣除。倘符合確認標準,主要檢查之 開支於資產賬面值中資本化為重置成本。倘 物業、廠房及設備之重要部份須不時更換,則 本集團將該等部份確認為具有特定使用年期 及折舊之個別資產。

折舊按直線法計算,以將各項物業、廠房及設 備的成本沖銷至其估計可使用年限中的殘值。 用於此目的的主要使用壽命如下:

位於租賃土地的樓宇是按租賃未屆滿 年期及其估計可使用年期的較短期間 折舊,即竣工日期起計不多於50年。

廠房及機器

6至25年

其他固定資產

3至5年

財務報表附註

31 December 2020 於二零二零年十二月三十一日 (Expressed in Renminbi unless otherwise indicated) (除另有註明者外,以人民幣列值)

2.4Summary of significant accounting policies 2.4主要會計政策概要(續)

(continued)

Property, plant and equipment and depreciation (continued)

Where parts of an item of property, plant and equipment have different useful lives, the cost of that item is allocated on a reasonable basis among the parts and each part is depreciated separately. Residual values, useful lives and the depreciation method are reviewed, and adjusted if appropriate, at least at each financial year end.

An item of property, plant and equipment including any significant part initially recognised is derecognised upon disposal or when no future economic benefits are expected from its use or disposal. Any gain or loss on disposal or retirement recognised in the statement of profit or loss in the year the asset is derecognised is the difference between the net sales proceeds and the carrying amount of the relevant asset.

Construction in progress represents a building under construction, which is stated at cost less any impairment losses, and is not depreciated. Cost comprises the direct costs of construction and capitalised borrowing costs on related borrowed funds during the period of construction. Construction in progress is reclassified to the appropriate category of property, plant and equipment when completed and ready for use.

Intangible assets (other than goodwill)

Intangible assets acquired separately are measured on initial recognition at cost. The cost of intangible assets acquired in a business combination is the fair value at the date of acquisition. The useful lives of intangible assets are assessed to be either finite or indefinite. Intangible assets with finite lives are subsequently amortised over the useful economic life and assessed for impairment whenever there is an indication that the intangible asset may be impaired. The amortisation period and the amortisation method for an intangible asset with a finite useful life are reviewed at least at each financial year end.

物業、廠房及設備及折舊(續)

若物業、廠房及設備項目部分的可使用年期 不同, 該項目的成本或估值則按合理基準在 多個部分之間分配,而各部分會個別計提折 舊。資產的可使用年期、其剩餘價值及折舊方 法均會每年審閱。

物業、廠房及設備項目(包括獲初步確認之任 何重大部份)於出售時或當預期其使用或出售 不再產生日後經濟利益時撤銷確認。於資產 獲撤銷確認之年度在損益表中確認之出售或 報廢之任何收益或虧損為出售所得款項淨額 與有關資產賬面值間的差額。

在建工程指在建樓宇,按成本減任何減值虧 損列賬,並不計提折舊。成本包括建設期間的 相關借入資金的建設直接成本和資本化借貸 成本。在建工程在完工並可供使用時重新分 類為適當類別的物業,廠房及設備。

無形資產(商譽除外)

單獨取得的無形資產於初始確認時按成本計 量。通過業務合併取得的無形資產的成本為 收購日期的公平值。無形資產的可使用年期 分為有限期或無限期。有限期的無形資產隨 後按可使用經濟年期攤銷,並於有跡象顯示 無形資產可能出現減值時評估減值。有限可 使用年期的無形資產的攤銷期及攤銷方法至 少於每個財政年度末檢討一次。

財務報表附註

31 December 2020 於二零二零年十二月三十一日 (Expressed in Renminbi unless otherwise indicated) (除另有註明者外,以人民幣列值)

2.4Summary of significant accounting policies 2.4主要會計政策概要(續)

(continued)

Intangible assets (other than goodwill) (continued)

Intangible assets with indefinite useful lives are tested for impairment annually either individually or at the cash-generating unit level. Such intangible assets are not amortised. The useful life of an intangible asset with an indefinite life is reviewed annually to determine whether the indefinite life assessment continues to be supportable. If not, the change in the useful life assessment from indefinite to finite is accounted for on a prospective basis.

Amortisation of intangible assets with finite useful lives is charged to profit or loss on a straight-line basis over the assets' estimated useful lives as follows:

-	Patents	9 years	-	專利
-	Customer relationship	10 years	-	客戶
-	Customer contracts	1 year	-	客戶行

Research and development costs

All research costs are charged to the statement of profit or loss as incurred.

Expenditure incurred on projects to develop new products is capitalised and deferred only when the Group can demonstrate the technical feasibility of completing the intangible asset so that it will be available for use or sale, its intention to complete and its ability to use or sell the asset, how the asset will generate future economic benefits, the availability of resources to complete the project and the ability to measure reliably the expenditure during the development. Product development expenditure which does not meet these criteria is expensed when incurred.

Deferred development costs are stated at cost less any impairment losses and are amortised using the straight-line basis over the commercial lives of the underlying products not exceeding five to seven years, commencing from the date when the products are put into commercial production.

無形資產(商譽除外)(續)

無限可使用年期的無形資產每年按個別或現 金產生單位水平進行減值測試。該等無形資 產不予攤銷。無限期無形資產的可使用年期 會每年檢討,以確定無限可使用年期評估是 否仍可證實。如無法證實,由無限期改變為有 限期的可使用年期評估則按預期基準入賬。

無形資產(具有限可使用年期者)的攤銷按下 列資產估計可使用年期以直線法計入損益:

_	專利	9年
-	客戶關係	10年
_	客戶合約	1年

研究及開發費用

所有研究費用在產生時計入當期損益。

僅當本集團能夠證明完成無形資產的技術可 行性以使該無形資產可供使用或出售,其意 圖完成以及使用或出售該資產的能力、資產 如何產生未來的經濟利益、完成項目所需的 資源以及在開發過程中能可靠地計量支出的 能力時,才可將開發新產品的項目的支出資 本化並遞延。不符合這些條件的產品開發支 出在發生時應記為費用。

遞延開發成本按成本減去任何減值損失後的 金額入賬,並自該產品投入商業生產之日起 不超過五至七年的基礎產品的使用壽命,按 直線法攤銷。

財務報表附註

31 December 2020 於二零二零年十二月三十一日 (Expressed in Renminbi unless otherwise indicated) (除另有註明者外,以人民幣列值)

2.4Summary of significant accounting policies 2.4主要會計政策概要(續)

(continued)

Leases

The Group assesses at contract inception whether a contract is, or contains, a lease. A contract is, or contains, a lease if the contract conveys the right to control the use of an identified asset for a period of time in exchange for consideration.

Group as a lessee

The Group applies a single recognition and measurement approach for all leases, except for short-term leases and leases of low-value assets. The Group recognises lease liabilities to make lease payments and right-of-use assets representing the right to use the underlying assets.

At inception or on reassessment of a contract that contains a lease component and non-lease component, the Group adopts the practical expedient not to separate non-lease component and to account for the lease component and the associated non-lease component (e.g., property management services for leases of properties) as a single lease component.

(a) Right-of-use assets

Right-of-use assets are recognised at the commencement date of the lease (that is the date the underlying asset is available for use). Right-of-use assets are measured at cost, less any accumulated depreciation and any impairment losses, and adjusted for any remeasurement of lease liabilities. The cost of right-of-use assets includes the amount of lease liabilities recognised, initial direct costs incurred, and lease payments made at or before the commencement date less any lease incentives received. Right-of-use assets are depreciated on a straight-line basis over the shorter of the lease terms and the estimated useful lives of the assets as follows:

Leasehold lands 20 to 50 years

Plant and machinery 2 to 6 years

Buildings 2 to 10 years

If ownership of the leased asset transfers to the Group by the end of the lease term or the cost reflects the exercise of a purchase option, depreciation is calculated using the estimated useful life of the asset.

租賃

本集團在合約開始時評估合約是否是或包含 租賃。倘合約通過轉讓在一段時間內控制已 識別資產使用的權利以換取對價,該合約即 為租賃或包含租賃。

集團作為承租人

本集團對所有租賃採用單一的確認和計量方 法,短期租賃和低價值資產租賃除外。本集團 確認支付租賃款項的租賃負債和代表標的資 產使用權的使用權資產。

在包含租賃部分和非租賃部分的合同成立之 初或重新評估時,本集團採用實際權宜之計, 不將非租賃組成部分分開,而將租賃組成部 分和相關的非租賃組成部分(例如:用於物業 和賃的物業管理服務)作為單個和賃組成部分 進行會計處理。

(a) 使用權資產

本集團在租賃開始日(即標的資產可供使 用之日)確認使用權資產。使用權資產按 成本減去累計折舊和減值損失後的金額 計量,並根據租賃負債的重新計量進行 調整。使用權資產的成本包括確認的租 賃負債金額、產生的初始直接成本、在開 始日期或之前支付的租賃款減去收到的 任何租賃激勵。使用權資產在租賃期和 資產預計使用壽命較短的期間內按直線 法計提折舊,具體如下:

租賃土地 20至50年

廠房及設備 2至6年

樓宇 2至10年

如果租賃資產的所有權在租賃期結束時 轉移至本集團或成本反映行使了購買權 利,則使用資產的估計使用壽命計算折 舊。

財務報表附註

31 December 2020 於二零二零年十二月三十一日 (Expressed in Renminbi unless otherwise indicated) (除另有註明者外,以人民幣列值)

2.4Summary of significant accounting policies 2.4主要會計政策概要(續)

(continued)

Leases (continued)

(b) Lease liabilities

Lease liabilities are recognised at the commencement date of the lease at the present value of lease payments to be made over the lease term. The lease payments include fixed payments (including in-substance fixed payments) less any lease incentives receivable, variable lease payments that depend on an index or a rate, and amounts expected to be paid under residual value guarantees. The lease payments also include the exercise price of a purchase option reasonably certain to be exercised by the Group and payments of penalties for termination of a lease, if the lease term reflects the Group exercising the option to terminate the lease. The variable lease payments that do not depend on an index or a rate are recognised as an expense in the period in which the event or condition that triggers the payment occurs.

In calculating the present value of lease payments, the Group uses its incremental borrowing rate at the lease commencement date because the interest rate implicit in the lease is not readily determinable. After the commencement date, the amount of lease liabilities is increased to reflect the accretion of interest and reduced for the lease payments made. In addition, the carrying amount of lease liabilities is remeasured if there is a modification, a change in the lease term, a change in lease payments (e.g., a change to future lease payments resulting from a change in an index or rate) or a change in assessment of an option to purchase the underlying asset.

(c) Short-term leases

The Group applies the short-term lease recognition exemption to its short-term leases of machinery and equipment (that is those leases that have a lease term of 12 months or less from the commencement date and do not contain a purchase option). Lease payments on shortterm leases and leases of low-value assets are recognised as an expense on a straight-line basis over the lease term.

租賃(續)

(b) 租賃負債

在租賃開始日,本集團以租賃期內支付 的租賃付款現值計量租賃負債。租賃付 款包括固定付款(包括實質上的固定付款) 減去任何應收租賃獎勵、取決於指數或 利率的可變租賃付款以及預計在剩餘價 值擔保下支付的金額。租賃付款還包括 合理確定由本集團行使的購買權的行權 價格和終止租賃的罰款(如果租賃期限反 映了本集團行使終止其租賃的情況)。不 依賴指數或利率的可變租賃付款在觸發 付款的事件或條件發生的期間確認為費 用(除非它們是為生產存貨而發生)。

在計算租賃款項的現值時,由於租賃內 含利率不易釐定,故此本集團使用租賃 開始日期之增量借貸利率計算。於租賃 開始日期後,租賃負債金額之增加反映 利息之增長,其減少則關乎已作出之租 賃付款。此外,如果發生修改、租賃期限 的變更、租賃付款的變更(例如,由於用 於確定此類租賃付款的指數或利率的變 更而導致的未來付款的變更)或購買標的 資產的選擇權的評估變更,則重新計量 和賃負債的賬面價值。

(c) 短期租賃

本集團將短期租賃確認豁免適用於其機 械及設備的短期租賃(即租賃期自生效日 期起12個月或更短,且不包含購買選擇權 的租賃)。短期租賃及低價值資產租賃之 租賃款項按直線法於租期內確認為開支。

財務報表附註

31 December 2020 於二零二零年十二月三十一日 (Expressed in Renminbi unless otherwise indicated) (除另有註明者外,以人民幣列值)

2.4Summary of significant accounting policies 2.4主要會計政策概要(續)

(continued)

Leases (continued)

Group as a lessor

When the Group acts as a lessor, it classifies at lease inception (or when there is a lease modification) each of its leases as either an operating lease or a finance lease.

Leases in which the Group does not transfer substantially all the risks and rewards incidental to ownership of an asset are classified as operating leases. When a contract contains lease and non-lease components, the Group allocates the consideration in the contract to each component on a relative stand-alone selling price basis. Rental income is accounted for on a straight-line basis over the lease terms and is included in revenue in the statement of profit or loss due to its operating nature. Initial direct costs incurred in negotiating and arranging an operating lease are added to the carrying amount of the leased asset and recognised over the lease term on the same basis as rental income. Contingent rents are recognised as revenue in the period in which they are earned.

Leases that transfer substantially all the risks and rewards incidental to ownership of an underlying asset to the lessee are accounted for as finance leases.

Investments and other financial assets

Initial recognition and measurement

Financial assets are classified, at initial recognition, as subsequently measured at amortised cost, fair value through other comprehensive income, and fair value through profit or loss.

The classification of financial assets at initial recognition depends on the financial asset's contractual cash flow characteristics and the Group's business model for managing them. With the exception of trade receivables that do not contain a significant financing component or for which the Group has applied the practical expedient of not adjusting the effect of a significant financing component, the Group initially measures at its fair value, plus in the case of a financial asset not at fair value through profit or loss, transaction costs. Trade receivables that do not contain a significant financing component or for which the Group has applied the practical expedient are measured at the transaction price determined under HKFRS 15 in accordance with the policies set out for "Revenue recognition" below.

租賃(續)

集團作為出租人

當本集團作為出和人時,在和賃開始時(或發 生租賃變更時)將其每個租賃分類為經營租賃 或融資租賃。

本集團實質上沒有轉移資產所有權附帶的所 有風險和報酬的租賃被歸類為經營租賃。產 生的租金收入在租賃期內按直線法核算,並 因其經營性質計入損益表的收入。在談判和 安排經營租賃時產生的初始直接費用,計入 租賃資產的賬面價值,並在租賃期內按與租 金收入相同的基礎確認。或有租金在其賺取 期間確認為收入。

所有與基礎資產所有權有關的所有風險和報 酬轉移給承租人的租賃,均列為融資租賃。

投資及其他財務資產

初步確認及計量

財務資產於初步確認時分類為按攤銷成本, 其他綜合收益的公允價值及損益的公允價值 計量。

初始確認時的財務資產分類取決於財務資產 的合約現金流量特徵以及本集團管理它們的 業務模式。除貿易應收款項不包含重大融資 成分或本集團已採用不調整重大融資成分影 響的實際權宜之外,本集團初步以公允價值 計量,加上財務資產不以公允價值計量且其 變動計入損益的交易費用。不包含重大融資 成分或本集團已採用實際權宜之計的貿易應 收款項按香港財務報告準則第15號所確定的 交易價格按照下文「收入確認」所載政策的計 量。

財務報表附註

31 December 2020 於二零二零年十二月三十一日 (Expressed in Renminbi unless otherwise indicated) (除另有註明者外,以人民幣列值)

2.4Summary of significant accounting policies 2.4主要會計政策概要(續)

(continued)

Investments and other financial assets (continued)

Initial recognition and measurement (continued)

In order for a financial asset to be classified and measured at amortised cost or fair value through other comprehensive income, it needs to give rise to cash flows that are solely payments of principal and interest ("SPPI") on the principal amount outstanding. Financial assets with cash flows that are not SPPI are classified and measured at fair value through profit or loss, irrespective of the business model.

The Group's business model for managing financial assets refers to how it manages its financial assets in order to generate cash flows. The business model determines whether cash flows will result from collecting contractual cash flows, selling the financial assets, or both. Financial assets classified and measured at amortised cost are held within a business model with the objective to hold financial assets in order to collect contractual cash flows, while financial assets classified and measured at fair value through other comprehensive income are held within a business model with the objective of both holding to collect contractual cash flows and selling. Financial assets which are not held within the aforementioned business models are classified and measured at fair value through profit or loss.

All regular way purchases and sales of financial assets are recognised on the trade date, that is, the date that the Group commits to purchase or sell the asset. Regular way purchases or sales are purchases or sales of financial assets that require delivery of assets within the period generally established by regulation or convention in the marketplace.

Subsequent measurement

The subsequent measurement of financial assets depends on their classification as follows:

Financial assets at amortised cost (debt instruments)

Financial assets at amortised cost are subsequently measured using the effective interest method and are subject to impairment. Gains and losses are recognised in the statement of profit or loss when the asset is derecognised, modified or impaired.

投資及其他財務資產(續)

初步確認及計量(續)

為了使財務資產按攤餘成本或公允價值通過 其他綜合收益進行分類和計量,需要產生現 金流量,這些現金流量僅為本金和利息 (「SPPI」)的未償還本金。現金流量不是SPPI的 金融資產被分類並以公允價值計量且其變動 計入當期損益,而與業務模型無關。

本集團管理財務資產的業務模式是指其如何 管理其財務資產以產生現金流量。業務模型 確定現金流量是否來自收集合同現金流量, 出售財務資產,或兩者兼而有之。商業模型中 以攤銷成本分類和計量的金融資產,其目的 是持有金融資產以收集合同現金流量,而商 業模型中以既要收取合同現金流量又要出售 目的的金融資產則分類為以公允價值計量且 其變動計入其他綜合收益的金融資產。不屬 於上述業務模式的金融資產,按照公允價值 計量且其變動會計入當期損益。

所有一般買賣之財務資產概於交易日,即本 集團承諾購買或出售該資產之日期,予以確 認。一般買賣乃指按照一般市場規定或慣例 在一定期間內交付資產之財務資產買賣。

後續計量

財務資產的後續計量根據其分類進行,該等 財務資產分類如下:

按攤銷成本計算的財務資產(債務工具)

按攤銷成本計算的財務資產其後採用實際利 率法計量,並可能會出現減值。當資產終止確 認,修改或減值時,損益在損益表中確認。

財務報表附註

31 December 2020 於二零二零年十二月三十一日 (Expressed in Renminbi unless otherwise indicated) (除另有註明者外,以人民幣列值)

2.4Summary of significant accounting policies 2.4主要會計政策概要(續)

(continued)

Investments and other financial assets (continued)

Subsequent measurement (continued)

Financial assets at fair value through other comprehensive income (debt instruments)

For debt investments at fair value through other comprehensive income, interest income, foreign exchange revaluation and impairment losses or reversals are recognised in the statement of profit or loss and computed in the same manner as for financial assets measured at amortised cost. The remaining fair value changes are recognised in other comprehensive income. Upon derecognition, the cumulative fair value change recognised in other comprehensive income is recycled to the statement of profit or loss.

Financial assets designated at fair value through other comprehensive income (equity investments)

Upon initial recognition, the Group can elect to classify irrevocably its equity investments as equity investments designated at fair value through other comprehensive income when they meet the definition of equity under HKAS 32 Financial Instruments: Presentation and are not held for trading. The classification is determined on an instrument-by-instrument basis.

Gains and losses on these financial assets are never recycled to the statement of profit or loss. Dividends are recognised as other income in the statement of profit or loss when the right of payment has been established, it is probable that the economic benefits associated with the dividend will flow to the Group and the amount of the dividend can be measured reliably, except when the Group benefits from such proceeds as a recovery of part of the cost of the financial asset, in which case, such gains are recorded in other comprehensive income. Equity investments designated at fair value through other comprehensive income are not subject to impairment assessment.

投資及其他財務資產(續)

後續計量(續)

通過其他綜合收益以公允價值計量的財務資 產(債務工具)

就以公允價值計量且其他綜合收益的債務投資而言,利息收入,外匯重估及減值虧損或撥回於損益表確認,並按與按攤銷成本計量的財務資產相同的方式計算。其餘公平值變動於其他全面收益確認。終止確認後,其他綜合收益確認的累計公允價值變動將轉回損益表。

通過其他綜合收益以公允價值指定的財務資 產(股權投資)

於初步確認時,本集團可選擇不可撤銷地將 其股權投資分類為按公允價值通過其他綜合 收益指定的股權投資,當符合香港會計準則 第32號金融工具:列報中的權益定義且不進 行交易時。分類是按個別工具基準確定的。

這些財務資產的收益和損失永遠不會回收到 損益表。當股息支付權確立時,股息在損益表 中確認為其他收入,與股息相關的經濟利益 很可能流入本集團且股息金額能夠可靠地計 量,除非當本集團從收益中獲益時,即收回部 分財務資產成本,在此情況下,該等收益計入 其他綜合收益。以公允價值計量且其他綜合 收益的股權投資不受減值評估。

財務報表附註

31 December 2020 於二零二零年十二月三十一日 (Expressed in Renminbi unless otherwise indicated) (除另有註明者外,以人民幣列值)

2.4Summary of significant accounting policies 2.4主要會計政策概要(續)

(continued)

Investments and other financial assets (continued)

Subsequent measurement (continued)

Financial assets at fair value through profit or loss

Financial assets at fair value through profit or loss are carried in the statement of financial position at fair value with net changes in fair value recognised in the statement of profit or loss.

This category includes derivative instruments and equity investments which the Group had not irrevocably elected to classify at fair value through other comprehensive income. Dividends on equity investments classified as financial assets at fair value profit or loss are also recognised as other income in the statement of profit or loss when the right of payment has been established, it is probable that the economic benefits associated with the dividend will flow to the Group and the amount of the dividend can be measured reliably.

A derivative embedded in a hybrid contract, with a financial liability or non-financial host, is separated from the host and accounted for as a separate derivative if the economic characteristics and risks are not closely related to the host; a separate instrument with the same terms as the embedded derivative would meet the definition of a derivative; and the hybrid contract is not measured at fair value through profit or loss. Embedded derivatives are measured at fair value with changes in fair value recognised in the statement of profit or loss.

Reassessment only occurs if there is either a change in the terms of the contract that significantly modifies the cash flows that would otherwise be required or a reclassification of a financial asset out of the fair value through profit or loss category.

A derivative embedded within a hybrid contract containing a financial asset host is not accounted for separately. The financial asset host together with the embedded derivative is required to be classified in its entirety as a financial asset at fair value through profit or loss.

投資及其他財務資產(續)

後續計量(續)

以公允價值計量且其變動計入損益的財務資產 以公允價值計量且其變動計入當期損益的財 務資產在財務狀況表中按公允價值列賬,公 允價值變動淨額在損益表中確認。

此類別包括衍生工具及股本投資,本集團並 無不可撤銷地選擇按公平值透過其他全面收 益分類。分類為以公允價值損益計量的財務 資產的股權投資股利也在確認支付權時在損 益表中確認為其他收益,與股息相關的經濟 利益很可能流入本集團及股息金額可以可靠 地計量。

如果經濟特徵和風險與收購方沒有密切關係, 則混合合同中包含財務負債或非金融主體的 衍生工具與收購方獨立,並作為單獨衍生工 具入賬;與嵌入衍生工具具有相同條款的單 獨工具將符合衍生工具的定義;而混合合約 並非按公平值計入損益。嵌入式衍生工具按 公允價值計量,公允價值變動計入損益表。

只有在合同條款發生變化時才會重新評估, 這些變更會顯著改變原本需要的現金流量或 將財務資產重新分類為公允價值計入損益類 別。

嵌入在包含財務資產主機的混合合同中的衍 生工具不單獨計算。財務資產託管人與嵌入 式衍生工具必須全部分類為以公允價值計量 且其變動計入損益的財務資產。

財務報表附註

31 December 2020 於二零二零年十二月三十一日 (Expressed in Renminbi unless otherwise indicated) (除另有註明者外,以人民幣列值)

2.4Summary of significant accounting policies 2.4主要會計政策概要(續)

(continued)

Derecognition of financial assets

A financial asset (or, where applicable, a part of a financial asset or part of a group of similar financial assets) is primarily derecognised (i.e., removed from the Group's consolidated statement of financial position) when:

- the rights to receive cash flows from the asset have expired;
 or
- the Group has transferred its rights to receive cash flows from the asset or has assumed an obligation to pay the received cash flows in full without material delay to a third party under a "pass-through" arrangement; and either (a) the Group has transferred substantially all the risks and rewards of the asset, or (b) the Group has neither transferred nor retained substantially all the risks and rewards of the asset, but has transferred control of the asset.

When the Group has transferred its rights to receive cash flows from an asset or has entered into a pass-through arrangement, it evaluates if and to what extent it has retained the risks and rewards of ownership of the asset. When it has neither transferred nor retained substantially all the risks and rewards of the asset nor transferred control of the asset, the Group continues to recognise the transferred asset to the extent of the Group's continuing involvement. In that case, the Group also recognises an associated liability. The transferred asset and the associated liability are measured on a basis that reflects the rights and obligations that the Group has retained.

Continuing involvement that takes the form of a guarantee over the transferred assets is measured at the lower of the original carrying amount of the asset and the maximum amount of consideration that the Group could be required to repay. 解除確認財務資產

財務資產(或(如適用)財務資產的一部分或同類財務資產組別的一部分)主要在以下情況會解除確認(即自本集團綜合財務狀況報表中移除):

- 自資產收取現金流量的權利已屆滿;或
- 本集團已轉讓其自資產收取現金流量的權利,或已承諾將根據「交付」安排在無重大延誤情況下向第三方全數悉償已收現金流量;及(a)本集團將資產的絕大部分風險及回報轉讓;或(b)本集團並無將資產的絕大部分風險或回報轉讓或保留,惟已轉讓資產的控制權。

以所轉讓資產作擔保的形式存在的持續參與 按該資產的初始賬面值與本集團可能須償還 的最高代價兩者間的較低者計量。

財務報表附註

31 December 2020 於二零二零年十二月三十一日 (Expressed in Renminbi unless otherwise indicated) (除另有註明者外,以人民幣列值)

2.4Summary of significant accounting policies 2.4主要會計政策概要(續)

(continued)

Impairment of financial assets

The Group recognises an allowance for expected credit losses ("ECLs") for all debt instruments not held at fair value through profit or loss. ECLs are based on the difference between the contractual cash flows due in accordance with the contract and all the cash flows that the Group expects to receive, discounted at an approximation of the original effective interest rate. The expected cash flows will include cash flows from the sale of collateral held or other credit enhancements that are integral to the contractual terms.

General approach

ECLs are recognised in two stages. For credit exposures for which there has not been a significant increase in credit risk since initial recognition, ECLs are provided for credit losses that result from default events that are possible within the next 12 months (a 12-month ECL). For those credit exposures for which there has been a significant increase in credit risk since initial recognition, a loss allowance is required for credit losses expected over the remaining life of the exposure, irrespective of the timing of the default (a lifetime ECL).

At each reporting date, the Group assesses whether the credit risk on a financial instrument has increased significantly since initial recognition. When making the assessment, the Group compares the risk of a default occurring on the financial instrument as at the reporting date with the risk of a default occurring on the financial instrument as at the date of initial recognition and considers reasonable and supportable information that is available without undue cost or effort, including historical and forward-looking information.

For debt investments at fair value through other comprehensive income, the Group applies the low credit risk simplification. At each reporting date, the Group evaluates whether the debt investments are considered to have low credit risk using all reasonable and supportable information that is available without undue cost or effort. In making that evaluation, the Group reassesses the external credit ratings of the debt investments. In addition, the Group considers that there has been a significant increase in credit risk when contractual payments are more than 30 days past due.

財務資產減值

本集團確認對並非按公允值計入損益的所有 債務工具預期信貸虧損的撥備。預期信貸虧 損乃基於根據合約到期的合約現金流量與本 集團預期收取的所有現金流量之間的差額而 釐定,並以原實際利率的近似值貼現。預期現 金流量將包括出售所持抵押的現金流量或組 成合約條款的其他信貸提升措施。

一般方法

預期信貸虧損分兩個階段進行確認。就自初 始確認起未有顯著增加的信貸風險而言,預 期信貸虧損提供予由未來12個月內可能發生 違約事件而導致的信貸虧損(12個月預期信貸 虧損)。就自初始確認起經已顯著增加的信貸 風險而言,不論何時發生違約,於餘下風險年 期內的預期信貸虧損均須計提虧損撥備(全期 預期信貸虧損)。

於各報告日期,本集團評估自初步確認後金 融工具的信貸風險是否大幅增加。在進行評 估時,本集團將截至報告日期金融工具發生 違約的風險與初始確認日期金融工具發生違 約的風險進行比較,並考慮可用的合理且可 支持及沒有不必要的成本或努力的信息,包 括歷史和前瞻性信息。

對於以公允價值計量且其他綜合收益的債務 投資,本集團採用低信用風險簡化。於各報告 日期,本集團會使用所有合理及可支持的資 料評估債務投資是否被視為信貸風險較低, 且無需過多的成本或努力。在進行評估時,本 集團重新評估債務投資的外部信用評級。此 外,本集團認為,合約付款超過30天後,信貸 風險大幅增加。

財務報表附註

31 December 2020 於二零二零年十二月三十一日 (Expressed in Renminbi unless otherwise indicated) (除另有註明者外,以人民幣列值)

2.4Summary of significant accounting policies 2.4主要會計政策概要(續)

(continued)

Impairment of financial assets (continued)

The Group considers a financial asset in default when contractual payments are 90 days past due. However, in certain cases, the Group may also consider a financial asset to be in default when internal or external information indicates that the Group is unlikely to receive the outstanding contractual amounts in full before taking into account any credit enhancements held by the Group. A financial asset is written off when there is no reasonable expectation of recovering the contractual cash flows.

Debt investments at fair value through other comprehensive income and financial assets at amortised cost are subject to impairment under the general approach and they are classified within the following stages for measurement of ECLs except for trade receivables and contract assets which apply the simplified approach as detailed below.

- Stage 1 Financial instruments for which credit risk has not increased significantly since initial recognition and for which the loss allowance is measured at an amount equal to 12-month ECLs
- Stage 2 Financial instruments for which credit risk has increased significantly since initial recognition but that are not credit-impaired financial assets and for which the loss allowance is measured at an amount equal to lifetime ECLs
- Stage 3 Financial assets that are credit-impaired at the reporting date (but that are not purchased or originated credit-impaired) and for which the loss allowance is measured at an amount equal to lifetime ECLs

財務資產減值(續)

合約付款逾期90天時,本集團認為財務資產違約。然而,在若干情況下,當內部或外部資料顯示本集團不可能在考慮本集團持有的任何信貸增強前不可能全數收取未償還合約金額時,本集團亦可能認為財務資產違約。當沒有合理預期收回合約現金流量時,財務資產會被撤銷。

以公允價值計量的其他綜合收益和財務資產 按攤銷成本進行的債務投資在一般方法下可 能會發生減值,並且除了貿易應收款項和採 用簡化方法的合約資產(以下詳述)外,它們 在以下階段分類用於計量預期信貸虧損。

- 階段一 自初始確認以來信用風險未顯 著增加的金融工具,其損失準 備的計算金額等於12個月的預 期信貸虧損
- 階段二 自初始確認以來信用風險顯著 增加但不是信用減值財務資產 且其損失準備金等於全期預期 信貸虧損的金融工具
- 階段三 報告日信貸減值的財務資產(但 不是購買或原有的信用減值), 其損失準備金的金額等於全期 預期信貸虧損

財務報表附註

31 December 2020 於二零二零年十二月三十一日 (Expressed in Renminbi unless otherwise indicated) (除另有註明者外,以人民幣列值)

2.4Summary of significant accounting policies 2.4主要會計政策概要(續)

(continued)

Impairment of financial assets (continued)

Simplified approach

For trade receivables and contract assets that do not contain a significant financing component or when the Group applies the practical expedient of not adjusting the effect of a significant financing component, the Group applies the simplified approach in calculating ECLs. Under the simplified approach, the Group does not track changes in credit risk, but instead recognises a loss allowance based on lifetime ECLs at each reporting date. The Group has established a provision matrix that is based on its historical credit loss experience, adjusted for forward-looking factors specific to the debtors and the economic environment.

For trade receivables and contract assets that contain a significant financing component and lease receivables, the Group chooses as its accounting policy to adopt the simplified approach in calculating ECLs with policies as described above.

Financial liabilities

Initial recognition and measurement

Financial liabilities are classified, at initial recognition, as financial liabilities at fair value through profit or loss, loans and borrowings, payables, or as derivatives designated as hedging instruments in an effective hedge, as appropriate.

All financial liabilities are recognised initially at fair value and, in the case of loans and borrowings and payables, net of directly attributable transaction costs.

The Group's financial liabilities include trade and other payables, an amount due to the ultimate holding company, derivative financial instruments and interest-bearing bank and other borrowings.

財務資產減值(續)

簡化方法

對於不包含重大融資成分的貿易應收款項及合約資產,或本集團採用不調整重大融資成分影響的實際權宜之計,本集團採用簡化方法,本集團採用簡化方法,本會追蹤信用風險的變化,而是根據每個本告日的全期預期信貸虧損確認損失準備。本年集團已根據其歷史信貸虧損經驗建立撥備無數建立根據債務人及經濟環境的前瞻性因素作出調整。

就貿易應收款項及包含重大融資成分及應收租賃款項的合約資產而言,本集團選擇採用上述簡化方法計算預期信貸虧損作為其會計政策。

財務負債

首次確認及計量

財務負債在初始確認時分類為以公允價值計量且其變動計入當期損益的財務負債,貸款和借款,應付款項,或作為有效對沖中指定為套期工具的衍生工具(如適用)。

所有財務負債首先按公平值確認及倘為貸款 及借貸及應付款,則須扣除直接應佔交易成 本。

本集團的財務負債包括貿易及其他應付款項, 應付最終控股公司款項,衍生金融工具及計 息銀行及其他借款。

財務報表附註

31 December 2020 於二零二零年十二月三十一日 (Expressed in Renminbi unless otherwise indicated) (除另有註明者外,以人民幣列值)

2.4Summary of significant accounting policies 2.4主要會計政策概要(續)

(continued)

Financial liabilities (continued)

Subsequent measurement

The subsequent measurement of financial liabilities depends on their classification as follows:

Financial liabilities at amortised cost (loans and borrowings)

After initial recognition, interest-bearing loans and borrowings are subsequently measured at amortised cost, using the effective interest rate method unless the effect of discounting would be immaterial, in which case they are stated at cost. Gains and losses are recognised in the statement of profit or loss when the liabilities are derecognised as well as through the effective interest rate amortisation process.

Amortised cost is calculated by taking into account any discount or premium on acquisition and fees or costs that are an integral part of the effective interest rate. The effective interest rate amortisation is included in finance costs in the statement of profit or loss.

Financial guarantee contracts

Financial guarantee contracts issued by the Group are those contracts that require a payment to be made to reimburse the holder for a loss it incurs because the specified debtor fails to make a payment when due in accordance with the terms of a debt instrument. A financial guarantee contract is recognised initially as a liability at its fair value, adjusted for transaction costs that are directly attributable to the issuance of the guarantee. Subsequent to initial recognition, the Group measures the financial guarantee contracts at the higher of: (i) the ECL allowance determined in accordance with the policy as set out in "Impairment of financial assets"; and (ii) the amount initially recognised less, when appropriate, the cumulative amount of income recognised.

財務負債(續)

後續計量

財務負債的後續計量根據其分類進行,詳情 如下:

以攤銷成本計量的財務負債(貸款及借貸)

於首次確認後,計息貸款及借貸隨後以實際 利率法以攤銷成本計量,除非貼現影響微不 足道,在該情況下以按成本列賬。當負債終止 確認及按實際利率進行攤銷程序時,其收益 及虧損於損益表內確認。

攤銷成本於計算時已考慮收購事項任何折讓 或溢價及屬實際利率不可或缺一部分的費用 或成本後計算。實際利率攤銷計入損益表的 融資成本內。

財務擔保合約

本集團發行的財務擔保合約是指由於指明債 務人未能按照債務工具條款到期支付而需要 付款以償還持有人所產生的損失的合約。財 務擔保合約初步確認為其公允價值的負債, 並根據發行擔保的直接交易成本進行調整。 於初步確認後,本集團於以下較高者計量財 務擔保合約:(i)根據「財務資產減值所載政策 釐定的預期信貸虧損撥備」;及(ii)初步確認的 金額(如適用)減去已確認的累計收入金額。

財務報表附註

31 December 2020 於二零二零年十二月三十一日 (Expressed in Renminbi unless otherwise indicated) (除另有註明者外,以人民幣列值)

2.4Summary of significant accounting policies 2.4主要會計政策概要(續)

(continued)

Derecognition of financial liabilities

A financial liability is derecognised when the obligation under the liability is discharged or cancelled, or expires.

When an existing financial liability is replaced by another from the same lender on substantially different terms, or the terms of an existing liability are substantially modified, such an exchange or modification is treated as a derecognition of the original liability and a recognition of a new liability, and the difference between the respective carrying amounts is recognised in the statement of profit or loss.

Offsetting of financial instruments

Financial assets and financial liabilities are offset and the net amount is reported in the statement of financial position if there is a currently enforceable legal right to offset the recognised amounts and there is an intention to settle on a net basis, or to realise the assets and settle the liabilities simultaneously.

Inventories

Inventories are stated at the lower of cost and net realisable value. Cost is determined on the weighted average basis and, in the case of work in progress and finished goods, comprises direct materials, direct labour and an appropriate proportion of overheads. Net realisable value is based on estimated selling prices less any estimated costs to be incurred to completion and disposal.

Cash and cash equivalents

For the purpose of the consolidated statement of cash flows, cash and cash equivalents comprise cash on hand and demand deposits, and short term highly liquid investments that are readily convertible into known amounts of cash, are subject to an insignificant risk of changes in value, and have a short maturity of generally within three months when acquired, less bank overdrafts which are repayable on demand and form an integral part of the Group's cash management.

For the purpose of the consolidated statement of financial position, cash and cash equivalents comprise cash on hand and at banks, including term deposits, and assets similar in nature to cash, which are not restricted as to use.

撤銷確認財務負債

當負債的義務已被履行或取消或屆滿,本集 **團即撤銷確認財務負債。**

倘同一貸款人以較重大不同條款之財務負債 取代現有財務負債或現有負債條款經重大修 訂,則有關轉換或修訂會被視為撤銷確認原 有負債, 並確認新負債, 各賬面值之差額乃於 損益表確認。

抵銷金融工具

如果當前有可抵扣已確認金額的法定權利, 並且有意以淨額結算,或實現資產及同時解 決債務,財務資產和財務負債會被抵銷而淨 額在財務狀況表中報告。

存貨

存貨以成本及可變現淨值兩者中的較低者列 賬。成本以加權平均成本法計算,就在製品及 製成品而言,包括直接材料、直接勞工及適當 比例的間接費用。可變現淨值按估計售價減 任何估計完成及出售所需成本而計算。

現金及現金等價物

就綜合現金流量表而言,現金及現金等價物 乃指手頭現金及活期存款,以及於購入後一 般三個月內到期、可隨時轉換為已知金額現 金之短期變現能力高但價值變動風險不大之 投資扣除須按要求償還之銀行透支,並為本 集團現金管理之重要部份。

就綜合財務狀況表而言,現金及現金等價物 乃指並無限制用途之手頭及銀行現金,包括 定期存款以及性質與現金相似之資產。

財務報表附註

31 December 2020 於二零二零年十二月三十一日 (Expressed in Renminbi unless otherwise indicated) (除另有註明者外,以人民幣列值)

2.4Summary of significant accounting policies 2.4主要會計政策概要(續)

(continued)

Provisions

A provision is recognised when a present obligation (legal or constructive) has arisen as a result of a past event and it is probable that a future outflow of resources will be required to settle the obligation, provided that a reliable estimate can be made of the amount of the obligation.

When the effect of discounting is material, the amount recognised for a provision is the present value at the end of the reporting period of the future expenditures expected to be required to settle the obligation. The increase in the discounted present value amount arising from the passage of time is included in finance costs in the statement of profit or loss.

The Group provides for warranties in relation to the sale of certain industrial products and the provision of construction services for general repairs of defects occurring during the warranty period. Provisions for these assurance-type warranties granted by the Group are recognised based on sales volume and past experience of the level of repairs and returns, discounted to their present values as appropriate.

Government grants

Government grants are recognised at their fair value where there is reasonable assurance that the grant will be received and all attaching conditions will be complied with. When the grant relates to an expense item, it is recognised as income on a systematic basis over the periods that the costs, for which it is intended to compensate, are expensed.

Where the grant relates to an asset, the fair value is credited to a deferred income account and is released to the statement of profit or loss over the expected useful life of the relevant asset by equal annual instalments or deducted from the carrying amount of the asset and released to the statement of profit or loss by way of a reduced depreciation charge.

撥備

倘若因過往事件導致現有債務(法定或推定) 及日後可能需要有資源流出以償還債務,則 確認撥備,但必須能可靠估計有關債務金額。

倘若貼現的影響重大,則確認的撥備金額為 預期需用作償還債務的未來支出於報告期間 結算日的現值。隨時間過去而增加的貼現現 值增加額計入損益表內「融資成本」。

本集團就保證期間發生的瑕疵的一般維修提 供與某些工業產品銷售和提供建築服務有關 的保證。本集團授予的這些保證類保證的條 款乃根據銷售量及過往的維修及退貨水平經 驗確認, 並酌情貼現至其現值。

政府補貼

政府補貼收入乃於合理確定有關補貼將獲收 取,且所有附帶條件均獲符合時按公平值確 認。如補貼涉及開支項目,則會於擬用作補償 的成本支銷的期間有系統地確認為收入。

如補貼涉及一項資產,則公平值會計入遞延 收入賬,並就有關資產之預期使用年期每年 按等額轉撥至損益表,或從該資產之賬面值 中扣減並透過扣減折舊開支轉撥至損益表。

財務報表附註

31 December 2020 於二零二零年十二月三十一日 (Expressed in Renminbi unless otherwise indicated) (除另有註明者外,以人民幣列值)

2.4Summary of significant accounting policies 2.4主要會計政策概要(續)

(continued)

Employee benefits

(i) Short term employee benefits

Salaries, annual bonuses and staff welfare costs are accrued in the period in which the associated services are rendered by employees of the Group. Where payment or settlement is deferred and the effect would be material, these amounts are stated at their present values.

(ii) Contributions to defined contribution retirement plans

Contributions to local retirement schemes pursuant to the relevant labour rules and regulations in Mainland China, Taiwan and Hong Kong are recognised as an expense in profit or loss as incurred, except to the extent that they are included in the cost of inventories not yet recognised as an expense.

(iii) Termination benefits

Termination benefits are recognised at the earlier of when the Group can no longer withdraw the offer of those benefits and when it recognises restructuring costs involving the payment of termination benefits.

Income tax

Income tax comprises current and deferred tax. Income tax relating to items recognised outside profit or loss is recognised outside profit or loss, either in other comprehensive income or directly in equity.

Current tax assets and liabilities are measured at the amount expected to be recovered from or paid to the taxation authorities, based on tax rates (and tax laws) that have been enacted or substantively enacted by the end of the reporting period, taking into consideration interpretations and practices prevailing in the countries in which the Group operates.

Deferred tax is provided, using the liability method, on all temporary differences at the end of the reporting period between the tax bases of assets and liabilities and their carrying amounts for financial reporting purposes.

僱員福利

(i) 短期僱員福利

薪金、全年花紅及僱員福利成本於本集 團僱員提供相關服務期間累計。倘遞延 處理有關付款或結算造成重大影響,則 該等款項將按現值列賬。

(ii) 定額供款退休計劃的供款

根據中國、台灣及香港相關勞工規則及 規例,就當地退休計劃作出的供款,除非 包括於尚未確認為開支的存貨成本,否 則,供款於產生時於損益確認為開支。

(iii) 合約終止補償

合約終止補償在下列兩者孰早日確定: 本集團不可再撤回提供此等福利時;及 其確認涉及支付合約終止補償的重組成 本時。

所得税

所得税包括當期及遞延税項。與於損益外確 認之項目有關之所得稅,於其他全面收入或 直接於權益內確認。

當期稅項資產及負債根據於報告期間結算日 前已頒佈或實質上已頒佈之税率(及税法), 計及本集團營運所在國家之現行詮釋及慣例, 預期將從稅局收回或將支付予稅局的金額計 量。

在報告期間結算日資產及負債之稅基與其在 財務報告之賬面值之間的所有暫時性差異, 須按負債法計提遞延税項撥備。

財務報表附註

31 December 2020 於二零二零年十二月三十一日 (Expressed in Renminbi unless otherwise indicated) (除另有註明者外,以人民幣列值)

2.4Summary of significant accounting policies 2.4主要會計政策概要(續)

(continued)

Income tax (continued)

Deferred tax liabilities are recognised for all taxable temporary differences, except:

- when the deferred tax liability arises from the initial recognition of goodwill or an asset or liability in a transaction that is not a business combination and, at the time of the transaction, affects neither the accounting profit nor taxable profit or loss; and
- in respect of taxable temporary differences associated with investments in subsidiaries and associates, when the timing of the reversal of the temporary differences can be controlled and it is probable that the temporary differences will not reverse in the foreseeable future

Deferred tax assets are recognised for all deductible temporary differences, the carryforward of unused tax credits and any unused tax losses. Deferred tax assets are recognised to the extent that it is probable that taxable profit will be available against which the deductible temporary differences, and the carryforward of unused tax credits and unused tax losses can be utilised, except:

- when the deferred tax asset relating to the deductible temporary differences arises from the initial recognition of an asset or liability in a transaction that is not a business combination and, at the time of the transaction, affects neither the accounting profit nor taxable profit or loss; and
- in respect of deductible temporary differences associated with investments in subsidiaries and associates, deferred tax assets are only recognised to the extent that it is probable that the temporary differences will reverse in the foreseeable future and taxable profit will be available against which the temporary differences can be utilised.

The carrying amount of deferred tax assets is reviewed at the end of each reporting period and reduced to the extent that it is no longer probable that sufficient taxable profit will be available to allow all or part of the deferred tax asset to be utilised. Unrecognised deferred tax assets are reassessed at the end of each reporting period and are recognised to the extent that it has become probable that sufficient taxable profit will be available to allow all or part of the deferred tax asset to be recovered.

所得税(續)

所有應課税暫時性差異均會確認為遞延税項 負債,惟應注意下列各點:

- 倘若遞延税項負債之起因,是由於商譽, 或在一宗非屬業務合併之交易中初步確 認之資產或負債,且在交易時,對會計利 潤或應課税利潤或虧損均無影響,則屬 例外;及
- 對於涉及附屬公司及聯營公司之投資之 應課税暫時性差異而言,倘若撥回暫時 性差異之時間可以控制,以及暫時性差 異不甚可能在可見將來撥回,則屬例外。

對於所有可扣減之暫時性差異、結轉未用稅 項資產及未用税項虧損,若日後有可能出現 應課税利潤, 可用以抵扣該等可扣減暫時性 差異、結轉未用税項資產及未用税項虧損,則 遞延税項資產一律確認入賬,惟應注意下列 各點:

- 倘若有關可扣減暫時性差異之遞延稅項 資產之起因,是由於在一宗非屬業務合 併之交易中初步確認資產或負債,而且 在交易時,對會計利潤或應課稅利潤或 虧損均無影響,則屬例外;及
- 對於涉及附屬公司及聯營公司之投資的 可扣減暫時性差異而言,只有在暫時性 差異有可能在可見將來撥回,而且日後 有可能出現應課税利潤,可用以抵扣該 等暫時性差異時,方會確認遞延税項資 產。

遞延税項資產之賬面值,會在各報告期間結 算日予以審閱。若不再可能有足夠應課稅利 潤用以抵扣全部或部分相關遞延税項資產, 則扣減遞延税項資產賬面值。未確認之遞延 税項資產乃於各報告期間結算日重新評估, 並於可能獲得足夠應課税利潤以收回全部或 部份遞延税項資產時予以確認。

財務報表附註

31 December 2020 於二零二零年十二月三十一日 (Expressed in Renminbi unless otherwise indicated) (除另有註明者外,以人民幣列值)

2.4Summary of significant accounting policies 2.4主要會計政策概要(續)

(continued)

Income tax (continued)

Deferred tax assets and liabilities are measured at the tax rates that are expected to apply to the period when the asset is realised or the liability is settled, based on tax rates (and tax laws) that have been enacted or substantively enacted by the end of the reporting period.

Deferred tax assets and deferred tax liabilities are offset if and only if the Group has a legally enforceable right to set off current tax assets and current tax liabilities and the deferred tax assets and deferred tax liabilities relate to income taxes levied by the same taxation authority on either the same taxable entity or different taxable entities which intend either to settle current tax liabilities and assets on a net basis, or to realise the assets and settle the liabilities simultaneously, in each future period in which significant amounts of deferred tax liabilities or assets are expected to be settled or recovered.

Revenue recognition

Revenue from contracts with customers

Revenue from contracts with customers is recognised when control of goods or services is transferred to the customers at an amount that reflects the consideration to which the Group expects to be entitled in exchange for those goods or services.

When the consideration in a contract includes a variable amount, the amount of consideration is estimated to which the Group will be entitled in exchange for transferring the goods or services to the customer. The variable consideration is estimated at contract inception and constrained until it is highly probable that a significant revenue reversal in the amount of cumulative revenue recognised will not occur when the associated uncertainty with the variable consideration is subsequently resolved.

所得税(續)

變現資產或清償負債之期間預期適用之税率, 會用作衡量遞延税項資產及負債,並以報告 期間結算日前已經生效或大致上已經生效之 税率(及税法)為基準。

只有當本集團有可依法強制執行權利將即期 税項資產與即期税項負債抵銷,且遞延所得 税資產及負債與同一税務機關就一個或或不同 應課税實體徵收的所得税有關,而有關 有意按淨額基準結算結餘時,或預計於未資 每個期間都有大量的遞延所得税負債或換回以致同時實現資產和清償負債 號延所得稅資產和遞延所得稅負債互相抵銷。

收入確認

與客戶簽訂合同的收入

當客戶合約的控制權轉移至客戶的金額反映 本集團預期就交換該等貨品或服務而有權獲 得的代價時,確認與客戶的合約收入。

當合約中的代價包括可變金額時,估計代價金額將由本集團有權以換取將貨品或服務轉移至客戶。可變對價在合約開始時估計並受約束,直至很可能在隨後解決與可變對價的相關不確定性時,未確認累計收入金額的重大收入轉回。

財務報表附註

31 December 2020 於二零二零年十二月三十一日 (Expressed in Renminbi unless otherwise indicated) (除另有註明者外,以人民幣列值)

2.4Summary of significant accounting policies 2.4主要會計政策概要(續)

(continued)

Revenue recognition (continued))

Revenue from contracts with customers (continued))

When the contract contains a financing component which provides the customer with a significant benefit of financing the transfer of goods or services to the customer for more than one year, revenue is measured at the present value of the amount receivable, discounted using the discount rate that would be reflected in a separate financing transaction between the Group and the customer at contract inception. When the contract contains a financing component which provides the Group with a significant financial benefit for more than one year, revenue recognised under the contract includes the interest expense accreted on the contract liability under the effective interest method. For a contract where the period between the payment by the customer and the transfer of the promised goods or services is one year or less, the transaction price is not adjusted for the effects of a significant financing component, using the practical expedient in HKFRS 15.

(i) Sale of industrial products

Revenue from the sale of industrial products is recognised at the point in time when control of the asset is transferred to the customer, generally on acceptance of the industrial products by customers.

(ii) Processing services

Revenue from the processing services rendered is recognised over time, using an input method to measure progress towards complete satisfaction of the service, because the Group's performance does not create an asset with an alternative use and the Group has an enforceable right to payment for performance completed to date. The input method recognises revenue based on the proportion of the actual costs incurred relative to the estimated total costs for satisfaction of the processing services.

(iii) Construction services

Revenue from the construction services is recognised over time, using an input method to measure progress towards complete satisfaction of the service, because the Group's performance creates or enhances an asset that the customer controls as the asset is created or enhanced. The input method recognises revenue based on the proportion of the actual costs incurred relative to the estimated total costs for satisfaction of the construction services.

收入確認(續)

與客戶簽訂合同的收入(續)

當合同中包含一個融資部分,為客戶提供為 客戶轉移貨物或服務超過一年的巨大利益時, 收入按應收金額的現值計量,並使用貼現率 貼現並在合約開始時反映在本集團與客戶之 間的獨立融資交易中。當合約包含為本集團 提供超過一年的重大財務利益的融資部分時, 根據合約確認的收入包括按實際利率法計算 的合約負債所產生的利息開支。對於客戶付 款與承諾商品或服務轉讓之間的期限為一年 或一年以下的合同,交易價格不會根據香港 財務報告準則第15號的實際權宜之計根據重 大融資成分的影響進行調整。

(i) 銷售工業產品

銷售工業產品的收入在資產控制權轉移 給客戶的時間點確認,通常是在客戶接 受工業產品時。

(ii) 加工服務

所提供加工服務的收入會隨著時間的推 移而確認,使用輸入法計量完全滿意服 務的進度,因為本集團的表現並未創建 具有替代用途的資產,且本集團擁有可 執行的已完成績效至今的付款權利。輸 入法根據實際發生的成本相對於滿足處 理服務的估計總成本的比例確認收入。

(iii) 興建服務

興建服務的收入隨著時間的推移而確認, 使用輸入法計量完全滿足服務的進度, 因為集團的業績創造或增強了客戶在資 產創建或增強時控制的資產。輸入法根 據實際發生的成本佔興建服務滿足估計 總成本的比例確認收入。

財務報表附註

31 December 2020 於二零二零年十二月三十一日 (Expressed in Renminbi unless otherwise indicated) (除另有註明者外,以人民幣列值)

2.4Summary of significant accounting policies 2.4主要會計政策概要(續)

(continued)

Revenue recognition (continued)

Revenue from other sources

Rental income is recognised on a time proportion basis over the lease terms. Variable lease payments that do not depend on an index or a rate are recognised as income in the accounting period in which they are incurred.

Other income

Interest income is recognised on an accrual basis using the effective interest method by applying the rate that exactly discounts the estimated future cash receipts over the expected life of the financial instrument or a shorter period, when appropriate, to the net carrying amount of the financial asset.

Dividend income is recognised when the shareholders' right to receive payment has been established, it is probable that the economic benefits associated with the dividend will flow to the Group and the amount of the dividend can be measured reliably.

Contract assets

A contract asset is the right to consideration in exchange for goods or services transferred to the customer. If the Group performs by transferring goods or services to a customer before the customer pays consideration or before payment is due, a contract asset is recognised for the earned consideration that is conditional. Contract assets are subject to impairment assessment, details of which are included in the accounting policies for impairment of financial assets.

Contract liabilities

A contract liability is recognised when a payment is received or a payment is due (whichever is earlier) from a customer before the Group transfers the related goods or services. Contract liabilities are recognised as revenue when the Group performs under the contract (i.e., transfers control of the related goods or services to the customer).

收入確認(續)

來自其他來源的收入

和金收入按租賃期按時間比例確認。不按指 數或利率的可變租賃付款在其產生的會計期 間內確認為收入。

其他收入

利息收入採用實際利率法按權責發生製確認, 採用準確折現預計未來現金收入超過金融工 具預期年限的利率或適當時候較短期間的財 務資產賬面淨值。

股息收入於股東收取付款的權利確認後確認, 與股息相關的經濟利益很可能流入本集團且 股息金額能夠可靠地計量。

合約資產

合約資產是交換轉移給客戶的商品或服務的 權利。如果本集團通過在客戶支付對價之前 或在付款到期之前將貨物或服務轉移給客戶 來執行,則合約資產將被確認為有條件的獲 得對價。合同資產需要進行減值評估,其詳細 信息包含在財務資產減值的會計政策中。

合約負債

確認合同負債為當本集團轉移相關的商品或 服務之前,收到客戶的款項或應付款(以較早 者為準)之時。合約負債於本集團根據合約履 行時確認為收入(即:將相關商品或服務的控 制權轉讓給客戶)。

財務報表附註

31 December 2020 於二零二零年十二月三十一日 (Expressed in Renminbi unless otherwise indicated) (除另有註明者外,以人民幣列值)

2.4Summary of significant accounting policies 2.4主要會計政策概要(續)

(continued)

Borrowing costs

Borrowing costs directly attributable to the acquisition, construction or production of qualifying assets, i.e., assets that necessarily take a substantial period of time to get ready for their intended use or sale, are capitalised as part of the cost of those assets. The capitalisation of such borrowing costs ceases when the assets are substantially ready for their intended use or sale. Investment income earned on the temporary investment of specific borrowings pending their expenditure on qualifying assets is deducted from the borrowing costs capitalised. All other borrowing costs are expensed in the period in which they are incurred. Borrowing costs consist of interest and other costs that an entity incurs in connection with the borrowing of funds.

Dividends

Final dividends are recognised as a liability when they are approved by the shareholders in a general meeting. Proposed final dividends are disclosed in the notes to the financial statements.

Interim dividends are simultaneously proposed and declared, because the Company's memorandum and articles of association grant the directors the authority to declare interim dividends. Consequently, interim dividends are recognised immediately as a liability when they are proposed and declared.

Foreign currencies

The Company's functional currency is Hong Kong dollars. However, the consolidated financial statements of the Group are presented in RMB, as the directors of the Company consider that the major subsidiaries of the Company are all presented in RMB and meanwhile this presentation is more useful for its current and potential investors. Each entity in the Group determines its own functional currency and items included in the financial statements of each entity are measured using that functional currency. Foreign currency transactions recorded by the entities in the Group are initially recorded using their respective functional currency rates prevailing at the dates of the transactions. Monetary assets and liabilities denominated in foreign currencies are retranslated at the functional currency rates of exchange ruling at the end of the reporting period. Differences arising on settlement or translation of monetary items are recognised in the statement of profit or loss.

借貸成本

與收購、建造或生產合資格資產(即需要長時 間才可投入擬定用途或銷售的資產)直接相關 的借貸成本獲撥充資本作為該等資產的部分 成本。在資產大致可投入擬定用途或銷售時, 該等借貸成本便會停止資本化。特定借貸在 撥作合資格資產的支出前用作短暫投資所賺 取的投資收入,會從資本化借貸成本中扣除。 所有其他借貸成本於產生期間列作開支。借 貸成本包括利息以及實體在借取資金時產生 的其他成本。

股息

末期股息乃於股東於股東大會上批准時確認 為一項負債。建議末期股息於財務報表附註 披露。

由於本公司之組織章程大綱及細則授予董事 會宣派中期股息之權力,故中期股息乃同時 建議及宣派。因此,中期股息於建議及宣派時 即時確認為一項負債。

外幣

本公司的功能貨幣為港元。然而,本集團綜合 財務報表以人民幣呈報,乃由於本公司董事 認為本公司主要附屬公司均以人民幣呈報, 而同時此呈報對現時及潛在投資者更為有用。 本集團內的實體各自決定其功能貨幣為何, 各實體的財務報告項目均以所定功能貨幣計 量。外幣交易初步按交易日的有關功能貨幣 的匯率換算入賬。以外幣為計價單位的貨幣 資產及負債,按有關功能貨幣於報告期間結 算日的通行匯率再換算。貨幣項目結算或匯 兑差額於損益表中確認。

財務報表附註

31 December 2020 於二零二零年十二月三十一日 (Expressed in Renminbi unless otherwise indicated) (除另有註明者外,以人民幣列值)

2.4Summary of significant accounting policies

(continued)

Foreign currencies (continued)

Non-monetary items that are measured in terms of historical cost in a foreign currency are translated using the exchange rates at the dates of the initial transactions. Non-monetary items measured at fair value in a foreign currency are translated using the exchange rates at the date when the fair value was measured. The gain or loss arising on translation of a non-monetary item measured at fair value is treated in line with the recognition of the gain or loss on change in fair value of the item (i.e., translation difference on the item whose fair value gain or loss is recognised in other comprehensive income or profit or loss, respectively).

In determining the exchange rate on initial recognition of the related asset, expense or income on the derecognition of a non-monetary asset or non-monetary liability relating to an advance consideration, the date of initial transaction is the date on which the Group initially recognises the non-monetary asset or non-monetary liability arising from the advance consideration. If there are multiple payments or receipts in advance, the Group determines the transaction date for each payment or receipt of the advance consideration.

The functional currencies of certain overseas subsidiaries are currencies other than the RMB. As at the end of the reporting period, the assets and liabilities of these entities are translated into RMB at the exchange rates prevailing at the end of the reporting period and their statements of comprehensive income are translated into RMB at the weighted average exchange rates for the year. The resulting exchange differences are recognised in other comprehensive income and accumulated in the exchange reserve. On disposal of a foreign operation, the component of other comprehensive income relating to that particular foreign operation is recognised in the statement of profit or loss.

Any goodwill arising on the acquisition of a foreign operation and any fair value adjustments to the carrying amounts of assets and liabilities arising on acquisition are treated as assets and liabilities of the foreign operation and translated at the closing rate.

2.4主要會計政策概要(續)

外幣(續)

按歷史成本列賬、以外幣計量的非貨幣項目,採用初步交易日期的匯率換算。按公平值列 賬、以外幣計量的非貨幣項目,則採用釐定公 平值日期的匯率換算。因換算以公平值計 的非貨幣項目而產生之損益,其處理方式一 確認該項目公平值變動損益之方式一致(即公 平值損益於其他全面收入內確認之項目之換 算差額或損益亦分別於其他全面收入或損益 內確認)。

於釐定與終止代價有關的非貨幣資產或非貨幣負債終止確認時相關資產,開支或收入的初步確認時的匯率,初始交易日期為本集團初步確認的日期預付代價產生的非貨幣性資產或非貨幣性負債。

若干海外附屬公司之功能貨幣為非人民幣貨幣。於報告期間結算日,該等實體的資產與負債,按報告期間結算日的通行匯率換算為人民幣,其全面收入表則按本年度的加權平均匯率換算為人民幣。因此而產生的匯兑差額乃計入其他全面收入表,並於外匯儲備中累計。出售海外業務時,與該項特定海外業務有關之其他全面收入成份會在損益表中確認。

因收購海外業務而產生之任何商譽及對因收 購產生之資產及負債賬面值的任何公平值調 整,均被列為海外機構的資產及負債,並以結 算匯率換算。

財務報表附註

31 December 2020 於二零二零年十二月三十一日 (Expressed in Renminbi unless otherwise indicated) (除另有註明者外,以人民幣列值)

2.4Summary of significant accounting policies 2.4主要會計政策概要(續)

(continued)

Foreign currencies (continued)

For the purpose of the consolidated statement of cash flows, the cash flows of overseas subsidiaries are translated into RMB at the exchange rates ruling at the dates of the cash flows. Frequently recurring cash flows of overseas subsidiaries which arise throughout the year are translated into RMB at the weighted average exchange rates for the year.

3. Significant accounting judgments and estimates

The preparation of the Group's financial statements requires management to make judgements, estimates and assumptions that affect the reported amounts of revenues, expenses, assets and liabilities, and their accompanying disclosures, and the disclosure of contingent liabilities. Uncertainty about these assumptions and estimates could result in outcomes that could require a material adjustment to the carrying amounts of the assets or liabilities affected in the future.

Estimation uncertainty

The key assumptions concerning the future and other key sources of estimation uncertainty at the end of the reporting period, that have a significant risk of causing a material adjustment to the carrying amounts of assets and liabilities within the next financial year, are described below.

(a) Useful lives of property, plant and equipment

Property, plant and equipment are depreciated on a straight-line basis over the estimated useful life of each asset, after taking into account the estimated residual value. Management reviews annually the useful life of an asset and its residual value, if any. Both the period and methods of depreciation are reviewed annually. The depreciation expenses for future periods are adjusted if there are significant changes from previous estimates. Further details are given in note 14 to the financial statements.

外幣(續)

就綜合現金流量表而言,海外附屬公司之現 金流量按現金流量日期之匯率換算為人民幣。 海外附屬公司於整個年度內經常產生之現金 流量乃按本年度之加權平均匯率換算為人民

3. 重大會計估計及判斷

編製本集團之財務報表要求管理層作出反映 收入、費用、資產及負債之已報告數額及相關 披露以及或然負債之披露之判斷、估計及假 設。有關該等假設及估計之不明朗因素可能 引致須於日後對受影響之資產或負債之賬面 值作出重大調整。

不明朗因素估計

於報告期間結算日有重大可能使下個財政年 度資產及負債賬面值須作重大調整而與未來 有關的主要假設及不明朗因素估計的其他主 要來源概述如下。

(a) 物業、廠房及設備的可使用年期

物業、廠房及設備在計及其估計剩餘價 值後,以直線法按各資產的估計可使用 年期計提折舊。管理層每年審閱資產的 可使用年期及其剩餘價值(如有),並每年 審閱計提折舊的期間及方法。如果先前 估計發生重大變動,則會對未來期間的 折舊開支作出調整。進一步細節載於財 務報表附註14中。

財務報表附註

31 December 2020 於二零二零年十二月三十一日 (Expressed in Renminbi unless otherwise indicated) (除另有註明者外,以人民幣列值)

3. Significant accounting judgments and estimates (continued)

Estimation uncertainty (continued)

(b) Impairment of non-financial assets

Management assesses whether there are any indicators of impairment for non-financial assets at the end of each reporting period. Other non-financial assets are tested for impairment when there are indicators that the carrying amounts may not be recoverable. An impairment exists when the carrying value of an asset or a cash-generating unit exceeds its recoverable amount, which is the higher of its fair value less costs of disposal and its value in use. The calculation of the fair value less costs of disposal is based on observable market prices less incremental costs for disposing of the asset. When value in use calculations are undertaken, management must estimate the expected future cash flows from the asset or cash-generating unit and choose a suitable discount rate in order to calculate the present value of those cash flows. Further details are given in note 14 to the financial statements.

 (c) Provision for expected credit losses on trade receivables and contract assets

The Group uses a provision matrix to calculate ECLs for trade receivables and contract assets. The provision rates are based on ageing for groupings of various customer segments that have similar loss patterns (i.e., by geography, product type, customer type and rating, and coverage by letters of credit and other forms of credit insurance).

The provision matrix is initially based on the Group's historical observed default rates. The Group will calibrate the matrix to adjust the historical credit loss experience with forward-looking information. For instance, if forecast economic conditions (i.e., gross domestic products) are expected to deteriorate over the next year which can lead to an increased number of defaults in the manufacture sector, the historical default rates are adjusted. At each reporting date, the historical observed default rates are updated and changes in the forward-looking estimates are analysed.

3. 重大會計估計及判斷(續)

不明朗因素估計(續)

(b) 非財務資產減值

(c) 貿易應收款項和合約資產的預期信用損 失準備

本集團使用撥備矩陣計算貿易應收款項及合約資產的預期信用損失。撥備率基於具有類似損失模式的各個客戶群的分組的賬齡(即按地理位置,產品類型,客戶類型和評級,以及信用證和其他形式的信用保險的覆蓋範圍)。

撥備矩陣最初基於集團歷史觀察到的違約率。本集團將校準矩陣以使用前瞻性信息調整歷史信用損失經驗。例如,如果預計經濟狀況(即國內生產總值)預計在明年惡化,這可能導致製造業違約數量增加,則調整歷史違約率。於每個報告日期,更新歷史觀察到的違約率並分析前瞻性估計值的變化。

財務報表附註

31 December 2020 於二零二零年十二月三十一日 (Expressed in Renminbi unless otherwise indicated) (除另有註明者外,以人民幣列值)

3. Significant accounting judgments and estimates (continued)

Estimation uncertainty (continued)

(c) Provision for expected credit losses on trade receivables and contract assets (continued)

The assessment of the correlation among historical observed default rates, forecast economic conditions and ECLs is a significant estimate. The amount of ECLs is sensitive to changes in circumstances and forecast economic conditions. The Group's historical credit loss experience and forecast of economic conditions may also not be representative of customer's actual default in the future. The information about the ECLs on the Group's trade, bills receivables and contract assets are disclosed in note 23 to the financial statements, respectively.

(d) Leases — Estimating the incremental borrowing rate

The Group cannot readily determine the interest rate implicit in a lease, and therefore, it uses an incremental borrowing rate ("IBR") to measure lease liabilities. The IBR is the rate of interest that the Group would have to pay to borrow over a similar term, and with a similar security, the funds necessary to obtain an asset of a similar value to the right-of-use asset in a similar economic environment. The IBR therefore reflects what the Group "would have to pay", which requires estimation when no observable rates are available (such as for subsidiaries that do not enter into financing transactions) or when it needs to be adjusted to reflect the terms and conditions of the lease (for example, when leases are not in the subsidiary's functional currency). The Group estimates the IBR using observable inputs (such as market interest rates) when available and is required to make certain entity-specific estimates (such as the subsidiary's stand-alone credit rating).

3. 重大會計估計及判斷(續)

不明朗因素估計(續)

(c) 貿易應收款項和合約資產的預期信用損 失準備(續)

對歷史觀察到的違約率,預測經濟狀況和預期信用損失之間的相關性的評估是一個重要的估計。預期信用損失的的事環境變化和預測經濟條件敏感。本預測經濟條件敏感,預歷史信用損失經驗和經濟狀況的實際違約。有關本集團貿易應收款項及票據及合財務表附註23中披露。

(d) 租賃 — 估算增量借款利率

本集團無法輕易確定租賃內含的利率, 因此,本集團使用增量借款利率(「增量借 款利率」)來計量租賃負債。增量借款利率 是指本集團在類似期限內以類似擔保, 為獲得與類似經濟條件下的使用權資產 具有相似價值的資產所必需的資金所必 須支付的利率環境。因此,增量借款利率 反映了本集團「將要支付的」而沒有可觀 察的利率(例如,未進行融資交易的子公 司)或需要進行調整以反映租賃金融工具 的條款和條件時,需要進行估算(例如, 當租賃不是子公司的功能貨幣時)。本集 團使用可觀察的輸入數據(例如市場利率) (如可用)估算增量借款利率,並且需要進 行某些特定於實體的估算(例如子公司的 獨立信用評級)。

財務報表附註

31 December 2020 於二零二零年十二月三十一日 (Expressed in Renminbi unless otherwise indicated) (除另有註明者外,以人民幣列值)

3. Significant accounting judgments and estimates (continued)

Estimation uncertainty (continued)

(e) Impairment of prepayments to suppliers and provision for onerous contract

The Group makes non-cancellable advance payments to raw material suppliers under purchase agreements which are to be offset against future purchases. In the event when the economic benefits expected to be received under these purchase agreements are less than the unavoidable costs of meeting the contractual obligations; or the financial conditions of suppliers deteriorate, management will consider whether such advance payments to suppliers are impaired and make necessary provision for the present obligations under the agreements. The Group does not require collateral or other security against its prepayments to suppliers. Management performs ongoing evaluations of impairment of prepayments to suppliers and provisions for commitments that may become onerous due to a change of market conditions and the financial conditions of its suppliers. The evaluations take into account the projected revenue, related expenses and other costs. When the prepayments are not likely to be settled as expected, the Group will make necessary provisions for the present obligations under the agreements. Meanwhile, provision for onerous contract will also be made when the unavoidable costs of meeting the obligations under the purchase agreements exceed the economic benefits expected to be received under it. An increase or decrease in the above provisions would affect the Group's profit or loss and net assets value. Further details of the provision for impairment of prepayments to suppliers and the provision for inventory purchase commitment are given in note 18 and note 31 to the financial statements, respectively.

(f) Write-down of inventories

Net realisable value of inventories is the estimated selling price in the ordinary course of business, less estimated costs to completion and selling expenses. These estimates are based on the current market condition and the historical experience of manufacture and selling products of similar nature. It could change significantly as a result of changes in technique and competitors' actions in response to adverse industry cycles. Management reassesses these estimates at the end of each reporting period. As at 31 December 2020, the Group provided for write-down of inventories amounting to RMB21,003,000 (2019: RMB15,818,000). Further details are disclosed in note 22 to the financial statements.

3. 重大會計估計及判斷(續)

不明朗因素估計(續)

(e) 預付予供應商的款項減值及有償合約撥 備

> 本集團根據購買協議向原材料供應商作 出不可撤銷預付款項,有關款項將於未 來購貨時作出抵銷。倘根據該等購買協 議預期可收取的經濟利益低於履行合約 責任不可避免的成本,或該等供應商財 務狀況轉壞,管理層將考慮預付予該等 供應商的款項是否經已減值,並就該等 協議項下的現有責任作出必要撥備。本 集團並無就預付予供應商的款項要求抵 押品或其他抵押。管理層持續評估預付 予供應商的款項的減值,及就可能由於 市況及供應商財務狀況變動而變為有償 的承擔撥備。該評估需要考慮預計收益、 有關開支及其他成本。若可能無法如預 期結算預付款項時,本集團將就該等協 議項下的現有責任作出必要撥備。同時, 當符合購買協議項下的責任的不可避免 成本超出其項下預期所得的經濟裨益時, 亦將計提有償合約撥備。上述撥備的增 加或減少將影響本集團的損益及資產淨 值。預付予供應商的款項減值撥備及存 貨購買承擔撥備的進一步詳情分別載於 財務報表附註18及附註31。

(f) 存貨撇減

財務報表附註

31 December 2020 於二零二零年十二月三十一日 (Expressed in Renminbi unless otherwise indicated) (除另有註明者外,以人民幣列值)

3. Significant accounting judgments and **estimates** (continued)

Estimation uncertainty (continued)

(a) Income taxes

The Group is subject to income taxes in various jurisdictions. Significant judgement is required in determining the provision for income taxes. There are transactions during the ordinary course of business, for which calculation of the ultimate tax determination is uncertain. Where the final tax outcome is different from the amounts that were initially recorded, such differences would affect profit or loss in future years.

Recognition of deferred tax assets, which is related to tax losses and deductible temporary differences, depends on management's expectation of future taxable profits that will be available against which the tax losses or the asset can be utilised. The outcome of their actual utilisation may be different.

The carrying value of deferred tax assets relating to recognised tax losses and deductible temporary differences at 31 December 2020 was RMB9,662,000 (2019: RMB16,573,000). Further details are disclosed in note 21 to the financial statements.

(h) Provision for warranties

The Group provides warranties for its photovoltaic modules for up to 25 years after sales have taken place. Due to limited warranty claims history, management estimates warranty based on the Group's historical cost data, industry data and an assessment of the history of warranty claims of the Group's competitors. The warranty obligation of the Group will be affected not only by the product failure rates, but also by costs incurred to repair or replace failed products. If the actual product failure rates and the costs of replacement or repairing of failed products differ from the estimates, the Group will need to prospectively revise the provision for warranties which would affect profit or loss in future years. Further details of the Group's provision for warranties are given in note 31 to the financial statements.

3. 重大會計估計及判斷(續)

不明朗因素估計(續)

(g) 所得税

本集團須繳付多個司法權區的所得稅。 釐定所得税撥備需作出重大判斷。於日 常業務過程中,有交易的最終税項未能 確定。倘最終税項結果與初步記錄的金 額不同,有關差額將影響未來年度的損 益。

確認有關税項虧損及可扣税暫時差額的 遞延税項資產視乎管理層預期日後可能 有應課税利潤可動用税項虧損或資產。 其實際動用結果可能有所不同。

於二零二零年十二月三十一日有關已確 認税項虧損及可扣税暫時差額的遞延税 項資產的賬面值為人民幣9,662,000元(二 零 一 九 年: 人 民 幣16,573,000元)。進 一 步詳情於財務報表附註21披露。

(h) 保用撥備

本集團就其光伏組件提供長達25年的售 後保用。由於過往甚少出現保用索償,因 此管理層根據歷史成本數據、業內數據 及對本集團競爭對手的過往保用索償評 估估計保用成本。本集團的保用責任不 但會受產品故障比率影響,同時會受維 修或置換出現故障產品所涉成本影響。 倘實際產品故障比率及置換或維修出現 故障產品的成本與估計有差異,本集團將 須按未來基準修訂將影響未來年度損益 的保用撥備。本集團保用撥備的進一步 詳情載於財務報表附註31。

財務報表附註

31 December 2020 於二零二零年十二月三十一日 (Expressed in Renminbi unless otherwise indicated) (除另有註明者外,以人民幣列值)

3. Significant accounting judgments and estimates (continued)

Estimation uncertainty (continued)

(i) Development costs

Development costs are capitalised in accordance with the accounting policy for research and development costs in note 2.4 to the financial statements. Determining the amounts to be capitalised requires management to make assumptions regarding the expected future cash generation of the assets, discount rates to be applied and the expected period of benefits. During the year 2020, no development cost was capitalised (2019: Nil).

4. Operating segment information

In a manner consistent with the way in which information is reported internally to the Group's most senior executive management for the purposes of resource allocation and performance assessment, the Group has identified four reportable segments:

- (i) the manufacture of, trading of, and provision of processing services for monocrystalline silicon solar ingots/wafers ("Segment A");
- (ii) the manufacture and trading of photovoltaic modules ("Segment B");
- (iii) the manufacture and trading of monocrystalline silicon solar cells ("Segment C");
- (iv) the construction and operation of photovoltaic power plants ("Segment D").

No operating segments have been aggregated to form these reportable segments. Comparative figures have been provided on a basis consistent with the current year's segment analysis. Revenue, costs and expenses are allocated to those reportable segments with reference to sales generated by those segments and the costs and expenses incurred by those segments.

3. 重大會計估計及判斷(續)

不明朗因素估計(續)

(i) 開發費用

開發成本按照財務報表附註2.4中研究及開發費用的會計政策予以資本化。管理層於釐定要資本化的金額時需要對資產的預期未來現金產生量、應用的折現率以及預期的收益期作出假設。於二零二零年度,沒有開發成本被資本化(二零一九年:無)。

4. 經營分部資料

就資源分配及表現評估而言,本集團按照與本集團最高級行政管理人員內部呈報資料一致的方式,確認四個可報告分部:

- (i) 太陽能單晶硅棒/硅片的製造、買賣及 提供太陽能單晶硅棒/硅片加工服務 (「分部A」);
- (ii) 製造及買賣光伏組件(「分部B」);
- (iii) 製造及買賣太陽能單晶硅電池(「分部 C」);
- (iv) 興建及經營光伏電站(「分部D」)。

並無合併經營分部以組成此等可報告分部。 比較數字按與本年度分部分析一致之基準提供。分配予該等可報告分部的收益、成本及開 支乃參考該等分部產生的銷售及該等分部產 生的成本及開支計算。

財務報表附註

31 December 2020 於二零二零年十二月三十一日 (Expressed in Renminbi unless otherwise indicated) (除另有註明者外,以人民幣列值)

4. Operating segment information (continued)

(a) Segment results, assets and liabilities

For the purpose of assessing segment performance and allocating resources between segments, the Group's most senior executive management monitors the results, assets and liabilities attributable to each reportable segment on the basis as they are presented in the Group's financial statements.

Intersegment sales and transfers are transacted with reference to the selling prices used for sales made to third parties at the then prevailing market prices.

Information regarding the Group's reportable segments as provided to the Group's most senior executive management for the years ended 31 December 2020 and 2019 is set out below:

4. 經營分部資料(續)

(a) 分部業績、資產及負債

為評估分部表現及於分部間分配資源,本集團最高級行政管理人員會監察各可報告分部應佔之業績、資產及負債(按照本集團財務報表呈列的基準)。

分部間的銷售及轉讓乃參考向第三方銷售所用的售價按當時現行市價進行交易。

截至二零二零年及二零一九年十二月 三十一日止年度向本集團最高級行政管 理人員提供的有關本集團可報告分部的 資料載列如下:

		Segm 分	ent A 部A	Segmi 分音		Segm 分:			ent D ₩D	Tot 總	
		2020 二零二零年 RMB'000 人民幣千元	2019 二零一九年 RMB'000 人民幣千元								
Revenue from external customers Intersegment revenue	來自外界客戶的收益 分部間收益	1,709,095 207,278	1,154,836 297,787	4,272,656 2,062,838	3,199,102 1,227,628	59,822 405,740	45,173 383,001	10,383 12,330	26,441 2,827	6,051,956 2,688,186	4,425,552 1,911,243
Reportable segment revenue	可報告分部收益	1,916,373	1,452,623	6,335,494	4,426,730	465,562	428,174	22,713	29,268	8,740,142	6,336,795
Reportable segment profit/(loss)	可報告分部利潤/(虧損)	64,416	(324,732)	(165,584)	21,434	(85,889)	(39,139)	(9,310)	(11,921)	(196,367)	(354,358)
Reportable segment assets	可報告分部資產	2,214,286	1,697,870	2,805,411	2,019,642	393,364	521,575	188,642	190,093	5,601,703	4,429,180
Reportable segment liabilities	可報告分部負債	2,195,720	1,712,727	2,729,005	1,885,913	230,847	270,664	106,135	104,310	5,261,707	3,973,614

		Segm 分割		Segm 分音		Segm 分音		Segm 分音		To 總	
		2020 二零二零年 RMB'000 人民幣千元	2019 二零一九年 RMB'000 人民幣千元	2020 二零二零年 RMB'000 人民幣千元	2019 二零一九年 RMB'000 人民幣千元	2020 二零二零年 RMB'000 人民幣千元	2019 二零一九年 RMB'000 人民幣千元	2020 二零二零年 RMB'000 人民幣千元	2019 二零一九年 RMB'000 人民幣千元	2020 二零二零年 RMB'000 人民幣千元	2019 二零一九年 RMB'000 人民幣千元
Other segment information: Interest income from bank deposits Finance costs Depreciation and amortisation Impairment of property, plant and equipment Share of losses of associates Reversal of impairment losses/(impairment losses)	其他分部報告: 銀行存款 新貨及及攤銷 物更、廠房及設備減值 應佔聯營公司虧損 財務及合物會產減值回沖(減值)。	4,808 (63,793) (196,643) —	6,516 (64,816) (134,172) (15,167) —	8,992 (48,117) (99,421) — (157)	5,172 (39,166) (73,726) — (1,330)	40 (14,537) (12,850) (68,587)	6 (13,396) (30,755) —	46 (6,709) (27) —	46 (5,752) (393) —	13,886 (133,156) (308,941) (68,587) (157)	11,740 (123,130) (239,046) (15,167) (1,330)
on financial and contract assets, net Impairment losses on prepayment Reversal of write-down/(write-down) of inventories Capital expenditure* Investments in associates	淨類 預付款項減值損失 存貨回沖/(養減) 資本間支* 聯繫公司的投資	7,920 — 1,564 267,970 —	(11,918) (26,975) 13,520 335,591	(40,912) — (9,242) 92,149 —	5,776 — 15,019 71,391 157	(1,664) — 2,474 35 —	2,016 — (1,534) 1,024 —	(3,942) — 19 —	(1,136) — — 2 —	(38,598) — (5,185) 360,154 —	(5,262) (26,975) 27,005 408,008 157

^{*} Capital expenditure consists of additions to property, plant and equipment and right-of-use assets.

^{*} 資本開支包括添置物業、廠房及設備及使用權資產。

財務報表附註

31 December 2020 於二零二零年十二月三十一日 (Expressed in Renminbi unless otherwise indicated) (除另有註明者外,以人民幣列值)

4. Operating segment information (continued)

(b) Geographic information

Substantially all of the Group's property, plant and equipment, right-of-use assets, intangible assets and interests in associates are located or operated in Mainland China.

The following table sets out information about the Group's revenue from external customers by geographical location. The geographical location of a customer is based on the location to which the goods were delivered or the services were provided.

(i) Revenue from external customers

4. 經營分部資料(續)

(b) 地區資料

本集團物業、廠房及設備、使用權資產、 無形資產及於聯營公司的權益位於中國 或於中國經營。

下表按所在地列出本集團來自外界客戶 的收益。客戶所在地以交付貨品或提供 服務的地點為依據。

(i) 來自外界客戶的收益

		2020 二零二零年 RMB′000 人民幣千元	2019 二零一九年 RMB′000 人民幣千元
Mainland China	中國大陸	4,634,081	3,273,758
Export sales – Japan – South Asia – Europe – Others	出口銷售 - 日本 - 南亞地區 - 歐洲 - 其他	1,144,637 232,092 38,444 2,702	783,353 349,266 17,060 2,115
Sub-total	小計	1,417,875	1,151,794
Total	總計	6,051,956	4,425,552

財務報表附註

31 December 2020 於二零二零年十二月三十一日 (Expressed in Renminbi unless otherwise indicated) (除另有註明者外,以人民幣列值)

4. Operating segment information (continued)

- (b) Geographic information (continued)
 - (ii) Information about major customers

For the year ended 31 December 2020, revenue from a single customer, including a group of entities which are known to be under common control with that customer, which amounted to 10% or more to the Group's total revenue, is set out below:

4. 經營分部資料(續)

- (b) 地區資料(續)
 - (ii) 主要客戶的資料

截至二零二零年十二月三十一日止 年度,來自單個客戶的收益,包括已 知與該客戶屬共同控制的一組實體, 佔本集團總收益10%或以上者載列如 下:

		2020 二零二零年 RMB′000 人民幣千元	2019 二零一九年 RMB'000 人民幣千元
Customer A — From Segment A — From Segment B	客戶A — 來自分部A — 來自分部B	289,057 1,862,619	96,755 776,605
		2,151,676	873,360
		2020 二零二零年 RMB′000 人民幣千元	2019 二零一九年 RMB'000 人民幣千元
Customer B — From Segment B — From Segment C	客戶B 一 來自分部B 一 來自分部C	1,082,668 —	559,325 31,775
		1,082,668	591,100

財務報表附註

31 December 2020 於二零二零年十二月三十一日 (Expressed in Renminbi unless otherwise indicated) (除另有註明者外,以人民幣列值)

5. Revenue

5. 收益

An analysis of revenue is as follows:

收益分析如下:

		2020 二零二零年 RMB′000 人民幣千元	2019 二零一九年 RMB'000 人民幣千元
Revenue from contracts with customers	與客戶簽訂合同的收入		
Sales of monocrystalline silicon solar ingots/	銷售太陽能單晶硅棒/硅片		
wafers	and and the second	1,706,374	1,106,209
Sales of monocrystalline silicon solar cells	銷售太陽能單晶硅電池	59,822	45,173
Sales of photovoltaic modules	銷售光伏組件	3,828,264	2,898,479
Sales of electricity generated	發電銷售	577	3,982
Construction services	興建服務	9,806	22,459
Rendering of services	提供服務	447,113	349,250
		6,051,956	4,425,552

Revenue from contracts with customers

(i) Disaggregated revenue information

For the year ended 31 December 2020

與客戶簽訂合同的收入

(i) 分類收入信息

截至二零二零年十二月三十一日止年度

		Silicon solar ingots/ wafers 太陽能 硅棒/硅片 RMB'000 人民幣千元	Photovoltaic modules 光伏組件 RMB'000 人民幣千元	Silicon solar cells 太陽能硅電池 RMB'000 人民幣千元	Construction and operation of photovoltaic power plants 興建及 經營光伏電站 RMB'000 人民幣千元	Total 總計 RMB'000 人民幣千元
Types of goods and service Sales of industrial products Processing service Construction services	商品和服務的類型 銷售工業商品 代工服務 興建服務	1,706,374 2,721 —	3,828,264 444,392 —	59,822 — —	577 — 9,806	5,595,037 447,113 9,806
Total	總計	1,709,095	4,272,656	59,822	10,383	6,051,956
Geographic market Mainland China Japan South Asia Europe Others	地區性市場 中國大陸 日本 南亞地區 歐洲 其他	1,706,106 177 — 110 2,702	2,857,773 1,144,457 232,092 38,334	59,819 3 — —	10,383 — — — —	4,634,081 1,144,637 232,092 38,444 2,702
Total	總計	1,709,095	4,272,656	59,822	10,383	6,051,956
Timing of revenue recognition Goods transferred at a point of time Service transferred over time	收入確認時間 貨物在某個時間點 轉移 服務隨時間轉移	1,706,374 2,721	3,828,264 444,392	59,822 —	577 9,806	5,595,037 456,919
Total	總計	1,709,095	4,272,656	59,822	10,383	6,051,956

財務報表附註

31 December 2020 於二零二零年十二月三十一日 (Expressed in Renminbi unless otherwise indicated) (除另有註明者外,以人民幣列值)

5. Revenue (continued)

Revenue from contracts with customers (continued)

(i) Disaggregated revenue information (continued)

For the year ended 31 December 2019

5. 收益(續)

與客戶簽訂合同的收入(續)

(i) 分類收入信息(續)

截至二零一九年十二月三十一日止年度

					Construction and	
		Silicon solar	Photovoltaic		operation of photovoltaic	
		ingots/wafers	modules	Silicon solar cells	power plants	Total
		太陽能硅棒/	modules	Sincon Solar cens	興建及	Total
		硅片	光伏組件	太陽能硅電池	經營光伏電站	總計
		RMB'000	RMB'000	RMB'000	RMB'000	RMB'000
		人民幣千元	人民幣千元	人民幣千元	人民幣千元	人民幣千元
Types of goods and service	商品和服務的類型					
Sales of industrial products	銷售工業商品	1,106,209	2,898,479	45,173	_	4,049,861
Processing service	代工服務	39,338	300,623	9,289	_	349,250
Construction services	興建服務	_		-	26,441	26,441
Total	總計	1,145,547	3,199,102	54,462	26,441	4,425,552
Geographic market	地區性市場					
Mainland China	中國	1,145,038	2,079,587	22,692	26,441	3,273,758
Japan	日本	12	751,571	31,770	_	783,353
South Asia	南亞	_	349,266	_	_	349,266
Europe	歐洲	497	16,563	_	_	17,060
 Others	其他	_	2,115	_	_	2,115
Total	總計	1,145,547	3,199,102	54,462	26,441	4,425,552
Timing of revenue recognition	收入確認時間					
Goods transferred at a point of	貨物在某個時間點					
time	轉移	1,106,209	2,898,479	45,173	_	4,049,861
Service transferred over time	服務隨時間轉移	39,338	300,623	9,289	26,441	375,691
Total	總計	1 145 547	2 100 102	F4.463	26.444	4 425 552
TUIdl	ART Ó	1,145,547	3,199,102	54,462	26,441	4,425,552

The following table shows the amounts of revenue recognised in the current reporting period that were included in the contract liabilities at the beginning of the reporting period and recognised from performance obligations satisfied in previous periods:

下表顯示本報告期內確認的收入金額, 已包括在報告期初的合約負債中,並確 認滿足以前期間的履約義務:

財務報表附註

31 December 2020 於二零二零年十二月三十一日 (Expressed in Renminbi unless otherwise indicated) (除另有註明者外,以人民幣列值)

5. Revenue (continued)

Revenue from contracts with customers (continued)

(i) Disaggregated revenue information (continued)

5. 收益(續)

與客戶簽訂合同的收入(續)

(i) 分類收入信息(續)

	2020 二零二零年 RMB′000 人民幣千元	2019 二零一九年 RMB'000 人民幣千元
Revenue recognised that was included in 確認已包括在contract liabilities at the beginning of the reporting period: Sales of industrial products 銷售工業產品		64,466

(ii) Performance obligations

Information about the Group's performance obligations is summarised below:

Sale of industrial products

The performance obligation is satisfied upon the acceptance of industrial products by customers and payment is generally due within 30 to 90 days from delivery, except for new customers and small-sized customers, where payment in advance is normally required.

Processing service

The performance obligation is satisfied over time as services are rendered and payment is generally due within 30 to 90 days after customer acceptance.

Construction service

The performance obligation is satisfied over time as services are rendered and payment is generally due within 30 to 90 days from the date of billing.

The transaction prices allocated to the remaining performance obligations (unsatisfied or partially unsatisfied) as at 31 December are as follows:

(ii) 履約責任

有關本集團履約責任的資料概述如下:

銷售工業產品

在客戶接受工業產品時為完成履約責任,除了通常需要提前付款的新客戶和小客戶,付款通常在交付後30至90天內到期。

代工服務

於一段時間內提供服務為完成履約責任, 而通常在客戶接受後30至90天內到期。

興建服務

於一段時間內提供服務為完成履約責任, 而通常在帳單日後30至90天內到期。

截至十二月三十一日,被分配剩餘的履 約責任(未完成或已完成部分)買賣價格 如下:

		2020 二零二零年 RMB'000 人民幣千元	2019 二零一九年 RMB'000 人民幣千元
Within one year	一年內	61,318	265,979

財務報表附註

31 December 2020 於二零二零年十二月三十一日 (Expressed in Renminbi unless otherwise indicated) (除另有註明者外,以人民幣列值)

6. Other income and gains, net

6. 其他收入及收益,淨額

		2020 二零二零年 RMB′000 人民幣千元	2019 二零一九年 RMB'000 人民幣千元
Other income	其他收入		_
Government grants (note 32) Interest income from bank deposits	政府補貼(附註32) 銀行存款的利息收入	74,567 13,886	166,152 11,740
		88,453	177,892
Other gains/(losses), net	其他收益/(虧損),淨額		
Net foreign exchange loss Net loss on disposal of property,	外匯收益淨額 出售物業、廠房及設備的	(41,572)	9,412
plant and equipment Gain from sales of other materials Gain on remeasurement of fair value of	虧損淨額 銷售其他材料收益 重新計量投資公允價值之收益	(22,660) 15,880	(128,879) 216
equity investment Others	其他	1,278 36,331	— (42,671)
		(10,743)	(161,922)
Other income and gains, net	其他收入及收益,淨額	77,710	15,970

財務報表附註

31 December 2020 於二零二零年十二月三十一日 (Expressed in Renminbi unless otherwise indicated) (除另有註明者外,以人民幣列值)

7. Loss before tax

7. 除税前虧損

The Group's loss before tax is arrived at after charging/ (crediting):

本集團除稅前虧損已扣除/(轉回):

			2020 二零二零年 RMB′000 人民幣千元	2019 二零一九年 RMB'000 人民幣千元
(a)	Staff costs* (including Directors' and chief executive's remuneration) (note 9) 員工成本#(包括董事及主要行政人員薪酬)(附註9)			
	Salaries, wages and other benefits Contributions to retirement schemes	薪金、工資及其他福利 退休計劃供款	242,914 10,866	256,061 27,663
			253,780	283,724
			2020 二零二零年 RMB′000 人民幣千元	2019 二零一九年 RMB'000 人民幣千元
(b)	Auditor's remuneration 核數師酬金			
	Audit services Tax services Other services	核數服務 税務服務 其他服務	3,321 45 —	3,070 23 272
			3,366	3,365

財務報表附註

31 December 2020 於二零二零年十二月三十一日 (Expressed in Renminbi unless otherwise indicated) (除另有註明者外,以人民幣列值)

7. Loss before tax (continued)

7. 除税前虧損(續)

			2020 二零二零年 RMB′000 人民幣千元	2019 二零一九年 RMB'000 人民幣千元
(c)	Other items 其他項目			
	Depreciation of right-of-use assets Depreciation of property, plant and	使用權資產的折舊 物業、廠房及設備的折舊#	11,967	5,715
	equipment#		296,974	233,331
	Provision for warranties	保用成本撥備	24,075	18,394
	Research and development costs	研究及開發成本	274,910	230,289
	Impairment losses on financial and	財務及合約資產減值,淨額		
	contract assets, net		38,598	5,262
	Impairment of property, plant and	物業、廠房及設備減值		
	equipment		68,587	15,167
	Impairment losses on prepayment	預付款項減值損失	_	26,975
	Net loss on disposal of property,	出售物業、廠房及設備的虧損		
	plant and equipment	淨額	22,660	128,879
	Gain on remeasurement of fair value	重新計量投資公允價值之收益		
	of equity investment		(1,278)	_
	Cost of inventories sold#	已售存貨成本#	5,058,236	3,747,724
	Cost of services rendered#	已提供服務成本#	407,868	336,460

Cost of inventories sold and cost of services rendered include, in aggregate, RMB483,000,000 for the year ended 31 December 2020 (2019: RMB457,668,000), relating to staff costs and depreciation which amounts are also included in the respective total amounts disclosed separately above.

截至二零二零年十二月三十一日止年度的已售 存貨成本及已提供服務成本包括有關員工成本 和折舊合共人民幣483,000,000元(二零一九 年:人民幣457,668,000元),該款項亦計入於 上文分開披露的各個款項總額。

財務報表附註

31 December 2020 於二零二零年十二月三十一日 (Expressed in Renminbi unless otherwise indicated) (除另有註明者外,以人民幣列值)

8. Finance costs

8. 融資成本

		2020 二零二零年 RMB′000 人民幣千元	2019 二零一九年 RMB'000 人民幣千元
Interest on bank and other loans wholly repayable within five years Interest on lease liabilities	須於五年內全數償清的銀行及 其他貸款利息 租賃負債利息	130,821 2,335	123,003 127
Total interest expenses on financial liabilities not at fair value through profit or loss	非按公平值於損益賬列賬財務 負債的利息開支總額	133,156	123,130

9. Directors' and chief executive's remuneration

Directors' and chief executive's remuneration for the year, disclosed pursuant to the Listing Rules, section 383(1)(a), (b), (c) and (f) of the Hong Kong Companies Ordinance and Part 2 of the Companies (Disclosure of Information about Benefits of Directors) Regulation, is as follows:

9. 董事及最高行政人員酬金

根據上市規則及香港公司條例第383(1)(a)、(b)、(c)及(f)條以及公司(披露董事利益資料)規例第2部須予披露的年內董事及最高行政人員的酬金如下:

		2020 二零二零年 RMB′000 人民幣千元	2019 二零一九年 RMB'000 人民幣千元
Fees	袍金	321	4,050
Other emoluments: Salaries, allowances and benefits in kind Retirement scheme contributions	其他酬金: 薪金、津貼及實物利益 退休計劃供款	3,904 19	257 35
		3,923	292
		4,244	4,342

財務報表附註

31 December 2020 於二零二零年十二月三十一日 (Expressed in Renminbi unless otherwise indicated) (除另有註明者外,以人民幣列值)

9. Directors' and chief executive's remuneration (continued)

9. 董事及最高行政人員酬金(續)

		2020					
			二零二 Salaries,	二零年			
			allowances	Retirement			
			and benefits	scheme			
		Fees	in kind	contributions	Total		
			基本				
) L A	薪金、津貼		(# A.I		
		袍金 RMB′000	及實物利益 RMB'000	退休計劃供款 RMB'000	總計 RMB′000		
		人民幣千元	人民幣千元	人民幣千元	人民幣千元		
Executive directors	執行董事						
Tan Wenhua	譚文華	_	855	_	855		
Tan Xin (chief executive)	譚鑫(行政總裁)	_	1,604	16	1,620		
Wang Junze	王鈞澤	_	750	3	753		
Non-executive director	非執行董事						
Hsu You Yuan	許祐淵	_	695	_	695		
Independent non- executive directors	獨立非執行董事						
Wong Wing Kuen, Albert	王永權	107	_	_	107		
Fu Shuangye	符霜葉	107	_	_	107		
Feng Wenli	馮文麗	107	_	-	107		
Total	總計	321	3,904	19	4,244		

財務報表附註

31 December 2020 於二零二零年十二月三十一日 (Expressed in Renminbi unless otherwise indicated) (除另有註明者外,以人民幣列值)

9. Directors' and chief executive's remuneration (continued)

9. 董事及最高行政人員酬金(續)

		2019 二零一九年					
			二零 ⁻ Salaries,	一九年			
			allowances	Retirement			
			and benefits	scheme			
		Fees	in kind	contributions	Total		
			基本				
			薪金、津貼				
		袍金	及實物利益	退休計劃供款	總計		
		RMB'000	RMB'000	RMB'000	RMB'000		
	,	人民幣千元	人民幣千元	人民幣千元	人民幣千元		
Executive directors	執行董事						
Tan Wenhua	譚文華	860	_	_	860		
Tan Xin (chief executive)	譚鑫(行政總裁)	1,612	_	16	1,628		
Wang Junze	王鈞澤	553	257	19	829		
Non-executive director	非執行董事						
Hsu You Yuan	許祐淵	699	_	_	699		
Independent non- executive directors	獨立非執行董事						
Wong Wing Kuen, Albert	王永權	107	_	_	107		
Fu Shuangye	符霜葉	107	_	_	107		
Zhang Chun (note i)	張椿(附註i)	54	_	_	54		
Feng Wenli (note ii)	馮文麗(附註ii)	58		_	58		
Total	總計	4,050	257	35	4,342		

There was no arrangement under which a director or the chief executive waived or agreed to waive any remuneration during the year (2019: Nil).

- (1) Mr. Zhang Chun has retired as an independent non-executive director with effect from 18 June 2019.
- (2) Mr. Feng Wenli has been appointed as an independent nonexecutive director with effect from 18 June 2019.

於年內,並無董事或最高行政人員訂立任何 安排放棄或同意放棄任何酬金(二零一九年: 無)。

- (1) 張椿先生自二零一九年六月十八日起退 任獨立非執行董事。
- (2) 馮文麗女士自二零一九年六月十八日起 委任獨立非執行董事。

財務報表附註

31 December 2020 於二零二零年十二月三十一日 (Expressed in Renminbi unless otherwise indicated) (除另有註明者外,以人民幣列值)

10. Five highest paid employees

The five highest paid employees during the year included four (2019: four) directors including the chief executive whose remuneration are disclosed in note 9. The aggregate of the remuneration in respect of the remaining one (2019: one) highest paid employee who is neither a director nor chief executive of the Company is as follows:

10.五名最高薪酬僱員

年內五名最高薪酬僱員包括四名(二零一九 年:四名)董事(包括最高行政人員),彼等的 薪酬於附註9披露。餘下一名(二零一九年:一 名) 並非本公司董事或最高行政人員的最高薪 酬僱員的薪酬總額如下:

	2020 二零二零年 RMB′000 人民幣千元	2019 二零一九年 RMB'000 人民幣千元
Basic salaries, allowances and benefits in kind 基本薪金、津貼及實物利益Retirement scheme contributions 退休計劃供款	695 —	699 —
	695	699

The remuneration of the remaining one (2019: one) highest paid employee is within the following band:

餘下一名(二零一九年:一名)最高薪酬僱員 的薪酬屬以下組別:

		2020 二零二零年 Number of individuals 人數	2019 二零一九年 Number of individuals 人數
Nil to HK\$1,000,000	零至1,000,000港元	1	1

財務報表附註

31 December 2020 於二零二零年十二月三十一日 (Expressed in Renminbi unless otherwise indicated) (除另有註明者外,以人民幣列值)

11.Income tax

11. 所得税

- (a) Income tax in the consolidated statement of profit or loss represents:
- (a) 綜合損益表內所得税代表:

	2020 二零二零年 RMB′000 人民幣千元	2019 二零一九年 RMB'000 人民幣千元
Current tax - the PRC即期税項 — 中國Provision for the year年度撥備(Over provision)/under provision過往年度(超額撥備)/	27,069	9,104
in respect of prior years 撥備不足	(4,920)	882
	22,149	9,986
Deferred tax 遞延税項	8,124	31,322
Income tax expense for the year 年度所得税費用	30,273	41,308

- (b) A reconciliation of the tax expense applicable to loss before tax at the statutory rate for the country in which the Company and the majority of its subsidiaries are domiciled to the tax expense at the effective tax rates is as follows:
- (b) 採用本公司與其大部分附屬公司註冊國家法定税率所計算的除税前虧損的税項開支,與根據實際税率計算的税項開支對賬如下:

		2020 二零二零 RMB′000 人民幣千元	2019 二零一九 RMB'000 人民幣千元
Loss before taxation 除移	拍虧損	(166,094)	(313,050)
Tax at the statutory tax rate 按法	s定税率計算的税項	(41,523)	(78,263)
Tax effect of non-taxable income 非應 Effect of differential tax rates 不同 Effect of tax concessions obtained 所獲 Tax effect of unused tax losses and temporary differences not recognised 暫	「扣税支出的税務影響 既稅收入的稅務影響 可稅率的影響 養稅務優惠的影響 養確認的未動用稅項虧損及 所等差額的稅務影響	1,210 (1,122) 4,349 (19,981) 91,159	2,563 (958) 5,805 (1,181) 81,615
temporary differences not recognised	日過往年度尚未確認的未動 日税項虧損及暫時差額 的預提税對本集團中國 -公司的可分配利潤的影響	(7,977)	(603)
PRC subsidiaries	15. 15. 15. 15. 15. 15. 15. 15. 15. 15.	2,785	_
, , , , , , , , , , , , , , , , , , , ,	延税項資產 5年度(超額撥備)撥備不足	6,293 (4,920)	31,448 882
j ,	「集團實際税率計算的税項 引支	30,273	41,308

財務報表附註

31 December 2020 於二零二零年十二月三十一日 (Expressed in Renminbi unless otherwise indicated) (除另有註明者外,以人民幣列值)

11.Income tax (continued)

- (b) (continued) Notes:
 - (i) Hong Kong profits tax is calculated at 16.5% (2019: 16.5%) of the estimated assessable profits of the Company's subsidiaries incorporated in Hong Kong during the year. No provision for Hong Kong profits tax has been made as the subsidiaries incorporated in Hong Kong either did not have any assessable profits subject to Hong Kong profits tax or had accumulated tax losses brought forward from previous years to offset the assessable profits for the year.

The Company and its subsidiaries incorporated in the Cayman Islands and the British Virgin Islands are not subject to any income tax pursuant to the local rules and regulations of their respective countries of incorporation.

The statutory tax rate applicable to the Company's subsidiary incorporated in Germany is 15% for the year ended 31 December 2020 (2019: 15%). No provision for German income tax has been made as the subsidiary incorporated in Germany did not have any taxable profits for the year ended 31 December 2020 (2019: Nil).

The statutory tax rate applicable to the Company's subsidiary incorporated in Ghana was 35% for the year ended 31 December 2020 (2019: 35%). No provision for Ghana income tax has been made as the subsidiary incorporated in Ghana did not have any taxable profits for the year ended 31 December 2020 (2019: Nil).

(ii) The income tax rate of the Company's PRC subsidiaries is 25% except for the subsidiaries mentioned below:

Jinzhou Yangguang Energy Co., Ltd. ("Yangguang") has been accredited as "High and New Technology Enterprise" by the relevant government authority in 2012 for a term of three years, and has been registered with the local tax authority to be eligible for a reduced income tax rate of 15%. Yangguang has renewed the "High and New Technology Enterprise" certificate in 2018 effective for the three years from 2018 to 2020. Accordingly, Yangguang was entitled to the 15% income tax rate for 2020 and 2019.

11. 所得税(續)

(b) (續) 附註:

> (i) 年內香港利得税按本公司於香港註冊成 立的附屬公司的估計應課税利潤的16.5% (二零一九年:16.5%)計算。由於香港註 冊成立的附屬公司並無任何應繳納香港 利得稅的應課税利潤或過往年度承前累 計稅項虧損可抵銷年內應課税利潤,故並 無作出香港利得稅撥備。

> > 本公司及其於開曼群島及英屬處女群島 註冊成立的附屬公司根據其各自註冊成 立國家的當地規則及規例毋須繳納任何 所得稅。

> > 截至二零二零年十二月三十一日止年度,本公司於德國註冊成立的附屬公司適用的法定稅率為15%(二零一九年:15%)。由於該間在德國註冊成立的附屬公司於截至二零二零年十二月三十一日止年度並無任何應課稅利潤,故並無作出德國所得稅撥備(二零一九年:無)。

截至二零二零年十二月三十一日止年度,本公司於加納註冊成立的附屬公司適用的法定税率為35%(二零一九年:35%)。由於該間在加納註冊成立的附屬公司於截至二零二零年十二月三十一日止年度並無任何應課税利潤,故並無作出加納所得税撥備(二零一九年:無)。

(ii) 本公司的中國附屬公司的所得税税率為 25%,惟下述附屬公司除外:

錦州陽光能源有限公司(「陽光」)於二零一二年獲有關政府當局授予「高新科技企業」地位,為期三年,並已向當地稅務機關登記,符合資格減按15%的稅率繳付所得稅。二零一八年,陽光更新「高新科技」證書,有效期為三年,自二零一八年起至二零二零年止。因此,錦州陽光於二零二零及二零一九年可按15%所得稅率繳稅。

財務報表附註

31 December 2020 於二零二零年十二月三十一日 (Expressed in Renminbi unless otherwise indicated) (除另有註明者外,以人民幣列值)

11.Income tax (continued)

(b) (continued) Notes: (continued) (ii) (continued)

Solargiga Energy (Qinghai) Co., Ltd. ("Qinghai") has been accredited as "High and New Technology Enterprise" by the relevant government authority in 2016 for a term of three years, and has been registered with the local tax authority to be eligible for a reduced income tax rate of 15%. Qinghai renewed the "High and New Technology Enterprise" certificate in 2019 effective for the three years from 2019 to 2021. Accordingly, Qinghai was entitled to the 15% income tax rate for 2020 and 2019.

Jinzhou Yangguang Jinmao Photovoltaic Technology Co., Ltd. ("Jinzhou Jinmao"), has been accredited as "High and New Technology Enterprise" by the relevant government authority in 2016 for a term of three years, and has been registered with the local tax authority to be eligible to a reduced income tax rate of 15%. Jinmao renewed the "High and New Technology Enterprise" certificate in 2019 effective for the three years from 2019 to 2021. Accordingly, Jinzhou Jinmao was entitled to the 15% income tax rate for 2020 and 2019.

Qujing Yangguang Energy Silicon Materials Co., Ltd ("Qujing Yangguang"), in accordance with the "Catalogue of Industries Encouraged to Develop in the Western Region", has been registered with the local tax authority to be eligible for a reduced income tax rate of 15%. Accordingly, Qujing Yangguang was entitled to the 15% income tax rate for 2020 and 2019.

12. Dividends

The board does not recommend to declare a final dividend for the year ended 31 December 2020 (2019: Nil).

13.Loss per share attributable to ordinary equity holders of the company

(a) Basic loss per share

The calculation of basic loss per share is based on the loss attributable to the ordinary equity holders of the Company of RMB215,648,000 (2019: loss of RMB355,492,000) and the weighted average of 3,161,981,309 (2019: 3,211,780,566) ordinary shares of the Company in issue during the year.

(b) Diluted loss per share

No adjustment has been made to the basic loss per share amounts presented for the years ended 31 December 2020 and 2019 in respect of a dilution as the Group had no dilutive potential ordinary shares in issue during the years ended 31 December 2020 and 2019.

11. 所得税(續)

(b) (續)

附註:(續)

(ii) (續)

陽光能源(青海)有限公司(「陽光青海」)於二零一六年獲有關政府當局授予「高新科技企業」地位,為期三年,並已向當地税務機關登記,符合資格減按15%的税率繳付所得税。二零一九年,陽光青海更新「高新科技」證書,有效期為三年,自二零一九年起至二零二一年止。因此,陽光青海於二零二零年及二零一九年可按15%所得税率繳稅。

錦州陽光錦懋光伏科技有限公司(「錦州錦懋」)於二零一六年獲有關政府當局授予「高新科技企業」地位,為期三年,並已向當地稅務機關登記,符合資格減按15%的稅率繳付所得稅。二零一九年,錦州錦懋更新「高新科技」證書,有效期為三年,自二零一九年起至二零二一年止。因此,錦州錦懋於二零二零年及二零一九年可按15%所得稅率繳稅。

曲靖陽光能源硅材料有限公司(「曲靖陽光」)已根據「西部地區鼓勵類產業目錄」向當地稅務機關登記,符合資格減按15%的稅率繳付所得稅。因此,曲靖陽光於二零二零年及二零一九年可按15%所得稅率繳稅。

12.股息

董事會不建議就截至二零二零年十二月三十一 日止年度宣派末期股息(二零一九年:無)。

13.本公司普通股權益持有人應佔每 股虧損

(a) 每股基本虧損

每股基本虧損乃根據本公司普通股權益 持有人應佔虧損人民幣215,648,000元(二 零一九年:虧損人民幣355,492,000元)以 及年內本公司已發行普通股加權平均股 數3,161,981,309股(二零一九年: 3,211,780,566股)計算。

(b) 每股攤薄虧損

於截至二零二零年及二零一九年十二月 三十一日止年度,本集團並無潛在攤薄 的已發行普通股,因此並無對截至二零 二零年及二零一九年十二月三十一日止 年度呈列的每股基本虧損款額作出攤薄 調整。

財務報表附註

31 December 2020 於二零二零年十二月三十一日 (Expressed in Renminbi unless otherwise indicated) (除另有註明者外,以人民幣列值)

14. Property, plant and equipment

14.物業、廠房及設備

		Construction in progress 在建工程 RMB'000 人民幣千元	Buildings 樓宇 RMB′000 人民幣千元	Plant, machinery and equipment 廠房、機器 及設備 RMB'000 人民幣千元	Motor vehicles 汽車 RMB'000 人民幣千元	Furniture and fittings 家具及固定 裝置 RMB'000 人民幣千元	Total 總計 RMB'000 人民幣千元
Cost:	成本:						
At 1 January 2020 Acquisition of a subsidiary Additions Disposals Transfer Exchange adjustments	於二零二零年一月一日 收購一間附屬公司 添置 出售 轉撥 匯兑調整	85,311 54,341 259,053 (8,844) (128,467)	743,344 — 4,086 (456) —	2,003,762 120,029 92,824 (475,455) 128,022	28,522 1,820 854 (604) 445	29,187 151 3,337 (3,826) — (29)	2,890,126 176,341 360,154 (489,185) — (29)
At 31 December 2020	於二零二零年 十二月三十一日	261,394	746,974	1,869,182	31,037	28,820	2,937,407
Accumulated depreciation and impairment losses:	累計折舊及減值虧損:						
At 1 January 2020 Depreciation for the year Written back on disposals Provision for impairment losses (note ii)	於二零二零年一月一日 年度折舊 出售時撥回 減值準備(附註ii)	(72,222) — — — (8,462)	(181,021) (28,276) 256	(1,182,146) (262,209) 420,316 (60,125)	(23,753) (1,716) 570	(23,825) (4,773) 3,248	(1,482,967) (296,974) 424,390 (68,587)
Exchange adjustments	匯兑調整	_			_	18	18
At 31 December 2020	於二零二零年 十二月三十一日	(80,684)	(209,041)	(1,084,164)	(24,899)	(25,332)	(1,424,120)
Net book value:	賬面淨值:						
At 31 December 2020	於二零二零年 十二月三十一日	180,710	537,933	785,018	6,138	3,488	1,513,287

財務報表附註

31 December 2020 於二零二零年十二月三十一日 (Expressed in Renminbi unless otherwise indicated) (除另有註明者外,以人民幣列值)

14. Property, plant and equipment (continued)

14.物業、廠房及設備(續)

		Construction in progress 在建工程 RMB'000 人民幣千元	Buildings 樓宇 RMB'000 人民幣千元	Plant, machinery and equipment 廠房、機器 及設備 RMB'000 人民幣千元	Motor vehicles 汽車 RMB'000 人民幣千元	Furniture and fittings 家具及固定 裝置 RMB'000 人民幣千元	Total 總計 RMB'000 人民幣千元
Cost:	成本:						
At 1 January 2019 Exchange adjustments	於二零一九年一月一日	253,354	635,784	1,969,122	28,552	14,683 48	2,901,495
Additions Disposals Transfer	添置 出售 轉撥	261,831 — (429,874)	10,562 — 96,998	104,357 (401,982) 332,265	733 (763) —	15,429 (1,584) 611	392,912 (404,329) —
At 31 December 2019	於二零一九年 十二月三十一日	85,311	743,344	2,003,762	28,522	29,187	2,890,126
Accumulated depreciation and impairment losses:	累計折舊及減值虧損:						
At 1 January 2019 Exchange adjustments	於二零一九年一月一日 匯兑調整	(71,483) —	(161,751) —	(1,116,740) —	(22,917)	(11,577) (54)	(1,384,468) (54)
Depreciation for the year Written back on disposals Provision for impairment losses	年度折舊 出售時撥回 減值準備	_ _ _	(20,009) — —	(198,283) 148,044 (15,167)	(1,533) 697	(13,506) 1,312	(233,331) 150,053 (15,167)
Transfer in/(out)	轉入/(轉出)	(739)	739	(13,107)	_	_	(13,107)
At 31 December 2019	於二零一九年 十二月三十一日	(72,222)	(181,021)	(1,182,146)	(23,753)	(23,825)	(1,482,967)
Net book value:	賬面淨值:						
At 31 December 2019	於二零一九年 十二月三十一日	13,089	562,323	821,616	4,769	5,362	1,407,159

財務報表附註

31 December 2020 於二零二零年十二月三十一日 (Expressed in Renminbi unless otherwise indicated) (除另有註明者外,以人民幣列值)

14. Property, plant and equipment (continued)

As at 31 December 2020, certain of the Group's interest-bearing bank borrowings were secured by certain of the Group's property, plant and equipment (note 27), which had an aggregate net book value of RMB932,208,000 (31 December 2019: RMB749,463,000).

Substantially all of the Group's property, plant and equipment are located in Mainland China

- (i) The Group has been applying for property ownership certificates for certain buildings included in property, plant and equipment with an aggregate net book value of RMB166,991,000 as at 31 December 2020 (31 December 2019: RMB256,842,000). Notwithstanding this, the directors are of the opinion that the Group owned the beneficial title to these buildings as at 31 December 2020.
- (ii) Jinzhou Huachang Photovoltaic Technology Co. LTD ("Jinzhou Huachang"), a subsidiary engages in the manufacture and trading of photovoltaic solar cells of the Group, suspended production in this year. In view of the Group's business strategy, the Group does not expect to manufacture any solar cells in the foreseeable future, therefore the net amount of existing outmoded production line for solar cells and related machinery equipment was accounted for as asset impairment loss. As a result, an impairment loss of RMB68,587,000 was fully provided to machinery and construction in progress of Jinzhou Huachang in profit or loss during 2020 (for 2019: no impairment loss provided).

14.物業、廠房及設備(續)

於二零二零年十二月三十一日,本集團若干計息銀行借貸乃以本集團賬面淨值總額人民幣932,208,000元(二零一九年十二月三十一日:人民幣749,463,000元)的若干物業、廠房及設備作抵押(附註27)。

本集團絕大部分物業、廠房及設備均位於中國大陸。

- (i) 本集團正在申請若干計入物業、廠房及設備的樓宇的房屋所有權證。於二零二零年十二月三十一日,該等樓宇的賬面淨值總額為人民幣166,991,000元(二零一九年十二月三十一日:人民幣256,842,000元)。然而,董事認為,本集團於二零二零年十二月三十一日擁有該等樓宇的實益業權。
- (ii) 錦州華昌光伏科技有限公司(「錦州華昌」),一間從事本集團光伏太陽能電池的生產和貿易的附屬公司,於今年停產。根據本集團的業務戰略,本集團預計不會在可預見的將來製造任何太陽能電池及相關機械設備淘汰生產線的淨額記為資產減值損失。因此,於二零二零年在錦州華昌的機構及在建工程全額計提減值虧損人民幣68,587,000元(二零一九年:未提供減值虧損)。

財務報表附註

31 December 2020 於二零二零年十二月三十一日 (Expressed in Renminbi unless otherwise indicated) (除另有註明者外,以人民幣列值)

15.Intangible assets

15.無形資產

A 11		Customer relationships 客戶關係 RMB'000 人民幣千元	Customer contracts 客戶合約 RMB'000 人民幣千元	Patents 專利 RMB'000 人民幣千元	Total 總額 RMB′000 人民幣千元
Cost:	成本:				
At 1 January and 31 December 2020	於二零二零年一月一日 及十二月三十一日	185,230	2,411	67,228	254,869
Accumulated amortisation and impairment losses:	累計攤銷及減值虧損:				
At 1 January and 31 December 2020	於二零二零年一月一日 及十二月三十一日	(185,230)	(2,411)	(67,228)	(254,869)
Net book value:	賬面淨值:				
At 31 December 2020	於二零二零年 十二月三十一日	_	_	_	_

財務報表附註

31 December 2020 於二零二零年十二月三十一日 (Expressed in Renminbi unless otherwise indicated) (除另有註明者外,以人民幣列值)

15.Intangible assets (continued)

15.無形資產(續)

		Customer relationships 客戶關係 RMB'000 人民幣千元	Customer contracts 客戶合約 RMB'000 人民幣千元	Patents 專利 RMB'000 人民幣千元	Total 總額 RMB'000 人民幣千元
Cost:	成本:				
At 1 January and 31 December 2019	於二零一九年一月一日 及十二月三十一日	185,230	2,411	67,228	254,869
Accumulated amortisation and impairment losses:	累計攤銷及減值虧損:				
At 1 January and 31 December 2019	於二零一九年一月一日 及十二月三十一日	(185,230)	(2,411)	(67,228)	(254,869)
Net book value:	賬面淨值:				
At 31 December 2019	於二零一九年 十二月三十一日	-	_	_	

The intangible assets were fully impaired during the year ended 31 December 2012.

無形資產已於截至二零一二年十二月三十一 日止年度悉數減值。

16.商譽 16. Goodwill

		2020	2019
		二零二零年	二零一九年
		RMB'000	RMB'000
		人民幣千元	人民幣千元
Cost:	成本:		
At 1 January and 31 December	於一月一日及十二月三十一日	208,237	208,237
Accumulated impairment losses:	累計減值虧損:		
At 1 January and 31 December	於一月一日及十二月三十一日	(208,237)	(208,237)
Carrying amount:	賬面值:		
At 31 December	於十二月三十一日	_	_

The goodwill was fully impaired during the year ended 31 December 2012.

商譽已於截至二零一二年十二月三十一日止 年度悉數減值。

財務報表附註

31 December 2020 於二零二零年十二月三十一日 (Expressed in Renminbi unless otherwise indicated) (除另有註明者外,以人民幣列值)

17.Leases

17.租賃

The Group as a lessee

本集團作為承租人

(a) Right-of-use assets

The carrying amounts of the Group's right-of-use assets and the movements during the year are as follows:

(a) 使用權資產

本集團的使用權資產的賬面金額和年度 變動如下:

		Leasehold lands 租賃土地 RMB'000 人民幣千元	Buildings 樓宇 RMB'000 人民幣千元	Plant and machinery 廠房及設備 RMB'000 人民幣千元	Total 總計 RMB'000 人民幣千元
As at 1 January 2019 Additions Depreciation charge	於二零一九年一月一日 增加 折舊費用	143,154 12,452 (4,719)	1,245 — (996)	_ _ _	144,399 12,452 (5,715)
As at 31 December 2019 and 1 January 2020 Additions Additions as a result of acquisition of a	於二零一九年 十二月三十一日及 二零二零年一月一日 增加 收購一家附屬公司時 增添	150,887 —	249 2,032	— 18,553	151,136 20,585
subsidiary Depreciation charge	折舊費用	— (4,076)	32,695 (3,613)	— (4,278)	32,695 (11,967)
As at 31 December 2020	於二零二零年 十二月三十一日	146,811	31,363	14,275	192,449

財務報表附註

31 December 2020 於二零二零年十二月三十一日 (Expressed in Renminbi unless otherwise indicated) (除另有註明者外,以人民幣列值)

17.Leases (continued)

The Group as a lessee (continued)

(b) Lease liabilities

The carrying amount of lease liabilities and the movements during the year are as follows:

17.租賃(續)

本集團作為承租人(續)

(b) 租賃負債

年內租賃負債的賬面金額和變動如下:

	2020	2019
	二零二零年	二零一九年
	Lease	Finance lease
	liabilities	payables
		融資租賃
	租賃負債	應付款項
	RMB'000	RMB'000
	人民幣千元	人民幣千元
Carrying amount at 1 January 於一月一日之賬面額	1,388	2,410
New leases 新租賃	19,399	_
Addition as a result of acquisition of a 收購一家附屬公司時增添		
subsidiary	32,695	_
Accretion of interest recognised 年內確認之利息增加		
during the year	2,335	127
Payments 付款	(6,467)	(1,149)
Carrying amount at 31 December 於十二月三十一日之賬面值	49,350	1,388
Analysed into: 分析如下:		
Current portion 即期部分	8,564	376
Non-current portion 非即期部分	40,786	1,012

The maturity analysis of lease liabilities is disclosed in note 42 to the financial statements.

租賃負債的到期日分析在財務報表附註 42中披露。

(c) The amounts recognised in profit or loss in relation to leases are as follows:

(c) 在損益中確認與租賃有關的金額如下:

	2020 二零二零年 RMB′000 人民幣千元	2019 二零一九年 RMB'000 人民幣千元
Interest on lease liabilities 租賃負債利息 Depreciation charge of right-of-use assets 使用權資產折舊費用	2,335 11,967	127 5,715
Total amount recognised in profit or loss 計入損益的總額	14,302	5,842

- (d) The total cash outflow for leases and future cash outflows relating to leases that have not yet commenced are disclosed in notes 37(c) and 42, respectively, to the financial statements.
- (d) 租賃的現金流出總額和與尚未開始的租 賃有關的未來現金流出分別於財務報表 附註37 (c) 及42中披露。

財務報表附註

31 December 2020 於二零二零年十二月三十一日 (Expressed in Renminbi unless otherwise indicated) (除另有註明者外,以人民幣列值)

18. Prepayments for raw materials

In order to secure a stable supply of polysilicon materials, the Group entered into short-term and long-term contracts with certain raw material suppliers and made advance payments to these suppliers which are to be offset against future purchases. Prepayments for raw materials where the Group expects to receive the raw materials more than twelve months after the end of the reporting period are classified as non-current assets and to receive within one year are classified as current assets. There was no prepayment for raw materials made to a related party as at 31 December 2020 (31 December 2019: Nil).

As at 31 December 2014, management reassessed the prepayments for potential impairment and identified one of the suppliers from which the Group allegedly failed to purchase the quantities of polysilicon under the long-term supply contract ("Supply Contract"), and therefore made a full impairment provision of US\$11,500,000. As at 31 December 2019, the amount of impairment provision remained the same which was equivalent to RMB80.266.000.

In April 2018, the supplier filed a complaint and a claim against the subsidiary of the Company for the above alleged breach of the Supply Contract.

In May 2020, the Group reached a confidential settlement agreement with the supplier and executed the settlement agreement on 13 May 2020. Among the legally bound clauses in the agreement, the dispute has been settled and the related impact has been fully recognised in the financial statements, including write-off of the above-mentioned impairment provision of US\$11,500,000 (equivalent to RMB80,266,000).

19. Investments in associates

18.原材料預付款項

為確保有穩定多晶硅原材料供應,本集團與若干原材料供應商訂立短期及長期合約終於 該等供應商支付預付款項,該等款項網 後購買中抵銷。本集團預期於報告期間結為 日後十二個月以上方取得原材料的原材料的原材料預付款項分類為非流動資產,並將一年內資產。 原材料的原材料預付款項分類為流動資產。 於二零年十二月三十一日,概無支付予關連方的原材料預付款項(二零一九年十二月 三十一日:無)。

於二零一四年十二月三十一日,管理層已對預付款項的潛在減值重新作出評估,並已確認其中一名供應商,本集團據稱未有根據長期供應合約向其購買其數量的多晶硅,並因此全額計提了11,500,000美元的撥備。截至二零一九年十二月三十一日,撥備金額保持不變,折合人民幣80,266,000元。

於二零一八年四月,該供應商就上述據稱違反供應合同向本集團子公司提起申訴和索賠。

於二零二零年五月,本集團與該供應商達成保密和解協議,並於二零二零年五月十三日簽署和解協議。在該協議具有法律約束力的條款中,糾紛已達成和解,相關財務影響已在財務報表中充分確認,包括沖銷上述的減值撥備11,500,000美元(相當於人民幣80,266,000元)。

19.於聯營公司的投資

		2020 二零二零年 RMB′000 人民幣千元	2019 二零一九年 RMB'000 人民幣千元
Share of net assets	應佔資產淨值	_	157

財務報表附註

31 December 2020 於二零二零年十二月三十一日 (Expressed in Renminbi unless otherwise indicated) (除另有註明者外,以人民幣列值)

19.Investments in associates (continued)

The following list contains the particular of the associates, which are unlisted corporate entities:

19.於聯營公司的投資(續)

下表載列聯營公司的詳情,其為非上市公司 實體:

	me of associate	Form of business structure	Place of establishment and business	Registered and paid-in capital	本集團應佔	Principal activities
	營公司名稱	業務架構形式	註冊成立及業務地點	註冊及實繳資本	擁有權百分比	主要業務
E L 錦ヶ	zhou Chengguang New Energy Technology Co., Ltd. ("Chengguang") 州城光新能源科技 有限公司(「城光」)	Incorporated 註冊成立	The PRC/ Mainland China 中國/中國大陸	Registered capital of RMB10,000,000 and paid-in capital of RMB10,000,000 註冊資本人民幣 10,000,000元及 實繳資本人 民幣10,000,000元	49	Construction of photovoltaic power plants 建造光伏電站
E L 江蕪	ngsu Oriental Huida New Energy Technology Co., Ltd. ("Huida") 蘇東方惠達新能源科技有 限公司(「惠達」)	Incorporated 註冊成立	The PRC/ Mainland China 中國/中國大陸	Registered capital of RMB20,000,000 and paid- in capital of RMB4,700,000 註冊資本人民幣 20,000,000元及實繳資本 人民幣4,700,000元	30	Construction of photovoltaic power plants 建造光伏電站
] (遼岡	oning Little Giant Energy Technology Co., Ltd. ("Little Giant") 寧小巨人新能源科技 有限公司(「小巨人」)	Incorporated 註冊成立	The PRC/Mainland China 中國/中國大陸	Registered capital of RMB10,000,000 and paid- in capital of RMB2,000,000 註冊資本人民幣 10,000,000元及實繳資本 人民幣2,000,000元	30	Construction of photovoltaic power plants 建造光伏電站

All of the above associates are accounted for using the equity method in the consolidated financial statements.

上述全部聯營公司均使用權益法於綜合財務 報表內入賬。

財務報表附註

31 December 2020 於二零二零年十二月三十一日 (Expressed in Renminbi unless otherwise indicated) (除另有註明者外,以人民幣列值)

19.Investments in associates (continued)

Summarised financial information of the material associates, adjusted for any differences in accounting policies, and reconciled to the carrying amounts in the consolidated financial statements, is disclosed below:

19.於聯營公司的投資(續)

主要聯營公司的財務資料概要經任何會計政 策差異調整及與綜合財務報表內賬面值對賬 後披露如下:

		2020 二零二零年 RMB′000 人民幣千元	2019 二零一九年 RMB'000 人民幣千元
Share of the associates' loss for the year	本年度應佔聯營公司虧損的 份額	157	1,330
Share of the associates' total comprehensive loss	應佔聯營公司全面虧損總額	157	1,330
Aggregate carrying amount of the Group's investments in the associates	本集團於聯營公司之投資 賬面總額	_	157

20. Equity investments designated at fair value through other comprehensive income

20.以公允價值計量且其變動計入其他綜合收益的權益投資

		2020 二零二零年 RMB′000 人民幣千元	2019 二零一九年 RMB′000 人民幣千元
Equity investments designated at fair value through other comprehensive income Unlisted equity investments, at fair value Jinzhou Runyang Energy Trading Co., Ltd. Jiangsu Yueyang Photovoltaic Technology	以公允價值計量且其變動計入 其他綜合收益的權益投資 非上市權益投資,按公平值 錦州潤陽能源商貿有限公司 江蘇悦陽光伏科技有限公司	190	_
Co., Ltd.		_	1,800

In July 2019, the Group invested RMB1,800,000 in cash for 15% equity interest of Jiangsu Yueyang Photovoltaic Technology Co., Ltd. ("Jiangsu Yueyang"), a photovoltaic product manufacturer which commenced production in November 2019. On 31 March 2020, Jinzhou Yangguang Energy Co., Ltd ("Jinzhou Yangguang"), a wholly-owned subsidiary of the Company, further injected capital amounting to RMB31,200,000 into Jiangsu Yueyang and increased its equity interest in Jiangsu Yueyang from 15% to 28%.

於二零一九年七月,本集團以現金人民幣1,800,000元購買江蘇悅陽光伏科技有限公司(「江蘇悅陽」)15%的股權,江蘇悅陽是一間光伏產品製造商並於二零一九年十一月投產。於二零二零年三月三十一日,本集團一間全資公司,錦州陽光能源有限公司(「錦州陽光」)進一步向江蘇悅陽注資人民幣31,200,000元,並將其於江蘇悅陽的股權由15%增加至28%。

財務報表附註

31 December 2020 於二零二零年十二月三十一日 (Expressed in Renminbi unless otherwise indicated) (除另有註明者外,以人民幣列值)

20. Equity investments designated at fair value through other comprehensive income (continued)

On 1 April 2020. Jinzhou Yangguang and other investors entered into an acting-in-concert agreement which became effective on 1 April 2020. According to the acting-in-concert agreement, other investors agreed to exercise the board members' and shareholder's vote in concert with Jinzhou Yangguang. Accordingly, the Directors considered that the Company has obtained control over Jiangsu Yueyang and have consolidated Jiangsu Yueyang's financial position and performance into the Group's consolidated financial statements since 1 April 2020.

In July 2020, the Group invested RMB190,000 in cash for 19% equity interest of Jinzhou Runyang Energy Trading Co., Ltd., a photovoltaic product trading company which commenced business in June 2019.

21. Deferred tax

The components of deferred tax assets/(liabilities) recognised in the consolidated statement of financial position and the movements during the year are as follows:

20.以公允價值計量且其變動計入其 他綜合收益的權益投資(續)

於二零二零年四月一日,錦州陽光與其他投 資者簽訂了一致行動人協議,該協議於二零 二零年四月一日生效。根據該一致行動人協 議,其他投資者同意與錦州陽光共同行使董 事會成員和股東的投票權。因此,本公司董事 認為,自二零二零年四月一日起,本公司已取 得對江蘇悦陽的控制權,並將其財務狀況和 業績合併到本集團的合併財務報表中。

於二零二零年十月,本集團以現金人民幣 190,000元購買錦州潤陽能源商貿有限公司 19%的股權,錦州潤陽能源商貿有限公司是 一間光伏產品貿易商並於二零一九年六月開 始營運。

21. 遞延税項

於綜合財務狀況表確認的遞延税項資產/(負 債)的項目及年內變動如下:

		Deferred income	Fair value adjustment on business combination 業務合併的	Provision for doubtful debt and inventories 呆賬及	Depreciation allowance in excess of related depreciation 折舊撥備	Provision for warranties	Losses available for offsetting against future taxable profits 可供日後 應納税利潤	Others	Total
		遞延收入 RMB′000 人民幣千元	公平值 RMB'000 人民幣千元	存貨撥備 RMB′000 人民幣千元	超逾相關折舊 RMB′000 人民幣千元	保用撥備 RMB'000 人民幣千元	抵銷的虧損 RMB′000 人民幣千元	其他 RMB'000 人民幣千元	總計 RMB'000 人民幣千元
At 1 January 2019 (Charged)/credited to profit or loss (note 11)	於二零一九年一月一日 於損益(扣除)/計入(附註11)	-	(2,638) 74	5,069 (4,898)	(40) 40	21,175 (15,377)	21,765	- -	45,331 (31,322)
At 31 December 2019	於二零一九年十二月三十一日	_	(2,564)	171	_	5,798	10,604	_	14,009
At 1 January 2020 (Charged)/credited to profit or loss (note 11)	於二零二零年一月一日 於損益(扣除)/計入(附註11)	6,005	(2,564)	171 (171)	_ _	5,798 (2,141)	10,604	— (1,286)	14,009 (8,124)
At 31 December 2020	於二零二零年十二月三十一日	6,005	(2,491)	_	_	3,657	_	(1,286)	5,885

財務報表附註

31 December 2020 於二零二零年十二月三十一日 (Expressed in Renminbi unless otherwise indicated) (除另有註明者外,以人民幣列值)

21. Deferred tax (continued)

At 31 December 2020, the Group has not recognised deferred tax assets in respect of unused tax losses of RMB1,644,843,000 (31 December 2019: RMB1,189,560,000) and RMB163,954,000 (31 December 2019: RMB209,192,000) attributable to its subsidiaries in Mainland China and Hong Kong, respectively, and certain deductible temporary differences of RMB155,618,000 (31 December 2019: RMB190,748,000), as it is not probable that future taxable profits against which the losses or deductible temporary differences can be utilised will be available in the relevant tax jurisdictions and entities.

Included in the unrecognised tax losses, RMB163,954,000 (31 December 2019: RMB209,192,000) may be carried forward indefinitely and the remaining balance will expire at various dates up to 2024.

Pursuant to the PRC Corporate Income Tax Law, a 10% withholding tax is levied on dividends declared to foreign investors from the foreign investment enterprises established in Mainland China. The requirement is effective from 1 January 2008 and applies to earnings after 31 December 2007. A lower withholding tax rate may be applied if there is a tax treaty between Mainland China and the jurisdiction of the foreign investors. For the Group, the applicable rate is 5% or 10%. The Group is therefore liable for withholding taxes on dividends distributed by those subsidiaries established in Mainland China in respect of earnings generated from 1 January 2008.

21. 遞延税項(續)

於二零二零年十二月三十一日,本集團並無就分別於中國大陸及香港的附屬公司人民幣1,644,843,000元(二零一九年十二月三十一日:人民幣163,954,000元(二零一九年十二月三十一日:人民幣209,192,000元)的應佔未動用稅項虧損及若干可扣減暫時差額人民幣155,618,000元(二零一九年十二月三十一日:人民幣190,748,000元)確認遞延稅項資產,原因為相關稅務司法權區及實體不大可能會有未來應課稅利潤以供動用虧損或可扣減暫時差額。

未確認税項虧損中的人民幣163,954,000元(二零 一九年十二月三十一日:人民幣209,192,000元)可無限期結轉,餘額將於截至二零二四年的不同日期屆滿。

根據中國企業所得稅法,對在中國內地設立的外商投資企業向外國投資者宣告的股息徵收10%的預提稅。該要求自二零零八年一月一日起生效,適用於二零零七年十二月三十一日之後的收入。如果中國大陸與外國投低的管轄區之間有稅收協定,則可適用較低的預提稅率。對於本集團,適用稅率為5%或10%。因此,對於自二零零八年一月一日以來產生的收益,在中國大陸設立的子公司所分配的股息,本集團有責任代扣代繳稅款。

財務報表附註

31 December 2020 於二零二零年十二月三十一日 (Expressed in Renminbi unless otherwise indicated) (除另有註明者外,以人民幣列值)

22.Inventories

22.存貨

- (a) Inventories in the consolidated statement of financial position comprise:
- (a) 綜合財務狀況表所載存貨包括:

	2020 二零二零年 RMB′000 人民幣千元	2019 二零一九年 RMB'000 人民幣千元
Materials and supplies 材料及供應品 Finished goods 製成品 Less: Write-down of inventories to net 减:存貨撇減至可變現淨值 realisable value	297,305 158,785 (21,003)	248,263 161,665 (15,818)
	435,087	394,110

- (b) The analysis of the amount of inventories sold is as follows:
- (b) 已售的存貨金額分析如下:

	2020 二零二零年 RMB′000 人民幣千元	2019 二零一九年 RMB'000 人民幣千元
Carrying amount of inventories sold 已售存貨的賬面值 Write-down/(reversal of write-down) of 存貨撇減/撇減回沖 inventories	5,053,051 5,185	3,774,729 (27,005)
	5,058,236	3,747,724

財務報表附註

31 December 2020 於二零二零年十二月三十一日 (Expressed in Renminbi unless otherwise indicated) (除另有註明者外,以人民幣列值)

23. Trade, bills receivables and contract assets 23. 應收貿易賬款、應收票據及合約資產

		2020 二零二零年 RMB′000 人民幣千元	2019 二零一九年 RMB'000 人民幣千元
Trade receivables Bills receivable Less: Impairment	應收貿易賬款 應收票據 減:減值	1,240,634 686,613 (130,932)	1,286,963 80,310 (92,669)
		1,796,315	1,274,604
Contract assets Less: Impairment	合約資產 減:減值	131,935 (384)	362 (49)
		131,551	313
		1,927,866	1,274,917

The contract assets primarily relate to the Group's right to consideration for work completed and not billed because the rights are conditioned on the Group's future performance in satisfying the respective performance obligations at the reporting date on processing and construction contracts. Upon completion of service and acceptance by customers, the amounts recognised as contract assets are reclassified to trade receivables.

As at 31 December 2020, bills receivable amounting to RMB260,637,000 (31 December 2019: RMB52,828,000), together with pledged deposits amounting to RMB632,615,000 (31 December 2019: RMB298,489,000) had been pledged as security to banks for issuing bills payable to suppliers amounting to RMB1,112,661,000 (31 December 2019: RMB377,194,000). As at 31 December 2020, borrowings amounting to RMB101,770,000 were secured by certain of the Group's trade receivables with a carrying amount of RMB101,770,000 (31 December 2019: Nil).

合約資產主要與本集團考慮已完成而未結算的工作有關,因為該等權利取決於本集團於報告日期在履行加工及建築合約時履行各自履約責任的未來表現。在完成服務和客戶接受後,確認為合約資產的金額將重新分類為貿易應收款項。

於二零二零年十二月三十一日,應收票據人民幣260,637,000(二零一九年十二月三十一日:人民幣52,828,000元)以及已抵押存款人民幣632,615,000元(二零一九年十二月三十一日:人民幣298,489,000元)作為銀行用以開具應付供應商的票據人民幣1,112,661,000元(二零一九年十二月三十一日:人民幣377,194,000)。於二零二零年十二月三十一日,借款人民幣101,770,000元以本集團部分應收貿易賬款帳面值人民幣101,770,000元作抵押(二零一九年十二月三十一日:無)。

財務報表附註

31 December 2020 於二零二零年十二月三十一日 (Expressed in Renminbi unless otherwise indicated) (除另有註明者外,以人民幣列值)

23.Trade, bills receivables and contract assets (Continued)

An ageing analysis of the trade and bills receivables as at the end of the reporting period, based on the invoice date and net of loss allowance, is as follows:

23.應收貿易賬款、應收票據及合約資產(續)

於報告期間結算日,扣除呆賬撥備後的應收貿易賬款及票據的賬齡按發票日期分析如下:

		2020 二零二零年 RMB′000 人民幣千元	2019 二零一九年 RMB'000 人民幣千元
Within 1 year 1 to 2 years 2 to 3 years	一年內 一至二年 二至三年	1,428,642 295,321 58,443	971,384 171,110 119,270
Over 3 years	超過三年	13,909	12,840

The Group normally grant a credit period of 30 to 90 days to its customers. However, regarding domestic photovoltaic module sales, some trade receivables are granted longer credit period of up to 180 days depending on the construction period of photovoltaic power plants.

The movements in the loss allowance for impairment of trade, bills receivables and contract assets are as follows:

本集團一般給予客戶30至90日的信貸期。但針 對國內之組件銷售,部分應收帳款的回收需 取決於電站建設的工程週期,賬款信貸期較 長,達180天。

年內應收貿易賬款、應收票據及合約資產減 值撥備變動如下:

		2020	2019
		二零二零年	二零一九年
		RMB'000	RMB'000
		人民幣千元	人民幣千元
At the beginning of year	於年初	92,718	118,202
Impairment losses	已確認減值損失	38,598	4,976
Amount written off as uncollectible	撇銷為不可收回之款項	_	(30,460)
At the end of year	於年末	131,316	92,718

An impairment analysis is performed at each reporting date using a provision matrix to measure expected credit losses. The calculation reflects the probability-weighted outcome, the time value of money and reasonable and supportable information that is available at the reporting date about past events, current conditions and forecasts of future economic conditions. Generally, trade receivables are written off if the Group is satisfied that recovery of the amount is remote.

於各報告日期採用撥備矩陣進行減值分析, 以計量預期信貸虧損。該計算反映概率加權 結果、貨幣時值及於報告日期可得的有關過 往事項、當前狀況及未來經濟條件預測的合 理及可靠資料。一般而言,如本集團納該金額 的回收率較低時,應收貿易款項則予以撤銷。

財務報表附註

31 December 2020 於二零二零年十二月三十一日 (Expressed in Renminbi unless otherwise indicated) (除另有註明者外,以人民幣列值)

23.Trade, bills receivables and contract assets (Continued)

Affected by the outbreak of COVID-19 in 2020, part of the photovoltaic power station project construction was delayed, and credit period of some large-scale state-owned enterprises and multinational enterprises was extended. In response to the overall market credit risk increase caused by this change, management assessed credit risk of large-scale state-owned enterprises and multinational enterprises, made the provision for impairment loss accordingly.

The Group applies the simplified approach to the provision for expected credit losses prescribed by HKFRS 9, which permits the use of lifetime expected loss provision for all trade debtors. To measure the expected credit loss on trade debtors, trade debtors have been grouped based on shared credit risk characteristics and the ageing.

Set out below is the information about the credit risk exposure on the Group's trade receivables using provision matrix:

As at 31 December 2020

Large-scale state-owned enterprises, multinational enterprises and related parties

23.應收貿易賬款、應收票據及合約資產(續)

受新冠疫情的影響,部分光伏電站項目建設被推遲,以致一些大型國有企業及跨國企業的信用期延長。為應對此變化導致的整體市場信用風險增加,管理層評估了大型國有企業和跨國企業的信用風險,並相應計提了減值準備。

香港財務報告準則第9號準則允許對所有貿易債務方使用預計剩餘週期內計提壞賬損失的方法,因此本集團採用了簡化方法計提預期壞賬損失。當計算預期信貸虧損時,我們按照信貸風險特徵和賬齡對貿易債權人進行分類。

下表載列本集團使用撥備矩陣計算的應收貿易款項的信貸風險資料:

於二零二零年十二月三十一日 大型國有企業、跨國企業和關聯方

		Within 1 year 一年內	Between 1 and 2 years 一年至二年	Between 2 and 3 years 二年至三年	Between 3 and 4 years 三年至四年	Over 4 years 超過四年	Total 總計
Expected credit loss rates Gross carrying amount (RMB'000)	預期信貸虧損率 賬面總值(人民幣千元)	0.32% 626,341	2.06% 301,463	13.74% 85,494	31.69% 19,377	_	1,032,675
Expected credit losses (RMB'000)	預期信貸虧損 (人民幣千元)	2,002	6,199	11,750	6,140	_	26,091

Except for large-scale state-owned enterprises, multinational enterprises and related parties

除大型國有企業、跨國企業和關聯方外

		Within 1 year 一年內	Between 1 and 2 years 一年至二年	Between 2 and 3 years 二年至三年	Between 3 and 4 years 三年至四年	Over 4 years 超過四年	Total 總計
Expected credit loss rates Gross carrying amount (RMB'000) Expected credit losses (RMB'000)	預期信貸虧損率 賬面總值(人民幣千元) 預期信貸虧損	9.01% 254,118	40.43% 94	59.96% 6,774	70.29% 2,265	100% 76,643	339,894
•	(人民幣千元)	22,890	38	4,062	1,592	76,643	105,225

財務報表附註

31 December 2020 於二零二零年十二月三十一日 (Expressed in Renminbi unless otherwise indicated) (除另有註明者外,以人民幣列值)

23. 應收貿易賬款、應收票據及合約 23. Trade, bills receivables and contract assets 資產(續) (Continued)

As at 31 December 2019

於二零一九年十二月三十一日

		Within 1 year 一年內	Between 1 and 2 years 一年至二年	Between 2 and 3 years 二年至三年	Between 3 and 4 years 三年至四年	Over 4 years 超過四年	Total 總計
Expected credit loss rates Gross carrying amount (RMB'000) Expected credit losses (RMB'000)	預期信貸虧損率 賬面總值(人民幣千元) 預期信貸虧損	13.98% 154,455	45.37% 24,918	61.43% 6,634	68.37% 49,313	100% 21,978	257,298
	(人民幣千元)	21,595	11,304	4,076	33,716	21,978	92,669

As at 31 December 2019, the Group has assessed that the expected loss rate for trade receivables from large-scale stateowned enterprises, multinational enterprises and related parties was minimal since these enterprises have a strong capacity to meet their contractual cash flow obligations in the near term and no bad debt experienced in the past. The Directors are of the opinion that these trade receivables from these parties will be probably recoverable. Based on the assessment of credit risks characteristics, no provision for trade receivables from largescale state-owned enterprises, multinational enterprises and related parties was provided as at 31 December 2019.

於二零一九年十二月三十一日,本集團經評 估後認為來自大型國有企業、跨國企業及關 聯方的應收貿易賬款的預期損失率極低,因 該等企業於短期內有充足的能力履行其在合 同中的合同現金流量義務, 而過去亦沒有不 良債務的記錄。董事認為,該等應收的貿易應 收款項很可能會收回。根據信貸風險特徵評 估,於二零一九年十二月三十一日,未計提大 型國有企業,跨國企業及關聯方的應收貿易 賬款的減值撥備。

財務報表附註

31 December 2020 於二零二零年十二月三十一日 (Expressed in Renminbi unless otherwise indicated) (除另有註明者外,以人民幣列值)

24. Prepayments, other receivables and other 24. 預付款項、按金及其他應收 assets 款項

		2020 二零二零年 RMB'000 人民幣千元	2019 二零一九年 RMB'000 人民幣千元
Prepayments for raw materials Deductible value-added tax Other receivables	原材料的預付款項 可扣減增值税 其他應收款項	186,217 143,973 22,973	262,112 61,198 33,966
		353,163	357,276
Impairment allowance	減值撥備	_	(6,800)
		353,163	350,476

Other receivables mainly represent deposits and staff advances, and an impairment analysis is performed at each reporting date by considering the probability of default. Except the separate item of prepayments which have already been impaired, as the financial assets included in the above balances relate to receivables for which there was no recent history of default, no impairment was provided during the year.

其他應收款項主要為按金及員工墊款,並於各報告日期通過考慮違約概率進行減值分析。除已經減值的單項預付款項外,由於上述金額內有關應收款項的財務資產近期並無拖欠記錄,故並無於年內提供減值。

25. Pledged deposits

Certain of the Group's bank deposits were pledged to secure bank loans and other banking facilities granted to the Group as follows:

25.已抵押存款

本集團若干銀行存款已就本集團獲授的銀行 貸款及其他銀行融資作出抵押,載列如下:

		2020 二零二零年 RMB′000 人民幣千元	2019 二零一九年 RMB'000 人民幣千元
Pledged as security for bills receivables Pledged as security for bank loans Others	抵押作為應收票據的抵押品 抵押作為銀行貸款的抵押品 其他	659,094 — 27,006	298,489 63,426 41,276
		686,100	403,191

The effective annual interest rate for pledged deposits with banks was 0.45% for the year ended 31 December 2020 (2019: 1.22%).

截至二零二零年十二月三十一日止年度,已 抵押予銀行的存款的實際年利率為0.45厘(二 零一九年:1.22厘)。

財務報表附註

31 December 2020 於二零二零年十二月三十一日 (Expressed in Renminbi unless otherwise indicated) (除另有註明者外,以人民幣列值)

26. Cash and cash equivalents

26. 現金及現金等價物

2020 二零二零年 RMB'000 人民幣千元

2019 二零一九年 RMB'000 人民幣千元

Cash and bank balances

現金及銀行結餘

456,265

396,854

Cash and bank balances totalling RMB256,746,000 (31 December 2019: RMB146,637,000) as at 31 December 2020 are denominated in RMB. The RMB is not freely convertible into other currencies, however, under Mainland China's Foreign Exchange Control Regulations and Administration of Settlement, Sale and Payment of Foreign Exchange Regulations, the Group is permitted to exchange RMB for other currencies through banks authorised to conduct foreign exchange business.

Cash at banks earns interest at floating rates based on daily bank deposit rates. The bank balances and pledged deposits are deposited with creditworthy banks with no recent history of default.

於二零二零年十二月三十一日的現金及銀行 結餘合共人民幣256,746,000元(二零一九年 十二月三十一日:人民幣146,637,000元)以人 民幣列值。人民幣不可自由兑換為其他貨幣。 然而,根據中國外匯管制條例及結匯、售匯及 付匯管理規定,本集團獲批准透過授權銀行 將人民幣兑換作外幣以進行外匯業務。

銀行現金根據日常銀行存款利率按浮動利率 賺取利息。銀行結餘及已抵押存款已存入近 期並無欠款記錄且信用良好的銀行。

財務報表附註

31 December 2020 於二零二零年十二月三十一日 (Expressed in Renminbi unless otherwise indicated) (除另有註明者外,以人民幣列值)

27.Interest-bearing borrowings and Other 27.計息借貸 Borrowings

		Notes 附註		December 20 家年十二月三 Maturity 到期			ecember 20 年十二月三 Maturity 到期	
Current: Bank loans — secured Bank loans — guaranteed Other loans — secured Other loans — guaranteed	流動: 銀行貸款 — 有抵押 銀行貸款 — 已擔保 其他貸款 — 已擔押 其他貸款 — 已擔保	(a) (b) (c)	3.640-7.500 2.625-9.000 0.000-7.500 5.000-5.475	2021 2021 2021 2021	1,112,125 717,603 511,447 11,637	5.655–9.000 4.440–7.140 — 5.475	2020 2020 — 2020	862,881 799,615 — 10,464
Current portion of long-term borrowings: Other loans — guaranteed Total	長期借貸的流動部分: 其他貸款 — 已擔保 合計	(b)	1.600-6.000	2021	122,707	1.600-7.500	2020	7,954 1,680,914
Non-current: Other loans — guaranteed Total	非流動: 其他貸款 — 已擔保 合計	(b)	1.600	2022-2023	4,060	1.600-7.500 2	2021–2023	129,325 129,325

- (a) The bank borrowings of the Group are secured by:
 - (i) the Group's property, plant and equipment with the net book value of RMB932,208,000 (2019: RMB749,463,000);
 - (ii) the Group's right-of-use assets amounting to RMB106,391,000 (2019: RMB69,843,000); and
 - (iii) no deposits of the Group were used to secure bank borrowings as at 31 December 2020 (2019: RMB63,426,000).
- (b) Certain subsidiaries' borrowings are guaranteed by the other subsidiaries of the Group.
- (c) Other loans of the Group are secured by:
 - the Group's property, plant and equipment with the net book value of RMB4,410,000;
 - (ii) the Group's bills receivable amounting to RMB403,677,000; and
 - (iii) the Group's trade receivables amounting to RMB101,770,000, further details are disclosed in note 40 to the financial statements.

- (a) 本集團之銀行借貸以下列方式作抵押:
 - (i) 集團的物業、廠房及設備,賬面淨值 為人民幣932,208,000元(二零一九 年:人民幣749,463,000元);
 - (ii) 集團的使用權資產為人民幣 106,391,000元(二零一九年:人民幣 69,843,000元):及
 - (iii) 集團的存款均未用於抵押銀行借貸 (二零一九年:人民幣63,426,000 元)。
- (b) 若干附屬公司的借款由本集團其他附屬 公司擔保。
- (c) 本集團之其他貸款以下列方式作抵押:
 - (i) 集團的物業、廠房及設備,賬面淨值 為人民幣4,410,000元;
 - (ii) 集團的應收票據為人民幣 403,677,000元:及
 - (iii) 集團的應收貿易賬款為人民幣 101,770,000元,詳情於附註40披露。

財務報表附註

31 December 2020 於二零二零年十二月三十一日 (Expressed in Renminbi unless otherwise indicated) (除另有註明者外,以人民幣列值)

27.Interest-bearing borrowings and Other Borrowings (continued) 27.計息借貸(續)

		2020 二零二零年 RMB′000 人民幣千元	2019 二零一九年 RMB′000 人民幣千元
Analysed into: Bank loans repayable: Within one year or on demand	分析為: 須予償還的銀行貸款: 一年內或按要求	1,829,728	1,662,496
Other borrowings repayable: Within one year In the second year In the third to fifth years, inclusive	須予償還的其他借貸: 一年內 第二年 第三至五年・包括 首尾兩年	645,791 2,706 1,354	18,418 126,689 2,636
		649,851	147,743
		2,479,579	1,810,239

28. Trade and bills payables

28. 應付貿易賬款及票據

		2020 二零二零年 RMB'000 人民幣千元	2019 二零一九年 RMB′000 人民幣千元
Trade payables Bills payable	應付貿易賬款 應付票據	802,769 1,208,444	694,660 807,964
		2,011,213	1,502,624

財務報表附註

31 December 2020 於二零二零年十二月三十一日 (Expressed in Renminbi unless otherwise indicated) (除另有註明者外,以人民幣列值)

28.Trade and bills payables (continued)

(a) The ageing analysis of trade and bills payables at the end of the reporting period, based on the invoice date, is as follows:

28. 應付貿易賬款及票據(續)

(a) 於報告期間結算日,應付貿易賬款及票據的賬齡按發票日期分析如下:

	2020 二零二零年 RMB'000 人民幣千元	2019 二零一九年 RMB'000 人民幣千元
Within 1 month	561,240 589,883 779,100 63,959 17,031	263,656 470,864 604,466 137,950 25,688
	2,011,213	1,502,624

The trade payables are non-interest-bearing and are normally settled on 90-day credit terms.

(b) As at 31 December 2020, the Group's bills payable of RMB1,112,661,000 (31 December 2019: RMB377,194,000) were secured by Group's bills receivable of RMB260,637,000 (31 December 2019: RMB52,828,000) and by Group's pledged deposits of RMB632,615,000 (31 December 2019: RMB298,489,000).

貿易應付款項為免息,通常按90天的期限 結算。

(b) 於二零二零年十二月三十一日,本集團人民幣1,112,661,000元(二零一九年十二月三十一日:人民幣377,194,000元)的應付票據以本集團人民幣260,637,000元(二零一九年十二月三十一日:人民幣52,828,000元)的應收票據以及人民幣632,615,000元(二零一九年十二月三十一日:人民幣298,489,000)的已抵押存款作抵押。

財務報表附註

31 December 2020 於二零二零年十二月三十一日 (Expressed in Renminbi unless otherwise indicated) (除另有註明者外,以人民幣列值)

29. Other payables and accruals

29.其他應付款項及應計開支

		2020 二零二零年 RMB′000 人民幣千元	2019 二零一九年 RMB'000 人民幣千元
Payables for acquisition of property, plant and	購置物業、廠場及設備的		
equipment	應付款項	93,531	8,211
Payables for other taxes	其他應付税項	40,071	30,036
Payables for freight	應付運費	28,936	5,092
Payables for staff-related cost	應付員工相關款項	15,528	16,762
Dividends payable	應付股息	674	152
Other payables and accruals	其他應付款項和應計費用	83,583	8,483
		262,323	68,736

The above amounts are unsecured, interest-free and have no fixed terms of repayment.

上述金額為無抵押,免息且無固定還款期。

30. Contract liabilities

Details of contract liabilities are as follows:

30.合約負債

合約負債詳情如下:

		2020 二零二零年 RMB′000 人民幣千元	2019 二零一九年 RMB'000 人民幣千元
Sale of industrial products	銷售工業產品	61,318	265,979

Contract liabilities include short-term advances received to deliver industrial products. The decrease in contract liabilities in 2020 was mainly due to the decrease in short-term advances received from customers in relation to the sale of industrial products at the end of the year.

合約負債包括提供工業產品的短期預收款。 二零二零年年內合約負債減少主要是由於年 底為向客戶銷售工業產品所產生的短期預收 款減少所致。

財務報表附註

31 December 2020 於二零二零年十二月三十一日 (Expressed in Renminbi unless otherwise indicated) (除另有註明者外,以人民幣列值)

31. Provisions

31. 撥 備

		Provision for warranties	Provision for inventory purchase commitments 存貨購買	Total
		保用撥備	承擔撥備	總計
		RMB'000	RMB'000	RMB'000
		人民幣千元	人民幣千元	人民幣千元
At 1 January 2019	於二零一九年一月一日	109,018	48,883	157,901
Provisions made	所作撥備	18,394	_	18,394
Exchange adjustments	匯 兑 調 整		804	804
At 31 December 2019	於二零一九年十二月三十一日	127,412	49,687	177,099
At 1 January 2020	於二零二零年一月一日	127,412	49,687	177,099
Provisions made Reversal	所作撥備	24,075 —	(50,423)	24,075 (50,423)
Exchange adjustments	匯兑調整	_	736	736
At 31 December 2020	於二零二零年十二月三十一日	151,487	_	151,487

The Group's photovoltaic modules were typically sold with a 2-year or 5-year warranty for defects in materials and workmanship, and a 10-year or 25-year minimum power output warranty against declines of initial power generation capacity of more than 10% and 20%, respectively from the date of delivery. The Group has the obligation to repair or replace solar modules, under the terms of the warranty policy. The Group maintains warranty reserves to cover potential liabilities that could arise under these warranties.

本集團的光伏組件出售時一般附帶自交付日期起2年或5年物料損壞及人工保用,以及10年及25年最低電力輸出保證,分別保證電力輸出下降幅度不會多於初步發電產能10%及20%。根據保用政策條款,本集團有責任對太陽能組件進行維修或置換。本集團設有保用儲備以覆蓋該等保用項下的潛在負債。

財務報表附註

31 December 2020 於二零二零年十二月三十一日 (Expressed in Renminbi unless otherwise indicated) (除另有註明者外,以人民幣列值)

31. Provisions (continued)

The Group has adopted the estimation where the warranty obligation is the equivalent of 1% of photovoltaic modules' revenues, which is consistent with the practice of the solar industry of China. In light of the historical sharp decline and anticipated long-term decreasing trend of module prices, the Group believes that the average selling price of solar modules over the past two years would reflect the estimated warranty cost liability precisely, based on the historical experience and best estimation.

A subsidiary of the Group entered into a long-term supply contract (the "Supply Contract") with one of its suppliers in 2011, and made a non-refundable prepayment of US\$11.500.000 in 2012. As at 31 December 2014, the subsidiary recognised an impairment of US\$11,500,000 (equivalent to RMB70,369,000 on 31 December 2014) for the non-refundable prepayment and recognised a provision of US\$7,122,375 (equivalent to RMB43,582,000 on 31 December 2014) for the onerous contract.

On 27 April 2018, the supplier filed a complaint and a claim of a sum totalling approximately US\$391,000,000 against the subsidiary for the above alleged breach of the Supply Contract.

In May 2020, the Group reached a confidential settlement agreement with the supplier and executed the settlement agreement on 13 May 2020. Among the legally bound clauses in the agreement, the dispute has been settled and the related impact has been fully recognised in the financial statements.

31. 撥 備 (續)

本集團已採用相當於1%的光伏組件的收益用 於估算保用義務,其符合國內太陽能行業的 做法。鑑於組件價格歷史上的急劇下降和預 期長期下降的趨勢,根據歷史經驗和最佳估 算,本集團認為,以過去兩年太陽能組件的平 均銷售價格為基準,能準確反映估算保用成 本責任。

本集團一間附屬公司與其供應商之一於二零 一一年訂立長期供應合約(「供應合約」)並且 在二零一二年支付了不可退還的預付款 11.500.000美元。於二零一四年十二月三十一 日,該附屬公司確認不可退還預付款項減值 11,500,000美元(相當於二零一四年十二月 三十一日人民幣70,369,000元)並就有償合約 確認撥備7,122,375美元(相當於二零一四年 十二月三十一日人民幣43,582,000元)。

於二零一八年四月二十七日,供應商就上述 涉嫌違反供應合約的附屬公司提出了申訴和 總額約為391,000,000美元的索賠。

於二零二零年五月,本集團與該供應商達成 保密和解協議,並於二零二零年五月十三日 簽署和解協議。在該協議具有法律約束力的 條款中,糾紛已達成和解,相關財務影響已在 財務報表中充分確認。

財務報表附註

31 December 2020 於二零二零年十二月三十一日 (Expressed in Renminbi unless otherwise indicated) (除另有註明者外,以人民幣列值)

32. Deferred income

Various government grants have been received by the Group for generating export sales, participating in high-tech industry and constructing various manufacture and photovoltaic power plants in Jinzhou, Liaoning Province, Xining, Qinghai Province, Qujing, Yunnan Province and Yancheng, Jiangsu Province, the PRC.

Those government grants related to assets are recognised in the consolidated statement of financial position initially as deferred income and are amortised to profit or loss as other income over the useful lives of the assets.

33. Retirement benefit schemes

Employees of the Group's PRC subsidiaries are required to participate in a defined contribution retirement benefit scheme administered and operated by the local municipal government. The Group's PRC subsidiaries were required to make contributions to the scheme at 20% of the employees' salaries per annum to fund the retirement benefits of the employees.

The Group is required to participate in defined contribution retirement schemes administered and operated by the Bureau of Labour Insurance of Taiwan for employees employed in Taiwan. Under the schemes, the employer is required to make contributions to the schemes at 6% of the employees' relevant income. Contributions to the schemes vest immediately.

The Group also operates a Mandatory Provident Fund Scheme (the "MPF scheme") under the Hong Kong Mandatory Provident Fund Schemes Ordinance for employees employed under the jurisdiction of the Hong Kong Employment Ordinance. The MPF scheme is a defined contribution retirement plan administered by independent trustees. Under the MPF scheme, the employer and its employees are each required to make contributions to the plan at 5% of the employees' relevant income, subject to a cap of monthly relevant income of HK\$30,000. Contributions to the MPF scheme vest immediately.

The Group has no other material obligation for the payment of retirement benefits associated with the schemes beyond the contributions described above.

32. 遞延收入

本集團因產生出口銷售、從事高科技行業及 在中國遼寧省錦州、青海省西寧、雲南省曲靖 和江蘇省鹽城興建多個製造廠房及光伏電站 而獲得不同的政府補貼。

該等與資產有關的政府補貼最初於綜合財務 狀況表中確認為遞延收入,並按資產可使用 年期於損益內攤銷為其他收入。

33.退休福利計劃

本集團中國附屬公司僱員須參與由地方市政府管理及營辦的定額供款退休福利計劃。本集團中國附屬公司須按僱員年薪的20%向計劃作出供款,為僱員退休福利提供資金。

本集團須為受聘於台灣的僱員參加由台灣勞工保險局管理及營辦的定額供款退休計劃。 根據該等計劃,僱主須按僱員相關收入的6% 向計劃作出供款。向計劃作出的供款即時歸屬。

本集團亦已根據香港強制性公積金計劃條例, 為其受香港僱傭條例所管轄的僱員設立強制 性公積金計劃(「強積金計劃」)。強積金計劃為 定額供款退休計劃,由獨立受託人管理。強積 金計劃規定僱主及其僱員各自按僱員相關收入 入的5%向計劃作出供款,以每月相關收入 30,000港元為上限。向強積金計劃作出的供款 即時歸屬。

除上述供款外,本集團毋須就支付該等計劃 有關的退休福利承擔其他重大責任。

財務報表附註

31 December 2020 於二零二零年十二月三十一日 (Expressed in Renminbi unless otherwise indicated) (除另有註明者外,以人民幣列值)

34. Share capital

34.股本

Authorised and issued share capital

法定及已發行股本

		2020 二零二零年		2019 二零一	_
		No. of shares 股份數目	′000 千元	No. of shares 股份數目	′000 千元
Authorised:	法定:				
Ordinary shares of HK\$0.1 each	每股面值0.1港元的 普通股	5,000,000,000	HK\$500,000	5,000,000,000	HK\$500,000
Equivalent to	相當於		RMB450,000		RMB450,000
Ordinary shares, issued and fully paid:	已發行及繳足普通股:				
At 1 January Effect of TDR shares repurchased and cancelled (note 13)	於一月一日 回購和註銷台灣存託 憑證(附註13)	3,211,780,566 (68,009,433)	RMB276,727 RMB(5,860)	3,211,780,566 —	RMB276,727 —
At 31 December	於十二月三十一日	3,143,771,133	RMB270,867	3,211,780,566	RMB276,727

財務報表附註

31 December 2020 於二零二零年十二月三十一日 (Expressed in Renminbi unless otherwise indicated) (除另有註明者外,以人民幣列值)

34. Share capital (Continued)

The information about the Company's ordinary shares is set out below:

34.股本(續)

The information about the Company's ordinary shares is set out below:

	No. of shares issued and fully		
		paid 已發行及繳足	Amount
		股份數目	金額 RMB'000 人民幣千元
As at 31 December 2019 Repurchase of TDRs and cancellation of the underlying shares of such	於二零一九年十二月三十一日 購回台灣存託憑證及註銷 該等已購回台灣存託憑證	3,211,780,566	276,727
repurchased TDRs	之相關股份	(68,009,433)	(5,860)
As at 31 December 2020	於二零二零年十二月三十一日	3,143,771,133	270,867

The Company received a notice from the Taiwan Stock Exchange Corporation (the "Taiwan Stock Exchange") on 2 October 2019, whereby the Taiwan Stock Exchange indicated that it shall require the Taiwan Depositary Receipts (the "TDRs") of the Company to be delisted with effect from 12 November 2019 pursuant to the relevant rules of the Taiwan Stock Exchange as the net assets value of the Group fell below onethird of the sum of the share capital and the share premium of the Company as set out in the unaudited consolidated interim financial results of the Company for the six months ended 30 June 2019, which was determined pursuant to the relevant rules of the Taiwan Stock Exchange. Pursuant to the Taiwan Stock Exchange Corporation Procedures for Applications by TWSE Listed Companies for the Delisting of Securities (台灣證券 交易所股份有限公司上市公司申請有價證券終止上市處理程 序), the Company is obliged to repurchase 68,009,433 units of TDRs at an aggregate price of NTD51,211,098. Such 68,009,433 units of TDRs so repurchased by the Company have been surrendered to and cancelled by Mega International Commercial Bank Co., Ltd (兆豐國際商業銀行股份有限公司) as the depositary agent. The 68,009,433 underlying shares represented by such surrendered TDRs were transferred to the Company on 7 April 2020, and were cancelled accordingly on 2 June 2020.

本公司於二零一九年十月二日收到台灣證券 交易所的通知,根據台灣證券交易所的有關 規定,由於本集團截至二零一九年六月三十 日止六個月的本公司未經審核綜合中期財務 業績中的資產淨值低於本公司股本和股份溢 價之和的三分之一,台灣證券交易所要求本 公司之台灣存託憑證於二零一九年十一月十二 日起終止上市。根據台灣證券交易所股份有 限公司上市公司申請有價證券終止上市處理 程序,本公司有義務以總回購價新台幣 51,211,098元 回 購68,009,433份 台灣存託憑 證。該68,009,433份被本公司回購的台灣存託 憑證均已交還給存託機構,兆豐國際商業銀 行股份有限公司。而經由台灣存託憑證兑換 的68,009,433股股份則已於二零二零年四月七 日被轉讓給本公司,並於二零二零年六月二 日註銷。

財務報表附註

31 December 2020 於二零二零年十二月三十一日 (Expressed in Renminbi unless otherwise indicated) (除另有註明者外,以人民幣列值)

35. Reserves

(1) Share premium

The application of the share premium account is governed by the Companies Law of the Cayman Islands. The share premium is distributable.

(2) General reserve fund

Pursuant to the relevant PRC laws and the articles of association of the Company's subsidiaries established in the PRC, these PRC subsidiaries are required to transfer a minimum of 10% of their distributable profits after taxation based on their PRC statutory financial statements to the general reserve fund until the balance of the fund is at least half of the paid-in capital of the relevant subsidiaries. The amounts allocated to this reserve are determined by the respective boards of directors with reference to the minimum requirement.

For the entities concerned, the general reserve fund can be converted into capital in proportion to the equity holders' existing equity holdings, provided that the balance after such conversion is not less than 25% of the registered capital.

(3) Capital reserve

The capital reserve comprises the fair value of shares allotted and issued over the subscription costs and share options granted to employees of the Group.

(4) Exchange reserve

The exchange reserve comprises all exchange differences arising from the translation of the financial statements of the Group companies into the presentation currency. The reserve is dealt with in accordance with the accounting policy set out in note 2.4.

(5) Other reserve

Other reserve mainly represents the differences between considerations of acquisitions of equity interests from noncontrolling equity owners and the carrying amount of the proportionate net assets.

35. 儲備

(1) 股份溢價

股份溢價賬的應用受開曼群島公司法規 管。股份溢價可予分派。

(2) 一般儲備金

根據有關中國法律及本公司於中國註冊 成立的附屬公司的組織章程細則,此等 中國附屬公司須將其中國法定財務報表 所示的除税後可分派利潤最少10%轉撥 至一般儲備金,直至該儲備金結餘至少 達相關附屬公司實繳股本一半為止。各 自董事會經參照最低要求後, 釐定分配 至該儲備的金額。

就有關實體而言,一般儲備金可按權益 持有人現時的持股比例兑換為資本,惟 兑換後結餘不得少於註冊資本的25%。

(3) 資本儲備

資本儲備為配發及發行予本集團僱員的 股份超逾認購成本的部分以及授予彼等 的購股權的公平值。

(4) 匯兑儲備

雁兑儲備包括所有因換算本集團財務報 表至呈列貨幣而產生的匯兑差額。本儲 備按附註2.4所載會計政策處理。

(5) 其他儲備

其他儲備主要指向非控制性權益擁有人 收購股權的代價與按比例所佔資產淨值 的賬面值之間的差額。

財務報表附註

31 December 2020 於二零二零年十二月三十一日 (Expressed in Renminbi unless otherwise indicated) (除另有註明者外,以人民幣列值)

36.BUSINESS COMBINATION

In July 2019, a wholly-owned subsidiary of the Company, Jinzhou Yangguang Energy Co., Ltd ("Jinzhou Yangguang") together with other investors("other investors") established Jiangsu Yueyang Photovoltaic Technology Co., Ltd ("Jiangsu Yueyang"). Jiangsu Yueyang is a photovoltaic product manufacturer located in Yancheng, Jiangsu Province. The registered capital of Jiangsu Yueyang is RMB100,000,000, of which the Jinzhou Yangguang invested RMB1,800,000 in cash, and holds 6% of equity interest in Jiangsu Yueyang. In October 2019, one of the shareholders, transferred 9% of its registered equity interest of Jiangsu Yueyang to Jinzhou Yangguang, and 26% of its registered equity interest to other two fund companies, respectively. As of 31 December 2019, the Jinzhou Yangguang's equity interests increased from 6% to 15%. According to the articles of association of Jiangsu Yueyang, the directors of the Company considered that the Company did not have control, joint control or significant influence over Jiangsu Yueyang, which was accounted for as an equity investment at fair value through other comprehensive income since its investment. On 31 March 2020, the Jinzhou Yangguang's accumulated investment to Jiangsu Yueyang amounting to RMB33,000,000, representing 28% equity interest in Jiangsu Yueyang.

On 1 April 2020, Jinzhou Yangguang entered into an acting-in-concert agreement which became effective on 1 April 2020. According to the acting-in-concert agreement, other investors agreed to exercise the board members' and shareholder's vote in concert with the Company. Accordingly, the directors of the Company considered that the Company has obtained control over Jiangsu Yueyang and have consolidated Jiangsu Yueyang's financial position and performance into the Group's consolidated financial statements since 1 April 2020.

36.業務合併

於二零一九年七月,本公司的一間全資附屬 公司,錦州陽光能源有限公司(「錦州陽光」)與 其他投資者(「其他投資者」)共同成立江蘇悦 陽光伏科技有限公司(「江蘇悦陽」)。江蘇悦陽 是一家位於江蘇省鹽城市的光伏產品製造商。 江蘇悦陽的註冊資本為人民幣100,000,000 元,其中錦州陽光以現金出資人民幣 1.800.000元, 並持有江蘇悦陽6%的股權。於 二零一九年十月,其中一位股東分別將其江 蘇悦陽9%的計冊股權轉讓給錦州陽光,並將 其26%的註冊股權轉讓給其他兩家基金公司。 截至二零一九年十二月三十一日,錦州陽光 持有的股權從6%增加到15%。根據江蘇悦陽 的公司章程,本公司董事認為,本公司對江蘇 悦陽沒有控制權、共同控制權或重大影響力, 因為對江蘇悦陽的投資一直以公允價值計量 且其變動計入其他綜合收益。於二零二零年 三月三十一日,錦州陽光向江蘇悦陽的投資 累計人民幣33.000.000元, 佔江蘇悦陽28%的 股權。

於二零二零年四月一日,錦州陽光簽訂了一致行動人協議,該協議於二零二零年四月一日生效。根據該一致行動人協議,其他投資者同意與錦州陽光共同行使董事會成員和股東的投票權。因此,本公司董事認為,自二零二零年四月一日起,本公司已取得對江蘇悦陽的控制權,並將其財務狀況和業績合併到本集團的合併財務報表中。

財務報表附註

31 December 2020 於二零二零年十二月三十一日 (Expressed in Renminbi unless otherwise indicated) (除另有註明者外,以人民幣列值)

36.BUSINESS COMBINATION (Continued)

36.業務合併(續)

The fair values of the identifiable assets and liabilities of Jiangsu Yueyang as at the acquisition date were as follows:

於購買日,江蘇悦陽的可識別資產和負債的 公允價值如下:

		1 April 2020 二零二零年 四月一日 Fair value 公允價值 RMB'000 人民幣千元
Property, plant and equipment	物業、廠房及設備	122,000
Right-of-use assets	使用權資產	32,695
Construction in progress	在建工程	54,341
Accounts receivable and bills receivable	應收貿易賬款及票據	145,344
Inventories	存貨	115,001
Prepayments and other receivables	預付款項及其他應收款項	99,376
Cash and bank balances	現金及現金等價物	2,990
Accounts payable	應付貿易賬款	(262,243)
Accruals and other payables	應計開支及其他應付款項	(121,323)
Deferred income	遞延收入	(32,917)
Lease liabilities	租賃負債	(32,695)
Total identifiable net assets at fair value	總可識別淨資產的公允價值	122,569
Non-controlling interests	非控股權益	(88,291)
Share of net assets acquired	所購淨資產份額	34,278
Satisfied by:	以以下方式支付:	
Cash	現金	_
Fair value of previously held equity interest	先前持有的股權公允價值 先前持有的股權公允價值	34,278

財務報表附註

31 December 2020 於二零二零年十二月三十一日 (Expressed in Renminbi unless otherwise indicated) (除另有註明者外,以人民幣列值)

36.BUSINESS COMBINATION (Continued)

36.業務合併(續)

Details of the 28% equity interest held by the Company before the acquisition of Jiangsu Yueyang and the gains from the investment are as follows: 本公司在收購江蘇悦陽之前所持28%股權的 詳細情況以及從投資中獲得的收益如下:

		二零二零年 四月一日 RMB′000 人民幣千元
Initial investment cost Share of profit accumulated under the equity method	初始投資成本 權益法下應佔累計利潤	33,000
Book value of the investment in 28% equity of Jiangsu Yueyang on the acquisition date Fair value of the investment in 28% equity of Jiangsu Yueyang on the acquisition date (Note)	江蘇悦陽28%的股權投資於收購日的賬面 價值 江蘇悦陽28%的股權投資於收購日的公允 價值(附註)	33,000 34,278
Gain on previously held equity interest remeasured at acquisition-date fair value	以購買日的公允價值重新計量先前持有 的股權的收益	1,278

Note:

The fair value was determined based on the valuation report issued by an independent qualified valuer.

附註:

其公允價值是根據獨立合資格評估師出 具的評估報告而釐定。

An analysis of the cash flows in respect of the acquisition of Jiangsu Yueyang is as follows:

有關收購江蘇悦陽的現金流量的分析如下:

RMB'000

1 April 2020

Cash consideration	現金代價	—
Cash and bank balances acquired	獲得之現金和銀行結餘	2,990
Net inflow of cash and cash equivalents included in cash flows from investing activities	投資活動產生的現金流量中包括的現金 及現金等價物淨流入	2,990

財務報表附註

31 December 2020 於二零二零年十二月三十一日 (Expressed in Renminbi unless otherwise indicated) (除另有註明者外,以人民幣列值)

37. Notes to the consolidated statement of cash flows

(a) Major non-cash transactions

During the year, the Group had non-cash additions to right-of-use assets and lease liabilities of RMB52,094,000 (2019: RMB2,410,000) and RMB52,094,000 (2019: RMB2,410,000), respectively, in respect of lease arrangements for plant and equipment and land.

(b) Changes in liabilities arising from financing activities

37. 綜合現金流量表附許

(a) 重大非現金交易

年內,本集團就廠房,設備及土地的租賃 安排分別有非現金增加使用權資產及租 賃負債人民幣52,094,000(二零一九:人 民 幣2,410,000元) 及 人 民 幣52,094,000 (二零一九:人民幣2,410,000元)。

(b) 融資活動產生的負債變化

		Interest-bearing borrowings 計息借款 RMB'000 人民幣千元	Lease Liabilities 租賃負債 RMB'000 人民幣千元
At 31 December 2019	於二零一九年十二月三十一日	1,811,628	1,388
Changes from financing cash flows	融資現金流量的變化	162,504	(4,132)
New leases	新租賃	_	19,399
Interest expense	利息費用	_	2,335
Interest paid classified as operating	支付的利息分類為營業現金		
cash flow	流量	_	(2,335)
Increase arising from acquisition of a subsidiary	收購子公司產生的增加	_	32,695
At 31 December 2020	於二零二零年十二月三十一日	1,974,132	49,350
		Interest-bearing	
		borrowings	Lease Liabilities
		計息借款	租賃負債
		RMB'000	RMB'000
		人民幣千元	人民幣千元
At 1 January 2019	於二零一九年一月一日	1,790,457	2,410
Changes from financing cash flows	融資現金流量的變化	21,171	(1,022)
Interest expense	利息費用	21,171	127
Interest expense Interest paid classified as operating	支付的利息分類為營業現金	_	127
cash flow	又的的利思力與為宮未况並	_	(127)
	//10 <u></u>		

財務報表附註

31 December 2020 於二零二零年十二月三十一日 (Expressed in Renminbi unless otherwise indicated) (除另有註明者外,以人民幣列值)

37. Notes to the consolidated statement of cash flows (continued)

(c) Total cash outflow for leases

The total cash outflow for leases included in the statement of cash flows is as follows:

37.綜合現金流量表附註(續)

(c) 租賃現金流出總額

現金流量表中包括的租賃現金流出總額 如下:

	2020 二零二零年 RMB′000 人民幣千元	2019 二零一九年 RMB'000 人民幣千元
Within operating activities 於經營活動中 Within financing activities 於融資活動中	2,335 4,132	127 1,022
	6,467	1,149

38. Capital commitments

Capital commitments that relate to the purchase of property, plant and equipment outstanding at 31 December 2020 and 2019 not provided for in the financial statements are as follows:

38.資本承擔

有關購置物業、廠房及設備於二零二零年及 二零一九年十二月三十一日尚未償還且並未 在財務報表內撥備的資本承擔如下:

		2020 二零二零年 RMB'000 人民幣千元	2019 二零一九年 RMB'000 人民幣千元
Contracted but not provided for	已訂約但未計提撥備	523,136	9,907

財務報表附註

31 December 2020 於二零二零年十二月三十一日 (Expressed in Renminbi unless otherwise indicated) (除另有註明者外,以人民幣列值)

39. Related party transactions

In addition to the transactions and balances disclosed elsewhere in the financial statements, the Group had the following material related party transactions:

- (a) Key management personnel remuneration Key management personnel receive compensation in the form of fees, salaries, allowances, benefits in kind, discretionary bonuses and retirement scheme contributions. Details of key management personnel remuneration are disclosed in note 9.
- (b) Transactions with a director of a subsidiary and entities controlled by the directors of the Company/ the investor of a subsidiary

39.關聯方交易

除財務報表其他部分所披露的交易及結餘外 本集團有如下重大關聯方交易:

- (a) 主要管理人員薪酬 主要管理人員以袍金、薪金、津貼、實物 利益、酌情花紅及退休計劃供款的方式 收取酬金。主要管理人員薪酬詳情於附 註9披露。
- (b) 與附屬公司的一名董事及本公司董事/ 本公司附屬公司的投資者所控制的實體

	2020 二零二零年 RMB′000 人民幣千元	2019 二零一九年 RMB'000 人民幣千元
Sales of goods to: 銷售貨品予: the entities controlled by the directors of 本公司董事或董事的近親所控 the Company or close family members 制的實體 of the directors	_	77
Purchases of goods and services from: 向下列各方購買貨品及服務: the entities controlled by the directors of the Company or close family members 控制的實體		
of the directors the entities controlled by the investor of 本公司附屬公司的投資者所 a subsidiary 控制的實體	712 3,440	3,925
Receipt of short-term loan from: 收到以下來源的短期貸款: a director of a subsidiary 附屬公司的一名董事	12,445	
Repayment of principal of short-term loan	3,945	_
Repayment of interest of short-term loan 收到以下來源的短期貸款 from: 利息償還: a director of a subsidiary 附屬公司的一名董事	311	_

Note:

In the opinion of the directors, the transactions between the Group and the related parties were conducted in the ordinary and usual course of business and on normal commercial terms, and the pricing terms were based on the prevailing market prices.

附註:

董事認為,本集團與關聯方之間的交易是在一 般及日常業務過程中按正常商業條款進行,定 價條款乃按照當前的市場慣例。

財務報表附註

31 December 2020 於二零二零年十二月三十一日 (Expressed in Renminbi unless otherwise indicated) (除另有註明者外,以人民幣列值)

39.Related party transactions (continued)

(c) Outstanding balances with related parties

39. 關聯方交易(續)

(c) 與關聯方之間的尚未償還結餘

	2020 二零二零年 RMB′000 人民幣千元	2019 二零一九年 RMB'000 人民幣千元
Trade and bills receivables: 應收貿易賬款及票據: the associates of the Group 本集團聯營公司 the entities controlled by the directors of the Company or close family members 控制的實體	103	103
of the directors	_	17
	103	120
Prepayments and other receivables: 預付款項及其他應收款項: the entities controlled by the directors of the Company or close family members of the directors	_	3,000
Trade payables: 應付貿易賬款: the entities controlled by the directors of the Company or close family members of the directors' 應付貿易賬款: 本公司董事或董事的近親所 控制的實體	291	340
Short-term loan: 短期貸款 a director of a subsidiary 附屬公司的一名董事	8,189	_

Note:

The Group had an outstanding balance due to a director of a subsidiary amounted to HK\$9,730,000 (equivalent to RMB8,189,000) as at the end of the reporting period. This loan was received from a director of a subsidiary, and the loan is unsecured, with a 5% annual interest rate.

Except for the short-term loan from a director of a subsidiary, the other balances were unsecured, non-interest-bearing and repayable on demand. Trade receivables from and trade payables to related parties were repayable or to be settled on the respective credit terms.

附註:

於報告期末,本集團與一間附屬公司的一名董事的尚未償還結餘為9,730,000港元 (相當於人民幣8,189,000元)。 該貸款是從一間附屬公司的一名董事處獲得,該貸款為無抵押,年利率為5%。

除了從一間附屬公司的一名董事處獲得的短期 貸款外,其他餘額均為無抵押、免息及須按要求償還。 來自關聯方的應收賬款和應付賬款 應根據各自的信用條件償還或結算。

財務報表附註

31 December 2020 於二零二零年十二月三十一日 (Expressed in Renminbi unless otherwise indicated) (除另有註明者外,以人民幣列值)

40. Financial instruments by category

The carrying amounts of each of the categories of financial instruments as at the end of the reporting period are as follows:

2020

Financial assets

40.按類型劃分的財務工具

於報告期間結算日,各類財務工具的賬面值 如下:

二零二零年

財務資產

		Financial ass value throu comprehensi 公允價值 其他綜合收益 Debt investment 債務投資 RMB'000 人民幣千元	igh other ive income 直通過	Financial assets at amortised cost 以攤 成本列 財務資產 RMB'000 人民幣千元	Total 總計 RMB'000 人民幣千元
Equity investments designated 差 at fair value through other comprehensive income	通過其他綜合收益以 公允價值指定的股 權投資	_	190	_	190
	十入應收貿易賬款及 票據和合同資產的				
contract assets Financial assets included in prepayments, other	財務資產 十入預付款項、其他 應收款項及其他資	686,613	_	1,109,702	1,796,315
receivables and other assets	產的財務資產	_	_	22,973	22,973
	3.抵押存款	_	_	686,100	686,100
Financial assets included in long term prepayments and	見金及現金等價物 十入長期預付款項及 其他應收款項的財	_	_	456,265	456,265
other receivables	務資產	_	_	398	398
		686,613	190	2,275,438	2,962,241

Financial liabilities

財務負債

		Financial liabilities at amortised cost 以攤消成本列帳 的財務負債 RMB'000 人民幣千元	Total 總計 RMB′000 人民幣千元
Trade and bills payables	應付貿易賬款及票據	2,011,213	2,011,213
Financial liabilities included in other payables and accruals	計入其他應付款項及應計開支的 財務負債	206,050	206,050
Interest-bearing bank and other borrowings	計息銀行及其他借貸	2,479,579	2,479,579
		4,696,842	4,696,842

財務報表附註

31 December 2020 於二零二零年十二月三十一日 (Expressed in Renminbi unless otherwise indicated) (除另有註明者外,以人民幣列值)

40.Financial instruments by category (continued) 40.按類型劃分的財務工具(續)

2019

二零一九年

Financial assets

財務資產

		Financial assets at fair value through other comprehensive income		Financial assets at amortised cost 以攤消	Total
		公允價值 其他綜合收益 Debt	的財務資產 Equity	成本列帳的財務資產	總計
		investments 債務投資 RMB'000 人民幣千元	investments 股權投資 RMB'000 人民幣千元	RMB'000 人民幣千元	RMB'000 人民幣千元
Equity investments designated at fair value through other comprehensive income	通過其他綜合收益 以公允價值指定的 股權投資	_	1,800	_	1,800
Financial assets included in trade and bills receivables Financial assets included in prepayments, other	計入應收貿易賬款及 票據的財務資產 計入預付款項、其他 應收款項及其他資	80,310	_	1,194,294	1,274,604
receivables and other assets Pledged deposits Cash and cash equivalents	產的財務資產 已抵押存款 現金及現金等價物	_ _ _	_ _ _	33,966 403,191 396,854	33,966 403,191 396,854
		80,310	1,800	2,028,305	2,110,415
Financial liabilities		Ę	財務負債		
			amor 以攤消, 的	Financial bilities at tised cost 成本列帳 財務負債 RMB'000	Total 總計 RMB'000
				民幣千元	人民幣千元
Trade and bills payables Financial liabilities included in oth		項及應計開支的	1	,502,624	1,502,624
payables and accruals (note 29 Interest-bearing bank and other borrowings	財務負債(附註 計息銀行及其他化		1	21,787	21,787 1,810,239
				3,334,650	3,334,650

財務報表附註

31 December 2020 於二零二零年十二月三十一日 (Expressed in Renminbi unless otherwise indicated) (除另有註明者外,以人民幣列值)

40. Financial instruments by category (continued)

Transfers of financial assets

At 31 December 2020, the Group endorsed certain bills receivable accepted by banks in Mainland China (the "Endorsed Bills") with a carrying amount of RMB403,677,000 to certain of its suppliers in order to settle the trade payables due to such suppliers (the "Endorsement"), and factored certain trade receivables("Accounts Receivable Factor") with a carrying amount of RMB101,770,000 to banks in Mainland China to obtain the cash and cash equivalent(the "Factoring"). In the opinion of the directors, the Group has retained the substantial risks and rewards, which include default risks relating to such Endorsed Bills and Accounts Receivable Factor, and accordingly, it continued to recognise the full carrying amounts of the Endorsed Bills and Accounts Receivable Factor. Subsequent to the Endorsement and the Factoring, the Group did not retain any rights on the use of the Endorsed Bills and the Accounts Receivable Factor, including the sale, transfer or pledge of the Endorsed Bills and the Accounts Receivable Factor to any other third parties. The aggregate carrying amount of the trade payables settled, cash and cash equivalent obtained by the Endorsed Bills and the Accounts Receivable Factor during the year was RMB403,677,000 and RMB101,770,000 respectively as at 31 December 2020.

41. Fair value and fair value hierarchy of financial instruments

The carrying amounts and fair values of the Group's financial instruments, other than those with carrying amounts that reasonably approximate to fair values, are as follows:

40.按類型劃分的財務工具(續)

轉讓財務資產

於二零二零年十二月三十一日,本集團已背 書賬面值為人民幣403,677,000元的中國內地 銀行接受的部分應收票據(「背書票據」)予若 干供應商,以結清應付該等供應商的應付款 (「背書」), 並將賬面值為人民幣101,770,000 元的若干貿易應收款項至中國大陸的銀行進 行保付代理(「已保理應收賬款」),以取得現金 及現金等價物(「保理」)。管理層認為,本集團 保留了重大風險和報酬,其中包括與該背書 票據及應收賬款保理有關的違約風險,因此, 本集團繼續確認該等背書票據及已保理應收 賬款的全部賬面價值。於背書和保理後,本集 團對背書票據及已保理應收賬款已沒有任何 使用權利,包括將背書票據及已保理應收賬 款的出售,轉讓或質押給任何其他第三方。於 二零二零年十二月三十一日,本年度因應背 書票據及應收賬款因子而結算的貿易應付賬 款及獲得的現金及現金等價物的賬面總金額 分 別 為 人 民 幣403,677,000元 和 人 民 幣 101,770,000元。

41.公平值及公平值層級

以下是本集團金融工具的賬面價值和公允價 值,除賬面價值合理地接近公允價值的金融 工具外:

		2020 二零二零 Carrying Amount 賬面價值 RMB'000 人民幣千元		2019 二零一分 Carrying amount 賬面價值 RMB'000 人民幣千元	
Financial liabilities Other loans	財務負債 其他貸款	4,060	3,809	129,325	140,086
		4,060	3,809	129,325	140,086

Management has assessed that the fair values of cash and cash equivalents, trade receivables, trade and bills payables, financial assets included in prepayments, other receivables and other assets, financial liabilities included in other payables and accruals, amounts due from/to subsidiaries, approximate to their carrying amounts largely due to the short term maturities of these instruments.

管理層已評估現金及現金等價物、應收貿易 賬款、應付賬款及票據、計入預付款項、其他 應收及其他資產中的金融資產、計入其他應 付款和應計費用中的金融負債,應收/應付附 屬公司的金額的的公允價值接近其賬面價值, 主要是由於這些工具短期內到期。

財務報表附註

31 December 2020 於二零二零年十二月三十一日 (Expressed in Renminbi unless otherwise indicated) (除另有註明者外,以人民幣列值)

41. Fair value and fair value hierarchy of financial instruments (continued)

The Group's finance department headed by the finance manager is responsible for determining the policies and procedures for the fair value measurement of financial instruments. The finance manager reports directly to the chief financial officer and the audit committee. At each reporting date, the finance department analyses the movements in the values of financial instruments and determines the major inputs applied in the valuation. The valuation is reviewed and approved by the chief financial officer. The valuation process and results are discussed with the audit committee twice a year for interim and annual financial reporting.

The fair values of the financial assets and liabilities are included at the amount at which the instrument could be exchanged in a current transaction between willing parties, other than in a forced or liquidation sale.

The fair values of the interest-bearing bank and other borrowings have been calculated by discounting the expected future cash flows using rates currently available for instruments with similar terms, credit risk and remaining maturities. The changes in fair value as a result of the Group's own non-performance risk for interest-bearing bank and other borrowings as at 31 December 2020 were assessed to be insignificant.

(a) Financial assets and liabilities measured at fair value Fair value hierarchy

The following table presents the fair value of financial instruments measured at the end of the reporting period on a recurring basis, categorised into the three-level fair value hierarchy as defined in HKFRS 13 "Fair Value Measurement". The level into which a fair value measurement is classified is determined with reference to the observability and significance of the inputs used in the valuation technique as follows:

- Level 1 valuations: Fair value measured using only Level 1 inputs, i.e., unadjusted quoted prices in active markets for identical assets or liabilities at the measurement date.
- Level 2 valuations: Fair value measured using Level 2 inputs, i.e., observable inputs which fail to meet Level 1, and not using significant unobservable inputs. Unobservable inputs are inputs for which market data are not available.
- Level 3 valuations: Fair value measured using significant unobservable inputs.

41.公平值及公平值層級(續)

由財務總監領導的集團財務部門負責確定金融工具公允價值計量的政策和程序。財務總監直接向首席財務官和審計委員會報告。在每個報告日,財務部門分析金融工具價值的變動,並確定估值中應用的主要輸入數審核估值由首席財務官審查和批准。每年與審核委員會討論兩次評估過程和結果,以進行中期和年度財務報告。

金融資產和負債的公允價值包括自願雙方之間在當前交易中可以交換工具的金額,而不 是強迫或清算出售時的金額。

計息銀行和其他借款的公允價值是通過使用具有類似條款,信用風險和剩餘期限的工具的當前可用利率折現預期的未來現金流量來計算的。 截至二零二零年十二月三十一日,由於本集團對計息銀行和其他借款承擔的非履約風險而導致的公允價值變動被認為是不重大的。

(a) 公允價值計量的財務資產及負債 公平值層級

下表列出了在報告期末或在經常性的基礎上,根據香港財務報告準則第13號「公允價值計量」所界定的分為三級的公平值層級的金融工具的公允價值。公允價值計量的級別的分類是參考估值技術中所使用的輸入值的可觀察性和重要性,如下:

- 第一層級估值:公允價值的計量僅使 用第一層級輸入值,即於計日期活躍 市場中相同資產或負債的的未調整 的報價。
- 第二層級估值:公允價值的計量使用 第二層級輸入值,即無法滿足第一層 級的可觀察輸入值,並且不使用重大 不可觀察的輸入值。不可觀察的輸入 值為沒有市場數據的輸入值。
- 第三層級估值:公允價值的計量僅使 用重大不可觀察的輸入值。

財務報表附註

31 December 2020 於二零二零年十二月三十一日 (Expressed in Renminbi unless otherwise indicated) (除另有註明者外,以人民幣列值)

41. Fair value and fair value hierarchy of financial instruments (continued)

(a) Financial assets and liabilities measured at fair value (continued)

Fair value hierarchy (continued)

At 31 December 2020, the financial instruments of the Group carried at fair value were equity investments designated at fair value through other comprehensive income and bills receivable. The fair value hierarchy of financial instruments described above is as follows:

As at 31 December 2020

41.公平值及公平值層級(續)

(a) 公允價值計量的財務資產及負債 (續)

公平值層級(續)

截至二零二零年十二月三十一日,本集 團以公允價值計量的金融工具是股權投 資,並被界定為以公允價值計量且其變 動計入其他綜合收益的金融工具及應收 票據。下表詮釋了金融工具的公允價值 計量層級:

於二零二零年十二月三十一日

		Fair value measurements using 公允價值計量分類為 Quoted prices in			
		Fair value at 31 December 2020 於二零二零年 十二月三十一日 的公允價值 RMB'000 人民幣千元	active markets	重要的 其他可觀察輸入 (第二層級) RMB′000	Significant unobservable inputs (Level 3) 重大 不可觀察輸入 (第三層級) RMB'000 人民幣千元
Financial assets Equity investments designated at fair value through other comprehensive income Bills receivable	財務資產 以公允價值計量且其 變動計入其他綜合 收益的股權投資 應收票據	190 686,613	Ξ	<u> </u>	1 <u>90</u>
		686,803	_	686,613	190

82,110

As at 31 December 2019

Financial assets

Bills receivable

Equity investments

designated at fair value through other

comprehensive income

於二零一九年十二月三十一日

2013		<i>b</i> \ — ₹	/ / - / -	і н		
	Fair value measurements using 公允價值計量分類為					
	Fair value at 31 December 2019 於二零一九年 十二月三十一日 的公允價值 RMB'000 人民幣千元	Quoted prices in active markets for identical assets (Level 1) 相同資產的活躍市場報價 (第一層級) RMB'000人民幣千元	Significant other observable inputs (Level 2) 重要的 其他可觀察輸入 (第二層級) RMB'000 人民幣千元	Significant unobservable inputs (Level 3) 重大 不可觀察輸入 (第三層級) RMB'000 人民幣千元		
財務資產 以公允價值計量且其 變動計入其他綜合 收益的股權投資	1,800	Ξ	— 90.210	1,800		
應收票據	80,310	_	80,310	-		

80,310

1,800

財務報表附註

31 December 2020 於二零二零年十二月三十一日 (Expressed in Renminbi unless otherwise indicated) (除另有註明者外,以人民幣列值)

41. Fair value and fair value hierarchy of financial instruments (continued)

(b) Financial assets and liabilities for which fair values are disclosed

As at 31 December 2020

41.公平值及公平值層級(續)

(b) 以公允價值列賬的財務資產和負債

於二零二零年十二月三十一日

		Fair value at 31 December 2020 於二零二零年 十二月三十一日 的公允價值 RMB'000 人民幣千元	公允價值 Quoted prices in	observable inputs (Level 2) 重要的 可觀察輸入 (第二層級) RMB'000	Significant unobservable inputs (Level 3) 重大 不可觀察輸入 (第三層級) RMB'000 人民幣千元
Financial liabilities Other loans	財務負債 其他貸款	3,809	_	3,809	_
		3,809	_	3,809	_

As at 31 December 2019

於二零一九年十二月三十一日

140,086

Significant

unobservable

Fair value measurements using 公允價值計量分類為
Fair value at 31 Quoted prices in Significant December active markets observable inputs

2019 (Level 1) (Level 2) inputs (Level 3) 於二零一九年十二 月三十一日的公允 活躍市場報價 (第 重要的可觀察輸 重大不可觀察輸 價值 一層級) 入(第二層級) 入 (第三層級) RMB'000 RMB'000 RMB'000 RMB'000 人民幣千元 人民幣千元 人民幣千元 人民幣千元

140,086 — 140,086 —

140,086

Financial liabilities

Other loans

財務負債

其他貸款

財務報表附註

31 December 2020 於二零二零年十二月三十一日 (Expressed in Renminbi unless otherwise indicated) (除另有註明者外,以人民幣列值)

42. Financial risk management objectives and 42. 財務風險管理目的及政策 policies

The Group's primary objectives when managing capital are to safeguard the Group's ability to continue as a going concern, so that it can continue to provide returns for shareholders and benefits for other stakeholders, by pricing products and services commensurately with the level of risk and by securing access to finance at a reasonable cost.

Exposure to credit, liquidity, interest rate and currency risks arises in the normal course of the Group's businesses. The Group's exposure to these risks and the financial risk management policies and practices used by the Group to manage these risks are described below.

(a) Credit risk

The Group trades only with recognised and creditworthy third parties. It is the Group's policy that all customers who wish to trade on credit terms are subject to credit verification procedures. In addition, receivable balances are monitored on an ongoing basis and the Group's exposure to bad debts is not significant. For transactions that are not denominated in the functional currency of the relevant operating unit, the Group does not offer credit terms without the specific approval of the Head of Credit Control.

Maximum exposure and year-end staging

The tables below show the credit quality and the maximum exposure to credit risk based on the Group's credit policy, which is mainly based on past due information unless other information is available without undue cost or effort, and year-end staging classification as at 31 December.

本集團管理資金的首要目的為根據風險水平 釐定產品及服務價格以及按合理成本取得融 資,藉此保障本集團能持續營運,繼續為股東 提供回報與為其他權益持有人帶來利益。

本集團所承擔的信貸、流動資金、利率及外匯 風險來自本集團的日常業務。本集團承擔的 有關風險以及本集團就管理該等風險所採用 的財務風險管理政策及慣例載列如下。

(a) 信貸風險

本集團僅與享譽盛名兼信譽可靠的第三 方進行交易。按照本集團的政策,所有擬 按信貸條款進行交易的客戶必須通過信 貸核實程序後,方可作實。此外,本集團 會持續監察應收結餘的情況,而本集團 之壞賬風險並不重大。對於未使用相關 經營單位功能貨幣計價的交易,未經信 貸控制負責人的特別批准,本集團不會 提供信貸條款。

最高風險及年末階段

下表顯示根據本集團信貸政策之信貸質 素及信貸風險之最大風險(其主要根據過 往逾期資料(除非毋耗費過度成本或努力 而可取得其他資料)釐定)及於十二月 三十一日之年末階段分類。

財務報表附註

31 December 2020 於二零二零年十二月三十一日 (Expressed in Renminbi unless otherwise indicated) (除另有註明者外,以人民幣列值)

42.Financial risk management objectives and 42.財務風險管理目的及政策(續) policies (continued)

(a) Credit risk (continued)

Maximum exposure and year-end staging (continued)

As at 31 December 2020

(a) 信貸風險(續) 最高風險及年末階段(續) 於二零二零年十二月三十一日

		12-month ECLs 12個月 預期信貸 虧損	Lifetime ECLs 全期預期信貸虧損			
		Stage 1 第1階段 RMB'000 人民幣千元	Stage 2 第2階段 RMB'000 人民幣千元	Stage 3 第3階段 RMB'000 人民幣千元	Simplified approach 簡化方法 RMB'000 人民幣千元	RMB′000 人民幣千元
Trade receivables*	應收貿易賬款*	_	_	_	1,240,634	1,240,634
Bills receivable	應收票據				.,,	1,210,001
— Not yet past due	- 並未逾期	686,613	_	_	_	686,613
Financial assets included in prepayments and other current assets	財務資產已包括預付 款項、及其他流動 資產					
— Normal**	一 正常**	22,973	_	_	_	22,973
— Doubtful**	一 呆賬**	_	_	_	_	_
Restricted deposits	限制存款					
— Not yet past due	一 並未逾期	686,100	_	_	_	686,100
Cash and cash equivalents	現金及現金等值項目					
— Not yet past due	一 並未逾期	456,265	_	_	_	456,265
Long term receivables	長期應收款	398	_	_	_	398
		1,852,349	_	_	1,240,634	3,092,983

財務報表附註

31 December 2020 於二零二零年十二月三十一日 (Expressed in Renminbi unless otherwise indicated) (除另有註明者外,以人民幣列值)

42. Financial risk management objectives and 42. 財務風險管理目的及政策(續) policies (continued)

(a) Credit risk (continued)

Maximum exposure and year-end staging (continued)

As at 31 December 2019

(a) 信貸風險(續) 最高風險及年末階段(續) 於二零一九年十二月三十一日

		12-month ECLs 12個月 預期信貸	Lifetime ECLs			
		虧損	全	期預期信貸虧	損	
					Simplified	-
		Stage 1 第1階段	Stage 2 第2階段	Stage 3 第3階段	approach 簡化方法	
		RMB'000 人民幣千元	RMB'000 人民幣千元	RMB'000 人民幣千元	RMB'000 人民幣千元	RMB'000 人民幣千元
Trade receivables*	應收貿易賬款*	_	_	_	1,286,963	1,286,963
Bills receivable	應收票據				, ,	
 Not yet past due Financial assets included in prepayments and other 	一 並未逾期財務資產已包括預付款項、及其他流動	80,310	_	_	_	80,310
current assets	資產					
— Normal**	一 正常**	33,966	_	_	_	33,966
— Doubtful**Restricted deposits	— 呆賬** 限制存款	_	_	_	_	_
— Not yet past due	- 並未逾期	403,191	_	_	_	403,191
Cash and cash equivalents — Not yet past due	現金及現金等值項目 一 並未逾期	396,854	_	_	_	396,854
		914,321	_	_	1,286,963	2,201,284

- For trade receivables included in trade, bills receivables and contract assets, to which the Group applies the simplified approach, information based on the provision matrix is disclosed in note 23 to the financial statements.
- The credit quality of the financial assets included in prepayments and other current assets and financial assets included in other non-current assets is considered to be "normal" when they are not past due and there is no information indicating that the financial assets had a significant increase in credit risk since initial recognition. Otherwise, the credit quality of the financial assets is considered to be "doubtful".

Further quantitative disclosures in respect of the Group's exposure to credit risk arising from trade, bills receivables and contract assets, and prepayments and other current assets are set out in notes 23 and 24.

- 就本集團應用減值簡化方法之應收貿易 賬款(包括應收貿易賬款及票據和合約資 產)而言,根據撥備矩陣之資料於財務報 告附註23內披露。
- 當計入預付款項、其他流動資產及財務資 產之財務資產並無逾期且並無資料顯示 財務資產自初步確認以來之信貸風險已 大幅上升時,其信貸質素被視為「正常」。 否則,財務資產之信貸質素被視為「呆 賬」。

本集團面臨對應收貿易賬款及票據和合 約資產、預付款項及其他流動資產所產 生之信貸風險有關之進一步定量數據分 別於財務報告附註23及24披露。

財務報表附註

31 December 2020 於二零二零年十二月三十一日 (Expressed in Renminbi unless otherwise indicated) (除另有註明者外,以人民幣列值)

42.Financial risk management objectives and 42.財務風險管理目的及政策(續) **policies** (continued)

(b) Liquidity risk

As detailed in note 2.1, the Group's current liabilities exceeded its current assets by RMB963,767,000 as at 31 December 2020. The liquidity of the Group is primarily depending on its ability to maintain adequate cash flows from operations, to renew its short-term bank loans and to obtain adequate external financing to support its working capital and meet its obligations and commitments when they become due. Management is taking certain actions to address these conditions in accordance with the Group's policy of regularly monitoring its current and expected liquidity requirements to ensure that it maintains sufficient reserves of cash and adequate committed lines of funding from major financial institutions to meet its liquidity requirements in the short and longer term. These actions include negotiating with banks to renew the short term loans and to explore the availability of alternative sources of financing. Further details of these actions and bank loans concerned are set out in note 2.1.

The following tables show the remaining contractual maturities at the end of the reporting period of the Group's financial liabilities, which are based on contractual undiscounted cash flows (including interest payments computed using contractual rates or, if floating, based on rates current at the end of the reporting period) and the earliest date the Group can be required to pay.

(b) 流動資金風險

據附註2.1所詳述,本集團於二零二零年 十二月三十一日的流動負債超逾其流動 資產人民幣963.767.000元。本集團流動 資金主要依靠其於經營中維持足夠營運 現金流量、重續其短期銀行貸款及取得 適合外部融資以支持其營運資金及於到 期時履行其責任及承擔的能力。根據本 集團定期監察其當期和預期流動資金的 需求的政策,管理層已就該等情況採取 若干行動,以確保其維持充裕現金儲備 及向各大金融機構取得充足承諾信貸額 度,以應付長短期的流動資金需求。該等 行動包括與銀行進行磋商以更新短期貸 款及開拓其他融資渠道。該等行動及銀 行貸款的進一步詳情載於附註2.1。

下表載列本集團財務負債於報告期間結 算日的餘下合約年限,有關財務負債乃 以未折現合約現金流量(包括根據合約利 率或(如為浮息)根據報告期間結算日當 前利率計算的利息付款)以及本集團須還 款的最早日期作為基礎。

財務報表附註

31 December 2020 於二零二零年十二月三十一日 (Expressed in Renminbi unless otherwise indicated) (除另有註明者外,以人民幣列值)

42.Financial risk management objectives and 42.財務風險管理目的及政策(續) policies (continued)

(b) Liquidity risk (continued)

(b) 流動資金風險(續)

		2020 二零二零 Contractual undiscounted cash outflow 未折現合約現金流出					
		Carrying amount at 31 December 於十二月 三十一日的 賬面值 RMB'000 人民幣千元	Total 總額 RMB'000 人民幣千元	Within 1 year or on demand 一年內或 接獲通知時 RMB'000 人民幣千元	More than 1 year but less than 2 years 超過一年 但少於兩年 RMB'000 人民幣千元	More than 2 years but less than 5 years 超過兩年 但少於五年 RMB'000 人民幣千元	More than 5 years 超過五年 RMB'000 人民幣千元
Short-term bank loans Long-term bank and other loans Trade and other payables Lease liabilities	短期銀行貸款 長期銀行及其他貸款 應付貿易賬款及其他應付款項 租賃負債	2,475,519 4,060 2,258,008 49,350 4,786,937	2,527,830 4,168 2,258,008 61,740	2,527,830 43 2,258,008 11,479	2,750 — 13,204	1,375 — 18,134	- - - 18,923

2019 二零一九 Contractual undiscounted cash outflow 未折現合約現金流出

					More than	More than	
		Carrying		Within	1 year but	2 years but	
		amount at		1 year or	less than	less than	More than
		31 December	Total	on demand	2 years	5 years	5 years
		於十二月	Total	on demand	2 yeurs	3 years	5 years
		三十一日的		一年內或	超過一年	超過兩年	
		- · · · · · · · · · · · · · · · · · · ·	總額	接獲通知時	但少於兩年	但少於五年	超過五年
		RMB'000	RMB'000	RMB'000	RMB'000	RMB'000	RMB'000
		人民幣千元	人民幣千元	人民幣千元	人民幣千元	人民幣千元	人民幣千元
		八八市「九	八八市「九	八八市「九	八八市1九	八八市1九	八八市「九
	1 - HD AD (= (1) +1						
Short-term bank loans	短期銀行貸款	1,680,914	1,723,827	1,723,827	_	_	_
Long-term bank and other loans	長期銀行及其他貸款	129,325	151,205	8,317	140,127	2,761	_
Trade and other payables	應付貿易賬款及其他應付款項	1,524,562	1,524,562	1,524,562	_	_	_
		3,334,801	3,399,594	3,256,706	140,127	2,761	_

財務報表附註

31 December 2020 於二零二零年十二月三十一日 (Expressed in Renminbi unless otherwise indicated) (除另有註明者外,以人民幣列值)

42. Financial risk management objectives and 42. 財務風險管理目的及政策(續) **policies** (continued)

(c) Interest rate risk

Except for bank deposits and RMB wealth management products with stable interest rates, the Group has no other significant interest-bearing assets. Accordingly, the Group's income and operating cash flows are substantially independent of changes in market interest rates. The Group's interest rate risk arises mainly from borrowings. Borrowings obtained at variable rates and at fixed rates expose the Group to cash flow interest rate risk and fair value interest rate risk, respectively. The Group does not use derivative financial instruments to hedge its interest rate risk.

(i) Interest rate profile

The following table details the interest rate profile of the Group's net borrowings at the end of the reporting period.

(c) 利率風險

除穩定利率的銀行存款及人民幣理財產 品外,本集團並無其他重大計息資產。因 此,本集團的收入及經營現金流量大致 上不受市場利率變動影響。本集團的利 率風險主要來自借貸。浮息及定息借貸 使本集團分別承擔現金流利率風險及公 平值利率風險。本集團並無使用衍生財 務工具對沖其利率風險。

利率概況

下表詳列本集團於報告期間結算日 借貸淨額的利率概況。

		2020 二零二零年 RMB′000 人民幣千元	2019 二零一九年 RMB'000 人民幣千元
Variable rate borrowings	浮息借貸		
Short-term bank and other loans	短期及其他銀行貸款	117,578	110,332
Fixed rate borrowings	定息借貸		
Short-term bank and other loans	短期及其他銀行貸款	2,357,941	1,570,582
Long-term other loans	長期其他貸款	4,060	129,325
		2,362,001	1,699,907
Total borrowings	借貸總額	2,479,579	1,810,239

財務報表附註

31 December 2020 於二零二零年十二月三十一日 (Expressed in Renminbi unless otherwise indicated) (除另有註明者外,以人民幣列值)

42. Financial risk management objectives and 42. 財務風險管理目的及政策(續) **policies** (continued)

- (c) Interest rate risk (continued)
 - (ii) Sensitivity analysis

- (c) 利率風險(續)
 - (ii) 敏感度分析

The Group 本集團

		11.5			
	2020			2019	
	二零二零年			二零一九年	
Increase/	Increase/	Increase/	Increase/	Increase/	Increase/
(decrease) in					
interest rate	profit	equity	interest rate	profit	equity
利率上升/	對年度(虧損)/	對權益	利率上升/	對年度(虧損)/	對權益
(下跌)	利潤的影響	的影響	(下跌)	利潤的影響	的影響
%	RMB'000	RMB'000	%	RMB'000	RMB'000
	人民幣千元	人民幣千元		人民幣千元	人民幣千元
1	(1,176)	(1,176)	1	(1,103)	(1,103)
(1)	1,176	1,176	(1)	1,103	1,103

The sensitivity analysis above indicates the corresponding effects for the year and equity that would have arisen assuming that the change in interest rates had occurred at the end of the reporting period and had been applied to the exposure to interest rate risk for the financial instruments in existence at that date. The analysis has been performed on the same basis as 2019.

(d) Currency risk

The Group is exposed to currency risk primarily through sales and purchases, bank loans and cash and bank deposits that are denominated in a foreign currency, i.e. a currency other than the functional currency of the operations to which the transactions relate. The currencies giving rise to this risk are primarily the United States Dollar, Euro, Hong Kong Dollar, Japanese Yen and Chinese Yuan. Management does not expect any significant impact from movements in exchange rates since the Group uses the foreign currencies collected from customers to settle the amounts due to suppliers.

以上敏感度分析顯示,假設利率變動 於報告期間結算日發生,並將利率變 動應用於當天存在的財務工具所承 擔的利率風險時,本集團所受影響及 權益的即時變動。二零一九年的分析 是以相同的基準進行。

(d) 外匯風險

本集團承受的外匯風險,主要來自以外 幣(即與交易相關的業務功能貨幣以外的 貨幣)計值的銷售及採購、銀行貸款以及 現金及銀行存款。產生該風險的貨幣主 要為美元、歐元、港元、日圓及中國元。 管理層並不預期匯率變動會造成任何重 大影響,原因為本集團使用自客戶收取 的外幣清償應付供應商款項。

財務報表附註

31 December 2020 於二零二零年十二月三十一日 (Expressed in Renminbi unless otherwise indicated) (除另有註明者外,以人民幣列值)

42.Financial risk management objectives and 42.財務風險管理目的及政策(續) policies (continued)

(d) Currency risk (continued)

(i) Exposure to currency risk

The following table details the Group's exposure at the end of the reporting period to currency risk arising from recognised assets or liabilities in the consolidated statement of financial position (after elimination of intercompany receivables and payables) denominated in a currency other than the functional currency of the entity to which they relate.

(d) 外匯風險(續)

(i) 外匯風險

下表詳列本集團於報告期間結算日 承擔的外匯風險,外匯風險因以相關 實體功能貨幣以外貨幣計值的已於 綜合財務狀況表(抵銷公司間應收款 項及應付款項後)確認的資產或負債 而產生。

Exposure to foreign currencies (expressed in Renminbi) 外匯風險(以人民幣列值)

						/	., .,,,,,,,,,,,,,,,,,,,,,,,,,,,,,,,,,,,				
				2020 二零二零年					2019 二零一九年		
		United States Dollar 美元 RMB'000 人民幣千元	Euro 歐元 RMB'000 人民幣千元	Hong Kong Dollar 港幣 RMB'000 人民幣千元	Japanese Yen 日圓 RMB'000 人民幣千元	Chinese Yuan 人民幣元 RMB'000 人民幣千元	United States Dollar 美元 RMB'000 人民幣千元	Euro 歐元 RMB'000 人民幣千元	Hong Kong Dollar 港幣 RMB'000 人民幣千元	Japanese Yen 日圓 RMB'000 人民幣千元	Chinese Yuan 人民幣元 RMB'000 人民幣千元
Trade, bills receivables and contract assets Cash at banks and on hand	應收貿易賬款及 票據及合約資產 銀行及手頭現金	– 2,878	96,703 19,654	– 1,597	–	— 195	— 1,147	80,399 16,966	29 1,001	— 643	— 34,985
Interest-bearing loans Trade and bills payables	計息貸款 應付貿易賬款及 票據	(202,948)	(76,206) —	(8,375)	67 — (75)	(120,000)	(179,292)	(13,939)	(376)	(1,324)	(120,000)
		(200,070)	40,151	(6,778)	(8)	(119,805)	(178,983)	83,426	654	(681)	(85,015)

財務報表附註

31 December 2020 於二零二零年十二月三十一日 (Expressed in Renminbi unless otherwise indicated) (除另有註明者外,以人民幣列值)

42. Financial risk management objectives and 42. 財務風險管理目的及政策(續) **policies** (continued)

(d) Currency risk (continued)

(ii) Sensitivity analysis

The following table indicates the instantaneous change in the Group's profit/(loss) for the year and accumulated losses in equity in response to reasonably possible changes in the foreign exchange rates to which the Group has significant exposure at the end of the reporting period.

(d) 外匯風險(續)

(ii) 敏感度分析

下表顯示本集團因於報告期間結算 日承擔重大風險的匯率可能出現合 理變動,而致本集團年度利潤/(虧 損)及權益累積虧損出現的即時變 動。

		Increase/ (decrease) in foreign exchange rates 匯率上升 (下跌)/ %	2020 二零二零年 Increase/ (decrease) in profit 對年度利潤/ (虧損)的影響 RMB'000 人民幣千元	Increase/ (decrease) in equity 對權益 的影響 RMB'000 人民幣千元	Increase/ (decrease) in foreign exchange rates 匯率上升 (下跌)/ %	2019 二零一九年 Increase/ (decrease) in profit 對年度利潤/ (虧損)的影響 RMB'000 人民幣千元	Increase/ (decrease) in equity 對權益 的影響 RMB'000 人民幣千元
United States Dollar	美元	10 (10)	(20,007) 20,007	(20,007) 20,007	10 (10)	(17,898) 17,844	(17,898) 17,844
Euro	歐元	10 (10)	4,015 (4,015)	4,015 (4,015)	10 (10)	8,343 (8,343)	8,343 (8,343)
Hong Kong Dollar	港幣	10 (10)	(678) 678	(678) 678	10 (10)	66 (66)	66 (66)
Japanese Yen	日圓	10 (10)	(1) 1	(1) 1	10 (10)	(68) 68	(68) 68
Chinese Yuan	人民幣元	10 (10)	(11,981) 11,981	(11,981) 11,981	10 (10)	(8,502) 8,502	(8,502) 8,502

The sensitivity analysis assumes that the change in foreign exchange rates had been applied to re-measure those financial instruments (excluding intercompany receivables and payables which are eliminated in the consolidated financial statements) held by the Group which exposed the Group to foreign currency risk at the end of the reporting period. The analysis excludes differences that would result from the translation of the financial statements of the Group companies into the presentation currency. The analysis has been performed on the same basis as 2019.

敏感度分析乃假設已採用有關匯率 變動重新計量本集團所持有令其於 報告期間結算日承擔外匯風險的該 等財務工具(不包括綜合財務報表中 抵銷的公司間應收款項及應付款 項)。分析不包括將本集團財務報表 換算為呈報貨幣所產生的差額。二零 一九年的分析是以相同的基準進行。

財務報表附註

31 December 2020 於二零二零年十二月三十一日 (Expressed in Renminbi unless otherwise indicated) (除另有註明者外,以人民幣列值)

42. Financial risk management objectives and 42. 財務風險管理目的及政策(續) policies (continued)

(e) Capital management

The Group actively and regularly reviews and manages its capital structure to maintain a balance between the higher shareholder returns that might be possible with higher levels of borrowings and the advantages and security afforded by a sound capital position, and makes adjustments to the capital structure in light of changes in economic conditions.

The Group monitors its capital structure on the basis of a gearing ratio. For this purpose, the Group defines gearing ratio as the ratio of total borrowings, less cash and cash equivalents, to the total of share capital and reserves.

The gearing ratios at 31 December 2020 and 2019 were as follows:

(e) 資金管理

本集團積極定期檢討和管理其資本結構, 在高借貸水平所可能帶來更高股東回報, 以及穩健資本狀況所提供的優勢和保障 兩者中間取得平衡,並因應經濟情況轉 變而調整資本結構。

本集團以資產負債比率監察其資本結構。 就此而言,本集團將資產負債比率定義 為借貸總額,減現金及現金等價物,相對 總股本及儲備的比率。

於二零二零年及二零一九年十二月三十一 日的資產負債比率如下:

2010

		Note 附註	2020 二零二零年 RMB′000 人民幣千元	2019 二零一九年 RMB'000 人民幣千元
Current liabilities:	流動負債:			
Bank and other loans	銀行及其他貸款	27	2,475,519	1,680,914
Non-current liabilities:	非流動負債:			
Bank and other loans	銀行及其他貸款	27	4,060	129,325
Less: Cash and cash equivalents	減:現金及現金等價物	26	(456,265)	(396,854)
Net debt	淨借貸		2,023,314	1,413,385
Share capital Reserves	股本 儲備		270,867 (130,312)	276,727 156,967
			140,555	433,694
Gearing ratio	資產負債比率		1,439.51%	325.89%

Neither the Company nor any of its subsidiaries are subject to externally imposed capital requirements.

本公司及其任何附屬公司均毋須遵守外 界施加的資本規定。

財務報表附註

31 December 2020 於二零二零年十二月三十一日 (Expressed in Renminbi unless otherwise indicated) (除另有註明者外,以人民幣列值)

43. Events after the reporting period

On 21 January 2021, the Company entered into the subscription agreement with the Madam SZE Tan Hung (the "Subscriber"), an independent third party, pursuant to which the Subscriber conditionally agreed to subscribe for, and the Company conditionally agreed to allot and issue 180,000,000 subscription shares at the subscription price of HK\$0.29 per subscription share. The total consideration payable by the Subscriber under the subscription agreement amounts to HK\$52,200,000 (equivalent to RMB43,567,000). All of the conditions precedent of the subscription agreement have been fulfilled and completion took place on 28 January 2021.

44. Statement of financial position of the Company

Information about the statement of financial position of the Company at the end of the reporting period is as follows:

43.報告期後事項

於二零二一年一月二十一日,本公司與獨立 第三方施丹紅女士 (「認購人」) 訂立認購協 議,據此,認購人有條件同意認購,而本公司 有條件同意配發及發行180,000,000股認購股 份,認購價為每股認購股份0.29港元。認購協 議項下認購人應付總代價為52,200,000港元 (相當於人民幣43,567,000元)。於二零二一年 一月二十八日,認購協議項下所有先決條件 均已達成並完成。

44.本公司財務狀況表

於報告期間結算日本公司財務狀況表的資料 如下:

		2020 二零二零年 RMB'000 人民幣千元	2019 二零一九年 RMB'000 人民幣千元
Non-current assets	非流動資產		
Investments in subsidiaries	於附屬公司的投資	1,364,112	1,479,472
Current assets	流動資產		
Cash at banks and on hand	銀行及手頭現金	1,820	1,631
Current liabilities	流動負債		
Other payables	其他應付款項	31,377	16,820
Net current liabilities	流動負債淨額	(29,557)	(15,189)
Total assets less current liabilities	資產總值減流動負債	1,334,555	1,464,283
Net assets	資產淨值	1,334,555	1,464,283
Capital and reserves	資本及儲備		
Share capital Reserves (note)	股本 儲備(附註)	270,867 1,063,688	276,727 1,187,556
Total equity	權益總額	1,334,555	1,464,283

財務報表附註

31 December 2020 於二零二零年十二月三十一日 (Expressed in Renminbi unless otherwise indicated) (除另有註明者外,以人民幣列值)

44. Statement of financial position of the Company (continued)

44.本公司財務狀況表(續)

Note:

附註:

		Share premium 股份溢價 RMB'000 人民幣千元	Exchange reserve 匯 兑儲備 RMB'000 人民幣千元	Accumulated losses 累計虧損 RMB'000 人民幣千元	Total equity 權益總額 RMB'000 人民幣千元
Balance at 1 January 2019	於二零一九年一月一日 的結餘	1,731,645	20,276	(600,157)	1,151,764
Changes in equity for 2019:	二零一九年的權益變動:				
Loss for the year Other comprehensive income	年度虧損 其他全面收入	<u> </u>	— 41,298	(5,506)	(5,506) 41,298
Total comprehensive income	全面收入總額	_	41,298	(5,506)	35,792
Balance at 31 December 2019	於二零一九年 十二月三十一日的結餘	1,731,645	61,574	(605,663)	1,187,556
Balance at 1 January 2020	於二零二零年一月一日 的結餘	1,731,645	61,574	(605,663)	1,187,556
Changes in equity for 2020:	二零二零年的權益變動:				
Loss for the year Effect of TDR shares repurchased	年度虧損 回購和註銷台灣存託憑證	_	_	(4,677)	(4,677)
and cancelled Other comprehensive income	之影響 其他全面收入	(5,611) —	— (113,580)	_	(5,611) (113,580)
Total comprehensive income	全面收入總額	(5,611)	(113,580)	(4,677)	(123,868)
Balance at 31 December 2020	於二零二零年 十二月三十一日的結餘	1,726,034	(52,006)	(610,340)	1,063,688

45. Approval of the financial statements

The financial statements were approved and authorised for issue by the board of directors on 31 March 2021.

45.批准財務報表

董事會已於二零二一年三月三十一日核准並 許可發出財務報表。

