


潮知髀

kidsland international holdings limited

凱知樂國際控股有限公司

(Incorporated in the Cayman Islands with limited liability) (Stock Code: 2122)



2020 Annual Report

CONTENTS

Corporate Information	2
Chairman's Statement	3
Directors and Senior Management	5
Management Discussion and Analysis	9
Report of the Board of Directors	17
Environmental, Social & Governance Report	31
Corporate Governance Report	45
Independent Auditor's Report	59
Consolidated Statement of Profit or Loss and	64
Other Comprehensive Income	
Consolidated Statement of Financial Position	65
Consolidated Statement of Changes in Equity	67
Consolidated Statement of Cash Flows	68
Notes to the Consolidated Financial Statements	69
Five-year Financial Summary	132

CORPORATE INFORMATION

BOARD OF DIRECTORS

Executive Directors

Mr. Lee Ching Yiu *(Chairman and Chief Executive Officer)* Mr. Hung Shing Ming Ms. Zhong Mei

Non-executive Directors Mr. Du Ping

Ms. Duan Lanchun

Independent Non-executive Directors Mr. Cheng Yuk Wo

Mr. Huang Lester Garson Dr. Lam Lee G.

AUDIT COMMITTEE

Mr. Cheng Yuk Wo *(Chairman)* Mr. Huang Lester Garson Dr. Lam Lee G.

REMUNERATION COMMITTEE

Mr. Huang Lester Garson *(Chairman)* Mr. Lee Ching Yiu Mr. Cheng Yuk Wo

NOMINATION COMMITTEE

Dr. Lam Lee G. (*Chairman*) Mr. Cheng Yuk Wo Mr. Huang Lester Garson

COMPANY SECRETARY

Sir Kwok Siu Man KR (resigned on 27 January 2021) Ms. Chan Hau Lai (appointed on 27 January 2021)

AUTHORISED REPRESENTATIVES

Mr. Lee Ching Yiu Sir Kwok Siu Man KR (ceased to act on 27 January 2021) Ms. Chan Hau Lai (appointed on 27 January 2021)

INDEPENDENT AUDITOR

PricewaterhouseCoopers Certified Public Accountants Registered Public Interest Entity Auditor 22/F Prince's Building Central, Hong Kong

REGISTERED OFFICE

Second Floor, Century Yard Cricket Square, P.O. Box 902 Grand Cayman, KY1-1103 Cayman Islands

HEADQUARTERS AND PRINCIPAL PLACE OF BUSINESS IN THE PEOPLE'S REPUBLIC OF CHINA (THE "PRC")

Level 9 One Indigo 20 Jiuxianqiao Road Chaoyang District Beijing PRC

PRINCIPAL PLACE OF BUSINESS IN HONG KONG

28/F Times Tower 391–407 Jaffe Road Wan Chai, Hong Kong

CAYMAN ISLANDS PRINCIPAL SHARE REGISTRAR AND TRANSFER OFFICE

Tricor Services (Cayman Islands) Limited Second Floor, Century Yard Cricket Square, P.O. Box 902 Grand Cayman, KY1-1103 Cayman Islands

HONG KONG BRANCH SHARE REGISTRAR AND TRANSFER OFFICE

Tricor Investor Services Limited Level 54, Hopewell Centre 183 Queen's Road East Hong Kong

PRINCIPAL BANKERS

Hong Kong

Bank of China (Hong Kong) Limited OCBC Wing Hang Bank Limited

The PRC

China Construction Bank China Minsheng Bank DBS Bank Industrial and Commercial Bank of China

LEGAL ADVISER AS TO HONG KONG LAW

Loong & Yeung, Solicitors

COMPANY'S WEBSITE

www.kidslandholdings.com (information on this website does not form part of this report)

STOCK CODE

2122

BOARD LOT

2,000 shares

CHAIRMAN'S STATEMENT

I am delighted to report that we are potentially seeing the light at the end of the tunnel. Despite the unexpected outbreak of the novel coronavirus 2019 disease (the "COVID-19") and its lingering impact throughout 2020, we had recorded a net profit after tax of approximately RMB5.5 million for the six months ended 31 December 2020 (the "Second Half 2020"). This is the first time Kidsland International Holdings Limited and its subsidiaries (the "Company" and collectively, the "Group") have recorded a net profit after tax for any six-month period since 1 January 2018.

In the memorable 2020, we had been working tirelessly to optimize our operations and inventory to manage the tremendous disruption created by the COVID-19. Yet we also stayed focused on executing our turnaround plan and many workstreams under the digitalization and customer-centric strategic blueprint as set out in our 2019 annual report.

On the digitalization agenda, we announced our partnership with Microsoft and had since become Microsoft's show-case leader in digital transformation with Microsoft's intelligent cloud in Mainland China. Applying Microsoft intelligent cloud solutions, we will build up an integrated information system that, over time, links the supply chain, sales, retail, and finance, effectively integrating all aspects of business operations for our Mainland business. In both Mainland China and Hong Kong, localised strategies had been adopted to effectively integrate the online and offline customer journey. For example, in Mainland China, we had intensified our efforts in integrating the online and offline operations, through collaboration with TMall's same-city delivery and WeChat's mini-program. Some siloed membership bases across different online stores and offline shops are being integrated and activated via well deliberated tools and technology to drive traffic and foster loyalty. Brand-specific expansion into different e-commerce platforms, especially those content-driven ones, such as TikTok, Little Red Book and bilibili, is being implemented to reach out more targeted customers in Mainland China. In Hong Kong, the Group partnered with Omnichat to leverage social commerce technology to offer customer effortless experience in communicating and transacting via instant messaging mobile applications, such as WhatsApp. In August 2020, the Group launched LEGO Certified Online Store (https://LEGO.kidslandgroup.com) in Hong Kong as a part of our online-offline integration strategy.

In September 2020, we launched a multi-brand trendy and collectible toy platform, kkplus kidsland, in Hong Kong. It offers differentiated product range and art museum-like shopping experience. Products on offer included not only local brands, but also international ones, with well-known cartoon or movie characters and wide-ranged creative themes. kkplus kidsland has been quickly partnering up with internationally well-renowned boutiques and online fashion stores to further expand its distribution network. There are also near-term plans to expand kkplus kidsland in Hong Kong and further into Mainland China. This business unit in Hong Kong will leverage kkplus kidsland, as a part of the Group's efforts, in penetrating the rapidly growing fun and fashionable toy market. Helped by the opening of our fifth LEGO Certified Store and kkplus kidsland in Hong Kong, our revenue from Hong Kong and overseas regions (after inter-segment elimination) increased by 14.2% year-on-year for the 2020.

CHAIRMAN'S STATEMENT

In November 2020, we announced our strategic collaboration with Tencent Video and Original Force in investing, developing and operating "Secret Jewel in the Cave" (洞光寶石的秘密), which is a live-action animation, and represents the first season of "Monsters in the Forbidden City" (故宮裡的大怪獸). We will be responsible for the licensing of toy and peripheral products from this live-action animation. With massive traffic of Tencent Video, top notch creative and production capabilities of Original Force, as well as the comprehensive omnichannel sales system of Kidsland, this collaboration will integrate online and offline resources, to promote modern Chinese culture.

This partnership creates an innovative IP collaborative model first seen in China by combining investment, development and operation. What we offer to this innovative operating model, amongst other things, are our competitive edges in direct operations, online-offline integrated sale network and cross-category product insights. Kidsland and our toy brand partners will launch a series of marketing and promotion activities and exhibition tour for the toy products of this live-animation, as well as support the online-offline omnichannel promotion and operations. The operating model ensures a close communication and interaction with audience and consumers, to gain consumer insight and create brand value. This business unit will bring new sources of revenue for us and improve our profitability. We have been building a team to accelerate the development of licensing business and self-owned products.

Last but not least, I must thank my team for extraordinary hard work, not just in stabilising the business but also finding ways to grow and pivot our business forward. As we are going to celebrate our Group's 20th anniversary in 2021, there is no better time for us to see the transformation taking initial shape in 2020. We shall use 2021 to bring our efforts to fruition and cement our foundation for the next 20 years to come.

Lee Ching Yiu *Chairman*

Hong Kong, 30 March 2021

DIRECTORS AND SENIOR MANAGEMENT

DIRECTORS

Executive Directors

Mr. Lee Ching Yiu, aged 65, was appointed as Executive Director in 2017. He is also the Chairman, the Chief Executive Officer and a member of the Remuneration Committee. Mr. Lee is the founder of the Group and is primarily responsible for overall management, strategy and operations of the Group. Prior to establishing the Group, Mr. Lee worked in toy manufacturing and had gained 28 years of experience in the industry. Mr. Lee received his Bachelor of Arts degree from the University of Hong Kong in November 1979. He has been a director of the Tung Wah Group of Hospitals since April 2019.

Mr. Hung Shing Ming, aged 44, was appointed as Executive Director on 1 January 2019. Mr. Hung joined the Group as Assistant Chief Executive Officer and Chief Financial Officer on 11 September 2018. Mr. Hung is primarily responsible for the strategic development and corporate finance management of the Group. Prior to joining the Group, Mr. Hung had gained over 18 years of experience in investment banking and corporate banking. He has worked at a number of financial institutions including DBS, Morgan Stanley and Citigroup. He has led a number of landmark IPOs, capital market fund-raisings and strategic M&A transactions across the Asia Pacific region. Mr. Hung graduated from the University of London with a Bachelor's degree in Economics and the University of Cambridge with a Master of Philosophy in Economics with Finance.

Ms. Zhong Mei, aged 50, was appointed as Executive Director in 2017. She is the Managing Director of Kidsland China and oversees the operations of the Group in the Mainland, while also serving as director for various Group subsidiaries. Prior to joining the Group in July 2001, Ms. Zhong was the sales and marketing director of Beijing Hong Kong Garland Trading Company Limited, a branded toys distributor, from March 1999 to June 2001, where she oversaw organizational development and sales and marketing operations of the firm's overseas business. From November 1993 to February 1999, Ms. Zhong served as national business manager of the toys division of East Asiatic Company (China) Limited, a wholly-owned subsidiary of Santa Fe Group A/S, where she also oversaw organizational development and operations of the firm's overseas business. Ms. Zhong received her Bachelor's degree in English from the Civil Aviation University of China in July 1992 and Executive Master's degree in Business Administration from the China Europe International Business School in September 2005.

Non-executive Directors

Mr. Du Ping, aged 50, was appointed as Non-executive Director in 2017. He has been the financial controller of Lovable Holdings Limited since July 2005, overseeing financial reporting and management. Mr. Du received his Bachelor of Accounting degree from the Capital University of Economics and Business in July 1993, and his Master's degree in Business Administration from the National University of Singapore in August 2000. Mr. Du was admitted as a certified public accountant in China in November 1993 and recognised by the Ministry of Personnel and the Ministry of Finance as a Chinese Accountant in the Mainland in October 1994.

Ms. Duan Lanchun, aged 46, was appointed as Non-executive Director in 2017. Since October 2010, she has also been a managing partner at Cathay Capital Private Equity, where she is responsible for the management and operation of funds. From December 2003 to August 2008, Ms. Duan served as an associate director of the financial advisory department at Deloitte Touche Tohmatsu in Shanghai. She has been a director of Zbom Cabinets Company Limited (stock code: 603801), a company listed on the Shanghai Stock Exchange, since July 2017. She has also been a director of SINO-KOR Plastic & Aesthetic Hospital Holding Co., Ltd. (stock code: 430335), a company listed on the National Equities Exchange and Quotations (NEEQ), since June 2015. Ms. Duan received her Bachelor's degree in Economics, majoring in Accounting, from the Central University of Finance and Economics in July 1997 and her Master's degree in Business Administration from the China Europe International Business School in September 2010.

DIRECTORS AND SENIOR MANAGEMENT

Independent Non-executive Directors

Mr. Cheng Yuk Wo, aged 60, was appointed as Independent Non-executive Director on 20 October 2017. He is also the Chairman of the Audit Committee and a member of the Remuneration Committee and the Nomination Committee. Mr. Cheng is currently the proprietor of Erik Cheng & Co., a certified public accountant practice in Hong Kong. Mr. Cheng obtained a Master of Science (Economics) degree in Accounting and Finance from the London School of Economics in August 1984 and a Bachelor of Arts degree in Accounting from the University of Kent in July 1983. He has been a fellow of the Institute of Chartered Accountants in England and Wales since August 1998, a fellow of the HKICPA since January 1999, and a fellow of the Institute of Chartered Professional Accountants of Canada since November 1990. Mr. Cheng has over 30 years of experience in financial and corporate advisory services in mergers, acquisitions, and investments. He worked at Coopers and Lybrand (now known as PricewaterhouseCoopers) in London between 1984 and 1987 and Swiss Bank Corporation (now known as UBS AG) in Toronto between 1989 and 1992. He has held senior management positions in a number of Hong Kong listed companies. Mr. Cheng is Independent Non-executive Director of Chia Tai Enterprises International Limited (stock code: 3839), C.P. Pokphand Company Limited (stock code: 43), Chong Hing Bank Limited (stock code: 1111), CPMC Holdings Limited (stock code: 906), CSI Properties Limited (stock code: 497), Goldbond Group Holdings Limited (stock code: 172), HKC (Holdings) Limited (stock code: 190), Liu Chong Hing Investment Limited (stock code: 194), Miricor Enterprises Holdings Limited (stock code: 1827), Somerley Capital Holdings Limited (stock code: 8439) and Top Spring International Holdings Limited (stock code: 3688). On 29 May 2020, Mr. Cheng has retired as an Independent Non-executive Director of DTXS Silk Road Investment Holdings Company Limited (stock code: 620).

Mr. Huang Lester Garson, aged 61, was appointed as Independent Non-executive Director on 20 October 2017. He is also the Chairman of the Remuneration Committee and a member of the Audit Committee and the Nomination Committee. Mr. Huang is a practicing solicitor and managing partner at P.C. Woo & Co., where he oversees its probate and trust administration practice and was appointed as co-chairman in January 2016. He became a qualified solicitor of Hong Kong in March 1985, a notary public in 1997, and Civil Celebrant of Marriages in 2006. Also, a qualified solicitor of England and Wales since 1990, a solicitor and barrister in Australia since 1991 and in Singapore since 1995. Mr. Huang has acquired over 30 years of post-qualification experience as a solicitor. Mr. Huang graduated from the University of Hong Kong in 1982 with a Bachelor of Laws degree and in 1983 with a Postgraduate Certificate in Laws and graduated from the Chinese University of Hong Kong in 2006 with a Master of Education degree.

The Government of the Hong Kong Special Administrative Region (the "Hong Kong Government") appointed Mr. Huang as a Justice of the Peace in 2002 and awarded him a Silver Bauhinia Star in 2018 for serving the public. He has been the chairman of the Council of the City University of Hong Kong since January 2018. He is the chairman of the Standing Committee on Language Education and Research. He has also been the director of Faithful Servant Charitable Foundation Limited since August 2019.

Mr. Huang is Independent Non-executive Director of Guoco Group Limited (stock code: 53) and Lam Soon (Hong Kong) Limited (stock code: 411). Mr. Huang served as a member of the Hospital Authority from December 2012 to December 2018 and has been Non-executive Director of the Securities and Futures Commission since November 2015. Mr. Huang has been appointed as a Steward of the Hong Kong Jockey Club (a company incorporated) and has taken up directorships in The Hong Kong Jockey Club (Charities) Limited, The Hong Kong Jockey Club Membership Services Limited, The Jockey Club Kau Sai Chau Public Golf Course Limited and The Hong Kong Jockey Club Equine Welfare Research Foundation Limited since April 2020. He was the president of the Law Society of Hong Kong from 2007 to 2009 and has been a fellow of The Hong Kong Institute of Directors since January 2000.

DIRECTORS AND SENIOR MANAGEMENT

Dr. Lam Lee G., aged 61, was appointed as an Independent Non-executive Director on 20 October 2017. He is also the Chairman of the Nomination Committee and a member of the Audit Committee. Dr. Lam is the Chairman of Hong Kong Cyberport and Non-executive Chairman – Greater China and ASEAN Region of Macquarie Infrastructure and Real Assets. He is also a member of the Committee on Innovation, Technology and Re-Industrialization, the Governance Committee of the Hong Kong Growth Portfolio, and the Development Bureau Common Spatial Data Advisory Committee of the Hong Kong Special Administrative Region Government, Convenor of the Panel of Advisors on Building Management Disputes of the HKSAR Government Home Affairs Department, a member of the Court of the City University of Hong Kong and the Tencent Finance Academy (Hong Kong) Advisory Board, Chairman of the United Nations Economic and Social Commission for Asia and the Pacific (UN ESCAP) Sustainable Business Network (ESBN) and its Task Force on Banking and Finance, Vice Chairman of Pacific Basin Economic Council (PBEC), and a member of the Hong Kong Trade Development Council Belt and Road and Greater Bay Area Committee and the Sir Murray MacLehose Trust Fund Investment Advisory Committee.

Dr. Lam is an Independent Non-executive Director of each of CSI Properties Limited (stock code: 497), Elife Holdings Limited (stock code: 223), Greenland Hong Kong Holdings Limited (stock code: 337), Haitong Securities Company Limited (stock code: 6837, 600837 on the Shanghai Stock Exchange), Hang Pin Living Technology Company Limited (stock code: 1682), Mei Ah Entertainment Group Limited (stock code: 391) and Vongroup Limited (stock code: 318). He is a Non-executive Director of each of China LNG Group Limited (stock code: 931), Mingfa Group (International) Company Limited (stock code: 846), National Arts Entertainment and Culture Group Limited (stock code: 8228), Sunwah Kingsway Capital Holdings Limited (stock code: 188), and Tianda Pharmaceuticals Limited (stock code: 455), the shares of all of which are listed on the Stock Exchange. Dr. Lam is also an Independent Non-executive Director of Asia-Pacific Strategic Investments Limited (fka China Real Estate Group Limited, stock code: 5RA), Beverly JCG Limited (fka: JCG Investment Holdings Ltd., stock code: VFP), Thomson Medical Group Limited (stock code: A50), Top Global Limited (stock code: BHO), and Alset International Limited (fka: Singapore eDevelopment Limited with stock code: 40V, re-designated from Non-executive Director on 2 July 2020), the shares of all of which are listed on the Singapore Exchange. Dr. Lam is an Independent Director of Sunwah International Limited (stock code: SWH), whose shares are listed on the Toronto Stock Exchange. He is an Independent Non-executive Director of each of AustChina Holdings Limited (stock code: AUH), whose shares are listed on the Australian Securities Exchange, and TMC Life Sciences Berhad (stock code: 0101), whose shares are listed on the Bursa Malaysia, and a Non-executive Director of Jade Road Investments Limited (stock code: JADE, fka: Adamas Finance Asia Limited), whose shares are listed on the London Securities Exchange. Dr. Lam resigned as an Independent Non-executive Director of Huarong Investment Stock Corporation Limited (stock code: 2277) on 31 December 2020 (which was privatized on 12 November 2020) and Aurum Pacific (China) Group Limited (stock code: 8148) on 1 March 2021. He also resigned as Non-executive Director of China Shandong Hi-Speed Financial Group Limited (stock code: 412) on 14 May 2020.

Dr. Lam holds a BSc in Sciences and Mathematics, an MSc in Systems Science and an MBA from the University of Ottawa in Canada, an LLB (Hons) in law from Manchester Metropolitan University in the UK, a LLM in Law from the University of Wolverhampton in the UK, an MPA and a PhD from the University of Hong Kong. He is also a Solicitor of the High Court of Hong Kong (and formerly a member of the Hong Kong Bar), an Accredited Mediator of the Centre for Effective Dispute Resolution, a Fellow of Certified Management Accountants (CMA) Australia, the Institute of Public Accountants, the Institute of Financial Accountants, the Hong Kong Institute of Arbitrators, and the Hong Kong Institute of Directors, and an Honorary Fellow of Certified Public Accountants (CPA) Australia, the Hong Kong Institute of Facility Management, and the University of Hong Kong School of Professional and Continuing Education. In 2019, Dr. Lam was awarded by the Hong Kong Government a Bronze Bauhinia Star for serving the public.

SENIOR MANAGEMENT

Ms. Zhang Ying, aged 56, is the Group's national director overseeing sales and operations of national retail stores in the Mainland. Ms. Zhang is a director at Beijing Huizhilesi Commercial Company Limited. She is also overseeing the Group's LCS (LEGO Certified Store) business in the Mainland.

Prior to joining the Group in July 2001, Ms. Zhang served as north regional manager at Beijing Hong Kong Garland Trading Company Limited, a branded toys distributor, where she was primarily responsible for daily sales and operation management in Northern China. From January 1994 to February 1999, she oversaw daily sales and operations in Northern China when she was regional manager for the toys division at East Asiatic Company (China) Limited, a wholly-owned subsidiary of Santa Fe Group A/S, a listed Company on NASDAQ Nordic that distributes consumer products internationally.

Mr. Yang Kewei, aged 53, is the Group's national director overseeing wholesale distribution in the Mainland. Prior to joining the Group in July 2001, Mr. Yang served as area manager from April 2000 to July 2001, overseeing Central China operations of Beijing Hong Kong Garland Trading Company Limited, a branded toys distributor. From May 1997 to February 1999, Mr. Yang served as an acting toy priority city manager at East Asiatic Company Marketing Services China, a wholly-owned subsidiary of Santa Fe Group A/S.

Ms. Zhang Weili, aged 57, is the Group's national director that oversees the sales and operations of consignment counters in department stores in the Mainland. Prior to joining the Group in July 2001, from June 1989 to July 1992, Ms. Zhang served as an assistant for the director at Airland Mattress Company HK Limited (Shenzhen) (now known as Shenzhen Airland Furniture Limited), where she managed day-to-day operations of the director's office and various departments.

Ms. Cao Yuelin, aged 47, is the marketing manager of the Group, overseeing brand management and marketing strategies. From March 1995 to March 1999, Ms. Cao served as the sales supervisor of the toys department at East Asiatic Company, where she was primarily responsible for sales and marketing in Beijing.

Ms. Lv Xiaodi, aged 42, is the Group's Finance Director in the Mainland, overseeing finance and accounting management. Prior to joining the Group in April 2020, Ms. Lv served as Vice President of Finance for wedding business at Baihe Jiayuan Network Group Company Limited from 2016 to 2020 and Group Finance Director at Beijing Aimer Underwear Company Limited from 2010 to 2016. From 2005 to 2010, Ms. Lv received training as a professional accountant at KPMG Huazhen CPA Company Limited. In January 2007, Ms. Lv qualified as a Certified Public Accountant in China.

Ms. Zhang Ling, aged 43, is the Group's Human Resources and IT Director in the Mainland. Prior to joining the Group in July 2020, Ms. Zhang served as Human Resources Director at Harbin Gloria Pharmaceuticals Company Limited from 2016 to 2020, Human Resources Director at Lancy Company Limited from 2013 to 2016 and Senior Advisory Manager at IBM (China) Company Limited from 2002 to 2012.

Mr. Ng Kwok Shek Marco, aged 45, is the Group's General Manager. He joined the Group in June 2016 and oversees its Hong Kong retail operations. From March 2013 to May 2016, Mr. Ng was a sales manager at Lane Crawford (Hong Kong) Limited, where he oversaw sales operations for menswear and womenswear. From October 2010 to February 2013, Mr. Ng was the operations director at the retailer Golfjunkie (China) Ltd. From July 2008 to September 2010, Mr. Ng served as an area manager at ImagineX Group, a premier retailer, where he was responsible for the Hong Kong and Southern China sales performance of Marc Jacobs and Marc. by Marc Jacobs.

MANAGEMENT DISCUSSION AND ANALYSIS

OVERVIEW

As reported in the interim report 2020, the outbreak of the COVID-19 had put severe pressure on the operations and financial results of the Group. With the efforts the team had taken during 2020, the Group had substantially stabilised the business. The Group recorded a net loss after tax of approximately RMB130.1 million for the year ended 31 December 2020 (the "Reporting Period"), compared to unaudited net loss after tax of approximately RMB135.6 million for the six months ended 30 June 2020 (the "First Half 2020") and audited net loss after tax of approximately RMB79.5 million for the year ended 31 December 2019 (the "Prior Period"). However, it means that the Group recorded a net profit after tax of approximately RMB5.5 million for the Second Half 2020. This is the first time the Group has recorded a net profit after tax for any six-month period since 1 January 2018.

Although the Group recorded a 19.6% decline in revenue in the Reporting Period as compared to the Prior Period, there were initial signs of recovery, especially in the Second Half 2020. For example, revenue from retail shops and online stores, in fact, grew 1.9% and 11.3%, respectively, in the Second Half 2020 over the same period in 2019.

During 2020, the Group had intensified its expense and product procurement measurements. The Group had been continuously optimising its retail network in Mainland China and renegotiating and exiting loss-making retail locations. Total selling, distribution, general and administrative expenses declined 9.8% from approximately RMB739.0 million in the Prior Period to approximately RMB666.8 million in the Reporting Period. The Group's inventories dropped 27.2% from approximately RMB576.4 million as of 31 December 2019 to approximately RMB419.9 million as of 31 December 2020, mainly attributable to efforts in procurement management and stock clearance.

MANAGEMENT DISCUSSION AND ANALYSIS

RETAIL AND WHOLESALE BUSINESS

Our extensive distribution network comprises self-operated retail channels and wholesale channels. As of 31 December 2020, this network comprised:

Self-operated Retail Channels

- 670 self-operated retail points of sale consisting of retail shops and consignment counters (31 December 2019: 744)
- 24 online stores (31 December 2019: 20)

Wholesale Channels

- 580 distributors (31 December 2019: 697) who onsell our products through third party retailers or at their own retail shops, which totaled to more than 2,400 (31 December 2019: more than 2,100)
- 16 hypermarket and supermarket chains (31 December 2019: 16)
- 5 online key accounts (31 December 2019: 5)

Detailed breakdowns of our distribution network are set out below:

1. Self-operated Retail Channels

1.1 Retail Shops During the Reporting Period, we continued to optimise our store network.

Changes in the number of retail shops for the years indicated are shown below:

	2020	2019
Retail shops		
At the beginning of the year	239	257
Addition of new retail shops	9	22
Closure of retail shops	(46)	(40)
At the end of the year	202	239

1.2 Consignment Counters

Most of our consignment counters were located at renowned department stores and a renowned regional toy store chain, and most of them operated under the brand name of Kidsland. During the Reporting Period, we continued to open new consignment counters only at strategically selected locations. At the same time, we terminated some loss-making consignment counters.

Changes in the number of consignment counters for the years indicated are shown below:

	2020	2019
Consignment counters		
At the beginning of the year	505	519
Addition of new consignment counters	28	43
Closure of consignment counters	(65)	(57)
At the end of the year	468	505

1.3 Online Stores

During the Reporting Period, we launched 8 and closed 4 flagship stores of brands that we represented on thirdparty-operated online platforms such as Tmall and JD.com. As of 31 December 2020, we had 24 online stores in total, compared with 20 as of 31 December 2019.

2. Wholesale Channels

In addition to self-operated retail channels, we further optimised our distribution network in the wholesale channels, comprising (i) distributors, (ii) hypermarket and supermarket chains, and (iii) online key accounts in Mainland China.

2.1 Distributors

As of 31 December 2020, we had 580 distributors (31 December 2019: 697), who onsell our products through third party retailers or at their own retail shops, which totaled to more than 2,400 (31 December 2019: more than 2,100) in Mainland China.

The following table sets forth the changes in the number of distributors for the years indicated:

	2020	2019
Distributors		
At the beginning of the year	697	931
Addition of new distributors	80	155
Expiry without renewal of distribution agreements	(197)	(389)
At the end of the year	580	697

2.2 Hypermarket and Supermarket Chains

As of 31 December 2020, we had wholesale arrangements with 16 hypermarket and supermarket chains (31 December 2019: 16) with a sum of 686 retail points (31 December 2019: 689) in Tier 1, 2 and 3 cities in Mainland China (based on information provided by the hypermarket and supermarket chains).

The following table sets forth the changes in the number of hypermarket and supermarket chains for the years indicated:

	2020	2019
Hypermarket and supermarket chains		
At the beginning of the year	16	16
Addition/termination of hypermarket and supermarket chains	-	_
At the end of the year	16	16

2.3 Online Key Accounts

The following table sets forth the changes in the number of online key accounts for the years indicated:

	2020	2019
Online key accounts		
At the beginning of the year	5	7
Addition of new online key accounts	-	-
Termination or expiry of agreements with online key accounts	-	(2)
At the end of the year	5	5

FINANCIAL REVIEW

Revenue

During the Reporting Period, the revenue of the Group decreased by 19.6% from approximately RMB1,710.0 million for the Prior Period to approximately RMB1,374.8 million.

During the Second Half 2020, the revenue of the Group decreased by 14.7% from approximately RMB860.1 million for the six months ended 31 December 2019 (the "Second Half 2019") to approximately RMB733.6 million. The sales decline in the Second Half 2020 narrowed as compared to that of the First Half 2020, which was 24.6% from approximately RMB850.0 million for the six months ended 30 June 2019 (the "First Half 2019") to approximately RMB641.2 million.

The table below sets out the Group's revenue by channel for the periods indicated:

	Six months ended			Six month	ns ended	
	2020	31 December 2020	30 June 2020	2019	31 December 2019	30 June 2019
	RMB'000	RMB'000 (unaudited)	RMB'000 (unaudited)	RMB'000	RMB'000 (unaudited)	RMB'000 (unaudited)
Self-operated retail channels						
– Retail shops	599,775	331,781	267,994	656,550	325,505	331,045
- Consignment counters	367,699	182,644	185,055	474,918	228,919	245,999
- Online stores	98,956	49,745	49,211	91,167	44,714	46,453
Sub-total:	1,066,430	564,170	502,260	1,222,635	599,138	623,497
Wholesale channels						
– Distributors	251,184	141,735	109,449	378,927	199,346	179,581
– Hypermarket and supermarket						
chains	21,454	11,867	9,587	25,324	12,651	12,673
– Online key accounts	35,716	15,823	19,893	83,155	48,942	34,213
Sub-total:	308,354	169,425	138,929	487,406	260,939	226,467
Total:	1,374,784	733,595	641,189	1,710,041	860,077	849,964

MANAGEMENT DISCUSSION AND ANALYSIS

Self-operated Retail Channels

The self-operated retail channels recorded a decrease in revenue of 12.8% to approximately RMB1,066.4 million during the Reporting Period compared to the Prior Period, mainly resulted from impact of COVID-19. Despite the drop in retail shops revenue by 8.6% to approximately RMB599.8 million and the drop in consignment counters revenue by 22.6% to approximately RMB367.7 million, revenue from our online stores rose by 8.5% to approximately RMB99.0 million.

The year-on-year sales decline from self-operated retail channels in the Second Half 2020 was 5.8% compared to that of 19.4% in the First Half 2020.

Wholesale Channels

For the Reporting Period, revenue contributed by wholesale channels declined by 36.7% compared to the Prior Period to approximately RMB308.4 million, as recovery of sales from impact of COVID-19 in wholesale channels took a longer time than the recovery in self-operated retail channels. Revenue from distributors, hypermarket and supermarket chains, and online key accounts dropped by 33.7% to approximately RMB251.2 million, 15.3% to approximately RMB21.5 million and 57.0% to approximately RMB35.7 million, respectively.

The year-on-year sales decline from wholesale channels in the Second Half 2020 was 35.1% compared to that of 38.7% in the First Half 2020.

Combining revenue from online stores and online key accounts, our revenue through e-commerce totaled approximately RMB134.7 million, or 9.8% of our total revenue during the Reporting Period (10.2% in the Prior Period).

Helped by the opening of the fifth LEGO Certified Store and kkplus kidsland in Hong Kong, revenue from Hong Kong and overseas regions (after inter-segment elimination) recorded an increase by 14.2% from approximately RMB130.1 million in the Prior Period to approximately RMB148.6 million in the Reporting Period.

Cost of Sales, Gross Profit and Gross Profit Margin

Cost of sales decreased by 15.5% from approximately RMB1,031.2 million in the Prior Period to approximately RMB871.5 million in the Reporting Period. The drop was consistent with the decrease in revenue volume, partially offset by non-cash inventory provision of approximately RMB20.7 million. The Group's gross profit margin decreased from 39.7% in the Prior Period to 36.6% in the Reporting Period. Excluding non-cash inventory provision of approximately RMB20.7 million, the Group's gross profit margin in the Reporting Period would have been 38.1%. Gross profit declined from approximately RMB678.8 million in the Prior Period to approximately RMB503.3 million in the Reporting Period.

Other Income

Other income, consisting mainly of government grants, remained stable at approximately RMB14.6 million in the Reporting Period compared to the Prior Period.

Other Gains/Losses, Net

Other gains, net of approximately RMB28.1 million recorded in the Reporting Period, compared to other losses, net of approximately RMB28.1 million in the Prior Period. Other gains, net in the Reporting Period was mainly attributable to net exchange differences. Other losses, net in the Prior Period also included a fair value loss on financial asset at fair value through profit or loss of approximately RMB16.5 million on our investment in 1.5% interest in equity of an unlisted company incorporated in Mainland China.

Impairment Loss on Financial Assets

The amount represented the provision made for impairment loss on trade receivables. Provision for impairment loss on trade receivables decreased from approximately RMB3.9 million in the Prior Period to approximately RMB0.01 million in the Reporting Period.

MANAGEMENT DISCUSSION AND ANALYSIS

Selling and Distribution Expenses

Selling and distribution expenses decreased by 9.7% from approximately RMB657.4 million in the Prior Period to approximately RMB593.6 million in the Reporting Period. The Group intensified its expense management and hence attributed to the decline in selling and distribution expenses, although such decline was partially offset by non-cash impairment provision of property, plant and equipment, and right-of-use assets amounting to RMB41.0 million. Excluding the non-cash impairment provision of property, plant and equipment, and right-of-use assets, selling and distribution expenses would have decreased by 15.9% in the Reporting Period.

General and Administrative Expenses

General and administrative expenses decreased by 10.3% from approximately RMB81.6 million in the Prior Period to approximately RMB73.2 million in the Reporting Period. The drop was mainly attributable to reduction in share-based payments and staff costs, and better cost control on other sundry expenses.

Finance Costs

Finance costs, consisting mainly of interest expenses arising from lease liabilities, dropped by approximately RMB3.1 million from approximately RMB13.8 million in the Prior Period to approximately RMB10.7 million in the Reporting Period.

Loss for the Period

A loss of approximately RMB130.1 million was recorded in the Reporting Period (Prior Period: loss of approximately RMB79.5 million).

In other words, net loss after tax in the Reporting Period is larger than that of the Prior Period but less than the unaudited net loss after tax of approximately RMB135.6 million in the First Half 2020. It means the Group recorded a net profit after tax of approximately RMB5.5 million in the Second Half 2020.

This is the first time the Group has recorded a net profit after tax for any six-month period since 1 January 2018.

Inventory, Trade Receivables and Payables Turnover Days

Inventory turnover days increased from 197 days in the Prior Period to 209 days in the Reporting Period. Trade receivables turnover days remained unchanged at 30 days in the Reporting Period and the Prior Period. Trade payables turnover days decreased from 79 days in the Prior Period to 65 days in the Reporting Period.

Cash Conversion Cycle

Cash conversion cycle is a metric that shows the amount of time it takes a company to convert its investment in inventory to cash, which equals to inventory turnover days plus trade receivables turnover days minus trade payables turnover days. The cash conversion cycle of the Group increased from 148 days in the Prior Period to 174 days in the Reporting Period.

With intensified product procurement management and stock clearance over the Reporting Period, we managed to substantially reduced our inventory by 27.2% from approximately RMB576.4 million as of 31 December 2019 to approximately RMB419.9 million as of 31 December 2020.

Capital Expenditure

During the Reporting Period, the Group invested approximately RMB31.2 million in property, plant, and equipment, mainly to renovate existing shops (Prior Period: approximately RMB43.1 million).

Liquidity and Financial Resources

The Group's cash position as of 31 December 2020 was approximately RMB53.8 million, compared to approximately RMB36.2 million as of 31 December 2019. The current ratio and quick ratio as of 31 December 2020 were 2.1 and 1.0, respectively (31 December 2019: 1.9 and 0.9, respectively).

As of 31 December 2020, the Group had aggregate banking facilities of approximately RMB77.3 million (31 December 2019: approximately RMB118.0 million) for trade financing, of which approximately RMB39.9 million (31 December 2019: approximately RMB81.5 million) was unutilised as of the same date. These facilities are secured by corporate guarantees provided by the Company.

As of 31 December 2020, the Group had a loan facility from a related company of approximately RMB33.7 million (31 December 2019: approximately RMB35.8 million), of which approximately RMB33.4 million was utilised (31 December 2019: approximately RMB13.7 million).

Gearing Ratio

The table below analyses the Group's capital structure as of 31 December 2020:

	2020	2019
	RMB'000	RMB'000
Bank balances and cash	48,334	30,685
Restricted cash	5,440	5,500
Loan from a related company	(33,413)	(13,695)
Lease liabilities	(128,976)	(192,647)
Net debt position	(108,615)	(170,157)
Total equity	486,721	632,277

The Group was in a net debt position of approximately RMB108.6 million as of 31 December 2020 (31 December 2019: approximately RMB170.2 million). The Group's gearing ratio, as calculated by dividing the Group's net debt by the Group's total equity, as of 31 December 2020 was approximately 22.3% (31 December 2019: 26.9%).

Charge of Assets

As of 31 December 2020, the Group had restricted cash of approximately RMB5.4 million for bank guarantee of a trade finance facility (31 December 2019: approximately RMB5.5 million).

Contingent Liabilities

As of 31 December 2020, the Group did not have significant contingent liabilities (31 December 2019: Nil).

Foreign Exchange

The Group is exposed to foreign exchange risk arising from exposure in the United States Dollar, Euro and Hong Kong Dollar against Renminbi. The Group currently does not have a foreign currency hedging policy. However, the management personnel of the Group (the "Management") monitor its foreign exchange risks regularly in keeping the net exposure to an acceptable level. Exchange rate fluctuations could affect the Group's margins and profitability.

Significant Investment Held and Material Acquisition and Disposal

During the Reporting Period, there was no significant investments held by the Group and the Group did not have other plans for material acquisition and disposal.

The Directors are pleased to present the Group's annual report and audited consolidated financial statements for the year ended 31 December 2020 (the "Year" and the "Consolidated Financial Statements", respectively).

PRINCIPAL ACTIVITIES AND PERFORMANCE ANALYSIS

The principal activity of the Company is investment holding. Its subsidiaries are principally engaged in toy and related lifestyle product retailing and wholesaling in Mainland China and Hong Kong. Activities of the Company's principal subsidiaries are set out in note 16 of the Consolidated Financial Statements.

Note 5 of the Consolidated Financial Statements contains a performance analysis of the Group's revenue channels (e.g. retail, wholesale) and geographical segments.

BUSINESS REVIEW AND PROSPECT

The Chairman's Statement on pages 3 to 4 and the section Management Discussion and Analysis on pages 9 to 16 of this annual report provide analysis on the key financial performance indicators of the Group for the Year.

The financial risk management objectives and policies of the Group is set out in note 3 of the Consolidated Financial Statements.

The Company commits to cultivating ethical conduct and complying with all prevailing laws and regulations. There were no material non-compliance cases or breaches of legislation during the Year and up to the date of this annual report.

EVENTS AFTER THE REPORTING PERIOD

No important event affecting the Group that had taken place after 31 December 2020 and up to the date of this annual report.

RESULTS

The Group's results for the Year are set out in the consolidated statement of profit or loss and other comprehensive income on page 64 of this annual report.

FINAL DIVIDEND

The Board has resolved not to recommend the payment of any dividend for the Year (2019: Nil).

DIVIDEND POLICY

The Company has adopted a dividend policy which sets out the basic principles in determining the distribution of the dividends to the shareholders of the Company (the "Shareholders" and the "Dividend Policy", respectively).

The Directors consider the main objectives of the Dividend Policy are to provide sustainable returns and a stable dividend payment to the Shareholders.

The Board determines the interim dividend and recommends the final dividend which requires the approval of the Shareholders. In addition to cash, dividends may be distributed in the form of shares of the Company (the "Shares"). Any distribution of Shares also requires the approval of the Shareholders.

Retained surplus is used to achieve further gains in corporate value. For this purpose, the Board makes effective use of retained surplus to strengthen the operating base and fund growth of established businesses and the development of new businesses. Through paying dividends, the Board allows the Shareholders to participate in the Company's profits whilst preserving the Company's liquidity for future growth opportunities.

To decide whether to pay a dividend and to what extent, subject to the Articles of Association of the Company (the "Articles of Association"), the Companies Law of the Cayman Islands and all applicable laws and regulations governing dividend policy, the Board shall consider the following:

- (a) the Company's actual and expected financial performance;
- (b) retained earnings and distributable reserves of the Company and Group subsidiaries;
- (c) the Group's working capital and capital expenditure requirements as well as future expansion plans;
- (d) the Group's liquidity position;
- (e) general economic conditions, business cycle of the Group's business;
- (f) restrictions under the Cayman Islands laws and the Articles of Association; and
- (g) other factors that the Board considers relevant.

The Board will continually review the Dividend Policy without guaranteeing that dividends will be paid in any amount for any given period.

ANNUAL GENERAL MEETING

The Company's annual general meeting shall be held on Friday, 28 May 2021 (the "2021 AGM"). A notice convening the 2021 AGM, along with other relevant documents, will be published and dispatched to the Shareholders in accordance with the requirements under the Articles of Association and the Rules Governing the Listing of Securities on The Stock Exchange of Hong Kong Limited (the "Stock Exchange" and the "Listing Rules", respectively) in due course.

CLOSURE OF REGISTER OF MEMBERS FOR THE 2021 AGM

For the purpose of determining the entitlement of the Shareholders to attend and vote at the 2021 AGM, the register of members of the Company will be closed from Tuesday, 25 May 2021 to Friday, 28 May 2021 (both days inclusive), during which period no transfer of Shares will be registered. In order to qualify for attending and voting at the 2021 AGM, the non-registered Shareholders must lodge their duly completed and stamped transfer forms accompanied by the relevant share certificates with the Company's Hong Kong branch share registrar, Tricor Investor Services Limited, at Level 54, Hopewell Centre, 183 Queen's Road East, Hong Kong no later than 4:30 p.m. on Monday, 24 May 2021.

ENVIRONMENTAL PROTECTION AND COMPLIANCE WITH LAWS AND REGULATIONS

The Group is committed to supporting the environmental sustainability. The Group is subject to various environmental laws and regulations set by the PRC national, provincial and municipal governments. Compliance procedures are in place to ensure adherence to applicable laws, rules and regulations. During the Year, the Group has complied with relevant laws and regulations that have significant impact on the operations of the Group. Further, any changes in applicable laws, rules and regulations are brought to the attention of relevant employees and relevant operation units from time to time.

The Group is always committed to maintaining the highest environmental and social standards to ensure sustainable development of its business. A report on the environmental, social and governance aspects has been prepared with reference to the Environmental, Social and Governance Reporting Guide in Appendix 27 to the Listing Rules and is set out in the section Environmental, Social & Governance Report on pages 31 to 44 of this annual report.

FIVE-YEAR FINANCIAL SUMMARY

A summary of the results and the assets and liabilities of the Group for the past five financial years is set out on page 132 of this annual report.

SHARE CAPITAL

Changes in the Company's share capital during the Year are set out in note 28 of the Consolidated Financial Statements.

PURCHASE, SALE OR REDEMPTION OF LISTED SECURITIES OF THE COMPANY

The Company did not redeem any of its securities listed on the Stock Exchange nor did the Company or any of its subsidiaries purchase or sell any of such securities during the Year.

RESERVES

Details of the changes in the Group's reserves during the Year are set out in the consolidated statement of changes in equity of the Consolidated Financial Statements.

As of 31 December 2020, the Company's reserves available for distribution to the Shareholders amounted to approximately RMB274.8 million (2019: approximately RMB279.2 million).

According to the Companies Law (Revised) of the Cayman Islands, the share premium of the Company, subject to the provisions of its Articles of Association, is available for payment as distributions or dividends payment to the Shareholders, provided that immediately following the distribution or dividend payment, the Company can pay its debts as they fall due in the ordinary course of business. In accordance with the Articles of Association, dividends shall be distributed out of the retained earnings account or another account representing the Company's share premium account.

MAJOR CUSTOMERS AND SUPPLIERS

During the Year, the Group's five largest suppliers in aggregate accounted for approximately 73% of the total purchases; and the Group's largest supplier accounted for approximately 37% of total purchases. The Group's five largest customers in aggregate accounted for approximately 10% of the total sales.

None of the Directors, their close associates, or the Shareholders (which, to the best knowledge of the Directors, own more than 5% of the Company's share capital) had any interests in any of the Group's five largest suppliers or customers during the Year.

DIRECTORS

Executive Directors:

Mr. Lee Ching Yiu *(Chairman and Chief Executive Officer)* Mr. Hung Shing Ming Ms. Zhong Mei

Non-executive Directors:

Mr. Du Ping Ms. Duan Lanchun

Independent Non-executive Directors:

Mr. Cheng Yuk Wo Mr. Huang Lester Garson Dr. Lam Lee G.

In accordance with article 84(1) of the Article of Association, at each annual general meeting one-third of the Directors for the time being (or, if their number is not a multiple of three (3), the number nearest to but not less than one-third) shall retire from office by rotation provided that every Director shall be subject to retirement at an annual general meeting at least once every three years.

In accordance with article 84(2) of the Article of Association, the Directors to retire by rotation shall include (so far as necessary to ascertain the number of directors to retire by rotation) any Director who wishes to retire and not to offer himself for re-election. Any further Directors so to retire shall be those of the other Directors subject to retirement by rotation who have been longest in office since their last re-election or appointment and so that as between persons who became or were last re-elected Directors on the same day those to retire shall (unless they otherwise agree among themselves) be determined by lot. Accordingly, Ms. Zhong Mei, Mr. Du Ping and Dr. Lam Lee G. will retire from office as Directors by rotation and, being eligible, will offer themselves for re-election as Directors at the 2021 AGM.

The Company offered all Executive Directors three-year service agreements whose termination requires written notice at least three months in advance. Each of the Non-executive Directors and Independent Non-executive Directors (the "INEDs") has signed a letter of appointment with the Company for a term of three years, which is terminable by not less than three months' notice in writing.

None of the Directors has a service contract with the Group which is not determinable by the Group within one year without payment of compensation (other than statutory compensation).

Biographical information of the Directors and the senior management personnel of the Group are set out on pages 5 to 8 of this annual report.

CONFIRMATION OF INDEPENDENCE FROM THE INEDS

The Company has received, from each of the INEDs, an annual confirmation of his independence pursuant to Rule 3.13 of the Listing Rules. The Company considers all INEDs have been independent from their respective date of appointment to 31 December 2020 and remain independent as of the date of this annual report.

DIRECTORS' AND CHIEF EXECUTIVES' INTERESTS AND SHORT POSITIONS IN THE SHARES, UNDERLYING SHARES AND DEBENTURES OF THE COMPANY

As of 31 December 2020, the interests and short positions of the Directors and chief executives of the Company in the Shares, underlying Shares and debentures of the Company or any of its associated corporations (within the meaning of Part XV of the Securities and Futures Ordinance (Cap. 571 of the Laws of Hong Kong) (the "SFO")) which were required (i) to be notified to the Company and the Stock Exchange pursuant to Divisions 7 and 8 of Part XV of the SFO (including interests or short positions which they were taken or deemed to have under such provisions of the SFO), or (ii) pursuant to section 352 of the SFO, to be entered in the register required to be kept by the Company, or (iii) pursuant to the Model Code for Securities Transactions by Directors of Listed Issuers set out in Appendix 10 to the Listing Rules (the "Model Code"), to be notified to the Company and the Stock Exchange were as follows:

Interests in the Shares

Name of Directors	Capacity/Nature of interests	Number of Shares held	Approximate percentage of shareholding ⁽⁵⁾
Mr. Lee Ching Yiu	Beneficial owner	14,000,000 (L)	1.75%
	Held by controlled corporation ⁽²⁾	425,224,523 (L)	53.15%
Mr. Hung Shing Ming	Beneficial owner	24,100,000 (L)	3.01%
Ms. Zhong Mei	Beneficial owner	4,000,000 ⁽¹⁾ (L)	0.50%
	Held by controlled corporation ⁽³⁾	29,999,100 (L)	3.75%
Mr. Du Ping	Beneficial owner	1,500,000 ⁽¹⁾ (L)	0.19%
	Held by controlled corporation ⁽⁴⁾	2,999,910 (L)	0.37%

(L) denotes long position

Notes:

- (1) These represent the maximum number of Shares which may be allotted and issued to such Directors upon the exercise of the pre-IPO share options granted to each of them under the pre-IPO share option scheme approved and adopted by the then shareholders on 20 October 2017 (the "Pre-IPO Share Option Scheme"). Details of the Pre-IPO Share Option Scheme are set out under the section headed "Share Option Schemes" below.
- (2) Mr. Lee Ching Yiu, the chairman of the Board, an Executive Director and the chief executive officer of the Company, is the sole shareholder of Asian Glory Holdings Ltd. ("Asian Glory"). By virtue of the SFO, Mr. Lee Ching Yiu is deemed to be interested in the Shares held by Asian Glory. Asian Glory owns approximately 74.87% of Lovable International Holdings Limited ("Lovable"). By virtue of the SFO, Asian Glory is deemed to be interested in the Shares held by Lovable.
- (3) Ms. Zhong Mei, an Executive Director, is the sole shareholder of Stars Link Ventures Limited. By virtue of the SFO, Ms. Zhong Mei is deemed to be interested in the Shares held by Stars Links Venture Limited.
- (4) Mr. Du Ping, a Non-executive Director, is the sole shareholder of Merits Forest Global Limited. By virtue of the SFO, Mr. Du Ping is deemed to be interested in the Shares held by Merits Forest Global Limited.

(5) The percentages are calculated on the basis of 800,000,000 Shares in issue as of 31 December 2020.

Interest in the shares of Asian Glory – the immediate and ultimate holding company of the Company

Name of Director	Nature of interest	Number of issued ordinary shares	Approximate percentage of shareholding
Mr. Lee Ching Yiu	Beneficial owner	50,000	100%

Save as disclosed above and to the best knowledge of the Directors, as of 31 December 2020, none of the Directors or chief executives of the Company had or was deemed to have any interests and/or short positions in the Shares, underlying Shares or debentures of the Company or its associated corporations (within the meaning of Part XV of the SFO), which had been recorded in the register maintained by the Company pursuant to section 352 of the SFO or which had been notified to the Company and the Stock Exchange pursuant to the Model Code.

SUBSTANTIAL SHAREHOLDERS' AND OTHER PERSONS' INTERESTS AND SHORT POSITIONS IN SHARES AND UNDERLYING SHARES

As of 31 December 2020, so far as are known to the Board, the following persons (other than the Directors and chief executives of the Company) had or deemed or taken to have an interest and/or short position in the Shares or the underlying Shares, which would fall to be disclosed under the provisions of Division 2 and 3 of Part XV of the SFO as recorded in the register required to be kept by the Company under section 336 of SFO, or who was, directly or indirectly, interested in 5% or more of the issued share capital of the Company:

Interest in the Shares

Name of Shareholders	Capacity/Nature of interests	Number of Shares held	Approximate percentage of shareholding ⁽⁴⁾
Ms. Tang Hoi Lun	Interest of spouse ⁽¹⁾	439,224,523 (L)	54.90%
Asian Glory	Beneficial owner Held by controlled corporation ⁽²⁾	425,206,524 (L) 17,999 (L)	53.15% 0.00%
FCPR Cathay Capital II	Held by controlled corporation ⁽³⁾	78,777,637 (L)	9.85%
Eurojoy Limited	Beneficial owner	78,777,637 (L)	9.85%

(L) denotes long position

Notes:

(1) Ms. Tang Hoi Lun is the spouse of Mr. Lee Ching Yiu. By virtue of the SFO, Ms. Tang Hoi Lun is deemed to be interested in the Shares which Mr. Lee Ching Yiu is interested or is deemed to be interested in.

(2) Lovable holds 17,999 Shares. Asian Glory owns approximately 74.87% of Lovable. By virtue of the SFO, Asian Glory is deemed to be interested in the Shares held by Lovable.

(3) FCPR Cathay Capital II is the sole shareholder of Eurojoy Limited. By virtue of the SFO, FCPR Cathay Capital II is deemed to be interested in the Shares owned by Eurojoy Limited.

(4) The percentages are calculated on the basis of 800,000,000 Shares in issue as of 31 December 2020.

Save as disclosed above, as of 31 December 2020, the Directors are not aware that any other persons/entities (other than any Directors or chief executives of the Company) had an interest or short position in the Shares or underlying Shares, which fall to be disclosed to the Company under the provisions of Divisions 2 and 3 of Part XV of the SFO or which had entered in the register required to be kept by the Company pursuant to section 336 of the SFO.

SHARE OPTION SCHEMES

The Post-IPO Share Option Scheme

On 20 October 2017, the Company adopted a post-IPO share option scheme (the "Post-IPO Share Option Scheme") through a written resolution passed by the Shareholders. The aim was to motivate and reward eligible participants, including (i) full-time or part-time employees, executives, or officers of the Company and its subsidiaries; (ii) Directors (including INEDs) of the Company and its subsidiaries; and (iii) advisors, consultants, suppliers, customers, and distributors (collectively, the "Post-IPO Eligible Participants"), who in the sole opinion of the Board will contribute or have contributed to the Group.

The options granted pursuant to the Post-IPO Share Option Scheme will expire no later than 10 years from the date of grant of the option. As of the date of this annual report, the Post-IPO Share Option Scheme had a remaining life of more than 6 years.

Options that are granted to Directors, chief executives of the Company, substantial Shareholders, or any of the foregoing parties' associates need to be approved by INEDs who are not among the proposed grantees of the options. A proposed share option grant requires prior approval through a polled Shareholder resolution at which all the Company's connected persons (as defined under the Listing Rules) shall abstain from voting if (i) the proposed grantee is a substantial Shareholder, INED, or associate of either one; and (ii) the share option grant introduces the theoretical possibility of a substantial aggregate increase via options-exercising at any point during any twelve-month span to the grantee's total shareholding; an increase is substantial if it exceeds either (i) 0.1% of the total number of issued Shares calculated on the day of the grant; or (ii) HK\$5 million in value, based on the closing share price on the day of the grant.

For a proposed share option grant whose proposed grantee is neither a substantial Shareholder, INED, nor associate of either one, prior approval through a polled Shareholder resolution at which all the Company's connected persons (as defined under the Listing Rules) abstaining from voting is needed if the share option grant introduces the theoretical possibility of an aggregate increase, at any point during any twelve-month span via options-exercising, that exceeds 1% of the total of issued Shares to the grantee's total shareholding.

The aggregate number of underlying Shares of options granted, whether through the Post-IPO Share Option Scheme or other means, must never exceed 10% of the total number of issued Shares unless Shareholders approve otherwise. As of 31 December 2020, the total number of Shares available for issue under the Post-IPO Share Option Scheme was 45,600,000 Shares, which represented 5.7% of the Shares in issue as of the date of this annual report.

Options granted under the Post-IPO Share Option Scheme must have exercise prices, which are determined by the Directors, that are higher than (i) the Company's closing share price on the day of the grant, (ii) the Company's nominal share value, and (iii) the average of the Company's five most recent closing share prices before the day of the grant.

Each options grant, regardless of size, has a HK\$1.00 nominal price that the grantee must pay on or before the day of the grant. Unless the Board defines restrictions beforehand, option grantees may exercise their options as soon as they receive them. The Post-IPO Share Option Scheme will stop yielding new share options on 20 October 2027; its provisions, however, will take effect for as long as needed unless duly annulled at a general meeting.

No share option was granted, exercised, cancelled or lapsed under the Post-IPO Share Option Scheme since its adoption and up to 31 December 2020. No share option was outstanding under the Post-IPO Share Option Scheme as of 31 December 2020.

The Pre-IPO Share Option Scheme

On 20 October 2017, the pre-IPO share option scheme (the "Pre-IPO Share Option Scheme") was adopted, through a written resolution passed by the Shareholders, to motivate, retain, and reward eligible full-time key employees, consultants, and Directors of the Company or any of its subsidiaries (the "Pre-IPO Eligible Participants"). As of the date of this annual report, the Pre-IPO Share Option Scheme had a remaining life of more than 6 years.

Movements of the share options granted under the Pre-IPO Share Option Scheme during the Year were as follows:

	Outstanding at the beginning of the Year	Exercised during the Year	Lapsed or cancelled during the Year	Granted during the Year	Outstanding at the end of the Year
Directors					
Mr. Lee Ching Yiu	4,000,000	_	_	_	4,000,000
Ms. Zhong Mei	4,000,000	-	_	_	4,000,000
Mr. Du Ping	1,500,000			_	1,500,000
Employees	28,700,000	_	3,800,000	_	24,900,000
Total	38,200,000		3,800,000	_	34,400,000

On this scheme's inception date, 47,500,000 share options, each with an exercise price of HK\$0.8 per Share, were granted to eligible directors and employees of the Company. For the Year, options comprising 3,800,000 underlying Shares (2019: 3,200,000 underlying Shares) granted under the Pre-IPO Share Option Scheme lapsed, and the corresponding share option reserves of RMB2,424,000 (2019: RMB881,000) were reclassified as retained earnings. As of 31 December 2020, the total number of Shares available for issue under the Pre-IPO Share Option Scheme was 34,400,000 Shares, which represented 4.3% of the Shares in issue as of the date of this annual report.

The Company used the following estimates to determine the binomial tree model's parameters used for predicting the fair value of options granted in 2017. These estimates also affected the amount of such equity awards expected to vest and ultimately the calculation of share-based payments. These estimates and assumptions could have a material effect on the determination of the fair value of the share options and the amount of such equity awards expected to vest, which may in turn significantly impact the determination of the share-based payments.

Weighted average share price	HK\$1.15
Exercise price	HK\$0.80
Expected volatility	45.96%
Time-to-maturity	24 October 2027
Risk-free rate	1.88%
Expected dividend yield	0.00%

Save as disclosed above, no other share options have been granted, exercised, cancelled or lapsed under the Pre-IPO Share Option Scheme since its adoption and up to 31 December 2020.

Share options granted under the Pre-IPO Share Option Scheme may be exercised from the first day of the following exercisable periods until 24 October 2027:

	Grant date	Exercisable period
Directors		
Mr. Lee Ching Yiu	25 October 2017	 (i) 1,600,000 share options: From 25 October 2018 to 24 October 2027 (ii) 1,200,000 share options: From 25 October 2019 to 24 October 2027 (iii) 1,200,000 share options: From 25 October 2020 to 24 October 2027
Ms. Zhong Mei	25 October 2017	 (i) 1,600,000 share options: From 25 October 2018 to 24 October 2027 (ii) 1,200,000 share options: From 25 October 2019 to 24 October 2027 (iii) 1,200,000 share options: From 25 October 2020 to 24 October 2027
Mr. Du Ping	25 October 2017	 (i) 600,000 share options: From 25 October 2018 to 24 October 2027 (ii) 450,000 share options: From 25 October 2019 to 24 October 2027 (iii) 450,000 share options: From 25 October 2020 to 24 October 2027
Employees	25 October 2017	 (i) 13,600,000 share options: From 25 October 2018 to 24 October 2027 (ii) 10,200,000 share options: From 25 October 2019 to 24 October 2027 (iii) 10,200,000 share options: From 25 October 2020 to 24 October 2027

Once the scheme is terminated by a resolution of each of a meeting by the Board and a general meeting by Shareholders in accordance with the terms of the scheme, no additional share options will be offered under the Pre-IPO Option Scheme. The terms of the scheme, however, shall remain in full force and effect to the extent necessary to give effect to the exercise of any subsisting options granted prior thereto or otherwise as may be required in accordance with the terms of the Pre-IPO Share Option Scheme.

MANAGEMENT CONTRACTS

No contracts (except for the service contracts of the Executive Directors) concerning the management and administration of the whole or any substantial part of the business of the Group were entered into or existed during the Year.

DIRECTORS' INTERESTS IN TRANSACTIONS, ARRANGEMENTS AND CONTRACTS OF SIGNIFICANCE

Other than the transactions disclosed in note 35 of the Consolidated Financial Statements and in the "Connected Transactions" section on page 26, there were no other transactions, arrangements and contracts of significance, to which the Company's holding company, fellow subsidiaries or subsidiaries was a party and in which a Director or a connected entity of a Director had a material interest, whether directly or indirectly, subsisted at the end of the Year or at any time during the Year.

CONNECTED TRANSACTIONS

Continuing connected transactions which are fully exempt from Shareholders' approval, annual review and all disclosure requirements

A. Leasing of the PRC Premises by Kidsland Trading Company Shanghai Co., Ltd. ("Shanghai Haisile")

On 1 January 2020, Shanghai Haisile entered into a lease agreement (the "PRC Lease Agreement") with Land Smart Development Limited ("Land Smart"), who agreed to lease the premises situated on 21/F, No. 2067 Yanan West Road, Changning District, Shanghai, the PRC (中國上海市長寧區延安西路2067號21層) with a gross floor area ("GFA") of approximately 1,160 sq.m. (the "PRC Premises") to Shanghai Haisile for office use from 1 January 2020 to 31 December 2020 (both days inclusive). The total rent for the 12-month term ended 31 December 2020 was approximately RMB1.44 million (exclusive of utilities and management fees). The lease agreement has been renewed on 1 January 2021.

Land Smart is wholly-owned by Asian Glory, one of the controlling Shareholders, and it is therefore a connected person of the Company. As each of the applicable percentage ratios for the lease agreement is less than 5.0% and the total annual consideration is less than HK\$3 million, the transaction contemplated thereunder is fully exempt from the reporting, annual review, announcement, and independent Shareholders' approval requirements pursuant to Rule 14A.76 of the Listing Rules.

B. Leasing of the HK Premises by Kidsland HK Limited

On 1 July 2019, Kidsland HK Limited entered into a lease agreement (the "HK Lease Agreement") with Politor Limited, who agreed to lease the premises situated on 28/F, Times Tower, 391–407 Jaffe Road, Wan Chai, Hong Kong with a GFA of approximately 142 sq.m. (the "HK Premises") to Kidsland HK Limited for office use from 1 July 2019 to 30 June 2020 (both days inclusive). The HK Lease Agreement has been renewed on 1 July 2020 at a monthly rent of HK\$55,000 (inclusive of the government rates, rent and management fees). As a result, the total rent for the 12-month term ended 31 December 2020 was HK\$660,000.

Politor Limited is wholly-owned by Asian Glory and Mr. Lee Ching Yiu, the controlling Shareholders, and it is therefore a connected person of the Company. As each of the applicable percentage ratios for the lease agreement is less than 5.0% and the total annual consideration is less than HK\$3 million, the transaction contemplated thereunder is fully exempt from the reporting, annual review, announcement and independent Shareholders' approval requirements pursuant to Rule 14A.76 of the Listing Rules.

C. Loan from a director by Kidsland HK Limited

On 27 August 2019, Kidsland HK Limited entered into a loan agreement (the "Loan Agreement") with Lovable Products Trading Limited, who agreed to provide a loan facility of approximately RMB33.7 million (2019: approximately RMB35.8 million) of which approximately RMB33.4 million was utilised as of 31 December 2020 (2019: approximately RMB13.7 million).

Lovable Products Trading Limited is wholly-owned by Mr. Lee Ching Yiu, one of the controlling Shareholders, and it is therefore a connected person of the Company. As the aforesaid connected transaction was conducted on normal commercial terms or better and it was not secured by the assets of the Group, it is fully exempt from Shareholder's approval, annual review and all disclosure requirements pursuant to Rule 14A.90 of the Listing Rules.

The INEDs have reviewed the continuing connected transactions and have confirmed that the transactions have been entered into by the Company in the ordinary and usual course of its business, on normal commercial terms or better, and in accordance with the terms of the agreement governing such transactions that are fair and reasonable and in the interests of the Shareholders as a whole.

The Directors confirm that the Company has compiled with the requirements of Chapter 14A of the Listing Rules in respect of all of its continuing connected transactions.

RIGHTS TO ACQUIRE THE COMPANY'S SECURITIES

Save as disclosed above, during the Year, neither the Company nor any of its subsidiaries was a party to any arrangement to enable the Directors to have any right to subscribe for securities of the Company or to acquire benefits by means of acquisition of Shares in, or debentures of, the Company or any other body corporate.

DIRECTORS' INTERESTS IN COMPETING BUSINESSES

As of the date of this annual report, none of the Directors or their close associates had interests in businesses which compete or are likely to compete with the Group's businesses in any way required to be disclosed under the Listing Rules.

NON-COMPETITION UNDERTAKING

Each of Mr. Lee Ching Yiu and Asian Glory (the "Covenantors"), each being a controlling Shareholder, has entered into a deed of non-competition (the "Deed of Non-Competition") in favour of the Company on 25 October 2017, pursuant to which each of the Covenantors has unconditionally and irrevocably undertaken to the Group that he/it will not, and will procure his/its close associates (other than members of the Group) not to directly or indirectly participate, acquire or hold any right or interest in or otherwise be involved in or undertake any business (other than the business of the Group) that directly or indirectly competes, or may compete, any business which is in any respect in competition with or similar to or is likely to be in competition with the business of the Group. For details of the Deed of Non-Competition, please refer to the Company's prospectus dated 31 October 2017 (the "Prospectus").

Each of the Covenantors has provided to the Company a written confirmation in respect of his/its compliance with the Deed of Non-Competition. The INEDs have reviewed the compliance with the non-competition undertaking by the Covenantors under the Deed of Non-Competition and are of the view that such non-competition undertaking has been complied with during the Year.

SIGNIFICANT RELATED PARTY TRANSACTIONS

The continuing connected transactions disclosed above also constitute related party transactions under the Hong Kong Financial Reporting Standards.

During the Year, the Group has entered into a transaction with Wealth Effort Limited, a company controlled by Mr. Lee Ching Yiu. Such transaction constitutes de minimis transaction which is fully exempt from the Shareholders' approval, annual review and all disclosure requirements under Chapter 14A of the Listing Rules.

Note 35 of the Consolidated Financial Statements contains a summary of significant related party transactions made during the Year.

Save as disclosed, none of the related party transactions constituted a connected transaction or continuing connected transaction (as defined in the Listing Rules) that was required to be disclosed.

USE OF PROCEEDS FROM INITIAL PUBLIC OFFERING

On 10 November 2017 (the "Listing Date"), the Company, in connection with its initial public offering (the "IPO"), issued 200,000,000 ordinary shares with a nominal value of HK\$0.01 each. Net proceeds from the IPO after deducting underwriting commission and other IPO expenses (the "Net Proceeds") amounted to approximately HK\$288.3 million.

As stated in the Prospectus, the Company intended to use the Net Proceeds to (i) expand the Group's retail network in Mainland China and Hong Kong; (ii) strengthen the Group's capabilities in product development for the Group's existing brands or new brands; (iii) develop experience centres and associated products; and (iv) bolster its working capital.

An analysis of the utilisation	n of the Net Proceeds from	n the Listing Date up to 31	December 2020 is set out below:
		0	

	Use of the Net Proceeds as stated in the Prospectus (amount adjusted per final offer price) HK\$ million	Actual use of the Net Proceeds as of 31 December 2020 HK\$ million	Actual use of the Net Proceeds during the Year HK\$ million	Unused Net Proceeds as of 31 December 2020 HK\$ million	Further information
Expand the Group's retail network in					
Mainland China and Hong Kong					
– Opening flagship toy stores in Mainland China	60.5	60.5	-	_	The full amount has been utilised as intended.
– Opening Kidsland and Babyland stores in Mainland China	46.1	46.1	-	-	The full amount has been utilised as intended.
– Opening LEGO Certified Stores in Mainland China and Hong Kong	34.6	34.6	_	_	The full amount has been utilised as intended.
 Upgrading the information technology system, developing e-commerce business, upgrading store image and visual display, and paying for other marketing expenses at the retail points 	34.6	34.6	_	_	The full amount has been utilised as intended.
Strengthen the Group's product development capabilities	51.9	51.9	_	_	The full amount has been utilised as intended.
Develop experience centres and associated products	31.7	21.3	3.1	10.4	The remaining amount is planned to be utilised by 31 December 2021 as originally intended. However, given the unfavourable factors as a
					result of the COVID-19, the progres of the development of experience
					centres and associated products may be affected. Accordingly, the Management will re-assess and, where necessary, revise the timeling of the said development by the second quarter of 2021.
Working capital and other general corporate purposes	28.9	28.9			The full amount has been utilised as intended.
	288.3	277.9	3.1	10.4	

As of the date of this annual report, the amount of Net Proceeds not yet utilised is approximately HK\$10.4 million. The Company has used and/or intends to use the unused Net Proceeds in the same manner as disclosed in the Prospectus.

EMPLOYEES AND REMUNERATION POLICY

As of 31 December 2020, the Group had approximately 1,800 employees (including both in-house and outsourced employees) (2019: approximately 2,100 employees) in Mainland China and Hong Kong. Total remuneration for in-house and outsourced employees for the Year amounted to approximately RMB86.1 million and RMB95.3 million, respectively (2019: approximately RMB118.3 million and RMB126.6 million, respectively). The Group's remuneration packages comply with legislation in relevant jurisdictions and are decided based on market conditions and employees' levels of experience and qualifications; bonuses are awarded based on employee performance and the Group's financials. The Company has adopted two share option schemes on 20 October 2017 (the "Share Option Schemes"). Details of the Share Option Schemes are set out in the "Report of the Board of Directors" on pages 23 to 25. The Group has been ensuring adequate training and professional development opportunities to employees.

PERMITTED INDEMNITY PROVISION

The Articles of Association provides that the Directors, secretary and other officers and every auditor for the time being of the Company shall be indemnified and secured harmless out of the assets and profits of the Company from and against all actions, costs, charges, losses, damages and expenses which they shall or any of them may incur or sustain by or by reason of any act done, concurred in or omitted in or about the execution of their duty, or supposed duty, in their respective offices.

The Company had arranged appropriate insurance cover in respect of any potential legal action against the Directors and senior management in respect of potential legal actions that may be incurred in the course of performing their duties.

EQUITY-LINKED AGREEMENT

Apart from the Pre-IPO Share Option Scheme and the Post-IPO Share Option Scheme, the Company has not entered into any equity-linked agreement during the Year or there was not any subsisting equity-linked agreement entered into by the Company at the end of the Year.

TAX RELIEF

The Company is not aware of any relief from taxation available to Shareholders by reason of their holding of the Shares of the Company.

PRE-EMPTIVE RIGHTS

There is no provision regarding pre-emptive rights in the Articles of Association or the laws of the Cayman Islands which would oblige the Company to offer new Shares on a pro-rata basis to existing Shareholders.

SUFFICIENCY OF PUBLIC FLOAT

Based on the information that is publicly available to the Company and to the knowledge of the Directors, the Company has maintained the minimum public float of 25% as required under the Listing Rules as of the date of this annual report.

CHANGES IN INFORMATION OF DIRECTORS

Pursuant to Rule 13.51B(1) of the Listing Rules, the changes of information of the Directors since the date of the interim report for the six months ended 30 June 2020 are set out below:

- (i) On 13 March 2020, Dr. Lam Lee G. has been appointed as an independent non-executive director of Greenland Hong Kong Holdings Limited (stock code: 337), a company listed on the Main Board of the Stock Exchange;
- (ii) On 23 April 2020, Dr. Lam Lee G. has been re-designated from an independent non-executive director to a non-executive director and appointed as the chairman of Mingfa Group (International) Company Limited (stock code: 846), a company listed on the Main Board of the Stock Exchange;
- (iii) On 14 May 2020, Dr. Lam Lee G. has resigned as a non-executive director of China Shandong Hi-Speed Financial Group Limited (stock code: 412), a company listed on the Main Board of the Stock Exchange;
- (iv) On 31 December 2020, Dr. Lam Lee G. has resigned as an independent non-executive director of Huarong Investment Stock Corporation Limited (stock code: 2277), a company listed on the Main Board of the Stock Exchange and privatized on 12 November 2020; and
- (v) On 1 March 2021, Dr. Lam Lee G. has resigned as an independent non-executive director of Aurum Pacific (China) Group Limited (stock code: 8148), a company listed on GEM of the Stock Exchange.

INDEPENDENT AUDITOR OF THE COMPANY ("AUDITOR")

The Consolidated Financial Statements were audited by PricewaterhouseCoopers. A resolution will be submitted to the 2021 AGM to re-appoint PricewaterhouseCoopers as Auditor.

Change of the Auditor for the past three years

The Company appointed Deloitte Touche Tohmatsu as the Auditor in 2017 and 2018. Deloitte Touche Tohmatsu retired as the Auditor with effect from the conclusion of the annual general meeting held on 31 May 2018 and the Company currently appoints PricewaterhouseCoopers as the Auditor.

On behalf of the Board

Mr. Lee Ching Yiu, Chairman 30 March 2021

ENVIRONMENTAL, SOCIAL & GOVERNANCE REPORT

ABOUT THIS REPORT

The Group is principally engaged in the retail and wholesale of toys and related lifestyle products in Mainland China and Hong Kong. As the largest toy retailer and distributor in Mainland China, our strong financial performance is bolstered by longstanding, collaborative relationships with world-renowned brand owners.

As of 31 December 2020, our brand portfolio comprises 17 international brands.

The Group was listed on the Main Board of the Stock Exchange in November 2017, and published its first Environmental, Social and Governance ("ESG") report in 2018. The purpose of the report was not only to communicate our management approaches and performances with our stakeholders, but also to provide the Group with an opportunity to assess, monitor and review our activities in relation to sustainable development, and our impact on the societies and environments in which we operate. This report builds on the foundation laid since 2018 as we seek to develop our ESG reporting to meet the needs of our stakeholders and actively develop our business responsibly.

SCOPE AND REPORTING PERIOD

For the publication of our fourth ESG report, '2020 Environmental, Social and Governance Report', we have continued to follow the requirements of the Environmental, Social and Governance Reporting Guide ("Environmental, Social and Governance Guide") in Appendix 27 to the Listing Rules.

The scope of this report covers the Group's environmental, social and governance performance for our wholly-owned operations in Mainland China and Hong Kong including our offices and retail locations. We have strived to improve our disclosures for this reporting cycle by consulting a third party during the preparation of the report. Corporate governance was disclosed more in depth under the section headed "Corporate Governance Report" on pages 45 to 58 in accordance with Appendix 14 of the Main Board Listing Rules.

This report covers the period of 1 January 2020 to 31 December 2020 (the "Reporting Period").

ENVIRONMENTAL, SOCIAL & GOVERNANCE REPORT

MATERIALITY ASSESSMENT

ESG aspects are discussed regularly within the Group by the board and senior management in accordance with their importance in managing the risks and opportunities that the Group is exposed to. As a branded toy distributor, the issues of social aspects are the most important to us, which also determines that we have the responsibility in mitigating our negative impact to the social environment. This report therefore communicates the social and environmental aspects that we determine to be the most important, as advised by the third-party consultant whom we commissioned to review information disclosed in our ESG Report.

Sustainable development encompasses a holistic spectrum of environmental and social aspects. In order to harness the related risks and opportunities, it is crucial for the Group to determine the most material aspects. The Group adopts the three-step process of identification, prioritization and application to ensure sustainability topics are being managed and reported in accordance with their materiality.

(1) Identification

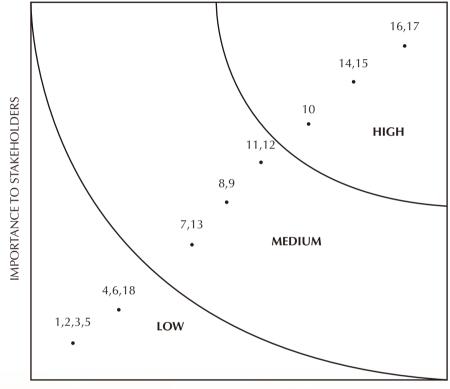
In accordance with the ESG Reporting Guide, all fundamental sustainability topics were identified. In the context of the latest sustainability landscape, the Group has determined the following 18 ESG Materiality topics that are deemed to have impact on the environment and society through our operations.

ESG As	spects			ESG	Materiality Topics for the Group
A. Ei	nvironmental Responsibility	A1	Emissions and	1.	Air Emissions
			Waste Generated	2.	Greenhouse Gas Emissions
				3.	Waste Management
		A2	Use of Resources	4.	Energy Consumption
				5.	Water Consumption
				6.	Paper Consumption
		A3	The Environment and	7.	Environmental Risk Management
			Natural Resources		
B. Se	ocial Responsibility	B1	Employment	8.	Human Resources Practices
				9.	Employment and Remuneration Policies
				10.	Equal Opportunity
		B2	Workplace Health and Safety	11.	Employees' Health and Workplace Safety
		B3	Development and Training	12.	Employee Development
		B4	Labor Standards	13.	Anti-child and Forced Labor
		B5	Supply Chain Management	14.	Supplier Practices
		B6	Product Responsibility	15.	Goods/Services' Quality and
					Customers Satisfaction
				16.	Protection of Customers Privacy
		B7	Anti-Corruption	17.	Anti-corruption and
					Anti-money Laundering
		B 8	Community Investment	18.	Community Investment

(2) **Prioritization**

To determine the materiality of the selected ESG topics, the views of senior management of respective operational regions were sought. The senior management, who possessed a high-level view of all the topics, were asked to score the importance of each ESG topic to stakeholder groups and the Group in each of their perspective. Weighted according to the proportion of revenue of each operational region, the following materiality matrix resulted. The topmost-right quadrant determines the topics of high materiality.

The following chart shows the level of Materiality topics ranking:



IMPORTANCE TO BUSINESS

Materiality Topics (by Ranking)				
No.	Topics			
16, 17	Protection of Customers Privacy, Anti-corruption and Anti-money Laundering			
14, 15	Supplier Practices, Goods/Services' Quality and Customers Satisfaction			
10	Equal Opportunity			
11, 12	Employees' Health and Workplace Safety, Employee Development			
8, 9	Human Resources Practices, Employment and Remuneration Policies			
7,13	Environmental Risk Management, Anti-child and Forced Labor			
4, 6, 18	Energy Consumption, Paper Consumption, Community Investment			
1, 2, 3, 5	Air Emissions, Greenhouse Gas Emissions, Waste Management, Water Consumption			

(3) Application

The Report discloses all the high and low material topics. To address topics that matter most to our stakeholders, more depth is detailed for topics of high materiality throughout the Report.

ENVIRONMENTAL, SOCIAL & GOVERNANCE REPORT

COMMUNICATION WITH STAKEHOLDERS

The ESG Reporting Guide of the Stock Exchange states four reporting principles, which include materiality, quantitativeness, balance and consistency, as the foundation in preparation of the "Environmental, Social and Governance Report". As emphasized by the Stock Exchange, the participation of stakeholders is an evaluation method of materiality. By means of communicating with stakeholders, enterprises could understand the general opinion and identify important environmental and social issues.

The Group believes that identifying and addressing stakeholder views lay a solid foundation to the long-term growth and success of the Group. In order to prepare this report, the Group has engaged an independent professional party to conduct a materiality analysis by interviewing the management and incorporated the advice of professional consultants to clarify important reporting issues, which serve as the determination basis for the direction of the Group's sustainable development.

The below table presents key stakeholders of the Group as well as how the Group communicate with them through variety of engagement and channels during Year 2020.

Internal Stakeholders	External Stakeholders
Directors of the Company	Shareholders and Investors
Management	Customers
Administrative Personnel	Suppliers
General Staff	• Banks
	Business Partners
	Local Community Group
Communication Channels:	

Meeting, interviews, direct mail, staff performance appraisal interviews, internal publications, Annual General Meeting ("AGM"), Extraordinary General Meeting, hotlines and suggestion boxes.

The operations of Kidsland Group have impacts on various stakeholders, while stakeholders have different expectations of the Group. Looking forward, the Group will continuously strengthen its communications with its stakeholders, and extensively collect stakeholders' opinions on various ways that would lead to a more comprehensive materiality analysis. Meanwhile, the Group would also enhance the reporting principles in terms of quantitativeness, balance and consistency, and the presentation of content and information of the report are defined in a way which better conforms to stakeholders' expectations.

ENVIRONMENTAL RESPONSIBILITY

The Group acknowledges the threats of climate change and realises that we have responsibilities to better manage our energy use to reduce greenhouse gas (GHG) emissions. As a company providing products for the newest generation, we are keenly aware that our continued success depends upon our generation taking environmental responsibility seriously. We are committed to reducing our impact on the environment. Since our key operations comprise retail shops and offices, we strive to minimise environmental footprint through energy conservation and waste reduction. The following sections disclose the Group's approaches and data on energy consumption, GHG emissions data and waste.

Aspect A1: Emissions and Waste Generated

Energy and greenhouse gas (GHG) emissions⁽¹⁾

Energy consumption and GHG emissions at the Group are mainly contributed by electricity consumption in retail shops and offices and thus we only report on the indirect energy use and indirect GHG emissions (Scope 2) of the Group.

Among shops, apart from engaging with our employees, the Group is actively working with our stakeholders to implement energy efficient operating practices. The Group's offices are equipped with energy efficient appliances including computers and air conditioners whenever possible. Additionally, the group actively promotes green office practices to our staff such as switching off computers or turning them to sleep mode after duty, and turning off the air conditioners off before leaving the office.

The following chart summarises the energy consumption and GHG emissions of the Group during the Reporting Period.

2019–2020 Summary of annual carbon emissions

	2020	2019
Carbon emissions (CO ₂ equivalent)	3,099	4,828
Emission density (kg CO_2 equivalent per square meter of total building area)	33.57	42.50

Aspect A2: Use of Resources

Kidsland understands that effective resource management is closely related to environmental protection and corporate sustainability goals. Due to the nature of offices' operations and business, the major resources consumed by the Group are electricity and paper. The Green Policy provides various energy-saving measures for office activities. The Group has enabled the off timer function of office equipment such as photocopiers, printers and computer monitors in its offices, allowing such equipment which have been idle for a long time to automatically power down to save electricity. The Group also considers the gradual replacement of energy-saving lamps, including installation of additional automatic light sensors where appropriate. More than 30% of the office paper staff used were from recyclable sources. The Group focus on purchasing supplies manufactured from recycled materials such as tissue paper. As stated in the Green Policy, the Group encourages its staff members to scale down font size and reduce paper margins and set up double-sided printing.

Remarks:

(1)

i. The calculations exclude Hong Kong Office because it shares office with other companies and separate electricity bills are not provided.

ii. Scope 1 refers to direct GHG emissions from sources resulted from activities such as stationery and mobile fuel combustion and GHG emissions from equipment and systems, which are not applicable to the Group's operations. Only Scope 2 GHG emissions will be accounted as it refers to the consumption of purchased electricity.

iii. For Mainland China operations, GHG emissions associated with electricity purchased are calculated using the GHG Protocol Tool for Energy Consumption in China (Version 2.1) issued by Greenhouse Gas Protocol and the 100-year Global Warming Potentials, provided by the Intergovernmental Panel on Climate Change (IPCC) in its Fifth Assessment Report (CO₂: 1, CH₂: 28, N₂O: 265).

iv. For Hong Kong stores, GHG emissions associated with electricity purchased are based on latest available emission factors provided by power companies.

The Group incorporate environmental issues into its business plan systematically, including formulating more detailed corporate internal guidelines for environmental protection, as well as formulating sustainable development policies and road maps in the long term and proactively promoting a number of environmental protection campaigns.

Regarding measures to mitigate emissions, the Group closely monitors the level of energy consumption GHG emissions and waste disposed. The Group aims to improve its energy efficiency so as to achieve low-carbon practice and emission reduction year by year. The details and results achieved are listed as follows:

Projects	Details and results achieved
Light-emitting diode (LED)	Partial lightings of the office have been installed with light-emitting diodes instead of compact fluorescent lamps which can reduce electricity consumption as compared with compact fluorescent lamps.
Non-hazardous waste	Non-hazardous wastes generated from the office includes plastic bottle, paper for office use and kitchen waste. The Group has contributed its best effort to minimize the impact on the environment by using recyclable raw materials or supplementary materials in the production process. The Group promoted separation of wastes such as cartons and plastic bottles, which were placed in certain areas assigned to recycled suppliers for collection.

Sources	Unit	2020	2019
Energy Consumption:			
Electricity consumption	KWh	3,284,638	5,521,636
Electricity consumption intensity	KWh/M ²	35.6	48.6
Non-hazardous Waste Consumption:			
Paper consumption	KG	3,002	3,995
Paper consumption intensity	KG/M ²	0.033	0.035
Carton boxes consumption	KG	30,095	76,843
Carton boxes consumption intensity	KG/M ²	0.33	0.68

Aspect A3: The Environment and Natural Resources

The Group is committed to providing a complete picture of our environmental initiatives. We strive to build an eco-conscious culture that ingrains positive lifestyle and habits among employees. We encourage the use of public transportation. Our event management is also an avenue by which we seek to integrate sustainability principles. Events are usually held on-site and avoid the use of disposal utensils. For catering, locally grown/produced items are preferred as opposed to packaged items with a higher carbon footprint. Green procurement is adopted at some locations through the purchase of eco-friendly cleaning solutions.

SOCIAL RESPONSIBILITY

Aspect B1: Employment

To achieve our goal of becoming the central hub for popular and trendy toy items from around the world and the go-to partner for international toy brands when entering into the Mainland China market, we must ensure that brands and customers instil and maintain trust in our company.

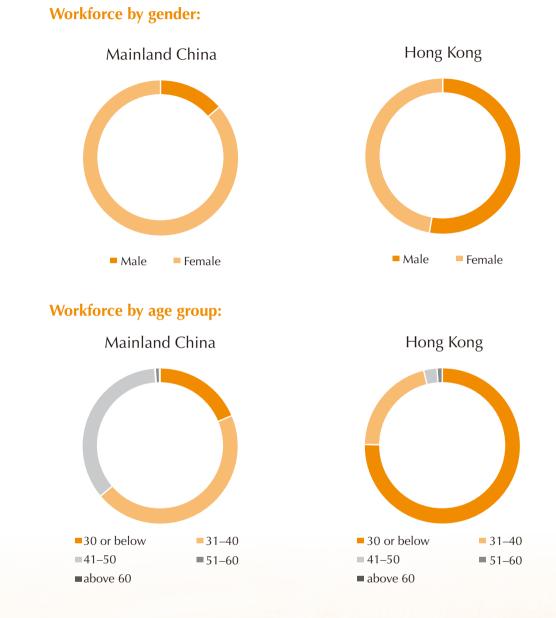
For Kidsland, this means growing our business responsibly by ensuring our operations have the policies and procedures in place to support our employees and protect the environment. Through measuring and monitoring our progress we aim to maintain and develop the robust management approaches that will enable us to practice good governance. As a result, we hope to enjoy sustained growth through long-term relationships as the partner and employer of choice.

Kidsland aims to provide our staff with a supportive workplace built with a culture of respect and dignity that enables employees to provide excellent service to our customers. We have a Kidsland Staff Manual that is applied across operations to create a fair working environment and to ensure consistent practices.

Prepared and maintained by our Human Resources Department in Mainland China and senior management in Hong Kong, the Staff Manual is aligned with the local labour laws of Mainland China and Hong Kong and includes key corporate policies. Newly recruited staff are provided with a softcopy of the manual which they are required to review during on-boarding to familiarise themselves with the Group's operations and employment and labour practices. In the event of changes to local labour laws, the aforementioned parties collaborate to update the manual and share the revised copy with all staff.

		Mainland China	Hong Kong
Total workforce		1,696	112
By employment type	Full time	1,696	49
	Part time	0	63
By gender	Male	233	60
	Female	1,463	52
By age group	30 or below	317	81
	31–40	768	25
	41–50	596	5
	51–60	14	1
	above 60	1	0
By employee category	Management	98	20
	General staff	1,598	92

The distribution of employees of the Group in Mainland China and Hong Kong is as follows:



Employee Turnover⁽²⁾

As is the nature of the retail industry, we experience high turnover, in particular within our Mainland China operations. In response, we take proactive measures to monitor the reasons staff leave the Group through individual exit interviews and look to use this information to strengthen our approach to human resources to help with staff retention.

The turnover of employees of the Group in Mainland China and Hong Kong is as follows:

		Mainland China		Hong Kong	
		No. of staff	%	No. of staff	%
Total		616	36%	35	31%
By gender	Male	98	42%	15	25%
	Female	518	35%	20	38%
By age group	30 or below	184	58%	30	37%
	31 – 40	274	36%	5	20%
	41 – 50	144	24%	0	0%
	51 - 60	14	100%	0	0%
	Above 60	0	0%	0	0%

Employment and Employee Welfare

We strive to be an employer of choice to enable us to sustain business development and be the go-to partner for international toy brands in Mainland China. We comply with all relevant laws and regulations related to employment. Also, the Group is committed to attracting and retaining talented staff by creating a supportive working environment that provides employees with a range of benefits and an agreeable work-life balance.

Equal Opportunity and Non-discrimination

Equal opportunity and non-discrimination practices underscore the culture we seek to promote in our offices and retail spaces. Kidsland welcomes candidates from different backgrounds and adheres to the Codes of Conduct required by our business partners by:

- Ensuring there is no discrimination directly or indirectly, in employment decisions, including hiring, promotion, dismissal, wages and access to benefits on ground of race, colour, sex, language, religion, political or other opinion, age, national, social or ethnic origin, property, sexual orientation, birth health status, trade union membership, mental or physical disability, or other status must not be engaged in or supported;
- Guaranteeing that no employee is subjected to mandatory health tests that have no relevance to the job function; and
- Providing equal benefits and opportunities to vulnerable groups, such as migrant workers, which may be subject to less protection by national law as national workers.

The employee turnover rate is calculated by the total number of staff that left in 2020 divided by the total number of staff under respective categories as of the end of 2020.

Salary, Benefits and Retirement

We offer our employees competitive remuneration based on their scope of work, job responsibilities and individual performance, and reward employee performance that contributes to the Group's success. In addition to basic salary, employees are entitled to benefits including social and medical insurance in Mainland China, medical insurance in Hong Kong, and family-friendly policies such as marriage leave, maternity and paternity leave, compassionate leave and funeral leave.

The Group also offers overtime pay and all perquisites and allowances required by government. Overtime requests are made in advance, and eligible requests are supported with benefits such as transportation allowance, compensated leave and overtime pay.

The Group participates in retirement benefit schemes in Mainland China and Mandatory Provident Fund Scheme under the Hong Kong Mandatory Provident Fund Schemes Ordinance for all qualifying employees.

Aspect B2: Workplace Health and Safety

Minimising work-related accidents and providing a safe and secure working environment for all employees are of paramount importance to the Group. We abide by all relevant national laws and regulations in Mainland China and Hong Kong and have established a Logistic Management Manual to provide standard procedures and guidance for its employees, so as to avoid hazards and dangers in the workplace.

Measures in relation to occupation	onal health and safety
Safe operation procedures and guidelines	The Logistic Management Manual, maintained by our Human Resources Department and senior management in Mainland China and Hong Kong respectively, includes safety practices on a variety of operational aspects including fire safety, heavy object transportation, and operation of machinery amongst others. The manual is communicated to all staff upon joining the company. Management highlight the contents of the manual to staff upon observation of unsafe practice to increase safety awareness. Our Administration Department also regularly circulates updated information relating to health and safety practices, and places posters in common areas to remind our staff. The Group takes occupational health and safety seriously and will not tolerate the flagrant disregard of safety protocols. Verbal warnings are issued in the event that an employee conducts unsafe working practices that pose a danger to themselves or others. For serious violations, disciplinary action may be taken.
Safety measures provided for employees with regard to COVID-19	In an effort to prevent and control the spread of the COVID-19 pandemic, the Group has been closely monitoring the policies and advices from government of Mainland China and HKSAR as well as continually reviewing the ongoing situation and taking on medical advice with a view to the health and well-being of players, staff, supporters, corporate partners and guests. Measures in response to the spread of the COVID-19 have been introduced since mid-March 2020, including but not limited to:
	 Provide occupational safety instructions and health information to employees through bulletin boards and internal communications;
	• Require employees to measure body temperature before going to work and wear masks properly;
	• Provide guidelines and training to employees in relation to proper use of protective equipment; and
	• Provide employees with alcohol-based handrub and conduct routine disinfection of offices and retail stores on a regular basis.

During the Reporting Period, the Group had no non-compliance with laws and regulations in relation to employees' health and safety. The Group also had no work-related deaths recorded in 2020.

Aspect B3: Development and Training

The professional development of our employees not only ensures that our workforce is equipped with the skills to meet the expectations of our customers but also demonstrates our willingness to invest in our employees. The Group provides training on trade skills, techniques and management skills for staff at each level of our company structure and in various departments depending on operational needs. Our employees are also encouraged to study for professional qualifications and further their education. The Group provides reimbursement for job-specific examinations such as CPA qualification for accounting.

All of our employees receive initial training for their roles and ongoing on-the-job training covering topics such as product knowledge for sales assistants, supply chain management for office employees, and strategic planning for our management. To foster a harmonious workplace for our dedicated staff, we also organise corporate team building activities to enhance their understanding and cooperation with the team. The following tables summarise Group training data at the corporate level only, which includes staff orientation, training on topics like management skills, product knowledge and trade skills. Sales Assistant training is excluded in the below tables.

Employee Trained*

		Mainland China		Hong Kong	
		No. of staff	%	No. of staff	%
Total		421	25%	54	48%
By gender	Male	132	57%	35	58%
	Female	289	20%	19	37%

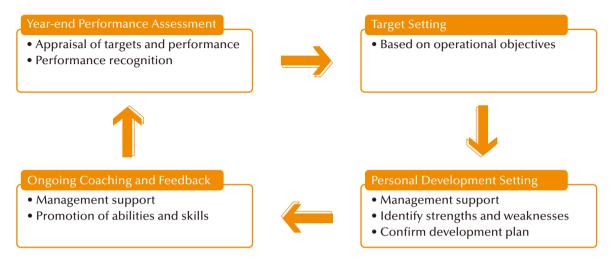
* The percentage employee trained is calculated by the total number of employees trained (excluding employees receiving sales assistant training in Mainland China operations) in 2020 divided by the number of staff under respective category as of the end of 2020.

Average Training Hours per Employee#

		Mainland China	Hong Kong
Total		0.4	7.1
By gender	Male	0.5	8.5
	Female	0.4	5.3
By employee category	Management	0.0	10.2
	General staff	0.5	6.4

[#] The average training hours per employee is calculated by the total number of training hours (excluding sales assistant training in Mainland China operations) in 2020 divided by the total number of staff under respective category as of the end of 2020.

To incentivise our employees, reward excellence and enhance staff morale, a transparent and fair appraisal system is operated by our Remuneration Committee and the Group's management. Carried out annually, the employee performance evaluation process provides the basis upon which management can decide on promotion of staff and salary revisions. Performance management is a complete system as well as an ongoing process, which includes the following key phases:



Aspect B4: Labor Standards

The Group supports and abides by all regulations aimed at eradicating child labour. In our area of operations this includes Mainland China Labor Law and Hong Kong Employment Ordinance. The Group is not engaged in any form of child labour. To prevent inadvertent hiring of child labour, age verification is conducted using official identification before confirmation of employment.

Moreover, the Group forbids any form of forced labour, or modern forms of slavery such as trafficking. Forcing employees to work excessive overtime, confiscation of travel/identification documents, deposits or compensation are subtle forms of forced labour and are against the Group's policy.

During the Reporting Period, the Group had no non-compliance with laws and regulations in relation to the prevention of child labour or forced labour.

Aspect B5: Supply Chain Management

The Group sources its goods from established international brand owners whose manufacturing operations must comply with stringent international standards in terms of product quality, protection of consumer rights, anti-piracy, environmental protection and social impact. We enhance our supply chain management by nurturing long-term relationships with our suppliers, particularly those who also prioritise sustainability performance.

The production processes of the goods sourced from our suppliers are governed by local regulations such as the China Compulsory Certification (CCC), which sets out the specifications and safety restrictions for our toy products procurement in Mainland China. This mandates that the valid certificates and test reports are produced to verify product quality. Other product testing that shows compliance with other equivalent national standards is also in place.

Aspect B6: Product Responsibility

Under the highly competitive market environment, expectations of customers towards products and services keep increasing. The Group understands that, in order to gain the trust and support of customers, the Group has to create the maximum value for its customers. The Group endeavors to supply products that meet the needs of its customers, and to ensure the compliance of health and safety standards of its products supplied to its customers, including the compliance of relevant national and regional laws and regulations in terms of packaging, labelling and advertisement.

To ensure the supply of highest quality products to customers, Kidsland shall conduct internal quality sampling inspections on the raw materials of finished goods. The Group has set up feedback and complaints procedures for its customers and shall implement remedies in respect thereof, such as return, recall or revoke products. The Group values the opinions and feedbacks of each customer, and shall continue to improve the quality of products supplied by us in accordance to such feedbacks. The Group has also complied with the requirements of "Personal Data (Privacy) Ordinance" in Hong Kong and takes customers' privacy seriously.

Aspect B7: Anti-Corruption

The Group complies with global anti-bribery and corruption laws, takes a zero-tolerance approach to bribery and corruption and observes to the strictest applicable anti-bribery and corruption laws, regulations and other rules (both global and local) including but not limited to, the U.S. Foreign Corrupt Practices act 1977 and the UK Bribery Act 2010 ("ABC Laws").

The Group has in place internal control systems, and has engaged an independent advisory firm to review it to ensure its robustness. The Group's senior management and Audit Committee meet regular to maintain their oversight to the ethical standards.

During the Reporting Period, the Group had not violated any laws or regulations in relation to corruption, bribery, extortion, fraud and money laundering.

Aspect B8: Community Investment

As the market places focus more on corporate behaviors and social responsibilities, the pursuit of maximizing financial returns to reward shareholders is no longer the only goal of corporate management. Kidsland pays close attention to its bonds with the community where it operates and is well aware of the importance of different stakeholders' expectations. The Group firmly believes that balancing the interests between shareholders and other stakeholders is the only way to achieve the long-term business development in a stable and healthy manner.

Kidsland has developed community involvement focus areas that relate to our business model in the areas of children and health care. We encourage all staff to give back to the community by volunteering, donating or sponsoring local events. In addition to leveraging our resources and store network to organise tours and workshops for educational and leisure purposes, during the Reporting Period, we have supported the following key initiatives:

1) Tianjin United Education Assistance Foundation

We donated nearly RMB520,000 worth of stationery to the Tianjin United Education Assistance Foundation in 2020. Tianjin United Education Assistance Foundation is the first private public fundraising foundation in Tianjin. The main relief of the foundation are school and poor students in rural education.

2) Donating toys to children in mountainous area

In 2020, Kidsland donated RMB150,000 worth of toys and materials to Lancang Lahu Autonomous County, Pu'er City, Yunnan Province. By donating toys to children in mountainous area, we help children in poverty-stricken areas with practical actions to improve the education quality in the rural areas in Mainland China.

3) "THINK PINK Art & Toy Pop-Up Store"

In October 2020, Kidsland joined the "THINK PINK Art & Toy Pop-Up Store" organised by the Hong Kong Breast Cancer Foundation (HKBFC). To support the Foundation's charitable projects and activities, Kidsland participated in volunteer activities for up to 100 hours of services, and donated toys and products for charity sales. The vision of HKBFC is dedicated to mitigating the threat of breast cancer to the local community through education, patient support and research & advocacy.

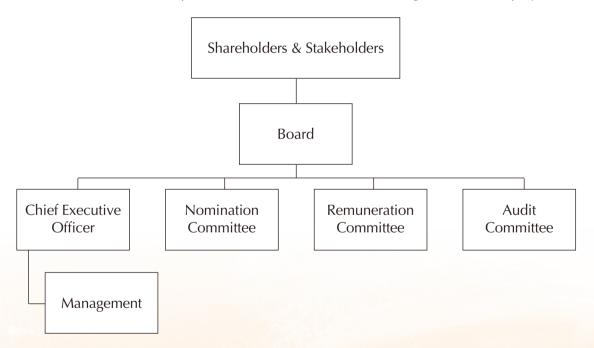
The Directors are pleased to present this corporate governance report in the annual report for the Year.

CORPORATE GOVERNANCE PRACTICES

The Company has adopted and applied the Corporate Governance Code (the "CG Code") contained in Appendix 14 to the Listing Rules as its own code on corporate governance. The Company has complied with all applicable code provisions as set out in the CG Code for the Year except for the deviation as stated below:

Code provision A.2.1 stipulates that the roles of chairman (the "Chairman") and chief executive officer (the "CEO") should be separate and should not be performed by the same individual. Both positions are currently held by Mr. Lee Ching Yiu. As the founder of the Group, Mr. Lee Ching Yiu has substantial experience in the toy industry. The Directors consider that the present structure provides the Group with strong and consistent leadership which facilitates the development of the Group's business strategies and execution of its business plans in the most efficient and effective manner. The Directors believe that it is in the best interest of the Company and its Shareholders as a whole that Mr. Lee Ching Yiu continues to assume the roles of the Chairman and the CEO.

The chart below describes the relationship between the Board, the CEO and the management of the Company:



SECURITIES TRANSACTIONS BY DIRECTORS

The Company has adopted the Model Code as contained in Appendix 10 to the Listing Rules as the guidelines for the Directors' dealings in the securities of the Company. Following specific enquiries to each of the Directors, all the Directors have confirmed their compliance with the required standards set out in the Model Code throughout the Year.

LEADERSHIP

Board of Directors

The Board is responsible for the leadership and control of the Company, and is responsible for setting up the overall strategies as well as reviewing the operation and financial performance of the Group. The Board reserved for its decision or consideration matters covering overall strategies of the Group, major acquisitions and disposals, annual budgets, annual and interim results, recommendations on Directors' appointment or re-appointment, approval of major capital transactions and other significant operational and financial matters as well as all other functions under the Articles of Association. The Board has delegated to management the authority and responsibility for daily management of the Group, implementation of strategies approved by the Board, monitoring operating budgets, implementation of internal control procedures, and ensuring compliance with relevant statutory requirements and other rules and regulations. In addition, the Board has also delegated various responsibilities to the Board committees. Further details of these committees are set out in this report.

Board Composition

The Board currently consists of eight Directors with the following composition:

Executive Directors Mr. Lee Ching Yiu (Chairman and CEO) Mr. Hung Shing Ming Ms. Zhong Mei

Non-executive Directors Mr. Du Ping Ms. Duan Lanchun

INEDs

Mr. Cheng Yuk Wo (chairman of Audit Committee) Mr. Huang Lester Garson (chairman of Remuneration Committee) Dr. Lam Lee G. (chairman of Nomination Committee)

None of the Board members have financial, business, family or other material/relevant relationships with each other. The composition of the Board reflects the balanced skills and experience required for effective leadership. The biographical details of Directors are set out on pages 5 to 7 under the section headed "Directors and Senior Management". An updated list of the Directors, including the Executive Directors, Non-executive Directors and the INEDs, identifying their roles and functions is also maintained on the respective websites of the Stock Exchange and the Company.

Chairman and Chief Executive Officer

Mr. Lee Ching Yiu takes both roles of the Chairman and CEO. He provides leadership and is responsible for the effective functioning and leadership of the Company.

INEDs

All of the Company's INEDs are experienced and of high calibre. They are equipped with academic and professional qualifications in either law or accounting, and has extensive international business network. With their experience gained from various sectors, they provide strong support towards the effective discharge of the duties and responsibilities of the Board. Each INED has given an annual written confirmation of his independence to the Company pursuant to Rule 3.13 of the Listing Rules, and the Company considers that all INEDs are independent within the definition of the Listing Rules.

Since the Listing Date, the Board at all times has met the requirements of the Listing Rules relating to the appointment of at least three INEDs representing one-third of the Board with one of whom possessing appropriate professional qualifications or accounting or related financial management expertise.

In the Year, the Chairman, being an Executive Director, had held at least one meeting with the INEDs without the presence of other Executive Directors.

RESPONSIBILITIES, ACCOUNTABILITIES AND CONTRIBUTIONS OF THE BOARD AND MANAGEMENT

The Board is held responsible for the Shareholders and the Company's stakeholders. It is responsible for the overall leadership and control of the Company, oversees the Group's strategic decisions and performance, and is responsible for promoting the success of the Company. The Board makes decisions on the strategies of the Group in the best interests of the Group, and reserves its right of decision all major matters relating to budgets, policy, strategies, internal control, risk management, material transactions, financial information, appointment of Directors and other significant operational matters of the Company.

All Directors have brought in precious and valuable business perspectives, experience and knowledge to the Board for its efficient and effective functioning. They are all provided with full and timely access to information of the Company and management has an obligation to supply the Directors with adequate information in a timely manner to enable the Directors to perform their responsibilities. The Directors are entitled to seek independent professional advice in appropriate circumstances, at the Company's expenses for discharging their duties to the Company.

The Directors have disclosed to the Company details of other offices held by them and the Board regularly reviews the contribution required from each Director to perform his/her responsibilities to the Company. The Company has arranged for appropriate insurance cover for Directors' and officers' liabilities in respect of legal actions against its Directors and senior management arising out of corporate activities.

Three board committees, namely the Audit Committee, the Remuneration Committee and the Nomination Committee, are set up and delegated various responsibilities as set out in their respective terms of reference.

Through the CEO whom the Board has delegated authorities, the senior management of the Group is provided with authority and responsibility for implementing the decisions of the Board, directing and coordinating the daily operations and management of the Group.

DIRECTORS' INDUCTION AND CONTINUOUS PROFESSIONAL DEVELOPMENT OF DIRECTORS

Each of the Directors has received a formal, comprehensive and tailored induction on the first occasion of his/her appointment to ensure that he/she has a proper understanding of the Company's operations and business and is fully aware of the director's responsibilities under statute and common law, the Listing Rules, legal and other regulatory requirements and the Company's business and governance policies.

In compliance with code provision A.6.5 of the CG Code, the Company will from time-to-time fund and arrange suitable training to all the Directors to partake in the continuous professional development (the "CPD") in order to develop and refresh their knowledge and skills in relation to their duties and responsibilities, such that their contribution to the Board remains informed and relevant.

All of the Directors provided to the Company records of training that they received for the Year by reading materials relating to the discharge of their duties and responsibilities and regulatory updates.

The Company is continuously updating Directors on the latest developments regarding the Listing Rules and other applicable regulatory requirements, to ensure compliance and inform the Directors about good corporate governance practices.

Name of Directors	Type of Trainings
Mr. Lee Ching Yiu	А, В
Mr. Hung Shing Ming	А, В
Ms. Zhong Mei	А, В
Mr. Du Ping	А, В
Ms. Duan Lanchun	А, В
Mr. Cheng Yuk Wo	А, В
Mr. Huang Lester Garson	А, В
Dr. Lam Lee G.	А, В

A: attending seminars/briefings/conference/forms and workshop

B: reading newspapers, journals and updates relating to the economy, general business, corporate governance and directors' duties and responsibilities

DIRECTOR APPOINTMENT AND RE-ELECTION

Code provision A.4.1 of the CG Code stipulates that Non-executive Directors should be appointed for specific terms subject to re-election. Code provision A.4.2 states that all Directors appointed to fill a casual vacancy should be subject to election by Shareholders at the first general meeting after appointment and that every Director, including those appointed for specific terms, should be subject to retirement by rotation at least once every three years.

Each of the Executive Directors has entered into a service agreement with the Company for a term of three years, which is terminable by not less than three months' notice in writing. Each of the Non-executive Directors and INEDs has signed a letter of appointment with the Company for a term of three years, which is terminable by not less than three months' notice in writing.

None of the Directors has a service agreement or letter of appointment with the Company or any of its subsidiaries other than the agreements/letters of appointment expiring or determinable by the employer within one year without the payment of compensation (other than statutory compensation).

The appointment of all Directors is subject to the provisions of retirement and rotation of Directors under the Articles of Association. In accordance with the Articles of Association, all Directors, including the Non-executive Directors and INEDs, are subject to retirement by rotation at least once every three years and any new Director appointed to fill a causal vacancy shall submit himself/herself for re-election by Shareholders at the first general meeting after appointment. Any new Director appointed as an addition to the Board shall submit himself/herself for re-election by Shareholders at the next following annual general meeting. The procedures and process of appointment, re-election and removal of Directors are laid down in the Articles of Association.

COMPANY SECRETARY

The Company Secretary supports the Board by ensuring that reliable and relevant flow of information is maintained amongst members of the Board and that all procedures have been adhered to in accordance with applicable laws, rules and regulations.

Sir Kwok Siu Man KR ("Sir Seaman Kwok") has been appointed to succeed Mr. Chan Chun Yeung Darren as the Company Secretary with effect from 1 June 2020. Sir Seaman Kwok was nominated by Boardroom Corporate Service (HK) Limited ("Boardroom") to be the Company Secretary and Boardroom has been providing certain corporate secretarial services to the Company pursuant to an engagement letter entered into between the Company and Boardroom. The primary person at the Company with whom Sir Seaman Kwok has been contacting in respect of company secretarial matters is Mr. Hung Shing Ming, an Executive Director, Chief Financial Officer and Assistant Chief Executive Officer of the Company.

Sir Seaman Kwok delivered and attended over 15 hours' relevant CPD training during the Year pursuant to Rule 3.29 of the Listing Rules.

BOARD COMMITTEES

Three Board Committees, namely the Audit Committee, the Remuneration Committee and the Nomination Committee, are established for the roles of overseeing particular aspects of the Group under defined terms of reference. The terms of reference align with the CG Code and are made available on the websites of the Company and the Stock Exchange. A list of the Chairman and members of each Board Committee is set out under "Corporate Information" on page 2.

AUDIT COMMITTEE

The Audit Committee comprises three INEDs: Mr. Cheng Yuk Wo (as committee chairman), Mr. Huang Lester Garson and Dr. Lam Lee G. It is mainly responsible for (i) making recommendations to the Board on the appointment, re-appointment, or removal of external auditors; (ii) reviewing draft interim reports, annual reports, and financial statements (including any significant financial reporting judgements mentioned in them); and (iii) overseeing the Company's financial reporting, risk management, and internal control systems.

The terms of reference of the Audit Committee adopted by the Board are aligned with the code provisions set out in the CG Code, and are currently made available on the websites of the Stock Exchange and the Company.

During the Year, the Audit Committee held three meetings with 100% attendance during which the Audit Committee reviewed and discussed the audited annual results for the year ended 31 December 2019 with the senior management of the Company and external auditor, reviewed and discussed the unaudited interim results for the six months ended 30 June 2020 with the senior management of the Company and external auditor, assessed the independence of the Company's auditors, reviewed the appointment of external auditors, had meetings with external auditors, reviewed the accounting policies adopted by the Group, and reviewed the internal controls, financial control, risk management systems and effectiveness of internal audit function of the Group. A subsequent meeting on 26 March 2021 allowed the Audit Committee to review the Group's internal control, financial control, risk management systems and effectiveness of internal audit function of the Group, and annual financial statements for the Year, which the Audit Committee believed to be compliant with accounting standards, the Listing Rules, and other legal requirements.

During the Year, the Audit Committee and the Board conducted a review of the effectiveness of the risk management and internal control system of the Company, respectively including the adequacy of resources, staff qualifications and experiences, training programs and budget of the Company's accounting and financial reporting function. The Board considers that there are no significant defects in the Company's risk management and internal control system in terms of completeness, reasonableness and effectiveness and considers the Company's internal audit and internal control system to be effective and sufficient.

The Board has not taken any view that is different from that of the Audit Committee nor rejected any recommendation presented by the Audit Committee during the Year.

NOMINATION COMMITTEE

The Nomination Committee comprises three INEDs: Dr. Lam Lee G. (as committee chairman), Mr. Huang Lester Garson and Mr. Cheng Yuk Wo. It is mainly responsible for (i) reviewing the Board's composition, structure, size, and diversity; (ii) assessing the independence of the INEDs; (iii) making recommendations to the Board on the nomination, appointment or re-appointment of Directors; and (iv) succession-planning, regarding in particular, the Chairman and CEO.

The terms of reference of the Nomination Committee adopted by the Board are aligned with the code provisions set out in the CG Code, and are currently made available on the websites of the Stock Exchange and the Company.

During the Year, the Nomination Committee convened one meeting with 100% attendance, where it assessed (i) the independence of INEDs; (ii) the re-appointment of retired Directors; (iii) the structure and composition of the Board; and (iv) the nomination policy for Directors. The Nomination Committee also discussed matters such as nomination procedure of director candidates by Shareholders and Director's rotations and succession planning.

When making recommendations regarding the appointment of any proposed candidate to the Board or re-appointment of any existing member(s) of the Board including an INED, the Nomination Committee shall consider a variety of factors including but not limited to the following in assessing the suitability of the proposed candidate:

- (a) character, experience and integrity;
- (b) accomplishment in the business and other relevant sectors relating to the Group's business or development and reputation;
- (c) commitment in respect of sufficient time and attention in the Company's affairs;
- (d) ability to assist and support management and make significant contributions to the Company's success;
- (e) the needs of the Board and the respective committees of the Board and the current size and composition of the Board;
- (f) understanding of and ability to fulfill a Director's fiduciary responsibilities towards the Company and the commitment of time and energy necessary to diligently carry out these responsibilities;
- (g) in accordance with the Group's board diversity policy, as described below in the paragraph headed "Board Diversity Policy" in the Corporate Governance Report, diversity in all aspects, including but not limited to skills, experience, knowledge, expertise, culture, independence (for INEDs), age and gender; and
- (h) any other factors as the Nomination Committee or Board deems fit to consider in the best interests of the Company and the Shareholders.

Once the Nomination Committee determines that an additional or replacement director is required, the Nomination Committee may take such measures that it considers appropriate in connection with its evaluation of a candidate, including candidate interviews, inquiry of the person or persons making the recommendation or nomination, engagement of an outside search firm to gather additional information, or reliance on the knowledge of the members of the Nomination Committee, the Board or management.

Where the Board proposes a resolution to elect or re-elect a candidate as Director at the following general meeting, the relevant information of the candidate will be disclosed in the circular to Shareholders and/or explanatory statement accompanying the notice of the relevant general meeting in accordance with the Listing Rules and/or applicable laws and regulations.

REMUNERATION COMMITTEE

During the Year, the Remuneration Committee consists of two INEDs, namely Mr. Huang Lester Garson (as committee chairman) and Mr. Cheng Yuk Wo, as well as an Executive Director, Mr. Lee Ching Yiu.

The terms of reference of the Remuneration Committee adopted by the Board are aligned with the code provisions set out in the CG Code, and are currently made available on the websites of the Stock Exchange and the Company.

The Remuneration Committee is mainly responsible for making recommendations to the Board on the Company's policy and structure on the remuneration packages for all Directors and senior management and on the establishment of a formal and transparent procedure for developing remuneration policy.

The Remuneration Committee has adopted the approach under code provision B.1.2(c)(ii) of the CG Code to make recommendations to the Board on remuneration packages of the Directors and the senior management.

During the Year, the Remuneration Committee convened one meeting with 100% attendance to review the remuneration policy and structure of the Company and the remuneration packages of the Directors and senior management, assess the performance of the Executive Directors and other related matters.

For the year under review, the remuneration of Directors was determined by their experience, responsibility, workload, and time devoted to the Group. Executive Directors and employees were awarded bonuses according to the performance of the Group and their individual performance. Details of the Directors' remuneration are set out in note 11 of the Consolidated Financial Statement.

The Company has adopted two Share Option Schemes to enable the Group to grant options as incentives or rewards to eligible participants for their contribution to the Group. Details of the Share Option Schemes are set out in the "Report of the Board of Directors" on pages 23 to 25. The emolument payable to Directors and senior management will depend on the contractual terms stated in their service agreements or appointment letters and is fixed by the Board, taking into account (i) the Remuneration Committee's recommendations, (ii) the Group's performance, and (iii) prevailing market conditions.

The remuneration of the Directors and senior management of the Company for the Year was as follows:

Remuneration Band	Number of individuals
Less than HK\$1,000,000 (equivalent to approximately RMB889,300)	8
HK\$1,000,001 to HK\$1,500,000 (equivalent to approximately RMB889,301 to RMB1,333,950)	4
HK\$1,500,001 to HK\$2,000,000 (equivalent to approximately RMB1,333,951 to RMB1,778,600)	-1
HK\$2,000,001 to HK\$2,500,000 (equivalent to approximately RMB1,778,601 to RMB2,223,250)	1
HK\$5,000,001 to HK\$5,500,000 (equivalent to approximately RMB4,446,501 to RMB4,891,150)	1

Details of the remuneration of Directors and senior management are set out in notes 10 and 11 of the Consolidated Financial Statements.

CORPORATE GOVERNANCE FUNCTIONS

The Audit Committee is responsible for performing the corporate governance functions as set out in code provision D.3.1 of the CG Code, which include but are not limited to:

- (a) developing and reviewing the Company's policies and practices on corporate governance and making recommendations to the Board;
- (b) reviewing and monitoring the training and CPD of the Directors and senior management;
- (c) reviewing and monitoring the Company's policies and practices on compliance with legal and regulatory requirements;
- (d) developing, reviewing and monitoring the code of conduct and compliance manual (if any) applicable to employees and the Directors; and
- (e) reviewing the Company's compliance with the CG Code and disclosure in this report.

Board Diversity Policy

The Company recognizes and embraces the benefits of having a diverse board to enhance performance. To build and maintain the Board's diverse composition, the Board adopted a Board Diversity Policy on 20 October 2017.

The Nomination Committee will discuss and agree annually measurable objectives for implementing diversity on the Board and recommend them to the Board for adoption. Director candidates' gender, age, cultural and educational background, professional experience, skills, knowledge, and length of service at the Company are accessed. These differences will be considered in determining the optimum composition of the Board. All Board appointments will be based on merit while taking diversity into account.

The Board has considered measurable objectives based on the following focus areas: (i) professional skills, experience, knowledge and expertise; (ii) gender; (iii) age; and (iv) culture and ethnicity. Such objectives will be reviewed from time to time to ensure their appropriateness and the progress made towards achieving those objectives will be ascertained. The Nomination Committee will review the Policy, as appropriate, to ensure its continued effectiveness from time to time.

As of the date of this annual report, the Board comprises eight Directors. Three of them are INEDs, thereby promoting critical review and control of the management process. The Board is also characterized by significant diversity, in particular, in terms of professional expertise and experience, age, and culture.

Board Meetings

Throughout the Year, at least 14 days' notice for all regular Board meetings has been given to all Directors and all Directors has been given the opportunity to include items or businesses for discussion in the agenda. For all other Board meetings, reasonable notice has been given. During regular Board meetings, the Board reviewed the Group's operation and financial performance and reviewed and approved annual and interim results.

During the Year, the Board held five meetings. Since being listed on the Stock Exchange, the Company has adopted the practice of holding Board meetings regularly for at least four times a year at approximately quarterly intervals to discuss overall strategy as well as operations and financial performance of the Group. Up to the date of this annual report, one Board meeting was held on 30 March 2021. All Directors were given opportunities to include any matters in the agenda for regular Board meetings and review documents and information about matters to be discussed at Board meetings. To enable the Directors to be properly briefed on issues arising at each of the Board meetings and to make informed decisions, an agenda and the accompanying Board papers are sent to all Directors at least three days before the intended date of the Board meeting, or such other period as agreed.

Board minutes are kept by the Company Secretary and open for inspection by the Directors. Every Board member is entitled to access to Board papers, related materials, and the advice and services of the Company Secretary; each Board member also has the liberty to seek external professional advice for reasonable excuses.

General Meetings

The Board is responsible for maintaining an on-going dialogue with the Shareholders and in particular, uses annual general meetings or other general meetings to communicate with them and encourage their participation.

Attendance Records

The attendance records of each Director at the Board, committees and general meetings during the Year are as follows:

	Attendance/Number of Meetings for the Year				
Name	Board	Audit Committee	Nomination Committee	Remuneration Committee	Annual General Meeting
Mr. Lee Ching Yiu	5/5	_	_	1/1	1/1
Mr. Hung Shing Ming	5/5	_	-	-	1/1
Ms. Zhong Mei	5/5	_	-	-	0/1
Mr. Du Ping	5/5	_	-	-	0/1
Ms. Duan Lanchun	5/5	_	_	-	0/1
Mr. Cheng Yuk Wo	5/5	3/3	1/1	1/1	1/1
Mr. Huang Lester Garson	5/5	3/3	1/1	1/1	1/1
Dr. Lam Lee G.	5/5	3/3	1/1	-	1/1

INDEPENDENT AUDITOR'S RESPONSIBILITY AND REMUNERATION

The statement of the Auditor about their reporting responsibilities and opinion on the Consolidated Financial Statements is set out in the section headed "Independent Auditor's Report" on pages 59 to 63 of this annual report.

During the Year, the remunerations paid/payable to the Auditor, PricewaterhouseCoopers, is set out as follows:

Services rendered	Fee paid/payable RMB′000
Audit services – annual audit	2,339
Non-audit services	157
Total	2,496

DIRECTORS' RESPONSIBILITIES FOR THE CONSOLIDATED FINANCIAL STATEMENTS

The Board acknowledges its responsibility to prepare the Company's consolidated financial statements for each financial year which give a true and fair view of the state of affairs of the Group and the Company and of the results and cash flows of the Group for the year. In preparing the consolidated financial statements for the Year, the Board has adopted suitable accounting policies, made prudent and fair judgments and estimates, and prepared the accounts under the assumption that the Company will continue operating for the foreseeable future. Nothing has compelled the Directors to assume otherwise.

The Directors are responsible for taking all reasonable and necessary steps to safeguard the assets of the Group and to prevent and detect fraud and other irregularities.

Internal Control and Risk Management

The Board acknowledges that it is responsible for safeguarding corporate governance through monitoring and reviewing the effectiveness of the risk management and internal control systems regularly through the Audit Committee.

The scope of such review covers all material controls, including financial, operational and compliance controls. The Group's risk management and internal control systems are designed to manage rather than eliminate the risk of failure to achieve business objectives, and can only provide reasonable and not absolute assurance against material misstatement or loss. The Audit Committee regularly reviews and monitors the scope, issues, results and action plans in relation to or arising from the internal and external audits. It also assists the Board in fulfilling its corporate governance roles in the Group's risk management and internal controls and internal audit functions.

The risk management and internal control systems also facilitate effective and efficient operations, ensure reliability of financial reporting and compliance with applicable laws and regulations, and safeguard the Group's assets.

The Audit Committee and the Board were not aware of any areas of concern that would have a material impact on the Group's financial position or results of operations and considered the risk management and internal control systems to be generally effective and adequate in areas including adequacy of resources, staff qualifications and experience, training programmes, and budget for accounting, internal audit, and financial reporting functions.

The Company has adopted corporate governance policies to ensure compliance with the Listing Rules and improve the effectiveness of its risk management and internal control systems.

Process used to Review the Effectiveness of the Risk Management and Internal Control Systems and to Resolve Material Internal Control Defects

The Company engaged an external advisory firm to conduct a review on the Group's internal control environment for the Year and help the Group to adopt and implement enterprise risk management systems. Based on the findings and recommendations of the external advisory firm and confirmation of the management as well as the recommendation of the Audit Committee, the Board considered the risk management and internal control systems to be effective and adequate with no significant areas of concern. The review covered adequacy of resources, training programmes, qualifications and experience of staff, the Group's budget, accounting and financial reporting functions, and internal control. The Board will continue to work with management personnel to fix any internal control weaknesses and monitor the risks of the Group in the coming years.

Procedures and Internal Controls for the Handling and Disseminating Inside Information To prevent breaching disclosing requirements, the Company has taken such measures as the following:

- Access of information is restricted to a limited number of employees on a need-to-know basis.
- Employees knowing or possessing inside information know that they need to keep it confidential.
- All employees are required to strictly adhere to the employment terms about handling confidential information.
- Employees that possess or likely will possess inside information must comply with the Model Code.

The Group complies with requirements under the SFO and the Listing Rules and discloses inside information to the public as soon as reasonably practicable unless the information falls within any of the safe harbours mentioned in the SFO. Before the information is fully disclosed to the public, the Group ensures strict confidentiality. If the Group believes that the necessary degree of confidentiality cannot be maintained or that confidentiality may have been breached, the Group would immediately disclose the information to the public. The Group is committed to ensure that information in the Company's announcements or circulars is not false or misleading as to a material fact, or false or misleading through omission of a material fact.

INTERNAL AUDIT FUNCTION

The Company does not have an internal audit department. After reviewing the Group's size and business, the Board concluded that it would be more cost-effective to appoint external professionals to perform independent reviews of the adequacy and effectiveness of the risk management and internal control systems of the Group. Nevertheless, the Board will continue to review at least annually the need for an internal audit department.

SHAREHOLDERS' RIGHTS

The Company's general meetings foster communication between Shareholders and the Board. General meetings besides the annual general meeting are called extraordinary general meetings ("EGMs").

Convening EGMs

To convene EGMs, Shareholders or groups of Shareholders that (i) have voting rights at general meetings and (ii) hold at least 10% of the Company's paid-up capital ("Eligible Shareholders") may send written requisitions to the Company Secretary at the Company's principal place of business in Hong Kong at 28/F, Times Tower, 391–407 Jaffe Road, Wan Chai, Hong Kong. Each requisition must be signed by the Eligible Shareholders and contain (i) the Eligible Shareholders' names and shareholdings, (ii) reasons for convening an EGM, (iii) a meeting agenda, and (iv) details of agenda items.

After verifying the identity and shareholding of the requisition with Tricor Investor Services Limited, the Company's share registrar, the Company Secretary shall ask the Board to convene an EGM within two months of the requisition's deposit date if Tricor finds the requisition proper and in order.

Enquiries to the Board

Shareholders may send enquiries to the Company for the attention of the Company Secretary at the Company's principal place of business in Hong Kong at 28/F, Times Tower, 391–407 Jaffe Road, Wan Chai, Hong Kong by post or by email to cosec@kidslandholdings.com.

Director Nominations

A Shareholder wishing to nominate a candidate to become a Company director must deposit a written notice (the "Notice") to Tricor Investor Services Limited, the Company's branch share registrar in Hong Kong, at Level 54, Hopewell Centre, 183 Queen's Road East, Hong Kong, for the attention of the Company Secretary.

The Notice must be signed by the nominator and contain (i) the nominator's name, (ii) the nominator's shareholding, (iii) the nominee's full name, and (iv) the nominee's biographical details written according to Rule 13.51(2) of the Listing Rules; the nominee must also sign a letter of consent (the "Letter") to indicate willingness to become a director.

The period for lodgement of the Notice and the Letter shall last for at least seven days, beginning any day after the day the Company announces about the general meeting in which directors will be elected and ending no later than seven days before the date of the general meeting.

After the Company's share registrar confirms that the Notice is proper and in order, the Company Secretary will ask the Board and its Nomination Committee to consider approving a meeting resolution to elect the nominee as a director.

Procedures for Shareholders to put forward proposals at general meetings

To put forward a proposal at a general meeting, Shareholders should lodge a written notice of their proposal (the "Proposal") containing their detailed contact information to the Company's principal place of business in Hong Kong; they should also send a copy of the Proposal to the Company's branch share registrar whose contact details are set out on page 2 of this annual report.

The request will be verified with the Company's share registrar in Hong Kong. Upon the share registrar's confirmation that the request is proper and in order, the Board will be asked to include the Proposal in the agenda for the general meeting.

The notice period given to all Shareholders to consider the Proposal at the general meeting varies according to the following criteria:

- (1) At least 21 clear days and 20 clear business days in writing if the Proposal requires approval at an annual general meeting; and
- (2) At least 14 clear days and 10 clear business days in writing if the Proposal requires approval at an EGM.

VOTING BY POLL

Pursuant to Rule 13.39(4) of the Listing Rules, any vote of Shareholders at a general meeting must be taken by poll except when the Chairman, in good faith, decides to allow a resolution relating purely to a procedural or administrative matter to be voted on by a show of hands. Therefore, all resolutions set out in the notice of the forthcoming annual general meeting will be voted by poll.

CONSTITUTIONAL DOCUMENTS

No significant changes were made to the Company's constitutional documents during the Year.

INVESTOR RELATIONS

The Company is committed to maintaining an ongoing dialogue with Shareholders and in particular, through annual general meetings and other general meetings because effective communication with Shareholders is essential for enhancing investor relations and allowing investors to understand the Group's business performance and strategies. Board members endeavour to make themselves available at the annual general meeting to meet Shareholders and answer enquiries.

The 2021 AGM will be held on 28 May 2021. Its notice shall be sent to Shareholders at least 21 clear days and 20 business days in advance.

The Company maintains a website at www.kidslandholdings.com where updates on the Company's business operations and developments, financial information, corporate governance practices, and other information are made available to the public.

An up-to-date version of the Articles of Association, which has remained unchanged during the year under review and since the Listing Date, is available on the Company's website and the Stock Exchange's website.

INDEPENDENT AUDITOR'S REPORT



羅兵咸永道

To the Shareholders of Kidsland International Holdings Limited

(incorporated in the Cayman Islands with limited liability)

OPINION

What we have audited

The consolidated financial statements of Kidsland International Holdings Limited (the "Company") and its subsidiaries (the "Group") set out on pages 64 to 131, which comprise:

- the consolidated statement of financial position as at 31 December 2020;
- the consolidated statement of profit or loss and other comprehensive income for the year then ended;
- the consolidated statement of changes in equity for the year then ended;
- the consolidated statement of cash flows for the year then ended; and
- the notes to the consolidated financial statements, which include a summary of significant accounting policies.

Our opinion

In our opinion, the consolidated financial statements give a true and fair view of the consolidated financial position of the Group as at 31 December 2020, and of its consolidated financial performance and its consolidated cash flows for the year then ended in accordance with Hong Kong Financial Reporting Standards ("HKFRSs") issued by the Hong Kong Institute of Certified Public Accountants ("HKICPA") and have been properly prepared in compliance with the disclosure requirements of the Hong Kong Companies Ordinance.

BASIS FOR OPINION

We conducted our audit in accordance with Hong Kong Standards on Auditing ("HKSAs") issued by the HKICPA. Our responsibilities under those standards are further described in the Auditor's Responsibilities for the Audit of the Consolidated Financial Statements section of our report.

We believe that the audit evidence we have obtained is sufficient and appropriate to provide a basis for our opinion.

Independence

We are independent of the Group in accordance with the HKICPA's Code of Ethics for Professional Accountants ("the Code"), and we have fulfilled our other ethical responsibilities in accordance with the Code.

PricewaterhouseCoopers, 22/F, Prince's Building, Central, Hong Kong

T: +852 2289 8888, F: +852 2810 9888, www.pwchk.com

KEY AUDIT MATTERS

Key audit matters are those matters that, in our professional judgment, were of most significance in our audit of the consolidated financial statements of the current period. These matters were addressed in the context of our audit of the consolidated financial statements as a whole, and in forming our opinion thereon, and we do not provide a separate opinion on these matters.

Key audit matters identified in our audit are summarised as follows:

- Assessing net realisable value of inventories; and
- Impairment assessment of the Group's underperforming retail stores.

Key Audit Matter

How our audit addressed the Key Audit Matter

Assessing net realisable value of inventories

Refer to Note 4(a) and Note 21 to the consolidated financial statements.

At 31 December 2020, net inventory balance of the Group amounted to approximately RMB419.9 million. The inventories are carried at the lower of cost and net realisable value. At 31 December 2020, the Group's inventory provision amounted to approximately RMB65.5 million.

The Group is engaged in the retail business of toys and related lifestyle products and is subject to changing consumer demands and preferences for certain brands. Management's judgement is required for assessing the net realisable value of inventories in light of the status of the cooperative relationship with the brand owners, especially for those discontinued brands, which would impact the future clearance sales plan.

Management determines the appropriate provisions for inventories based on a detailed historical sales analysis of inventories by brand, the Group's clearance plans for sale of these inventory, in particular the discontinued brands, and historical experience on selling prices and selling expenses for these inventories to estimate the net realisable value.

We focused on this area due to the significant value of inventories and the critical estimates made by management on assessing the net realisable value of inventories. Our procedures for assessing the appropriateness of management's judgements applied in determining the net realisable value of inventories included:

- Obtained an understanding of the management internal control and assessment process of the net realisable value of different brands of inventories and assessed the inherent risk of material misstatement by considering the degree of estimation uncertainty and level of other inherent risk factors, such as complexity, subjectivity, changes and susceptibility to management bias or fraud;
- Evaluated the assessment of cooperative relationship with brand owners made by management with respect to different brands of inventories as to their latest status of cooperation;
- Evaluated the future sales plans, in particular those discontinued brands, through enquiries with management and with reference to historical instances of clearance sales and its corresponding sales analysis, which contained information as to historical selling prices and selling expenses;
- Compared the carrying amount of the inventories, on a sample basis, to their net realisable value;
- Tested, on a sampling basis, the supporting documents of latest selling prices of similar inventory items; and
- Tested the mathematical accuracy of management's year end calculation of provision for impairment of inventories.

Based on the above audit procedures performed, we found that management's judgement and assumptions applied in the estimation of net realisable value of inventories were supported by available evidence.

KEY AUDIT MATTERS (Continued)

Key Audit Matter

How our audit addressed the Key Audit Matter

Impairment assessment of the Group's underperforming retail stores

Refer to Note 4(b), Note 15 and Note 22 of the consolidated financial statements.

Management determined that each retail store is a cashgenerating unit ("CGU"). Certain of the Group's retail stores were loss making which, as an impairment indicator, indicated that impairment assessment of the relevant stores' leasehold improvement and right-of-use assets had to be performed. As at 31 December 2020, provision for impairment of leasehold improvement and right-of-use assets amounted to RMB19.5 million and RMB26.6 million, respectively.

Management judgement is required to identify those stores requiring provision and determining the amount of provision for impairment of leasehold improvement and right-of-use assets, including the identification of impairment indicators and the determination of economic benefit deriving from operating those stores during the remaining non-cancellable lease period. The recoverable amount of each CGU was determined based on value-in-use calculation which involved the use of key assumptions in a discounted cash flow model, including revenue growth, gross profit margin and discount rate.

We focused on this matter because the impairment assessment of the Group's underperforming retail stores is subject to an elevated level of estimation uncertainty. Our procedures for assessing the appropriateness of management's judgements applied in assessing the provision for impairment of underperforming stores included:

- Obtained an understanding of the management internal control and assessment process of the management's procedures in the identification of underperforming stores which were loss making and assessed the inherent risk of material misstatement by considering the degree of estimation uncertainty and level of other inherent risk factors, such as complexity, subjectivity, changes and susceptibility to management bias or fraud;
- Assessed the valuation methodology adopted in management's preparation of the discounted cash flow forecast;
- Evaluated the key assumptions used in the cash flow forecast, including revenue growth and gross profit margin, by comparing to actual historical performance of the relevant stores, and the business plans approved by management;
- Evaluated the discount rate used in the forecast with reference to industry research; and
- Tested the mathematical accuracy of the discounted cash flow model and the calculation of provisions.

Based on the above audit procedures performed, we found that management's judgement and assumptions applied in the impairment assessment of the Group's underperforming retail stores were supported by available evidence.

OTHER INFORMATION

The directors of the Company are responsible for the other information. The other information comprises all of the information included in the annual report other than the consolidated financial statements and our auditor's report thereon.

Our opinion on the consolidated financial statements does not cover the other information and we do not express any form of assurance conclusion thereon.

In connection with our audit of the consolidated financial statements, our responsibility is to read the other information and, in doing so, consider whether the other information is materially inconsistent with the consolidated financial statements or our knowledge obtained in the audit or otherwise appears to be materially misstated.

If, based on the work we have performed, we conclude that there is a material misstatement of this other information, we are required to report that fact. We have nothing to report in this regard.

RESPONSIBILITIES OF DIRECTORS AND THE AUDIT COMMITTEE FOR THE CONSOLIDATED FINANCIAL STATEMENTS

The directors of the Company are responsible for the preparation of the consolidated financial statements that give a true and fair view in accordance with HKFRSs issued by the HKICPA and the disclosure requirements of the Hong Kong Companies Ordinance, and for such internal control as the directors determine is necessary to enable the preparation of consolidated financial statements that are free from material misstatement, whether due to fraud or error.

In preparing the consolidated financial statements, the directors are responsible for assessing the Group's ability to continue as a going concern, disclosing, as applicable, matters related to going concern and using the going concern basis of accounting unless the directors either intend to liquidate the Group or to cease operations, or have no realistic alternative but to do so.

The Audit Committee is responsible for overseeing the Group's financial reporting process.

AUDITOR'S RESPONSIBILITIES FOR THE AUDIT OF THE CONSOLIDATED FINANCIAL STATEMENTS

Our objectives are to obtain reasonable assurance about whether the consolidated financial statements as a whole are free from material misstatement, whether due to fraud or error, and to issue an auditor's report that includes our opinion. We report our opinion solely to you, as a body, and for no other purpose. We do not assume responsibility towards or accept liability to any other person for the contents of this report. Reasonable assurance is a high level of assurance, but is not a guarantee that an audit conducted in accordance with HKSAs will always detect a material misstatement when it exists. Misstatements can arise from fraud or error and are considered material if, individually or in the aggregate, they could reasonably be expected to influence the economic decisions of users taken on the basis of these consolidated financial statements.

As part of an audit in accordance with HKSAs, we exercise professional judgment and maintain professional scepticism throughout the audit. We also:

- Identify and assess the risks of material misstatement of the consolidated financial statements, whether due to fraud or error, design and perform audit procedures responsive to those risks, and obtain audit evidence that is sufficient and appropriate to provide a basis for our opinion. The risk of not detecting a material misstatement resulting from fraud is higher than for one resulting from error, as fraud may involve collusion, forgery, intentional omissions, misrepresentations, or the override of internal control.
- Obtain an understanding of internal control relevant to the audit in order to design audit procedures that are appropriate in the circumstances, but not for the purpose of expressing an opinion on the effectiveness of the Group's internal control.
- Evaluate the appropriateness of accounting policies used and the reasonableness of accounting estimates and related disclosures made by the directors.
- Conclude on the appropriateness of the directors' use of the going concern basis of accounting and, based on the audit evidence obtained, whether a material uncertainty exists related to events or conditions that may cast significant doubt on the Group's ability to continue as a going concern. If we conclude that a material uncertainty exists, we are required to draw attention in our auditor's report to the related disclosures in the consolidated financial statements or, if such disclosures are inadequate, to modify our opinion. Our conclusions are based on the audit evidence obtained up to the date of our auditor's report. However, future events or conditions may cause the Group to cease to continue as a going concern.

AUDITOR'S RESPONSIBILITIES FOR THE AUDIT OF THE CONSOLIDATED FINANCIAL STATEMENTS (Continued)

- Evaluate the overall presentation, structure and content of the consolidated financial statements, including the disclosures, and whether the consolidated financial statements represent the underlying transactions and events in a manner that achieves fair presentation.
- Obtain sufficient appropriate audit evidence regarding the financial information of the entities or business activities within the Group to express an opinion on the consolidated financial statements. We are responsible for the direction, supervision and performance of the group audit. We remain solely responsible for our audit opinion.

We communicate with the Audit Committee regarding, among other matters, the planned scope and timing of the audit and significant audit findings, including any significant deficiencies in internal control that we identify during our audit.

We also provide the Audit Committee with a statement that we have complied with relevant ethical requirements regarding independence, and to communicate with them all relationships and other matters that may reasonably be thought to bear on our independence, and where applicable, actions taken to eliminate threats or safeguards applied.

From the matters communicated with the Audit Committee, we determine those matters that were of most significance in the audit of the consolidated financial statements of the current period and are therefore the key audit matters. We describe these matters in our auditor's report unless law or regulation precludes public disclosure about the matter or when, in extremely rare circumstances, we determine that a matter should not be communicated in our report because the adverse consequences of doing so would reasonably be expected to outweigh the public interest benefits of such communication.

The engagement partner on the audit resulting in this independent auditor's report is Albert K.W. Lee.

PricewaterhouseCoopers *Certified Public Accountants* Hong Kong, 30 March 2021

CONSOLIDATED STATEMENT OF PROFIT OR LOSS AND OTHER COMPREHENSIVE INCOME

For the Year Ended 31 December 2020

Nata	2020	2019
Notes	RMB'000	RMB'000
Revenue 5	1,374,784	1,710,041
Cost of sales 8	(871,483)	(1,031,241)
	(0) 1/100)	(1)031)211)
Gross profit	503,301	678,800
Other income 6	14,602	14,564
Other gains/(losses), net 7	28,084	(28,086)
Impairment loss on financial assets 8	(12)	(3,850)
Selling and distribution expenses 8	(593,624)	(657,437)
General and administrative expenses 8	(73,249)	(81,569)
Operating loss	(120,898)	(77,578)
Finance costs 9	(10,748)	(13,811)
Loss before income tax	(131,646)	(91,389)
Income tax credit 12	1,548	11,907
Loss for the year	(130,098)	(79,482)
Other comprehensive (loss)/income, net of tax: Item that may be reclassified subsequently to profit or loss: – Exchange differences on translation of foreign operations	(17,549)	5,971
Total comprehensive loss for the year	(147,647)	(73,511)
(Loss)/profit for the year attributable to:	(127.004)	(02.200)
- owners of the Company	(127,094) (3,004)	(82,208)
– non-controlling interest	(3,004)	2,726
	(130,098)	(79,482)
Total comprehensive (loss)/income for the year attributable to:		
– owners of the Company	(145,017)	(76,104)
– non-controlling interest	(2,630)	2,593
	(147,647)	(73,511)
Loss per share, basic and diluted (RMB cents) 13	(15.89)	(10.28)

The above consolidated statement of profit or loss and other comprehensive income should be read in conjunction with the accompanying notes.

CONSOLIDATED STATEMENT OF FINANCIAL POSITION

As at 31 December 2020

	Notes	2020 RMB'000	2019 RMB′000
	INOLES	K/VID 000	KIVID UUU
ASSETS			
Non-current assets			
Property, plant and equipment	15	38,899	58,377
Right-of-use assets	22	108,125	183,835
Intangible asset	18	8,795	9,882
Deposits paid for acquisition of property, plant and equipment	23	2,079	
Rental deposits	23	22,741	24,734
Deferred tax assets	20	24,401	24,838
		205,040	301,666
Current assets			
Inventories	21	419,865	576,375
Trade receivables	23	94,235	134,190
Other receivables, deposits and prepayments	23	89,942	132,981
Right of return assets	5	2,246	3,271
Tax recoverable		56	190
Financial asset at fair value through profit or loss ("FVTPL")	19	-	-
Restricted cash	24	5,440	5,500
Bank balances and cash	24	48,334	30,685
		660,118	883,192
		000,110	003,192
EQUITY			
Owners of the Company			
Share capital	28	6,931	6,931
Reserves	29	471,379	614,305
		478,310	621,236
Non-controlling interest		8,411	11,041
0			
Total equity		486,721	632,277

CONSOLIDATED STATEMENT OF FINANCIAL POSITION

As at 31 December 2020

		2020	2019
	Notes	RMB'000	RMB'000
LIABILITIES			
Non-current liabilities			
Provision for reinstatement costs	25	5,222	6,687
Lease liabilities	22	58,920	91,189
		64,142	97,876
Current liabilities			
Trade payables	25	93,390	214,444
Other payables and accruals	25	92,392	81,386
Loan from a related company	26	33,413	13,695
Lease liabilities	22	70,056	101,458
Contract liabilities	25	19,081	35,752
Current tax liabilities		5,963	7,970
		314,295	454,705
Net current assets		345,823	428,487
Total assets less current liabilities		550,863	730,153
Network		406 704	(22.277
Net assets		486,721	632,277

The consolidated financial statements on pages 64 to 131 were approved by the Board of Directors on 30 March 2021 and were signed on its behalf.

Lee Ching Yiu DIRECTOR Hung Shing Ming DIRECTOR

The above consolidated statement of financial position should be read in conjunction with the accompanying notes.

CONSOLIDATED STATEMENT OF CHANGES IN EQUITY

For the Year Ended 31 December 2020

	Attributable to owners of the Company										
	Share capital RMB'000	Share premium RMB'000	Merger reserve RMB'000 (Note 29)	Statutory reserve RMB'000 (Note 29)	Capital reserve RMB'000 (Note 29)	Translation reserve RMB'000	Share option reserve RMB'000	Retained earnings RMB'000	Sub-total RMB'000	Non- controlling interest RMB'000	Total RMB'000
Balance at 1 January 2019 (Loss)/profit for the year Other comprehensive income/	6,931 _	323,968 _	(118,988)	4,180	181,629 _	1,106	22,461	266,183 (82,208)	687,470 (82,208)	8,448 2,726	695,918 (79,482)
(loss) for the year	-	-	-	-	-	6,104	-	-	6,104	(133)	5,971
Total comprehensive income/ (loss) for the year Recognition of share-based	-	-	-	-	_	6,104	_	(82,208)	(76,104)	2,593	(73,511)
payment expense (note 10) Share award contributed from a	-	-	-	-	-	-	6,431	-	6,431	-	6,431
shareholder (<i>note 10</i>) Share options lapsed	-	-	-	-	3,439	-	(881)	- 881	3,439	-	3,439
Transfer to statutory reserve	-	-	-	263	-	-	(001)	(263)	-	-	-
Balance at 31 December 2019	6,931	323,968	(118,988)	4,443	185,068	7,210	28,011	184,593	621,236	11,041	632,277
Balance at 1 January 2020 Loss for the year Other comprehensive (loss)/	6,931 -	323,968 -	(118,988) -	4,443 -	185,068 -	7,210	28,011 -	184,593 (127,094)	621,236 (127,094)	11,041 (3,004)	632,277 (130,098)
income for the year	_	_	_	_	_	(17,923)	_	_	(17,923)	374	(17,549)
Total comprehensive loss for the year	_	-	-	_	_	(17,923)	_	(127,094)	(145,017)	(2,630)	(147,647)
Recognition of share-based payment expense (<i>note 10</i>) Share options lapsed	-	-	-	-	-	-	2,091 (2,424)	- 2,424	2,091 -	-	2,091
Balance at 31 December 2020	6,931	323,968	(118,988)	4,443	185,068	(10,713)	27,678	59,923	478,310	8,411	486,721

The above consolidated statement of changes in equity should be read in conjunction with the accompanying notes.

CONSOLIDATED STATEMENT OF CASH FLOWS

For the Year Ended 31 December 2020

Notes	2020 RMB'000	2019 RMB'000
Cash flows from operating activities		
Net cash generated from operations27(a)	129,165	95,419
Income tax refunded/(paid)	14	(875)
Net cash generated from operating activities	129,179	94,544
Cash flows from investing activities		
Purchases of property, plant and equipment	(31,154)	(43,092)
Deposit paid for acquisition of property, plant and equipment	(2,079)	_
Net proceeds from purchase and disposal of financial assets at FVTPL	362	_
Interest received	397	331
Net cash used in investing activities	(32,474)	(42,761)
Cash flows from financing activities		
Proceeds from loan from a related company 27(c)	19,718	35,220
Repayment of loan from a related company27(c)27(c)	13,710	(21,759)
Principal elements of lease payments 27(c)	(98,794)	(113,637)
Interest elements of lease payments 27(c)	(10,036)	(113,426)
Net refund/(payment) of rental deposits	11,223	(13) (123)
Payment for early termination of lease agreements	(434)	_
Decrease/(increase) in restricted cash 27(c)	60	(5,500)
Net cash used in financing activities	(78,263)	(120,088)
Net increase/(decrease) in cash and cash equivalents	18,442	(68,305)
Effect of foreign exchange rate changes, net	(793)	(13,256)
Cash and cash equivalents at beginning of year	30,685	112,246
Cash and cash equivalents at end of year 24	48,334	30,685

The above consolidated statement of cash flows should be read in conjunction with the accompanying notes.

NOTES TO THE CONSOLIDATED FINANCIAL STATEMENTS

For the Year Ended 31 December 2020

1 GENERAL INFORMATION

Kidsland International Holdings Limited (the "Company") and its subsidiaries (together the "Group") are principally engaged in trading and sale of toys and related lifestyle products. The Group mainly operates in Mainland China (the "PRC") and Hong Kong.

The Company is a limited liability company incorporated in the Cayman Islands under the Companies Law Chapter 22 (Law 3 of 1961, as consolidated and revised) of the Cayman Islands on 26 April 2017.

The Company is listed on the Main Board of The Stock Exchange of Hong Kong Limited (the "Stock Exchange").

These consolidated financial statements are presented in Renminbi ("RMB").

2 SUMMARY OF SIGNIFICANT ACCOUNTING POLICIES

The principal accounting policies applied in the preparation of these consolidated financial statements are set out below. These policies have been consistently applied to all the years presented, unless otherwise stated.

2.1 Basis of preparation

The consolidated financial statements of the Group have been prepared in accordance with Hong Kong Financial Reporting Standards ("HKFRS") issued by the Hong Kong Institute of Certified Public Accountant ("HKICPA") and the disclosure requirements of the Hong Kong Companies Ordinance Cap. 622. The consolidated financial statements have been prepared on the historical cost basis except for the financial asset at FVTPL which is measured at fair value.

2.2 Change in presentation of segment information

During previous years, the directors have presented the Group's operating segment information based on the nature of operations of the Group and classified into two operating segments of sales of toys and sales of infant products. From 1 January 2020, the directors have changed the presentation of segment results based on the geographic area in which the Group operates.

Comparative financial information for the year ended 31 December 2019 has been restated following this change in presentation of segment information.

2.3 Principal accounting policies

The preparation requires the use of certain critical accounting estimates and also requires management to exercise its judgement in the process of applying the Group's accounting policies. The areas involving a higher degree of judgement or complexity, or areas where assumptions and estimates are significant to the consolidated financial statements, are disclosed in Note 4.

NOTES TO THE CONSOLIDATED FINANCIAL STATEMENTS

For the Year Ended 31 December 2020

2 SUMMARY OF SIGNIFICANT ACCOUNTING POLICIES (Continued)

2.3 Principal accounting policies (Continued)

- (a) New and amended standards adopted by the Group
 - The Group has adopted the following new and amended standards that have been issued and effective for the Group's financial year beginning on or after 1 January 2020:

HKFRS 3 (Amendments)	Definition of a Business
HKAS 1 and HKAS 8 (Amendments)	Definition of Material
HKAS 39, HKFRS 7 and HKFRS 9	Hedge accounting
(Amendments)	
Conceptual Framework for Financial	Revised Conceptual Framework for Financial Reporting
Reporting 2018	

The Group also elected to adopt the following amendment early:

HKFRS 16 (Amendments)

COVID-19-Related Rent Concessions

The amendments listed above did not have any impact on the amounts recognised in prior periods and are not expected to significantly affect the current or future periods, except for the Amendment to HKFRS 16 set out above.

The Group has early adopted Amendment to HKFRS 16 – COVID-19-Related Rent Concessions retrospectively from 1 January 2020. The amendment provides an optional practical expedient allowing lessees to elect not to assess whether a rent concession related to COVID-19 is a lease modification. Lessees adopting this election may account for qualifying rent concessions in the same way as they would if they were not lease modifications. The practical expedient only applies to rent concessions occurring as a direct consequence of the COVID-19 pandemic and only if all of the following conditions are met: a. the change in lease payments results in revised consideration for the lease that is substantially the same as, or less than, the consideration for the lease immediately preceding the change; b. any reduction in lease payments affects only payments due on or before 30 June 2021; and c. there is no substantive change to other terms and conditions of the lease.

The Group has applied the practical expedient to all qualifying COVID-19-related rent concessions. Rent concessions totalling RMB10,979,000 have been recognised in selling expenses in the statement of profit or loss for the year ended 31 December 2020, with a corresponding adjustment to the lease liability. There is no impact on the opening balance of equity at 1 January 2020.

2 SUMMARY OF SIGNIFICANT ACCOUNTING POLICIES (Continued)

2.3 Principal accounting policies (Continued)

(b) New, amended standards and interpretation not yet adopted

The following new standards, amendments and interpretation to standards have been issued but are not effective for the financial year beginning on 1 January 2020 and have not been early adopted by the Group:

		Effective for annual periods beginning on or after
HKAS 39, HKFRS 4, HKFRS 7, HKFRS 9 and HKFRS 16 (Amendments)	Interest Rate Benchmark Reform – Phase 2	1 January 2021
HKAS 16 (Amendments)	Property, Plant and Equipment: Proceeds before intended use	1 January 2022
HKFRS 3 (Amendments)	Reference to the Conceptual Framework	1 January 2022
HKAS 37 (Amendments)	Onerous Contracts – Cost of Fulfilling a Contract	1 January 2022
Annual improvements project	Annual Improvements to HKFRSs 2018–2020	1 January 2022
HKAS 1 (Amendments)	Classification of Liabilities as Current or Non-current	1 January 2023
HKFRS 17	Insurance Contracts	1 January 2023
HK(IFRC) – Int 5	Presentation of Financial Statements – Classification by the Borrower of a Term Loan that Contains a Repayment on Demand Clause	1 January 2023
HKFRS 10 and HKAS 28 (Amendments)	Sale or Contribution of Assets between an Investor and its Associate or Joint Venture	To be determined

The Group will adopt the new standards, amended standards and interpretation when they become effective. The Group has already commenced an assessment of the related impact of adopting the above new standards, amended standards and interpretation, none of which is expected to have a significant effect on the consolidated financial statements of the Group.

There are no other standards that are not yet effective and that would be expected to have a material impact on the Group in the current or future reporting periods and on foreseeable future transactions.

2.4 Subsidiaries

2.4.1 Consolidation

(a) Business combinations

Subsidiaries are all entities (including structured entities) over which the Group has control. The Group controls an entity when the Group is exposed to, or has rights to, variable returns from its involvement with the entity and has the ability to affect those returns through its power to direct the activities of the entity. Subsidiaries are consolidated from the date on which control is transferred to the Group. They are deconsolidated from the date that control ceases.

The Group applies the acquisition method to account for business combinations. The consideration transferred for the acquisition of a subsidiary comprises the fair values of the assets transferred, the liabilities incurred to the former owners of the acquiree and the equity interests issued by the Group. The consideration transferred includes the fair value of any asset or liability resulting from a contingent consideration arrangement. Identifiable assets acquired and liabilities and contingent liabilities assumed in a business combination are measured initially at their fair values at the acquisition date.

The Group recognises any non-controlling interest in the acquiree on an acquisition-by-acquisition basis, either at fair value or at the non-controlling interest's proportionate share of the recognised identifiable assets. Non-controlling interests in the results and equity of subsidiaries are shown separately in the consolidated income statement, consolidated statement of comprehensive income, consolidated statement of changes in equity and balance sheet, respectively.

Acquisition-related costs are expensed as incurred.

The excess of the consideration transferred, the amount of any non-controlling interest in the acquiree and the acquisition-date fair value of any previous equity interest in the acquiree over the fair value of the identifiable net assets acquired is recorded as goodwill. If the total of consideration transferred, noncontrolling interest recognised and previously held interest measured is less than the fair value of the net assets of the subsidiary acquired in the case of a bargain purchase, the difference is recognised directly in the consolidated income statement.

Where settlement of any part of cash consideration is deferred, the amounts payable in the future are discounted to their present value as at the date of exchange. The discount rate used is the entity's incremental borrowing rate, being the rate at which a similar borrowing could be obtained from an independent financier under comparable terms and conditions.

Contingent consideration is classified either as equity or a financial liability. Amounts classified as a financial liability are subsequently remeasured to fair value with changes in fair value recognised in the consolidated income statement.

If the business combination is achieved in stages, the acquisition date carrying value of the acquirer's previously held equity interest in the acquiree is re-measured to fair value at the acquisition date; any gains or losses arising from such re-measurement are recognised in the consolidated income statement.

Intra-group transactions, balances and unrealised gains on transactions between group companies are eliminated. Unrealised losses are also eliminated unless the transaction provides evidence of an impairment of the transferred asset. When necessary, amounts reported by subsidiaries have been adjusted to conform with the Group's accounting policies.

2.4 Subsidiaries (Continued)

2.4.1 Consolidation (Continued)

(b) Changes in ownership interests in subsidiaries without change of control

The Group treats transactions with non-controlling interests that do not result in a loss of control as transactions with equity owners of the Group. A change in ownership interest results in an adjustment between the carrying amounts of the controlling and non-controlling interests to reflect their relative interests in the subsidiary. Any difference between the amount of the adjustment to non-controlling interests and any consideration paid or received is recognised in a separate reserve within equity attributable to owners of the Company.

(c) Disposal of subsidiaries

When the Group ceases to have control, any retained interest in the entity is re-measured to its fair value at the date when control is lost, with the change in carrying amount recognised in the consolidated income statement. The fair value is the initial carrying amount for the purposes of subsequently accounting for the retained interest as an associate, joint venture or financial asset. In addition, any amounts previously recognised in other comprehensive income in respect of that entity are accounted for as if the Group had directly disposed of the related assets or liabilities. It means the amounts previously recognised in other comprehensive income are reclassified to the profit or loss or transferred to another category of equity as specified/permitted by applicable HKFRSs.

2.4.2 Separate financial statements

Investments in subsidiaries are accounted for at cost less impairment. Cost includes direct attributable costs of investment. The results of subsidiaries are accounted for by the Company on the basis of dividend received and receivable.

Impairment testing of the investments in subsidiaries is required upon receiving a dividend from these investments if the dividend exceeds the total comprehensive income of the subsidiary in the period the dividend is declared or if the carrying amount of the investment in the separate financial statements exceeds the carrying amount in the consolidated financial statements of the investee's net assets including goodwill.

2.5 Segment reporting

Operating segments are reported in a manner consistent with the internal reporting provided to the chief operating decision-maker. The chief operating decision-maker, who is responsible for allocating resources and assessing performance of the operating segments, has been identified as the executive directors that makes strategic decisions.

For the Year Ended 31 December 2020

2 SUMMARY OF SIGNIFICANT ACCOUNTING POLICIES (Continued)

2.6 Foreign currency translation

(a) Functional and presentation currency

Items included in the financial statements of each of the Group's entities are measured using the currency of the primary economic environment in which the entity operates (the "functional currency"). The consolidated financial statements are presented in RMB, while the functional currency of the Company is HK\$.

(b) Transactions and balances

Foreign currency transactions are translated into the functional currency using the exchange rates prevailing at the dates of the transactions or valuation where items are re-measured. Foreign exchange gains and losses resulting from the settlement of such transactions and from the translation at year-end exchange rates of monetary assets and liabilities denominated in foreign currencies are generally recognised in the consolidated income statement.

Non-monetary items that are measured at fair value in a foreign currency are translated using the exchange rates at the date when the fair value was determined. Translation differences on assets and liabilities carried at fair value are reported as part of the fair value gain or loss. For example, translation differences on non-monetary assets and liabilities such as equities held at fair value through the profit or loss are recognised in the consolidated income statement as part of the fair value gain or loss and translation differences on non-monetary assets such as equities classified as fair value through other comprehensive income are recognised in other comprehensive income.

(c) Group companies

The results and financial position of all the group entities that have a functional currency different from the presentation currency are translated into the presentation currency as follows:

- (i) assets and liabilities for each balance sheet presented are translated at the closing rate at the date of that balance sheet;
- (ii) income and expenses for each income statement are translated at average exchange rates (unless this average is not a reasonable approximation of the cumulative effect of the rates prevailing on the transaction dates, in which case income and expenses are translated at the rate on the dates of the transactions); and
- (iii) all resulting currency translation differences are recognised in other comprehensive income.

On consolidation, exchange differences arising from the translation of the net investment in foreign operations are taken to other comprehensive income. When a foreign operation is sold or any borrowings forming part of the net investment are repaid, the associated exchange differences are reclassified to profit or loss, as part of the gain or loss on sale.

2.7 Property, plant and equipment

Property, plant and equipment are stated at historical cost less depreciation. Historical cost includes expenditure that is directly attributable to the acquisition of the items.

Subsequent costs are included in the asset's carrying amount or recognised as a separate asset, as appropriate, only when it is probable that future economic benefits associated with the item will flow to the Group and the cost of the item can be measured reliably. The carrying amount of the replaced part is derecognised when replaced. All other repair and maintenance costs are charged to the consolidated income statement during the financial period in which they are incurred.

Depreciation on the assets is calculated using the straight-line method to allocate their cost to their residual values over their estimated useful lives, at the following annual rates:

Leasehold improvements	5 years or over the lease period, whichever is shorter
Furniture and equipment	5–10 years
Motor vehicles	3 years

The assets' residual values and useful lives are reviewed, and adjusted if appropriate, at the end of each reporting period.

An asset's carrying amount is written down immediately to its recoverable amount if the asset's carrying amount is greater than its estimated recoverable amount (Note 2.9).

Gains and losses on disposals are determined by comparing the proceeds with the carrying amounts and are recognised in the consolidated income statement.

2.8 Intangible assets

Trademark

Separately acquired trademarks are shown at historical cost. Trademarks have finite useful lives and are carried at cost less accumulated amortisation. Amortisation is calculated using the straight-line method to allocate the cost of trademarks over their estimated useful lives of 20 years.

For the Year Ended 31 December 2020

2 SUMMARY OF SIGNIFICANT ACCOUNTING POLICIES (Continued)

2.9 Impairment of non-financial assets

Non-financial assets are tested for impairment whenever events or changes in circumstances indicate that the carrying amount may not be recoverable. An impairment loss is recognised for the amount by which the asset's carrying amount exceeds its recoverable amount. The recoverable amount is the higher of an asset's fair value less costs of disposal and value in use. For the purposes of assessing impairment, assets are grouped at the lowest levels for which there are separately identifiable cash inflows which are largely independent of the cash inflows from other assets or groups of assets (cash-generating units). Non-financial assets that suffered an impairment are reviewed for possible reversal of the impairment at the end of each reporting period.

2.10 Investments and other financial assets

(a) Classification

The Group classifies its financial assets in the following measurement categories:

- those to be measured subsequently at fair value (either through other comprehensive income ("OCI") or through profit or loss); and
- those to be measured at amortised cost.

The classification depends on the Group's business model for managing the financial assets and the contractual terms of the cash flows.

For assets measured at fair value, gains and losses will either be recorded in profit or loss or OCI. For investments in equity instruments that are not held for trading, this will depend on whether the Group has made an irrevocable election at the time of initial recognition to account for the equity investment at fair value through other comprehensive income ("FVOCI").

The Group reclassified debt investments when and only when its business model for managing those assets changes.

2.10 Investments and other financial assets (Continued)

(b) Recognition and derecognition

Regular way purchases and sales of financial assets are recognised on trade-date, the date on which the Group commits to purchase or sell the asset. Financial assets are derecognised when the rights to receive cash flows from the financial assets have expired or have been transferred and the Group has transferred substantially all the risks and rewards of ownership.

(c) Measurement

At initial recognition, the Group measures a financial asset at its fair value plus, in the case of a financial asset not at fair value through profit or loss ("FVTPL"), transaction costs that are directly attributable to the acquisition of the financial asset. Transaction costs of financial assets carried at FVTPL are expensed in profit or loss.

Debt instruments

Subsequent measurement of debt instruments depends on the Group's business model for managing the asset and the cash flow characteristics of the asset. The Group classified its debt instruments as financial assets at amortised cost.

Assets that are held for collection of contractual cash flows where those cash flows represent solely payments of principal and interest are measured at amortised cost. Interest income from these financial assets is included in finance income using the effective interest rate method. Any gain or loss arising on derecognition is recognised directly in the profit or loss and presented in "other gains/losses, net" together with foreign exchange gains and losses.

Equity instruments

The Group subsequently measures all equity investments at fair value. Where the Group's management has elected to present fair value gains and losses on equity investments in OCI, there is no subsequent reclassification of fair value gains and losses to profit or loss following the derecognition of the investment. Dividends from such investments continue to be recognised in profit or loss as other income when the Group's right to receive payments is established.

For the Year Ended 31 December 2020

2 SUMMARY OF SIGNIFICANT ACCOUNTING POLICIES (Continued)

2.10 Investments and other financial assets (Continued)

(d) Impairment of financial assets

The Group assesses on a forward looking basis the expected credit loss ("ECL") associated with its assets carried at amortised cost. The impairment methodology applied depends on whether there has been a significant increase in credit risk.

For trade receivables, the Group applies the simplified approach permitted by HKFRS 9, which requires expected lifetime losses to be recognised from initial recognition of the receivables.

Impairment on other receivables is measured as either 12-month ECL or lifetime ECL, depending on whether there has been a significant increase in credit risk since initial recognition. If a significant increase in credit risk of a receivable has occurred since initial recognition, then impairment is measured as lifetime ECL.

2.11 Offsetting financial instruments

Financial assets and liabilities are offset and the net amount reported in the consolidated statement of financial position when there is a legally enforceable right to offset the recognised amounts, and there is an intention to settle on a net basis or realise the asset and settle the liability simultaneously. The legally enforceable right must not be contingent on future events and must be enforceable in the normal course of business and in the event of default, insolvency or bankruptcy of the Group or the counterparty.

2.12 Inventories

Inventories are stated at the lower of cost and net realisable value. Cost is determined using the weighted average method. The cost of inventories comprises cost of purchase and other costs incurred in bringing the inventories to their present location and condition. It excludes borrowing costs. Net realisable value is the estimated selling price in the ordinary course of business, less applicable variable selling expenses.

2.13 Trade receivables

Trade receivables are amounts due from customers for goods sold in the ordinary course of business. If collection of receivables is expected in one year or less (or in the normal operating cycle of the business if longer), they are classified as current assets. If not, they are presented as non-current assets.

Trade receivables are recognised initially at the amount of consideration that is unconditional unless they contain significant financing components, when they are recognised at fair value. The Group holds the trade receivables with the objective of collecting the contractual cash flows and therefore measures them subsequently at amortised cost using the effective interest method. See Note 2.10 for further information about the Group's accounting for trade receivables for a description of the Group's impairment policies.

2.14 Cash and cash equivalents

For the purpose of presentation in the consolidated statement of cash flows, cash and cash equivalents includes cash on hand, deposits held at call with financial institutions, other short-term, highly liquid investments with original maturities of three months or less that are readily convertible to known amounts of cash and which are subject to an insignificant risk of changes in value.

2.15 Share capital

Ordinary shares are classified as equity. Incremental costs directly attributable to the issue of new shares or options are shown in equity as a deduction, net of tax, from the proceeds.

2.16 Trade and other payables

These amounts represent liabilities for goods and services provided to the Group prior to the end of financial year which are unpaid. The amounts are unsecured and are usually paid within 30 days of recognition. Trade and other payables are presented as current liabilities unless payment is not due within 12 months after the reporting period. They are recognised initially at their fair value and subsequently measured at amortised cost using the effective interest method.

2.17 Borrowings

Borrowings are initially recognised at fair value, net of transaction costs incurred. Borrowings are subsequently measured at amortised cost. Any difference between the proceeds (net of transaction costs) and the redemption amount is recognised in profit or loss over the period of the borrowings using the effective interest method. Fees paid on the establishment of loan facilities are recognised as transaction costs of the loan to the extent that it is probable that some or all of the facility will be drawn down. In this case, the fee is deferred until the draw-down occurs. To the extent there is no evidence that it is probable that some or all of the facility will be drawn down, the fee is capitalised as a prepayment for liquidity services and amortised over the period of the facility to which it relates.

Borrowings are classified as current liabilities unless the group has an unconditional right to defer settlement of the liability for at least 12 months after the reporting period.

2.18 Current and deferred income tax

The income tax expense or credit for the period is the tax payable on the current period's taxable income based on the applicable income tax rate for each jurisdiction adjusted by changes in deferred tax assets and liabilities attributable to temporary differences and to unused tax losses.

(a) Current income tax

The current income tax charge is calculated on the basis of the tax laws enacted or substantively enacted at the end of the reporting period in the countries where the company and its subsidiaries and associates operate and generate taxable income. Management periodically evaluates positions taken in tax returns with respect to situations in which applicable tax regulation is subject to interpretation and considers whether it is probable that a taxation authority will accept an uncertain tax treatment. The group measures its tax balances either based on the most likely amount or the expected value, depending on which method provides a better prediction of the resolution of the uncertainty.

(b) Deferred income tax

Deferred income tax is provided in full, using the liability method, on temporary differences arising between the tax bases of assets and liabilities and their carrying amounts in the consolidated financial statements. However, deferred tax liabilities are not recognised if they arise from the initial recognition of goodwill. Deferred income tax is also not accounted for if it arises from initial recognition of an asset or liability in a transaction other than a business combination that at the time of the transaction affects neither accounting nor taxable profit or loss. Deferred income tax is determined using tax rates (and laws) that have been enacted or substantively enacted by the end of the reporting period and are expected to apply when the related deferred income tax asset is realised or the deferred income tax liability is settled.

NOTES TO THE CONSOLIDATED FINANCIAL STATEMENTS For the Year Ended 31 December 2020

2 SUMMARY OF SIGNIFICANT ACCOUNTING POLICIES (Continued)

2.18 Current and deferred income tax (Continued)

(b) Deferred income tax (Continued)

Deferred tax liabilities and assets are not recognised for temporary differences between the carrying amount and tax bases of investments in foreign operations where the company is able to control the timing of the reversal of the temporary differences and it is probable that the differences will not reverse in the foreseeable future.

Deferred tax assets and liabilities are offset where there is a legally enforceable right to offset current tax assets and liabilities and where the deferred tax balances relate to the same taxation authority. Current tax assets and tax liabilities are offset where the entity has a legally enforceable right to offset and intends either to settle on a net basis, or to realise the asset and settle the liability simultaneously.

Current and deferred tax is recognised in profit or loss, except to the extent that it relates to items recognised in other comprehensive income or directly in equity. In this case, the tax is also recognised in other comprehensive income or directly in equity, respectively.

2.19 Employee benefits

(a) Employee benefit entitlements

Salaries, bonuses, annual leave and the cost of other benefits to the Group are accrued in the year in which the associated services are rendered by the employees of the Group.

(b) Pension obligations

The Group contributes to a mandatory provident fund scheme which is a defined contribution retirement scheme and available to all Hong Kong employees. Both the Company and the staff are required to contribute 5% of the employees' relevant income with a ceiling of HK\$1,500 per month to the MPF scheme. Staff may elect to contribute more than the minimum as a voluntary contribution. The Group's contributions to this mandatory provident fund scheme are expensed as incurred.

The Group also contributes to pension schemes established by municipal governments in respect of certain subsidiaries in Mainland China. The municipal governments undertake to assume the retirement benefit obligations of all existing and future retired employees of the Group. Contributions to these schemes are charged to the consolidated income statement as incurred.

2.20 Share-based payments

(a) Equity-settled share-based payment transactions

The Group operates a number of equity-settled, share-based compensation plans, under which the entity receives services from employees as consideration for equity instruments (options) of the Group. The fair value of the employee services received in exchange for the grant of the options is recognised as an expense. The total amount to be expensed is determined by reference to the fair value of the options granted:

- including any market performance conditions (for example, an entity's share price);
- excluding the impact of any service and non-market performance vesting conditions (for example, profitability, sales growth targets and remaining employee of the entity over a specified time period); and
- including the impact of any non-vesting conditions (for example, the requirement for employees to save).

At the end of each reporting period, the Group revises its estimates of the number of options that are expected to vest based on the non-marketing performance and service conditions. It recognises the impact of the revision to original estimates, if any, in the consolidated income statement, with a corresponding adjustment to equity.

In addition, in some circumstances employees may provide services in advance of the grant date and therefore the grant date fair value is estimated for the purposes of recognising the expense during the period between service commencement period and grant date.

When the options are exercised, the company issues new shares. The proceeds received net of any directly attributable transaction costs are credited to share capital and share premium.

If the vested equity instruments are later lapsed and are not exercised, the corresponding amount recognised for services received from an employee is transferred from employees' share-based compensation reserve to retained earnings.

(b) Share-based payment transactions among group entities

The grant by the Company of options over its equity instruments to the employees of subsidiary undertakings in the Group is recognised as an employee benefit expense or recharged to the subsidiary as appropriate with a corresponding increase in equity. The fair value of employee services received, measured by reference to the grant date fair value, is recognised over the vesting period, with a corresponding credit to equity in the parent entity accounts.

For the Year Ended 31 December 2020

2 SUMMARY OF SIGNIFICANT ACCOUNTING POLICIES (Continued)

2.21 Provisions

Provisions are recognised when the Group has a present legal or constructive obligation as a result of past events; it is probable that an outflow of resources will be required to settle the obligation and the amount has been reliably estimated. Provisions are not recognised for future operating losses.

Where there are a number of similar obligations, the likelihood that an outflow will be required in settlement is determined by considering the class of obligations as a whole. A provision is recognised even if the likelihood of an outflow with respect to any one item included in the same class of obligations may be small.

Provisions are measured at the present value of management's best estimate of the expenditures required to settle the present obligation at the end of the reporting period. The discount rate used to determine the present value is a pretax rate that reflects current market assessments of the time value of money and the risks specific to the obligation. The increase in the provision due to passage of time is recognised as interest expense.

2.22 Revenue recognition

Revenue is measured at the fair value of the consideration received or receivable for the sale of goods in the ordinary course of the Group's activities. Revenue is shown net of value-added tax, returns, rebates and discounts and after eliminating sales within the Group.

(a) Sales of goods – retail and concessionaire sales

Revenue from sales of goods including retail and concessionaire sales is recognised when control of the products has transferred, which generally coincides with the time when the goods are delivered to customers and title has passed. For concessionaire sales at consignment counters, control is transferred when the goods are sold to end customers instead of when the goods are delivered to department stores.

(b) Sales of goods – internet sales

Revenue from the sale of goods on the internet is recognised at the point when the control of the goods has transferred, being when the sales amount has been settled by the customer. The customers have full discretion over the products, and there is no unfulfilled obligation that could affect the customers' acceptance of the products.

(c) Sales of goods – wholesales

The Group sells a range of toys and related lifestyle products in the wholesale market. Sales are recognised when control of the products has transferred, being when the products are delivered to the wholesaler, the wholesaler has full discretion over the channel and price to sell the products, and there is no unfulfilled obligation that could affect the wholesaler's acceptance of the products.

Delivery occurs when the products have been shipped to the specified location, the risks of obsolescence and loss have been transferred to the wholesaler, and either the wholesaler has accepted the products in accordance with the sales contract, the acceptance provisions have lapsed, or the Group has objective evidence that all criteria for acceptance have been satisfied.

Certain of the Group's revenue contracts contains a refund clause whereby the customer can exchange for inventory items, and revenue is only recognised to the extent that it is highly probable that a significant reversal will not occur. A liability arising from expected sales return (included in contract liability) is recognised for expected sales return in relation to sales made until the end of the reporting period. No significant element of financing is deemed present.

2.22 Revenue recognition (Continued)

- (d) Sales of goods customer loyalty programme (deferred revenue)
 - The Group operates a loyalty programme where customers accumulate points for purchases made which entitle them to discounts on future purchases. A contract liability for the award points is recognised at the time of sale. Revenue is recognised when the points are redeemed or when they expire.

2.23 Earnings per share

(a) Basic earnings per share

Basic earnings per share is calculated by dividing:

- the profit attributable to owners of the company, excluding any costs of servicing equity other than ordinary shares
- by the weighted average number of ordinary shares outstanding during the financial year, adjusted for bonus elements in ordinary shares issued during the year and excluding treasury shares.
- (b) Diluted earnings per share

Diluted earnings per share adjusts the figures used in the determination of basic earnings per share to take into account:

- the after-income tax effect of interest and other financing costs associated with dilutive potential ordinary shares, and
- the weighted average number of additional ordinary shares that would have been outstanding assuming the conversion of all dilutive potential ordinary shares.

2.24 Interest income

Interest income on financial assets at amortised cost calculated using the effective interest method is recognised in the consolidated statement of profit or loss and other comprehensive income.

Interest income is calculated by applying the effective interest rate to the gross carrying amount of a financial asset except for financial assets that subsequently become credit-impaired.

2.25 Leases

Leases are recognised as a right-of-use asset and a corresponding liability at the date at which the leased asset is available for use by the Group.

For leases of real estate for which the Group is a lessee, it has elected to separate lease and non-lease components and accounts for non-lease components as building management fee in selling and distribution expenses.

For the Year Ended 31 December 2020

2 SUMMARY OF SIGNIFICANT ACCOUNTING POLICIES (Continued)

2.25 Leases (Continued)

Assets and liabilities arising from a lease are initially measured on a present value basis. Lease liabilities include the net present value of the following lease payments:

- fixed payments (including in-substance fixed payments), less any lease incentives receivable;
- variable lease payment that are based on an index or a rate, initially measured using the index or rate as at the commencement date;
- amounts expected to be payable by the Group under residual value guarantees;
- the exercise price of a purchase option if the Group is reasonably certain to exercise that option; and
- payments of penalties for terminating the lease, if the lease term reflects the Group exercising that option.

Lease payments to be made under reasonably certain extension options are also included in the measurement of the liability.

The lease payments are discounted using the interest rate implicit in the lease. If that rate cannot be readily determined, which is generally the case for leases in the Group, the lessee's incremental borrowing rate is used, being the rate that the individual lessee would have to pay to borrow the funds necessary to obtain an asset of similar value to the right-of-use asset in a similar economic environment with similar terms, security and conditions.

Lease payments are allocated between principal and finance cost. The finance cost is charged to profit or loss over the lease period so as to produce a constant periodic rate of interest on the remaining balance of the liability for each period.

Right-of-use assets are measured at cost comprising the following:

- the amount of the initial measurement of lease liability;
- any lease payments made at or before the commencement date less any lease incentives received;
- any initial direct costs; and
- restoration costs.

Right-of-use assets are generally depreciated over the shorter of the asset's useful life and the lease term on a straightline basis. If the Group is reasonably certain to exercise a purchase option, the right-of-use asset is depreciated over the underlying asset's useful life.

2.25 Leases (Continued)

Payments associated with short-term leases of equipment and vehicles and all leases of low-value assets are recognised on a straight-line basis as an expense in profit or loss. Short-term leases are leases with a lease term of 12 months or less. Low-value assets comprise IT equipment and small items of office furniture.

2.26 Government grants

Grants from the government are recognised at their fair value where there is a reasonable assurance that the grants will be received and the Group will comply with all attached conditions.

Government grants relating to costs are deferred and recognised in the consolidated income statement over the period necessary to match them with the costs that they are intended to compensate.

2.27 Borrowing costs

General and specific borrowing costs that are directly attributable to the acquisition, construction or production of a qualifying asset are capitalised during the period of time that is required to complete and prepare the asset for its intended use or sale. Qualifying assets are assets that necessarily take a substantial period of time to get ready for their intended use or sale. Other borrowing costs are expensed in the period in which they are incurred.

3 FINANCIAL RISK MANAGEMENT

3.1 Financial risk factors

The Group's activities expose it to a variety of financial risks: market risk (included foreign exchange risk and interest rate risk), credit risk and liquidity risk.

The Group's overall risk management programme focuses on the unpredictability of the financial markets and seeks to minimise potential adverse effects on the Group's financial performance.

Risk management is carried out under policies approved by the directors of the Company. The directors provide principles for an overall risk management, as well as policies covering specific areas.

(a) Market risk

(i) Foreign exchange risk

The Group mainly operates in Hong Kong and the PRC with most of the transactions settled in HK\$, US\$ and RMB. The Group is exposed to foreign exchange risk arising mainly from the exposure of HK\$ and US\$ against RMB as the majority of the Group's foreign currency financial assets and liabilities including deposits in banks, trade receivables and trade payables are denominated in HK\$ and US\$.

The Group manages its foreign exchange risk by performing regular reviews of the Group's net foreign exchange exposures and it has not hedged its foreign exchange rate risk.

NOTES TO THE CONSOLIDATED FINANCIAL STATEMENTS For the Year Ended 31 December 2020

3 FINANCIAL RISK MANAGEMENT (Continued)

3.1 Financial risk factors (Continued)

- (a) Market risk (Continued)
 - (i) Foreign exchange risk (Continued)

At 31 December 2020, if HK\$ had strengthened/weakened by 3% against the RMB with all other variables held constant, loss for the year would have been approximately RMB147,000 lower/higher (2019: RMB244,000 higher/lower) mainly as a result of foreign exchange gains/losses (2019: losses/gains) on translation of HK\$ denominated net trade receivables (2019: on translation of HK\$ denominated net trade payables).

At 31 December 2020, if US\$ had strengthened/weakened by 3% against the RMB with all other variables held constant, loss for the year would have been approximately RMB239,000 higher/lower (2019: RMB241,000 higher/lower) mainly as a result of foreign exchange losses/gains (2019: losses/gains) on translation of US\$ denominated net trade payables (2019: on translation of US\$ denominated net trade payables).

The foreign exchange risk arising from the exposure of other foreign currencies is considered to be minimal.

(ii) Cash flow interest rate risk

The Group's main interest rate risk arises from a loan from a related company and bank deposits which are carried at floating rate. As at 31 December 2020, if the market interest rates have been 100 basis points higher/lower with all other variables held constant, loss for the year would have been RMB175,000 lower/higher (2019: RMB175,000 lower/higher), as the Group is in net cash position.

(b) Credit risk

Credit risk arises from cash and cash equivalents, contractual cash flows of debt instruments carried at amortised cost, and deposits with banks, as well as credit exposures to wholesale and retail customers, including outstanding receivables.

(i) Risk management

Sales to retail customers are made in cash or via major credit cards. The Group has policies in place to ensure that sales of products on credit terms are made to customers with an appropriate credit history and the Group performs periodic credit evaluations of its customers. The Group's concessionaire sales through department stores are generally collectible within 30 to 60 days from the invoice date while credit sales to hypermarkets are generally on credit terms within 90 days. Normally the Group does not require collaterals from trade debtors. The Group's historical experience in collection of trade and other receivables falls within the recorded allowances and the directors are of the opinion that adequate provision for uncollectible receivables has been made.

Substantially all the deposits with banks are held in international financial institutions located in Hong Kong and Mainland China, which management believes are of high credit quality. The Group has a policy to limit the amount of credit exposure to any financial institution and management does not expect any losses arising from non-performance by these counterparties.

3.1 Financial risk factors (Continued)

- (b) Credit risk (Continued)
 - (ii) Impairment of financial assetsThe Group has three types of assets that are subject to the expected credit loss model:
 - trade receivables;
 - other receivables and deposits at amortised cost; and
 - bank balances and restricted cash.

Trade receivables

The Group applies simplified approach to measuring expected credit losses prescribed by HKFRS 9, which permits the use of the lifetime expected loss provision for all trade receivables. To measure expected credit losses, trade receivables have been grouped based on nature of customer accounts, the shared credit risk characteristics and the days past due.

The expected loss rates are based on the payment profiles of sales over a period of 36 months before 31 December 2020 respectively and the corresponding historical credit losses experienced within this period. The historical loss rates are adjusted to reflect current and forward-looking information on macroeconomic factors affecting the ability of the customers to settle the receivables. The Group has identified the bad loan for Chinese retail industry, China real consumption growth and China real import growth to be the most relevant factors, and accordingly adjusts the historical loss rates based on expected changes in these factors.

On that basis, for trade receivables, the loss allowance as at end of each reporting period was determined as follows:

	Current RMB'000	Past due within 30 days RMB'000	Past due 31 to 60 days RMB'000	Past due 61 to 90 days RMB'000	Past due over 90 days RMB'000	Total RMB′000
At 31 December 2020						
Gross carrying amount	76,796	9,144	5,729	115	12,761	104,545
Expected credit loss rates	0.3%	3.0%	5.3%	6.9 %	74.4%	
Loss allowance	(221)	(278)	(304)	(8)	(9,499)	(10,310)
Net carrying amount	76,575	8,866	5,425	107	3,262	94,235

3.1 Financial risk factors (Continued)

(b) Credit risk (Continued)

- (ii) Impairment of financial assets (Continued)
 - Trade receivables (Continued)

	Current RMB'000	Past due within 30 days RMB′000	Past due 31 to 60 days RMB′000	Past due 61 to 90 days RMB′000	Past due over 90 days RMB′000	Total RMB'000
At 31 December 2019						
Gross carrying amount	109,716	8,636	12,958	516	12,662	144,488
Expected credit loss rates	1.7%	9.3%	19.3%	29.0%	39.7%	
Loss allowance	(1,825)	(799)	(2,499)	(150)	(5,025)	(10,298)
Net carrying amount	107,891	7,837	10,459	366	7,637	134,190

Trade receivables are written-off where there is no reasonable expectation of recovery. Indicators that there is no reasonable expectation of recovery include, amongst others, the failure of a debtor to engage in a repayment plan with the Group, and a failure to make contractual payments for a period of greater than 120 days past due.

Impairment losses on trade receivables are presented as net impairment losses within operating profit. Subsequent recoveries of amounts previously written-off are credited against the same line item.

Other receivables and deposits at amortised cost

Other receivables and deposits at amortised cost mainly represents other receivables and rental deposits in well-known landlords. Except for the amount written-off during the year, the management considers that its credit risk has not increased significantly since initial recognition with reference to the counterparty historical default rate and current financial position. The impairment provision is determined based on the 12-month expected credit loss which is immaterial.

Bank balances and restricted cash

All of the Group's bank deposits are deposited in major financial institutions located in the PRC, Hong Kong and overseas, which the management believes are of high credit quality without significant credit risk. There has been no recent history of default in relation to these financial institutions. The expected credit loss is close to zero.

3.1 Financial risk factors (Continued)

(c) Liquidity risk

With prudent liquidity risk management, the Group aims to maintain sufficient cash and cash equivalents and ensure the availability of funding through an adequate amount of available financing, including loan from a related company.

The table below analyses the Group's financial liabilities into relevant maturity groupings based on the remaining period at the date of the statements of financial position to the contractual maturity date. The amounts disclosed in the table are the contractual undiscounted cash flows. Balances due within twelve months equal their carrying balances, as the impact of discounting is not significant.

	Within 1 year or on demand RMB'000	Between 1 and 2 years RMB'000	Between 2 and 5 years RMB'000	Over 5 years RMB'000	Total contractual cash flows RMB'000	Carrying amount RMB'000
As at 31 December 2019						
Trade payables	214,444	_	_	_	214,444	214,444
Other payables and	,					,
accruals	35,955	_	-	_	35,955	35,955
Loan from a related						
company	14,114	_	_	_	14,114	13,695
Lease liabilities	128,076	71,222	42,251	-	241,549	192,647
	392,589	71,222	42,251	_	506,062	456,741

	Within 1 year or on demand RMB'000	Between 1 and 2 years RMB'000	Between 2 and 5 years RMB'000	Over 5 years RMB'000	Total contractual cash flows RMB'000	Carrying amount RMB'000
As at 31 December						
2020						
Trade payables	93,390	-	-	-	93,390	93,390
Other payables and						
accruals	39,626	-	—	-	39,626	39,626
Loan from a related						
company	33,895	-	-	-	33,895	33,413
Lease liabilities	87,258	40,328	29,602	-	157,188	128,976
THE STATES						
A Design of the second	254,169	40,328	29,602	_	324,099	295,405

For the Year Ended 31 December 2020

3 FINANCIAL RISK MANAGEMENT (Continued)

3.2 Capital risk management

The Group's objectives when managing capital are to safeguard the Group's ability to continue as a going concern in order to provide returns for shareholders and benefits for other stakeholders and to maintain an optimal capital structure to reduce the cost of capital.

The Group manages the capital structure and make adjustments to it in the light of changes in economic conditions. In order to maintain or adjust the capital structure, the Group may adjust the dividend payments to shareholders, obtain new bank borrowings, return capital to shareholders or issue new shares.

The table below analyses the Group's capital structure as at 31 December 2020:

	2020 RMB'000	2019 RMB'000
Bank balances and cash	48,334	30,685
Restricted cash	5,440	5,500
Loan from a related company	(33,413)	(13,695)
Lease liabilities	(128,976)	(192,647)
Net debt position	(108,615)	(170,157)
Total equity	486,721	632,277

The Group was in a net debt position of RMB108,615,000 as at 31 December 2020 (2019: RMB170,157,000). The Group's gearing ratio, as calculated by dividing the Group's net debt by the Group's total equity, as at 31 December 2020 is approximately 22.3% (2019: 26.9%).

3.3 Fair value estimation

The carrying amounts of the Group's financial assets and financial liabilities, including cash and cash equivalents, trade and other receivables, trade and other payables approximate their fair values, which either due to their short-term maturities.

(a) Fair value measurement of financial instruments

Below analyses the Group's financial instruments carried at fair value as at 31 December 2020 and December 2019 by level of inputs to valuation techniques used to measure fair value. Such inputs are categorised into three levels within a fair value hierarchy as follows:

- Quoted prices (unadjusted) in active markets for identical assets or liabilities (level 1);
- Inputs other than quoted prices included within level 1 that are observable for the asset or liability, either directly (that is, as prices) or indirectly (that is, derived from prices) (level 2);
- Inputs for the asset or liability that are not based on observable market data (that is, unobservable inputs) (level 3).

Financial instruments in level 1

The fair value of financial instruments traded in active markets is based on quoted market prices at the statement of financial position date. A market is regarded as active if quoted prices are readily and regularly available from an exchange, dealer, broker, industry group, price services or regulatory agency, and those prices represent actual and regularly occurring market transactions on an arm's length basis.

Financial instruments in level 2

The fair value of financial instruments that are not traded in an active market (for example, over-the-counter derivatives) is determined using valuation techniques which maximise the use of observable market data and rely as little as possible on entity-specific estimates. If all significant inputs required to fair value an instrument are observable, the instrument is included in level 2.

Financial instruments in level 3

If one or more of the significant inputs is not based on observable market data, the instrument is included in level 3. This is the case for unlisted equity securities.

As at ended 31 December 2020, the Group measured the fair value of the financial assets at FVTPL by using level 3 inputs (2019: same).

There were no transfers between Level 1, 2 and 3 and no other changes in valuation techniques during the year.

For the changes in level 3 instruments for the years ended 31 December 2020 (2019: same), please refer to Note 19.

For the Year Ended 31 December 2020

4 CRITICAL ACCOUNTING ESTIMATES AND JUDGEMENTS

Estimates and judgements are continually evaluated and are based on historical experience and other factors, including expectations of future events that are believed to be reasonable under the circumstances.

The Group makes estimates and assumptions concerning the future. The resulting accounting estimates will, by definition, seldom equal the related actual results. The estimates and assumptions that have a significant risk of causing a material adjustment to the carrying amounts of assets or liabilities within the next financial year are discussed below.

(a) Estimation of net realisable value of inventories

Net realisable value of inventories is the estimated selling price in the ordinary course of business, less estimated selling expenses. These estimates are based on current market conditions and the historical experience of selling products of similar nature. Management reassesses the estimation at each balance sheet date.

(b) Estimation of impairment of non-financial assets

The impairment loss for non-financial assets, comprising property, plant and equipment, intangible asset and right-of-use asset is recognised as the amount by which the carrying amount exceeds its recoverable amount in accordance with the accounting policy stated in Notes 2.7 to 2.9. The recoverable amount is the higher of an asset's fair value less costs to sell and value in use, which are based on the best information available to reflect the amount obtainable at each balance sheet date.

(c) Identification of lease and determination of the lease term

In identifying whether a contract contains element of a lease, management consider all facts and circumstances surrounding the arrangement and determine whether this would give rise to the Group's control over an identified asset, and whether the Group has the right to obtain substantially all of the economic benefit or direct how and for what purpose the asset is used throughout the period of use.

In determining the lease term, management considers all facts and circumstances that create an economic incentive to exercise an extension option, or not exercise a termination option. Extension options (or periods after termination options) are only included in the lease term if the lease is reasonably certain to be extended (or not terminated).

For leases of offices, warehouses and retail stores, the following factors are normally the most relevant:

- If there are significant penalties to terminate (or not extend), the Group is typically reasonably certain to extend (or not terminate).
- If any leasehold improvements are expected to have a significant remaining value, the Group is typically reasonably certain to extend (or not terminate).
- Otherwise, the Group considers other factors including historical lease durations and the costs and business disruption required to replace the leased asset.

Extension options in the Group's leases have not been included in the lease liability, because the Group could replace the assets without significant cost or business disruption.

The lease term is reassessed if an option is actually exercised (or not exercised) or the Group becomes obliged to exercise (or not exercise) it. The assessment of reasonable certainty is only revised if a significant event or a significant change in circumstances occurs, which affects this assessment, and that is within the control of the lessee.

4 CRITICAL ACCOUNTING ESTIMATES AND JUDGEMENTS (Continued)

(d) Impairment of financial assets

The loss allowances for financial assets are based on assumptions about risk of default and expected loss rates. The Group uses judgement in making these assumptions and selecting the inputs to the impairment calculation, based on the Group's past history, existing market conditions as well as forward-looking estimates at the end of each reporting period. Details of the key assumptions and inputs used are disclosed in the tables in Note 3.1(b).

(e) Estimation of useful lives of property, plant and equipment

The Group's management determines the estimated useful lives of its property, plant and equipment. This estimate is based on the historical experience of the actual useful lives of property, plant and equipment of similar nature and functions. Management will increase the depreciation charge where useful lives are less than previously estimated, and will write-off or write-down obsolete, abandoned or sold assets.

(f) Income taxes

The Group is subject to various taxes in Hong Kong and Mainland China. Significant judgement is required in determining the provision for these taxes. There are many transactions and calculations for which the ultimate tax determination is uncertain during the ordinary course of business. Where the final tax outcome of these matters is different from the amounts that were initially recorded, such differences will impact the tax provisions in the period in which such determination is made.

Deferred tax assets relating to certain temporary differences and tax losses are recognised when management considers it is probable that future taxable profit will be available against which the temporary differences or tax losses can be utilised. Where the expectation is different from the original estimate, such differences will impact the recognition of deferred tax assets and taxation in the periods in which such estimate is changed.

5 REVENUE AND SEGMENT INFORMATION

The Group determines its operating segments based on the reports reviewed by the executive directors of the Company, the chief operating decision maker (the "CODM"), that are used to make strategic decisions. The Group's operating segments are classified as the geographic areas (i) the People's Republic of China (the "PRC"); and (ii) Hong Kong and overseas, which are based on the geographic areas of the operations carried out by the Group. No operating segments have been aggregated in arriving at the reporting segments of the Group.

The CODM assess the performance of the operating segments based on a measure of reportable segment profit/(loss). This measurement basis excludes unallocated other income, corporate expenses, other gains/(losses), net and finance costs.

Segment assets mainly exclude deferred tax assets and other assets that are managed on a central basis.

Segment liabilities mainly exclude current tax liabilities, loan from a related company and other liabilities that are managed on a central basis.

In respect of geographical segment reporting, sales are based on the country in which the customer is located, and total assets and capital expenditure are based on the country where the assets are located.

5 REVENUE AND SEGMENT INFORMATION (Continued)

(a) The following is an analysis of the Group's segment information provided to the executive directors for the reportable segments for the year ended 31 December 2020:

	The PRC RMB'000	Hong Kong and overseas RMB'000	Inter-segment elimination RMB'000	Total RMB'000
Revenue – Revenue recognised at a point in time	1,226,174	192,805	(44,195)	1,374,784
Reportable segment results	(151,602)	10,767		(140,835)
Unallocated other income Unallocated corporate expenses Unallocated other gains, net Unallocated finance costs			_	397 (15,804) 25,308 (712)
Loss before income tax Income tax credit			_	(131,646) 1,548
Loss for the year			_	(130,098)

(b) The following is an analysis of the Group's segment information provided to the executive directors for the reportable segments for the year ended 31 December 2019:

	The PRC RMB′000	Hong Kong and overseas RMB'000	Inter-segment elimination RMB'000	Total RMB'000
Revenue – Revenue recognised at a point in time	1,579,954	299,539	(169,452)	1,710,041
Reportable segment results	(58,817)	18,700		(40,117)
Unallocated other income Unallocated corporate expenses Unallocated other losses, net Unallocated finance costs				331 (24,001) (27,217) (385)
Loss before income tax Income tax credit			_	(91,389) 11,907
Loss for the year				(79,482)

5 REVENUE AND SEGMENT INFORMATION (Continued)

(c) The following is an analysis of the Group's assets and liabilities as at 31 December 2020 by reportable segment:

	The PRC RMB'000	Hong Kong and overseas RMB'000	Total RMB'000
Segment assets	727,983	58,944	786,927
Deferred tax assets Unallocated assets			24,401 53,830
Total assets per consolidated statement of financial position			865,158
Segment liabilities	286,868	48,983	335,851
Current tax liabilities Loan from a related company Unallocated liabilities			5,963 33,413 3,210
Total liabilities per consolidated statement of financial position			378,437

(d) The following is an analysis of the Group's assets and liabilities as at 31 December 2019 by reportable segment:

	The PRC RMB′000	Hong Kong and overseas RMB'000	Total RMB'000
Segment assets	1,054,259	69,386	1,123,645
Deferred tax assets Unallocated assets			24,838 36,375
Total assets per consolidated statement of financial position		;	1,184,858
Segment liabilities	453,405	74,892	528,297
Current tax liabilities Loan from a related company Unallocated liabilities			7,970 13,695 2,619
Total liabilities per consolidated statement of financial position		;	552,581

NOTES TO THE CONSOLIDATED FINANCIAL STATEMENTS For the Year Ended 31 December 2020

5 **REVENUE AND SEGMENT INFORMATION** (Continued)

(e) The following is an analysis of the Group's other segment information as at 31 December 2020 by reportable segment:

	The PRC RMB'000	Hong Kong and overseas RMB′000	Total RMB'000
Additions to non-current assets	71,814	15,651	87,465
Depreciation and amortisation	119,197	17,157	136,354
Impairment loss on financial assets	12	_	12
Impairment loss on right-of-use assets	23,423	_	23,423
Impairment loss on property, plant and equipment	17,545	-	17,545

(f) The following is an analysis of the Group's other segment information as at 31 December 2019 by reportable segment:

	The PRC RMB'000	Hong Kong and overseas RMB′000	Total RMB'000
Additions to non-current assets	180,207	6,181	186,388
Depreciation and amortisation	143,548	15,505	159,053
Impairment loss on financial assets	3,850	_	3,850
Impairment loss on right-of-use assets	3,203	_	3,203
Impairment loss on property, plant and equipment	1,984	_	1,984

5 REVENUE AND SEGMENT INFORMATION (Continued)

(g) The Group has recognised the following assets and liabilities related to contracts with customers:

	2020 RMB'000	2019 RMB'000
Current assets		
Right of return assets	2,246	3,271
Current contract liabilities	15.077	20.405
– Receipts in advance	15,077	30,495
– Customer loyalty programme	1,267	1,301
 Liability arising from expected sales return 	2,737	3,956
Total	19,081	35,752

Where a customer has a right to return a product within a given period, the Group recognises a liability arising from expected sales return of RMB2,737,000 (2019: RMB3,956,000) for the amount of consideration received for which the entity does not expect to be entitled. The Group also recognises a right to the returned goods of RMB2,246,000 (2019: RMB3,271,000) measured by reference to the former carrying amount of the goods. The costs to recover the products are not material because the customers usually return them in a saleable condition.

	Year ended 31 December	
	2020 RMB'000	2019 RMB'000
Revenue recognised that was included in the contract liabilities balance		
at the beginning of the year	35,752	16,212

For the Year Ended 31 December 2020

5 **REVENUE AND SEGMENT INFORMATION** (Continued)

(h) Sales and distribution channels

The Group has a diverse retail network and an extensive distribution network. The Group sells toy and related lifestyle products through (i) self-operated retail channels; and (ii) wholesale channels.

The following table sets forth a breakdown of revenue by the self-operated retail and wholesale channels for the years indicated:

	2020 RMB'000	2019 RMB'000
Self-operated retail channels		
– Retail stores	599,775	656,550
 Consignment counters 	367,699	474,918
– Online stores	98,956	91,167
Wholesale channels		
– Distributors	251,184	378,927
– Hypermarket and supermarket chains	21,454	25,324
– Online key accounts	35,716	83,155
	1,374,784	1,710,041

For the years ended 31 December 2020 and 2019, there was no transaction with a single external customer that amounted to 10% or more of the Group's revenue.

(i) The total of non-current assets other than financial assets and deferred tax assets, broken down by location of the assets, is shown in the following:

	2020	2019
	RMB'000	RMB'000
The PRC	127,048	219,952
Hong Kong and overseas	28,771	32,142
Total	155,819	252,094

6 OTHER INCOME

	2020 RMB'000	2019 RMB'000
Interest income	397	331
Government grants (Note)	11,481	10,035
Sundry income	2,724	4,198
	14,602	14,564

Note: Various government subsidies have been received from the local government authorities for subsidising the operating activities and acquisition of fixed assets. During the year ended 31 December 2020, subsidy income amounting to RMB11,481,000 (2019: RMB10,035,000) are recognised in profit or loss. Deferred government grant of RMB3,862,000 (2019: nil) was recognised in the consolidated statement of financial position since conditions of the grants were not yet fulfilled.

7 OTHER GAINS/(LOSSES), NET

	2020 RMB'000	2019 RMB'000
Net exchange gain/(loss)	24,947	(10,668)
Loss on disposal of property, plant and equipment	(9)	(231)
Fair value gain/(loss) on financial assets at FVTPL	362	(16,549)
Gain on lease modifications	3,489	-
Others	(705)	(638)
	28,084	(28,086)

For the Year Ended 31 December 2020

8 EXPENSES BY NATURE

Expenses included in cost of sales, impairment loss on financial assets, selling and distribution expenses, and general and administrative expenses are analysed as follows:

	2020 RMB′000	2019 RMB′000
Auditors' remuneration		
 Audit services 	2,339	2,245
– Non-audit services	157	58
Amortisation of intangible asset	516	511
Depreciation of property, plant and equipment	32,579	38,730
Depreciation of right-of-use assets	103,259	119,812
Cost of inventories	829,233	976,324
Rental expenses in respect of		
– variable leases payments	10,568	12,665
– short term leases	23,122	27,096
Rent concessions	(10,979)	-
Advertising and promotional expenses	51,539	34,822
Concessionaire fees	129,545	147,700
Employee benefit expenses (including directors' emoluments) (Note 10)	86,106	118,254
Outsourced personnel service fee	95,344	126,565
Provision for impairment loss on trade receivables	12	3,850
Other receivables written-off	2,932	-
Provision for impairment loss on inventories, net (included in cost of sales)	20,717	32,452
Impairment loss on property, plant and equipment (Note)	17,545	1,984
Impairment loss on right-of-use assets (Note)	23,423	3,203
Transportation costs	33,587	28,625
Building management fees	29,753	31,929
Retail shop expenses	28,241	35,592
Office expenses	4,634	6,118
Travel expenses	2,724	5,448
Insurance	1,282	1,098
Others	20,190	19,016
	1,538,368	1,774,097

Note: The Group determines each individual retail store as a separately identifiable cash-generating unit ("CGU") and monitors their financial performance. A provision for impairment of the Group's property, plant and equipment and right-of-use assets of RMB17,545,000 and RMB23,423,000 respectively for the year ended 31 December 2020 (2019: RMB1,984,000 and RMB3,203,000, respectively) was made based on impairment assessment carried out for the retail store assets which have an impairment indicator. Such impairment losses were recorded in selling and distribution expenses. The recoverable amounts are based on value-in-use calculations. These calculations used projected cash flows and key assumptions such as future revenue growth rate and gross margin percentage of individual CGUs based on the Group's annual budget covering an average of 2-year period. A discount rate of 10.78% (2019: 10.78%) applied to bring the future cash flows back to their present values.

NOTES TO THE CONSOLIDATED FINANCIAL STATEMENTS For the Year Ended 31 December 2020

9 FINANCE COSTS

	2020 RMB'000	2019 RMB'000
Interest expenses on loan from a related company	712	385
Interest expenses on lease liabilities	10,036	13,426
	10,748	13,811

10 EMPLOYEE BENEFIT EXPENSES (INCLUDING DIRECTORS' EMOLUMENTS)

	2020 RMB'000	2019 RMB'000
Salaries and allowance	72,466	87,541
Discretionary bonus	659	310
Share-based payment	2,091	9,870
Pension costs – defined contribution plans (Note)	10,890	20,533
	86,106	118,254

Note:

Employees of the Group's subsidiaries in Hong Kong participated in a mandatory provident fund scheme ("MPF Scheme") which is a defined contribution scheme. The assets of the MPF scheme are held separately from those of the Group under independently administered funds. Contributions to the schemes by the employees and employees are calculated as a percentage of employees' basic salaries. The Group has no further obligations for the actual payment of post-retirement benefits beyond the contributions.

Employees of the Group's subsidiaries in Mainland China are required to participate in defined contribution retirement schemes administered and operated by municipal governments. The Group's subsidiaries in Mainland China contribute funds to the retirement schemes to fund the retirement benefits of the employees which are calculated on certain percentages of the average employee salaries as agreed by the municipal governments. Such retirement benefit obligations payable to the retired employees. The Group has no further obligations for the actual payment of post-retirement benefits beyond the contributions.

Retirement benefit scheme costs amounting to RMB10,890,000 (2019: RMB20,533,000) were paid by the Group during the year. Forfeited contributions totalling RMB5,000 (2019: RMB626,000) were refunded and credited in the employee benefit expenses during the year.

Share-based payment comprise of expenses in relation to the Group's pre-IPO share option scheme and share awards as described in Note 30. During the year ended 31 December 2020, approximately RMB2,091,000 was credited to share option reserve (2019: RMB6,431,000 was credited to share option reserve and RMB3,439,000 was credited to capital reserve).

For the Year Ended 31 December 2020

10 EMPLOYEE BENEFIT EXPENSES (INCLUDING DIRECTORS' EMOLUMENTS) (Continued)

(i) Five highest paid individuals

The directors' emoluments presented in Note 11(a) include the emoluments of 2 (2019: 2) highest paid individuals in the Group. The emoluments of the remaining 3 (2019: 3) highest paid individuals during the year ended 31 December was:

	2020 RMB'000	2019 RMB'000
Salaries, bonus, other allowances	3,296	3,200
Share-based payment	265	694
Employer's contributions to retirement benefits scheme	157	284
	3,718	4,178

Emolument band	Number of individuals	
	2020	2019
Nil – HK\$1,000,000	-	-
HK\$1,000,001 – HK\$1,500,000	2	1
HK\$1,500,001 – HK\$2,000,000	1	2

(ii) No emoluments have been paid by the Group to the directors or the five highest paid individuals as an inducement to join or upon joining the Group, or as compensation for loss of office. None of the directors or the five highest paid individuals waived or agreed to waive any emoluments during the year (2019: Nil).

(iii) Senior management's emoluments by band

The senior management's emoluments fell within the following bands:

Emolument band	Number of	Number of individuals	
	2020	2019	
Nil – HK\$1,000,000	2	_	
HK\$1,000,001 – HK\$1,500,000	4	5	
HK\$1,500,001 – HK\$2,000,000	1	2	

11 BENEFITS AND INTERESTS OF DIRECTORS

(a) Directors' and chief executive's emoluments

Pursuant to section 383 of the Hong Kong Companies Ordinance (Cap. 622), Companies (Disclosure of Information about Benefit of Directors) Regulation (Cap. 622G) and the Listing Rules, the emoluments paid or payable to every director and the chief executive for the year are as follows:

	2020						
	Directors'	Cash em Salary and	oluments Employer's contribution to retirement	Discretionary	Total cash	Non-cash emoluments Share-based	Total (including non-cash
Name	fees RMB'000	allowances RMB'000	benefit scheme RMB'000	bonus RMB'000	emoluments RMB'000	payment RMB'000	emoluments) RMB'000
Executive directors							
Mr. Lee Ching Yiu*	89	_	_	_	89	307	396
Mr. Hung Shing Ming	89	4,269	213	-	4,571	-	4,571
Ms. Zhong Mei	89	1,555	60	133	1,837	307	2,144
Non-executive directors							
Mr. Du Ping	89	-	-	-	89	115	204
Ms. Duan Lanchun	89	-	-	-	89	-	89
Independent non-executive							
directors							
Mr. Cheng Yuk Wo	249	-	-	-	249	-	249
Mr. Huang Lester Garson	249	-	-	-	249	-	249
Dr. Lam Lee G.	249	-	-	-	249	-	249
	1,192	5,824	273	133	7,422	729	8,151

NOTES TO THE CONSOLIDATED FINANCIAL STATEMENTS For the Year Ended 31 December 2020

11 BENEFITS AND INTERESTS OF DIRECTORS (Continued)

(a) Directors' and chief executive's emoluments (Continued)

	2019						
Name	Directors' fees	Cash em Salary and allowances	Employer's contribution to retirement benefit scheme	Discretionary bonus	Total cash emoluments	Non-cash emoluments Share-based payment	Total (including non-cash emoluments)
	RMB'000	RMB'000	RMB'000	RMB'000	RMB'000	RMB'000	RMB'000
Executive directors							
Mr. Lee Ching Yiu*	88				88	819	907
Mr. Hung Shing Ming	88	4,226	211	-	4,525	3,439	907 7,964
Ms. Zhong Mei	88	4,220	114	-	4,525	819	2,686
Mis. Zhong Mei	00	1,005	114	-	1,007	019	2,000
Non-executive directors							
Mr. Du Ping	88	-	-	-	88	307	395
Ms. Duan Lanchun	88	-	-	-	88	-	88
Independent non-executive							
directors							
Mr. Cheng Yuk Wo	247	-	-	-	247	-	247
Mr. Huang Lester Garson	247	-	-	-	247	-	247
Dr. Lam Lee G.	247	-	-	-	247	-	247
	1,181	5,891	325	-	7,397	5,384	12,781

* Mr. Lee Ching Yiu was appointed as Chief Executive of the Group throughout the financial year ended 31 December 2020 and 2019.

Note: RMB729,000 (2019: RMB5,384,000) in the above Director's emoluments represent the Group's share-based payment to Directors, which are non-cash in nature.

(b) Directors' retirement benefits

During the year ended 31 December 2020, no retirement benefits were paid to or receivable by the directors in respect of their services as directors of the Company and its subsidiaries or other services in connection with the management of the affairs of the Company or its subsidiary undertaking through defined benefit pension plans (2019: Nil).

(c) Directors' termination benefits

During the year ended 31 December 2020, no payments or benefits in respect of termination of directors' services were paid or made, directly or indirectly, to the directors; nor are any payable (2019: Nil).

11 BENEFITS AND INTERESTS OF DIRECTORS (Continued)

(d) Consideration provided to third parties for making available directors' services

During the year ended 31 December 2020, no consideration was provided to or receivable by third parties for making available Directors' services (2019: Nil).

(e) Information about loans, quasi-loans and other dealings in favour of directors, controlled bodies corporate by and connected entities with such directors

During the year ended 31 December 2020, there are no loans, quasi-loans or other dealings in favour of the directors, their controlled body corporates and connected entities (2019: Nil).

(f) Directors' material interests in transactions, arrangements or contracts

No significant transactions, arrangements and contracts in relation to the Company's business to which the Company was a party and in which a director of the Company had a material interest, whether directly or indirectly, subsisted at the end of the year or at any time during the year (2019: Nil).

12 INCOME TAX CREDIT

The amount of income tax (credited)/charged to the consolidated statement of profit or loss and other comprehensive income represents:

	2020 RMB'000	2019 RMB'000
Current income tax		
– Hong Kong profits tax	888	975
 – PRC corporate income tax 	486	2,000
	1,374	2,975
Under/(over)-provision in prior years		
– Hong Kong profits tax	235	(36)
- PRC corporate income tax	(3,496)	(776)
	(3,261)	(812)
Deferred tax (Note 20)	339	(14,070)
	(1,548)	(11,907)

The Group is subject to income tax on an entity basis on profits arising in or derived from the jurisdictions in which members of the Group are domiciled and operated.

For the Year Ended 31 December 2020

12 INCOME TAX CREDIT (Continued)

PRC corporate income tax is provided on the profits of the Group's subsidiaries in the PRC at 25% (2019: 25%). The applicable rate of Hong Kong profits tax is 16.5% (2019: 16.5%).

The taxation on the Group's loss before income tax differs from the theoretical amount that would arise using the applicable tax rate as follows:

	2020 RMB'000	2019 RMB′000
Loss before income tax	(131,646)	(91,389)
Tax calculated at tax rate of 25%	(32,911)	(22,847)
Income not subject to tax	(558)	(137)
Expenses not deductible for tax purposes	12,760	1,999
Over-provision in prior years	(3,261)	(812)
Tax losses for which no deferred income tax asset was recognised	24,687	8,506
Deductible temporary differences not recognised	-	33
Utilisation of previously unrecognised tax losses	(1,848)	(438)
Effect of different tax rates of subsidiaries operating in other jurisdictions	(417)	1,789
Income tax credit	(1,548)	(11,907)

13 LOSSES PER SHARE

Basic

Basic losses per share is calculated by dividing the loss attributable to owners of the Company by the weighted average number of ordinary shares in issue during the year.

	2020	2019
Loss attributable to owners of the Company (RMB'000)	(127,094)	(82,208)
Weighted average number of ordinary shares in issue ('000)	800,000	800,000
Basic losses per share (RMB cents)	(15.89)	(10.28)

Diluted

For the years ended 31 December 2020 and 2019, diluted losses per share equals basic losses per share as exercise of the outstanding share options would have an anti-dilutive effect which results in a reduction in loss per share for the years ended 31 December 2020 and 31 December 2019.

14 DIVIDENDS

No dividend was proposed by the directors of the Company during 2020 and 2019, nor has any dividend been proposed since the end of the reporting period.

15 PROPERTY, PLANT AND EQUIPMENT

	Leasehold improvements RMB'000	Furniture and equipment RMB'000	Motor vehicles RMB'000	Total RMB'000
At 1 January 2010				
At 1 January 2019 Cost	141,434	24,796	365	166,595
Accumulated depreciation	(93,209)	(17,019)	(361)	(110,589)
	(93,209)	(17,019)	(301)	(110,309)
Net book amount	48,225	7,777	4	56,006
Year ended 31 December 2019				
Opening net book amount	48,225	7,777	4	56,006
Exchange differences	177	47	_	224
Additions	40,063	3,029	_	43,092
Disposals	-	(231)	_	(231)
Depreciation (Note)	(35,351)	(3,375)	(4)	(38,730)
Impairment loss	(1,984)	_	-	(1,984)
Closing net book amount	51,130	7,247	_	58,377
At 31 December 2019				
Cost	143,389	27,553	365	171,307
Accumulated depreciation	(90,275)	(20,306)	(365)	(110,946)
Accumulated impairment	(1,984)	_	_	(1,984)
Net book amount	51,130	7,247	_	58,377

15 PROPERTY, PLANT AND EQUIPMENT (Continued)

	Leasehold improvements RMB'000	Furniture and equipment RMB′000	Motor vehicles RMB'000	Total RMB'000
Year ended 31 December 2020				
Opening net book amount	51,130	7,247	_	58,377
Exchange differences	(368)	(131)	_	(499)
Additions	27,571	3,583	_	31,154
Disposals		(9)	_	(9)
Depreciation (Note)	(29,530)	(3,049)	-	(32,579)
Impairment loss	(17,545)		-	(17,545)
Closing net book amount	31,258	7,641	_	38,899
At 31 December 2020				
Cost	169,889	30,857	365	201,111
Accumulated depreciation	(119,102)	(23,216)	(365)	(142,683)
Accumulated impairment loss	(19,529)			(19,529)
Net book amount	31,258	7,641	-	38,899

Note: Depreciation of property, plant and equipment is included in selling and distribution expenses and general and administrative expenses amounting to RMB30,282,000 (2019: RMB31,354,000) and RMB2,297,000 (2019: RMB7,376,000), respectively, for the year.

16 SUBSIDIARIES

The following is a list of the principal subsidiaries of the Group at 31 December 2020 which, in the opinion of the directors, principally affect the results or form a substantial portion of the net assets of the Group:

Name of entity	Place of incorporation and kind of legal entity	Particulars of issued and fully paid share capital/ registered capital	Principal activities	Ownership interest held by the Group
ANB (HK) Limited	Hong Kong, limited liability company	HK\$1,000	Investment in trademarks	100% (2019: 100%)
Au Nain Bleu Paris	France, limited liability company	EUR10,000	Retailing of toys	90% (2019: 90%)
Kidsland Distribution Limited	Hong Kong, limited liability company	HK\$1,000	Trading and sale of toys and related lifestyle products	100% (2019: 100%)
Kidsland HK Limited	Hong Kong, limited liability company	HK\$1,000	Trading and sale of toys and related lifestyle products	100% (2019: 100%)
Kidsland Holdings Limited	British Virgin Islands, limited liability company	US\$1	Investment holding	100% (2019: 100%)
Kidsland LCS Limited	Hong Kong, limited liability company	HK\$8,000,000	Retailing of toys and related lifestyle products	100% (2019: 100%)
Prince Asia Limited	Hong Kong, limited liability company	HK\$1	Investment holding	58% (2019: 58%)
Silverkids Inc. ("Silverkids")	British Virgin Islands, limited liability company	US\$100	Investment holding	58% (2019: 58%)
Kidsland (Macau) Limited	Macau, limited liability company	MOP\$25,000	Retailing of toys	100% (2019: nil)
北京匯智樂思商貿有限公司	The PRC, limited liability company	HK\$3,800,000	Investment holding	100% (2019: 100%)
廣州智樂商業有限公司	The PRC, limited liability company	RMB500,000	Trading and sale of toys and related lifestyle products	100% (2019: 100%)
北京孩思樂商業有限公司	The PRC, limited liability company	RMB3,000,000	Trading and sale of toys and related lifestyle products	100% (2019: 100%)

NOTES TO THE CONSOLIDATED FINANCIAL STATEMENTS

For the Year Ended 31 December 2020

16 SUBSIDIARIES (Continued)

Name of entity	Place of incorporation and kind of legal entity	Particulars of issued and fully paid share capital/ registered capital	Principal activities	Ownership interest held by the Group
北京凱奇樂商業有限公司	The PRC, limited liability company	RMB2,000,000	Trading and sale of toys and related lifestyle products	100% (2019: 100%)
廣州孩思樂商貿有限公司	孩思樂商貿有限公司 The PRC, limited liability RMB500,000 Trading and sale of toys company and related lifestyle products		and related lifestyle	100% (2019: 100%)
上海孩思樂商貿有限公司	The PRC, limited liability company	RMB500,000	Trading and sale of toys and related lifestyle products	100% (2019: 100%)
成都孩思樂商貿有限公司	The PRC, limited liability company	RMB500,000	Trading and sale of toys and related lifestyle products	100% (2019: 100%)
深圳孩思樂商貿有限公司	The PRC, limited liability company	RMB500,000	Trading and sale of toys and related lifestyle products	100% (2019: 100%)
銀樂寶(天津)商貿有限公司	The PRC, limited liability company	HK\$17,000,000	Trading and sale of toys	58% (2019: 58%)
凱知樂貿易(天津)有限公司	The PRC, limited liability company	RMB100,000,000	Trading and sale of toys and related lifestyle products	100% (2019: 100%)

17 NON-CONTROLLING INTERESTS

The table below shows the financial information of Silverkids, a material non-wholly owned subsidiary of the Company, and its subsidiaries:

	As at 31 December		
	2020 20		
	RMB'000	RMB'000	
Current assets	23,973	99,464	
Current liabilities	(3,832)	(73,172)	
Current net assets	20,141	26,292	
Non-current assets	1	1	
Non-current liabilities	-	-	
Non-current net assets	1	1	
Net assets	20,142	26,293	
Accumulated non-controlling interests	8,460	11,043	

	Year ended 31 December		
	2020	2019	
	RMB'000	RMB'000	
Revenue	67,203	213,053	
	07,203	215,055	
(Loss)/profit for the year	(7,041)	6,512	
Other comprehensive income/(loss) for the year	891	(333)	
Total comprehensive (loss)/income	(6,150)	6,179	
(Loss)/profit allocated to non-controlling interests	(2,957)	2,735	
Cash flows from operating activities	244	(615)	
Cash flows from investing activities	27	16	
Cash flows from financing activities	(8)	-	
The Contract of the second sec			
Net increase/(decrease) in cash and cash equivalents	263	(599)	

NOTES TO THE CONSOLIDATED FINANCIAL STATEMENTS For the Year Ended 31 December 2020

18 INTANGIBLE ASSET

	Trademark RMB'000
Year ended 31 December 2019	10.174
Opening net book amount Amortisation charge (<i>Note</i>)	10,174 (511)
Exchange differences	219
	215
Closing net book amount	9,882
At 31 December 2019	
Cost	10,402
Accumulated amortisation	(520)
Not be a barran and	0.000
Net book amount	9,882
Year ended 31 December 2020	
Opening net book amount	9,882
Amortisation charge (<i>Note</i>)	(516)
Exchange differences	(571)
·	
Closing net book amount	8,795
At 31 December 2020	
Cost	9,773
Accumulated amortisation	(978)
Net book amount	8,795

Note: Amortisation of RMB516,000 (2019: RMB511,000) for the year ended 31 December 2020 has been charged to 'selling and distribution expenses' in the consolidated statement of profit or loss and other comprehensive income.

19 FINANCIAL ASSET AT FAIR VALUE THROUGH PROFIT OR LOSS

	2020 RMB'000	2019 RMB'000
Unlisted equity securities, at fair value (<i>Note</i>)	_	_
At beginning of year	-	16,468
Addition	-	-
Fair value loss	-	(16,549)
Exchange differences	-	81
At end of year	-	-

Note: The amount represented an investment in 1.5% interest in equity of an unlisted company incorporated in the PRC. In December 2018, instead of the original plan of holding the investment for capital appreciation and dividend, the management has changed the intention to sell it for cash to invest in other projects. The fair value for these equity securities decreased to zero during the year ended 31 December 2019 as management consider the likelihood of recovering the amount is remote.

20 DEFERRED INCOME TAX

Deferred income tax assets and liabilities are offset when there is a legally enforceable right to set off the tax assets against the tax liabilities and when the deferred income taxes relate to the same tax authority. The following amounts, determined after appropriate offsetting, are shown in the consolidated balance sheet:

	2020 RMB'000	2019 RMB'000
Deferred tax assets	24,401	24,838

Deferred income taxation is calculated in full on temporary differences under the liability method using the tax rates enacted or substantively enacted by the balance sheet date.

	2020 RMB'000	2019 RMB'000
At beginning of year	24,838	8,743
Recognised on adoption of HKFRS 16	-	2,002
(Charged)/credited to consolidated statement of profit or loss (Note 12)	(339)	14,070
Exchange realignment	(98)	23
At end of year	24,401	24,838

NOTES TO THE CONSOLIDATED FINANCIAL STATEMENTS

For the Year Ended 31 December 2020

20 DEFERRED INCOME TAX (Continued)

The movement on deferred income tax assets and liabilities are as follows:

											Deferred tax	
					Deferred	tax assets					liabilities	
	Decelerated tax depreciation RMB'000	Impairment of leasehold improvement RMB′000	Unrealised profit on inventories RMB'000	Provision for expected credit loss RMB'000	Allowance for inventories RMB'000	Provision for customer loyalty programme RMB'000	Provision for liability arising from expected sales return RMB'000	Lease liabilities RMB'000	Intangible asset RMB'000	Sub-total RMB'000	Right-of-use assets RMB'000	Total RMB'000
Balance at												
1 January 2019 Recognised on adoption	401	-	3,305	1,623	3,088	293	33	-	-	8,743	-	8,743
of HKFRS 16 Credited/(charged) to	-	-	-	-	-	-	-	41,100	-	41,100	(39,098)	2,002
profit or loss	498	496	2,666	952	8,112	32	138	5,872	84	18,850	(4,780)	14,070
Exchange realignment	15	-	-	-	-	-	-	54	2	71	(48)	23
Balance at 31 December 2019	914	496	5,971	2,575	11,200	325	171	47,026	86	68,764	(43,926)	24,838
Balance at 1 January 2020 Credited/(charged) to	914	496	5,971	2,575	11,200	325	171	47,026	86	68,764	(43,926)	24,838
profit or loss Exchange realignment	553 (83)	-	(862)	-	-	(8)	(48)	32 (134)	- (6)	(333) (223)	(6) 125	(339) (98)
Balance at												
31 December 2020	1,384	496	5,109	2,575	11,200	317	123	46,924	80	68,208	(43,807)	24,401

Deferred taxation has not been provided for in the consolidated financial statements in respect of temporary differences attributable to accumulated profits of the PRC subsidiaries amounting to RMB33,474,000 (2019: RMB167,309,000) as the Group is able to control the timing of the reversal of the temporary differences and it is probable that the temporary differences will not be reversed in the foreseeable future.

At 31 December 2020, the Group had unused tax losses of RMB205,987,000 (2019: RMB112,119,000) available to offset against future profits. No deferred tax assets have been recognised in respect of such losses due to the unpredictability of future profit streams. The unrecognised tax losses will expire in the following years.

	2020 RMB'000	
2020		- 3,033
2021	2,11	2,119
2022	3,660	3,660
2023	69,22	69,285
2024	32,23	34,022
2025	98,74	
and the second se		
	205,98	112,119

21 INVENTORIES

	2020 RMB'000	2019 RMB'000
Merchandise	485,381	621,174
Less: Provision for impairment	(65,516)	(44,799)
	419,865	576,375

Inventories recognised as an expense during the year ended 31 December 2020 amounted to RMB829,233,000 (2019: RMB976,324,000). These were included in cost of sales.

Write-downs of inventories to net realisable value amounted to RMB20,717,000 (2019: RMB32,452,000). These were recognised as an expense during the year ended 31 December 2020 and included in 'cost of sales' in the consolidated statement of profit or loss and other comprehensive income.

22 LEASES

This note provides information for leases where the Group is a lessee.

(i) Amounts recognised in the consolidated statement of financial position

	2020 RMB'000	2019 RMB'000
Right-of-use assets		
– Leased premises	134,751	187,038
Less: Impairment provision	(26,626)	(3,203)
	108,125	183,835

Additions to right-of-use assets amounted to RMB56,311,000 (2019: RMB143,296,000).

	2020 RMB'000	2019 RMB′000
Lease liabilities		
Current	70,056	101,458
Non-current	58,920	91,189
Ellimit and Electron and an	128,976	192,647

For the Year Ended 31 December 2020

22 LEASES (Continued)

(ii) Amounts recognised in the consolidated statement of profit or loss

The consolidated statement of profit or loss shows the following amounts relating to leases:

	2020 RMB'000	2019 RMB′000
Depreciation of right-of-use assets (included in selling and		
distribution expenses and general and administrative expenses)	103,259	119,812
Impairment loss on right-of-use assets	23,423	3,203
Interest expense (included in finance costs) Expense relating to short-term leases (included in selling and	10,036	13,426
distribution expenses and general and administrative expenses) Expense relating to variable lease payments not included in	23,122	27,096
lease liabilities (included in selling and distribution expenses)	10,568	12,665
Gain on lease modifications	(3,489)	_
Rent concessions	(10,979)	_

The total cash outflow for leases in 2020 was RMB142,954,000 (2019: RMB166,824,000).

(iii) The Group's leasing activities and how these are accounted for

The Group leases various offices, warehouses and retail stores. Rental contracts are typically made for fixed periods of 6 months to 3 years, but may have extension options as described in (v) below.

Lease terms are negotiated on an individual basis and contain a wide range of different terms and conditions. The lease agreements do not impose any covenants other than the security interests in the leased assets that are held by the lessor. Leased assets may not be used as security for borrowing purposes.

(iv) Variable lease payments

Some property leases contain variable payment terms that are linked to sales generated from a store. For individual stores, up to 100% of lease payments are on the basis of variable payment terms with percentages ranging from 5% to 20% of sales. Variable payment terms are used for a variety of reasons, including minimising the fixed costs base for newly established stores. Variable lease payments that depend on sales (excluding the portion of minimum lease payment) are recognised in profit or loss in the period in which the condition that triggers those payments occurs.

(v) Extension and termination options

Extension and termination options are included in a number of property leases across the Group. These are used to maximise operational flexibility in terms of managing the assets used in the Group's operations. The majority of extension and termination options held are exercisable only by the Group and not by the respective lessor.

23 TRADE RECEIVABLES, OTHER RECEIVABLES, AND DEPOSITS AND PREPAYMENTS

	2020 RMB′000	2019 RMB'000
		4 4 4 4 9 9
Trade receivables from contracts with customers	104,545	144,488
Provision for impairment	(10,310)	(10,298)
		10,100
	94,235	134,190
Other receivables, deposits and prepayments		
- Rental deposits	44,912	56,135
- Other deposits	18,215	10,794
 Prepayments for purchase of merchandise stock for resale and expenses 	16,900	25,184
 Rebate receivables from suppliers 	7,023	20,865
 Promotion income receivable from brand owners 	7,145	9,868
– Other taxes recoverable	15,451	25,813
– Others	5,116	9,056
	114,762	157,715
	208,997	291,905
Presented as non-current assets	24,820	24,734
Presented as current assets	184,177	267,171
	208,997	291,905

The Group's retail revenue through self-operated retail stores in the PRC are transacted either by cash, credit cards, Alipay or WeChat Pay in which the settlement period is normally within 2 days from transaction date. The Group's internet sales are transacted through electronic payment platforms which are settled immediately. The Group's concessionaire revenue through department stores are generally collected by the department stores from the ultimate customers and then pay the balance after deducting the concessionaire fee to the Group. The credit period granted to department stores ranges from 30 days to 180 days.

The Group requires most of its distributors to pay in advance, while offers credit terms of 15 days to 90 days to hypermarket and supermarket chains.

The carrying amounts of trade and other receivables and deposits approximate their fair values. There is no concentration of credit risk with respect to trade receivables as the Group has a large number of customers.

23 TRADE RECEIVABLES, OTHER RECEIVABLES, AND DEPOSITS AND PREPAYMENTS (Continued)

The ageing analysis of the trade receivables as at the end of the reporting period, based on invoice date is as follows:

	2020 RMB'000	2019 RMB′000
Within 30 days	64,532	108,098
31 to 60 days	14,868	8,373
61 to 90 days	7,089	3,108
91 to 180 days	5,295	12,250
Over 180 days	12,761	12,659
	104,545	144,488
Less: Loss allowance	(10,310)	(10,298)
	94,235	134,190

The Group applies the HKFRS 9 simplified approach to measuring expected credit losses which uses a lifetime expected loss allowance for all trade receivables, please refer to Note 3.1(b) provides for details about the calculation of the allowance.

Movements in loss allowances for trade receivables are as follows:

	2020 RMB'000	2019 RMB′000
At beginning of year	10,298	6,493
Increase in loss allowance recognised in profit or loss during the year	12	3,850
Written-off of trade receivables	-	(45)
At end of year	10,310	10,298

24 BANK BALANCES AND CASH AND RESTRICTED CASH

	2020 RMB'000	2019 RMB'000
Restricted cash	5,440	5,500
Bank balances and cash on hand	48,334	30,685
Total bank balances and cash and restricted cash	53,774	36,185

24 BANK BALANCES AND CASH AND RESTRICTED CASH (Continued)

The bank balances and cash and restricted cash are denominated in the following currencies:

	2020 RMB'000	2019 RMB'000
HK\$	12,591	14,704
RMB	39,392	12,913
US\$	1,589	8,215
Other currencies	202	353
	53,774	36,185

Notes:

- (a) The Group's bank balances denominated in RMB are deposited with banks in the PRC. The conversion of these RMB denominated balances into foreign currencies and the remittance of funds out of the PRC is subject to the rules and regulations of foreign exchange control promulgated by the PRC government.
- (b) The carrying amounts of bank balances and cash and restricted cash approximate to their fair values.
- (c) The restricted cash are mainly restricted for the bank guarantee of trade finances.

25 TRADE PAYABLES, OTHER PAYABLES AND ACCRUALS AND CONTRACT LIABILITIES

	2020 RMB'000	2019 RMB'000
	93,390	214,444
S		
es (Note (b))	6,002	3,504
	20,041	23,966
	8,041	11,943
ervice fee payable	7,880	3,351
benefit costs	13,030	12,426
ent costs (Note (c))	14,161	17,344
ant	3,862	-
	18,894	10,405
	5,703	5,134
	97,614	88,073
nent costs presented as non-current liability	(5,222)	(6,687
Contraction and the second sec		
s presented as current liabilities	92,392	81,386
s presented as current liabilities	92,392	

25 TRADE PAYABLES, OTHER PAYABLES AND ACCRUALS AND CONTRACT LIABILITIES (Continued)

	2020 RMB'000	2019 RMB'000
Contract liabilities		
– Receipts in advance	15,077	30,495
– Customer loyalty programme	1,267	1,301
 Liability arising from expected sales return 	2,737	3,956
	19,081	35,752

Notes:

(a) The credit periods granted by suppliers are generally ranged from 60 to 90 days. The ageing analysis of the trade payables at the end of reporting period, based on invoice date is as follows:

	2020 RMB'000	2019 RMB'000
Within 30 days	76,650	125,747
31 to 60 days	9,032	54,997
61 to 90 days	2,810	13,933
Over 90 days	4,898	19,767
	93,390	214,444

The carrying amounts of trade payables approximate their fair values and are denominated in the following currencies:

	2020 RMB′000	2019 RMB'000
RMB	75,466	172,485
US\$	8,593	16,353
EUR	758	772
HK\$	8,573	24,834
	93,390	214,444

(b) Details of the amount due to related companies are set out below:

		2020	
Amount due to related companies	Nature of balance	RMB'000	RMB'000
Land Smart Development Limited (Note (i))	Non-trade	4,405	2,96
Lovable Products Trading Limited (Note (i))	Non-trade	1,042	39
Politor Limited (Note (i))	Non-trade	555	14
	1 1 1 2 2 1 1 1	1993-12	
		6,002	3,50

Note:

- (i) The related companies are controlled by Mr. Lee Ching Yiu, chairman of the Group. The amounts are unsecured, interest-free and repayable on demand.
- (c) Provision for reinstatement cost represents the present value of the estimated cost for the restoration work of the Group's leased premises agreed to be carried out upon the expiry of the relevant leases.

26 LOAN FROM A RELATED COMPANY

The loan from a related company with a principal amount of US\$5,090,000 (2019: US\$1,960,000) was interest bearing at 1.3% above one-month LIBOR per annum, unsecured and repayable in one year. As at 31 December 2020, the carrying amount of the loan approximates to its fair value (2019: the carrying amount of the loan approximates to its fair value).

27 CASH FLOW INFORMATION

(a) Net cash generated from operations

	Year ended 31 December 2020	Year ended 31 December 2019
	RMB'000	RMB'000
Cash flow from an artifician		
Cash flow from operating activities Loss before income tax	(121 646)	(01.290)
	(131,646)	(91,389)
Adjustments for:	(15 (01)	
Net unrealised exchange (gain)/loss	(15,621)	20,507
Depreciation of property, plant and equipment	32,579	38,730
Depreciation of right-of-use assets	103,259	119,812
Amortisation of intangible asset	516	511
Loss on disposal of property, plant and equipment	9	231
Other receivables written-off	2,932	-
Provision for impairment loss on inventories, net	20,717	32,452
Impairment loss on property, plant and equipment	17,545	1,984
Impairment loss on right-of-use assets	23,423	3,203
Provision for impairment loss on trade receivables	12	3,850
Fair value (gain)/loss on financial asset at FVTPL	(362)	16,549
Share-based payment expenses	2,091	9,870
Interest income	(397)	(331)
Interest expenses	10,748	13,811
Gain on lease modifications	(3,489)	-
Rent concessions	(10,979)	_
	51,337	169,790
Changes in working capital:		
– Inventories	135,793	(70,739)
– Trade receivables	39,943	11,581
- Other receivables, deposits and prepayments	30,877	(24,732)
- Right of return assets	1,025	(2,662)
– Trade payables	(121,054)	(18,821)
- Other payables and accruals	7,915	11,462
- Contract liabilities	(16,671)	19,540
Net cash generated from operations	129,165	95,419

NOTES TO THE CONSOLIDATED FINANCIAL STATEMENTS For the Year Ended 31 December 2020

27 CASH FLOW INFORMATION (Continued)

(b) Reconciliation of disposal of property, plant and equipment

	2020 RMB'000	2019 RMB′000
Disposal of property, plant and equipment	(9)	(231)
Proceeds from disposal of property, plant and equipment	-	_
Loss on disposal of property, plant and equipment	(9)	(231)

(c) Net debt reconciliation

This section sets out an analysis of net debt and the movements in net debt for each of the periods presented.

	Asset from activ		Liabilitie financing		
	Bank balances and cash	Restricted cash	Loan from a related company	Lease liabilities	Total
	RMB'000	RMB'000	RMB'000	RMB'000	RMB'000
Net debt as at 1 January 2019 Recognised on adoption of HKFRS 16	112,246	-	-	_ (164,399)	112,246 (164,399)
Cash flows	(68,305)	5,500	(13,461)	127,063	50,797
Non-cash changes – Additions to lease liabilities	_	-	-	(141,566)	(141,566)
 Unwinding interests Foreign exchange adjustments 	– (13,256)	-	(234)	(13,426) (319)	(13,426) (13,809)
Net debt as at 31 December 2019 and					
1 January 2020	30,685	5,500	(13,695)	(192,647)	(170,157)
Cash flows	18,442	(60)	(19,718)	108,830	107,494
Non-cash changes					
- Additions to lease liabilities	_	-	-	(55,397)	(55,397)
- Unwinding interests	-	-	-	(10,036)	(10,036)
 Lease modification 	-	-	-	8,476	8,476
– Rent concessions	-	-	-	10,979	10,979
Foreign exchange adjustments	(793)	-	_	819	26
Net debt as at 31 December 2020	48,334	5,440	(33,413)	(128,976)	(108,615)

28 SHARE CAPITAL

	202 Number of	0	2019 Number of	9
	ordinary shares	Share capital RMB′000	ordinary shares	Share capital RMB'000
Ordinary shares of HK\$0.01				
Authorised:				
At the beginning of year and at the end of year	50,000,000,000	433,188	50,000,000,000	433,188
Issued and fully paid:				
At the beginning of year and				
at the end of year	800,000,000	6,931	800,000,000	6,931

29 RESERVES

The merger reserve represents the difference between the total equity of Kidsland Holdings Limited ("Kidsland Holdings") and Silverkids attributable to Lovable International Holdings Limited ("Lovable International Holdings") and the aggregate share capital of Kidsland Holdings and Silverkids transferred to the Company pursuant to the reorganisation on 29 May 2017 by issue of new shares of the Company to Lovable International Holdings.

As stipulated by the relevant laws in the PRC, the PRC subsidiaries are required to maintain a statutory reserve fund. The minimum transfer to statutory reserve is 10% of profit after tax of the PRC subsidiaries according to the PRC subsidiaries' statutory financial statements. No appropriation is required if the balance of the statutory reserve has reached 50% of the registered capital of the relevant PRC subsidiaries. The statutory reserve can be used to make up losses or for conversion into capital.

Capital reserve represents the waiver of amounts due to (i) a shareholder (Lovable International Holdings), (ii) related companies (Lovable Products (Hong Kong) Limited, Lovable Products Trading Limited and Land Smart Development Limited) and (iii) controlling party (Mr. Lee Ching Yiu) of HK\$205,725,000 during the year ended 31 December 2017 which is accounted for as deemed contribution from a shareholder.

On 27 December 2018 (the "Grant Date"), Mr. Hung Shing Ming ("Mr. Hung"), an executive director of the Company, has acquired 12,000,000 shares from Mr. Lee Ching Yiu at total consideration of HK\$1 and has a right to acquire additional 12,000,000 shares from Mr. Lee Ching Yiu on 27 December 2019 at total consideration of HK\$1 subject to fulfilment of service condition (Note 30(c)), which is accounted for as deemed contribution from Mr. Lee Ching Yiu from his contribution with shares held by the Company's ultimate holding company (Asian Glory Holdings Limited) which is wholly owned by Mr. Lee Ching Yiu to the Group and accumulated in capital reserve.

NOTES TO THE CONSOLIDATED FINANCIAL STATEMENTS For the Year Ended 31 December 2020

30 SHARE OPTIONS SCHEMES

(a) The Pre-IPO Share Option Scheme

On 20 October 2017, a share option scheme was adopted by the shareholders of the Company (the "Pre-IPO Share Option Scheme"). The Pre-IPO Share Option Scheme is a share incentive scheme and is established to recognise and acknowledge the contributions that the eligible participants under the scheme have or may have made to the Group.

The eligible participants include any full-time, key employees, consultants or directors of the Company or any of its subsidiaries who, in the opinion of the directors of the Company, have contributed to the Company and/or any of its subsidiaries.

On the same date, the Company authorised to grant to 78 eligible participants to subscribe for an aggregate of 47,500,000 shares under the Pre-IPO Share Option Scheme.

The exercise price of a share in respect of any particular share option offered under the Pre-IPO Share Option Scheme shall be HK\$0.8.

The share options granted to each grantee under the Pre-IPO Share Option Scheme shall be vested in three tranches representing 40%, 30% and 30% of the total number of options granted, respectively, commencing on 25 October 2018, the first anniversary of the grant date and on each of the second and third anniversary of the grant date. No consideration is payable on the grant of an option. The grantees to whom a share option has been granted under the Pre-IPO Share Option Scheme will be entitled to exercise the share option any time after the share option has been vested but in any event on or before the expiry of ten years from the grant date.

30 SHARE OPTIONS SCHEMES (Continued)

(a) The Pre-IPO Share Option Scheme (Continued)

The following tables disclose details of movements of share options granted during the year under the Pre-IPO Share Option Scheme:

Options	Vesting period	As 1 January 2019	Lapsed during the year	Forfeited during the year	Outstanding at 31 December 2019	Lapsed during the year	Forfeited during the year	Outstanding at 31 December 2020
Directors								
Tranche 1	25 October 2017 to							
	24 October 2018	3,800,000	_	-	3,800,000	-	-	3,800,000
Tranche 2	25 October 2017 to							
	24 October 2019	2,850,000	-	-	2,850,000	-	-	2,850,000
Tranche 3	25 October 2017 to							
	24 October 2020	2,850,000	-	-	2,850,000	-	-	2,850,000
		9,500,000			9,500,000			9,500,000
Employees								
Tranche 1	25 October 2017 to							
	24 October 2018	12,680,000	(1,200,000)	_	11,480,000	(1,520,000)	_	9,960,000
Tranche 2	25 October 2017 to		.,,,,		, ,	., , , ,		· · ·
	24 October 2019	9,510,000	(150,000)	(750,000)	8,610,000	(1,140,000)	-	7,470,000
Tranche 3	25 October 2017 to							
	24 October 2020	9,510,000	-	(900,000)	8,610,000	(390,000)	(750,000)	7,470,000
		31,700,000	(1,350,000)	(1,650,000)	28,700,000	(3,050,000)	(750,000)	24,900,000
		41,200,000	(1,350,000)	(1,650,000)	38,200,000	(3,050,000)	(750,000)	34,400,000

The Group recognised a total expense of RMB2,091,000 during 2020 (2019: RMB6,431,000) in relation to the Pre-IPO share options granted by the Company.

NOTES TO THE CONSOLIDATED FINANCIAL STATEMENTS For the Year Ended 31 December 2020

30 SHARE OPTIONS SCHEMES (Continued)

(b) The Post-IPO Share Option Scheme

On 20 October 2017, a share option scheme was adopted by the shareholders of the Company (the "Post-IPO Share Option Scheme").

The Post-IPO Share Option Scheme is a share incentive scheme and is established to recognise and acknowledge the contributions that the eligible participants under the scheme have or may have made to the Group. The eligible participants include any full-time or part-time employees, executives or officers of the Company or any of its subsidiaries, any directors (including independent non-executive directors) of the Company or any of its subsidiaries, advisors, consultants, suppliers, customers, distributors and such other persons who in the opinion of the directors of the Company will contribute or have contributed to the Company or any of its subsidiaries.

The options granted pursuant to the Post-IPO Share Option Scheme will expire no later than 10 years from the date of grant of the option. As at 31 December 2020, the Post-IPO Share Option Scheme had a remaining life of more than 6 years.

For any options granted to directors, chief executives or substantial shareholders of the Company, or any of their respective associate, options to be granted to any of these persons shall be approved by the independent non-executive directors (excluding any independent non-executive director who is the proposed grantee of options). Where any option granted to a substantial shareholder or an independent non-executive director, or any of their respective associates, would result in the shares issued or to be issued upon exercise of all options already granted and to be granted to such person in the 12-month period, (i) representing in aggregate over 0.1% of the shares in issue on the date of such grant; and (ii) having an aggregate value, based on the closing price of the shares, in excess of HK\$5 million, such grant of options shall be subject to prior approval by resolutions of the shareholders (voting by way of poll) at which all connected persons of the Company shall abstain from voting in favour.

The number of shares issued and to be issued in respect of options granted and may be granted to any individual in any 12-month period is not permitted to exceed 1% of the total shares of the Company in issue, without prior approval from the shareholders of the Company and with such participants and his associates abstaining from voting.

The amount payable on acceptance of an option is HK\$1.00, which will be payable on or before a prescribed acceptance date. In relation to any options granted under the Post-IPO Share Option Scheme, the exercise price is determined by the directors, and will not be less than the higher of (i) the closing price of the Company's shares on the date of grant; (ii) the average closing price of the shares for the five business days immediately preceding the date of grant; and (iii) the nominal value of a share.

The Post-IPO Share Option Scheme does not contain any minimum period for which an option must be held before it can be exercised. However, at the time of granting of the options, the directors of the Company may specify any such minimum period.

Unless otherwise terminated by the directors of the Company or the shareholders in general meeting in accordance with the terms of the Post-IPO Share Option Scheme, the Post-IPO Share Option Scheme shall be valid and effective for a period of 10 years from the date of its adoption which was 20 October 2017, after which no further options will be granted or offered but the provisions of the Post-IPO Share Option Scheme shall remain in full force and effect to the extent necessary to give effect to the exercise of any subsisting options granted prior to the expiry of the 10-year period or otherwise as may be require.

30 SHARE OPTIONS SCHEMES (Continued)

(b) The Post-IPO Share Option Scheme (Continued)

The total number of the shares which may be allotted and issued upon the exercise of all options to be granted under the Post-IPO Share Option Scheme and under any other share option schemes of the Company must not in aggregate exceed 10% of the total number of shares in issue as at the Listing date (10 November 2017) unless shareholders' approval has been obtained.

No share option under the Post-IPO Share Option Scheme has been granted since its adoption.

(c) Share awards

On 27 December 2018, a share award scheme of 24,000,000 shares in favour of Mr. Hung was adopted. Under such scheme, Mr. Hung acquired 12,000,000 shares from Mr. Lee Ching Yiu at total consideration of HK\$1 and has a right to acquire additional 12,000,000 shares from Mr. Lee Ching Yiu on 27 December 2019 at total consideration of HK\$1 subject to fulfilment of certain service condition.

The fair value of the 24,000,000 shares at the grant date was HK\$7,920,000, and is measured by the trading share price of the Company of the closing of the grant date.

31 RETIREMENT BENEFIT OBLIGATIONS

The Group operates the MPF Scheme for all qualifying employees in Hong Kong. The assets of the above scheme are held separately from those of the Group in funds under the control of trustees. The Group contributes at the lower of HK\$1,500 per month or 5% of the relevant payroll costs to the MPF Scheme.

The employees employed by the PRC subsidiaries are members of the state-managed retirement benefit schemes operated by the PRC government. The PRC subsidiaries are required to contribute a certain percentage of their payroll to the retirement benefit schemes to fund the benefits. The only obligation of the Group with respect to the retirement benefit schemes is to make the required contributions under the schemes.

The total cost recognised in selling and distribution expenses and general and administrative expenses of RMB10,890,000 (2019: RMB20,533,000) represents contributions paid or payable to the above schemes by the Group for the year ended 31 December 2020. Forfeited contributions totaling RMB5,000 (2019: RMB626,000) were refunded and credited in the employee benefit expenses during the year.

32 COMMITMENTS

(a) Capital commitments

	2020 RMB'000	2019 RMB'000
Contracted but not provided for, in respect of		
 Investment in a live-action animation 	6,087	_
	6,087	_

In December 2020, 北京孩思樂商業有限公司 ("北京孩思樂"), a wholly owned subsidiary of the Group, entered into an agreement for the strategic collaboration with certain independent third parties for the production of a live-action animation, whereby 北京孩思樂 is committed to contributing 20% of the total production fee of the live-action animation. The amount disclosed represents the minimum investment amount committed by the Group.

(b) Non-cancellable operating leases

The Group leases various offices, warehouses and retail stores under non-cancellable short-term leases agreement. The agreements do not include an extension option.

As at 31 December 2020, the future aggregate commitment under short-term lease amounted to RMB5,888,000 (2019: RMB8,061,000).

33 FINANCIAL INSTRUMENTS BY CATEGORY

	2020 RMB'000	2019 RMB'000
Financial assets at amortised cost		
 Trade and other receivables 	113,519	173,979
– Deposits	63,127	66,929
 Bank balances and cash and restricted cash 	53,774	36,185
	230,420	277,093
Financial assets at FVTPL	-	_
Financial liabilities at amortised cost		
- Trade and other payables	133,016	250,399
– Loan from a related company	33,413	13,695
– Lease liabilities	128,976	192,647
	295,405	456,741

34 BANKING FACILITIES AND GUARANTEES

The banking facilities made available to subsidiaries of the Group are as follows:

	2020		2019	
	Available Facilities facilities utilised		Available facilities	Facilities utilised
	RMB'000	RMB'000	RMB'000	RMB'000
Banking facilities granted to subsidiaries of the Group	77,328	37,407	118,012	36,487

35 RELATED PARTY TRANSACTIONS

(a) Related parties

As at 31 December 2020, Asia Glory Holdings Limited held 53.15% (2019: 53.15%) equity interest in the Company as the single largest shareholder.

(b) Transactions with related parties

Significant transactions with related parties and companies, which were carried out in the normal course of the Group's business, are summarised as follows:

Name of related companies	Nature of transactions	2020 RMB'000	2019 RMB′000
Land Smart Development Limited (Note,	Rental expenses	1,440	1,440
Politor Limited (Note)	Rental expenses	587	581
Lovable Products Trading Limited (Note)	Loan interest	712	385
Wealth Effort Limited (Note)	Management fee	53	_

Note: The related companies are controlled by Mr. Lee Ching Yiu, chairman of the Group.

(c) Key management compensation

Executive directors and certain senior management personnel are considered key management of the Group. Apart from the emoluments of executive directors which are disclosed in Note 11(a), the emoluments of senior management personnel during the year are as follows:

	2020 RMB'000	2019 RMB'000
Salaries and allowances	5,640	6,561
Discretionary bonus	526	118
Share-based payments	193	1,516
Retirement benefit schemes contributions	327	541
	6,686	8,736

36 STATEMENT OF FINANCIAL POSITION AND RESERVE OF THE COMPANY

(a) Statement of financial position of the Company

Note	2020 RMB'000	2019 RMB′000
ASSETS		
Non-current assets		
Interests in subsidiaries	115,582	123,026
Amounts due from subsidiaries	185,307	202,237
	103,307	202,237
	300,889	325,263
Current assets	040	222
Deposits and prepayments	212	228
Financial asset at FVTPL	-	-
Amounts due from subsidiaries	7,327	6,729
Cash and bank balances	171	180
	= =10	7 1 2 7
	7,710	7,137
Total assets	308,599	332,400
EQUITY		
Capital and reserves		
Share capital	6,931	6,931
Reserves (b)	299,477	324,011
Tetel and the	206 400	220.042
Total equity	306,408	330,942
LIABILITIES Current liabilities		
	2,191	1,458
Other payables and accrued expenses	2,191	1,430
Total liabilities	2,191	1,458
Total equity and liabilities	308,599	332,400

The statement of financial position of the Company was approved by the Board of Directors on 30 March 2021 and was signed on its behalf.

Lee Ching Yiu Director Hung Shing Ming Director

36 STATEMENT OF FINANCIAL POSITION AND RESERVE OF THE COMPANY (Continued)

(b) Reserve movement of the Company

	Share premium RMB'000	Share option reserve RMB'000	Capital reserve RMB'000	Accumulated losses RMB'000	Translation reserve RMB'000	Total RMB'000
At 1 January 2019 Loss for the year Other comprehensive	323,968	22,461	3,389 -	(18,217) (27,414)	2,628	334,229 (27,414)
income for the year	_	_	_	_	7,326	7,326
Total comprehensive (loss)/ income for the year Share option scheme – recognition of share-	-	-	-	(27,414)	7,326	(20,088)
– recognition of share- based expenses – share option lapsed Share award contributed	-	6,431 (881)	-	_ 881	_	6,431 -
from a shareholder	_	_	3,439			3,439
At 31 December 2019	323,968	28,011	6,828	(44,750)	9,954	324,011
At 1 January 2020 Loss for the year Other comprehensive loss	323,968 -	28,011 –	6,828 -	(44,750) (6,858)	9,954 –	324,011 (6,858)
for the year	-	-	-	-	(19,767)	(19,767)
Total comprehensive loss for the year Share option scheme	-	-	-	(6,858)	(19,767)	(26,625)
 recognition of share- based expenses due from subsidiaries share option lapsed 	-	2,091 (2,424)	-	2,424	-	2,091 –
At 31 December 2020	323,968	27,678	6,828	(49,184)	(9,813)	299,477

FIVE-YEAR FINANCIAL SUMMARY

A summary of results and assets, liabilities and non-controlling interests of the Group for the last five financial years is set out below.

RESULTS

	Year ended 31 December				
	2016 RMB′000	2017 RMB'000	2018 RMB′000	2019 RMB'000	2020 RMB'000
REVENUE	1,404,087	1,613,389	1,650,108	1,710,041	1,374,784
PROFIT/(LOSS) BEFORE TAX	100,821	81,006	(79,440)	(91,389)	(131,646)
INCOME TAX (EXPENSE)/CREDIT	(23,703)	(24,373)	(5,116)	11,907	1,548
PROFIT/(LOSS) FOR THE YEAR	77,118	56,633	(84,556)	(79,482)	(130,098)
Profit/(loss) for the year attributable to: Owners of the Company	76,444	51,422	(82,377)	(82,208)	(127,094)
Non-controlling interest	674	5,211	(2,179)	2,726	(3,004)
	77,118	56,633	(84,556)	(79,482)	(130,098)

ASSETS AND LIABILITIES

	At 31 December				
	2016 RMB′000	2017 RMB′000	2018 RMB′000	2019 RMB'000	2020 RMB'000
TOTAL ASSETS	865,946	1,119,250	1,031,832	1,184,858	865,158
TOTAL LIABILITIES	(541,561)	(354,071)	(331,289)	(552,581)	(378,437)
NET ASSETS	324,385	765,179	700,543	632,277	486,721
Net assets attributable to:					
Owners of the Company	318,223	754,270	692,095	621,236	478,310
Non-controlling interest	6,162	10,909	8,448	11,041	8,411
	324,385	765,179	700,543	632,277	486,721

The results and assets and liabilities of the Group for 2016 are extracted from the Company's prospectus dated 31 October 2017.