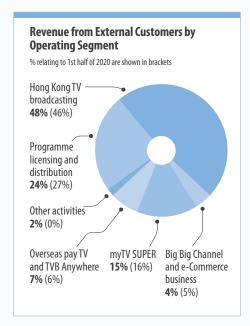
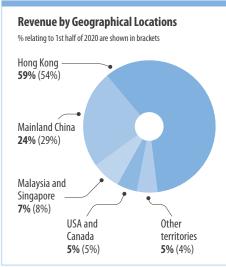
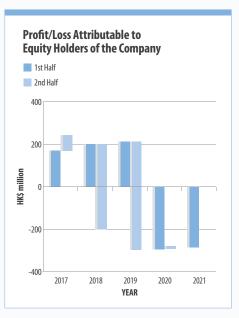


# FINANCIAL HIGHLIGHTS







	Six months en	Six months ended 30 June				
	2021	2020	Change			
Performance	111/6/0 (5)	111/6/0 (7)	20/			
Loss per share	HK\$(0.65)	HK\$(0.67)	-3%			
Interim dividends per share	-	_				
	111/6/!	1.11/6/!				
Revenue from external customers	HK\$'mil	HK\$'mil				
- Hong Kong TV broadcasting	600	561	7%			
- myTV SUPER	189	202	-6%			
- Big Big Channel and	105	202	070			
e-Commerce business	52	62	-15%			
- Programme licensing and						
distribution	303	326	-7%			
- Overseas pay TV and						
TVB Anywhere	91	74	23%			
- Other activities	13	1	NM			
	1,248	1,226	2%			
Segment profit/(loss)*	_					
- Hong Kong TV broadcasting	(405)	(509)	-21%			
- myTV SUPER	(44)	1	N/A			
- Big Big Channel and	10	2.1	410/			
e-Commerce business	18	31	-41%			
<ul> <li>Programme licensing and distribution</li> </ul>	145	143	1%			
- Overseas pay TV and	143	143	1 70			
TVB Anywhere	12	(3)	N/A			
- Other activities	(1)	(1)	NM			
- Corporate support#	(97)	(75)	30%			
p	(372)	(413)	-10%			
Total expenses <sup>△</sup>	1,597	1,646	-3%			
Loss attributable to equity helders	(204)	(202)	20%			
Loss attributable to equity holders	(284)	(293)	-3%			
	30 June	31 December				
	2021	2020				
	HK\$'mil	HK\$'mil				
Total assets	9,480	9,832	-4%			
Total liabilities	4,453	4,534	-2%			
Total equity	5,027	5,298	-5%			
Number of issued shares	438,000,000	438,000,000				
D						
Ratios		0 -				
Current ratio	2.5	2.5				
Gearing	13.8%	8.6%				

- \* excluding non-recurring items
- \* comprised mainly of interest costs of TVB Notes and bank borrowings
- $^{\vartriangle}$  represented the total of cost of sales, selling, distribution and transmission costs and general and administrative expenses

# **CONTENTS**

### **2 CORPORATE INFORMATION**

#### MANAGEMENT DISCUSSION AND ANALYSIS

- 5 Hong Kong TV Broadcasting
- 9 myTV SUPER
- 11 Big Big Channel and e-Commerce
- 13 Mainland China Operations
- 13 Programme Licensing and Distribution
- 14 Overseas Pay TV and TVB Anywhere
- 15 Financial Review

#### 20 CORPORATE GOVERNANCE AND OTHER INFORMATION

### **FINANCIAL INFORMATION**

- 31 Interim Financial Information
- 63 Report on Review of Interim Financial Information

# CORPORATE INFORMATION

#### **CHAIRMAN EMERITUS**

The late Sir Run Run SHAW GBM

#### **BOARD OF DIRECTORS**

#### **CHAIRMAN**

Thomas HUI To

#### **NON-EXECUTIVE DIRECTORS**

Thomas HUI To LI Ruigang Anthony LEE Hsien Pin Kenneth HSU Kin

#### INDEPENDENT NON-EXECUTIVE DIRECTORS

Dr. William LO Wing Yan JP Dr. Allan ZEMAN GBM, GBS, JP Felix FONG Wo BBS, JP Belinda WONG Ching Ying

#### **BOARD COMMITTEES**

#### **EXECUTIVE COMMITTEE**

Thomas HUI To Chairman
LI Ruigang
Adrian MAK Yau Kee Chief Financial Officer and
Company Secretary

#### **AUDIT COMMITTEE**

Dr. William LO Wing Yan Chairman Anthony LEE Hsien Pin Felix FONG Wo Belinda WONG Ching Ying

#### **REMUNERATION COMMITTEE**

Belinda WONG Ching Ying Chairman LI Ruigang Felix FONG Wo

#### NOMINATION COMMITTEE

Thomas HUI To Chairman
Anthony LEE Hsien Pin
Dr. Allan ZEMAN
Felix FONG Wo
Belinda WONG Ching Ying

#### **RISK COMMITTEE**

Felix FONG Wo Chairman Kenneth HSU Kin Dr. William LO Wing Yan

#### **INVESTMENT COMMITTEE**

Anthony LEE Hsien Pin Chairman
Thomas HUI To
Adrian MAK Yau Kee Chief Financial Officer and
Company Secretary

#### **REGULATORY COMMITTEE**

Felix FONG Wo Chairman
Dr. William LO Wing Yan
Desmond CHAN Shu Hung Deputy General Manager
(Legal and International Operations)

#### **SENIOR MANAGEMENT**

Desmond CHAN Shu Hung Deputy General Manager
(Legal and International Operations)

Eric TSANG Chi Wai Deputy General Manager
(Non-drama, Music Production & Programme)

Adrian MAK Yau Kee Chief Financial Officer and
Company Secretary

#### **COMPANY SECRETARY**

Adrian MAK Yau Kee Email: companysecretary@tvb.com.hk Fax: +852 2358 1337

#### **REGISTERED OFFICE**

TVB City, 77 Chun Choi Street Tseung Kwan O Industrial Estate Kowloon, Hong Kong

#### **AUDITOR**

PricewaterhouseCoopers
Certified Public Accountants
Registered Public Interest Entity Auditor

#### **LEGAL ADVISERS**

Freshfields Bruckhaus Deringer Stephenson Harwood

#### PRINCIPAL BANKERS

Shanghai Commercial Bank Limited
Bank of Communications Co., Ltd. Hong Kong Branch
Standard Chartered Bank (Hong Kong) Limited
The Hongkong and Shanghai Banking
Corporation Limited
Chong Hing Bank Limited
UBS AG

# SHARE REGISTRAR AND TRANSFER OFFICE

Computershare Hong Kong Investor Services Limited Shops 1712–1716, 17th Floor Hopewell Centre 183 Queen's Road East Wan Chai, Hong Kong

#### **STOCK CODES**

**TVB Ordinary Shares** 

The Stock Exchange of Hong Kong: 00511
Reuters: 0511.HK
Bloomberg: 511 HK

TVB ADR Level 1 Programme: TVBCY

**TVB Finance Guaranteed Notes** 

The Stock Exchange of Hong Kong: 04577

ISIN: XS1495978329 Common Code: 149597832

#### **AMERICAN DEPOSITARY RECEIPTS**

BNY Mellon Shareowner Services P.O. Box 30170 College Station TX 77842-3170 USA

#### **INVESTOR RELATIONS**

Email: ir@tvb.com.hk Fax: + 852 2358 1337

### **WEBSITE**

https://corporate.tvb.com

### **CORPORATE CALENDAR**

FOR HOLDERS OF US\$500,000,000 AGGREGATE PRINCIPAL AMOUNT OF 3.625 PERCENT GUARANTEED NOTES DUE 2021 ISSUED BY TVB FINANCE LIMITED

#### **INTEREST PAYMENT FOR 2021**

Second interest payment: 11 October 2021

#### **MATURITY DATE**

11 October 2021

As noted in our 2020 annual results, we were seeing some improvements in our business during the second half of 2020 as advertisers gradually moved back into the market. This improvement in business environment was extended into 2021, resulting in more active advertising bookings. We are delighted to note an encouraging 31% increase in advertising income from Hong Kong TV Broadcasting segment for the Period.

One of the Group's key strategies is to invest in content for our businesses, and to achieve that, we need to enhance our content creation capability. We have consistently invested in self-produced drama serials for our prime time hours on Jade and have regular annual outputs of over 400 hours of drama serials and 180 hours of sitcom per annum. This model has worked well for generating the bulk of our advertising revenue. Apart from drama, we deliver close to 600 hours of non-drama programmes which include variety shows, travelogue, documentaries, talk shows scheduled mainly during prime time slots on weekday nights and weekend evenings.

The Group strengthened its senior management over variety programme production by the appointments of Tsang Chi Wai (曾志偉) and Wong Cho Lam (王祖藍), two high-profile veterans in entertainment with extensive experience in content creation and live streaming e-commerce in Hong Kong and mainland China, as well as well-connected resources in the entertainment field. A number of successful hit variety programmes were created. Notably, reality singing competition series Stars Academy (聲夢傳奇) gave a head start to 15 talented young contestants for a career in performance. This series drew an exceptional reception from an equally young fans group. Besides, variety series Dub-of-War (好聲好戲) and Top Sales (識貨) attracted good viewerships at the weekday late prime time slots.

Under our strategies to operate multiple platforms, our team continued to build subscribers and ARPU for our streaming services, whilst the Big Big Shop e-commerce business focused on cross promotion using Jade programmes to market for advertisers. To strengthen our position in e-commerce, the acquisition of Ztore Investment Limited (Ztore) was announced in August which owns and operates two e-commerce platforms ztore.com and neigbuy.com. Through this acquisition, registered customers of ztore.com and neigbuy.com can be added to Big Big Shop's own registered customers in accordance with the applicable laws to form an enlarged pool for increased cross selling. This acquisition is expected to be closed within the third guarter. Post-acquisition, we will be able to offer a more diversified e-commerce business model with a wider product range and an enhanced service pledge to customers. In addition, we are going to create more live streaming e-commerce TV programmes in the latter part of 2021.

#### **OUTLOOK**

Advertising businesses under Hong Kong TV Broadcasting and myTV SUPER continue to be a challenge in the near term. Travel restrictions between Hong Kong and mainland China remain in force, the possibility of a territory-wide economic rebound is limited. However, the positive reception of advertisers towards the recently concluded 2020 Tokyo Olympics, the recent success of the *Stars Academy* series and the Government's Consumption Voucher Scheme gave us much encouragement that a return to growth is in sight.

Our acquisition of Ztore will complement the existing Big Big Shop business and provide the needed resources to scale up the GMV, with increased promotions and live streaming e-commerce.

The Group continues active discussions with multiple Chinese online platforms on content production covering drama and variety show genres which are anticipated to generate a series of new work for 2022 and beyond. We will expand our content distribution directed at the mainland China market, by means of diversified licensing and co-production models.

#### HONG KONG TV BROADCASTING

For the period ended 30 June	2021 HK\$ million	2020 HK\$ million	Year-on-year change
Segment revenue from external customers	600	561	7%
Segment loss before non-recurring items	(405)	(509)	-21%

This business segment includes operation of Hong Kong TV Broadcasting through the five terrestrial TV channels and programme co-production businesses. Segment revenue from external customers improved 7% from HK\$561 million to HK\$600 million which was mainly contributed by a 31% year-on-year increase in advertising income from HK\$351 million to HK\$460 million.

Included in the segment revenue of HK\$600 million was income relating to programme co-production business of HK\$91 million (2020: HK\$146 million). A discussion of this is set out in the section under "Mainland China operations".

#### TV ADVERTISING

Hong Kong's GDP saw an increase of 8.0% in the first quarter this year which was fueled by strong growth of exports, ending six consecutive quarters of decline. Over the first half of 2021 as a whole, GDP grew 7.8% from a year ago. The domestic economy has slowly been gaining momentum since the launch of the Vaccination Scheme in March 2021 and the further easing of restrictions for certain businesses as COVID-19 situation came under control. Unemployment rate dropped to 5.5% for the three-month rolling period ended June 2021. Retail sales had rebounded 8.4% to HK\$174 billion in the first half of 2021. However, consumer spending is still below the pre-pandemic level, as the impact of COVID-19 variants, the social distancing requirements continue whilst tourism remained in the doldrums.

During the Period, advertising income from Hong Kong TV Broadcasting reported an encouraging 31% increase from HK\$351 million to HK\$460 million. Some categories like pharmaceutical and healthcare; hygiene and personal care products; pet care products; online games; local and overseas property developers; online property agents, virtual banking and finance exhibited year-on-year growth in ad spend on our channels. However, sectors that place heavy reliance on tourist spending, such as travel agents, milk powder, cosmetics & skincare and watch & jewellery are slow in returning to TV advertisements.

Into the second half of 2021, we are seeing new opportunities which could become the near-term catalysts. The launch of the Consumption Voucher Scheme this month should help stimulate local spending. Advertisers who wanted to get a share of this business have expressed keen interest in promoting their products and services. The reopening of cross-border travel would be an important catalyst for economic recovery. Sectors such as beauty products, travel and tourism, insurance which are heavily dependent on mainland visitors would have a strong demand in advertisements once the quarantine-free travel is allowed.

With the success of *Stars Academy* and upcoming annual iconic events such as *Miss Hong Kong Pageant 2021* (2021香港小姐競選) and *TVB Anniversary Gala* (萬千星輝賀台慶), we will have further opportunities to provide services to the marketers in the second half of 2021.

#### **TERRESTRIAL TV CHANNELS**

As a key player in broadcasting sector, TVB remains committed to serving the public with reliable news and information, and entertainment. Throughout the course of the pandemic, we raised public awareness and facilitated positive thinking via the extensive reach of our terrestrial channels.

During the Period, our terrestrial TV platform reached out to 5.4 million in-home viewers¹ in Hong Kong every week and maintained a dominating audience share in our home market. TVB's five digital channels (Jade, J2, TVB News, Pearl, TVB Finance & Information), in aggregate, averaged a prime time rating of 25.2 TVRs², representing a 78% audience share³ against all channels in Hong Kong, which was significantly higher than all other domestic free TV operators. TVB has a substantial lead in the market with its 85% audience share⁴ in young audience group and 88% audience share⁴ among high income group.

#### JADE CHANNEL

Jade, TVB's flagship channel, continues to be a family favourite and runs the most popular channel in Hong Kong. Jade assumes the indispensable role to provide audience with up-to-date, informative and entertaining programmes that infuse positive energy and motivation.

#### Variety and Infotainment Programmes

Weekend prime time singing reality shows Stars Academy which generated significant viewerships and robust social media followings during and after the show, was the latest attempt to groom new singers and young artistes. 15 contestants, mostly in their teens, impressed the audience as part of a reality show which documented the entire competition and their learning journey assisted by leading singing "tutors". This serial was also blessed by the appearance of many starstudded mentors including Hacken Lee (李克勤), Alan Tam (譚詠麟) and Hins Cheung (張敬軒). The finale on 19 July earned a rating of 26.5 TVRs<sup>5</sup> and the series generated an aggregated stream views of 60 million over many social media platforms including YouTube, Facebook, Instagram and Weibo. Video of 14-year-old Chantel Yiu's (姚焯菲) singing of Love Prediction (戀愛 預告) garnered an aggregate stream views of nearly 4 million on YouTube and Weibo. With such overwhelming audience support, four sold-out concerts (聲●夢飛行First Live on Stage) were staged in August for the 15 new singers which were also broadcast online and attracted a large pool of paying audience. Preparation of the second season of Stars Academy is already underway. Thanks to the overwhelming responses to the concerts, many advertisers have already expressed interests in future sponsorships. This singing reality show further testified the Company's long-standing ability to develop new talent and build affinity with audience.

- <sup>1</sup> Average reach is the average number of unique viewers contacted for a specific period. The average reach covers inside homes via television set from Monday to Sunday across TVB's five terrestrial channels. Data source: CSM Media Research.
- <sup>2</sup> Rating represents the average size of the audience expressed as a percentage of the total TV population in consideration of viewing intensity. For 2021, total TV population comprises 6,554,000 viewers, and, 1 TVR represents 65,540 viewers (1% of the total TV population). Data source: CSM Media Research.
- <sup>3</sup> Audience share (%) is the percentage of ratings of particular channel(s) over the total live ratings of all TV channels, including free TV, myTV SUPER, pay TV and satellite channels. The audience share figure quoted covers inside home only. Data source: CSM Media Research.
- <sup>4</sup> Audience share (%) is the percentage of ratings of particular channel(s) over the total ratings of the free TV channels in Hong Kong. The audience share figure quoted covers inside home only. Data source: CSM Media Research.
- <sup>5</sup> Rating (TVR) performance quoted is a consolidated rating which represents the average rating of a programme summing both the live viewing from the spectrum and on myTV SUPER streaming service (STB, App, Web) as well as VOD viewing of that programme within seven days after being aired on terrestrial TV. For 2021, total TV population comprises 6,554,000 viewers, and 1 TVR represents 65,540 viewers (1% of the total TV population). Data source: CSM Media Research, Adobe Analytics & Nielsen Outof home Study.

Music is always an integral part of our business. We strengthened our business cooperation with three major record labels, namely Universal Music, Warner Music, and Sony Music, which resulted in the opportunities to re-introduce singers to many of the station's music programmes including the long-running weekly Jade Solid Gold (勁歌金曲). Under a new format, the TV ratings of this programme have improved substantially.

*Dub-of-War*, a new series of weekday prime time reality shows, generated good ratings and garnered applause from netizens. 12 TVB artistes were selected to undergo intensive training with dubbing mentors and competed on stage for the best voice acting. Audiences were impressed with the talent and diligence of the contestants. This programme concluded with an average rating of 18.5 TVRs, with its top serial at 20.9 TVRs.

Big Big Old World (尋人記) is a documentary-centric show led by iconic news anchor Anthony Fong (方東昇), where he and teammates conducted exhaustive search for a number of interviewees who appeared on old TVB documentaries aired in 80s and 90s. The documentary showcased changes in the lives of these re-connected interviewees in form of ten enlightening stories. This serial was well received by many, and scored an average rating of 22.8 TVRs, with the top serial at 23.7 TVRs.

#### Drama

TVB's criminal drama series have always been one of the viewers' favourite genres. Sinister Beings (逆天奇案) was based on investigation narrative of The Organized Crime and Triad Bureau (OCTB) which depicted a story of the police which was ambushed by criminals and suffered heavy losses. To find the mastermind behind the plot, the two leading men used reverse thinking, psychological game theory and analysis to deconstruct a criminal's thinking and motives. This drama gave an average rating of 27.0 TVRs and the thought-provoking finale brought in a peak rating of 30.2 TVRs.

The Forgotten Day (失憶24小時), a mysterious comedy, uncovered the secrets of a strange kidnap case in an action-packed drama series brought audience hefty amounts of suspense and laughter. The plot of Shadow of Justice (伙記辦大事) revolved around an intelligent chief inspector and a top criminal defense lawyer holding different perspectives on justice who triggered a battle of wits and bravery.

Two co-production drama serials were scheduled on Jade as well as the related online platforms in mainland China. Armed Reaction 2021 (陀槍師姐2021), co-produced with Tencent, was the fifth season of a popular police drama. The storyboard was centered on an inspector who was overcoming gun phobia after an accident, became the new iconic "armed female cop". Murder Diary (刑偵日記), co-produced with Youku, took a bold step away from tropes found in classic TVB crime dramas. The unusual plot of this drama was centered on strange incidents which happened to a police officer who had dissociative identity disorder caused by his schizophrenic mother who almost killed her own children.

#### **J2 CHANNEL**

J2 continued to gain viewership and scored an average prime time rating of 2.1 TVRs during the first half of 2021 (2020: 1.8 TVRs). J2 earned its name as a young and vibrant channel by offering a wide range of entertainment programmes including travelogues, hottest dramas and reality shows featuring young rising stars.

Station-created chic and experiential travelogue remains a signature genre on J2. With travel restrictions still in place, we commissioned our Taiwan crew to produce a series of lifestyle varieties including *Travel Yu* (玩起來), *Travel You* (玩起來II), *Sidewalk Delicacies Pingtung* (吃貨攻略 • 屏東) and *Sidewalk Delicacies Kaohsiung* (吃貨攻略 • 高雄) to discover fun things from Taiwan. Besides, our young artistes also invited audience to ziplining, water skiing, paragliding trips to discover the beautiful scenery of the countryside in Hong Kong in *We're All Wildlings* (野外步出). These travel documentaries appealed to the audience's thirst for vacation.

Likewise, J2's iconic talk show *Young and Restless* (後生仔傾吓偈), two new entertaining talk shows, *Tiger's Talk* and *Mean Talk* where celebrities revealed hidden secrets also received positive responses from audience.

#### **TVB NEWS CHANNEL**

TVB News Channel provides audience with round-theclock news coverage on local, straits and international events via in-home and out-of-home TVs, online portals, TVB News App and TVB streaming platforms. Timely, accurate news and updates on pandemic situation, new variants and vaccination kept audience tuned in. During the Period, our News Channel reached out to 3.8 million in-home viewers<sup>1</sup> in Hong Kong every week.

Conversations around COVID-19 which were previously focused on the spread of the pandemic have shifted to the vaccines. In two vaccine-related mini-series *Chasing Vaccine* (疫苗追蹤) and *To Vaccinate is to Care* (打者 愛也), health experts discussed vaccine safety and its availability.

COVID-19 is driving the adoption of electronic payment, particularly the contactless cards and the mobile wallets in Hong Kong. The HKSAR Government's recent disbursement of e-vouchers to eligible residents through stored value facility operators further boosted the take-up. In mini-series, Easy Payment (電子消費通), our news anchors introduced the payment platforms that are available in Hong Kong and things to pay attention to when using these e-payments. Other frequently discussed social issues, for instance shortage of land, less privileged groups, crime prevention are covered in various thematic mini-programmes like Searching For Land (尋土覓地), The North Star Guides Your Way (北斗同行), Scam Encounter (騙騙遇上你) and With Faith (心有所信).

Regarding China affairs, Explore the Tianhe Core Module (探索天和核心艙) provided updates of China's longest crewed space mission, Shenzhou 12 spaceflight. Greater Bay Area related series like Proud China (江山多驕), GBA-A Broad Horizon (放眼大灣區), Life in GBA (樂活大灣區) revealed the latest development and potential opportunities in the GBA.

#### **PEARL CHANNEL**

Pearl recognises the craving of our targeted audience for some "easy-going" TV time-off in times of the pandemic. During the Period, Pearl has streamlined its schedule and brought back the highly recognisable and nostalgic *Studio930* (明珠930) block. With a fine selection of Hollywood blockbusters and classic movies which our audience would enjoy watching over and over, this daily 9:30pm slot has brought up the weekday viewership by 25% year-on-year. Top-rated titles included *The Great Wall* (長城), *Jurassic Park* (侏羅紀公園) and *Kong Skull Island* (金剛 骷髏島).

Pearl also revamped the 8:30pm slot into a pure daily one-hour block of light entertainment. While continuing the international favourites America's Got Talent (全美一叮), Britain's Got Talent (全英一叮) and MasterChef (我要做廚神), Pearl has for the first time brought in the equally entertaining MasterChef Australia (我要做廚神: 澳洲篇). In addition, our inhouse produced lifestyle magazine Dolce Vita (港生活•港享受) showcased trendy tips and tailor-made promotions for our sponsors.

#### **TVB FINANCE & INFORMATION CHANNEL**

TVB Finance & Information Channel takes the lead in the market as the sole free finance news channel, running 24-hours to keep audience abreast of the rapid market dynamics. This channel has earned recognition for its intensive capital market and expert analyses. Thanks to the investment-savvy audience, the channel scored a higher average rating of 1.8 TVRs during trading hours in the first half of 2021 (2020: 1.6 TVRs).

In response to the increasing integration between the Mainland and Hong Kong capital markets and the expansion of cross-boundary capital flows, TVB Finance & Information Channel launched a new segment, *Tracking Stock Connect* (追縱港股通) in its iconic trading-hour programme, *Wealth 360* (智富360) to track the daily southbound capital flow and most actively traded stocks.

During the Period, TVB Finance & Information Channel has streamlined its schedule and brought audience international documentaries with topics ranging from food, travelogue, nature and more. The channel also created brand new programmes covering health, education and GBA lifestyle. People in Hong Kong have the longest life expectancy in the world. Health Regimen (養生有道) reviewed some possible contributing factors to this health advantage. Study

abroad is a game-changer for students. *Academia Without Borders II* (升學無疆界II) returned for a second season showcasing how Hong Kong students studying in the UK, Singapore and New Zealand, overcame learning loss during school closure amid COVID-19. *Decoding the GBA* (大灣區解碼) told the stories of people residing in the GBA, and how these people positioned themselves to take advantage of the vast opportunities available there.

### myTV SUPER

For the period ended 30 June	2021 HK\$ million	2020 HK\$ million	Year-on-year change
Segment revenue from external customers	189	202	-6%
Segment (loss)/profit	(44)	1	Loss-making

Segment revenue from external customers declined 6% from HK\$202 million to HK\$189 million mainly due to weaker advertising revenue. Our strategy to invest in original and first-window content continued which contributed higher programme costs. This segment reported a segment loss of HK\$44 million during the Period (2020: a profit of HK\$1 million).

#### **SUBSCRIPTION**

myTV SUPER continues to lead the video streaming platforms in Hong Kong. Our new collaboration with i-CABLE Telecom Limited which began in April 2021 further expands our subscriber base by marketing myTV Gold service. myTV SUPER registered users continued to grow steadily.

As of 30 June 2021, total registered users (paid and free) reached 9,520,641, representing a year-on-year increase of 11% from June 2020. Total number of paying subscribers was approximately 1.2 million, representing primarily the set-top-box (STB) users. Launched in April 2019, myTV Gold service, carrying over 50 channels and 90,000 VOD hours, has a subscriber base of approximately 117,000 as of 30 June 2021 (2020: approximately 40,000) with an ARPU of HK\$74 per month.

Registered users of myTV SUPER	As of 30 June 2021	As of 30 June 2020	Year-on-year change
	4 244 762	1 206 226	40/
Set-top-box	1,341,763	1,286,326	4%
Арр	6,887,041	6,137,901	12%
Web	1,291,837	1,156,241	12%
			-
Total	9,520,641	8,580,468	11%

We further enriched our programme offering under myTV SUPER Original to attract new subscribers and upgrades from the basic service. Our first-window content spanned across multiple genres, including TVB drama serials AI Romantic (智能愛人) and Fraudstars (欺詐劇團), the simultaneous release of US drama Why Women Kill (Season 2) (靚太殺機 (第2季)), reality shows Doggie Training Camp (狗狗診療所); Super Five and Testing Menu; talk shows like Coffee, You and Me Season 2 (緣來自咖啡2), Master's Talk (師父有請), Drive U To The Hell (鬼上你架車) and so on.

Subscription revenue increased from HK\$146 million to HK\$157 million, an increase of 8% driven by ARPU growth from a bigger pool of myTV Gold subscribers. Programming costs increased as popular soccer leagues and myTV SUPER Original programmes were part of the offerings to attract new subscription.

In the second half of 2021, we will continue to invest in self-produced content that differentiates our service offering from other players. A kids channel has been launched in July 2021 and more myTV SUPER Original programmes will become available.

#### **ADVERTISING**

During the Period, advertising on myTV SUPER witnessed a decline as many of our advertisers remained on the sideline amid the weak retail environment under the COVID-19 pandemic.

Competition for advertising services became intense amongst the international digital platforms in the likes of Google, Facebook and YouTube. Revenue from this segment reported a decline from HK\$53 million to HK\$26 million. Post the period end, we are beginning to see improvement in advertisement placements and foresee a stronger second half of 2021, as consumer spending is improving along with the roll-out of the Consumption Voucher Scheme in Hong Kong.

Decline in the consumption of content was noted during the Period when compared to 2020. We believe that this was partly owed to the unusually high consumption of content due to homebound during COVID-19 outbreak in the first six months of 2020. Also, as a higher proportion of the sought-after content being placed under the myTV Gold service plan to drive subscriptions rather than the lower tiered plans, the consumption time had naturally decreased. However, the consumption of content during the 2020 Tokyo Olympics topped 22 million hours during the week of 26 July to 1 August, making myTV SUPER the "to-go-to" platform for the Olympic games.

Consumption and rating performance of myTV SUPER	Six months ended 30 June 2021	Six months ended 30 June 2020	Year-on-year change
Average weekly time spent	17.96 million hours	22.85 million hours	-21%
Average weekly consumption/USV	18.2 hours	19.7 hours	-8%
Contribution to TV ratings (all day all time) Contribution to TV ratings (prime time)	1.62 TVRs 2.96 TVRs	2.09 TVRs 3.69 TVRs	-22% -20%

#### **BIG BIG CHANNEL AND E-COMMERCE**

For the period ended 30 June	2021 HK\$ million	2020 HK\$ million	Year-on-year change
Segment revenue from external customers	52	62	-15%
Segment profit	18	31	-41%

Big Big Channel and e-Commerce segment comprises e-commerce (Big Big Shop), social media (Big Big Channel), music entertainment (Voice Entertainment) and events management. This segment, crossing over with other TVB platforms, helps commercialise TVB's capacity to create a wide range of content and marketing power via the Group's online and offline channels.

Under Big Big Channel and e-Commerce, revenue decreased 15% from HK\$62 million to HK\$52 million during the Period. E-commerce, events management and social media advertising business exhibited growth but was offset by lower project-based sponsorship income.

#### **E-COMMERCE**

We continued to direct marketing effort to promote advertiser-sponsored products, leveraging on the high reach of our channels and digital platforms to convert audiences to online shoppers. E-commerce platform Big Big Shop reported a 10% growth in GMV on completed orders from HK\$56 million to HK\$62 million, mainly driven by an increase in number of orders to approximately 98,700. Order value averaged about HK\$627 in the reported period.

Many new promotional programmes on Jade were created to promote Big Big Shop, such as Big Big Shopping Nite 2021 CNY (Big Big Shop 今晚請客慶團年), Weekend Flash Sale Programme Big Big Shopping Nite (周末幫你慳啲啦), Reality Show Top Sales, Top Sales — Big Big Sale (識貨特賣場) and other seasonal/festive campaigns like Korean Food Festival (韓國食品節), Easter Sale (復活「價」優惠享全單九折). Recently, we gained some initial success in live streaming e-commerce (直播帶貨) using programmes like Top Sales — Big Big Sale and Big Big Shopping Nite, which converted viewership from our Jade channel to live streaming on Big Big Shop app. Both the number of unique users and GMV benefitted as a result of these programmes.

#### **SOCIAL MEDIA**

Big Big Channel ("BBC") has gained popularity, both as a platform for short form videos and hub for digital advertising. BBC is using an expanding follower base to grow video stream views and impression worldwide for monetisation. We now engage with 13.4 million followers globally via our own BBC app and TVB's social media accounts on Facebook, YouTube, Instagram, Twitter, Sina Weibo, Youku and TouTiao, etc. BBC has successfully built an affinity with young audience group and more than 70% of its viewers are below age of 35.

We recorded an accumulated weekly stream view of 26.3 million<sup>6</sup>. BBC continued to strengthen its synergy with TVB channels and exert TVB's online and offline power by creating more spin-off content for social media platforms. Those videos extracted from Entertainment News (娛樂新聞報道), Scoop (東張西望) and Stars Academy generated the top three highest stream views. Stars Academy since its TV telecast in April 2021 has been attracting tremendous volume of mentions and engagements on the social media platforms and the amount of online discussions further increased during the final round of singing contest. Number of subscribers to our Stars Academy YouTube Channel has now exceeded 70,000 and total number of Instagram followers for these young contestants exceeded 430,000. We will make use of the bonding we developed with the followers and engage TVB artistes to create more captivating content to increase our social media influence.

#### MUSIC ENTERTAINMENT

The key achievements of VEG in the first half of 2021 were to rejuvenate the music industry by recruiting and developing young singers and restoring the relationship with various record companies. Singers from these record companies have recently resumed their stage performance in TVB's music programmes and variety shows.

During the Period, VEG began to work with Tencent's QQ Music in building a Cantonese music ecosystem. Under this collaboration, QQ Music promotes TVB's Jade Solid Gold Billboard (勁歌金榜) and TVB provides music content and commentary videos to QQ Music.

#### **EVENTS MANAGEMENT**

During the Period, the pandemic was still disrupting many physical events. TVB Virtual Event Power was launched promptly to help marketers host events online, utilising TVB's resources in talent and stage management, TV channels and social media exposures. The Leisure and Cultural Services Department's first virtual flower show made its debut with a pleasingto-the eye 3D guided tour to beautiful garden plots at designated parks in Hong Kong during the blooming season of rhododendrons. The selfies with floral displays, interactive games and animation make this virtual on-site experience more memorable for local and overseas visitors. This successful virtual event would be a good showcase for our potential clients who are keen to organise boundaryless concerts and summits.

<sup>&</sup>lt;sup>6</sup> Stream view recorded for the last week of June 2021.

#### MAINLAND CHINA OPERATIONS

Operations in mainland China comprise co-production and licensing of TVB content to online video platforms such as Tencent, iQiyi, Youku, BesTV and Migu.

Travel restriction to and from mainland China since the outbreak of COVID-19 has disrupted the progress in drama co-production with online platform customers which led to a reduction in total revenue from mainland China operations from HK\$356 million to HK\$298 million during the first half of 2021. But this business made an improved contribution to profit after tax, which was helped by an increase in the unit selling price per episode of the co-production titles.

Management actively pursued new business opportunities in co-production and licensing of drama serials with online platforms. *Armed Reaction 2021* (陀槍師姐 2021) (co-produced with Tencent) and *Murder Diary* (刑偵日記) (co-produced with Youku) were completed and released online during the Period. These titles yielded positive feedbacks and encouraging scores on Douban billboard.

Drama serial *Murder Diary* (刑偵日記) was completed and delivered to Youku during the Period which will be followed by two other co-production titles, namely *Barrick O'Karma 2* (金宵大廈1968) and *Big White Duel 2* (白色強人II) later this year. Beyond these, we continue active discussions with multiple Chinese online platforms on content production covering drama and variety show genres which are anticipated to generate a series of new work for 2022 and beyond.

On licensing, Youku acquired the simulcast right of drama serial *Sinister Beings* (逆天奇案) during the Period. Lately, a contract for drama co-production of *Forensic V* (法證先鋒 V), a sequel to *Forensic IV* of 2020, has been confirmed. In addition, new licensing contracts were entered into with Tencent and Migu which included a selection of titles from our back catalogue. We will expand our content distribution directed at the mainland China market, by means of diversified licensing and co-production models.

#### PROGRAMME LICENSING AND DISTRIBUTION

For the period ended 30 June	2021 HK\$ million	2020 HK\$ million	Year-on-year change
Segment revenue from external customers	303	326	-7%
Segment profit	145	143	1%

Programme licensing and distribution business comprises mainly distribution of TVB's programmes in the international markets through telecast and new media licensing. During the Period, segment revenue from external customers decreased by 7% from HK\$326 million to HK\$303 million owing mainly to lower revenue from key markets Malaysia and Singapore. Segment profit was maintained steady at approximately HK\$145 million (2020: HK\$143 million).

Many cities in Malaysia, Singapore, Canada and Vietnam announced extended periods of lockdown during the prolonged pandemic. The abrupt and widespread stoppages continue to disrupt many of our carefully planned projects which hurt the revenue.

We are enhancing our local programmes in Malaysia. Travelogue Walking With You (仨生友行) and Jade's well-liked infotainment programme Scoop and celebrity cooking show Maria's Auspicious Menu 5 (肥媽新年新煮意5) were localised for the Malaysian market which attracted advertisers' support. Under the distribution arrangements secured with StarHub Cable Vision, Singtel and Mediacorp in Singapore, we are maintaining a high penetration of Chinese viewerships in the pay and free-to-air TV markets. In addition to the production of variety shows in Malaysia and Singapore, we are considering investment in local drama and sitcom production in some markets. We are also exploring the possibility of launching an e-commerce programme modelled on the acclaimed Jade's programme Top Sales in Malaysia, Singapore and Canada to tap into e-commerce.

#### **OVERSEAS PAY TV AND TVB ANYWHERE**

For the period ended 30 June	2021 HK\$ million	2020 HK\$ million	Year-on-year change
Segment revenue from external customers	91	74	23%
Segment profit/(loss)	12	(3)	Turnaround

This segment revenue comprises income from pay TV platforms in the USA, TVB Anywhere streaming business and new media platforms. Segment revenue from external customers increased by 23% from HK\$74 million to HK\$91 million as advertising and subscription income both increased. Hence, segment result significantly improved from a loss of HK\$3 million to a profit of HK\$12 million.

#### **TVB ANYWHERE**

TVB Anywhere, together with subscribers/users (paid and free) from overseas third-party online platforms carrying TVB contents, currently has an aggregated user base of approximately 23.6 million (2020: 15.2 million).

#### **TVB Anywhere Streaming Services**

TVB Anywhere services are available through set-top-boxes and mobile app (TVB Anywhere+). An updated version of TVB Anywhere STB adopting Android TV operating system was launched. The new STB, which offers a customised TVB Anywhere launcher and new user interface, has received positive responses from the markets. New features of the STB include voice search function, access of various entertainment applications via Play Store as well as Chromecast function are creating bigger values to users.

Besides STB, TVB Anywhere+ application which is tiered into premium and free services offers around 40,000 hours of TVB content. Its major features include up to six multi-language offering, multiple-screen viewing, and global access with a single sign on. TVB Anywhere+ application has recorded healthy growth year-on-year.

In Malaysia, TVB Anywhere+ application has started to gain traction on subscriber growth. In Singapore, TVB Anywhere+ is distributed by all the major ISPs as well as direct purchase from App Store and Play Store. Earlier this year, we added new distribution channels by offering TVB Anywhere STB and subscription plans on e-commerce platforms, namely Shopee and Qoo10. In Macau, we concluded a new multiple-year distribution agreement with Companhia de Telecomunicações de Macau. In Vietnam, we are offering the global version of TVB Anywhere+ application which also carries the Vietnamese language. A localised version of TVB Anywhere service is provided in Thailand to serve the much larger Thai-speaking audience.

#### Other Modes of Distribution

TVB Anywhere is collaborating with global mobile device makers on a bundled SVOD service package. The geographical accessibility of our branded SVOD on the Huawei Video application, a pre-loaded application on all Huawei mobile devices, has further increased from 26 to 29 countries.

In addition to the above-mentioned TVB Anywhere branded services through various platform partners, we are co-operating with a number of global video online platforms. We joined the YouTube Partner Program in 2017. Riding on the large audience base of YouTube around the world, TVB contents are promoted effectively to global TVB fans. By the end of the first half of 2021, we have accumulated a subscriber base of over 6 million, a year-on-year growth of 56%. Monthly Active User (MAU) for June 2021 reached 13 million. Revenue generated from YouTube has been increased correspondingly. Currently, TVB contents are made available on YouTube in eight languages including Vietnamese, Cambodian, Thai, Arabic, Bahasa, English, Mandarin and Cantonese by dubbing or subtitling. Digital first content and more diversified content will be introduced to increase viewership and revenue. In the future, we will explore more collaboration opportunities with other online video streaming platforms to sustain growth in the segment.

#### **OVERSEAS PAY TV**

The overseas pay TV business comprises the fledgling streaming service on digital platforms and the conventional licensing of programmes to traditional pay TV operator in the USA mainly on DISH Network.

Although COVID-19 dealt a severe blow to the US economy affecting all ethnic media, we are motivated to see the steady growth of our free zone viewers across all streaming platforms amid the pandemic, and the content consumption holding up even after people gradually returned to normal routines in the second quarter of 2021.

Heading into the post pandemic world, a strong economic rebound should fuel the demand for advertising service especially the automated programmatic advertising which will boldly accelerate our streaming services to further thrive in the US market.

#### STRATEGIC INVESTMENT

#### **Imagine Tiger Television**

During the Period, Imagine Tiger Television ("ITT") completed production on the second season of *Why Women Kill*, which premiered on Paramount+ (previously CBS All Access) on 3 June 2021 with the season finale aired on 29 July 2021. *Why Women Kill Season Two* has great strength in viewership on Paramount+ from its debut season. The series, as a whole, was one of the highest acquisition driver for Paramount+. In addition, ITT began production on the 10-episode series *Dan Brown's The Lost Symbol*, which will premiere on NBC's streaming platform Peacock on 26 September 2021.

#### **FINANCIAL REVIEW**

#### **OPERATING RESULTS**

Revenue of the Group increased from HK\$1,226 million to HK\$1,248 million, an increase of 2%. This increase was mainly driven by an improvement in advertising revenue from the Hong Kong TV Broadcasting segment from HK\$351 million to HK\$460 million, an increase of HK\$109 million or 31%. Subscription revenue from our two video streaming platforms (namely myTV SUPER and TVB Anywhere) continuously showed a growing momentum with an increase of HK\$13 million from HK\$189 million to HK\$202 million during the Period. Offsetting the increases in revenue were a lower revenue from drama co-production projects (three projects under production in 2021 vs four projects in 2020) which resulted in a decline in co-production revenue of HK\$55 million from HK\$146 million to HK\$91 million and a reduction in licensing income from the Programme Licensing and Distribution segment of HK\$23 million from HK\$326 million to HK\$303 million during the Period.

Cost of sales decreased from HK\$966 million to HK\$936 million, a decline of 3%. Included in cost of sales were the cost of programmes and film rights which amounted to HK\$639 million (2020: HK\$677 million). The drop in cost of sales, as mentioned above, mainly corresponded to the lower costs from drama coproduction projects charged during the Period (three projects under production in 2021 vs four projects in 2020).

Other revenues dropped from HK\$37 million to HK\$9 million, which was mainly due to the booking of the Government's wage subsidies in 2020 of HK\$34 million which was non-recurring.

Interest income totalled HK\$78 million for the Period (2020: HK\$62 million), which comprised interest income from the Company's investment portfolio and fixed bank deposits and interest income from the promissory note to Imagine Tiger Television ("ITT").

Selling, distribution and transmission costs increased from HK\$289 million to HK\$299 million, an increase of 3%. This increase was mainly related to higher sales commission on advertising revenue and higher overheads for the growing e-commerce business.

General and administrative expenses decreased from HK\$391 million to HK\$362 million, a decrease of 8%. The decrease was attributable to rationalisation in maintenance overheads after the Group was continuously exercising stringent cost control and improving operational efficiency during the Period.

Overall, total costs (comprising cost of sales, selling and distribution costs and general and administrative expenses) decreased from HK\$1,646 million to HK\$1,597 million, a reduction of 3%.

Other gains, net, decreased from HK\$6 million to HK\$1 million, a decline of HK\$5 million which was mainly due to the booking of the non-recurring disposal gain of Taiwan properties of HK\$27 million, less the losses on movie investments of HK\$17 million during 2020.

A review of the investment portfolio was performed to cover the credit quality of the bond securities. Around 20% of bond securities with a total carrying amount of HK\$101 million (out of a total carrying value of the portfolio of HK\$511 million at 31 December 2020) were disposed of during the Period which incurred a loss of HK\$1 million (2020: a gain of HK\$14 million). Impairment losses of HK\$5 million (2020: HK\$20 million) were made after reviewing the overall credit risk of the bond portfolio.

Finance costs totalled HK\$60 million for the Period (2020: HK\$40 million), which mainly comprised the net interest costs of the US\$500 million 3.625% notes issued by TVB Finance Limited due 2021 ("TVB Notes"), net of the interest income received in relation to the TVB Notes held under the investment portfolio; and the finance costs incurred for the US\$250 million term loan from a bank drawn down in July 2020. The presentation of finance costs on a net basis in the profit and loss account has been consistently made to mirror the netting off of the amount of TVB Notes issued less the amount held by the Group on the consolidated statement of financial position.

ITT, the joint venture between Imagine Entertainment and TVB, made a net operating loss (before interest expense to TVB) of HK\$37 million during the Period (2020: HK\$3 million). No sharing of losses from ITT was recognised during the Period, as the equity portion of the investment had been fully written down.

The Group recorded an income tax credit of HK\$53 million (2020: HK\$74 million), which arose mainly from tax losses recognised from the Hong Kong TV broadcasting segment during the Period. Whilst TVB's main business in Hong Kong is subject to a profits tax rate at 16.5%, the Group's major subsidiaries operate in overseas territories whose effective rates vary from 0% to 30%.

Overall, the Group's loss attributable to equity holders for the Period totalled HK\$284 million (2020: loss of HK\$293 million), giving a basic and diluted loss per share of HK\$0.65 (2020: loss per share of HK\$0.67). Excluding the wage subsidies under the Government's Employment Support Scheme of 2020, the loss attributable to equity holders of the Company improved by HK\$43 million or 13%.

Adjusted EBITDA<sup>7</sup> improved from negative HK\$210 million in the first half of 2020 to negative HK\$140 million during the Period.

Adjusted EBITDA means result for the Period before financial costs, income tax credit, depreciation and amortisation, share of results of joint ventures/associates, interest income, impairment loss and gain/loss on disposal on bond securities at amortised cost and gain on disposal of properties. Adjusted EBITDA is not presented as a measure of operating performance in accordance with the Hong Kong Financial Reporting Standards. The computation of the Adjusted EBITDA may not be comparable to similarly titled measures of other companies.

# LIQUIDITY, FINANCIAL RESOURCES AND CAPITAL STRUCTURE

#### CASH AND TREASURY MANAGEMENT

The Group continued to maintain a strong financial position as at 30 June 2021 despite a loss recorded during the Period. Total equity stood at HK\$5,027 million (31 December 2020: HK\$5,298 million). There had been no change in the share capital of the Company, with 438,000,000 ordinary shares in issue.

The Group had unrestricted bank and cash balances of HK\$3,121 million (31 December 2020: HK\$3,335 million). About 15% of the unrestricted bank and cash balances (approximately HK\$466 million) were maintained in overseas subsidiaries for their daily operations. Unrestricted bank deposits and cash balances held by the Group were denominated mainly in Hong Kong dollars, Renminbi, US dollars and New Taiwan dollar.

The Company maintains a portfolio of fixed income securities classified under held-to-maturity investments for overall enhancement of the interest yield of the Company's fund (the "Investment Portfolio"). Unless approved by the Board of Directors, investments in equity or quasi-equity securities for treasury management purposes are not permitted. The Investment Portfolio is primarily set up to minimise negative carry of the cost of funds of the Company. Currently, in selecting securities for the Investment Portfolio, the Company will take into account the coupon of the TVB Notes as an investment return reference. Also, the Company will only select fixed

income securities from bonds issued by companies with transparent and sound financial conditions, with credit ratings from Moody's Services of at least Baa3, taking into account business sector; coupon rate and yield-to-maturity; currency; and maturity dates. This investment portfolio is governed under a set of treasury management guidelines laid down by the Board. The Executive Committee has the approval authority for purchase or disposal of securities in the Investment Portfolio. The Investment Committee of the Board is charged with the duties to review the credit quality of the securities making up the Investment Portfolio and to ensure that the investment objectives are fulfilled. The Investment Committee is advised by an external investment bank.

As at 30 June 2021, the Company's portfolio of fixed income securities (excluding the bonds issued by China Energy Reserve & Chemicals ("CERC") and SMI Holdings Group Limited ("SMI")) amounted to HK\$368 million (31 December 2020: HK\$474 million), which were classified under "Bond securities at amortised cost". They were issued by issuers which are listed or unlisted in Hong Kong or overseas, and in aggregate, carry a weighted average yield to maturity of 3.9% per annum (31 December 2020: 4.2%) and have ranges of maturity dates with the last maturity date of 23 January 2027. As at 30 June 2021, the investment portfolio is made up by a total of 10 (31 December 2020: 13) issuers of fixed income securities. The largest investment in fixed income securities within the portfolio represented approximately 0.8% (31 December 2020: 0.8%) of the total assets of the Group. The interest income recognised during the Period from the bond securities at amortised cost amounted to HK\$9 million8 (2020: HK\$25 million).

The interest income of HK\$9 million is a combination of HK\$6 million earned from a HK\$230 million bond portfolio with property developers/property management companies and other HK\$3 million earned from a bond portfolio of HK\$111 million made up of issuers with various financial institutions.

#### **CERC** bonds

CERC had defaulted the principal payment of the 2018 CERC Bond due in May 2018 and as a result, this triggered a cross default for the 2019 CERC Bond held by the Group due in January 2019. The aggregated nominal amounts of 2018 and 2019 CERC Bonds amounted to US\$12 million. CERC is a state-owned oil and gas trading, logistics and distribution and supply services provider in mainland China. During the year ended 31 December 2018, coupon payments were received from CERC accruing up to 20 December 2018. Based on the review report of the financial condition and repayment proposal prepared by the financial adviser appointed by CERC, management believed that CERC had both the intention and ability to settle the outstanding balances and provided an impairment loss of HK\$26 million up to the year ended 31 December 2019 to reflect the reduction in expected cash inflow from the CERC bonds.

As at 31 December 2020, taking into account the weakened global economic condition in oil & gas industry and no positive development on the execution of the revised repayment plan from CERC, the Group considered CERC bonds as credit-impaired assets and took a more conservative forward view to provide an additional lifetime ECL of HK\$30 million during the year ended 31 December 2020, which is mainly based on the various possible scenarios of discounted cashflow of the revised repayment schedules with reference to the valuation performed by an independent firm of professionally qualified valuers.

During the Period, the Group continued to closely monitor the situation. As at 30 June 2021, the Group performed an impairment assessment under the ECL model. After making reference to a valuation performed by an independent valuer as at 30 June 2021, the Group was of the view that no further impairment losses were required.

#### Other bonds

For the remaining of the Group's portfolio of fixed income securities carried at amortised cost, management reviews the monthly investment report provided by an external investment bank, to assess if any significant increase in credit risk is identified for the rest of the portfolio. Taking into account the average cumulative issuer-weighted global default rates and average corporate debt recovery rates with credit rating profile similar to each of fixed income securities in our portfolio, the Group provided an additional ECL provision of HK\$5 million (2020: HK\$20 million) for the Period.

At 30 June 2021, the Group's net current assets amounted to HK\$3,601 million (31 December 2020: HK\$3,834 million), a decrease of 6%, which was mainly due to the negative EBITDA recorded during the Period. The current ratio, expressed as the ratio of current assets to current liabilities, was 2.5 at 30 June 2021 (31 December 2020: 2.5).

Borrowings at 30 June 2021 totalled HK\$3,762 million (31 December 2020: HK\$3,753 million) which were made up mainly by the TVB Notes and a long-term bank loan. TVB Notes, issued by TVB Finance Limited, are guaranteed by the Company and are listed in Hong Kong. The proceeds from TVB Notes had been deployed to fund the development of the digital new media business and other capital expenditures, and for general corporate purposes. At 30 June 2021, the Group's net TVB Notes balances were US\$235 million, which was kept at the same level as 31 December 2020. In July 2020, the Group drew down a 3-year unsecured term loan facility from a bank amounting to US\$250 million in preparation for redemption of the TVB Notes in October 2021. At 30 June 2021, the Group's gearing ratio, expressed as a ratio of net debt to total equity, was 13.8% (31 December 2020: 8.6%).

# OTHER ITEMS IN THE CONDENSED CONSOLIDATED STATEMENT OF FINANCIAL POSITION

Trade receivables (net of impairment loss) amounted to HK\$956 million (31 December 2020: HK\$1,096 million), a decrease of 13%, which was mainly due to more efforts on debt collection process with tighter credit control on new customers during the Period. Impairment loss provisions are calculated based on the Group's past history, existing market conditions and forward looking estimates at 30 June 2021.

Other receivables, prepayments and deposits showed a mild increase from HK\$538 million at 31 December 2020 to HK\$571 million at 30 June 2021, which was due to more advances made for programme production, for the second half of year 2021.

Trade and other payables and accruals decreased from HK\$624 million to HK\$567 million.

# EXPOSURE TO FLUCTUATIONS IN EXCHANGE RATES AND RELATED HEDGES

The Group's foreign currency exposures comprise trading and non-trading foreign currency translation exposures. Foreign exchange trading exposures mainly arise from trade receipts from overseas customers.

The Group is also exposed to currency fluctuation on translation of the accounts of overseas subsidiaries and also on the repatriation of earnings and bank borrowings, and TVB Notes. In order to mitigate the potential impact of currency movement, the Group closely monitors its foreign exchange exposures and uses suitable hedging arrangements against significant foreign currency exposures, where necessary. No forward exchange or hedging contract was entered into by the Group during the Period.

#### **SHARE OPTION SCHEME**

The Company and a wholly-owned subsidiary, Big Big e-Commerce Group Limited ("BBECGL") adopted the Share Option Scheme and the Subsidiary Share Option Scheme (collectively "Share Option Schemes") respectively on 29 June 2017. These Share Option Schemes are valid and effective for a period of ten years from the date of adoption. 17,000,000 share

options were granted by the Company under the Share Option Scheme in 2018. During the Period, no share options had been granted by the Company under the Share Option Scheme or by BBECGL under the Subsidiary Share Option Scheme respectively. As a result of the retirement/resignation of several grantees, 1,000,000 and 3,750,000 share options under the Share Option Scheme was lapsed during the year ended 31 December 2020 and during the Period respectively, with 12,250,000 share options outstanding at 30 June 2021.

#### **HUMAN RESOURCES**

At the Period end, the Group employed a total of 3,669 full-time employees (31 December 2020: 3,644), including contract artistes and staff in overseas subsidiaries. This figure excluded directors and freelance workers.

For employees in Hong Kong, different pay schemes apply to contract artistes, sales, and non-sales personnel. Contract artistes are paid either per show or per package of shows. Sales personnel are remunerated on commission-based schemes, while non-sales personnel receive monthly salaries. Discretionary bonuses may be awarded as an incentive for better performance. About 2% of the Group's manpower was employed in overseas subsidiaries and paid on scales and systems relevant to the respective localities and legislations.

Under the Share Option Schemes of the Group, options may be granted to directors and employees of the Group to subscribe for shares in the Company and in BBECGL.

From time to time, the Group organises, either in-house or with other vocational institutions, seminars, courses, and workshops on subjects of technical interests, such as industrial safety, management skills and other related studies, apart from sponsorship of training programmes that employees may enrol on their own initiatives. To sustain the long term steady supply of human resources for production, the Group has implemented a number of new initiatives during the Period targeting recruitment, training and development of talents and staff for TV production in the areas of design and construction of settings for production, make-up and costume design, with a view to ensure that the necessary skills sets are appropriately retained and developed within our business.

# CORPORATE GOVERNANCE AND OTHER INFORMATION

# COMPLIANCE WITH CORPORATE GOVERNANCE CODE

Maintaining high standards of business ethics and corporate governance practices has always been one of the Company's core objectives. The Company believes that conducting business in an open and a responsible manner serves its long-term interests and those of the stakeholders.

The Company was in compliance with the code provisions of the Corporate Governance Code as set out in Appendix 14 of the Rules Governing the Listing of Securities ("Listing Rules") on The Stock Exchange of Hong Kong Limited ("Stock Exchange") during the Period.

### COMPLIANCE WITH MODEL CODE FOR SECURITIES TRANSACTIONS BY DIRECTORS OF LISTED ISSUERS

The Company has adopted the Model Code for Securities Transactions by Directors of Listed Issuers ("Model Code") as set out in Appendix 10 of the Listing Rules, as amended from time-to-time, as the code for Directors and members of Senior Management in their dealings in the securities of the Company.

All Directors (including the Directors retired and resigned during the Period) and members of Senior Management were subject to specific enquiries by the Company as part of their bi-annual confirmations of compliance and have confirmed that they had complied with the Model Code during the Period.

#### **CHANGES IN DIRECTORS' INFORMATION**

Subsequent to the provision of the biographical details of the Directors in the latest published 2020 Annual Report of the Company and up to the date of this Interim Report, the following changes in Directors' information took place which are required to be disclosed pursuant to Rule 13.51B(1) of the Listing Rules:

Dr. William Lo Wing Yan has been appointed as an independent non-executive director of Oshidori International Holdings Limited on 11 June 2021 and OCI International Holdings Limited on 2 July 2021, the shares of these two companies are listed on the Main Board of the Stock Exchange.

Dr. Allan Zeman resigned as an independent nonexecutive director of Global Brands Group Holding Limited on 28 June 2021, the shares of which are listed on the Main Board of the Stock Exchange.

### **BOARD OF DIRECTORS AND ITS COMMITTEES**

The Company is headed by an effective Board which is charged with the duty of promoting the success of the Company by directing and supervising its affairs in a responsible manner.

The Board is the highest governing body of the Company and is supported by seven Board Committees, namely the Executive Committee, the Audit Committee, the Remuneration Committee, the Nomination Committee, the Risk Committee, the Investment Committee and the Regulatory Committee. Each of them has defined terms of reference covering its authority, duties and functions.

During the Period and up to the date of this Interim Report, the following changes to the composition of the Board and its Committees took place:

On 24 March 2021	
Audit Committee	Ms. Belinda Wong Ching Ying was appointed as a new member of the committee and Professor Caroline Wang Chia-Ling ceased to act as a member of the committee.
Nomination Committee	Mr. Thomas Hui To was appointed as the chairman of the committee, Mr. Felix Fong Wo was re-designated as a member of the committee and Dr. William Lo Wing Yan ceased to act as a member of the committee.
Risk Committee	Mr. Kenneth Hsu Kin was appointed as a new member of the committee and Professor Caroline Wang Chia-Ling ceased to act as a member of the committee.
Regulatory Committee	Mr. Felix Fong Wo was appointed as chairman of the committee, Dr. William Lo Wing Yan, Mr. Mark Lee Po On and Mr. Desmond Chan Shu Hung were appointed as members of the committee upon the establishment of committee.
On 26 May 2021	
• Board	Mr. Chen Wen Chi retired as a Non-executive Director of the Company and Professor Caroline Wang Chia-Ling retired as an Independent Non-executive Director of the Company.
	Mr. Thomas Hui To and Mr. Anthony Lee Hsien Pin (both being Non-executive Directors), Dr. William Lo Wing Yan and Dr. Allan Zeman (both being Independent Non-executive Directors) were successfully re-elected as Directors at the annual general meeting of the Company on 26 May 2021 ("2021 AGM"). Mr. Kenneth Hsu Kin was successfully elected as Director at the 2021 AGM.

# CORPORATE GOVERNANCE AND OTHER INFORMATION

On	27 May 2021	
•	Board	Mr. Mark Lee Po On resigned as Vice Chairman, Executive Director and Group Chief Executive Officer of the Company.
•	Executive Committee	Mr. Mark Lee Po On ceased to be the chairman of the committee. Mr. Thomas Hui To was appointed as the chairman of the committee and Mr. Adrian Mak Yau Kee was appointed as a new member of the committee.
•	Risk Committee	Mr. Mark Lee Po On ceased to act as a member of the committee.
•	Investment Committee	Mr. Mark Lee Po On ceased to act as a member of the committee.
•	Regulatory Committee	Mr. Mark Lee Po On ceased to act as a member of the committee.

At 30 June 2021, the Board and its Committees comprised:

Board of Directors	Also serving	Executive Committee	Audit Committee	Remuneration Committee				Regulatory Committee
Chairman and Non-execut	tive Director							
Thomas Hui To		C	-	-	C	-	М	-
Non-executive Directors								
Li Ruigang		M	_	M	_	_	_	_
Anthony Lee Hsien Pin		_	М	_	М	_	C	_
Kenneth Hsu Kin		-	-	-	-	М	-	-
Independent Non-executi	ve Directors							
William Lo Wing Yan		_	C	_	_	М	_	М
Allan Zeman		_	_	_	М	_	_	_
Felix Fong Wo		_	М	М	М	C	_	C
Belinda Wong Ching Ying		-	М	C	М	-	-	-
Senior Management								
Desmond Chan Shu Hung		_	_	_	_	_	_	М
Adrian Mak Yau Kee		M	_	_	_	_	M	_

C: Chairman of the committee

M: Member of the committee

Save as disclosed in this section, there were no other changes in the composition of the Board and its Committees during the Period and up to the date of this Interim report.

# DIRECTORS' AND CHIEF EXECUTIVE'S INTERESTS IN THE SHARES AND UNDERLYING SHARES OF THE COMPANY AND ITS ASSOCIATED CORPORATIONS

At 30 June 2021, the interests and short positions of the Directors and chief executive in the shares and underlying shares of the Company and any of its associated corporations (within the meaning of Part XV of the Securities and Futures Ordinance (Chapter 571 of the Laws of Hong Kong) ("SFO")), as recorded in the register required to be kept under Section 352 of the SFO, or as otherwise notified to the Company and the Stock Exchange pursuant to the Model Code, are set out below:

#### Long Positions in the Shares of the Company

	Number of ordinary shares held					Percentage
Name of Director	Personal interests	Family interests	Corporate interests	Other interests	Total interests	of issued shares <sup>(a)</sup>
Kenneth Hsu Kin	_	_	96,817,527 <sup>#(b)</sup>	_	96,817,527	22.10%
Li Ruigang	-	_	96,817,527 <sup>#(c)</sup>	-	96,817,527	22.10%

#### Notes:

Duplication of shareholdings occurred between parties\* shown in the table here and below under the sub-heading of "Other Persons' Interests in the Shares of the Company".

- (a) Percentage of the issued shares was based on 438,000,000 ordinary shares of the Company in issue.
- (b) Mr. Kenneth Hsu Kin ("Mr. Hsu") was deemed to be interested in these 96,817,527 shares held by Shaw Brothers Limited, an indirect wholly-owned subsidiary of Young Lion Holdings Limited, which was controlled by Mr. Hsu through Ever Port Limited (see below Note (c) under the sub-heading of "Other Persons' Interests in the Shares of the Company" for details).
- (c) Mr. Li Ruigang was deemed to be interested in these 96,817,527 shares held by Shaw Brothers Limited. Such interests were held indirectly through CMC M&E Acquisition Co. Ltd. (see below Note (d) under the sub-heading of "Other Persons' Interests in the Shares of the Company" for details).

#### Long Positions in the Underlying Shares of the Company

		Number of underlying shares held						
Name of Director	Personal interests	Family interests	Corporate interests	Other interests	Total interests	of issued shares <sup>(a)</sup>		
Thomas Hui To	2,000,000	-	_	-	2,000,000	0.46%		

### CORPORATE GOVERNANCE AND OTHER INFORMATION

#### Notes:

- (a) Percentage of the issued shares was based on 438,000,000 ordinary shares of the Company in issue.
- (b) Share options ("Options") were granted to the Director on 22 March 2018 under the share option scheme adopted by the Company on 29 June 2017. Each Option entitles the holder to subscribe for one share of the Company. Details of the share option scheme of the Company are set out on pages 26 to 28 in this Interim Report.
- (c) The exercise price of the Options granted is HK\$25.84 per share.
- (d) The validity period of the Options is 5 years, from 22 March 2018 (Date of Grant) up to 22 March 2023 (both dates inclusive).
- (e) The vesting periods of the Options are set out below:
  - (i) 20% of the Options shall be exercisable from 1 December 2018 to 22 March 2023 (both dates inclusive);
  - (ii) 20% of the Options shall be exercisable from 1 December 2019 to 22 March 2023 (both dates inclusive);
  - (iii) 20% of the Options shall be exercisable from 1 December 2020 to 22 March 2023 (both dates inclusive);
  - (iv) 20% of the Options shall be exercisable from 1 December 2021 to 22 March 2023 (both dates inclusive); and
  - (v) 20% of the Options shall be exercisable from 1 December 2022 to 22 March 2023 (both dates inclusive).

The Options are exercisable from the aforesaid dates until 22 March 2023.

#### Long Positions in the Shares of the Associated Corporation of the Company

			Percentage				
Name of associated corporation	Name of Director	Personal interests	Family interests	Corporate interests	Other interests	Total interests	of issued shares <sup>(a)</sup>
Shine Investment Limited	Li Ruigang	_	_	102 <sup>(b)</sup>	_	102	85.00%

#### Notes:

- (a) Percentage of issued shares of associated corporation was based on the total number of Class A shares of the associated corporation in issue.
- (b) These 102 shares of Shine Investment Limited were held by Shine Holdings Cayman Limited through certain corporations which were controlled by Mr. Li Ruigang.

Save for the information disclosed above, at 30 June 2021, none of the Directors or chief executive of the Company had any interests or short positions in the shares, underlying shares and debentures of the Company or any of its associated corporations (within the meaning of Part XV of the SFO) as recorded in the register required to be kept under Section 352 of the SFO, or as otherwise notified to the Company and the Stock Exchange pursuant to the Model Code.

#### OTHER PERSONS' INTERESTS IN THE SHARES OF THE COMPANY

At 30 June 2021, the interests or short positions of the persons (other than the Directors and chief executive of the Company), being 5% or more of the Company's issued shares, in the shares and the underlying shares of the Company as recorded in the register required to be kept under Section 336 of the SFO, or as otherwise notified to the Company, are set out below:

#### Long Positions in the Shares of the Company

Name	Number of shares held	Percentage of issued shares(a)
Shaw Brothers Limited <sup>(b)</sup>	96,817,527 <sup>#(c)(e)</sup>	22.10%
Young Lion Acquisition Co. Limited	96,817,527 <sup>#(c)(e)</sup>	22.10%
Young Lion Holdings Limited	96,817,527 <sup>#(c)(e)</sup>	22.10%
Ever Port Limited	96,817,527 <sup>#(c)(e)</sup>	22.10%
Brilliant Spark Holdings Limited	96,817,527 <sup>#(d)</sup>	22.10%
Gold Pioneer Worldwide Limited	96,817,527 <sup>#(d)</sup>	22.10%
GLRG Holdings Limited	96,817,527 <sup>#(d)</sup>	22.10%
CMC Inc.	96,817,527 <sup>#(d)</sup>	22.10%
CMC M&E Holdings Limited	96,817,527 <sup>#(d)</sup>	22.10%
CMC M&E Acquisition Co. Ltd.	96,817,527 <sup>#(d)(e)</sup>	22.10%
Silchester International Investors LLP	61,407,500 <sup>(f)</sup>	14.02%
Dodge & Cox	40,163,800 <sup>(f)</sup>	9.17%
Silchester International Investors International Value Equity Trust	26,307,900	6.01%

#### Notes:

Duplication of shareholdings occurred between parties\* shown in the table here and above under the sub-heading of "Directors' and Chief Executive's Interests in the Shares and Underlying Shares of the Company and its Associated Corporations".

- (a) Percentage of issued shares was based on 438,000,000 ordinary shares of the Company in issue.
- (b) Shaw Brothers Limited ("SBL") was the registered shareholder of the 96,817,527 shares of the Company.
- (c) SBL was a wholly-owned subsidiary of Young Lion Acquisition Co. Limited ("YLA"), which was in turn a wholly-owned subsidiary of Young Lion Holdings Limited ("YLH"). YLH was controlled by Ever Port Limited ("EPL"), which was in turn wholly-owned by Mr. Kenneth Hsu Kin, a Non-executive Director of the Company ("Mr. Hsu"). Therefore, YLA, YLH and EPL were deemed to be interested in the same 96,817,527 shares held by SBL.
- (d) CMC M&E Acquisition Co. Ltd. ("CMC M&E Acquisition") was deemed to be interested in the same 96,817,527 shares held by SBL. Such interests were held through its interest in YLH. CMC M&E Acquisition was a wholly-owned subsidiary of CMC M&E Holdings Limited, which was in turn a wholly-owned subsidiary of CMC Inc. CMC Inc. was a non wholly-owned subsidiary of Gold Pioneer Worldwide Limited, which held the interest in CMC Inc. directly and also held through its wholly-owned subsidiary, GLRG Holdings Limited. Gold Pioneer Worldwide Limited was wholly-owned by Brilliant Spark Holdings Limited which was in turn wholly-owned and controlled by Mr. Li Ruigang.
- (e) Mr. Hsu, EPL, CMC M&E Acquisition, YLH, YLA and SBL were the parties of an agreement ("Agreement") to hold the interest in these 96,817,527 shares of the Company. The Agreement was an agreement to which Section 317 of the SFO applied.
- (f) The interests were held in the capacity of investment managers.

Save for the information disclosed above, at 30 June 2021, no other persons (other than the Directors and chief executive of the Company) had any interests or short positions in the shares and underlying shares of the Company as recorded in the register required to be kept under Section 336 of the SFO, or as otherwise notified to the Company and the Stock Exchange.

# CORPORATE GOVERNANCE AND OTHER INFORMATION

#### **SHARE OPTION SCHEMES**

#### **Share Option Scheme of the Company**

The Company adopted a share option scheme ("TVB Option Scheme") at its annual general meeting on 29 June 2017 ("Adoption Date for TVB Option Scheme"). The TVB Option Scheme is designed to provide the scheme participants with the opportunity to acquire proprietary interests in the Company, thereby encouraging the grantees of such options to work towards enhancing the value of the Company and for the benefit of the Company and its shareholders as a whole.

Basically, the TVB Option Scheme shall be valid for ten years from the Adoption Date for TVB Option Scheme. The Board or its delegated Committee may at its discretion grant share options to eligible participants (including a director, an employee of the Company or its affiliate; a representative, manager, agent, contractor, advisor, consultant, distributor or suppliers providing service or goods to the Company or its affiliate; a customer or joint venture partner of the Company or its affiliate; a trustee of any trust established for the benefit of employees of the Company or its affiliate, any other class of participants which the Board or its delegated Committee considers to have contributed or may contribute by way of different forms of cooperation for development and growth of the Company).

As of the Adoption Date for the TVB Option Scheme and the date of this Interim Report, the number of shares of the Company issuable pursuant to the TVB Option Scheme was 43,800,000 shares (equivalent to 10% of the total issued shares of the Company on the Adoption Date for TVB Option Scheme and the date of this Interim Report). The Company may, at any time, refresh such limit, subject to shareholders' approval up to 30% of the total issued shares of the Company at the time.

Details of movement in the Options during the Period are set out below:

				Number of O	ptions held				Closing	
Name of grantee D	Date of grant	Outstanding at 1 January 2021	Granted during the Period	Exercised during the Period	Cancelled during the Period	Lapsed during the Period	Outstanding at 30 June 2021	Exercise price per share	price of the Company's shares at the date of grant	Exercise period
Directors										
Thomas Hui To <sup>(c)</sup>	22 March 2018	2,000,000	_	_	_	_	2,000,000	HK\$25.84	HK\$25.60	Note (b)
Mark Lee Po On <sup>(c)</sup>	22 March 2018	2,000,000	-	-	-	2,000,000	-	HK\$25.84	HK\$25.60	Note (b)
Sub-total		4,000,000	-	-	-	2,000,000	2,000,000			
Employees (In aggregate)	22 March 2018	8,500,000	-	-	-	1,250,000	7,250,000	HK\$25.84	HK\$25.60	Note (b)
Sub-total		8,500,000	-	-	-	1,250,000	7,250,000			
Employees of subsidiaries (In aggregate)	22 March 2018	3,000,000	-	-	-	-	3,000,000	HK\$25.84	HK\$25.60	Note (b)
Sub-total		3,000,000	-	-	-	-	3,000,000			
Other participant	22 March 2018	500,000	-	-	-	500,000	-	HK\$25.84	HK\$25.60	Note (b)
Sub-total		500,000	-	-	-	500,000	_			
Total		16,000,000	-	-	-	3,750,000	12,250,000			

#### Notes:

- (a) The validity period of the Options is 5 years, from 22 March 2018 (Date of Grant) up to 22 March 2023 (both dates inclusive).
- (b) The vesting periods of the Options are set out below:
  - (i) 20% of the Options shall be exercisable from 1 December 2018 to 22 March 2023 (both dates inclusive);
  - (ii) 20% of the Options shall be exercisable from 1 December 2019 to 22 March 2023 (both dates inclusive);
  - (iii) 20% of the Options shall be exercisable from 1 December 2020 to 22 March 2023 (both dates inclusive);
  - (iv) 20% of the Options shall be exercisable from 1 December 2021 to 22 March 2023 (both dates inclusive); and
  - (v) 20% of the Options shall be exercisable from 1 December 2022 to 22 March 2023 (both dates inclusive).

The Options are exercisable from the aforesaid dates until 22 March 2023.

(c) The Options granted to the Directors namely, Mr. Thomas Hui To and the former Director Mr. Mark Lee Po On, had been approved by the Board of Directors (including all Independent Non-executive Directors) at its meeting on 22 March 2018.

The exercise price/subscription price in respect of any options must be at least the higher of (a) the closing price of the shares as shown in the daily quotations sheet of the Stock Exchange on the relevant date of grant (which must be a business day) in respect of such Option; and (b) the average of the closing price of the shares as shown in the daily quotations sheet of the Stock Exchange for the five business days immediately preceding the relevant date of grant in respect of such Option.

The Company offered to grant the Options ("Offer") and each grantee accepted the offer of the Options of all the shares set out in their respective offer letters on 22 March 2018 by paying the Company HK\$1.00 as consideration for the acceptance of the Offer. Each Option entitles the holder to subscribe for one share of the Company.

The maximum entitlement of each eligible participant (including both exercised and outstanding Options) in any 12-month period shall not exceed 1% of the shares in issue at the relevant time. For options granted or to be granted to a substantial shareholder or an independent non-executive director of the Company or any of their respective associates, the said limit is 0.1% of the shares in issue and HK\$5 million in aggregate value. Any further grant of share options in excess of such limits shall be subject to shareholders' approval at general meeting.

No options were granted, exercised, cancelled or lapsed under TVB Option Scheme during the Period except for the Options granted to Mr. Mark Lee Po On, a former Executive Director of the Company, certain former employees of the Company and other participant were lapsed during the Period. Details of the Options is set out in Note 18 to the condensed consolidated financial information.

#### Subsidiary Share Option Scheme of Big Big e-Commerce Group Limited ("BBECGL")

The Company approved the adoption of a share option scheme of its subsidiary, BBECGL ("Subsidiary Option Scheme") at its annual general meeting on 29 June 2017 ("Adoption Date for Subsidiary Option Scheme"). The Subsidiary Option Scheme is designed to provide the Subsidiary Option Scheme participants with the opportunity to acquire proprietary interests in BBECGL, thereby encouraging the grantees of such options to work towards enhancing the value of BBECGL and for the benefit of BBECGL and its shareholders as a whole.

Basically, the Subsidiary Option Scheme shall be valid for ten years from the Adoption Date for Subsidiary Option Scheme. The board of directors of BBECGL ("BBECGL Board") or its delegated committee may at its discretion grant share options to eligible participants (including a director, an employee of BBECGL or its affiliate; a representative, manager, agent, contractor, advisor, consultant, distributor or suppliers to provide service or goods to BBECGL or its affiliate; a customer or joint venture partner of BBECGL or its affiliate; a trustee of any trust established for the benefit of employees of BBECGL or its affiliate, any other class of participants which BBECGL Board or its delegated committee considers to have contributed or may contribute by way of different forms of cooperation for development and growth of BBECGL).

# CORPORATE GOVERNANCE AND OTHER INFORMATION

No share options were granted, exercised, cancelled or lapsed under the Subsidiary Option Scheme since the Adoption Date for Subsidiary Option Scheme.

Save as the information disclosed above in relation to the TVB Option Scheme and the Subsidiary Option Scheme, at no time during the Period was the Company, its parent company or any of its subsidiaries or fellow subsidiaries a party to any arrangements to enable the Directors of the Company to acquire benefits by means of acquisition of shares in, or debentures of, the Company or any other body corporate.

# DISCLOSURES PURSUANT TO RULES 13.20 AND 13.22 OF THE LISTING RULES

#### **SMI Holdings Group Limited**

As at 30 June 2021, the Group had provided the following financial assistance to SMI Holdings Group Limited ("SMI"), a company previously listed on the Stock Exchange (stock code: 00198) and the listing of its shares was cancelled on 14 December 2020 and an independent third party of the Group, which in aggregate exceeded 8% under the assets ratio (as defined under Chapter 14 of the Listing Rules) and hence constituted an advance to an entity under Rule 13.13 of the Listing Rules:

 US\$23,000,000 9.5% unsecured redeemable fixed coupon bonds issued by SMI ("Bonds")

In April 2018, the Company subscribed for the Bonds which are unsecured and bear an interest rate of 9.5% per annum payable semi-annually. The Bonds would mature in 2020 (extendable to 2021 by mutual agreement).

Unless early redeemed with the consent of the Company, the Bonds would be redeemed on the maturity date at the aggregate amount of (i) the principal amount of the outstanding Bonds and (ii) all accrued and unpaid interest on or prior to the maturity date.

 US\$83,000,000 7.5% secured redeemable convertible bonds issued by SMI ("Convertible Bonds")

In May 2018, the Company subscribed for the Convertible Bonds which are secured by a share charge in respect of the entire share capital of SMI International Cinemas Limited, a whollyowned subsidiary of SMI, and bear an interest rate of 7.5% per annum payable semi-annually. The Convertible Bonds would mature in 2020 (extendable to 2021 by mutual agreement).

Unless otherwise redeemed, converted or cancelled, the Convertible Bonds would be redeemed on the maturity date at the aggregate amount of (i) the principal amount of the outstanding Convertible Bonds and (ii) the remainder of (a) an amount equal to an annual return of 11% per annum (calculated on the principal amount of the outstanding Convertible Bonds for the period from and including the issue date up to but excluding the maturity date) minus (b) all interest paid on or prior to the maturity date.

Without prejudice to the foregoing, SMI may at any time after expiry of 6 months from the issue date but not less than 14 business days prior to the maturity date, by giving not less than 10 days' or more than 30 days' notice to the bondholder(s), redeem all or part of the Convertible Bonds, at the redemption price in the aggregate amount of (i) the principal amount of the outstanding Convertible Bonds and (ii) the remainder of (a) an amount equal to an annual return of 11% per annum (calculated on the principal amount of the outstanding Convertible Bonds for the period from and including the issue date up to but excluding the redemption date) minus (b) all interest paid on or prior to the redemption date.

For details and the latest development of the above advances to SMI, please refer to the Company's announcement dated 2 May 2018 and Notes 9(b) and 10 to the condensed consolidated financial information. As at 30 June 2021, the outstanding principal of the above advances remained as US\$106,000,000.

#### **Imagine Tiger Television LLC**

As at 30 June 2021, the Group had provided other financial assistance to certain affiliated companies (as defined under the Listing Rules), which in aggregate exceeded 8% under the assets ratio. The financial assistance provided to Imagine Tiger Television LLC ("ITT") (a 50% owned joint venture of the Group) also constituted an advance to an entity under Rule 13.13 of the Listing Rules.

In July 2017, the Group subscribed for the promissory note issued by ITT in the aggregate principal amount of US\$66,666,667 ("Promissory Note"). The Promissory Note is unsecured and bears an interest rate of 12% per annum payable annually and will mature in July 2032. ITT may repay the outstanding principal under the Promissory Note in whole or in part from time to time, provided that any repayment during the period of four years from 26 July 2017 shall be subject to the prior approval of the board of directors of ITT. For details of the Promissory Note, please refer to the Company's announcement dated 26 July 2017. With effect from 1 July 2019, a conversion of the Group's equity contribution of US\$7,741,579 into a loan to ITT was executed, which accumulated the Promissory Note to ITT with an amount of US\$74,408,246 and remained outstanding as at 30 June 2021.

Pursuant to Rule 13.22 of the Listing Rules, a combined statement of financial position of the Company's affiliated companies with financial assistance from the Group and the Group's attributable interest in those affiliated companies as at 30 June 2021 are presented as follows:

	Combined statement of financial position HK\$'000	The Group's attributable interest HK\$'000
Non-current assets	_	
Current assets	605,579	598,675
Current liabilities	(241,641)	(217,683)
Net current assets	363,938	380,992
Total assets less current liabilities	363,938	380,992
Non-current liabilities	(794,878)	(794,878)
Less: unrecognised share of loss		390,208
Net liabilities	(430,940)	(23,678)

# CORPORATE GOVERNANCE AND OTHER INFORMATION

#### **REVIEW OF INTERIM RESULTS**

The condensed consolidated financial information for the Period has not been audited, but has been reviewed by PricewaterhouseCoopers, the external auditor of the Company, whose report is set out on page 63 of this Interim Report. The Audit Committee of the Board has reviewed with Management the accounting principles and practices adopted by the Group and discussed financial reporting matters, including a review of the unaudited condensed consolidated financial information and this Interim Report.

#### **INTERIM DIVIDEND**

No interim dividend was declared by the Board for the six months ended 30 June 2021.

# PURCHASE, SALE OR REDEMPTION OF THE COMPANY'S LISTED SECURITIES

The Company had not redeemed, and neither had the Company nor any of its subsidiaries, purchased or sold any of the Company's listed securities during the Period.

#### **INTERIM REPORT**

This Interim Report containing all the information required by the Listing Rules is published on the designated issuer website of the Stock Exchange (www.hkexnews.hk) and the website of the Company (https://corporate.tvb.com).

# FINANCIAL INFORMATION

# **CONDENSED CONSOLIDATED STATEMENT OF FINANCIAL POSITION**

AS AT 30 JUNE 2021

	Note	30 June 2021 Unaudited HK\$'000	31 December 2020 Audited HK\$'000
ASSETS			
Non-current assets			
	7	1 500 266	1 610 055
Property, plant and equipment	7	1,508,266	1,610,955
Investment properties Intangible assets	7	8,125	8,447
		232,301	219,608
Interests in joint ventures	8	873,108	824,706
Interests in associates		173,137	171,868
Financial assets at fair value through other comprehensive income	•	17,052	12,052
Bond securities at amortised cost	9	369,276	440,895
Financial assets at fair value through profit or loss	10	-	
Deferred income tax assets		225,656	144,169
Prepayments	11	23,169	31,360
Total non-current assets		3,430,090	3,464,060
Current assets			
Programmes and film rights		1,312,786	1,267,06
Stocks		24,981	27,18
Trade and other receivables, prepayments and deposits	11	1,535,952	1,646,75
Movie investments	''	18,152	19,45
Tax recoverable		160	2,21
Bond securities at amortised cost	9		69,66
	9	35,984	
Bank deposits maturing after three months		2,000,800	1,997,763
Cash and cash equivalents		1,120,630	1,337,63
Total current assets		6,049,445	6,367,73
Total assets		9,479,535	9,831,795
EQUITY			
Equity attributable to equity holders of the Company			
	12	664.044	664.04
Share capital Other reserves		664,044	664,04
	13	179,659	175,644
Retained earnings		4,003,546	4,286,413
		4,847,249	5,126,10
Non-controlling interests		179,736	171,914
Total equity		5,026,985	5,298,015

# FINANCIAL INFORMATION

# CONDENSED CONSOLIDATED STATEMENT OF FINANCIAL POSITION

AS AT 30 JUNE 2021

	Note	30 June 2021 Unaudited HK\$'000	31 December 2020 Audited HK\$'000
LIABILITIES			
Non-current liabilities			
Borrowings	15	1,938,166	1,934,958
Lease liabilities	16	22,028	9,505
Deferred income tax liabilities		43,574	55,436
Total non-current liabilities		2,003,768	1,999,899
Current liabilities			
Trade and other payables and accruals	14	566,690	624,392
Current income tax liabilities		29,011	61,524
Borrowings	15	1,823,713	1,817,689
Lease liabilities	16	29,368	30,276
Total current liabilities		2,448,782	2,533,881
Total liabilities		4,452,550	4,533,780
Total equity and liabilities		9,479,535	9,831,795

The notes on pages 37 to 62 form an integral part of this condensed consolidated financial information.

# **CONDENSED CONSOLIDATED INCOME STATEMENT**

FOR THE SIX MONTHS ENDED 30 JUNE 2021

		Unaudited Six months ended 30 June			
	Note	2021	2020		
		HK\$'000	HK\$'000		
Dougraus	6	1 240 222	1 226 276		
Revenue Cost of sales	6	1,248,222 (935,775)	1,226,276 (965,548)		
Cuasa mualit		212 447	260 720		
Gross profit Other revenues		312,447 8,844	260,728 37,100		
Interest income		78,450	61,801		
Selling, distribution and transmission costs		(299,083)	(289,387		
General and administrative expenses		(361,946)	(391,436)		
Other gains, net		710	5,744		
(Loss)/gain on disposal of bond securities at amortised cost		(746)	13,884		
Impairment loss on financial assets at amortised cost		(8,294)	(21,274		
Finance costs	19	(60,438)	(40,266		
Share of (losses)/profits of joint ventures		(3)	868		
Loss before income tax	17	(330,059)	(362,238		
Income tax credit	20	52,959	73,899		
Loss for the period		(277,100)	(288,339		
(Loss)/profit attributable to:					
Equity holders of the Company		(283,508)	(293,050		
Non-controlling interests		6,408	4,711		
		(277,100)	(288,339		
Loss per share (basic and diluted)					
for loss attributable to equity holders					
of the Company during the period	21	HK\$(0.65)	HK\$(0.67)		

The notes on pages 37 to 62 form an integral part of this condensed consolidated financial information.

# FINANCIAL INFORMATION

### CONDENSED CONSOLIDATED STATEMENT OF COMPREHENSIVE INCOME

FOR THE SIX MONTHS ENDED 30 JUNE 2021

	Unauc Six months end	
	2021 HK\$'000	2020 HK\$'000
Loss for the period	(277,100)	(288,339)
Other comprehensive income/(loss):		
Items that may be reclassified to profit or loss:		
Exchange differences on translation of foreign operations		
– Subsidiaries	6,437	(12,173)
– Joint ventures	(271)	1,011
Share of other comprehensive income/(loss) of an associate	1,269	(2,887)
Other comprehensive income/(loss) for the period, net of tax	7,435	(14,049)
Total comprehensive loss for the period	(269,665)	(302,388)
Total comprehensive (loss)/income attributable to:		
Equity holders of the Company	(277,487)	(304,539)
Non-controlling interests	7,822	2,151
Total comprehensive loss for the period	(269,665)	(302,388)

The notes on pages 37 to 62 form an integral part of this condensed consolidated financial information.

## **CONDENSED CONSOLIDATED STATEMENT OF CHANGES IN EQUITY**

FOR THE SIX MONTHS ENDED 30 JUNE 2021

				Unaud	ited		
		Attributable	e to equity ho	lders of the C	ompany		
	Note	Share capital HK\$'000	Other reserves HK\$'000	Retained earnings HK\$'000	Total HK\$'000	Non- controlling interests HK\$'000	Total equity HK\$′000
Balance as at 1 January 2020		664,044	132,908	4,654,654	5,451,606	137,056	5,588,662
Comprehensive income/(loss): Loss for the period Other comprehensive income/(loss): Exchange differences on translation of foreign operations		-	-	(293,050)	(293,050)	4,711	(288,339)
<ul><li>Subsidiaries</li></ul>		-	(9,613)	_	(9,613)	(2,560)	(12,173)
<ul> <li>Joint ventures</li> <li>Share of other comprehensive</li> </ul>		_	1,011	-	1,011	-	1,011
loss of an associate		_	(2,887)	_	(2,887)	_	(2,887)
Total comprehensive loss, net of tax, for the period ended 30 June 2020		_	(11,489)	(293,050)	(304,539)	2,151	(302,388)
Transactions with owners: Share-based payments Transferred to legal reserve 2019 final dividends paid	13 13	- - -	4,826 2,372 –	- (2,372) (87,600)	4,826 - (87,600)	- - -	4,826 - (87,600)
Total transactions with owners		-	7,198	(89,972)	(82,774)	-	(82,774)
Balance at 30 June 2020		664,044	128,617	4,271,632	5,064,293	139,207	5,203,500
Balance as at 1 January 2021		664,044	175,644	4,286,413	5,126,101	171,914	5,298,015
Comprehensive income/(loss): Loss for the period Other comprehensive income/(loss): Exchange differences on translation of foreign operations		-	-	(283,508)	(283,508)	6,408	(277,100)
<ul><li>Subsidiaries</li><li>Joint ventures</li></ul>		- -	5,023 (271)	- -	5,023 (271)	1,414 -	6,437 (271)
Share of other comprehensive income of an associate		-	1,269	_	1,269	_	1,269
Total comprehensive loss, net of tax, for the period ended 30 June 2021		_	6,021	(283,508)	(277,487)	7,822	(269,665)
Transactions with owners: Share-based payments Transferred to legal reserve	13 13	- -	(8,875) 6,869	7,510 (6,869)	(1,365) -	- -	(1,365) –
Total transactions with owners		_	(2,006)	641	(1,365)	-	(1,365)
Balance at 30 June 2021		664,044	179,659	4,003,546	4,847,249	179,736	5,026,985

The notes on pages 37 to 62 form an integral part of this condensed consolidated financial information.

## **CONDENSED CONSOLIDATED STATEMENT OF CASH FLOWS**

FOR THE SIX MONTHS ENDED 30 JUNE 2021

		Unaudite Six months ende	
	Note	2021 HK\$'000	2020 HK\$'000
Cash flows from operating activities			
Cash used in operations	23	(127,179)	(40,811
Hong Kong tax paid	23	(39,125)	(7,183
Overseas tax (paid)/refunded		(32,731)	943
Overseus tux (puid)/Terdifided		(32,731)	7-13
Net cash used in operating activities		(199,035)	(47,051
Cash flows from investing activities			
Purchases of property, plant and equipment		(32,562)	(52,181
Additions of intangible assets		(41,390)	(38,754
Proceeds from disposal/redemption of bond			
securities at amortised cost		100,003	436,911
Investment in a joint venture		-	(150
Investment in financial assets at fair value through			
other comprehensive income		(5,000)	-
Increase in bank deposits maturing after three months		(3,037)	(87,409
Net proceeds from disposal of properties		_	63,224
Proceeds from disposal of property, plant and equipment		488	623
Return of investment costs in financial assets at fair value through			
other comprehensive income		_	7,905
Decrease in movie investments		1,302	3,335
Interest received		33,107	37,446
Net cash generated from investing activities		52,911	370,950
Cash flows from financing activities			
Repayment of bank loans		_	(342,716
Purchase of Notes		_	(45,411
Interest paid		(57,144)	(36,563
Principal elements of lease payments		(18,487)	(21,612
Dividends paid to equity holders of the Company		-	(87,600
Net cash used in financing activities		(75,631)	(533,902
		(204)	(24.2.2.2
Net decrease in cash and cash equivalents		(221,755)	(210,003
Cash and cash equivalents at 1 January		1,337,635	1,105,611
Effect of foreign exchange rate changes		4,750	(12,446
Cash and cash equivalents at 30 June		1,120,630	883,162
Analysis of cash and cash equivalents:			
Cash at bank and on hand		354,593	317,913
Short-term bank deposits maturing within three months		766,037	565,249
		1,120,630	883,162

The notes on pages 37 to 62 form an integral part of this condensed consolidated financial information.

## NOTES TO THE CONDENSED CONSOLIDATED FINANCIAL INFORMATION

#### 1 GENERAL INFORMATION

Television Broadcasts Limited (the "Company") and its subsidiaries are collectively referred to as the Group in the condensed consolidated financial information. The principal activities of the Company are terrestrial television broadcasting, together with programme production and other television-related activities.

The Company is a limited liability company incorporated and listed in Hong Kong. Its registered office is at TVB City, 77 Chun Choi Street, Tseung Kwan O Industrial Estate, Kowloon, Hong Kong.

This condensed consolidated financial information is presented in Hong Kong dollars, unless otherwise stated. This condensed consolidated financial information was approved for issue on 25 August 2021.

The financial information relating to the year ended 31 December 2020 that is included in the condensed consolidated financial information for the six months ended 30 June 2021 as comparative information does not constitute the Company's statutory annual consolidated financial statements for that year but is derived from those financial statements. Further information relating to these statutory financial statements required to be disclosed in accordance with section 436 of the Hong Kong Companies Ordinance (Cap. 622) is as follows:

The Company has delivered the financial statements for the year ended 31 December 2020 to the Registrar of Companies as required by section 662(3) of, and Part 3 of Schedule 6 to, the Hong Kong Companies Ordinance (Cap. 622).

The Company's auditor has reported on those financial statements. For the year ended 31 December 2020, the auditor's report was qualified but did not contain a statement under sections 406(2), 407(2) and (3) of the Hong Kong Companies Ordinance (Cap. 622).

This condensed consolidated financial information has not been audited, but has been reviewed by the Audit Committee of the Company, and by PricewaterhouseCoopers, our Auditor, in accordance with the Hong Kong Standard on Review Engagements 2410 "Review of Interim Financial Information Performed by the Independent Auditor of the Entity" issued by the Hong Kong Institute of Certified Public Accountants ("HKICPA").

## **2 BASIS OF PREPARATION**

This unaudited condensed consolidated financial information for the six months ended 30 June 2021 has been prepared in accordance with Hong Kong Accounting Standard ("HKAS") 34 "Interim Financial Reporting" issued by the HKICPA. The unaudited condensed consolidated financial information should be read in conjunction with the annual financial statements for the year ended 31 December 2020, which were prepared in accordance with Hong Kong Financial Reporting Standards ("HKFRSs").

## NOTES TO THE CONDENSED CONSOLIDATED FINANCIAL INFORMATION

#### 3 ACCOUNTING POLICIES

The accounting policies applied and methods of computation used in the preparation of these interim accounts are consistent with those used in the financial statements for the year ended 31 December 2020.

Taxes on income in the interim periods are accrued using the tax rate that would be applicable to the expected total annual earnings.

## (a) New and amended standards adopted by the Group

A number of amendments to HKFRSs became applicable for the current reporting period. The Group did not have to change its accounting policies or make retrospective adjustments as a result of adopting these standards.

## (b) Impact of standards issued but not yet applied by the Group

The Group has not early adopted new or revised standards, amendments to standards and interpretations that have been issued but are not yet effective for the accounting period ending 31 December 2021. The Group is in the process of making an assessment of the likely impact of these new or revised standards, amendments to standards and interpretations to the Group's results and financial position in the period of initial application.

#### 4 ESTIMATES

The preparation of condensed consolidated financial information requires management to make judgements, estimates and assumptions that affect the application of accounting policies and the reported amounts of assets and liabilities, income and expense. Actual results may differ from these estimates.

In preparing this condensed consolidated financial information, the significant judgements made by management in applying the Group's accounting policies and the key sources of estimation uncertainty were the same as those that applied to the consolidated financial statements for the year ended 31 December 2020.

#### 5 FINANCIAL RISK MANAGEMENT AND FINANCIAL INSTRUMENTS

#### 5.1 Financial risk factors

The Group's activities expose it to a variety of financial risks: market risk (including foreign exchange risk and interest rate risk), credit risk and liquidity risk.

The interim condensed consolidated financial information does not include all financial risk management information and disclosures required in the annual financial statements, and should be read in conjunction with the Group's annual financial statements for the year ended 31 December 2020.

There have been no changes in any risk management policies since the year end.

## 5.2 Credit risk

Compared to the year end, except bond securities at amortised cost as described in Note 9, there was no material change in the Group's credit risk.

## 5.3 Fair value estimation

Financial instruments that are measured in the condensed consolidated statement of financial position at fair value are analysed by below valuation method. The different methods have been defined as follows:

- (a) Quoted prices (unadjusted) in active markets for identical assets or liabilities (level 1);
- (b) Inputs other than quoted prices included in level 1 that are observable for the asset or liability, either directly (that is, as prices) or indirectly (that is, derived from prices) (level 2); and
- (c) Inputs for the asset or liability that are not based on observable market data (that is, unobservable inputs) (level 3).

As at 30 June 2021 and 31 December 2020, the fair value measurement of the Group's financial assets at fair value through other comprehensive income ("FVOCI") and fair value through profit or loss ("FVPL") is classified in level 3.

Financial assets at FVOCI comprise unlisted equity investment without an active market. The Group establishes the fair value of the unlisted equity investments by using valuation techniques including market comparison method by comparison to the prices at which other similar business nature companies, and the adjusted net assets value method.

The major methods and assumptions used in estimating the fair values of financial assets at FVPL are detailed in Note 10.

The Group's policy is to recognise transfer into and out of fair value hierarchy levels as at the end of the reporting period. There was no transfer between categories during the period.

## NOTES TO THE CONDENSED CONSOLIDATED FINANCIAL INFORMATION

## **6 REVENUE AND SEGMENT INFORMATION**

The Group is principally engaged in terrestrial television broadcasting with programme production, myTV SUPER, Big Big Channel and e-Commerce business, programme licensing and distribution, overseas pay TV and TVB Anywhere, and other activities.

For management purposes and in a manner consistent with the way in which information is reported internally to the Group's Senior Management and board of directors for the purposes of making decisions about resource allocation and performance assessment, the Group presents its operating segment information based on these core businesses.

The Group has following reportable segments:

(a)	Hong Kong TV broadcasting	-	broadcasting of television programmes and commercials on terrestrial TV platforms and production of programmes and co-produced dramas
(b)	myTV SUPER	-	operation of myTV SUPER OTT service and website portals
(c)	Big Big Channel and e-Commerce business	-	Big Big e-Commerce (online social media platform), Big Big Shop (e-commerce platform), music entertainment, event and digital marketing
(d)	Programme licensing and distribution	-	distribution of television programmes and channels to telecast, video and new media operators in Mainland China, Malaysia, Singapore and other countries
(e)	Overseas pay TV and TVB Anywhere	-	provision of pay television and OTT services to subscribers in most part of the world targeting Chinese and other Asian audiences
(f)	Other activities	-	property investment and other services
(g)	Corporate support	-	financing services, and new media platforms development and IT support services for the Group

The segments are managed separately according to the nature of products and services provided. Segment performance is evaluated based on operating results which in certain respects, as explained in the table below, is measured differently from the results before income tax in the condensed consolidated financial information.

Revenue comprises income from advertisers net of agency deductions, licensing income, subscription income, co-production income, as well as other income from e-commerce income, digital marketing and event income, music entertainment income, talent management fee income, facility rental income and other service fee income.

The Group's inter-segment transactions mainly consist of licensing of programmes and film rights and provision of services. Licensing of programmes and film rights were entered into at similar terms as that contracted with third parties. The services provided are charged on a cost plus basis or at similar terms as that contracted with third parties.

REVENUE AND SEGMENT INFORMATION (continued)

9

An analysis of the Group's revenue and results for the period by operating segment is as follows:

		B big	Big B	BigB	. <u>6</u>			Š	Six months ended 30 June	led 30 June								
	Hong Kong TV broadcasting 2021 20HK\$''000 HK\$''	asting 2020 HK\$'000	myTV SL 2021 HK\$'000	<b>SUPER</b> 2020 HK\$'000	and e-Commerce business 2021 2021 HK\$'000 HK\$'00	0.0	Programme licensing Overseas pay TV and and distribution TVB Anywhere 2021 2020 2021 2020 HK\$'000 HK\$'000 HK\$'000	licensing (bution 2020 HK\$'000	Overseas pay TV ai TVB Anywhere 2021 20 HK\$'00 HK\$'0		Other activities 2021 20. HK\$'000 HK\$'0	9 9	Corporate support 2021 2021 HK\$'000 HK\$'00	upport 2020 HK\$'000	Elimination 2021 Z HK\$'000 HK\$	tion 2020 HK\$'000	Total 2021 HK\$′000	2020 HK\$'000
Revenue Iiming of revenue recognition: At a point in time Over time	2,670 597,382	901	2,062	2,201	17,736 34,505	15,058	88,265	130,552 195,447	1,468	73,699	13,207	2,035	1 1	1 1	1 1	1 1	112,201	148,712 1,077,564
	600,052	560,998 16,246	189,414 12,552	201,821	52,241 52,376	61,724 33,672	302,572 30,925	325,999 29,780	90,736	73,699	13,207	2,035	68,354	59,601	_ (187,481)	- 1 (153,312)	1,248,222 1,226,276 -	,226,276
	619,731	577,244	201,966	213,845	104,617	95,396	333,497	355,779	94,036	75,499	13,502	2,224	68,354	59,601	(187,481)	(187,481) (153,312) 1,248,222 1,226,276	,248,222	,226,276
Reportable segment (loss)/profit before the following items Impairment loss on and (loss)/gain	(404,647)	(404,647) (509,237)	(43,677)	1,324	18,030	30,608	144,800	142,802	12,206	(2,795)	(1,265)	(1,555)	(97,055)	(74,519)	I	1	(371,608)	(413,372)
on disposal of bond securities at amortised cost Gain on disposal of properties	(5,746)	(6,116)	1 1	1 1	1 1	1 1	1 1	1 1	1 1	1 1	1 1	26,931	1 1	1 1	1 1	1 1	(5,746)	(6,116) 26,931
Reportable segment (loss)/profit	(410,393)	(515,353)	(43,677)	1,324	18,030	30,608	144,800	142,802	12,206	(2,795)	(1,265)	25,376	(97,055)	(74,519)	1	1	(377,354)	(392,557)
Interest income* Finance costs Depreciation and amortisation Additions to non-current assets*	63,675 (381) (115,174) 51,747	65,158 (1,861) (118,987) 39,544	(14) (39,909) 8,117	9 (27) (38,522) 10,277	107 (13) (3,181) 318	1 (36) (3,154) 243	4,377 (97) (7,198) 2,083	3,604 (120) (7,339) 5,006	9 (4) (2,684) 55	60 (3) (3,573) 2,553	330 - (1,938) 46	225 (1) (1,907) 229	- (97,275) (31,847) 43,054	- (74,925) (22,137) 36,129	(37,346) 37,346 -	(36,707) 36,707	31,152 (60,438) (201,931) 105,420	32,350 (40,266) (195,619) 93,981

Non-current assets comprise property, plant and equipment, investment properties and intangible assets (including prepayments related to capital expenditure, if any).

excluding interest income from a joint venture.

## NOTES TO THE CONDENSED CONSOLIDATED FINANCIAL INFORMATION

## 6 REVENUE AND SEGMENT INFORMATION (continued)

A reconciliation of reportable segment loss to loss before income tax is provided as follows:

	Six months en	ded 30 June
	2021 HK\$'000	2020 HK\$'000
Reportable segment loss Interest income from a joint venture Share of (losses)/profits of joint ventures	(377,354) 47,298 (3)	(392,557) 29,451 868
Loss before income tax	(330,059)	(362,238)

An analysis of the Group's revenue from external customers for the period by geographical location is as follows:

	Six months ende	ed 30 June
	2021	2020
	HK\$'000	HK\$'000
Hong Kong	742,335	667,820
Mainland China	298,346	355,881
Malaysia and Singapore	88,027	99,143
USA and Canada	57,223	55,342
Vietnam	16,700	16,140
Macau	11,710	8,254
Australia	6,841	5,097
Europe	4,413	3,624
Other territories	22,627	14,975
	1,248,222	1,226,276

## 7 CAPITAL EXPENDITURE

	Property, plant and equipment HK\$'000	Investment properties HK\$'000	Intangible assets HK\$'000
As at 1 January 2020	1,853,928	28,981	191,616
Additions	56,224	20,501	38,754
Disposals (Note 7(b))	(14,056)	(22,676)	-
Depreciation and amortisation (Note 17)	(175,473)	(335)	(19,811)
Exchange differences	(898)	(14)	37
As at 30 June 2020	1,719,725	5,956	210,596
As at 1 January 2021	1,610,955	8,447	219,608
Additions	72,221	_	41,390
Disposals	(2,402)	_	_
Depreciation and amortisation (Note 17)	(172,823)	(389)	(28,719)
Exchange differences	315	67	22
As at 30 June 2021	1,508,266	8,125	232,301

## Notes:

## (a) Leases

The condensed consolidated statement of financial position shows the following amounts recognised in the property, plant and equipment relating to leases:

	30 June 2021 HK\$'000	31 December 2020 HK\$'000
Right-of-use assets Properties Equipment Leasehold land and land use right	43,208 10,450 161,109	29,677 10,889 164,723
Leasenoid land and land ase fight	214,767	205,289

Additions to the right-of-use assets during the period ended 30 June 2021 were HK\$31,468,000 (2020: HK\$3,046,000).

(b) During the period ended 30 June 2020, the Group disposed of properties with carrying amount of HK\$36,293,000 with a disposal gain of HK\$26,931,000.

## NOTES TO THE CONDENSED CONSOLIDATED FINANCIAL INFORMATION

#### 8 INTERESTS IN JOINT VENTURES

	30 June 2021 HK\$′000	31 December 2020 HK\$'000
Non-current		
Investment costs (note)	205,450	205,178
Funds advanced to joint ventures	20,231	20,231
Less: accumulated share of losses	(222,546)	(222,271)
	3,135	3,138
Loan to a joint venture (note)	577,631	576,869
Interest receivable from a joint venture (note)	305,842	258,199
Less: impairment loss on receivables from a joint venture (note)	(13,500)	(13,500)
	869,973	821,568
	873,108	824,706

#### Note:

In July 2017, the Group entered into the agreement with Imagine Holding Company LLC ("Imagine") in relation to the formation of a joint venture company, namely Imagine Tiger Television, LLC ("ITT"), on a 50:50 basis between both parties. The purpose of ITT is to finance the development and production of a slate of television projects whether developed and/or produced by Imagine alone or with third-party co-financiers/co-production partners. The Group has contributed to the capital of ITT in an amount of US\$33,333,000 as to 50% of the equity interests in ITT and has provided a loan to ITT in an amount of US\$66,667,000 in the form of the Promissory Note. The Promissory Note is unsecured and bears an interest rate of 12% per annum and will mature in July 2032. Interest and principal of the Promissory Note will not become payable unless ITT has distributable cash as defined in the agreement. Imagine shall not be making any capital contribution to ITT but shall contribute inkind in the form of production expertise as it has the duty to manage and control the business and affairs of ITT and all creative and production decisions with respect to the television projects financed by ITT. With reference to this capital contribution arrangement, the Group would share 100% of ITT's result until ITT has accumulated a positive balance of retained earnings. When the Group's equity interests in ITT has reduced to zero, the Group would not recognise further losses. With effect from 1 July 2019, a conversion of the Group's equity contribution of US\$7,742,000 into a loan to ITT was executed, which accumulated the loan to ITT with an amount of US\$74,409,000.

As at 30 June 2021 and 31 December 2020, the carrying amounts of the loan and receivables from ITT approximated their fair values. The receivables are not yet due from ITT and management do not expect deterioration in the operating results of ITT based on its cash flow forecast, the Group considered the credit risk of default for ITT was low. The maximum exposure to credit risk is the carrying values of the loan and receivables above. In addition, management is closely monitoring the development of the COVID-19 outbreak and evaluate its possible impact on ITT's operating results. Therefore, a provision equal to 12-month expected credit loss ("ECL") of HK\$13,500,000 was recognised during the year ended 31 December 2020, which was principally based on the probability of default (with reference to the credit rating of comparable companies) and forward looking information on macroeconomic factors incorporated in the ECL model. No further provision was recognised during the period ended 30 June 2021.

## 9 BOND SECURITIES AT AMORTISED COST

	30 June 2021 HK\$'000	31 December 2020 HK\$'000
Non-current		
Bond securities at amortised cost:		
Unlisted	504,333	509,197
Listed in Hong Kong	100,614	131,238
Listed in other countries	181,454	212,585
Less: provision for impairment loss on bond securities		
(notes (b), (c) and (d))	(417,125)	(412,125
	369,276	440,895
Current		
Bond securities at amortised cost:		
Unlisted	5,015	-
Listed in Hong Kong	15,480	54,181
Listed in other countries	15,489	15,480
	35,984	69,661
		540.55
	405,260	510,556

#### Notes:

(a) The bond securities portfolio (excluding SMI Holdings Group Limited ("SMI") fixed coupon bonds and China Energy Reserve and Chemicals Group ("CERC") Bonds as detailed in Note 9(b) and Note 9(c) respectively) carry a weighted average yield to maturity of 3.9% (31 December 2020: 4.2%) per annum and have ranges of maturity dates with the last maturity date up to 23 January 2027. The largest fixed income securities from a single issuer within the portfolio, which is made up by a total of 10 (31 December 2020: 13) issuers of fixed income securities, represented approximately 0.8% (31 December 2020: 0.8%) of the total assets of the Group as at 30 June 2021. The underlying securities are denominated in Hong Kong dollars and US dollars. The interest received and receivable during the period from the bond securities at amortised cost amounted to HK\$8,714,000 (2020: HK\$24,658,000).

During the period ended 30 June 2021, the Group disposed/redeemed bond securities at amortised cost with the aggregate carrying amount of HK\$100,749,000 (2020: HK\$423,027,000) with loss on disposal amounted to HK\$746,000 (2020: gain of HK\$13,884,000).

The carrying amounts of the bond securities at amortised cost approximate their fair values. The maximum exposure to credit risk is the carrying values of the bond securities at amortised cost.

## NOTES TO THE CONDENSED CONSOLIDATED FINANCIAL INFORMATION

## 9 BOND SECURITIES AT AMORTISED COST (continued)

Notes:

#### (b) SMI Fixed Coupon Bonds

On 23 April 2018, the Group subscribed a US\$23,000,000 9.5% unsecured redeemable fixed coupon bonds due 2020 (extendable to 2021) ("Fixed Coupon Bonds") issued by SMI. Trading in SMI's shares on The Stock Exchange of Hong Kong Limited (the "Stock Exchange") has been suspended since 3 September 2018. The suspension of trading of SMI's shares for a period of more than ten consecutive trading days has triggered an event of default for Fixed Coupon Bonds in accordance with the subscription agreement.

Based on the impairment assessment as detailed in Note 10, the management considered full impairment of the Fixed Coupon Bonds was adequate but not excessive at 31 December 2020 and 30 June 2021.

#### (c) CERC Bonds

The Group had purchased the CERC Bonds totalling US\$12 million nominal amount (2018 Bond US\$6 million and 2019 Bond US\$6 million). On 11 May 2018, CERC had defaulted the principal payment of the 2018 CERC Bond due in May 2018 and as a result, this triggered a cross default for the 2019 CERC Bond.

CERC is a state-owned oil and gas trading, logistics and distribution and supply services provider in mainland China. According to CERC's announcement dated 25 May 2018, CERC plans to divest certain of its assets in order to resolve its current cash flow difficulties. Management has reviewed a report ("Report") dated 17 August 2018 and prepared by the financial adviser appointed by CERC ("CERC's financial adviser"), in relation to, among other things, a review of the financial condition of CERC. CERC has prepared a plan for the repayment of the principal and the interest over an eight-year period.

On 24 December 2018, the Group had received coupon interests from CERC Bonds. Based on the review of the Report and the receipt of the bond interests, management believes that CERC has both the intention and ability to settle the outstanding balances in an extended schedule. The Group has approached the impairment assessment under the ECL model by way of discounting of the expected cashflow to be recovered over an eight-year period for calculation of the net present value of the CERC Bonds, taking into consideration comparable probability of default, recovery rate quoted from international credit-rating agencies after adjustments to specific conditions/financial conditions and current creditworthiness of CERC and its restructuring progress. On this basis, an impairment loss of HK\$26 million was made during the year ended 31 December 2018.

On 8 November 2019, CERC released the revised restructuring proposal prepared by CERC's financial adviser with the key elements of (i) increasing the installment percentage of principal repayments in earlier years and (ii) suspending all interest payments on the outstanding CERC Bonds.

## 9 BOND SECURITIES AT AMORTISED COST (continued)

Notes:

## (c) CERC Bonds (continued)

On 25 March 2020, after considering a wide range of feedback from bondholders, CERC further released the revised restructuring proposal by increasing the installment percentage of principal repayment in the first year of repayment. The management is still negotiating the restructuring plan with CERC.

Based on the revised proposals dated 8 November 2019 and 25 March 2020, management continued to believe that CERC had both the intention and ability to settle the outstanding balances under the revised repayment schedules. The Group performed impairment assessment under the ECL model to estimate the loss allowance on the investment in CERC Bonds as at 31 December 2019 and no further impairment losses were made during the year ended 31 December 2019 and up to the period ended 30 June 2020.

As at 31 December 2020, taking into account the weakened global economic in oil and gas industry and no positive development on the execution of the revised repayment plan from CERC, the Group considered CERC bonds as credit-impaired and took a more conservative forward view to provide an additional lifetime ECL of HK\$30 million for the year ended 31 December 2020, which is mainly based on the various possible scenarios of discounted cashflow of the revised repayment schedules with reference to the valuation performed by an independent firm of professionally qualified valuers.

As at 30 June 2021, the Group continued to closely monitor the situation and performed impairment assessment under the ECL model, after taking reference to the valuation performed by an independent valuer, which concluded the accumulated lifetime ECL provision of HK\$56 million as at period end was adequate but not excessive. As such, no further impairment losses were made during the period ended 30 June 2021.

## (d) Other bonds

Other than SMI's Fixed Coupon Bonds and CERC Bonds, the net carrying amount of the bond securities at amortised cost as at 1 January 2021 was HK\$473,523,000. During the period, the Group disposed/ redeemed bond securities with a total carrying amount of HK\$100,749,000. For the unlisted bond securities at amortised cost considered as credit-impaired as at 31 December 2020 and 30 June 2021, as a result of default events pursuant to the bond agreements, a lifetime ECL allowance has been assessed. For other bond securities considered not credit-impaired, the Group would measure the loss allowance equal to 12-month ECL, unless when there has been a significant increase in credit risk since initial recognition, the Group recognises a lifetime ECL. With reference to the valuation performed by an independent professional valuer, the management performed an analysis of the recovery rate of bond securities by adopting its independently selected parameters which contain credit rating profile similar to each of bond securities and provided an additional ECL provision on such bond securities of HK\$5 million (2020: HK\$20 million) during the period. As at 30 June 2021, the net carrying amount of other securities at amortised costs after provision for impairment loss was HK\$368,104,000 (31 December 2020: HK\$473,523,000).

## NOTES TO THE CONDENSED CONSOLIDATED FINANCIAL INFORMATION

#### 10 FINANCIAL ASSETS AT FAIR VALUE THROUGH PROFIT OR LOSS

	30 June 2021 HK\$'000	31 December 2020 HK\$'000
Beginning and end of the period/year	-	-

In addition to the Fixed Coupon Bonds described in Note 9, the Group subscribed a US\$83,000,000 7.5% secured redeemable convertible bonds due 2020 (extendable to 2021 by mutual agreement) ("Convertible Bonds") issued by SMI on 7 May 2018. The Company may exercise its right to convert all or any part of the principal amount of the Convertible Bonds into new shares of SMI at any time during the period from and including the date falling six months from 7 May 2018 up to the close of the business on the maturity date of the Convertible Bonds at the initial conversion price of HK\$3.85 per conversion share. None of them was converted up to 30 June 2021.

Under the subscription agreement of the Convertible Bonds and a related share charge agreement with Campbell Hall Limited, a wholly-owned subsidiary of SMI, dated 7 May 2018, the Convertible Bonds are secured by way of a priority charge against 100% of the issued share capital of SMI International Cinemas Limited ("SMI International", an indirect wholly-owned subsidiary of SMI). SMI International is an investment holding company that owns 41.34% of the registered capital of Chengdu Runyun Culture Broadcasting Limited ("Chengdu Runyun"). Chengdu Runyun and its subsidiaries operate SMI's principal business as cinema operators in a number of cities in the mainland China.

On 7 May 2020, SMI was ordered to be wound up and joint and several liquidators of SMI were appointed on 12 May 2020. The Listing Committee of the Stock Exchange decided to cancel the listing of SMI's shares on 8 May 2020 and the listing of SMI's shares has been cancelled with effect from 14 December 2020.

As at 30 June 2021, after considering the latest development of SMI, management is of the same view that any recovery from SMI Bonds is not likely, resulting in the carrying amount of the SMI Bonds to remain at nil (31 December 2020: Nil).

## 11 TRADE AND OTHER RECEIVABLES, PREPAYMENTS AND DEPOSITS

	30 June 2021 HK\$′000	31 December 2020 HK\$′000
Non-current		
Prepayments related to capital expenditure	23,169	31,360
Current		
Trade receivables from:		
Associates	285	128
Third parties (note)	1,019,113	1,156,938
Less: provision for impairment loss on receivables from third parties	1,019,398 (63,042)	1,157,066 (61,470)
2000 provision for impairment loss of receivables from time parties	(03/012/	(01,170)
	956,356	1,095,596
Other receivables, prepayments and deposits	570,738	537,593
Contract acquisition and fulfilment costs	8,858	13,568
	1,535,952	1,646,757
	1,559,121	1,678,117

## NOTES TO THE CONDENSED CONSOLIDATED FINANCIAL INFORMATION

## 11 TRADE AND OTHER RECEIVABLES, PREPAYMENTS AND DEPOSITS (continued)

#### Note:

The Group operates a controlled credit policy to the majority of the Group's customers who satisfy the credit evaluation. The Group generally allows an average credit period of 40–60 days to advertisers, 14–180 days to subscribers and 60 days in respect of programme licensees in mainland China. Cash on delivery, advance payments or bank guarantees are required from other customers of the Group.

At 30 June 2021 and 31 December 2020, the ageing of trade receivables, net of provision for impairment based on invoice dates were as follows:

	30 June 2021 HK\$'000	2020
Up to 1 month 1–2 months 2–3 months 3–4 months 4–5 months Over 5 months	406,771 73,358 66,780 41,499 47,679 320,269	154,637 69,060 41,256 31,446
	956,356	1,095,596

The maximum exposure to credit risk at the reporting date is the carrying value of each class of receivable mentioned above. The Group does not hold any collateral as security.

## 12 SHARE CAPITAL

	Number of shares (thousands)	Share capital HK\$'000
Ordinary shares, issued and fully paid: At 1 January 2020 and 30 June 2020 and 1 January 2021 and 30 June 2021	438,000	664,044

## 13 OTHER RESERVES

	General reserve HK\$'000	Capital reserve HK\$'000	Legal reserve HK\$'000	Share- based payment reserve HK\$'000	Financial assets at FVOCI reserve HK\$'000	Translation reserve HK\$'000	Total HK\$′000
Balance at 1 January 2020	70,000	(20,699)	118,067	39,946	(7,756)	(66,650)	132,908
Transferred from retained earnings Exchange differences on translation of foreign operations:	-	-	2,372	-	-	-	2,372
- Subsidiaries	_	_	_	_	_	(9,613)	(9,613)
- Joint ventures	_	_	_	_	_	1,011	1,011
Share of other comprehensive loss of						.,	.,
an associate	_	_	_	_	_	(2,887)	(2,887)
Share-based payments	-	-	-	4,826	-	-	4,826
Balance at 30 June 2020	70,000	(20,699)	120,439	44,772	(7,756)	(78,139)	128,617
Balance at 1 January 2021	70,000	(20,699)	120,439	46,371	(7,756)	(32,711)	175,644
Transferred from retained earnings	-	-	6,869	-	-	-	6,869
Exchange differences on translation of foreign operations:							
– Subsidiaries	_	_	_	_	_	5,023	5,023
– Joint ventures	_	_	_	_	_	(271)	(271)
Share of other comprehensive income							
of an associate	-	-	-	-	-	1,269	1,269
Share-based payments	-	-	-	(1,365)	-	-	(1,365)
Lapse of share options	-	-	-	(7,510)	-	-	(7,510)
Balance at 30 June 2021	70,000	(20,699)	127,308	37,496	(7,756)	(26,690)	179,659

## NOTES TO THE CONDENSED CONSOLIDATED FINANCIAL INFORMATION

## 14 TRADE AND OTHER PAYABLES AND ACCRUALS

	30 June 2021 HK\$'000	31 December 2020 HK\$'000
Trade payables to:		
Associates	_	158
Third parties	89,240	146,578
	89,240	146,736
Contract liabilities	165,629	147,666
Provision for employee benefits and other expenses	51,687	56,293
Accruals and other payables	260,134	273,697
	566,690	624,392

At 30 June 2021 and 31 December 2020, the ageing of trade payables based on invoice dates were as follows:

	30 June 2021 HK\$′000	31 December 2020 HK\$'000
Un to 1 month	60.002	110 262
Up to 1 month	69,083	110,363
1–2 months	14,188	13,333
2–3 months	1,705	11,208
3–4 months	596	5,182
4–5 months	321	4,354
Over 5 months	3,347	2,296
	89,240	146,736

## 15 BORROWINGS

	30 June	31 December
	2021	2020
	HK\$'000	HK\$'000
Non-current		
Long-term bank borrowings	1,938,166	1,934,958
Current		
Notes, unsecured	1,823,713	1,817,689
	3,761,879	3,752,647

At 30 June 2021 and 31 December 2020, borrowings were repayable as follows:

	30 June 2021 HK\$′000	31 December 2020 HK\$′000
Within 1 year Later than 1 year but not later than 5 years	1,823,713 1,938,166	1,817,689 1,934,958
	3,761,879	3,752,647

#### Note:

On 11 October 2016, the Group issued US\$500,000,000 3.625% five-year notes due 2021 ("Notes"). Up to 30 June 2021 and 31 December 2020, the Company purchased US\$264,820,000 in aggregate nominal amount of the Notes issued by TVB Finance Limited.

On 30 June 2020, the Group entered into a new 3-year term loan facility with the amount of US\$250,000,000. The entire amount under the facility was drawn down on 6 July 2020, which will mature on 6 July 2023 and bears a variable interest rate of approximately 2.3% (31 December 2020: 2.4%) per annum as at 30 June 2021.

## NOTES TO THE CONDENSED CONSOLIDATED FINANCIAL INFORMATION

## **16 LEASE LIABILITIES**

At 30 June 2021 and 31 December 2020, the Group's lease liabilities recognised in the condensed consolidated statement of financial position were as follows:

	30 June 2021 HK\$′000	31 December 2020 HK\$'000
Within 1 year Later than 1 year but not later than 5 years	29,368 22,028	30,276 9,505
	51,396	39,781

## 17 LOSS BEFORE INCOME TAX

The following items have been charged/(credited) to the loss before income tax during the period:

	Six months en	Six months ended 30 June		
	2021 HK\$'000	2020 HK\$'000		
Depreciation (Note 7)	173,212	175,808		
Amortisation of intangible assets (Note 7)	28,719	19,811		
Cost of programmes and film rights	639,097	676,687		
Cost of other stocks	9,155	5,924		
Net exchange (gains)/losses	(710)	5,320		
Employee benefit expense (excluding directors' emoluments)	680,397	685,854		
Gain on disposal of properties	_	(26,931)		
Government subsidies from Employment Support Scheme	-	(33,681)		

#### 18 EMPLOYEE SHARE-BASED PAYMENTS

The establishment of the Share Option Scheme of the Company and Subsidiary Share Option Scheme of its subsidiary, Big Big e-Commerce Group Limited ("BBECGL") were approved by shareholders at the 2017 annual general meeting. The share option schemes are designed to provide long-term incentives for scheme participants (including a director, an employee of the Company/BBECGL or its affiliate; a representative, manager, agent, contractor, advisor, consultant, distributor or supplier providing service or goods to the Company/BBECGL or its affiliate; a customer or joint venture partner of the Company/BBECGL or its affiliate; a trustee of any trust established for the benefit of employees of the Company/BBECGL or its affiliate, any other class of participants which the board of the Company/BBECGL or its delegated committee considers to have contributed or may contribute by way of different forms of cooperation for development and growth of the Company/BBECGL) to deliver long-term shareholder returns. Under the share option schemes, unless otherwise determined by the board of the Company/BBECGL at its sole discretion, there is no minimum period for which an option must be held and there is no performance target which must be satisfied or achieved before such an option can be exercised and acquire the Company's/BBECGL's shares under the terms of the share option schemes.

The share option schemes commenced on the Adoption Date (i.e. 29 June 2017) and shall continue in force until the date that falls on the expiry of 10 years after the Adoption Date or the date on which the shareholders or the board of the Company/BBECGL passing a resolution resolving to early terminate the Scheme, whichever is earlier.

No share options were granted, exercised, cancelled or lapsed under the Subsidiary Option Scheme since the Adoption Date and during the period.

As at 30 June 2021, the following share options were offered to grantees of the Company under the Share Option Scheme:

Date of grant	Number of share options	Exercise price (HK\$)
22 March 2018	17,000,000	25.84

The validity period of the share options is 5 years, from the 22 March 2018 (Date of Grant) up to 22 March 2023 (both days inclusive). The vesting period of the share options is as follows:

- (i) 20% of the share options shall be vested on 1 December 2018 and exercisable from 1 December 2018 to 22 March 2023 (both days inclusive);
- (ii) 20% of the share options shall be vested on 1 December 2019 and exercisable from 1 December 2019 to 22 March 2023 (both days inclusive);
- (iii) 20% of the share options shall be vested on 1 December 2020 and exercisable from 1 December 2020 to 22 March 2023 (both days inclusive);
- (iv) 20% of the share options shall be vested on 1 December 2021 and exercisable from 1 December 2021 to 22 March 2023 (both days inclusive); and
- (v) 20% of the share options shall be vested on 1 December 2022 and exercisable from 1 December 2022 to 22 March 2023 (both days inclusive).

## NOTES TO THE CONDENSED CONSOLIDATED FINANCIAL INFORMATION

## 18 EMPLOYEE SHARE-BASED PAYMENTS (continued)

Set out below are summaries of options granted under the Share Option Scheme:

	30 June	2021	31 December 2020		
	Average		Average		
	exercise		exercise		
	price per	Number of	price per	Number of	
	share option	options	share option	options	
Beginning of the period/year	HK\$25.84	16,000,000	HK\$25.84	17,000,000	
Lapsed during the period/year	HK\$25.84	(3,750,000)	HK\$25.84	(1,000,000)	
			-		
End of the period/year	HK\$25.84	12,250,000	HK\$25.84	16,000,000	
Vested and exercisable at					
	HK\$25.84	7,350,000	HK\$25.84	9,600,000	
the end of the period/year	ПҚ\$23.84	7,330,000	ΠN\$23.84	9,000,000	

Share options outstanding at 30 June 2021 and 31 December 2020 have the following expiry date and exercise prices:

Grant date	Expiry date	Exercise price	30 June 2021	31 December 2020
22 March 2018	22 March 2023	HK\$25.84	12,250,000	16,000,000
Weighted average remaining contractual life of options outstanding at end of period/year			1.72 years	2.22 years

During the period ended 30 June 2021, the equity-settled share-based payments relating to the Share Option Scheme of HK\$1,365,000 was credited to the condensed consolidated income statement (2020: a charge of HK\$4,826,000).

## 19 FINANCE COSTS

	Six months en 2021 HK\$'000		
Interest on bank loans and overdraft Interest on Notes Amortised amount of transaction costs on Notes Interest expense on lease liabilities	23,031 33,166 3,613 628	2,170 33,412 3,613 1,071	
	60,438	40,266	

## **20 INCOME TAX (CREDIT)/EXPENSE**

Hong Kong profits tax has been provided at the rate of 16.5% (2020: 16.5%) on the estimated assessable profit for the period. Taxation on overseas profits has been calculated on the estimated assessable profit for the period at the rates of taxation prevailing in the territories in which the Group operates. Income tax is recognised based on the best estimate of the weighted average annual income tax rate expected for the full financial year.

The amount of income tax (credited)/charged to the condensed consolidated income statement represents:

	Six months ended 30 June	
	2021	2020
	HK\$'000	HK\$'000
Current income tax:		
– Hong Kong	19,677	17,306
– Overseas	12,282	3,258
– Under/(over) provisions in prior periods	2,823	(1,194)
Total current income tax expense	34,782	19,370
Deferred income tax:		
- Origination and reversal of temporary differences	(87,741)	(93,269)
	(52,959)	(73,899)

## NOTES TO THE CONDENSED CONSOLIDATED FINANCIAL INFORMATION

#### 21 LOSS PER SHARE

Loss per share is calculated based on the Group's loss attributable to equity holders of the Company of HK\$283,508,000 (2020: HK\$293,050,000) and 438,000,000 ordinary shares in issue throughout the six months ended 30 June 2021 and 2020.

During the six months ended 30 June 2021 and 2020, no fully diluted loss per share was presented as the basic and diluted loss per share are of the same amount. This is because the assumed exercise of the share options would result in a decrease in loss per share.

## 22 DIVIDENDS

The Directors did not recommend the payment of an interim dividend for the six months ended 30 June 2021 and 2020.

## 23 NOTES TO THE CONDENSED CONSOLIDATED STATEMENT OF CASH FLOWS

Reconciliation of loss before income tax to cash used in operations:

	Six months ende	Six months ended 30 June	
	2021	2020	
	HK\$'000	HK\$'000	
Loss before income tax	(330,059)	(362,238)	
Adjustments for:	(223,322,	(==,===,	
Depreciation and amortisation	201,931	195,619	
Net impairment loss on trade receivables	3,294	1,274	
Loss/(gain) on disposal of bond securities at amortised cost	746	(13,884)	
Impairment loss on bond securities at amortised cost	5,000	20,000	
Losses on movie investments	_	17,000	
Non-cash share-based payments	(1,365)	4,826	
Share of losses/(profits) of joint ventures	3	(868)	
Gain on purchase of Notes	-	(1,133	
Gain on disposal of properties	-	(26,931)	
Losses/(gains) on disposal of property, plant and equipment	577	(186	
Interest income	(78,450)	(61,801	
Finance costs	60,438	40,266	
Exchange differences	6,083	1,040	
	(131,802)	(187,016	
Increase in programmes, film rights and stocks	(43,516)	(43,135	
Decrease in trade and other receivables, prepayments and deposits	105,521	99,494	
(Decrease)/increase in trade and other payables and accruals	(57,382)	89,846	
	,	(	
Cash used in operations	(127,179)	(40,811	

#### **24 CAPITAL COMMITMENTS**

The amounts of commitments for property, plant and equipment and intangible assets are as follows:

	30 June 2021 HK\$'000	31 December 2020 HK\$'000
Contracted for but not provided for	54,439	56,026

## 25 OBLIGATIONS UNDER TELEVISION BROADCASTING LICENCE

The Company operates under the terms of a domestic free television programme service licence granted by the Government of the HKSAR ("Government") which runs for a period of twelve years to 30 November 2027. Under the licence conditions, the Company is required to (i) make a programming and capital investment of HK\$6,336 million in total for the six-year period from 2016 to 2021; (ii) provide at least 12,000 hours of local productions each year; (iii) provide an additional four hours per week of positive programmes (including current affairs programmes, documentaries, arts and culture programmes and programmes for young persons) on the Company's digital channels; (iv) provide independent local productions on an incremental basis from 20 hours per year in 2016 to 60 hours per year by 2020. In addition, the Company is granted more flexibility to schedule the broadcast of RTHK programmes and an additional 5% non-designated language allowance for the English channel. On 4 March 2020, the direction issued by the Government on the requirement to broadcast RTHK programmes has been revoked.

## NOTES TO THE CONDENSED CONSOLIDATED FINANCIAL INFORMATION

#### **26 SIGNIFICANT RELATED PARTY TRANSACTIONS**

In addition to the transactions and balances detailed elsewhere in the condensed consolidated financial information, the Group had the following material transactions with related parties during the period:

## (a) Transactions with related parties

The following is a summary of significant related party transactions during the period carried out between the Group and the affiliated companies of an associate of Shine Investment Limited, which is an associate of the Group in the normal course of its business:

	Six months ended 30 June	
	2021 HK\$′000	2020 HK\$'000
Salas of sarvisas/goods		
Sales of services/goods: Associates		
Computer graphic service fee	240	650
Talent fees	2,144	218
	2,384	868
Purchases of services:		
Associates		
Programme licensing fees	(1,793)	(9,993)
Talent fees	(2,519)	(2,474)
	(4,312)	(12,467)

The fees received from/(paid to) related parties are made on normal commercial terms and conditions and market rates, that would be available to third parties.

## (b) Key management compensation

	Six months end	Six months ended 30 June	
	2021 HK\$'000	2020 HK\$'000	
Salaries and other short-term employee benefits Share-based payments	9,509 (1,370)	8,296 1,276	
	8,139	9,572	

## 26 SIGNIFICANT RELATED PARTY TRANSACTIONS (continued)

## (c) Balances with related parties arising from sales/purchases of services

	30 June 2021 HK\$'000	31 December 2020 HK\$'000
Receivables from associates	285	128
Payables to associates	-	(158)

## (d) Fund advanced/loan to joint ventures

	30 June 2021 HK\$'000	31 December 2020 HK\$'000
Fund advanced to joint ventures Beginning and end of the period/year	20,231	20,231
Loan to a joint venture (including interest receivables) Beginning of the period/year Interest accrued Exchange differences	835,068 47,298 1,107	749,346 89,252 (3,530)
End of the period/year	883,473	835,068

Except for the loan and receivables from ITT with details disclosed in Note 8, the other balances due from/(to) related companies are unsecured, interest-free and have no fixed terms of repayment.

## NOTES TO THE CONDENSED CONSOLIDATED FINANCIAL INFORMATION

## 27 EVENT SUBSEQUENT TO THE END OF REPORTING PERIOD

On 19 August 2021, BBECGL, a wholly-owned subsidiary of the Group and Shaw Brothers Pictures Limited ("SBPL"), an associate of the Group entered into a subscription agreement in relation to the formation of a special purpose vehicle, namely Sunrise Investments Global Limited ("Sunrise Investments"), in which BBECGL will hold 90.1% of the voting rights and 82.5% of the total issued shares, and SBPL will hold 9.9% of the voting rights and 17.5% of the total issued shares. The aggregate consideration in respect of the shares to be subscribed by BBECGL is HK\$165 million comprising of (i) the sum of an aggregate of HK\$35 million to be satisfied in cash and (ii) the sum of HK\$130 million to be satisfied by BBECGL procuring the provision of resources in relation to artistes, television commercial spots and other advertising products on the Company's free-to-air and digital platforms, product placement and content production of the Company and/or its affiliates ("TVB Resource Packages") to Ztore Investment Limited ("Ztore") or to such other person as Ztore may nominate with a value of HK\$130 million. On the other hand, the aggregate consideration in respect of the shares to be subscribed by SBPL is HK\$35 million, to be satisfied in cash.

On the same day, Sunrise Investments further entered into a share purchase agreement with Ztore, pursuant to which Sunrise Investments will acquire and subscribe, and Ztore will issue 116,716,110 Series D Preferred Shares in Ztore, representing 75% of the issued share capital in Ztore on a fully-diluted basis for a total consideration of HK\$200 million through capital injection into Ztore to be satisfied by a sum of HK\$70 million in cash and a sum of HK\$130 million in provision of TVB Resource Packages.

The above transactions constitute a discloseable transaction for the Company under the Rules Governing the Listing of Securities on the Stock Exchange. Closing under the above transactions is conditional upon the satisfaction of certain conditions precedent as described in the Company's announcement dated 19 August 2021.

Upon closing, Sunrise Investments and Ztore would become subsidiaries of the Company and the results would be consolidated into the Company's consolidated financial statements.

## **28 COMPARATIVE FIGURES**

Certain comparative figures have been reclassified to conform with current period's presentation. These reclassifications have no impact on the Group's total equity as at 30 June 2021, 31 December 2020 and 30 June 2020, or on the Group's results for the six months ended 30 June 2021 and 2020.

# REPORT ON REVIEW OF INTERIM FINANCIAL INFORMATION



羅兵咸永道

#### TO THE BOARD OF DIRECTORS OF TELEVISION BROADCASTS LIMITED

(incorporated in Hong Kong with limited liability)

#### **INTRODUCTION**

We have reviewed the interim financial information set out on pages 31 to 62, which comprises the interim condensed consolidated statement of financial position of Television Broadcasts Limited (the "Company") and its subsidiaries (together, the "Group") as at 30 June 2021 and the interim condensed consolidated income statement, the interim condensed consolidated statement of comprehensive income, the interim condensed consolidated statement of changes in equity and the interim condensed consolidated statement of cash flows for the six-month period then ended, and a summary of significant accounting policies and other explanatory notes. The Rules Governing the Listing of Securities on The Stock Exchange of Hong Kong Limited require the preparation of a report on interim financial information to be in compliance with the relevant provisions thereof and Hong Kong Accounting Standard 34 "Interim Financial Reporting" issued by the Hong Kong Institute of Certified Public Accountants. The directors of the Company are responsible for the preparation and presentation of this interim financial information in accordance with Hong Kong Accounting Standard 34 "Interim Financial Reporting". Our responsibility is to express a conclusion on this interim financial information based on our review and to report our conclusion solely to you, as a body, in accordance with our agreed terms of engagement and for no other purpose. We do not assume responsibility towards or accept liability to any other person for the contents of this report.

#### **SCOPE OF REVIEW**

We conducted our review in accordance with Hong Kong Standard on Review Engagements 2410, "Review of Interim Financial Information Performed by the Independent Auditor of the Entity" issued by the Hong Kong Institute of Certified Public Accountants. A review of interim financial information consists of making inquiries, primarily of persons responsible for financial and accounting matters, and applying analytical and other review procedures. A review is substantially less in scope than an audit conducted in accordance with Hong Kong Standards on Auditing and consequently does not enable us to obtain assurance that we would become aware of all significant matters that might be identified in an audit. Accordingly, we do not express an audit opinion.

## CONCLUSION


Based on our review, nothing has come to our attention that causes us to believe that the interim financial information of the Group is not prepared, in all material respects, in accordance with Hong Kong Accounting Standard 34 "Interim Financial Reporting".

.....

#### PricewaterhouseCoopers

Certified Public Accountants

Hong Kong, 25 August 2021



TVB CITY, 77 CHUN CHOI STREET
TSEUNG KWAN O INDUSTRIAL ESTATE
KOWLOON, HONG KONG

© Television Broadcasts Limited 2021 電視廣播有限公司





