

## Tong Ren Tang Technologies Co. Ltd. 北京同仁堂科技發展股份有限公司

(A joint stock limited company incorporated in the People's Republic of China with limited liability) (於中華人民共和國註冊成立的股份有限公司) (Stock Code 股份代號:1666)



# 2021 ANNUAL REPORT 年報

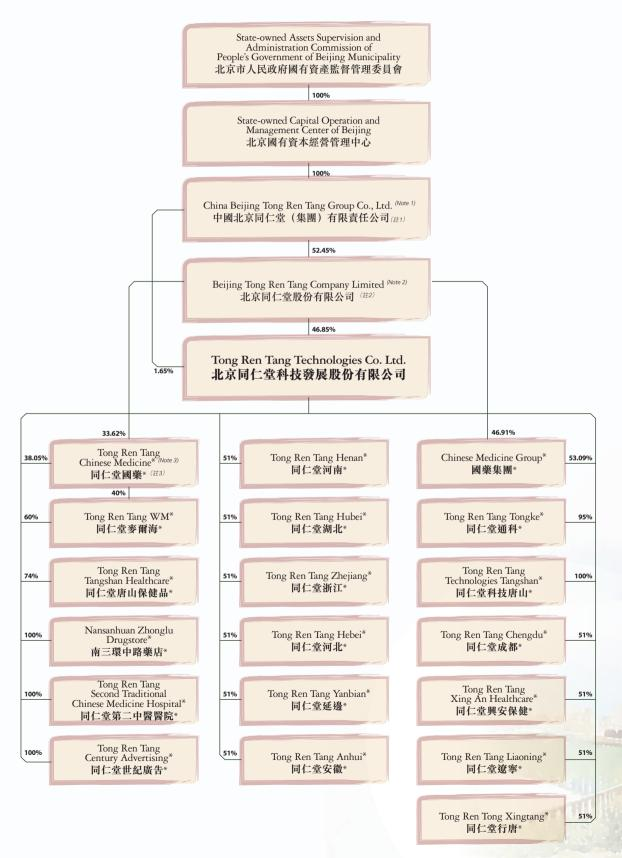


2	Corporate Structure 公司架構	104	Directors, Supervisors and Senior Management 董事、監事及高級管理人員
4	Corporate Information 公司資料	112	Independent Auditor's Report 獨立核數師報告
6	Financial Highlights 財務概要	122	Consolidated Balance Sheet 合併資產負債表
8	Chairman's Statement 董事長報告	124	Consolidated Income Statement 合併利潤表
12	Management Discussion and Analysis 管理層討論與分析	125	Consolidated Statement of Comprehensive Income 合併綜合收益表
28	Report of the Board of Directors 董事會報告	126	Consolidated Statement of Changes in Equity 合併權益變動表
72	Report of the Supervisory Committee 監事會報告	128	Consolidated Statement of Cash Flows 合併現金流量表
74	Corporate Governance Report 企業管治報告	130	Notes to the Consolidated Financial Statements 合併財務報表附註





## Corporate Structure 公司架構



## Corporate Structure (Continued) 公司架構(續)

- Note 1: China Beijing Tong Ren Tang Group Co., Ltd. (中國北京同仁堂(集團)有限責任公司) ("**Tong Ren Tang Holdings**") is the ultimate holding company of Tong Ren Tang Technologies Co. Ltd. (北京同仁堂科技發展股份有限公司) ("**Tong Ren Tang Technologies**" or the "**Company**").
- 註1: 中國北京同仁堂(集團)有限責任公司(「**集團公司**」)是北京同仁堂科技發展股份有限公司(「同仁堂科技」或「本公司」)的最終控股公司。
- Note 2: Beijing Tong Ren Tang Company Limited (北京同仁堂股份有限公司) (**"Tong Ren Tang Ltd.**") (stock code: 600085.SH) was incorporated in the People's Republic of China (the "**PRC**") in 1997 and listed on the Shanghai Stock Exchange in June of the same year. Tong Ren Tang Ltd. is the direct holding company of Tong Ren Tang Technologies.
- 註2: 北京同仁堂股份有限公司(「同仁堂股份」)(股票代碼:600085.SH)於一九九七年在中華人民共和國(「中國」)註冊成立,同年六月 在上海證券交易所掛牌上市,是同仁堂科技的直接控股公司。
- Note 3: Beijing Tong Ren Tang Chinese Medicine Company Limited (北京同仁堂國藥有限公司) ("**Tong Ren Tang Chinese Medicine**") (stock code: 3613. HK) was incorporated in Hong Kong Special Administrative Region of the PRC ("**Hong Kong, China**") in 2004, listed on the Growth Enterprise Market of The Stock Exchange of Hong Kong Limited (the "**Hong Kong Stock Exchange**") in May 2013, and transferred to the Main Board of the Hong Kong Stock Exchange in May 2018. Tong Ren Tang Chinese Medicine is a subsidiary of the Company.
- 註3: 北京同仁堂國藥有限公司(「**同仁堂國藥**」)<sup>(</sup>股票代碼:3613.HK)於二零零四年在中國香港特別行政區(「**中國香港**」)註冊成立,於 二零一三年五月在香港聯合交易所有限公司(「**香港聯交所**」)創業板掛牌上市,並於二零一八年五月轉至香港聯交所主板上市, 是本公司之子公司。
- \* For full names of the subsidiaries, please refer to Note 9 to the Consolidated Financial Statements. 子公司的全稱詳見合併財務報表附註9。



## Corporate Information 公司資料

## **BOARD OF DIRECTORS**

As at 31 December 2021, the directors of the Company (each the "**Director**") of the board (the "**Board**") are as follows:

### EXECUTIVE DIRECTORS (Note)

Gu Hai Ou *(Chairman)* Wang Yu Wei Feng Zhi Mei

#### NON-EXECUTIVE DIRECTORS (Note)

Jin Tao Ma Guan Yu Guo Ya Qing

## INDEPENDENT NON-EXECUTIVE DIRECTORS

Ting Leung Huel, Stephen Chan Ching Har, Eliza Zhan Yuan Jing

#### **SUPERVISORS**

Su Li *(Chairman)* Wu Yi Gang Li Yuan Hong

## SENIOR MANAGEMENT (Note)

Wang Yu Wei *(General Manager)* Yang De Chun Feng Zhi Mei Zhang Feng Wang Yue Dong Ling Yun Han Guan Zhao Zhao Shu Wu Jia Ze Tao

## JOINT COMPANY SECRETARIES

Jia Ze Tao So Shuk Yi, Betty

## AUDIT COMMITTEE

Ting Leung Huel, Stephen (Chairman) Chan Ching Har, Eliza Zhan Yuan Jing

## REMUNERATION COMMITTEE (Note)

Zhan Yuan Jing (*Chairman*) Ting Leung Huel, Stephen Chan Ching Har, Eliza

## 董事會

於二零二一年十二月三十一日,本公司董事會(「董 事會」)之董事(「董事」)如下:

## 執行董事(註)

顧海鷗*(董事長)* 王煜煒 馮智梅

## 非執行董事(註)

## 獨立非執行董事

丁良輝 陳清霞 詹原競

監事

蘇 莉*(監事長)* 吳以鋼 李元紅

## 高級管理人員(註)

王楊馮張王董韓趙賈 煜德智 凌貫書澤 凌貫書澤

## 聯席公司秘書

賈澤濤 蘇淑儀

## 審核委員會

丁良輝(*主席)* 陳清霞 詹原競

**薪酬委員會**<sup>(註)</sup> 詹原競(主席)

|| 良輝

陳清霞

## Corporate Information (Continued) 公司資料(續)

### NOMINATION COMMITTEE

Gu Hai Ou *(Chairman)* Chan Ching Har, Eliza Zhan Yuan Jing

## STRATEGY AND PLANNING COMMITTEE

Gu Hai Ou *(Chairman)* Wang Yu Wei Ting Leung Huel, Stephen Chan Ching Har, Eliza Zhan Yuan Jing

#### AUTHORIZED REPRESENTATIVES

Gu Hai Ou Jia Ze Tao

#### AUTHORIZED PERSON TO ACCEPT SERVICE OF PROCESS AND NOTICE

So Shuk Yi, Betty

## **INDEPENDENT AUDITOR**

PricewaterhouseCoopers Certified Public Accountants and Registered Public Interest Entity Auditor 22nd Floor, Prince's Building, Central, Hong Kong

## H SHARE REGISTRAR

Hong Kong Registrars Limited Shops 1712–1716, 17th Floor, Hopewell Centre, 183 Queen's Road East, Wanchai, Hong Kong

*Note:* During the reporting period, Ms. Fang Jia Zhi resigned as an executive Director of the Company; Ms. Wu Qian resigned as a non-executive Director of the Company. Ms. Chan Ching Har, Eliza, an independent non-executive Director, has been appointed as a member of the Remuneration Committee of the Company, and Mr. Gu Hai Ou, an executive Director, is no longer a member of the Remuneration Committee. For details, please refer to the section "Changes of Directors, Supervisors and Company Secretary" in the "Report of the Board of Directors" section of the report. During the year, the Board appointed Ms. Feng Zhi Mei, Mr. Han Guan Zhao and Mr. Zhao Shu Wu as the deputy general managers of the Company, with a term up to the date of the 2023 annual general meeting (the "**AGM**").

## 提名委員會

顧海鷗(*主席)* 陳清霞 詹原競

## 戰略與規劃委員會

顧海鷗(*主席)* 王煜煒 丁良輝 た 震 競

## 授權代表

顧海鷗 賈澤濤

## 接受傳票及通告之授權代表

蘇淑儀

## 獨立核數師

羅兵咸永道會計師事務所 執業會計師及 註冊公眾利益實體核數師 香港中環太子大廈22樓

## H股股份過戶登記處

香港證券登記有限公司 香港灣仔 皇后大道東183號 合和中心17樓1712-1716號鋪

註: 於報告期內,本公司原執行董事房家志女士辭任,本公司原 非執行董事吳倩女士辭任。獨立非執行董事陳清霞女士獲 委任為本公司薪酬委員會成員,執行董事顧海鷗先生不再 擔任薪酬委員會成員。詳情請參見本報告「董事會報告」章 節「董事、監事及公司秘書變更」的部分。年內,董事會聘 任馮智梅女士、韓貫召先生及趙書武先生為本公司副總經 理,任期均至二零二三年度股東週年大會之日為止。

## Financial Highlights **財務概要**

A summary of the consolidated results and financial position of the Company and its subsidiaries (hereinafter collectively referred to as the "**Group**") for each of five years ended 31 December 2021, as extracted from the audited financial statements of the Group, is set out below:

Revenue 收入 Gross profit 毛利 Profit for the year 年度利潤 Profit attributable to owners of the Company 利潤歸屬於本公司所有者 EBITDA 息税折舊攤銷前利潤 Earnings per share (RMB) 每股收益(人民幣元) Dividend per share (RMB) 每股股息(人民幣元)

Gross margin 毛利率 Net profit margin 淨利率 Current ratio 流動比率 Quick ratio 速動比率 Debt to asset ratio 資產負債率 Return on equity 股本回報率 Return on assets 資產回報率

Total assets 資產總計 Total liabilities 負債合計 Equity attributable to owners of the Company 權益歸屬於本公司所有者 以下為本公司及其子公司(以下合稱「**本集團**」)截至二零二一年十二月三十一日止五個年度之合併業績概要及 財務狀況概要(摘錄自本集團經審核賬目):

2021	2020	2019	2018	2017
<b>RMB′000</b> 人民幣千元	RMB′000 人民幣千元	RMB′000 人民幣千元	RMB′000 人民幣千元	RMB′000 人民幣千元
5,400,487	4,607,369	4,476,449	5,059,638	5,025,183
2,291,295	2,067,710	2,054,495	2,427,979	2,525,542
866,844	786,507	741,390	1,005,853	969,892
507,249	467,553	417,650	677,815	666,666
1,356,568	1,261,436	1,124,592	1,310,469	1,273,398
0.40	0.37	0.33	0.53	0.52
 0.16	0.16	0.16	0.18	0.17
2021	2020	2019	2018	2017
42.43%	44.88%	45.90%	47.99%	50.26%
16.05%	17.07%	16.56%	19.88%	19.30%
3.31	3.04	4.49	4.95	4.88
2.07	1.85	3.04	3.30	3.17
29.63%	29.15%	29.18%	25.52%	27.22%
10.63%	10.15%	10.00%	13.82%	15.01%
7.48%	7.19%	7.08%	10.30%	10.93%
2021	2020	2019	2018	2017
2021	2020	2019	2016	2017
RMB'000	RMB'000	RMB'000	RMB'000	RMB'000
人民幣千元	人民幣千元	人民幣千元	人民幣千元	人民幣千元
11,593,866	10,940,798	10,469,970	9,769,866	8,875,657
3,435,464	3,189,293	3,055,396	2,493,017	2,416,115
5,979,479	5,731,549	5,527,255	5,316,652	4,816,620

## Chairman's Statement 董事長報告

I am pleased to present the annual report of the Group for the year ended 31 December 2021 for shareholders' review.

## **RESULTS OF THE YEAR**

For the year ended 31 December 2021 (the "**Reporting Period**"), the Group's revenue amounted to RMB5,400,487,000, representing an increase of 17.21% from RMB4,607,369,000 for the corresponding period of last year; net profit amounted to RMB866,844,000, representing an increase of 10.21% from RMB786,507,000 for the corresponding period of last year; net profit attributable to owners of the Company amounted to RMB507,249,000, representing an increase of 8.49% from RMB467,553,000 for the corresponding period of last year; net profit attributable to owners of last year; earnings per share was RMB0.40 (2020: RMB0.37); and dividend per share was RMB0.16 (2020: RMB0.16).

## **REVIEW OF THE YEAR**

The year 2021 is a year in which China's traditional Chinese medicine industry is inherited, innovated, developed and revitalized. It is also the first year of the Group's "14th Five Year Plan" and the year of innovation and reform for the Group. At the beginning of the year, the General Office of the State Council issued the Notice on Certain Policies and Measures on Accelerating the Characterized Development of Traditional Chinese Medicines, which has facilitated the quality and characterized development of traditional Chinese medicine and brought new development opportunities to all industry players. However, at the same time, changes in the domestic and foreign pandemic situation are still pessimistic, and pandemic prevention and control situation is still severe and complicated, directly leads to the intensified downward pressure on the global economy, which has become the greatest uncertainty affecting the economic trend in the short term, put the Group's operation and management under significant challenge and test.

To this end, the Group, on the basis of comprehensive review of its previous work, conducted in-depth analysis of the internal and external environment, proactively adapted to new situation and new changes, embraced new challenges, seized new opportunities, and persisted in a model driven by both organic growth and external expansion, strengthened the Company internally while cooperated with others externally, continued to seek innovative methods to carry out and implement various tasks under the normalization of pandemic prevention and control.

During the Reporting Period, the Group gave full play to the political and leading core roles of the Party Committee, continued to tap the potential of the "Party Building+" model, and strengthened the building of party organizations at all levels to energize various tasks such as operation and management. By consolidating management infrastructure, building a firm foundation for production and optimizing marketing strategies, the Group has overcome the difficulties brought by the pandemic, made every effort to optimize the quality of the Group's operation and assets, steadily promoted the improvement of efficiency, and built up its strength, so as to lay a solid foundation for the Group's sound development during the "14th Five Year Plan" period.

本人欣然提呈本集團截至二零二一年十二月三十一日止年度報告,敬請各位股東省覽。

## 全年業績

截至二零二一年十二月三十一日止年度(「報告期」),本集團收入為人民幣540,048.7 萬元,較上年同期人民幣 460,736.9 萬元增長17.21%;實現淨利潤為人民幣86,684.4 萬元,較上年同期人民幣78,650.7 萬元增長10.21%; 本公司所有者應佔淨利潤為人民幣50,724.9 萬元,較上年同期人民幣46,755.3 萬元增長8.49%;每股收益為人民 幣0.40元(二零二零年:人民幣0.37元);每股股息為人民幣0.16元(二零二零年:人民幣0.16元)。

## 全年回顧

二零二一年,是中國中醫藥事業傳承創新、振興發展的一年,亦是本集團「十四五」規劃的開局之年,更是本 集團創新求變、改革發力的起航之年。年初,國務院辦公廳印發《關於加快中醫藥特色發展若干政策措施的 通知》,為中醫藥高質量特色發展保駕護航,也為所有行業參與者帶來新的發展機遇。但同時,國內外疫情 變化情況仍然不容樂觀,疫情防控形勢依舊嚴峻複雜,疫情直接導致了全球經濟下行壓力加劇,成為短期影 響經濟走勢最大的不確定因素,本集團的經營管理也因此受到較大的挑戰與考驗。

為此,本集團在全面梳理總結前期工作的基礎上,深入分析內外部環境,主動順應新形勢、適應新變化、擁 抱新挑戰、把握新機遇,堅持內涵式增長與外延式發展相結合,苦練內功同時不誤借船出海,在落實疫情防 控常態化要求下,不斷謀求創新方法,持續推進各項工作開展和實施落地。

於報告期內,本集團全面發揮黨委政治核心和領導核心作用,持續深挖「黨建+」模式潛力,通過加強各層級 黨組織建設,為經營管理等各項工作賦能。本集團通過夯實管理基礎、築牢生產根基、優化營銷策略,克服 因疫情帶來的種種困難,全力優化本集團經營質量和資產質量,穩步推動效益提升,不斷積蓄力量,為本集 團「十四五」時期的良好發展奠定堅實的基礎。

## **OUTLOOK AND PROSPECTS**

In recent years, China has continued to strengthen the development momentum of traditional Chinese medicine, and has issued a series of important documents and measures covering various aspects of traditional Chinese medicine, such as basic research, diagnosis and treatment of dominant diseases, cultivation of high-level talents, transformation of scientific and technological achievements, laying a solid policy foundation and creating a favorable environment for the quality and progressive development of traditional Chinese medicine.

During the fight against pandemic, the National Health Commission has clearly recognized the important role of traditional Chinese medicine in the prevention, treatment and recovery process of COVID-19, and traditional Chinese medicine is becoming more and more recognized by all sectors of society. With the aging of China's population and the rise of the "silver hair economy" and coupled with the support from government policies to encourage child birth, there is ample market space for the long-term development of traditional Chinese medicine. With cultural inheritance, innovation and development, the future of the traditional Chinese medicine industry is promising!

Against this backdrop and in view of the industry development trend of "proactive health", the Group will continue to adhere to market orientation and satisfy people's new desire for a better and healthy life, continue to focus on its major product series, supplemented by daily cosmetics, food supplements and disinfection and pandemic prevention products. The Group will take large-variety-strategy as the major focus of the business, operate in an omni-channel, multi-level and lean management, create an "umbrella" structure for diversified development, strive to emit new vitality, and facilitate the achievement of the "14th Five Year Plan" goals with high-quality comprehensive development.

I hereby would like to express my sincere gratitude and respect to the members of the Board and all the staff of the Group for their excellent performance and unremitting efforts; and to all the shareholders for their continuous support to and understanding of the Company. As always, we will try our best to reward the shareholders.

**Gu Hai Ou** Chairman

Beijing, the PRC 18 March 2022

**顧海鷗** 董事長

## 前景與展望

近年來,國家持續增強中醫藥發展動力,已出台一系列重要文件和舉措,涵蓋了中醫藥基礎研究、優勢病種 診療、高層次人才培養、科技成果轉化等各個方面,為中醫藥高質量、大踏步的發展奠定了堅實的政策基礎, 創造了良好的環境。

抗擊疫情期間,國家衛生健康委員會已明確認定中醫藥在新型冠狀病毒肺炎預防、治療和康復全過程發揮了 重要作用,中醫藥越來越受到社會各方面的認可。隨著中國人口老齡化、「銀髮經濟」的興起,加之國家頒布 的鼓勵生育等政策,均為中醫藥的長足發展提供了廣闊的市場空間。守正創新、傳承發展,中醫藥行業未來 可期!

基於上述背景,及針對「主動健康」的行業發展趨勢,本集團將繼續堅持市場導向,積極服務人民群眾對美好健康生活的新需求,繼續以中成藥主導品種為核心,以日化美妝類、補益食品類、消殺防疫類產品為有益 補充,以大品種戰略為主線,全渠道、多層級、精益化運作,打造多元化發展的「傘形」結構,努力散發新的 活力,以高質量的全面發展推動「十四五」規劃目標落地。

本人在此謹向董事會同仁及本集團全體員工致以衷心的謝意,感謝各位卓有成效的工作及不懈努力;向所有 股東致以誠摯的敬意,感謝各位一直以來的厚愛,對本公司的支持和理解。我們將一如既往,竭盡所能回報 所有股東。

中國北京, 二零二二年三月十八日

## Management Discussion and Analysis 管理層討論與分析

## **BUSINESS REVIEW**

During the year, in the face of recurring pandemic and significant downward pressure on the economy, the Group conducted careful analysis on the market environment, took proactive actions, accelerated the transformation of the sales model, strengthened the foundation of industrial production, enhanced internal control capabilities, adapted to the new normal of development, grasped development opportunities, and carried out various tasks in a solid manner. Overall economic performance continued to improve. For the year ended 31 December 2021, the Group's revenue amounted to RMB5,400,487,000, representing an increase of 17.21% from RMB4,607,369,000 for the corresponding period of last year; net profit amounted to RMB866,844,000, representing an increase of 10.21% from RMB786,507,000 for the corresponding period of last year; net profit attributable to owners of the Company amounted to RMB507,249,000, representing an increase of 8.49% from RMB467,553,000 for the corresponding period of last year.

During the year, the Company managed its production layout in Beijing and Hebei in a reasonable manner, optimized the effect of industrial and commercial connection, overcame the adverse effects of the pandemic and changes in pharmaceutical regulations, and made preparation of raw materials, supplementary materials and packaging materials in advance. At the same time, the Company improved the efficiency of industrial units and the integration of each process, maintained stringent control over production cycle of products, tracked production progress by variety, effectively implemented production plans, and established a solid foundation of production. In 2021, Daxing Branch Factory and Tong Ren Tang Technologies Tangshan, being the newly-established industrial units at the end of "13th Five Year Plan", running at full production capacity, fully leveraged their advantages in production capacity, maintained production stability, continuously optimized production processes, ensured product quality, and fully secured the supply of semi-finished and finished products. During the year, Tong Ren Tang Technologies Tangshan basically stabilized the production of soft capsule series after the preliminary trial production and process exploration, and delivered finished products of Liuwei Dihuang Soft Capsule (六味地黃丸軟膠囊) as scheduled, and started the production of Yishen Wufa Oral Liguid (益腎烏髮口服液), Chuanbei Pipa Syrup (川貝枇杷糖漿) and other products. During the year, for the Daxing Branch Factory, the output of products. including Xihuang Pills (西黃丸) and Jiawei Xiaoyao Pills (加味逍遙丸) increased compared to the corresponding period last year, and it added production of varieties of Yangxue Rongjin Pills (養血榮筋丸) and Guci Pills (骨刺丸), preparing for mass production in the next step. Despite the unbalanced structure of production capacity, the overall industrial capacity shortage has been significantly improved, and the overall output and value of proprietary Chinese medicines for the year increased compared with the same period last year.



••

## 業務回顧

年內,面對反復持續的疫情與顯著增大的經濟下行壓力,本集團認真分析市場環境,積極主動作為,加快營 銷模式轉型、夯實工業生產基礎,提升內部管控能力,主動適應發展新常態,把握發展機遇,紥實推進各項 工作開展,總體經濟運行持續向好。截至二零二一年十二月三十一日止年度,本集團銷售收入為人民幣 540,048.7 萬元,較上年同期人民幣460,736.9 萬元增長17.21%;實現淨利潤為人民幣86,684.4 萬元,較上年同期 人民幣78,650.7 萬元增長10.21%;本公司所有者應佔淨利潤為人民幣50,724.9 萬元,較上年同期人民幣46,755.3 萬元增長8.49%。

年內,本公司合理規劃京、冀兩地生產佈局,優化工商對接效果,努力克服疫情及藥政法規變化帶來的不利 影響,提前做好原料、輔料、包材儲備。同時,提升各工業單位及各工序間的一體化效率,嚴格控制各產品 的生產週期,逐品種跟蹤生產進度,有效落實生產計劃,牢築生產根基。二零二一年,大興分廠及同仁堂科 技唐山全面達產,作為在「十三五」末新增的兩家工業單位,充分發揮產能優勢,保證生產的穩定性,不斷優 化生產工藝,確保產品質量,為半成品及成品的供應提供了有力保障。年內,同仁堂科技唐山經過前期試產 及工藝摸索,軟膠囊系列產品生產已基本穩定,如期完成六味地黃丸軟膠囊成品繳庫,並新增益腎烏髮口服 液、川貝枇杷糖漿等產品的生產。大興分廠西黃丸、加味逍遙丸等產品產量較上年同期均有所上升,年內新 增養血榮筋丸、骨刺丸等品種的生產,為下一步批量生產做好準備。雖然產能結構尚不均衡,但整體工業產 能不足情況已得到顯著改善,全年中成藥總體產量、產值較去年同期均有所增加。



## Management Discussion and Analysis (Continued) 管理層討論與分析(續)

In 2021, based on different types of diseases and consumers' need for health management, and according to the principle of "treatment of chronic disease, treatment of foreseeable disease, pediatric drugs, non-medicine, Tong Ren Tang special medicine ( 治慢 病、治未病、兒藥類、非藥類、同仁堂特色藥)", the Company sorted out and classified varieties and continuously employed marketing strategies for major series products of "kidney disease, heart and brain disease, tonic, lung nourishing, anti-cancer, and pediatric drugs". At the same time, the Company tapped into the market potential of its products, strengthened product promotion and market development, and launched the "Glow Campaign (煥彩行動)" for leading products such as Liuwei Dihuang Pills (六味地 黃丸), Jinkui Shengi Pills (金匱腎氣丸), Xihuang Pills (西黃丸) and Ganmao Qingre Granules (感冒清熱顆粒), reshaped the image of product channels from the inside out through the transformation of sales model and upgrade of packaging and adopted the differentiated marketing strategies of "One Product, One Strategy" and "One Product, Three Specifications" (meaning that same variety of products are established with different channels, specifications and sales strategies for traditional distributor channels, e-commerce channels and medical channels) to present a "new look", which achieved the purpose of enhancing market position and expanding market share of the products. In addition to the traditional OTC channel, the Company focused on the e-commerce channel and medical channel to exert efforts in various aspects and achieve comprehensive coverage. Meanwhile, the Company continued to push sales down to the terminals, and worked closely and shared resources with top 100 chain drugstores to build a sound sales ecosystem. Besides, the Company continued to integrate and optimize resources from various aspects such as products, channels and marketing teams, and promoted the upgrade of value of brand industry and brand business cooperation in six dimensions: "promotional activities, training and enhancement, counter launch, advertising support, after-sales consultation and variety customization", empowering each other and promoting the transformation towards a more swift, more flexible and more efficient marketing model.

In 2021, there were 54 product lines of the Group achieving a single-product sales amount of more than RMB5 million, and 11 of which achieved a single-product sales amount of more than RMB100 million, representing a growth compared to the corresponding period last year. Among major products of the Group, the sales amount of series of Jinkui Shenqi Pills (金匱腎氣丸), Xihuang Pills (西黃丸), Shengmai Liquor (生脈飲口服液) and Ganmao Qingre Granules (感冒清熱顆粒) increased by 4.84%, 11.69%, 6.21% and 11.55%, respectively and that of Niuhuang Jiedu (牛黃解毒) series was basically the same, as compared with the corresponding period of last year. In 2021, due to changes in pharmaceutical regulatory policy, the instructions of Liuwei Dihuang Pills (六味地黃丸) series decreased by 13.13% compared with the corresponding period of the previous year. During the year, the market for Ejiao (阿膠) series gradually rebounded. In this regard, the Company actively expanded its distribution channels, intensified the construction of retail stores and Ejiao (阿膠) series increased by 9.79% compared to the corresponding period last year.



二零二一年,本公司結合不同病種與消費者的健康管理需求,按照「治慢病、治未病、兒藥類、非藥類、同 仁堂特色藥」的條線,對品種進行梳理與分類,持續推進「腎病、心腦、補益、養肺、抗癌、兒藥」等大品種 銷售戰略。同時,深挖產品的市場潛力,強化產品推廣與市場開發,針對六味地黃丸、金匱腎氣丸、西黃丸、 感冒清熱顆粒等主導產品開展「煥彩行動」,通過銷售模式轉型、包裝升級等方式,從內到外重塑產品渠道形 象,採取「一品一策」、「一品三規」(指,同一品種針對傳統經銷商渠道、電商渠道及醫療渠道,按照不同渠 道、不同規格、不同銷售策略進行打造)的差異化營銷策略,呈現「煥然一新」的效果,達到提升產品市場地 位、擴大市場份額的目的。除傳統OTC渠道外,重點在電商渠道及醫療渠道上聚焦,形成多點發力、全面覆 蓋的格局。同時,繼續大力推動銷售下沉到終端,與百強連鎖藥店緊密合作、資源共享,共建良好的銷售生 態環境。此外,持續整合優化產品、渠道、營銷隊伍等各方面資源,從「推廣活動、培訓提升、專櫃建設、 廣告支持、售後咨詢、品種定制」六個維度持續助力品牌工業與品牌商業合作價值升級,彼此賦能,不斷促 使營銷模式向更快捷、更靈活、更高效的目標轉型。

二零二一年,本集團銷售額超過人民幣五百萬元的產品五十四個,其中,銷售額超過億元的產品十一個,均 較上年同期有所增長。主導產品中,金匱腎氣丸系列銷售額較上年同期增長4.84%、西黃丸系列銷售額較上 年同期增長11.69%、生脈飲口服液系列銷售額較上年同期增長6.21%、感冒清熱顆粒系列銷售額較上年同期增 長11.55%,牛黃解毒系列銷售額與上年同期基本持平。二零二一年內,受藥監政策變化影響,須對六味地黃 丸系列產品的説明書進行修訂,拖延了部分產品的繳庫上市,六味地黃丸系列銷售額較上年同期下降 13.13%。年內,阿膠系列產品市場已逐步呈現回暖態勢,為此,本公司積極拓展分銷渠道,加大同仁堂系內 零售門店及阿膠坊的建設工作,加大終端市場開發力度,帶動銷售上量,阿膠系列銷售額較上年同期增長 9.79%。



## Management Discussion and Analysis (Continued) 管理層討論與分析(續)

In terms of scientific research on products, the Group is mainly committed to conducting secondary scientific research on existing products, taking into consideration of curative effects of existing products and concentrating efforts in technological improvement and therapeutic effect upgrade. During the Reporting Period, in line with the strategy for major varieties, the Company carried out research on the efficacy of products such as Jinkui Shenqi Pills (金匱腎氣丸), Shengmai Liquor (生脈飲口服液), Jingzhi Niuhuang Jiedu Tablets (京製牛黃解毒片), Zhuangyao Jianshen Pills (壯腰健腎丸), Taizi Baoxin Liquor (太子保心口服液) and Yangxue Rongjin Pills (養血榮筋丸) in the treatment of chronic diseases, with a view to continuously improving the scientific value, clinical value and market value of the products by means of technological innovation. Meanwhile, in conjunction with the 14th Five-Year Plan, the Company conducted safety evaluation and stability research of several classic prescriptions such as Tao Hong Si Wu Tang (桃紅四物湯) and Ling Gui Zhu Gan Tang (苓桂術甘湯), and the production transformation of the products was in progress.

The subsidiaries of the Company are engaged in manufacturing and distribution of traditional Chinese medicine products, food and daily chemical products, production of Chinese medical raw material, medical services, distribution of medicine, etc. In particular, our principal subsidiary Tong Ren Tang Chinese Medicine which is located in Hong Kong, China, adopts a strategy of driving medicine demand by providing medical services and promoting culture at first to build a global layout with its base in Hong Kong, China, aiming to continuously accelerate the internationalization of traditional Chinese medicine. During the Reporting Period, Tong Ren Tang Chinese Medicine continued its efforts to develop the Hong Kong market, enhanced the parallel online and offline model, increased exposure, and met more consumer needs. In addition to setting up new offline retail terminals, Tong Ren Tang Chinese Medicine devoted its efforts to promoting the establishment of online platforms and carriers, improved the functions of self-operated online sales, flagship stores on e-commerce platforms and cross-border e-commerce platforms, and actively adapted to the changes in business models brought about by the normalization of pandemic; fully implemented the reform of the marketing system and mechanism, entered all-media channels, such as televisions, newspapers, social media and live broadcast, strengthened the joint output of brand, product and culture, effectively increased the reach rate, and completed the first half of product service; promoted management reform, streamlined administration, reduced costs and increased efficiency to promote high-quality development with high-quality management. As of the end of 2021, the business network of Tong Ren Tang Chinese Medicine has covered major countries and regions in Asia, Oceania, North America and Europe, with 69 retail terminals. In 2021, the sales revenue of Tong Ren Tang Chinese Medicine and its subsidiaries amounted to RMB1,291,760,000, representing a year-on-year increase of 10.37%. Profit attributable to the owners of Tong Ren Tang Chinese Medicine amounted to RMB504,080,000, representing a year-on-year increase of 4.56% (The differences between the figures of sales revenue of Tong Ren Tang Chinese Medicine and its subsidiaries and the net profit attributable to the owners of Tong Ren Tang Chinese Medicine, and the figures disclosed in the results announcement of Tong Ren Tang Chinese Medicine dated 9 March 2022 are due to foreign currency translation differences between RMB and Hong Kong Dollar).



••

在產品科研方面,本集團主要致力於現有產品的二次科研,結合現有產品的藥效特點,在工藝改進與療效提 升方面傾斜力量。於報告期內,本公司圍繞大品種戰略,開展金匱腎氣丸、生脈飲口服液、京製牛黃解毒片、 壯腰健腎丸、太子保心口服液、養血榮筋丸等產品在治療慢性病方面的藥效研究工作,以期用科技創新的方 式持續提升產品的科學價值、臨床價值及市場價值。同時,結合「十四五」發展規劃,積極推進桃紅四物湯、 苓桂術甘湯等多個經典名方產品的安全性評價及穩定性研究,產品生產轉化工作正在進行中。

本公司各子公司經營業務涉及中藥產品、食品、日化類產品的生產銷售、中藥材原料生產、醫療服務、藥品 分銷等領域。其中,主要子公司一位於中國香港的同仁堂國藥,採用以醫帶藥、文化先行的傳播模式,立足 中國香港,佈局全球,不斷加快推動中醫藥的國際化進程。於報告期內,同仁堂國藥繼續深耕香港市場,加 大線上線下並行力度,提升曝光率,滿足更多消費需求。除開設線下新零售終端外,同仁堂國藥大力推進線 上平台和載體建設,完善線上自營銷售、電商平台旗艦店、跨境電商平台功能,積極適應疫情常態化帶來的 商業模式變革;全面推行營銷體制機制改革,全方位進入全媒體渠道,如電視、報刊、社交媒體、直播等, 強化品牌、產品、文化聯動輸出,有效提升觸達觸及率,做好產品服務前半篇文章;推進管理改革,精兵簡 政,降本增效,以高質量管理,助力高質量發展。截至二零二一年末,同仁堂國藥業務網絡已覆蓋亞洲、大 洋洲、北美洲、歐洲主要國家及地區,擁有零售終端69家。二零二一年,同仁堂國藥及其子公司實現銷售收 入人民幣129,176.0萬元,同比增長10.37%,歸屬於同仁堂國藥所有者淨利潤人民幣50,408.0萬元,同比增長 4.56%(本公司披露之同仁堂國藥及其子公司的收入及歸屬於同仁堂國藥所有者淨利潤的數字與同仁堂國藥於 二零二二年三月九日刊發之年度業績公佈中所披露的數字存在差異是由於人民幣對港幣之外幣折算差額所致)。



## Management Discussion and Analysis (Continued) 管理層討論與分析(續)

Founded in 2001, the Company's subsidiary Tong Ren Tang WM has been devoted to the natural plants applicable to the skin care for daily use, whose main products are masks, creams, skin care products and daily chemical products. During the Reporting Period, in line with the strategy for major varieties, Tong Ren Tang WM further promoted marketing reform, featured functional products, explored domestic and overseas markets, enhanced publicity and promotion, and improved market operation efficiency. During the year, Tong Ren Tang WM continued to integrate product resources and online channel resources to promote efficacious products such as freckle-removing series, moisturizing series, whitening series, anti-hair-loss series and special makeup products, and gradually built up the entire network ecosystem with the help of platforms like Tmall, JD, Douyin, and Kuaishou, achieving effective publicity and promotion. At the same time, it endeavored to develop overseas markets, and registered a number of varieties in Hong Kong Special Administrative Region of the PRC and Macao Special Administrative Region of the PRC, laying a solid foundation for the next stage of overseas development. During the Reporting Period, the sales revenue of Tong Ren Tang WM amounted to RMB66,623,000, representing a year-on-year increase of 13.32%, and the net profit amounted to RMB503,000. It turned losses into gains and the operation was gradually improved.

Tong Ren Tang Second Traditional Chinese Medicine Hospital and Nansanhuan Zhonglu Drugstore are wholly owned medical institution and retail pharmacy of the Company, respectively. During the Reporting Period, with strict pandemic control measures in place, Tong Ren Tang Second Traditional Chinese Medicine Hospital continued to focus on the "patient-centered and service-oriented" concept, improved medical environment and service flow, and renovated the department of physiotherapy and the general outpatient clinic to provide a clean, comfortable and warm clinic environment for patients. During the year, the number of outpatient visits in Tong Ren Tang Second Traditional Chinese Medicine Hospital was around 300,000, representing an increase of around 18% compared to the corresponding period last year. In 2021, Nansanhuan Zhonglu Drugstore continued to keep an eye on the market demand and enriched the diversity of products by adding new products of traditional Chinese medicine decoction pieces and products of same sources of medicine and food, as well as introducing products such as sour plum drink teabags, mosquito repellent incense bags and xiaodiao pear soup according to seasonal changes to meet diversified consumer demand. In 2021, sales revenue of the two companies amounted to RMB7,227,000, representing a year-on-year increase of 8.89%, and net profit of the two companies amounted to RMB7,227,000, representing a year-on-year increase of 66.87%.

Based on authentic medicinal material production areas, the six planting subsidiaries take into consideration the regional and climate characteristics, and in according to the planting and harvesting principles of the planting place and planting time, adapt the cooperative planting method, take full advantages of local herbs, and provide around 20 authentic medicinal materials such as moutan bark, catnip, bunge corydalis herb, radix isatidis, etc. for the Company. In 2021, on top of securing quality and quantity, these six planting companies bred wild herbal seeds and strictly controlled the processes of seeding, fertilization and pest control to ensure the purity of the herbal seeds and the quality of the herbs while achieving sustainable use of resources. At the same time, the companies continued to explore new cultivation species and added new varieties of angelica dahurica, chrysanthemum, forsythia suspensa and pearl in Anhui, Henan and Zhejiang to meet the Group's demand for these raw materials for the production of proprietary Chinese medicines. In 2021, the six subsidiaries achieved sales revenue of RMB236,419,000, representing a year-on-year increase of 9.18%, providing the Group with sufficient and high-quality raw material, and proving the value of planting subsidiaries as upstream raw material suppliers in strategic deployment.

子公司同仁堂麥爾海成立於二零零一年,自成立以來始終致力於天然植物在日用護膚領域的應用,其產品以 膏霜類、面眼貼膜類護膚品以及日化類產品為主。報告期內,同仁堂麥爾海結合大品種戰略,深入推進營銷 改革,主推功能性產品,不斷開拓境內外市場,加強產品宣傳與推廣,持續提高市場運作效能。年內,同仁 堂麥爾海持續整合產品資源及線上渠道資源,以祛斑系列、鎖水系列、美白系列、防脱髮系列等功效型產品 和特妝產品為主推,藉助天貓、京東、抖音、快手等平台,逐步構建全網生態系統,取得了良好的宣傳推廣 效果。同時,不斷嘗試開發境外市場,在中國香港特別行政區及中國澳門特別行政區成功註冊多個品種,為 下一階段的海外發展奠定良好的基礎。報告期內,同仁堂麥爾海實現銷售收入為人民幣6,662.3 萬元,同比增 長13.32%,實現淨利潤人民幣50.3 萬元,扭虧為盈,經營質量逐漸向好。

同仁堂第二中醫醫院及南三環中路藥店分別為本公司全資持有的醫療機構及零售藥店。於報告期內,同仁堂 第二中醫醫院在嚴格執行疫情常態化控制的前提下,繼續圍繞「以病人為中心,以服務為核心」的理念,持 續改善就醫環境,改進服務流程,對理療科,普通門診等科室進行換新改造,為患者提供整潔、舒適、溫馨 的診療環境。年內,同仁堂第二中醫醫院門診接診人數近30萬人次,較上年同期增漲約18%。二零二一年, 南三環中路藥店持續關注市場需求,不斷豐富品種多樣性,新增中藥飲片、藥食同源類產品種類,並根據季 節變換推出酸梅湯料包、驅蚊香包、小吊梨湯等產品,滿足消費者多元化的消費需求。二零二一年,兩家公 司合計實現銷售收入人民幣21,495.2萬元,同比增長8.89%,淨利潤人民幣722.7萬元,同比增長66.87%。

六家種植型子公司立足道地藥材產區,結合地域、氣候特點,依從採其地、用其時的種植採收原則,採取合 作種植的方式,充分發揮地產藥材優勢,為本公司提供牡丹皮、荊芥、苦地丁、板藍根等二十餘種道地藥材。 二零二一年,六家種植型子公司在保質、保量供應的基礎上,持續開展野生道地藥材種子繁育工作,並嚴格 把控播種、施肥、病蟲害防治等各個環節,進而在保證藥材種源純正及藥材質量的同時,實現資源的可持續 利用。同時,持續挖掘新的種植品種,在安徽、河南、浙江等地新增白芷、菊花、連翹、珍珠等品種的種養 殖,以滿足本集團中成藥生產對上述原材料的需求。二零二一年,六家公司合計實現銷售收入人民幣23,641.9 萬元,同比增長9.18%,為本集團提供充足、優質原材料的同時,體現了自有種植型子公司作為上游原材料供 應方在戰略佈局上的價值。

PRE

祛

痘

-7K

育发

法班洞肤 净含量:30

堂防脱育发洗发露

SEV

国务

### FINANCIAL REVIEW

#### Liquidity and Financial Resources

The Group has maintained a sound financial position. During the year of 2021, the Group's primary source of funds was cash generated from daily operating activities and borrowings.

The Group mainly uses Renminbi and Hong Kong Dollar to make borrowings and loans and to hold cash and cash equivalents.

As at 31 December 2021, the Group's cash and cash equivalents amounted to RMB3,246,159,000 in total (31 December 2020: RMB2,947,958,000).

As at 31 December 2021, the Group's short-term borrowings amounted to RMB735,300,000 (31 December 2020: RMB235,000,000), carrying an interest rate of 3.450% per annum (2020: 1.354%), and current portion of non-current bank borrowing and corporate bonds amounted to RMB25,392,000 (31 December 2020: RMB821,299,000), totally accounting for 22.14% of the total liabilities (31 December 2020: 33.12%). Long-term borrowings amounted to RMB732,153,000 (31 December 2020: RMB483,227,000), bearing annual interest rate of long-term borrowings at 3.672% (2020: 3.412%), long-term borrowings representing 21.31% of the total liabilities (31 December 2020: 15.15%). Of all the borrowings of the Group as at 31 December 2021, RMB760,692,000 will mature within one year and RMB732,153,000 will mature beyond one year.

On 31 July 2016, the Company issued corporate bonds on Shanghai Stock Exchange with aggregate principal amount of RMB800 million, with a maturity of five years and a nominal interest rate of 2.95% per annum, also with the issuer's option to adjust the coupon rate and the investor's resale option at the end of the third year. The net proceeds from the issuance of bonds (net of all related costs and expenses) amounted to approximately RMB798,560,000, of which RMB100,000,000 were used for repayment of working capital loan from bank, RMB698,560,000 were used to replenish the general working capital. All the proceeds from bonds was fully utilised in 2017. On 14 June 2019 and 26 June 2019, the Company published announcements of the implementation of resale and resale results on the websites of the Shanghai Stock Exchange respectively, which showed that no investor had resold the Bonds to the Company decided to raise the coupon rate of the fourth year and the fifth year (from 31 July 2019 to 30 July 2021) to 4.35% with the method of interest calculation and interest payment method remaining unchanged. The corporate bonds of the Company matured on 30 July 2021, and the principal and final instalment of annual interest of the bonds, which was approximately RMB834,800,000 was paid on 2 August 2021.

#### **Capital Structure**

The Group's capital management policy is to ensure the continuous operation of the Group with an aim to provide returns for the shareholders and benefits for other stakeholders, and to maintain an optimal capital structure to reduce the cost of capital.

As at 31 December 2021, the total assets of the Group amounted to RMB11,593,866,000 (31 December 2020: RMB10,940,798,000). The funds of the Group comprised non-current liabilities of RMB977,334,000 (31 December 2020: RMB734,369,000), current liabilities of RMB2,458,130,000 (31 December 2020: RMB2,454,924,000), equity attributable to owners of the Company of RMB5,979,479,000 (31 December 2020: RMB5,731,549,000) and non-controlling interests of RMB2,178,923,000 (31 December 2020: RMB2,019,956,000).

In 2021, the Group's funds were mainly used for production and operation activities, purchase of property, plant and equipment, repayment of borrowings and payment of cash dividends, etc.

## 財務回顧

#### 流動資金及財務資源

本集團維持良好之財務狀況。二零二一年內,本集團之資金主要來自日常業務所得之資金及借款。

本集團主要以人民幣及港幣進行借貸及持有現金及現金等價物。

於二零二一年十二月三十一日,本集團之現金及現金等價物結餘合共為人民幣324,615.9萬元(二零二零年 十二月三十一日:人民幣294,795.8萬元)。

於二零二一年十二月三十一日,本集團之短期借款為人民幣73,530.0 萬元(二零二零年十二月三十一日:人民幣23,500.0 萬元),借款年利率為3.450%(二零二零年:1.354%),非流動銀行借款和公司債券的即期部分為人 民幣2,539.2 萬元(二零二零年十二月三十一日:人民幣82,129.9 萬元),合計佔總負債比例為22.14%(二零二零 年十二月三十一日:33.12%),長期借款為人民幣73,215.3 萬元(二零二零年十二月三十一日:人民幣48,322.7 萬元),其中長期銀行借款年利率為3.672%(二零二零年:3.412%),長期借款佔總負債比例為21.31%(二零二 零年十二月三十一日:15.15%)。本集團於二零二一年十二月三十一日全部借貸中,人民幣76,069.2 萬元會於 一年內到期,人民幣73,215.3 萬元則會於一年以後到期。

本公司於二零一六年七月三十一日在上海證券交易所發行人民幣8億元公司債券,票面年利率為2.95%,期限 為五年,附第三年末發行人調整票面利率選擇權和投資者回售選擇權。發行債券所得款項淨額(扣減所有相 關成本及費用)約為人民幣79,856萬元,其中,用於償還銀行到期的流動資金貸款人民幣10,000萬元,用於補 充營運資金人民幣69,856萬元。所有債券募集資金已於二零一七年全部使用完畢。本公司於二零一九年六月 十四日及二零一九年六月二十六日在上海證券交易所網站刊發回售實施及回售結果公告,未有投資者向公司 回售本期債券。於二零一九年六月十九日,本公司在上海證券交易所網站刊發公告,將本期債券存續期的第 四年和第五年(二零一九年七月三十一日至二零二一年七月三十日)的票面利率調整為4.35%,計息方式和付 息方式保持不變。本公司的公司債券於二零二一年七月三十日到期,並已於二零二一年八月二日支付債券本 金和最後一個年度利息,約人民幣83,480萬元。

#### 資本架構

本集團的資金管理政策,是保障本集團能繼續營運,以為股東提供回報和為其他權益持有人提供利益為目標, 同時維持最佳的資本結構以減低資金成本。

於二零二一年十二月三十一日,本集團之資產總值為人民幣1,159,386.6萬元(二零二零年十二月三十一日:人 民幣1,094,079.8萬元),資金來源為非流動負債人民幣97,733.4萬元(二零二零年十二月三十一日:人民幣 73,436.9萬元),流動負債人民幣245,813.0萬元(二零二零年十二月三十一日:人民幣245,492.4萬元),歸屬於 本公司所有者的權益人民幣597,947.9萬元(二零二零年十二月三十一日:人民幣573,154.9萬元)及非控制性權 益人民幣217,892.3萬元(二零二零年十二月三十一日:人民幣201,995.6萬元)。

二零二一年內,本集團之資金主要用於生產經營活動、購置固定資產、償還借款及支付現金股息等。

## Management Discussion and Analysis (Continued) 管理層討論與分析(續)

#### Liquidity

As at 31 December 2021, the Group's liquidity ratio (the ratio of current assets to current liabilities) was 3.31 (31 December 2020: 3.04), reflecting that the Group had sufficient financial resources. The Group's quick ratio (the ratio of liquid assets to current liabilities) was 2.07 (31 December 2020: 1.85), reflecting that the Group remained liquid. The Group's trade receivables turnover ratio (the ratio of revenue to the average of trade receivables balance) was 6.88 (31 December 2020: 5.59), reflecting that the Group's trade receivables were liquid. The Group's trade payables turnover ratio (the ratio of cost of sales to the average of trade payables balance) was 4.11 (31 December 2020: 4.06), reflecting that the Group had a relatively strong ability to use funding from suppliers for no consideration. The Group's inventory turnover ratio (the ratio of revenue to the average of inventory balance) was 1.94 (31 December 2020: 1.82), reflecting that the inventory had a high turnover rate.

#### **Gearing Ratios**

The Group monitors its capital on the basis of the gearing ratio. As at 31 December 2021, the Group's gearing ratio (the ratio of total borrowings to equity attributable to owners of the Company) was 0.25 (31 December 2020: 0.27).

#### **Expenses and Expense Ratio**

For the year ended 31 December 2021, the Group's distribution expenses amounted to RMB738,765,000 (2020: RMB699,931,000) and the distribution expense ratio, i.e. the ratio of distribution expenses to revenue, was 0.14 (2020: 0.15). The increase in distribution expenses was mainly due to increase in the cost of labour and exemption related to COVID-19 on paying certain statutory social benefits during 2020.

For the year ended 31 December 2021, the Group's administrative expenses amounted to RMB477,788,000 (2020: RMB402,521,000) and the administrative expense ratio, i.e. the ratio of administrative expenses to revenue, was 0.09 (2020: 0.09). The increase in administrative expenses was mainly due to increase in the cost of labour and the exemption related to COVID-19 on paying certain statutory social benefits during 2020.

For the year ended 31 December 2021, the Group's net finance costs amounted to RMB32,523,000 (2020: RMB3,479,000) and the finance costs ratio, i.e. the ratio of net finance costs to revenue, was 0.0060 (2020: 0.0008). The increase in net finance costs was mainly due to the decrease in interest income and increase in interest expense from bank borrowings.

#### Gross Margin and Net Profit Margin

For the year ended 31 December 2021, the gross margin of the Group was 42.43% (2020: 44.88%), while the net profit margin was 16.05% (2020: 17.07%).

#### **Research and Development Expenses**

For the year ended 31 December 2021, the research and development expenses (excluding employee benefit expenses, depreciation and amortisation expense) of the Group were RMB48,904,000 (2020: RMB65,548,000), accounting for 0.60% of net assets (2020: 0.85%) and 0.91% of revenue (2020: 1.42%), respectively. The research and development expenses including employee benefit expenses, depreciation and amortisation expense were RMB100,155,000 (2020: RMB103,641,000), accounting for 1.23% of net assets (2020: 1.34%) and 1.85% of revenue (2020: 2.25%), respectively.

#### **Capital Expenditure**

For the year ended 31 December 2021, the Group's capital expenditure incurred amounted to RMB171 million (2020: RMB781 million), primarily used for the construction of production bases and purchase of production equipment.

#### Pledges over Assets of the Group

As at 31 December 2021, RMB8,508,000 (31 December 2020: RMB9,472,000) of the Group's assets was pledged as security for long-term borrowing of RMB46,000 (31 December 2020: RMB49,000).

#### 資金流動性

於二零二一年十二月三十一日,本集團之流動資金比率,即流動資產與流動負債比率,為3.31(二零二零年 十二月三十一日:3.04),反映財務資源充裕;速動比率,即速動資產與流動負債比率,為2.07(二零二零年 十二月三十一日:1.85),反映本集團變現能力較好;應收賬款周轉率,即收入與應收賬款平均餘額比率,為 6.88(二零二零年十二月三十一日:5.59),反映應收賬款流動性強;應付賬款周轉率,即成本與應付賬款平均 餘額比率,為4.11(二零二零年十二月三十一日:4.06),反映無償使用供貨企業資金的能力較強;存貨周轉 率,即收入與存貨平均餘額比率,為1.94(二零二零年十二月三十一日:1.82),反映存貨周轉速度良好。

#### 資本負債比率

本集團利用負債比率監察其資本。於二零二一年十二月三十一日,本集團之資本負債比率,即借款總額與歸 屬於本公司所有者的權益比率,為0.25(二零二零年十二月三十一日:0.27)。

#### 費用及費用比率

截至二零二一年十二月三十一日止年度,本集團之銷售費用為人民幣73,876.5萬元(二零二零年:人民幣 69,993.1萬元),銷售費用率,即銷售費用與收入比率,為0.14(二零二零年:0.15),銷售費用的增加主要是由 於人工成本的增加及二零二零年新冠疫情獲得了部分法定社會保險費用的減免。

截至二零二一年十二月三十一日止年度,本集團之管理費用為人民幣47,778.8萬元(二零二零年:人民幣 40,252.1萬元),管理費用率,即管理費用與收入的比率,為0.09(二零二零年:0.09)。管理費用的增加主要是 由於人工成本的增加及二零二零年新冠疫情獲得了部分法定社會保險費用的減免。

截至二零二一年十二月三十一日止年度,本集團之財務費用為人民幣3,252.3 萬元(二零二零年:人民幣347.9 萬元),財務費用率,即財務費用與收入的比率,為0.0060(二零二零年:0.0008),財務費用的增加主要由於 利息收入減少及銀行借款利息費用的增加。

#### 毛利率及淨利潤率

截至二零二一年十二月三十一日止年度,本集團之毛利率為42.43%(二零二零年:44.88%);淨利潤率16.05%(二 零二零年:17.07%)。

#### 研發支出

截至二零二一年十二月三十一日止年度,本集團之研究開發支出(不包括員工福利開支、折舊及攤銷費用)為 人民幣4,890.4萬元(二零二零年:人民幣6,554.8萬元),佔淨資產比例為0.60%(二零二零年:0.85%),佔收入 比例為0.91%(二零二零年:1.42%)。包括員工福利開支、折舊及攤銷費用的研究開發費用為人民幣10,015.5萬 元(二零二零年:人民幣10,364.1萬元),佔淨資產比例為1.23%(二零二零年:1.34%),佔收入比例為1.85%(二 零二零年:2.25%)。

#### 資本開支

截至二零二一年十二月三十一日止年度,本集團的資本開支為人民幣1.71億元(二零二零年:人民幣7.81億元),主要用於生產基地建設及購買生產設備。

#### 集團資產抵押

於二零二一年十二月三十一日,本集團資產人民幣850.8萬元(二零二零年十二月三十一日:人民幣947.2萬元) 用作長期借款人民幣4.6萬元(二零二零年十二月三十一日:人民幣4.9萬元)之抵押品。

## Management Discussion and Analysis (Continued) 管理層討論與分析(續)

#### **Contingent Liabilities**

The Group had no contingent liabilities as at 31 December 2021 (31 December 2020: Nil).

#### Foreign exchange Risk

The Group operates on an international basis and foreign exchange risk arises from commercial transactions, recognised assets and liabilities and net investments in foreign operations, primarily with respect to the Hong Kong Dollar. The Group currently does not have a foreign currency hedging policy. The Group manages its foreign exchange risk by closely monitoring the movement of the foreign currency rates.

#### **Capital Commitments**

As at 31 December 2021, the capital commitments of the Group relating to the constructions of production facilities, which had been contracted for but had not been reflected in the consolidated financial statements of the Group, amounted to approximately RMB69,210,000 (31 December 2020: RMB43,208,000).

#### Significant Investment

During the year of 2021, the Group did not have any significant investment. As of the date of this report, the Group does not have any plan for material investments or purchase of capital assets.

#### Material Acquisition and Disposal of Subsidiaries, Joint Ventures and Associates

During the year of 2021, the Group did not have any material acquisition and disposal in relation to subsidiaries, joint ventures and associates.

Management Discussion and Analysis (Continued) 管理層討論與分析(續)

## 或有負債

於二零二一年十二月三十一日,本集團並無或有負債(二零二零年十二月三十一日:無)。

#### 外匯風險

本集團在全球範圍內開展業務活動,外匯風險來自貿易業務、已確認的資產和負債以及境外經營淨投資,主要涉及港幣。本集團現時並無任何外幣對沖政策。本集團主要通過密切關注匯率變動來應對外匯風險。

#### 資本承諾

於二零二一年十二月三十一日,本集團尚未反映在合併財務報表內但已簽約的與生產設施建設有關之資本承 諾約人民幣6,921.0萬元(二零二零年十二月三十一日:人民幣4,320.8萬元)。

#### 持有重大投資

本集團在二零二一年度無重大投資。截至本報告日期,本集團概無任何重大投資或購入資本資產的計劃。

#### 子公司、合營企業及聯營企業的重大收購及出售

本集團在二零二一年度概無重大收購及出售有關子公司、合營企業及聯營企業的事項。



## PROSPECTS

In 2022, the Group will seize the opportunity of the development of traditional Chinese medicine, work under the guidance of Party building, focus on driving transformation, uphold the principle of seeking progress while maintaining stability, continuously strengthen the foundation of corporate development, make every effort to promote high-quality development, and build a new blueprint for the Group in the "14th Five Year Plan" period.

In 2022, the Company will conduct integrated analysis on the possible impact of changes in the pandemic on production and supply, make prediction in advance, carry out procurement and production plans, and appropriately increase the reserves of raw materials, semi-finished products and finished products to ensure smooth coordination and orderly operation of production and sales systems. Besides, the Company will continuously foster industrial and commercial connection, accurately capture the changes in market demand, coordinate the deployment of production, focus on securing supply and demand, reasonably allocate production capacity, intensify the synergy between processes and procedures, and continuously improve the responsiveness of the production and supply system to changes in market demand to achieve the goal of development of major varieties without a hitch.

In terms of marketing, the Company will adhere to the customer-centric approach, follow the guidance of "major-variety-strategy", focus on the "Glow Campaign (煥彩行動)", further promote the management and control of marketing channels, reshape all layers of pricing system, constantly improve the supervision level of market and ability of maintaining end-point, create a fine sales environment, and fulfill the product demands from all sectors of market. Prior to the disclosure of this report, the National Health Commission of the PRC released the Diagnosis and Treatment Protocol for Novel Coronavirus Pneumonia (Trial Version 9), in the chapter of traditional Chinese medicine treatment, it specifies that Huoxiang Zhengqi Capsules (藿香正氣膠囊) (pill, water and oral liquid) and other Chinese patent medicines are recommended for treatment according to different degrees of illness. The continued recognition and promotion of the above-mentioned pharmaceuticals in the treatment of novel coronavirus pneumonia is proof of their clinical efficacy, which may help create a more favorable marketing environment and boost the Company's confidence in variety cultivation.

In 2022, the Company will continue to develop production and marketing promotion plans on a variety-by-variety basis in accordance with the marketing concept of "One Product, One Strategy". With the leading products and Yongshenghe Ejiao (永盛合阿膠) and other series of products as the main promotions, the Company will further promote the communication and connection with distributors and top 100 chain pharmacies, expand the room for cooperation, focus on empowering the terminal, concentrate on the leverage on medical and e-commerce channels, implement the differentiated sales strategy of "One Product and Three Specifications", give full play to the promotional advantages of new media, and improve marketing capability and core competitiveness of varieties, so as to steadily increase the sales volume of major varieties. At the same time, the Company will analyze its potential in terms of variety, distribution of dosage forms and production capacity, and bring in high-quality resources through marketing authorization holder and joint ventures, in order to constantly diversify the varieties of products of the Company.

### 展望

二零二二年,本集團將緊抓中醫藥發展機遇,繼續以黨建為引領,以深化轉型為主題,始終堅持穩中求進的 發展總基調,不斷夯實企業發展基礎,全力推進高質量發展,持續構建本集團[十四五]時期新的藍圖。

二零二二年,本公司將綜合分析疫情變化可能對生產供應造成的影響,提前預判、前移採購與生產計劃,適 量增加原材料、半成品及成品的合理儲備,確保生產銷售體系銜接順暢、平穩有序。此外,持續加強工商對 接的緊密性,準確把握市場需求變化,統籌規劃產品生產佈局,以保供應、保需求為核心,合理調配產能擺 佈,深化各環節、各工序之間的協同聯動,持續提高生產供應體系對市場需求變化的響應能力,確保大品種 發展目標順利實現。

營銷方面,本公司將繼續以消費者為核心,以「大品種戰略」為指引,以「煥彩行動」為抓手,進一步提升對 銷售渠道的管控力,重塑全層級的價格體系,不斷加強市場監管水平和終端維護能力,營造良好的銷售環境, 滿足市場各方的產品需求。於本報告披露前,國家衛生健康委員會發佈《新型冠狀病毒肺炎診療方案(試行第 九版)》,在中醫治療章節,按照病情不同程度推薦使用藿香正氣膠囊(丸、水、口服液)等中成藥治療。上述 藥品在中藥治療新型冠狀病毒肺炎中繼續得到認可並被推廣使用,足以證明其確切的臨床療效,或將有助於 營造更加有利的市場營銷環境,亦將提振本公司品種培育的信心。

二零二二年,本公司將繼續按照「一品一策」的營銷思路,逐品種制定生產和營銷推廣方案。以主導產品及 永盛合阿膠等系列產品為主推,深入推進與經銷商、百強連鎖藥店之間的溝通銜接,不斷拓展合作空間,以 賦能終端為重點,聚焦發力醫療及電商渠道,落實「一品三規」的差異化銷售策略,充分運用新媒體的推廣 優勢,持續提升營銷服務能力及品種核心競爭力,助推大品種銷量穩步提升。同時,綜合分析公司在品種類 別、劑型分佈、產能佈局等方面的潛力,通過上市許可持有人、合資合作等方式引入優質品種資源,持續擴 充本公司品種群發展。

## Report of the Board of Directors 董事會報告

The Board is pleased to present the 2021 annual report together with the audited financial statements of the Group for the year ended 31 December 2021.

## PRINCIPAL ACTIVITIES AND BUSINESS REVIEW

The Group is principally engaged in the manufacturing and sale of Chinese medicine products. Further discussion of these activities, including a discussion of using of key financial performance indicators for a fair review of the Group's business and an indication of likely future developments in the Group's business, can be found in the Management Discussion and Analysis set out on pages 12 to 27 of this report. This discussion forms part of this Report of the Board of Directors.

The distribution of income of the Group is set out below:

#### Sales of Chinese medicine products 中藥產品銷售收入

- Mainland China 於中國內地
- Outside Mainland China 除中國內地以外

#### Subtotal 小計

#### Advertising services income 廣告服務收入

— Mainland China 於中國內地

#### Services income 服務收入

- Mainland China 於中國內地
- Outside Mainland China 除中國內地以外

#### Subtotal 小計

#### Royalty fee income 品牌使用權收入

— Outside Mainland China 除中國內地以外

#### Total 合計

董事會欣然提呈二零二一年年報及本集團截至二零二一年十二月三十一日止年度經審核財務報表。

## 主要活動及業務回顧

本集團主要從事生產及銷售中藥產品業務。對業務的進一步的討論(包括運用財務關鍵表現指標對本集團業務的審視及本集團業務在未來可能的發展的討論)載於本報告12頁至27頁的管理層討論與分析中。該討論是 本董事會報告的一部分。

本集團收入分佈如下:

2020	2020	2021	2021
Ratio to the		Ratio to the	
total income	RMB'000	total income	RMB'000
佔總收入比	人民幣千元	佔總收入比	人民幣千元
82.22%	3,788,289	81.98%	4,427,309
16.47%	758,659	16.78%	906,296
1227 1. 1987		2	
98.69%	4,546,948	98.76%	5,333,605
0.51%	23,616	0.52%	28,233
0.14%	6,525	0.11%	5,756
0.65%	30,100	0.60%	32,629
0.79%	36,625	0.71%	38,385
0.01%	180	0.01%	264
100.00%	4,607,369	100.00%	5,400,487

## Report of the Board of Directors (Continued) 董事會報告(續)

## RESULTS

The results and financial position of the Group for the year ended 31 December 2021 are set out on pages 122 to 240 of this report.

## FINAL DIVIDEND AND TAX

The Board of Directors proposed a final dividend for the year ended 31 December 2021 (the "**Final Dividend**") of RMB0.16 (including tax) per share based on the total number of the Company's issued and fully paid-up shares of 1,280,784,000 as at the end of 2021 totaling RMB204,925,440 (2020: a final dividend for the year ended 31 December 2020 of RMB0.16 (including tax) per share based on the total number of the Company's issued and fully paid-up shares of 1,280,784,000, totaling RMB204,925,440). The profit distribution proposal is subject to the approval by the shareholders at the 2021 AGM of the Company. The Company is expected to complete the dividend distribution on 15 August 2022.

As for non-resident enterprise shareholders (other than shareholders who have invested in the shares of the Company through Shenzhen-Hong Kong Stock Connect) as appeared on the H share register of members of the Company, the Company will withhold corporate income tax at the rate of 10% when distributing the Final Dividend in accordance with the Notice on Issues concerning Withholding the Enterprise Income Tax on the Dividends Paid by Chinese Resident Enterprises to H-Share Holders Which Are Overseas Non-resident Enterprises (Guo Shui Han (2008) No.897) published by the State Administration of Taxation. Any shares registered in the name of the non-individual registered shareholders, including HKSCC Nominees Limited, other nominees, trustees or other groups and organisations, will be treated as being held by non-resident enterprise shareholders, thus their dividends receivables will be subject to the withholding of the corporate income tax.

As for individual shareholders (other than shareholders who have invested in the shares of the Company through Shenzhen- Hong Kong Stock Connect) whose names appear on the H share register of members of the Company, the Company will withhold 10% of the Final Dividend as individual income tax when distributing the Final Dividend in accordance with the Notice on the Issues Concerning the Administration of Individual Income Tax Collection after the Annulment of Document Guo Shui Fa (1993) No.045 (Guo Shui Han (2011) No.348), unless otherwise specified in the relevant tax regulations, tax agreements or the aforesaid notice.

As for individual shareholders or securities investment funds who have invested in the H shares of the Company through Shenzhen-Hong Kong Stock Connect, when distributing the Final Dividend, the Company shall withhold individual income tax at the rate of 20% in accordance with the register provided by China Securities Depository and Clearing Corporation Limited, according to the Circular on the Tax Policies Related to the Pilot Program of the Shenzhen-Hong Kong Stock Connect (Cai Shui (2016) No.127) issued by the Ministry of Finance, State Administration of Taxation and China's Securities Regulatory Commission on 5 November 2016.

The Company assumes no responsibility and disclaims all liabilities whatsoever in relation to the tax status or tax treatment of the H share Shareholders and for any claims arising from any delay in or inaccurate determination of the tax status or tax treatment of the H share Shareholders or any disputes relating to the tax withholding and payment mechanism or arrangements.

As of the date of this report, no arrangement was reached pursuant to which the shareholders of the Company waived or agreed to waive any dividend.

## 業績

本集團截至二零二一年十二月三十一日止年度的業績及財務狀況載於本報告第122頁至240頁。

## 末期股息及税項

董事會建議以二零二一年末本公司已發行並繳足之總股數1,280,784,000股為基數,派發截至二零二一年十二 月三十一日止年度的末期股息(「**末期股息**」)每股人民幣0.16元(含税),總計金額為人民幣204,925,440元(二 零二零年:以本公司已發行並繳足之總股數1,280,784,000股為基數,派發截至二零二零年十二月三十一日止 年度的末期股息每股人民幣0.16元(含税),總計款項為人民幣204,925,440元)。此利潤分配預案有待於本公司 二零二一年度股東週年大會上經股東批准,本公司預計將於二零二二年八月十五日完成派付。

對於名列本公司H股股東名冊的非居民企業股東(通過深港通持有本公司H股的股東除外),本公司向其分派 末期股息時,將根據國家税務總局《關於中國居民企業向境外H股非居民企業股東派發股息代扣代繳企業所 得税有關問題的通知》(國税函[2008]897號)的規定,按10%的税率預扣企業所得税。以非個人登記股東名義 登記(包括香港中央結算(代理人)有限公司、其他代名人、信托人或其他團體及機構)的股份,將視為由非居 民企業股東持有,因此應收股息須預扣企業所得税。

對於名列本公司H股股東名冊的個人股東(通過深港通持有本公司H股的股東除外),本公司向其分派末期股息時,將根據國家税務總局《關於國税發[1993]045號文件廢止後有關個人所得税徵管問題的通知》(國税函 [2011]348號)的規定,一般預扣10%的末期股息作為個人所得税,除非相關税務法規、税收協議或上述通知 另有規定。

對於通過深港通持有本公司H股的個人股東或證券投資基金,根據財政部、國家税務總局、中國證券監督管 理委員會於二零一六年十一月五日頒布的《關於深港股票市場交易互聯互通機制試點有關税收政策的通知(財 税[2016]127號)的規定,本公司向其分派末期股息時,將根據中國證券登記結算有限責任公司提供的股東名 冊,按照20%的税率代扣個人所得税。

對於H股股東的納税身份或税務待遇及因H股股東的納税身份或税務待遇未能及時確定或不準確確定而引致 任何申索或對於代扣代繳機制或安排的任何爭議,本公司概不負責,亦不承擔任何責任。

截至本報告日期,概無本公司股東放棄或同意放棄任何股息之安排。

## MAJOR CUSTOMERS AND SUPPLIERS

During the Reporting Period, revenue from the five largest customers and the largest customer of the Group accounted for 47.73% and 23.82% (2020: 53.88% and 27.45%) of the Group's total revenue, respectively.

Tong Ren Tang Holdings and its subsidiaries was the largest customer of the Group. During the Reporting Period, the revenue from this customer was RMB1,286,642,000 accounting for 23.82% of the Group's total revenue of this year. Besides, Tong Ren Tang Holdings has interest in Client C Group as listed in the table below. During the Reporting Period, details of the revenue from the five largest customers of the Group are set out below:

Customer Name	Major products or service provided
客戶名稱	銷售的主要產品/勞務
Tong Ren Tang Holdings and its subsidiaries 集團公司及其子公司	Chinese medicine products/Advertising services 中藥產品/廣告服務
Client A Group 客戶A集團	Chinese medicine products 中藥產品
Client B Group 客戶B集團	Chinese medicine products 中藥產品
Client C Group 客戶C集團	Chinese medicine products 中藥產品
Client D Group 客戶D集團	Chinese medicine products 中藥產品

During the Reporting Period, purchases from the five largest suppliers and the largest supplier of the Group accounted for 20.67% and 6.48% (2020: 23.33% and 7.91%) of the total purchases of the Group, respectively.

Tong Ren Tang Holdings and its subsidiaries was the largest supplier of the Group. During the Reporting Period, the amount of purchases by the Group from this supplier was RMB136,875,000, accounting for 6.48% of the Group's total amount of purchase in this year.

Save as disclosed in this report, none of Directors, their close associates, or any shareholder (who, to the knowledge of the Board, owns more than 5% of the issuer's share capital) has any interest in the five largest suppliers or customers.

## **RELATIONSHIP WITH EMPLOYEES, SUPPLIERS AND CUSTOMERS**

The Group understands that employees are valuable resources and the realisation and promotion of employees' value will help to achieve the Group's overall goals. Remunerations of the Group's employees are determined with reference to the prevailing market level as well as the competency, qualifications and experience of individual employee. Discretionary bonuses based on individual performance during the year will also be paid to the employees as recognition of and a reward for their contributions to the Group. The Group attaches great importance to development and growth of talents and provides employees with skill trainings, career planning and development opportunities, seeking to create a platform for mutual growth and sharing of development between the Group and employees.

The Group cherishes its solid partnership with suppliers. It aims to achieve win-win results in cooperation with all relevant parties through procurement activities which improve operational capability and quality of products and services. The Group formulated a stable supplier selection process to ensure that supplier qualification meets the requirements. The quality department, in collaboration with related units, conducts assessment and on-site audit on suppliers. Only suppliers who have passed the audit and assessment may be listed in the Qualified Supplier List, and allowed to provide products.

## 主要客戶及供貨商

報告期內,本集團來自前五大客戶及第一大客戶的收入佔本年度本集團收入總額的百分比分別為47.73%及 23.82%(二零二零年:53.88%及27.45%)。

集團公司及其子公司為本集團第一大客戶;報告期內,本集團來自該等客戶的收入為人民幣1,286,642,000元, 佔本年度本集團收入總額的百分比為23.82%。此外,集團公司還於下面表格所列示之客戶C集團中持有權益。 報告期內,本集團來自前五大客戶的銷售收入詳情如下:

RMB′000 人民幣千元
1,286,642
599,044 299,540 253,258 139,312

報告期內,本集團來自前五大供貨商及第一大供貨商的購貨額佔本年度本集團購貨總額的百分比分別為 20.67%及6.48%(二零二零年:23.33%及7.91%)。

集團公司及其子公司為本集團第一大供貨商:報告期內,本集團向該等供貨商購貨額為人民幣136,875,000元, 佔本年度本集團購貨總額的百分比為6.48%。

除本報告披露者外,本公司董事、董事的緊密聯繫人或任何股東(據董事會所知擁有5%以上的上市發行人已 發行股份數目者)概無擁有前五大供貨商或客戶的任何權益。

## 與僱員、供貨商及客戶之關係

本集團深明僱員為寶貴資源,僱員價值的實現與提升,有助於本集團整體目標的實現。本集團僱員之薪酬參 照市場水平及自身之能力、資歷和經驗而釐定,亦會按年內個人表現發放酌情獎勵,以激勵該等僱員對本集 團作出之貢獻。本集團重視人才建設及發展,為僱員提供技能培訓、職業規劃及發展機會,致力於為僱員創 造一個與本集團共同成長、共享發展的平台。

本集團重視與供應商之間建立的良好合作關係,努力通過增強運營能力、提升產品和服務質量的採購行動, 實現與各方合作共贏的格局。本集團有固定的供應商選擇流程,在確保供應商資質符合條件的基礎上,由質 量部門協同相關單位進行供應商的評估和現場審計。經過審計、評估合格的供應商可被列入本公司《合格供 應商名錄》,方可供貨。

## Report of the Board of Directors (Continued) 董事會報告(續)

The Group understands that maintaining good relationships with customers is essential for the Group's overall development. For the purpose of maintaining the competitiveness of the brand and products of the Group, the Group adheres to the principle of honesty and integrity to build a reliable service environment for the customers, and has always been dedicated to provide our customers with quality products and services.

The Group is also aware that the changes in the procurement and supply strategy of relevant customers and suppliers, or the failure of the quality of the Group's products and services to continuously meet the needs of its customers, or the failure of the quality of the products of the suppliers to meet the needs of the Group, may result in the changes in the partnership between the Group and its major customers and suppliers, which may in turn adversely affect the Group's production and operation. The Group continues to develop new customers and new suppliers, expand new channels and tap into new markets, with a view to reducing the risk of reliance on them. During the Reporting Period, there was no significant dispute between the Group and its suppliers and customers.

## DISTRIBUTABLE RESERVES

As at 31 December 2021, the reserves of the Company available for distribution amounted to approximately RMB2,601,555,000 (31 December 2020: approximately RMB2,449,337,000).

## PROPERTY, PLANT AND EQUIPMENT

Details of changes in property, plant and equipment of the Group for the year of 2021 are set out in Note 6 to the Consolidated Financial Statements.

## DONATIONS

Cash donations made by the Group during the Reporting Period were RMB112,000 (2020: RMB1,760,000).

## SHARE CAPITAL

There was no change in the share capital of the Company during the year of 2021. The details are set out in Note 16 to the Consolidated Financial Statements.

## **PUBLIC FLOAT**

During the year of 2021 and as at the date of this report, based on the public information available to the Company and as far as the Directors are aware, the Company has satisfied the public float requirement under Rule 8.08 of the Rules Governing the Listing of Securities on the Stock Exchange of Hong Kong Limited (the "**Listing Rules**").

本集團明白與客戶維持良好關係,對本集團之整體發展十分重要。為維持本集團品牌及產品之競爭力,本集 團秉承誠實守信之原則,致力向客戶提供一貫之優質產品及服務,為客戶營造一個可信賴的服務環境。

本集團亦知悉當相關客戶或供應商的採購及供應策略發生變化,或本集團產品和服務質量不能持續滿足客戶 要求,或供應商供應之產品質量不能滿足本集團之需求時可能導致本集團與主要客戶及供應商的合作關係發 生變化,而可能對本集團的生產經營帶來不利影響。本集團持續通過開發新客戶及供應商、拓展新渠道及開 拓新市場等措施,降低對其依賴之風險。報告期內,本集團與其供貨商及客戶之間概無重大之糾紛。

## 可供分派儲備

於二零二一年十二月三十一日,本公司的可供分派儲備約為人民幣260,155.5萬元(二零二零年十二月三十一日:約人民幣244,933.7萬元)。

## 房屋及建築物、廠房及設備

本集團房屋及建築物、廠房及設備於二零二一年內之變動詳情載於合併財務報表附註6。

### 捐款

報告期內,本集團現金捐款為人民幣11.2萬元(二零二零年:人民幣176.0萬元)。

#### 股本

本公司股本於二零二零一年內無變動。詳情載於合併財務報表附註16。

## 公眾持股量

於二零二一年內及截至本報告日期,基於本公司已有的公開資料及就董事所知,本公司已滿足《香港聯合交易所有限公司證券上市規則》(「**上市規則**」)第8.08條的公眾持股量要求。

# SUBSTANTIAL SHAREHOLDERS

As at 31 December 2021, the following persons (other than the Directors, the supervisors of the Company (the "**Supervisor**") and the chief executive of the Company) had interests or short positions in the shares and underlying shares of the Company as recorded in the register required to be kept under Section 336 of the Securities and Futures Ordinance (Chapter 571 of the Laws of Hong Kong, the "**SFO**"):

Name of shareholders	Capacity
股東名稱	身份
Tong Ren Tang Ltd. <sup>(Note 2)</sup> 同仁堂股份 <sup>(附註2)</sup>	Beneficial Owner 實益擁有人
Tong Ren Tang Holdings <sup>(Note 2)</sup> 集團公司 <sup>(附註2)</sup>	Interest to corporation controlled by the substantial shareholder 大股東所控制的法團的權益 Beneficial Owner 實益擁有人 Beneficial Owner 實益擁有人
Total/合共:	
Yuan Sai Nan <sup>(Note 3)</sup> 袁賽男 <sup>(附註3)</sup>	Beneficial Owner 實益擁有人
Hillhouse Capital Advisors, Ltd. <sup>(Note/附註 4)</sup>	Investment manager 投資經理

Information disclosed above is based on the data published on the website of the Hong Kong Stock Exchange (www.hkexnews.hk) unless otherwise stated in the notes below.

# 主要股東

於二零二一年十二月三十一日,根據香港法例第571章證券及期貨條例(「證券及期貨條例」)第336條須予備 存的登記冊所記錄,以下人士(董事、本公司監事(「監事」)及本公司最高行政人員除外)於本公司之股份及相 關股份中擁有之權益及淡倉如下:

Number of shares 股份數目	Percentage of domestic shares 內資股百分比	Percentage of H shares H 股百分比	Percentage in total issued voting shares 佔已發行有 投票權股份
600,000,000 (L) <sub>(Note/</sub> 附註1)	92.01%	-	46.85%
600,000,000 (L) <sub>(Note/</sub> 附註 1)	92.01%	-	46.85%
9,480,000 (L) (Note/附註1)	1.45%		0.74%
11,630,000 (L) (Note/附註 1)	-	1.85%	0.91%
621,110,000 (L) (Note/附註1)	93.46%	1.85%	48.49%
35,732,000 (L) (Note/附註 1)	-	5.68%	2.79%
47,663,000 (L) (Note/附註1)	-	7.58%	3.72%

上述披露信息乃是基於香港聯交所披露易網站(www.hkexnews.hk)所提供的信息作出,下列附註中另有所指的除外。

Notes:

(1) (L) — Long position, (S) — Short position, (P) — Lending pool

- (2) 600,000,000 shares held by Tong Ren Tang Holdings were held through Tong Ren Tang Ltd.. As at 31 December 2021, Tong Ren Tang Ltd. was owned as to 52.45% by Tong Ren Tang Holdings, thus Tong Ren Tang Holdings was deemed to be interested in the 600,000,000 shares held by Tong Ren Tang Ltd.. Besides, Tong Ren Tang Holdings also directly held 9,480,000 domestic shares and 11,630,000 H shares of the Company.
- (3) Yuan Sai Nan held 35,732,000 H shares of the Company in long position.
- (4) Due to an internal reorganisation, the investment manager for both Gaoling Fund, L.P. and YHG Investment, L.P. changed from Hillhouse Capital Management, Ltd. to Hillhouse Capital Advisors, Ltd., effective from 1 January 2019. The above change involved no transfer of shares of the Company. As at 31 December 2021, Hillhouse Capital Advisors, Ltd. was indirectly interested in 46,106,000 H shares of the Company in long position indirectly held by Gaoling Fund, L.P. and 1,557,000 H shares of the Company in long position held by YHG Investment, L.P.

Save as disclosed above, as at 31 December 2021, the Directors were not aware of any other person (other than the Directors, Supervisors and the chief executive of the Company) who had any interests or short positions in the shares and underlying shares of the Company as recorded in the register required to be kept under Section 336 of the SFO.

# PURCHASE, SALE OR REDEMPTION OF LISTED SECURITIES OF THE COMPANY

During the Reporting Period, neither the Company nor any of its subsidiaries had purchased, sold or redeemed any of the Company's listed securities.

### MAJOR RISKS AND UNCERTAINTIES

The Group has examined all of the risks identified by the Group based on the risk management system and assessed the risks which may arise from the existing and new businesses. The major risks and uncertainties of the Group mainly included policy risks, operational risks, etc.. For the risks identified, the Group actively reviewed their potential effects on its business operation and finance. For details of the measures taken by the Group for management of the major risks, please refer to the section headed "Risk Management and Internal Control" in the chapter "Corporate Governance Report".

#### **Policy Risk**

Adjustments in industry policies, such as the medical system reform, policy on medical-related tender indicating a cost reduction trend, and reform of value-added taxes, may have uncertain effects on the product sales of the Group.

Increasingly stringent standards in the laws and regulations and the regulatory efforts of the State on safe production, fire safety and environmental protection impose higher requirements on safety and environmental management for the Company. As the Group has many production units, it is faced with the uncertainties of increasing investment cost for safe production management and environmental management.

附註:

- (1) (L) 好倉、(S) 淡倉、(P) 可供借出的股份
- (2) 集團公司持有的600,000股股份乃透過同仁堂股份持有。於二零二一年十二月三十一日,集團公司擁有同仁堂股份52.45%權益,因此集團公司被視為擁有同仁堂股份所持有之600,000股股份之權益。另外,集團公司還直接持有9,480,000股內資股及11,630,000股H股股份。
- (3) 袁賽男持有本公司35,732,000股H股好倉。
- (4) 由於內部重組,自二零一九年一月一日起,Gaoling Fund, L.P.及YHG Investment, L.P.的投資經理由Hillhouse Capital Management, Ltd. 變更為Hillhouse Capital Advisor, Ltd.。上述變更並不涉及轉讓本公司的股份。於二零二一年十二月三十一日,Hillhouse Capital Advisor, Ltd. 通過Gaoling Fund, L.P.間接持有本公司46,106,000股H股好倉之股份權益及通過YHG Investment, L.P.間接持有的本公司 1,557,000股H股好倉之股份權益。

除以上披露外,於二零二一年十二月三十一日,董事概不知悉有任何其他人士(董事、監事及本公司最高行 政人員除外)於本公司之股份及相關股份中,擁有任何根據證券及期貨條例第336條須予備存的登記冊所記錄 之權益及淡倉。

### 購買、出售或贖回本公司之上市證券

報告期內,本公司或其子公司概無購買、出售或贖回本公司之任何上市證券。

### 主要風險及不確定因素

本集團依據風險管理系統審視整個集團各項已識別出來的風險,並評估現有及新業務可能產生的風險。本集團主要風險及不確定因素主要包括政策風險、經營風險等。本集團針對識別出的風險,積極檢討其對業務營 運及財務之潛在影響,本集團管理主要風險所採取的措施詳見「企業管治報告」章節的「風險管理及內部監控」 部分。

### 政策風險

醫藥體制改革、醫療招標政策趨向降費、增值税改革等政策調整,對本集團產品銷售產生不確定性影響。

隨著國家安全生產、消防安全、環境保護等法規標準及監管力度的日趨嚴格,給公司的安全管理及環境管理 提出更高的要求,本集團所屬生產單位較多,存在增加安全生產管理及環境管理投資成本的不確定性風險。

#### **Operational Risks**

As the "Tong Ren Tang" brand used by the Group enjoys a high reputation, emergencies have uncertain influence against the Group and the product sales of the Group.

The Group mainly engages in production of Chinese patent medicines, which requires a large variety of Chinese medicinal raw materials, supplementary materials and packaging materials, with complex production process and demanding quality control. Although the Group has a strict quality management system and carries out production and operation in strict accordance with the requirements of GMP (Good Manufacturing Practice) and GSP (Good Supply Practice) under strict quality control in all sessions, there are potential risks of sporadic issues that may lead to economic and reputation loss of the Group.

Meanwhile, there are also risks such as a reduction in the amount of materials collected for production, a decline in the quality of raw materials or market price fluctuations due to force majeure such as major climate changes or extreme disastrous weather, etc., which may have a certain impact on the quantity of the Group's production and supply and procurement cost.

Since the outbreak of the pandemic, the change of the pandemic may have impact on the supplies of raw materials, supplementary materials and packaging materials required by the Group's production as well as product manufacturing, sales, transportation and other links of the Group's production.

### COMPLIANCE OF LAWS AND LEGAL CONSTRUCTION

The Group's businesses are subject to a number of laws and regulations, which primarily include the Company Law of the People's Republic of China, the Contract Law of the People's Republic of China, the Civil Code of the People's Republic of China, the Property Law of the People's Republic of China, Law of the People's Republic of China on Traditional Chinese Medicine, the Pharmacopoeia of the People's Republic of China, Good Manufacturing Practice for Drugs, Good Supply Practice for Drugs, etc., or other laws and regulations, or other applicable legal documents promulgated according to or in connection to the abovementioned laws and regulations. In addition, provisions under other relevant laws and regulations also apply to the Group (for instance, Labour Law of the People's Republic of China, Labour Contract Law of the People's Republic of China, Hong Kong Companies Ordinance (Cap. 622), the Listing Rules and others). The Group is committed to ensuring its compliance with such provisions through internal control and approval procedures, training, as well as supervision over each business unit.

In 2021, the Group adhered to the idea of "serving business development and preventing legal risks", continued to strengthen the construction of legal team, legal affairs system and management system, and improved the ability of legal corporate governance system and compliance. During the Reporting Period, the Group constantly improved the legal review process for contracts, policies and major decisions, prevented and resolved legal risks, fundamentally completed the construction of legal affairs, compliance, risk control, intellectual property and brand management system, in order to support the Group to accelerate the implementation of high quality development.

As far as the Directors are aware, there was no non-compliance with any relevant laws and regulations of the Group with significant impact. There was no major legal risk event during the year.

### 經營風險

本集團所使用的「同仁堂」品牌具有較高知名度,因此,突發事件對本集團及本集團產品銷售存在不確定性影響。

本集團以生產中成藥為主,所需中藥原材料、輔料、包材品種眾多,生產工藝複雜,質量控制難度很大,雖 然本集團具備嚴格的質量管理體系,嚴格按照GMP(藥品生產質量管理規範)、GSP(藥品經營質量管理規範) 等規定進行生產經營,並在各環節進行嚴格的質量控制,但仍然可能存在出現偶發問題給本集團造成經濟及 聲譽損失的風險。

同時,亦存在因重大氣候變化或出現極端災害天氣等不可抗力導致生產所需物料採收量減少、原材料質量下降、市場價格波動等風險,可能對本集團生產供應數量及採購成本造成一定影響。

自疫情爆發以來,本集團生產產品所需之原材料、輔料、包材的供應,以及本集團產品之生產、銷售、運輸 等各個環節均可能受到疫情變化的影響。

### 合規與法治建設

本集團業務須遵守多項法律法規規定,主要包括《中華人民共和國公司法》、《中華人民共和國合同法》、《中 華人民共和國民法典》、《中華人民共和國物權法》、《中華人民共和國中醫藥法》、《中華人民共和國藥典》、《藥 品生產質量管理規範》、《藥品經營質量管理規範》等法律法規以及根據或有關該等法律法規頒佈的其他適用 性法律文件。其他相關法律法規規定亦適用於本集團(例如,《中華人民共和國勞動法》、《中華人民共和國勞 動合同法》、香港《公司條例》(第622章)、上市規則等)。本集團致力於通過內部監控及審批、培訓及監督各 業務部門等多項措施,確保遵守該等規定。

二零二一年,本集團繼續堅持「服務業務發展,防範法律風險」的總體思路,持續加強法務隊伍、法務制度及 管理體系的建設工作,完善依法治企治理體系和治理能力。於報告期內,本集團不斷完善合同、制度、重大 決策法律審核,防範、化解法律風險,基本完成法務、合規、風險管控、知識產權與品牌管理體系的搭建, 為本集團加快實現高質量發展保駕護航。

據董事所知,本集團並無因不遵守任何相關法律及法規而有重大影響之事項,全年未發生重大法律風險事件。

# ENVIRONMENTAL POLICY AND PERFORMANCE

The relevant laws and regulations complied by the Group include Environmental Protection Law of the People's Republic of China, Air Pollution Prevention Law of the People's Republic of China and the Law on Promoting Clean Production of the People's Republic of China, etc..

In daily production and operation, the Group has been constantly committed to the philosophy of placing equal emphasis on development and environmental protection. Through rational utilisation of various resources in strict accordance with relevant national laws and regulations, the Group sought to minimise the impact on the surrounding environment. In the course of daily operation, the Group was dedicated to maintaining and consolidating a healthy business environment in order to ensure the legitimacy of business conducts and thus steady and orderly development of the Group. The Group also strived to improve the working environment of employees by promoting the concept of green office and green production, with a view to providing a comfortable workplace for all employees. The environmental policy and performance of the Group are set out in the "Environmental, Social and Governance Report" of the Company for year 2021.

### **PRE-EMPTIVE RIGHT**

The shareholders of the Company do not have pre-emptive rights under the PRC Laws and the Articles of Association of the Company (the "Articles of Association").

### NON-EXEMPT CONTINUING CONNECTED TRANSACTIONS

### Continuing Connected Transactions with Tong Ren Tang Holdings

As at 31 December 2021, Tong Ren Tang Holdings is the ultimate holding company of the Company, which holds 48.49% direct and indirect interest in the Company and thus a connected person of the Company pursuant to the Listing Rules. As such, all the continuing transactions between the Group and Tong Ren Tang Holdings and its associates (**"Tong Ren Tang Group**") constitute continuing connected transactions of the Company under Chapter 14A of the Listing Rules.

The existing continuing connected transactions between the Group and Tong Ren Tang Group and the relevant agreements are as follows:

#### (i) Property Lease Framework Agreement

On 30 December 2019, the Company and Tong Ren Tang Holdings renewed the Property Leasing Framework Agreement for a term of three years from 1 January 2020 to 31 December 2022.

Pursuant to the Property Leasing Framework Agreement, Tong Ren Tang Holdings has agreed to lease and procure other members of the Tong Ren Tang Group to lease certain premises to any member of the Group for its productions and operations, including but not limited to office premises, warehouses and staff quarter. The continuing connected transactions under the Property Leasing Framework Agreement was entered into in accordance with the pricing policies below: (1) The relevant market price. The relevant market price is determined by the Group with reference to the rental information of certain properties in similar locations, with similar specification and similar areas, and determined after arm's length negotiations between the parties based on market conditions to ensure that the terms offered by the Tong Ren Tang Group would not be less favorable than those offered by independent third parties on the market. (2) Where the market price is not available, then the contracted price, which shall be determined after arm's length negotiation between the parties of the agreement based on the principle of cost plus a fair and reasonable profit ratio and by reference to the historical rentals. The reasonable cost shall be determined by the Tong Ren Tang Group, and the cost of premises management.

### 環境政策及表現

本集團主要依照的相關法律法規包括《中華人民共和國環境保護法》、《中華人民共和國大氣污染防治法》、《中華人民共和國清潔生產促進法》等。

於日常生產經營中,本集團始終堅持發展與環境保護並重的理念,嚴格依照國家相關法律法規合理利用各類 資源,最大限度降低對周邊環境的影響。本集團在日常運營中,致力於維護及鞏固一個健康的經營環境,確 保經營行為的合法性,以使本集團能夠穩健、有序發展。本集團亦盡全力改善僱員的工作環境,倡導綠色辦 公及綠色生產理念,致力於為全體僱員提供舒適的工作環境。有關本集團的環境政策及表現已載列於本公司 二零二一年度「環境、社會及管治報告」。

### 優先購買權

根據中國法律及本公司之《公司章程》(「公司章程」),本公司股東並無優先購買權。

### 非獲豁免持續關連交易

#### 與集團公司的持續關連交易

於二零二一年十二月三十一日,集團公司直接及間接持有本公司合共48.49%股權,為本公司之最終控股公司, 故根據上市規則為本公司之關連人士。因此,根據上市規則第14A章,本集團與集團公司及其聯繫人(「同仁 堂集團」)進行之持續性交易構成本公司之持續關連交易。

本集團與同仁堂集團之間現有持續關連交易及相關協議如下:

### (i) 物業租賃框架協議

於二零一九年十二月三十日,本公司與集團公司續訂物業租賃框架協議,期限自二零二零年一月一日起至二零二二年十二月三十一日止,為期三年。

根據物業租賃框架協議,集團公司已同意出租並促使同仁堂集團之其他成員公司出租若干物業予本集團 之任何成員公司用於本集團的生產及營運,包括但不限於辦公室物業、倉庫及員工宿舍。物業租賃框架 協議項下持續關連交易根據以下定價政策訂立:(1)相關市價。相關市價乃經本集團參考若干位於類似地 點、擁有類似規格和類似面積之物業租金信息並由協議雙方基於市場條件經公平磋商後而釐定,以確保 同仁堂集團提供的條款不遜於市場上獨立第三方所提供的條款。(2)倘不能獲取市價,則訂約價應由協議 雙方根據成本加公平合理利潤比率原則並參考過往租金,經公平磋商後釐定。合理成本應根據同仁堂集 團提供的物業規模,以及物業管理費用而釐定。

The annual caps of the continuing connected transactions contemplated under the Property Leasing Framework Agreement for the three years ending 31 December 2022 are RMB200,000,000, RMB80,000,000 and RMB60,000,000, respectively. Please refer to the announcement published by the Company on 30 December 2019 on the websites of the Hong Kong Stock Exchange and the Company for details.

In 2021, the rental fee paid by the Group to the Tong Ren Tang Group under the Property Leasing Framework amounted to RMB817,000, and there was no addition to right-of-use assets, which did not exceed the relevant annual cap.

#### (ii) Distribution Framework Agreement

On 16 October 2019, the Company renewed the Distribution Framework Agreement with Tong Ren Tang Holdings for a term of three years from 1 January 2020 to 31 December 2022. Meanwhile, the Company have revised the annual cap of the Distribution Framework Agreement with Tong Ren Tang Holdings on 6 November 2020 for the three years ending 31 December 2022.

Pursuant to the Distribution Framework Agreement, the Group may sell and Tong Ren Tang Group, as a non-exclusive distributor of the Group, may purchase relevant products produced by the Group from time to time and then distribute the same to retailers and/or end-user. The price of the products to be sold by the Group to Tong Ren Tang Group shall not be lower than that charged by the Group to other independent third parties and shall be determined in accordance with a reasonable cost plus a fair and reasonable profit margin: (i) the reasonable cost shall be determined by reference to the cost of the raw materials, the cost of labour and the manufacturing expense etc.; and (ii) the profit margin shall be determined by reference to the provailing market and the then market price for comparable products in the relevant industry, and the average profit rate of the products of the Group in the past years (approximately 50%).

The annual caps for the continuing connected transactions contemplated under the Distribution Framework Agreement for the three years ending 31 December 2022 are RMB1,450,000,000, RMB1,670,000,000 and RMB1,850,000,000, respectively. Please refer to the announcements dated 16 October 2019, 16 December 2019, 6 November 2020 and 23 December 2020 and the circulars of the Company dated 31 October 2019 and 2 December 2020 published by the Company on the websites of the Hong Kong Stock Exchange and the Company for details.

In 2021, sales amount of the Group to the Tong Ren Tang Group under the Distribution Framework Agreement amounted to RMB1,297,032,000, which did not exceed the relevant annual cap.

物業租賃框架協議項下擬進行之持續關連交易之截至二零二二年十二月三十一日止三個年度之年度上限 分別為人民幣200,000,000元、人民幣80,000,000元和人民幣60,000,000元。詳情請參閱本公司刊發於香港 聯交所及本公司網站的日期為二零一九年十二月三十日之公告。

二零二一年,本集團根據物業租賃框架協議向同仁堂集團支付物業租賃費金額為人民幣817,000元,無 新增使用權資產,未超過相關年度上限。

#### (ii) 銷售框架性協議

於二零一九年十月十六日,本公司與集團公司續訂銷售框架性協議,期限為自二零二零年一月一日起至 二零二二年十二月三十一日止,為期三年。同時,本公司與集團公司已於二零二零年十一月六日對銷售 框架性協議截至二零二二年十二月三十一日止三個年度之年度上限進行修訂。

根據銷售框架性協議,本集團可以不時地向同仁堂集團出售而同仁堂集團作為非獨家分銷商可以購買本 集團生產的相關產品,並將相關產品分銷至零售商及/或最終用戶。本集團銷售予同仁堂集團之產品價 格將不低於本集團向其他獨立第三方銷售之價格,並按合理成本加公平合理利潤率釐定:(i)合理成本參 照原材料成本、人工成本及生產開支等釐定;及(ii)利潤率參照相關行業可比產品之當前市場及當時市場 價格及本集團過往年度產品之平均毛利率(約50%左右)。

銷售框架性協議項下擬進行之持續關連交易之截至二零二二年十二月三十一日止三個年度之年度上限分別為人民幣1,450,000,000元、人民幣1,670,000,000元和人民幣1,850,000,000元。詳情請參閱本公司刊發於 香港聯交所及本公司網站的日期為二零一九年十月十六日、二零一九年十二月十六日、二零二零年十一 月六日及二零二零年十二月二十三日之公告,以及日期為二零一九年十月三十一日及二零二零年十二月 二日之通函。

二零二一年,本集團根據銷售框架性協議向同仁堂集團銷售產品金額為人民幣1,297,032,000元,未超過 相關年度上限。

#### (iii) Master Procurement Agreement

On 16 October 2019, the Company and Tong Ren Tang Holdings renewed the Master Procurement Agreement for a term of three years from 1 January 2020 to 31 December 2022.

Pursuant to the Master Procurement Agreement, Tong Ren Tang Group as non-exclusive supplier of the Group may supply and the Group may procure the raw materials and semi-finished products and finished products ("**Relevant Products**") for manufacturing and distribution from time to time. The price to be paid for the Relevant Products procured by the Group from the Tong Ren Tang Group shall be determined in accordance with the following principle: (i) provided that the Relevant Products satisfy the Pharmacopoeia of the People's Republic of China standard and the internal quality standard of the Company, and under the premise of equal quality, the price shall be negotiated and agreed by the parties based on the market price for procurement with fair market competition and public offer, which shall be determined with reference to the prevailing market price of comparable products are only available from specific suppliers due to content, special requirement or market resource limitations, reference shall be made to the price offer of suppliers and book comparable price; and (iii) under the premise of equal quality, the Group for the procurement of the Relevant Products shall not be higher than that available from independent third parties for similar products, or higher than the market price, whichever is the lower.

The annual caps for the continuing connected transactions contemplated under the Master Procurement Agreement for the three years ending 31 December 2022 are RMB270,000,000, RMB320,000,000 and RMB370,000,000, respectively. Please refer to the announcements dated 16 October 2019 and 16 December 2019 and the circular of the Company dated 31 October 2019 published by the Company on the websites of the Hong Kong Stock Exchange and the Company for details.

In 2021, the purchase of Relevant Products by the Group from the Tong Ren Tang Group under the Master Procurement Agreement amounted to RMB125,104,000, which did not exceed the relevant annual cap.

#### (iv) Advertising Agency Framework Agreement

On 28 February 2020, Tong Ren Tang Century Advertising, a wholly-owned subsidiary of the Company, renewed the Advertising Agency Framework Agreement with Tong Ren Tang Holdings for a term of three years from 1 January 2020 to 31 December 2022.

Pursuant to the Advertising Agency Framework Agreement, Tong Ren Tang Holdings entrusted Tong Ren Tang Century Advertising as a non-exclusive advertising agent, to provide advertising agency services to the Tong Ren Tang Group. The fees for the provision of advertising agency services by Tong Ren Tang Century Advertising to the Tong Ren Tang Group shall be determined with reference to the actual quotation offered by third-party advertising providers on the basis of their published price lists, plus a reasonable fee for the advertising agency service provided by Tong Ren Tang Century Advertising (generally not higher than 10% of the quote offered by third-party advertising providers).

The annual caps for the continuing connected transactions contemplated under the Advertising Agency Framework Agreement for the three years ending 31 December 2022 shall be RMB28,000,000, RMB28,000,000 and RMB28,000,000, respectively. Please refer to the announcement published by the Company on 28 February 2020 on the websites of the Hong Kong Stock Exchange and the Company for details.

In 2021, total advertising service fee paid by the Tong Ren Tang Group to Tong Ren Tang Century Advertising under the Advertising Agency Framework Agreement was RMB27,874,000, which did not exceed the relevant annual cap.

#### (iii) 採購框架性協議

於二零一九年十月十六日,本公司與集團公司續訂採購框架性協議,期限為自二零二零年一月一日起至 二零二二年十二月三十一日止,為期三年。

根據採購框架性協議,同仁堂集團作為本集團之非獨家供應商可以不時向本集團供應而本集團可以向同 仁堂集團採購生產或銷售所需的原材料、半成品及成品(「相關產品」)。本集團向同仁堂集團採購相關產 品的定價參照以下原則:(i)在相關產品滿足《中華人民共和國藥典》標準及本公司內部質量標準以及在同 等質量的前提下,對於存在公平市場競爭、有公開報價的採購以市場價格為基礎協商確定。有關市價乃 參考在同一或周邊地區至少兩名獨立商品供應商提供的經公平磋商的可資比較商品的現行市價釐定:(ii) 受含量、特殊要求或市場資源限制,須向特定供應商採購的,需參考供應商報價及賬面可比價格;及(iii) 在同等質量下本集團因採購相關產品支付的價格,不得高於任何獨立第三方向本公司供應同類產品的價 格或市場價格(以兩者較低為準)。

採購框架性協議項下擬進行之持續關連交易之截至二零二二年十二月三十一日止三個年度之年度上限分別為人民幣270,000,000元、人民幣320,000,000元和人民幣370,000,000元。詳情請參閱本公司刊發於香港 聯交所及本公司網站的日期為二零一九年十月十六日及二零一九年十二月十六日之公告,以及日期為二 零一九年十月三十一日之通函。

二零二一年,本集團根據採購框架性協議向同仁堂集團採購相關產品金額為人民幣125,104,000元,未超 過相關年度上限。

#### (iv) 廣告代理框架協議

於二零二零年二月二十八日,本公司之全資子公司同仁堂世紀廣告與集團公司續訂廣告代理框架協議, 期限自二零二零年一月一日至二零二二年十二月三十一日止,為期三年。

根據廣告代理框架協議,集團公司委託同仁堂世紀廣告作為非獨家廣告代理商,向同仁堂集團提供廣告 代理服務。同仁堂世紀廣告向同仁堂集團提供廣告代理服務之費用需參考第三方廣告提供商在其廣告刊 例價的基礎上提供的實際報價以及同仁堂世紀廣告的合理服務費用(一般不高於第三方廣告提供商報價 的10%)。

廣告代理框架協議項下擬進行之持續關連交易之截至二零二二年十二月三十一日止三個年度之年度上限 分別為人民幣28,000,000元、人民幣28,000,000元及人民幣28,000,000元。詳情請參閱本公司刊發於香港 聯交所及本公司網站的日期為二零二零年二月二十八之公告。

二零二一年,同仁堂集團於廣告代理框架協議項下進行之持續關連交易支付予同仁堂世紀廣告之總額為 人民幣 27,874,000元,未超過相關年度上限。

#### Continuing Connected Transactions with Tong Ren Tang Chinese Medicine/Tong Ren Tang Ltd.

As at 31 December 2021, Tong Ren Tang Ltd. is the immediate controlling shareholder of the Company, which holds 46.85% direct interest in the Company, and 33.62% direct interest in Tong Ren Tang Chinese Medicine which is a non-wholly-owned subsidiary of the Company. According to the Listing Rules, Tong Ren Tang Ltd. and Tong Ren Tang Chinese Medicine are both connected persons of the Company. As such, all the continuing transactions between Tong Ren Tang Chinese Medicine Group (collectively refer to Tong Ren Tang Chinese Medicine and its associates) and the Group and all the continuing transactions between Tong Ren Tang Ltd., and its associates other than the Group) constitute continuing connected transactions of the Company under Chapter 14A of the Listing Rules.

The existing continuing connected transactions between the Tong Ren Tang Chinese Medicine Group and the Group and the relevant agreements are as follows:

#### (i) Tong Ren Tang Chinese Medicine Advertising Agency Framework Agreement

On 28 April 2020, Tong Ren Tang Century Advertising, a wholly-owned subsidiary of the Company and Tong Ren Tang Chinese Medicine entered into the Tong Ren Tang Chinese Medicine Advertising Agency Framework Agreement, for a term from 1 May 2020 to 31 December 2022.

Pursuant to the Tong Ren Tang Chinese Medicine Advertising Agency Framework Agreement, Tong Ren Tang Chinese Medicine entrusted Tong Ren Tang Century Advertising as a non-exclusive advertising agent, to provide advertising agency services to the Tong Ren Tang Chinese Medicine Group in Mainland China. The fees for the provision of advertising agency services by Tong Ren Tang Century Advertising to Tong Ren Tang Chinese Medicine Group shall be determined and agreed upon between the parties for each specific transaction via arm's length negotiations in accordance with the following pricing mechanism: (i) the fee proposal shall be made by Tong Ren Tang Century Advertising with reference to the actual quotation offered by the advertisers who are third parties, which is on the basis of its published price list, and a reasonable fee for the advertising agency service of Tong Ren Tang Century Advertising; and (ii) for the same or similar types of services in the same or similar locations of the services being provided, the fees shall be determined with reference to the market price, which is based on the quotations and terms obtained by the members of Tong Ren Tang Century Advertising shall be comparable to the service fees and terms which members of Tong Ren Tang Century Advertising shall be comparable to the service fees and terms which members of Tong Ren Tang Century Advertising can be obtained from other advertisers who are independent third parties under the same condition and which Tong Ren Tang Century Advertising can be obtained from other advertising purchasers who are independent third parties under the same condition.

The annual caps for the continuing connected transactions under the Tong Ren Tang Chinese Medicine Advertising Agency Framework Agreement for the eight months from 1 May 2020 to 31 December 2020 and each of two years ending 31 December 2022 are RMB5,600,000, RMB6,850,000, and RMB8,000,000, respectively. Please refer to the announcement published by the Company on 28 April 2020 on the websites of the Hong Kong Stock Exchange and the Company for details.

In 2021, the total advertising service fee paid by the Tong Ren Tang Chinese Medicine Group to Tong Ren Tang Century Advertising under the Tong Ren Tang Chinese Medicine Advertising Agency Framework Agreement was RMB2,116,000, which did not exceed the relevant cap.

### 與同仁堂國藥/同仁堂股份的持續關連交易

於二零二一年十二月三十一日,同仁堂股份直接持有本公司46.85%股權,為本公司的直接控股股東,其亦直 接持有本公司之非全資子公司同仁堂國藥33.62%股權。根據上市規則,同仁堂股份及同仁堂國藥為本公司之 關連人士。因此,根據上市規則第14A章,本集團與同仁堂國藥集團(指同仁堂國藥及其聯繫人)、同仁堂股 份集團(指同仁堂股份及其聯繫人,不包括本集團)與同仁堂國藥集團之間進行的持續性交易均構成本公司的 持續關連交易。

本集團與同仁堂國藥集團之間現有持續關連交易及相關協議如下:

#### (i) 同仁堂國藥廣告代理框架協議

於二零二零年四月二十八日,本公司之全資子公司同仁堂世紀廣告與同仁堂國藥訂立同仁堂國藥廣告代 理框架協議,期限自二零二零年五月一日至二零二二年十二月三十一日止。

根據同仁堂國藥廣告代理框架協議,同仁堂國藥委託同仁堂世紀廣告作為非獨家廣告代理商,於中國內 地向同仁堂國藥集團提供廣告代理服務。同仁堂世紀廣告向同仁堂國藥集團提供廣告代理服務之費用應 由訂約雙方就每項具體交易按以下定價政策經公平協商後釐定:(i)同仁堂世紀廣告需參考第三方廣告供 應商在其廣告刊例價的基礎上提供的實際報價以及同仁堂世紀廣告的合理服務費用進行報價:及(ii)訂 立具體執行協議時,於提供服務的相同或類似地點就相同或類似服務而言,服務費用應參考市場價格釐 定,市場價格即基於同仁堂國藥集團之成員公司從至少兩家中國內地市場的獨立第三方廣告供應商獲得 的報價及條款。在同等條件下,同仁堂世紀廣告收取的服務費用及條款須與同仁堂國藥集團之成員公司 可從其他獨立第三方廣告供應商獲得的服務費用及條款和同仁堂世紀廣告從其他獨立第三方廣告採購客 戶獲得的服務費用及條款相若。

同仁堂國藥廣告代理框架協議項下擬進行之持續關連交易自二零二零年五月一日至二零二零年十二月 三十一日止八個月及截至二零二二年十二月三十一日止兩個年度之上限分別為人民幣5,600,000元、人民 幣6,850,000元及人民幣8,000,000元。詳情請參閱本公司刊發於香港聯交所及本公司網站的日期為二零二 零年四月二十八日之公告。

二零二一年,同仁堂國藥集團於同仁堂國藥廣告代理框架協議項下進行之持續關連交易支付予同仁堂世 紀廣告之總額為人民幣2,116,000元,未超過相關上限。

#### (ii) Tong Ren Tang Technologies PRC Distribution Framework Agreement

On 13 May 2020, the Company and Tong Ren Tang Chinese Medicine entered into the Tong Ren Tang Technologies PRC Distribution Framework Agreement, for a term from 13 May 2020 to 31 December 2022.

Pursuant to the Tong Ren Tang Technologies PRC Distribution Framework Agreement, the Group as the non-exclusive distributor of Tong Ren Tang Chinese Medicine Group may purchase the Chinese medicine and healthcare products from the Tong Ren Tang Chinese Medicine Group, including Chinese medicine and/or healthcare products researched, developed and manufactured by the Tong Ren Tang Chinese Medicine Group ("**Relevant TRTCM Products**") and then sell the same to, among others, distributors, retailers or end users in Mainland China or for the purpose of production. The price to be paid for the Relevant TRTCM Products procured by the Group from the Tong Ren Tang Chinese Medicine Group shall be determined based on: (i) a reasonable cost plus a fair and reasonable profit margin: (a) the reasonable cost shall be determined by reference to the cost of the raw materials, the cost of labour and the manufacturing expense, etc.; and (b) the profit margin shall be determined by reference to the average gross profit rate of Tong Ren Tang Chinese Medicine Group in the previous years, which shall not be less than 50%; and (ii) the prevailing market price with reference to the price and sale terms of similar products in the industry and in Mainland China market at the time when a specific implementation agreement is entered into. The price and supply terms of the Relevant TRTCM Products provided by Tong Ren Tang Chinese Medicine Group to the Group shall be comparable to those provided by the Tong Ren Tang Chinese Medicine Group to other independent third parties under the same condition.

The annual caps for the continuing connected transactions contemplated under the Tong Ren Tang Technologies PRC Distribution Framework Agreement for the period from 13 May 2020 to 31 December 2020 and each of two years ending 31 December 2022 are RMB45,640,000, RMB52,030,000 and RMB59,340,000, respectively. Please refer to the announcement published by the Company on 13 May 2020 on the websites of the Hong Kong Stock Exchange and the Company for details.

In 2021, the purchase of Relevant TRTCM Products by the Group from Tong Ren Tang Chinese Medicine Group under the Tong Ren Tang Technologies PRC Distribution Framework Agreement amounted to RMB583,000, which did not exceed the relevant cap.

#### (iii) Exclusive Distributorship Framework Agreement

On 6 November 2020, the Company renewed the Exclusive Distributorship Framework Agreement with Tong Ren Tang Chinese Medicine, for a term of three years from 1 January 2021 to 31 December 2023.

Pursuant to the Exclusive Distributorship Framework Agreement, Tong Ren Tang International Natural-Pharm, a wholly-owned subsidiary of Tong Ren Tang Chinese Medicine, as the sole overseas distributor of the Group outside Mainland China (for the purpose of the Exclusive Distributorship Framework Agreement, excluding Tong Ren Tang Chinese Medicine and its subsidiaries and associates), may procure from the Group relevant "Tong Ren Tang" branded products produced by the Group, for the purpose of the distribution of such products outside Mainland China. The Group shall provide trainings on such products to Tong Ren Tang Chinese Medicine Group which shall be responsible for the registration and promotion of such products for markets outside Mainland China. The price of such products sold by the Group to Tong Ren Tang International Natural-Pharm shall not be higher than the wholesale price of such products sold by the Group to its wholesale customers in Mainland China. Tong Ren Tang International Natural-Pharm shall obtain an updated wholesale price list and payment terms of such products which the members of the Group have offered to Tong Ren Tang International Natural-Pharm are fair and reasonable when compared to the price and terms that members of the Group offered to their unrelated wholesale customers in Mainland China. Members of the Group shall also notify Tong Ren Tang International Natural-Pharm in case there is any material update of the said wholesale price list and payment terms of such products from time to time.

#### (ii) 同仁堂科技中國分銷框架協議

於二零二零年五月十三日,本公司與同仁堂國藥訂立同仁堂科技中國分銷框架協議,期限為自二零二零 年五月十三日至二零二二年十二月三十一日止期間。

根據同仁堂科技中國分銷框架協議,本集團作為同仁堂國藥集團之非獨家分銷商,可以從同仁堂國藥集 團購買中藥產品及保健品,包括同仁堂國藥集團自行研發及生產的中藥及/或保健產品(「相關同仁堂國 藥產品」),以銷售至(其中包括)中國內地的分銷商、零售商或終端用戶或用作生產用途。本集團向同仁 堂國藥集團購買相關同仁堂國藥產品之價格須依據:(i)合理成本加上公平合理的利潤率:(a)合理成本乃 參照原材料成本、人工成本及生產開支等釐定;及(b)利潤率乃參照以往年度同仁堂國藥集團之平均毛 利率,但不少於50%而釐定;及(ii)訂立具體執行協議時之當時市價並參考當時行業內及中國內地市場同 類產品的價格及銷售條款釐定。在同等條件下,同仁堂國藥集團提供予本集團之相關同仁堂國藥產品價 格及供貨條款須與同仁堂國藥集團提供予其他獨立第三方之價格及供貨條款相若。

同仁堂科技中國分銷框架協議項下擬進行之持續關連交易自二零二零年五月十三日至二零二零年十二月 三十一日止期間及截至二零二二年十二月三十一日止兩個年度之上限分別為人民幣45,640,000元、人民 幣52,030,000元及人民幣59,340,000元。詳情請參閱本公司刊發於香港聯交所及本公司網站的日期為二零 二零年五月十三日之公告。

二零二一年,本集團根據同仁堂科技中國分銷框架協議向同仁堂國藥集團採購相關同仁堂國藥產品金額 為人民幣 583,000元,未超過相關上限。

#### (iii) 獨家經銷框架協議

於二零二零年十一月六日,本公司與同仁堂國藥續訂獨家經銷框架協議,期限自二零二一年一月一日起 至二零二三年十二月三十一日止,為期三年。

根據獨家經銷框架協議,同仁堂國藥之全資子公司同仁堂國際藥業為本集團(就獨家經銷框架協議而言, 不包括同仁堂國藥及其子公司及聯繫人)之中國內地以外的獨家經銷商,可以從本集團採購本集團生產 之相關同仁堂品牌產品,以於中國內地以外銷售。本集團將就該等產品向同仁堂國藥集團提供培訓;同 仁堂國藥集團將負責於中國內地以外市場註冊及推廣該等產品。本集團向同仁堂國際藥業供應之該等產 品之價格將不高於本集團向其中國內地批發客戶銷售該等產品之批發價格。同仁堂國際藥業將每季取得 本集團之成員公司向獨立第三方提供該等產品之最新批發價及付款條款,以釐定提供予同仁堂國際藥業 之價格及條款與該等公司提供予其中國內地非關連批發客戶之價格及條款相比是否屬公平合理。本集團 之成員公司亦將不時於該等產品之批發價及付款條款有任何重大更新時通知同仁堂國際藥業。 The annual caps for the continuing connected transactions contemplated under the Exclusive Distributorship Framework Agreements for the three years ending 31 December 2023 are RMB47,000,000, RMB54,100,000 and RMB62,200,000, respectively. Please refer to the announcements published by the Company on 6 November 2020 on the websites of the Hong Kong Stock Exchange and the Company for details.

In 2021, the purchase of the relevant "Tong Ren Tang" branded products produced by the Group by Tong Ren Tang International Natural- Pharm from the Group under the Exclusive Distributorship Framework Agreement amounted to RMB21,802,000, which did not exceed the relevant annual cap.

The existing continuing connected transactions between the Tong Ren Tang Ltd. Group and the Group and the relevant agreements are as follows:

#### (i) Tong Ren Tang Exclusive Distributorship Framework Agreement

On 6 November 2020, Tong Ren Tang Chinese Medicine renewed the Tong Ren Tang Exclusive Distributorship Framework Agreement with Tong Ren Tang Ltd., for a term of three years from 1 January 2021 to 31 December 2023.

Pursuant to the Tong Ren Tang Exclusive Distributorship Framework Agreement, Tong Ren Tang International Natural-Pharm, as the sole distributor of the Tong Ren Tang Ltd. Group outside Mainland China (for the purpose of the Tong Ren Tang Exclusive Distributorship Framework Agreement, excluding the Group), may procure from the Tong Ren Tang Ltd. Group relevant "Tong Ren Tang" branded products produced by the Tong Ren Tang Ltd. Group, for the purpose of the distribution of such products outside Mainland China. The Tong Ren Tang Ltd. Group shall provide trainings on such products to Tong Ren Tang Chinese Medicine Group which shall be responsible for the registration and promotion of such products for markets outside Mainland China. The price of such products supplied by the Tong Ren Tang Ltd. Group to Tong Ren Tang International Natural-Pharm shall not be higher than the wholesale price of such products sold by the Tong Ren Tang Ltd. Group have offered to independent third parties from members of such products which the members of the Tong Ren Tang Ltd. Group have offered to the price and terms offered to Tong Ren Tang Ltd. Group shall also notify Tong Ren Tang Ltd. Group on a quarterly basis so as to determine whether the price and terms that members of the Tong Ren Tang Ltd. Group offered to their unrelated wholesale customers in Mainland China. Members of the Tong Ren Tang Ltd. Group shall also notify Tong Ren Tang International Natural-Pharm in case there is any material update of the said wholesale price list and payment terms of such

The annual caps for the continuing connected transactions contemplated under the Tong Ren Tang Exclusive Distributorship Framework Agreement for the three years ending 31 December 2023 are RMB75,600,000, RMB86,900,000 and RMB100,000,000, respectively. Please refer to the announcement published by the Company on 6 November 2020 on the websites of the Hong Kong Exchange and the Company for details.

In 2021, the purchase of the relevant "Tong Ren Tang" branded products produced by the Tong Ren Tang Ltd. Group by Tong Ren Tang International Natural-Pharm from the Tong Ren Tang Ltd. Group under the Tong Ren Tang Exclusive Distributorship Framework Agreement amounted to RMB11,858,000, which did not exceed the relevant annual cap.

The Company has confirmed that the execution and enforcement of the implementation agreements under the continuing connected transactions set out above in the year of 2021 has followed the pricing policies of such continuing connected transactions.

獨家經銷框架協議項下擬進行之持續關連交易之截至二零二三年十二月三十一日止三個年度之年度上限 分別為人民幣47,000,000元、人民幣54,100,000元及人民幣62,200,000元。詳情請參閱本公司刊發於香港 聯交所及本公司網站的日期為二零二零年十一月六日之公告。

於二零二一年,同仁堂國際藥業根據獨家經銷框架協議向本集團採購本集團生產之相關同仁堂品牌產品 的金額為人民幣21,802,000元,未超過相關年度上限。

本集團與同仁堂股份集團之間現有持續關連交易及相關協議如下:

#### (i) 同仁堂獨家經銷框架協議

於二零二零年十一月六日,同仁堂國藥與同仁堂股份續訂同仁堂獨家經銷框架協議,期限自二零二一年 一月一日起至二零二三年十二月三十一日止,為期三年。

根據同仁堂獨家經銷框架協議,同仁堂國際藥業為同仁堂股份集團(就同仁堂獨家經銷框架協議而言, 不包括本集團)之中國內地以外的獨家經銷商,可以從同仁堂股份集團採購同仁堂股份集團生產之相關 同仁堂品牌產品,以於中國內地以外銷售。同仁堂股份集團將就該等產品向同仁堂國藥集團提供培訓; 同仁堂國藥集團將負責於中國內地以外市場註冊及推廣該等產品。同仁堂股份集團向同仁堂國際藥業供 應之該等產品之價格將不高於同仁堂股份集團向其中國內地批發客戶銷售該等產品之批發價格。同仁堂 國際藥業將每季取得同仁堂股份集團之成員公司向獨立第三方提供該等產品之最新批發價及付款條款, 以釐定提供予同仁堂國際藥業之價格及條款與該等公司提供予其中國內地非關連批發客戶之價格及條款 相比是否屬公平合理。同仁堂股份集團之成員公司亦將不時於該等產品之批發價及付款條款有任何重大 更新時通知同仁堂國際藥業。

同仁堂獨家經銷框架協議項下擬進行之持續關連交易之截至二零二三年十二月三十一日止三個年度之年 度上限分別為人民幣75,600,000元、人民幣86,900,000元及人民幣100,000,000元。詳情請參閱本公司刊發 於香港聯交所及本公司網站的日期為二零二零年十一月六日之公告。

二零二一年,同仁堂國際藥業根據同仁堂獨家經銷框架協議向同仁堂股份集團採購同仁堂股份集團生產 之相關同仁堂品牌產品的金額為人民幣11,858,000元,未超過相關年度上限。

本公司確認上述二零二一年度的持續關連交易項下具體協議的簽訂及執行均已遵循該等持續關連交易的 定價原則。

#### Annual Review of Continuing Connected Transactions

The Company's overseas auditor was engaged to report on the Group's continuing connected transactions in accordance with Hong Kong Standard on Assurance Engagements 3000 (Revised) "Assurance Engagements Other Than Audits or Reviews of Historical Financial Information" and with reference to Practice Note 740 (Revised) "Auditor's Letter on Continuing Connected Transactions under the Hong Kong Listing Rules" issued by the Hong Kong Institute of Certified Public Accountants. The overseas auditor has issued unqualified letter in accordance with rule 14A.56 of the Listing Rules, containing the findings and conclusions in respect of the above non-exempt continuing connected transactions for the year of 2021 as disclosed by the Company:

- (i) nothing has come to their attention that causes them to believe that the disclosed continuing connected transactions have not been approved by the Board;
- (ii) for transactions involving the provision of goods or services by the Group, nothing has come to their attention that causes them to believe that the transactions were not, in any material respects, in accordance with the pricing policies of the Group;
- (iii) nothing has come to their attention that causes them to believe that the transactions were not entered into, in any material respects, in accordance with the relevant agreements governing such transactions; and
- (iv) with respect to the aggregate amount of each of the continuing connected transactions, nothing has come to their attention that causes them to believe that the disclosed continuing connected transactions have exceeded the annual cap as set by the Company.

The independent non-executive Directors have reviewed the above-mentioned continuing connected transactions and confirmed that in the year of 2021:

- (i) these continuing connected transactions were entered into in the ordinary and usual course of business of the Group;
- (ii) these continuing connected transactions were entered into on normal commercial terms;
- (iii) these continuing connected transactions were entered into according to the relevant agreements governing each of these transactions on terms that are fair and reasonable and in the interests of the shareholders of the Company as a whole; and
- (iv) the aggregate amount of each of these transactions did not exceed the annual caps as set out in the relevant announcements of the Company.

Save as disclosed above, there is no related party transaction or continuing related party transaction set out in Note 34 to the financial statements that falls into the category of connected transaction or continuing connected transaction that needs to be disclosed under the Listing Rules. The Company has fully complied with the disclosure requirements under Chapter 14A of the Listing Rules with respect to the connected transactions and continuing connected transactions of the Company.

### 持續關連交易之年度審閱

根據香港會計師公會所頒布的香港鑒證業務準則第3000號(修訂)《歷史財務資料審核或審閱以外之鑒證業務》 及參考實務説明第740號(修訂)《香港上市規則規定的持續關連交易的核數師函件》,本公司境外核數師已受 聘對本集團持續關連交易作出報告。根據上市規則第十四A.56條,境外核數師已就上述本公司披露的二零 二一年度非獲豁免持續關連交易,發出無保留意見的函件,就該等已披露的持續關連交易而言:

- (i) 他們並無註意到任何事項令他們相信該等已披露的持續關連交易未獲本公司董事會批准;
- (ii) 就本集團提供貨品或服務所涉及的交易,他們並無註意到任何事項令他們相信該等交易在各重大方面沒 有按照本集團的定價政策進行;
- (iii) 他們並無註意到任何事項令他們相信該等交易在各重大方面沒有根據有關該等交易的協議進行;及
- (iv) 就每項持續關連交易的總金額而言,他們並無註意到任何事項令他們相信該等持續關連交易的金額超逾 本公司訂立的全年上限。

本公司獨立非執行董事已對上述持續關連交易進行了審核並已確認,於二零二一年度:

- (i) 該等持續關連交易是在本集團的日常業務中訂立;
- (ii) 該等持續關連交易按照一般商業條款進行;
- (iii) 該等持續關連交易根據有關交易的協議進行,條款公平合理,並符合本公司股東的整體利益;及
- (iv) 該等交易各項之總額並未超出公司於有關公告中所載的年度上限。

除上述披露外,概無其他載列於財務報表附註34的任何關聯方交易或持續關聯方交易屬於上市規則項下須予 披露的關連交易或持續關連交易。本公司關連交易和持續關連交易已符合上市規則第十四A章的披露規定。

# NON-EXEMPT CONNECTED TRANSACTIONS

### Joint Venture Contract

On 25 May 2021, the Company, Tong Ren Tang Ltd., Beijing Tong Ren Tang Commercial Investment Group Co., Ltd. (**"Tong Ren Tang Commercial**") and Beijing Xiao Baitu Information Technology Co., Ltd (**"Baitu Information**") entered into the joint venture contract (the **"JV Contract**"), pursuant to which the parties agreed to establish the joint venture for engaging in the business of pharmaceutical e-commerce. The registered capital of the joint venture is RMB50,000,000, of which the Company, Tong Ren Tang Ltd., Tong Ren Tang Commercial and Baitu Information agreed to contribute RMB12,500,000, RMB12,500,000, RMB13,000,000 and RMB12,000,000 respectively, representing 25%, 25%, 26% and 24% of the registered capital of the joint venture respectively.

As Tong Ren Tang Ltd. directly holds 46.85% equity interest in the Company, it is the intermediate controlling shareholder of the Company and thus a connected person of the Company under the Listing Rules. Since Tong Ren Tang Commercial is a subsidiary of Tong Ren Tang Ltd., Tong Ren Tang Commercial is an associate of Tong Ren Tang Ltd. and a connected person of the Company under the Listing Rules. Accordingly, the entering into of the JV Contract and the establishment of the Joint Venture thereunder constituted a connected transaction of the Company under Chapter 14A of the Listing Rules.

Please refer to the announcement published by the Company on 25 May 2021 on the websites of the Hong Kong Stock Exchange and the Company for details.

#### New Land Use Right Leasing Agreement

On 26 March 2021, the Company and Tong Ren Tang Holdings entered into the new land use right leasing agreement for a term of five years from 6 October 2020 to 5 October 2025 (the "**New Land Use Right Leasing Agreement**").

Pursuant to the New Land Use Right Leasing Agreement, Tong Ren Tang Holdings has agreed to lease the land to the Company, which being the land located at No. 20, Nansanhuan Zhonglu, Fengtai District, Beijing, the PRC, with a total area of 43,812.949 square meters. RMB8,372,700 per year, subject to adjustment in case of any changes in national policies. The rent was determined after arm's length negotiations between the Company and Tong Ren Tang Holdings and with reference to the valuation report by an independent valuer.

Tong Ren Tang Holdings is the ultimate controlling Shareholder of the Company, and is therefore a connected person of the Company under the Hong Kong Listing Rules. In accordance of IFRS 16, the Company recognizes the value of the right-of-use asset on its consolidated statement of financial position in connection with the lease of the land under the New Land Use Right Leasing Agreement. Accordingly, the transaction contemplated thereunder was regarded as a purchase of right-of-use asset by the Company which constituted a one-off connected transaction of the Company pursuant to Chapter 14A of the Hong Kong Listing Rules.

The amount of the right-of-use asset recognized by the Company pursuant to IFRS 16 in respect of the leased asset the New Land Use Right Leasing Agreement amounted to approximately RMB33,189,000 on 26 March 2021. Please refer to the announcement published by the Company on 26 March 2021 on the websites of the Hong Kong Stock Exchange and the Company for details.

# 非獲豁免關連交易

### 合資合同

於二零二一年五月二十五日,本公司與同仁堂股份、北京同仁堂商業投資集團有限公司(「同仁堂商業」)及北京小白兔信息技術有限公司(「白兔信息」)訂立合資合同(「合資合同」),據此,訂約方同意成立合資公司,從 事醫藥電商業務。合資公司的註冊資本為人民幣5,000萬元,本公司、同仁堂股份、同仁堂商業及白兔信息同 意分別出資人民幣1,250萬元、人民幣1,250萬元、人民幣1,300萬元及人民幣1,200萬元,分別佔合資公司註冊 資本的25%、25%、26%及24%。

由於同仁堂股份直接持有本公司46.85%股權,其為本公司的直接控股股東,並因此為上市規則項下本公司的 關連人士。由於同仁堂商業為同仁堂股份的附屬公司,因此同仁堂商業為同仁堂股份的聯繫人,故為上市規 則項下本公司的關連人士。因此,根據上市規則第14A章,訂立合資合同及其項下成立合資公司的交易構成 本公司的關連交易。

詳情請參閱本公司刊發於香港聯交所及本公司網站的日期為二零二一年五月二十五日之公告。

#### 新土地使用權租賃協議

於二零二一年三月二十六日,本公司與集團公司簽訂新土地使用權租賃協議,期限自二零二零年十月六日起 至二零二五年十月五日止,為期五年(「**新土地使用權租賃協議**」)。

根據新土地使用權租賃協議,集團公司同意將位於中國北京市豐台區南三環中路20號的土地租賃給本公司, 總面積為43,812.949平方米。新土地使用權租賃協議項下之租金為人民幣8,372,700元/年,如遇國家政策調整, 則租金應做相應調整。上述租金乃由本公司與集團公司參照獨立評估師出具的資產評估報告經公平磋商後確 定。

集團公司乃本公司之最終控股股東,故根據香港上市規則為本公司之關連人士。根據國際財務報告準則第16號,本公司就新土地使用權租賃協議項下的土地租賃在其合併財務報表中確認為使用權資產。因此,其項下進行的交易被視為本公司購買使用權資產,構成香港上市規則第14A章項下本公司的一次性關連交易。

於二零二一年三月二十六日,本公司根據國際財務報告準則第16號就新土地使用權租賃協議項下的租賃資產 確認的使用權資產金額為人民幣33,189,000元。詳情請參閱本公司刊發於香港聯交所及本公司網站的日期為 二零二一年三月二十六日之公告。

### **COMPETING INTERESTS**

### Competition with Tong Ren Tang Ltd. and Tong Ren Tang Holdings

Both the Company and Tong Ren Tang Ltd. engage in the production and sale of Chinese patent medicines, but the principal products of each of them are different. Tong Ren Tang Ltd. mainly produces Chinese patent medicines in traditional dosage forms such as honeyed pills, powder, ointment and medicinal wines. Tong Ren Tang Ltd.'s main products include Angong Niuhuang Pills (安宮牛黃丸), Tongren Niuhuang Qingxin Pills (同仁牛黃清心丸), Tongren Dahuoluo Pills (同仁大活絡丸), Tongren Wuji Baifeng Pills (同仁 烏 雞 白 鳳丸) and Guogong Wine (國 公 酒). It also has some minor production lines for the production of granules and waterhoneyed pills. These products do not compete with the Group in terms of their curative effects. The Company focuses on manufacturing products in new dosage forms which are more competitive as compared with western medicine. The Company's main products include Liuwei Dihuang Pills (六味地黃丸), Niuhuang Jiedu Tablets (牛黃解毒片), Ganmao Qingre Granules (感冒清熱顆粒) and Jinkui Shenqi Pills (金匱腎氣丸), etc. Tong Ren Tang Holdings is an investment holding company.

To ensure that the business classification between the Company, Tong Ren Tang Holdings and Tong Ren Tang Ltd. is properly documented and established, Tong Ren Tang Holdings and Tong Ren Tang Ltd. undertake, pursuant to an undertaking dated 19 October 2000 committed by Tong Ren Tang Holdings and Tong Ren Tang Ltd. in favor of the Company (the "October Undertaking"), that other than Angong Niuhuang Pills (安宮牛黃丸), Tong Ren Tang Holdings, Tong Ren Tang Ltd. and their respective subsidiaries will not produce any products in future that bear the same names or bear the same names with different dosage forms as those pharmaceutical products produced by the Company, which may compete directly with those pharmaceutical products of the Company.

Save as mentioned above, the Directors confirm that none of the other products of the Company is in direct competition with Tong Ren Tang Ltd. or Tong Ren Tang Holdings.

### **Right of First Refusal**

To procure that the Company focuses on the development of the four major forms of products (namely granules, water-honeyed pills, tablets and soft capsules), Tong Ren Tang Holdings and Tong Ren Tang Ltd. have granted the Company, pursuant to the October Undertaking, a right of first refusal to manufacture and sell any of the new products which is developed by Tong Ren Tang Holdings, Tong Ren Tang Ltd. or any of their respective subsidiaries and which is one of the four main forms of products of the Company. Upon exercise of the right of first refusal, both Tong Ren Tang Holdings and Tong Ren Tang Ltd. or their respective subsidiaries are not allowed to manufacture any of such new products. In the event that the Company develops any new product based on the existing products of Tong Ren Tang Holdings and Tong Ren Tang Ltd. or their respective subsidiaries, and such new product is one of the major forms of products of the Company, the Company will be entitled to manufacture such new product and none of Tong Ren Tang Holdings and Tong Ren Tang Holdings is entitled to manufacture such new product. The Directors believe that the above undertaking would clarify that both Tong Ren Tang Holdings and Tong Ren Tang Ltd. would support the Company in its development of the four major forms of products in the future.

In the event that the Company refuses the right of first refusal offered by Tong Ren Tang Holdings and Tong Ren Tang Ltd., the terms of the option to be offered to an independent third party should not be more favourable than those originally offered to the Company, failing which the Company should be given an opportunity to reconsider the option under the new terms. The above undertaking would no longer be valid in the event that the direct or indirect aggregate shareholdings of Tong Ren Tang Holdings or Tong Ren Tang Ltd. in the Company fall below 30%.

The Company and the independent non-executive Directors have confirmed upon the review: during the year of 2021, Tong Ren Tang Holdings and Tong Ren Tang Ltd. have provided all information necessary to the independent non-executive Directors for their annual review and report on their fulfillment on the October Undertaking. Tong Ren Tang Holdings and Tong Ren Tang Ltd. have fulfilled their undertakings on the relevant right of first refusal granted to the Company on their existing or future competing businesses. The details of the annual declarations in compliance with the non-competition undertaking which have been made by Tong Ren Tang Holdings and Tong Ren Tang Ltd. are set out below.

### 競爭利益

### 與同仁堂股份和集團公司之競爭

本公司及同仁堂股份均從事生產及銷售中成藥業務,但各自之主要產品不同。同仁堂股份主要生產蜜丸、散 劑、膏劑及藥酒等傳統劑型的中成藥,其主要產品為安宮牛黃丸、同仁牛黃清心丸、同仁大活絡丸、同仁烏 雞白鳳丸及國公酒。其亦擁有較小型之生產線生產顆粒劑及水蜜丸劑,該等產品在藥效方面並無與本集團形 成競爭。本公司致力於生產更能與西藥產品競爭抗衡之新劑型產品,主要產品為六味地黃丸、牛黃解毒片、 感冒清熱顆粒、金匱腎氣丸等。集團公司為一間投資控股公司。

為確保本公司、集團公司及同仁堂股份之業務劃分獲妥善記錄及制訂,根據集團公司及同仁堂股份於二零零 零年十月十九日向本公司作出之承諾(「**十月承諾**」),除安宮牛黃丸外,集團公司、同仁堂股份及彼等各自之 子公司未來不會生產任何與本公司所生產的藥品名稱相同或同名而劑型不同並會直接與本公司藥品競爭之產 品。

除上文所述者外,董事確認本公司並無其他產品與同仁堂股份或集團公司存有直接競爭。

### 優先選擇權

為使本公司專註研製四類主要類型之產品(分別為顆粒劑、水蜜丸劑、片劑及軟膠囊劑),根據十月承諾,集 團公司及同仁堂股份已向本公司授出優先選擇製造及銷售彼等或彼等任何子公司所研製且屬本公司四類主要 類型之現有產品其中一類之任何新產品之權利。優先選擇權行使後,集團公司及同仁堂股份及或彼等各自之 子公司均不許生產任何該等新產品。倘本公司根據集團公司及同仁堂股份或彼等各自之子公司現有產品而研 製任何新產品,而該等產品又屬於本公司其中一項主要類型之產品,則本公司有權製造該等新產品,而集團 公司及同仁堂股份或彼等各自之子公司將不容許生產該等新產品。董事相信上述承諾將能表明集團公司及同 仁堂股份均支持本公司在未來研究該四類主要類型之產品。

倘本公司拒絕集團公司及同仁堂股份提供之優先選擇權,則提供予獨立第三方之選擇權之條款不得優於原本 提供予本公司之條款。否則,本公司須獲提供機會,再考慮新條款下之選擇權。倘集團公司及同仁堂股份合 共直接或間接於本公司之持股量降至低於30%,則上述承諾不再有效。

本公司及獨立非執行董事經審查確認:二零二一年度,集團公司及同仁堂股份已向獨立非執行董事提供對十 月承諾之履行進行年度審查以及報告所需的一切資料;集團公司及同仁堂股份已遵從其提供有關現有或未來 競爭業務的優先選擇權的承諾;集團公司及同仁堂股份已作出有關遵守不競爭承諾的年度聲明的詳情如下。

### DECLARATION

### To: TONG REN TANG TECHNOLOGIES CO. LTD.

No. 20 Nansanhuan Zhonglu Fengtai District, Beijing, the PRC

Dear Sir or Madam,

In order to ensure the interests of Tong Ren Tang Technologies Co. Ltd. (the "**Company**") and its shareholders as a whole, we, China Beijing Tong Ren Tang Group Co., Ltd. and our subsidiaries (excluding the Company and its subsidiaries) make the following confirmations:

- 1. On 19 October 2000, the Company and Beijing Tong Ren Tang Company Limited entered into an agreement with us to regulate the non-competition undertaking ("**Non-competition Undertaking**"), which include but not limited to the options, preemptive rights or right of first refusal provided by us on our existing or future competing businesses;
- 2. We have provided to the independent non-executive directors of the Company with all the necessary information in order for them to conduct review on the enforcement of the Non-competition Undertaking;
- 3. We confirm that we have fully complied with the Non-competition Undertaking for the year 2021;
- 4. We also agree this confirmation to be disclosed in the Company's 2021 annual report.

We further undertake that if we become aware of any data or information in the future which causes any doubt on the truthfulness, accuracy or completeness of the data or information provided by this confirmation, we will notify the Company in writing on such data or information as soon as possible.

China Beijing Tong Ren Tang Group Co., Ltd. 18 March 2022

### 聲明書

### **致:北京同仁堂科技發展股份有限公司** 中國北京豐台區南三環中路20號

敬啟者:

為保證北京同仁堂科技發展股份有限公司(「**貴公司**」)及其股東整體的利益,中國北京同仁堂(集團)有限責任 公司(「**本公司**」)及其子公司(除貴公司及其子公司)向貴公司做出如下聲明:

- 於二零零零年十月十九日,貴公司和本公司以及北京同仁堂股份有限公司簽訂不競爭承諾(「不競爭承 諾」),包括但不限於本公司就現有或日後的競爭性業務將為貴公司提供選擇權、優先權或優先購買權;
- 本公司已向貴公司的獨立非執行董事提供一切所需資料,以供獨立非執行董事對不競爭承諾的執行情況 進行審查;
- 3. 本公司確認,於二零二一年內,本公司已完全遵守不競爭承諾;
- 4. 本公司同意將本聲明刊載於貴公司的二零二一年年報中。

本公司承諾,如日後本公司知悉任何資料或信息將對於本聲明中所提供資料的真實性、準確性或完整性構成懷疑,本公司將盡快以書面形式將該等資料或信息通知貴公司。

中國北京同仁堂(集團)有限責任公司 二零二二年三月十八日

### DECLARATION

### To: TONG REN TANG TECHNOLOGIES CO. LTD.

No. 20 Nansanhuan Zhonglu Fengtai District, Beijing, the PRC

Dear Sir or Madam,

In order to ensure the interests of Tong Ren Tang Technologies Co. Ltd. (the "**Company**") and its shareholders as a whole, we, Beijing Tong Ren Tang Company Limited and our subsidiaries (excluding the Company and its subsidiaries), make the following confirmations:

- 1. On 19 October 2000, the Company and China Beijing Tong Ren Tang Group Co., Ltd. entered into an agreement with us to regulate the non-competition undertaking ("**Non-competition Undertaking**"), which include but not limited to the options, pre-emptive rights or right of first refusal provided by us on our existing or future competing businesses;
- 2. We have provided to the independent non-executive directors of the Company with all the necessary information in order for them to conduct review on the enforcement of the Non-competition Undertaking;
- 3. We confirm that we have fully complied with the Non-competition Undertaking for the year 2021;
- 4. We also agree that this confirmation to be disclosed in the Company's 2021 annual report.

We further undertake that if we become aware of any data or information in the future which causes any doubt on the truthfulness, accuracy or completeness of the data or information provided by this confirmation, we will notify the Company in writing on such data or information as soon as possible.

Beijing Tong Ren Tang Company Limited 18 March 2022

### 聲明書

### **致: 北京同仁堂科技發展股份有限公司** 中國北京豐台區南三環中路20號

敬啟者:

為保證北京同仁堂科技發展股份有限公司(「**貴公司**」)及其股東整體的利益,北京同仁堂股份有限公司(「**本公** 司」)及其子公司(除貴公司及其子公司)向貴公司做出如下聲明:

- 於二零零零年十月十九日,貴公司和本公司以及中國北京同仁堂(集團)有限責任公司簽訂不競爭承諾 (「**不競爭承諾**」),包括但不限於本公司就現有或日後的競爭性業務將為貴公司提供選擇權、優先權或優 先購買權;
- 本公司已向貴公司的獨立非執行董事提供一切所需資料,以供獨立非執行董事對不競爭承諾的執行情況 進行審查;
- 3. 本公司確認,於二零二一年內,本公司已完全遵守不競爭承諾;
- 4. 本公司同意將本聲明刊載於貴公司的二零二一年年報中。

本公司承諾,如日後本公司知悉任何資料或信息將對於本聲明中所提供資料的真實性、準確性或完整性構成懷疑,本公司將盡快以書面形式將該等資料或信息通知貴公司。

北京同仁堂股份有限公司 二零二二年三月十八日

# PROFILES OF DIRECTORS, SUPERVISORS AND SENIOR MANAGEMENT

Profiles of the Directors, Supervisors and senior management are set out on pages 104 to 111 of this report.

# CHANGES OF DIRECTORS, SUPERVISORS AND COMPANY SECRETARY

Following the approval by the Shareholders at the 2020 AGM, with effect from 8 June 2021, (i) each of Mr. Gu Hai Ou, Mr. Wang Yu Wei and Ms. Fang Jia Zhi has been appointed as an executive director of the Eighth Session of the Board; (ii) each of Mr. Jin Tao, Mr. Ma Guan Yu and Ms. Wu Qian has been appointed as a non-executive director of the Eighth Session of the Board; and (iii) each of Mr. Ting Leung Huel, Stephen, Ms. Chan Ching Har, Eliza, and Mr. Zhan Yuan Jing has been appointed as an independent non-executive director of the Eighth Session of the Board.

Following the approval by the Shareholders at the 2020 AGM, with effect from 8 June 2021, each of Ms. Su Li and Mr. Wu Yi Gang has been appointed as a supervisor of the Eighth Session of the Supervisory Committee. In addition, following the approval of the employee representatives' general meeting of the Company held on 20 April 2021, Mr. Li Yuan Hong has been appointed as an employee representative supervisor of the Eighth Session of the Supervisory Committee at the employee representative's leaders' joint meeting, with effect from 8 June 2021.

With effect from 18 August 2021, Ms. Chan Ching Har, Eliza, an independent non-executive director, has been appointed as a member of the remuneration committee of the Company, and Mr. Gu Hai Ou, an executive director, is no longer a member of the Remuneration Committee.

On 18 October 2021, Ms. Fang Jia Zhi, an executive Director tendered her resignation from the position as she reached the age of retirement, and Ms. Wu Qian, a non-executive Director tendered her resignation from the position due to work changes. The resignations of Ms. Fang and Ms. Wu have been taken effect on 16 December 2021. At the extraordinary general meeting ("**EGM**") held on 16 December 2021, Ms. Feng Zhi Mei was appointed as an executive Director of the Eighth Session of the Board and Ms. Guo Ya Qing was appointed as a non-executive Director of the Eighth Session of the Board, with a term commencing from the EGM held on 16 December 2021 up to the date of the 2023 AGM.

For details of the aforesaid changes, please refer to the circular of the Company dated 30 April 2021 and dated 29 October 2021, the announcement of the Company dated 8 June 2021, dated 18 August 2021, dated 18 October 2021 and dated 16 December 2021.

On 1 November 2021, due to the adjustment in work arrangement, Ms. Zhang Jing Yan has resigned as the company secretary, secretary of the Board, the authorised representative under the Rule 3.05 of the Listing Rules of the Company (the "Authorized Representative") and the agent for acceptance of service of process and notices on behalf of the Company in Hong Kong under Rule 19A.13(2) of the Listing Rules and Part 16 of the Companies Ordinance (Chapter 622 of the Laws of Hong Kong) (the "Process Agent") with effect from 1 November 2021. At the same day, Ms. Jia Ze Tao has been appointed as the deputy general managers, the secretary of the Board, the joint company secretary and the Authorized Representative of the Company, with a term commencing from 1 November 2021 up to the date of the 2023 AGM. For details of the aforesaid changes, please refer to the announcement of the Company dated 1 November 2021.

# 董事、監事及高級管理人員簡介

董事、監事及高級管理人員簡介載於本報告中第104頁至第111頁。

### 董事、監事及公司秘書變更

經股東於二零二零年度股東週年大會批准後,自二零二一年六月八日起,(i)顧海鷗先生、王煜煒先生及房家 志女士分別獲委任為第八屆董事會執行董事;(ii)金濤先生、馬觀宇先生、吳倩女士分別獲委任為第八屆董事 會非執行董事;(iii)丁良輝先生、陳清霞女士、詹原競先生分別獲委任為第八屆董事會獨立非執行董事。

經股東於二零二零年度股東週年大會批准後,自二零二一年六月八日起,蘇莉女士及吳以鋼先生分別獲委任 為第八屆監事會監事。同時,經於二零二一年四月二十日舉行的職工代表團(組)長聯席會批准,李元紅先生 獲委任為第八屆監事會職工代表監事,該項委任自二零二一年六月八日起生效。

自二零二一年八月十八日起,獨立非執行董事陳清霞女士獲委任為本公司薪酬委員會成員,執行董事顧海鷗 先生不再擔任薪酬委員會成員。

於二零二一年十月十八日,房家志女士由於已達退休年齡申請辭任執行董事,吳倩女士由於工作變動原因申請辭任非執行董事。房女士及吳女士之辭任已於二零二一年十二月十六日起生效。於二零二一年十二月十六日、郭雅卿女士獲委任為第八屆董事會非執行董事,任期均自二零二一年十二月十六日召開之股東特別大會結束時起至二零二三年度股東週年大會之日為止。

上述變更詳見本公司日期為二零二一年四月三十日及二零二一年十月二十九日之通函,二零二一年六月八日、 二零二一年八月十八日、二零二一年十月十八日及二零二一年十二月十六日之公告。

二零二一年十一月一日,張京彥女士因工作調整,已辭任本公司公司秘書、董事會秘書、上市規則第3.05條 項下之本公司授權代表(「授權代表」)以及根據上市規則第19A.13(2)條及公司條例(香港法例第622章)第16部 項下代表本公司於香港接收法律程序文件及通知之代理人(「法律程序代理人」),均自二零二一年十一月一日 起生效。同日,董事會聘任賈澤濤女士為本公司副總經理、董事會秘書、聯席公司秘書及授權代表,任期均 自二零二一年十一月一日起至二零二三年度股東週年大會之日為止。上述變更詳見本公司日期為二零二一年 十一月一日之公告。

# DIRECTORS' AND SUPERVISORS' SERVICE CONTRACTS

Each of the Directors and the Supervisors has entered into a service contract with the Company for a term commencing on their respective appointment dates to the date of the 2023 AGM. None of the Directors or Supervisors has entered into any service contract with the Company that cannot be terminated by the Company within one year without payment of compensation other than statutory compensation.

### **REMUNERATION OF DIRECTORS AND SUPERVISORS**

Directors and Supervisors are subject to the election at the general meeting or the election by employees, and the general meeting approves the remuneration of every Director and every Supervisor. The executive Directors and non-executive Directors or Supervisors who do not hold any management position in the Company will not receive any remuneration from the Company. If they also hold management positions in the Company, they will receive salaries corresponding to such management functions. The independent non-executive Directors and external Supervisors are paid in line with the prevailing local market rate by the Company.

In 2021, all executive Directors and non-executive Directors did not receive any remuneration as the Directors. In particular, Mr. Wang Yu Wei, Ms. Fang Jia Zhi (resigned during the year of 2021) and Ms. Feng Zhi Mei, each as an executive Director, received remuneration for the management positions they held in the Company. In addition, Mr. Ting Leung Huel, Stephen, Ms. Chan Ching Har, Eliza and Mr. Zhan Yuan Jing, each as an independent non-executive Director, received directors' fees at the amount of HKD240,000 (tax inclusive), HKD240,000 (tax inclusive), respectively.

In 2021, Ms. Su Li and Mr. Li Yuan Hong, each as a Supervisor, did not receive any remuneration as the Supervisor. In particular, Mr. Li Yuan Hong as a Supervisor, received remunerations for the management positions held by him in the Company. In addition, Mr. Wu Yi Gang, as the Supervisor, received supervisor's fee at the amount of RMB100,000 (tax inclusive).

Details of the Directors' and Supervisors' salaries or salaries received corresponding to their management positions in the Company for the years of 2021 and 2020 are set out in Note 30 to the Consolidated Financial Statements.

# DIRECTORS' AND SUPERVISORS' INTERESTS IN MATERIAL TRANSACTIONS, ARRANGEMENTS OR CONTRACTS

Saved as disclosed in the non-exempt continuing connected transactions and the non-exempt connected transactions as set out in this report, none of the Directors and Supervisors or their connected entities (within the meaning under section 486 of the Company Ordinance) still had or has had any material interest, either directly or indirectly, in any material transactions, arrangements or contracts relating to the business of the Group, to which the Company or any of its subsidiaries was a party, and which was subsisting on the balance sheet date of the year or at any time during the year.

# DIRECTORS', SUPERVISORS' AND CHIEF EXECUTIVE'S INTERESTS AND SHORT POSITIONS IN SHARES, UNDERLYING SHARES AND DEBENTURES

As at 31 December 2021, none of the Directors, Supervisors and chief executive of the Company had any interests or short position in the shares, underlying shares and debentures of the Company and its associated corporations (within the meaning of Part XV of the SFO) as recorded in the register required to be kept under Section 352 of the SFO or as otherwise notified to the Company and the Hong Kong Stock Exchange pursuant to the requirements in the Model Code for Securities Transactions by Directors of Listed Companies (the "**Model Code**") as set out in Appendix 10 to the Listing Rules.

# 董事及監事的服務合約

董事及監事均已與本公司訂立服務合約,分別由其就任之日起至二零二三年度股東週年大會之日為止。各董 事及監事概無訂立本公司於一年內不可在不予賠償(法定賠償除外)的情況下終止之服務合約。

### 董事及監事薪酬

所有董事及監事均由股東大會或職工民主選舉產生,並由股東大會批准每位董事或監事的薪酬。本公司執行 董事、非執行董事或監事如不擔任本公司管理職務,均不在本公司領取薪酬,如擔任本公司管理職務,則依 照其在本公司擔任的管理職位領取薪酬。就獨立非執行董事及外部監事而言,本公司為他們提供切合其所在 地市場水平的袍金。

二零二一年,所有執行董事及非執行董事擔任董事的薪酬均為零。其中,執行董事王煜煒先生、房家志女士 (其已於二零二一年度辭任)及馮智梅女士依照其在本公司擔任的管理職位領取薪酬。此外,本公司獨立非執 行董事丁良輝先生、陳清霞女士、詹原競先生領取的董事袍金分別為港幣240,000元(含税)、港幣240,000元(含 税)及人民幣100,000元(含税)。

二零二一年,監事蘇莉女士及李元紅先生擔任監事的薪酬均為零。其中,監事李元紅先生依照其在本公司擔任的管理職位領取薪酬。此外,本公司監事吳以鋼先生領取的監事袍金為人民幣100,000元(含税)。

二零二一年及二零二零年董事、監事薪酬或依照其在本公司擔任的管理職位領取薪酬詳情載於合併財務報表 附註30。

### 董事及監事於重要交易、安排或合約中的權益

除本報告所載之非獲豁免持續關連交易及非獲豁免關連交易所披露者外,本公司或其任何子公司概無訂立與 本集團業務有關,而董事及監事或與彼等有關連的實體(具有《公司條例》第486條給予的涵義)仍然或曾經於 其中直接或間接擁有重大權益,且於本年度結算日或於年內任何時間仍然有效之重大交易、安排或合約。

# 董事、監事及最高行政人員於股份、相關股份及債權證之權益及淡倉

於二零二一年十二月三十一日,董事、監事及本公司最高行政人員概無於本公司及其相聯法團(證券及期貨 條例第XV部所界定者)之股份、相關股份及債權證中,擁有根據證券及期貨條例第352條須予備存的登記冊 所記錄,或根據上市規則附錄十《上市發行人董事進行證券交易的標準守則》(「標準守則」)須知會本公司及香 港聯交所的權益及淡倉。

# MANAGEMENT CONTRACT

During the Reporting Period, the Company had not entered into nor was there any contract relating to the management and administration of the whole or any substantial part of the business of the Company.

# PERMITTED INDEMNITY PROVISION

Subject to the applicable laws and the coverage of the director liability insurance the Company placed for the Directors, every Director shall be entitled to be indemnified against all costs, charges, losses, expenses and liabilities incurred by him or her in the execution and discharge of his or her duties or in relation thereto. Such provisions were in force during the course of the year ended 31 December 2021 and remained in force as of the date of this report.

# EMPLOYEES AND REMUNERATION POLICIES

As at 31 December 2021, the Group had a total of 3,966 employees (31 December 2020: 3,882 employees), of which 1,972 were employees of the Company (31 December 2020: 1,950 employees). Besides, the Company had a total of 116 dispatched staff (31 December 2020: 92). Remunerations of the employees of the Company are determined with reference to the prevailing market level as well as the performance, qualification and experience of individual employee. Discretionary bonuses based on individual performance will be paid to the employees as a recognition of and a reward for their contributions to the Company. Other employee welfares include contributions by the Company to the endowment insurance, medical insurance, unemployment insurance, work injury insurance and housing fund.

# EMOLUMENTS OF SENIOR MANAGEMENT

The emoluments before tax paid to the senior management of the Company whose names are listed in this report are set out by band as follows:

RMB0-500,000 人民幣 0-500,000 元 RMB500,001-1,000,000 人民幣 500,001-1,000,000 元 RMB1,000,001-1,500,000 人民幣 1,000,001-1,500,000 元 RMB1,500,001-2,000,000 人民幣 1,500,001-2,000,000 元

# STAFF RETIREMENT SCHEME

Details of staff retirement scheme of the Group are set out in Note 31 to the Consolidated Financial Statements.

# 管理合約

報告期內,本公司概無簽訂或存在任何與本公司全部或任何重大部分業務的管理及行政有關的合約。

# 獲準許的彌償條文

在適用法律的規限下及在本公司為董事投保的董事責任保險範圍內,本公司董事有權獲彌償其在執行及履行 職責時引致或與此有關的所有成本、收費、損失、費用及債務。此等條文於截至二零二一年十二月三十一日 止年度期間有效,並於本報告日期亦維持有效。

# 僱員及薪酬政策

於二零二一年十二月三十一日,本集團共有3,966名僱員(二零二零年十二月三十一日:3,882名僱員),其中 本公司有1,972名僱員(二零二零年十二月三十一日:1,950名僱員),此外,本公司另有派遣員工116名(二零 二零年十二月三十一日:92名)。本公司僱員之薪金參照市場水平及有關僱員之表現、資歷和經驗而釐定, 亦會按年內個人表現發放酌情獎金,以獎勵僱員對本公司作出之貢獻,其他僱員福利包括養老保險、醫療保 險、失業保險、工傷保險、生育保險及住房公積金。

# 高級管理人員薪酬

載列於本報告中的本公司高級管理人員税前薪酬按等級劃分的情況如下:

	2021	2020
	Number of	Number of
	senior management 人數	senior management 人數
	3	
A Company and the second	6	5
	1	1

退休金計劃

本集團退休金計劃詳情載於合併財務報表附註31。


# STAFF QUARTERS

For the year ended 31 December 2021:

- 1. the Company did not provide quarters to any of its staff (2020: nil);
- 2. the Company made annual contributions to the housing fund based on certain percentages of the salaries for employees in compliance with relevant regulations; and
- 3. the Company provided housing allowance to its staff at an average of RMB80 per person per month (2020: RMB80 per person per month) in compliance with relevant regulations.

# **INDEPENDENT AUDITORS**

The financial statements were audited by PricewaterhouseCoopers. The Company did not change its independent auditors in any of the past three years. The Audit Committee was satisfied with the work of the independent auditors, their independence and objectivity. PricewaterhouseCoopers and PricewaterhouseCoopers Zhong Tian LLP were proposed by the Board to be reappointed as the overseas auditor and domestic auditor of the Company respectively for the year of 2022 which is subject to approval at the 2021 AGM.



# 員工宿舍

本公司於截至二零二一年十二月三十一日止年度:

- 1、 並無向員工提供任何員工宿舍(二零二零年:無);
- 2、 按規定每年為員工按工資的一定比例向住房公積金計劃供款;及
- 3、 按規定向員工提供住房補貼每人每月平均為人民幣80元(二零二零年:每人每月平均人民幣80元)。

### 獨立核數師

財務報表是由羅兵咸永道會計師事務所審核。本公司於過去三年內任何一年均未更換獨立核數師。審核委員 會對獨立核數師的工作、其獨立性及客觀性均感滿意。董事會建議分別續聘羅兵咸永道會計師事務所及普華 永道中天會計師事務所(特殊普通合夥)為本公司二零二二年度之境外核數師和境內核數師(待二零二一年度 股東週年大會批准)。

> 承董事會命 北京同仁堂科技發展股份有限公司 顧海鷗

董事長

中國北京, 二零二二年三月十八日

# Report of the Supervisory Committee 監事會報告

To the Shareholders:

The supervisory committee of Tong Ren Tang Technologies (the "**Supervisory Committee**") has executed its duties and powers earnestly, safeguarded the rights and interests of the shareholders as well as the interests of the Company, complied with the principle of good faith, took the initiative in carrying out its work in a reasonable, cautious and diligent manner pursuant to the provisions of the Company Law of the PRC, relevant laws and regulations of Hong Kong and the Articles of Association.

During the year, the Supervisory Committee reviewed cautiously the operation and development plans of the Company and put forward reasonable suggestions and opinions to the Board. It also strictly and effectively monitored and supervised the significant policies and specific decisions made by the management of the Company to ensure that they were in compliance with the laws and regulations of the PRC and the Articles of Association, and in the interests of the Company's shareholders.

The Supervisory Committee has reviewed earnestly and approved the report of the Board, audited financial statements and the dividend payment proposal to be presented by the Board at the forthcoming 2021 AGM. We are of the opinion that the Directors, general manager and other senior management of the Company have strictly complied with the principle of good faith, and have worked diligently, exercised their authority faithfully in the best interests of the Company, and executed various tasks pursuant to the Articles of Association so that the Company is operated within the regulatory framework, and the internal control regime is increasingly improving. The transactions between the Company and associated companies were executed on terms in the interests of the shareholders of the Company as a whole and at fair and reasonable prices. Up till now, none of the Directors, general manager or senior management of the Sompany has been found to have abused their authority, damaged the interests of the Company or infringed upon the interests of the shareholders and employees of the Company, or to have been in breach of any laws or regulations or the Articles of Association.

The Supervisory Committee is satisfied with the various tasks carried out by the Company in 2021 and the economic benefits generated therefrom. It has full confidence in the future development outlook of the Company.

By Order of the Supervisory Committee Tong Ren Tang Technologies Co. Ltd. Su Li

Beijing, the PRC 18 March 2022 Su Li Chairman 各位股東:

同仁堂科技監事會(「**監事會**」)遵照《中華人民共和國公司法》、香港有關法律、法規及公司章程的規定,認真履行職權,維護股東權益,維護本公司利益,遵守誠信原則,恪盡職守,合理謹慎、勤勉主動地開展工作。

在本年度內監事會對本公司的經營及發展計劃進行謹慎審核,並向董事會提出合理的建議和意見,對本公司 管理層的重大決策及具體決定是否符合國家法律法規以及公司章程是否維護股東利益等,進行了嚴格有效的 監督。

監事會認真審閱並同意董事會擬提呈予二零二一年度股東週年大會的董事會報告、經審核的財務報告以及股 息派發方案,認為董事會成員、本公司總經理及其他高級管理人員,嚴格遵守誠信原則,工作克勤盡職,真 誠地以公司最大利益為出發點行使職權,能夠按照公司章程開展各項工作,運作較為規範,內部控制制度日 趨完善。本公司與關連企業交易嚴格按符合本公司股東整體利益之條款及公平合理之價格執行。至今未發現 董事、總經理及高級管理人員濫用職權、損害本公司利益及侵犯本公司股東和本公司員工權益之行為,亦未 違反法例、規則或公司章程。

監事會對本公司二零二一年度各項工作和取得的經濟效益表示滿意,對公司未來的發展前景充滿信心。

承監事會命 北京同仁堂科技發展股份有限公司 蘇莉 監事長

中國北京, 二零二二年三月十八日

# Corporate Governance Report 企業管治報告

The Board believes that a good and steady framework of corporate governance is extremely important for the development of the Company. The Company has adopted the principles and standards contained in the Corporate Governance Code (the "**Code**") as set out in Appendix 14 to the Listing Rules as the Company's standards, and combined them with its own experience, aiming to establish a good corporate governance structure.

# **BOARD OF DIRECTORS**

The Company's business and operation are led and authorized to be managed by the Board. Several powers shall be entrusted by the Board to the management, so that the management can formulate and implement the Company's scheme and operational planning, as well as conducting the Company's daily operation. The Board tries its best to monitor the performance of the management, while it is the management's responsibility to conduct the daily operation of the Company.

The Board has established four special committees, namely the Audit Committee, the Remuneration Committee, the Nomination Committee and the Strategy and Planning Committee, to supervise the specific affairs of the Company. According to the requirements of the Listing Rules and other related laws, the Board and the special committees shall discharge their respective duties in accordance with the well-established written terms of reference.

The Board convenes meetings regularly and when significant decision has to be made. The Board convened twelve meetings in 2021 to discuss and decide major operational matters, financial matters and other matters of the Company as stipulated under the Articles of Association. The attendance of Directors to the relevant meetings is set out as below:

Directors

#### 董事

Executive Directors 執行董事 Gu Hai Ou (*Chairman*) <sup>(Mae 2)</sup> 顧海鷗 (董事長)<sup>(註2)</sup> Wang Yu Wei 王煜煒 Fang Jia Zhi <sup>(Moe 2)</sup> 房家志<sup>(註2)</sup> Feng Zhi Mei <sup>(Moe 2)</sup> 馮智梅<sup>(註2)</sup>

#### Non-executive Directors 非執行董事

Jin Tao 金濤 Ma Guan Yu 馬觀宇 Wu Qian <sup>(Note2)</sup> 吳倩<sup>(註2)</sup> Guo Ya Qing <sup>(Note2)</sup> 郭雅卿<sup>(註2)</sup>

#### Independent non-executive Directors 獨立非執行董事

Ting Leung Huel, Stephen 丁良輝 Chan Ching Har, Eliza <sup>(More 2)</sup> 陳清霞<sup>(住2)</sup> Zhan Yuan Jing 詹原競

Note 1: All of the Directors attended in person rather than by proxy during the term of office.

*Note 2*: During the Reporting Period, Ms. Fang Jia Zhi resigned as an executive Director of the Company, Ms. Wu Qian resigned as a non-executive Director of the Company, Ms. Feng Zhi Mei was appointed as an executive Director of the Company, Ms. Guo Ya Qing was appointed as a non-executive Director of the Company, Ms. Guo Ya Qing was appointed as a non-executive Director of the Company, Ms. Chan Ching Har, Eliza, an independent non-executive director, has been appointed as a member of the remuneration committee of the Company, and Mr. Gu Hai Ou, an executive director, was no longer a member of the Remuneration Committee.

董事會認為,良好穩健之企業管治框架對於本公司之發展極其重要。本公司已採納上市規則附錄十四所載《企 業管治守則》(「**企業管治守則**」)之原則及基準作為本公司的標準,同時結合本公司的經驗,旨在構建良好的 企業管治架構。

# 董事會

本公司之業務及事務由董事會領導及授權處理。若干權利需由董事會委託予管理層,讓管理層制訂及實行本 公司之策劃及營運計劃,以及進行本公司日常業務。董事會就此盡力監察管理層之表現,但進行本公司日常 業務之責任則交由管理層。

董事會已成立四個專門委員會,分別為審核委員會、薪酬委員會、提名委員會及戰略與規劃委員會,以監察 本公司特定方面之事務。按照上市規則規定及其他有關法律規定,董事會及專門委員會須根據妥善訂立之書 面職權範圍工作。

董事會定期及於需要作出重大決策時召開全體會議。董事會於二零二一年共舉行了十二次會議,討論和決定 本公司的重大經營事項,財務事項及公司章程規定的其他事項。各董事參與有關會議的詳情列載如下:

	The number of times of attendance/meeting <sup>(Note 1)</sup> 出席次數/舉行會議次數 <sup>(注1)</sup>					Conformation
Board meeting	Audit Committee g meeting	Remuneration Committee meeting	Nomination Committee meeting	Strategy and Planning Committee meeting	General meeting	Conference between the independent non-executive Directors
董事會會議	審核委員會 會議	薪酬委員會 會議	提名委員會 	戰略與規劃 委員會會議	股東大會	董事長與 獨立非執行 董事會議
12/12 12/12 8/1 1/	-	2/2	3/3	3/3 3/3 -	2/2 2/2 1/2	1/1
12/12 12/12 8/11 1/				-	2/2 2/2 1/2	
12/12 12/12 12/12	2 2/2	3/3 1/1 3/3	- 3/3 3/3	3/3 3/3 3/3	2/2 2/2 2/2	1/1 1/1 1/1

註1:每位董事均為親身出席其任期內之會議,未有委託出席會議之情況。

*註2*: 於報告期內,房家志女士辭任本公司執行董事,吳倩女士辭任本公司非執行董事,馮智梅女士獲委任為本公司執行董事,郭雅卿 女士獲委任為本公司非執行董事,均自二零二一年十二月十六日起生效。自二零二一年八月十八日起,獨立非執行董事陳清霞女 士獲委任為本公司薪酬委員會成員,執行董事顧海鷗先生不再擔任薪酬委員會成員。

#### Composition of the Board of Directors

The Directors are elected at the general meetings for a term of three years, and can be re-elected when the term expires. The Eighth Session of the Board was first elected at the 2020 AGM with the term of office ending upon the conclusion date of the AGM to be convened in 2024. The Board has formulated the Board Diversity Policy. All appointments of the members of the Board are made on merit, in the context of the talents, skills and experience required for the Board to function as a whole. Every member with his/her own strengths is able to coordinate with each other and help strengthen the effectiveness of the Board.

Details about the resume of the Directors are set out on pages 104 to 107 of this report.

The independent non-executive Directors are independent from the management with solid experience in business or finance. They make recommendations to the Board and management on the strategic development of the Company, and provide balancing mechanism to protect the interests of shareholders and the Company as a whole.

Mr. Ting Leung Huel, Stephen, one of the independent non-executive Directors has been serving for more than nine years. In a circular despatched to the shareholders on 30 April 2021 regarding the re-election of the independent non-executive Director, the Company has confirmed the independence of Mr. Ting Leung Huel, Stephen and set out the reason for his re-election pursuant to the provision of the Listing Rules. He was re- elected as the independent non-executive Director at the 2020 AGM by a separate resolution. Please refer to the circular of the Company dated 30 April 2021 and the announcement of the Company dated 8 June 2021 for details.

According to the requirements of the Listing Rules, the Company has received a written confirmation of independence from each of the independent non-executive Directors for the year of 2021. The Company considers that all independent non-executive Directors are independent from the Company.

During the Reporting Period, the Board had complied with the minimum requirements of the Listing Rules in relation to the appointment of at least three independent non-executive Directors and the number of independent non-executive Directors being at least one-third of the members of the Board of Directors, as well as the requirement of having one independent non-executive Director with appropriate professional qualifications or accounting or related financial management expertise.

As is known to the Company, the Directors, Supervisors and senior management of the Company do not have any relationship among themselves in financial, business, family or other material aspects other than working relationship in the Company.

#### 董事會組成

董事由股東大會選舉產生,任期三年,董事任期屆滿,可以連選連任。第八屆董事會首次由股東於二零二零 年度股東週年大會上選舉產生,任期至二零二四年召開的股東週年大會之日止。董事會訂有《董事會成員多 元化政策》,董事會成員的所有人均按董事會整體運作所需要的才能、技能及經驗水平而作出,他們各有所 長並配合得宜,令董事會發揮成效。

董事的履歷詳情請參見本報告第104頁至第107頁。

獨立非執行董事均獨立於管理層,擁有豐富的業務或財務經驗,為本公司之策略發展向董事會及管理層提供 意見,以及提供製衡措施以保障股東及本公司整體利益。

本公司一名獨立非執行董事丁良輝先生任職超過九年,根據上市規則的規定,本公司已於二零二一年四月 三十日致股東的通函中就丁良輝先生的重選列明其仍屬獨立人士及應獲重選連任之原因。於二零二零年度股 東週年大會上,該人士已經以獨立決議案獲批准續聘為獨立非執行董事。詳情請見本公司日期為二零二一年 四月三十日之通函及二零二一年六月八日之公告。

根據上市規則規定,本公司已獲得該等獨立非執行董事各自以書面確認其於二零二一年度相對於本公司的獨 立性。本公司認為所有獨立非執行董事均獨立於本公司。

報告期內,董事會在任何時間均符合上市規則有關委任最少三名獨立非執行董事的最低規定,而且獨立非執 行董事人數至少佔董事會人數的三分之一,同時其中一名獨立非執行董事具備適當專業資格或會計或相關財 務管理專長。

就本公司所知,董事、監事及本公司的高級管理人員之間除在本公司的工作關係外,在財務、業務、家屬或 其他重大方面無任何關係。

# Corporate Governance Report (Continued) 企業管治報告(續)

#### **Board Diversity**

The Company recognises and embraces the benefits of having a diverse Board, and sees diversity at the Board level as an essential element in maintaining a competitive advantage. Since 2013, the Company adopted and has been complying with the Board Diversity Policy.

A truly diverse Board will include and make good use of differences in the skills, regional and industry experience, background, gender and other qualities of the members of the Board. In determining the optimum and balanced composition of the Board, the Company will consider the above factors. All appointments are made on merit, in the content of the talents, skills and experience the Board as a whole requires to be effective.

The Nomination Committee of the Company reviews and assesses the composition of the Board and makes recommendations to the Board on appointment of new Directors. In reviewing and assessing the composition of the Board, the Nomination Committee will consider the benefits of all aspects of diversity (including but not limited to the aforementioned) in order to maintain an appropriate range and balance of talents, skills, experience and background on the Board.

#### Responsibilities of the Board and the Management

According to the requirements of the Articles of Association, the Board is responsible to the general meeting and exercises the following powers:

- to convene general meetings and report its work to the general meeting;
- / to implement the resolutions of general meetings;
- to determine the Company's business plans and investment plans;
- to formulate the Company's plans on annual financial budgets and final accounts;
- to formulate the Company's profit distribution plans and plans on making up losses;
- to formulate the plans for increase or decrease of the registered capital of the Company and issue of corporate bonds;
- to formulate plans for merger, division and dissolution of the Company;
- to determine the establishment of the Company's internal management structure;
- to appoint or remove the manager of the Company and to appoint or remove the deputy manager and chief financial officer and chief quality officer of the Company based on the nomination by the manager and to determine their remunerations;
- to formulate the basic management system of the Company;
- to formulate proposals for amendment to the Articles of Association; and
- to determine the establishment of specific committees and to appoint and remove the relevant persons in charge.

### 董事會成員多元化

本公司瞭解及認同具有多元化董事會成員的裨益,並視在董事會層面的多元化為維持競爭優勢的重要元素。 二零一三年起,本公司採納並一直遵從《董事會成員多元化政策》。

一個真正多元化的董事會將包括具備不同才能、技能、地區及行業經驗、背景、性別及其他特質的董事會成員,並可加以利用。本公司在設定董事會成員組合時,會從以上多個方面考慮董事會成員多元化,以達致最 適合組成和平衡。董事會成員的釐定乃按董事會整體運作所需要的才能、技能及經驗水平而作出。

本公司提名委員會審閱及評估董事會組成,並就委任本公司新董事向董事會作出推薦建議。在審閱及評估董 事會組成時,提名委員會將考慮於各方面多元化的裨益(包括但不限於上文所述者),以維持適當範圍及平衡 董事會成員的才能、技能、經驗及背景。

#### 董事會與管理層職責

根據公司章程的規定,董事會對股東大會負責,具有下列職權:

- 負責召集股東大會,並向股東大會報告工作;
- 執行股東大會的決議;
- 決定本公司的經營計劃和投資方案;
- 制定本公司的年度財務預算方案、決算方案;
- 制定本公司的利潤分配和彌補虧損方案;
- 制定本公司增加或者減少註冊資本的方案以及發行公司債的方案;
- 擬定本公司合併、分立、解散的方案;
- 決定本公司內部管理機構的設置;
- 聘任或者解聘本公司經理,根據經理的提名,聘任或者解聘本公司副經理、財務負責人、質量負責人, 決定其報酬事項:
- 制定本公司的基本管理制度;
- 制訂公司章程修改方案;及
- · 決定專門委員會的設置和任免其有關負責人。

# Corporate Governance Report (Continued) 企業管治報告(續)

Pursuant to the provisions of the Code, the Board exercises the following powers in respect of corporate governance:

- to formulate and review the principles and policies of the Company's corporate governance;
- to review and monitor the implementation of corporate governance policies by the Company as a whole and to ensure compliance with statutory and regulatory requirements;
- to review the Company's compliance with the Code and other rules applicable;
- to approve the Company's annual corporate governance report and its publication on the websites of the Hong Kong Stock Exchange and the Company;
- to formulate, review and monitor the shareholder communication policy to ensure its effectiveness;
- to review and monitor the training and continuous professional development of the Directors and senior management;
- to develop, review and monitor the code of conduct and compliance manual (if any) applicable to employees and directors; and
- to handle other corporate governance issues that the Board shall be responsible for.

According to the requirements of the Articles of Association, the management is the executives of the Company, shall be accountable to the Board and exercises the following powers:

- to lead the Company's production, operation and management, and to organize the implementation of the Board's resolutions;
- to organize the implementation of the Company's annual business plans and investment plans;
- • • to draft plans for the establishment of the Company's internal management structure;
- to draft the Company's basic management system;
- to formulate the basic rules and regulations of the Company;
- to propose the appointment or dismissal of the Company's deputy manager(s) and chief financial officer and chief quality officer;
- to appoint or dismiss management personnel other than those required to be appointed or dismissed by the Board; and
- to exercise other powers conferred under the Articles of Association and by the Board.

# Corporate Governance Report (Continued) 企業管治報告(續)

根據企業管治守則的規定,董事會在企業管治方面具有下列職權:

- 制定和檢討本公司的企業管治原則和政策;
- 檢討和監察本公司整體的企業管治政策落實水平,確保遵守法規和監管要求;
- 檢討本公司遵守企業管治守則及其他相關規則的情況;
- 批准本公司年度企業管治報告,並准予在香港聯交所網站和本公司網站披露;
- 制定、檢討和監察股東通訊政策,確保政策有效;
- 檢討和監察董事和高級管理人員的培訓和持續專業發展;
- 制定、檢討及監察僱員及董事的操守準則及合規手冊(如有);及
- 董事會應負責的其他企業管治事宜。

根據公司章程的規定,管理層是本公司的執行層,對董事會負責,具有下列職責:

- · 主持本公司的生產經營管理工作,組織實施董事會決議;
- · 組織實施本公司年度經營計劃和投資方案;
- 擬訂本公司內部管理機構設置方案;
- 擬訂本公司的基本管理制度;
- 制定本公司的基本規章;
- 提請聘任或者解聘公司副經理、財務負責人、質量負責人;
- 聘任或者解聘除應由董事會聘任或者解聘以外的負責管理人員;及
- 公司章程和董事會授予的其他職權。

#### Chairman of the Board and General Manager

Mr. Gu Hai Ou is the Chairman of the Board and Mr. Wang Yu Wei is the general manager of the Company. The Chairman of the Board and the general manager of the Company are two clearly defined positions. The Chairman of the Board is responsible for the operation of the Board while the general manager is in charge of day-to-day operational management. The Board formulated and approved the Terms of Reference of Chairman and General Manager, which sets out their respective duties and powers in written form.

#### **Continuous Professional Development of Directors**

The Directors should participate in continuous professional development to develop and update their knowledge and skills in order to ensure that they continue making contributions to the Board in an informed and appropriate manner. The Company is responsible for arranging appropriate training and providing relevant funding with appropriate emphasis on the roles, functions and duties of a director of the Company. During the Reporting Period, all Directors were arranged to learn about the ongoing obligations of the Directors, laws and regulations, anti-corruption and other requirements, and gained a deeper understanding of supervision and standardized operations of listed companies. The Company also published appointment rules and memorandum of duties to all new Directors so as to ensure continuous compliance in their performance of duties. In addition, the Directors also participated in relevant training or studied reading materials according to their actual needs for performance of duties. These materials included information in respect of Communist Party construction, safe production and risk prevention, etc., which effectively facilitated the improvement of duty performance.

#### Directors' Training 董事培訓情況

#### Directors 董事

#### Executive Directors 執行董事

Gu Hai Ou *(Chairman)* 顧海鷗*(董事長)* Wang Yu Wei 王煜煒 Fang Jia Zhi <sup>(Note 1)</sup>房家志<sup>(註1)</sup> Feng Zhi Mei <sup>(Note 1)</sup>馮智梅<sup>(註1)</sup>

#### Non-executive Directors 非執行董事

Jin Tao 金濤 Ma Guan Yu 馬觀宇 Wu Qian <sup>(Note 1)</sup> 吳倩<sup>(註1)</sup> Guo Ya Qing <sup>(Note 1)</sup> 郭雅卿<sup>(註1)</sup>

#### Independent non-executive Directors 獨立非執行董事

Ting Leung Huel, Stephen 丁良輝 Chan Ching Har, Eliza 陳清霞 Zhan Yuan Jing 詹原競

*Note 1:* During the Reporting Period, Ms. Fang Jia Zhi resigned as an executive Director of the Company, Ms. Wu Qian resigned as a non-executive Director of the Company. Ms. Feng Zhi Mei was appointed as an executive Director of the Company, Ms. Guo Ya Qing was appointed as a non-executive Director of the Company with effect from 16 December 2021.

#### 董事長及總經理

董事長及總經理分別由顧海鷗先生及王煜煒先生擔任,為兩個明確劃分的不同職位。董事長負責董事會的運 作,而總經理負責本公司的日常業務管理。董事會制定並批准了《董事長與總經理各自職權範圍》,以書面列 明各自職權。

#### 董事持續專業發展

董事應參與持續專業發展,發展並更新其知識及技能,以確保其繼續在具備全面信息及切合所需的情況下對 董事會作出貢獻。本公司負責安排合適的培訓並提供相關經費,以及適切著重本公司董事的角色、職能及責 任。報告期內,所有董事均獲安排學習了有關董事持續責任、法律法規監管、反腐敗等方面的規定,加深了 對上市公司監管及規範運作的瞭解和掌握;本公司向新任董事發放了就任須知及責任備忘錄,以便於履職中 持續合規。此外,董事根據自身實際履職需要,還各自參加了相關培訓或閱讀資料,學習了有關黨建、安全 生產與風險防範等方面的資料,有效促進了履職水平的提高。

N PRESS					
	Legal/regulatory		Responsibilities		
Other	requirements	Anti-corruption	of directors		
其他	法律/監管規定	反腐敗	董事持續責任		
V		V			
~	V	· · · ·			
~	~	V			
V	V	V			
V	V	V			
~	V	V			
V	V	V	A A A A A A A A A A A A A A A A A A A		
V	~	V	V V		
V	~	~	V		
~	~	V	A pass		
V	~	~	(J) (20)(02)		

*註1*: 於報告期內,房家志女士辭任本公司執行董事、吳倩女士辭任本公司非執行董事;馮智梅女士獲委任為本公司執行董事、郭雅卿 女士獲委任為本公司非執行董事,自二零二一年十二月十六日起生效。

# FINANCIAL REPORTING

The management provides members of the Board with updated information on a monthly basis, setting out relevant accounts data and financial position of the Company. This is to ensure Directors have sufficient information and knowledge about the Company's affairs to effectively fulfill their responsibilities and obligations.

The Directors acknowledged their responsibility for preparation of financial statements which shall give a true and fair view of the Company's financial situation, business performance and cash flows for the year. In preparing the financial statements for the year, the Directors have:

- 1. approved the adoption of the International Financial Reporting Standards;
- 2. selected and applied appropriate accounting policies;
- 3. made reasonable judgments and estimates; and
- 4. prepared the financial statements on a going concern basis.

The Board recognises the importance of good corporate governance, transparency and its accountability to shareholders, and it has presented a balanced, clear and understandable assessment in the annual and interim reports and other financial disclosures of the Company as required under the Listing Rules, and reports submitted to regulators as well as information required to be disclosed pursuant to statutory requirements.



# 財務匯報

管理層每月向董事會成員提供更新資料,載列有關本公司的賬目資料、財務狀況等,確保董事對本公司事務 掌握足夠的資料和知識,以有效履行其職責和義務。

董事確認彼等編製財務報表之責任,財務報表須真實及公平地反映本公司於本年度之財務狀況、經營業績及 現金流量。編製本年度之財務報表時,董事已:

- 1. 批准採納國際財務報告準則;
- 2. 選定及貫徹應用適當之會計政策;
- 3. 作出合理之判斷及估計;及
- 4. 按持續基準編製財務報表。

董事會知悉良好企業管治、透明及向股東負責之重要性,董事會已就本公司年度及中期報告及根據上市規則 規定須予披露的其他財務資料、向監管者提交之報告以及根據法律規定須予披露之資料作出平衡、清晰及可 理解的評審。



### RISK MANAGEMENT AND INTERNAL CONTROL

The Board is responsible for evaluating and determining the nature and extent of the risks the Group is able to take in achieving its strategic goals, so as to ensure that the Group establishes and maintains reasonable and effective risk management and internal control systems, and oversees management in the design, implementation and monitoring of the risk management and internal control systems, and is also responsible for reviewing the effectiveness of the systems. Such systems are designed to manage rather than eliminate the risk of failure to achieve business objectives, and can only provide reasonable and not absolute assurance against material misstatement or loss. Meanwhile, the terms of reference of the Audit Committee cover its duties in respect of risk management, including supervision of relevant risk management system to ensure that the system conforms to the strategies and risk tolerance of the Group.

The Group has established its risk management and internal control system and issued relevant reports with reference to regulations and requirements including the Code of Corporate Governance, Corporate Risk Management Framework, Basic Rules for Enterprise Internal Control, the Guidelines for Corporate Internal Control Assessment, and the Supplementary Guidelines for Corporate Internal Control.

The Group has internal audit functions. A dedicated internal audit department independently reviews the operation of the Group on a regular basis, evaluates the effectiveness of internal monitoring system and risk management, and suggests solutions accordingly (if necessary). Meanwhile, legal department organizes comprehensive risk identification within the scope of the Group and summarise countermeasures, updates the Group's risk list on a semiannual basis, and propose suggestions accordingly to cope with the identified risks. Each of the legal department and the internal audit department explains the critical findings, internal audit process, results, risk identification and solutions to the Audit Committee with an independent report.

The Group adopts a three-level risk management and monitoring model, in order to identify, assess and manage material risks with the following procedures including formulation and implementation of strategy; risk identification, assessment and response; risk monitoring report and early warning; risk treatment; and supervision and evaluation of risk management. In case of material risk or serious internal monitoring omission, relevant units shall immediately report to the internal audit department and members of corporate management, who shall promptly hold a meeting to discuss treatment methods and finally approve the solutions for material risk or serious internal monitoring omission.

The Group has formulated a series of risk management and internal monitoring systems and relevant supporting operation guidelines. For instance, the Company has promulgated the Comprehensive Risk Management Provision, which institutionalized the operation of risk management system, and regulated and standardized the risk management. The Internal Audit System has been also in place to standardize internal audit work, improve internal control monitoring system, strengthen the mechanism for preventing risks in economic operations and foster the healthy and sustainable development of the Group. The Company enacted the Information Disclosure Management System to regulate the disclosure procedure of inside information and other types of information. With the aforesaid monitoring systems and guidelines, the Group has established a standard and effective risk management and internal monitoring systems so as to safeguard the assets of the Group and interests of shareholders.

# 風險管理及內部監控

董事會負責評估及釐定本集團達成策略目標時所能夠接受的風險性質及程度,確保本集團設立及維持合理及 有效的風險管理及內部監控系統,監督管理層對風險管理及內部監控系統的設計、實施及監察,並有責任檢 討該等制度的有效性。該等系統旨在管理(而非消除)未能達成業務目標的風險,而且只能就不會有重大的失 實陳述或損失作出合理而非絕對的保證。同時,審核委員會之職權範圍已涵蓋於風險管理方面的職責,包括 監察相關風險管理系統確保該系統符合本集團的戰略及風險承受能力。

本集團參照《企業管治常規守則》、《企業風險管理框架》、《企業內部控制基本規範》、《企業內部控制評價指 引》、《企業內部控制配套指引》等規定和要求,以搭建風險管理及內部監控系統及出具相關報告。

本集團具有內部審核功能,由專門的內部審計部門定期獨立檢討本集團之運營,評價本集團整體內部監控系 統及風險管理有效性,提出相應的處理方案(如需要):同時,法務部門在本集團範圍內組織展開全面的風險 識別以及應對措施的梳理,每半年更新本集團的風險清單,並提出相關建議,以應對所識別之風險。法務部 門和內部審計部門分別以獨立報告形式向審核委員會闡釋任何關鍵發現、內部審核過程及結果以及風險識別 及應對。

本集團設立風險管理三道防線及監控模式,通過以下程序用以辨認、評估及管理重大風險,包括:策略的制 定與實施;風險的識別、評估、應對;風險監控報告與預警;風險的處理;風險管理的監督與評價。當發現 有重大風險及嚴重的內部監控缺失時,各相關單位將立即向內部審計部門及本公司管理層匯報,管理層及時 組織召集會議研討解決辦法,最終批准重大風險及嚴重的內部監控缺失的解決方案。

本集團訂有一系列風險管理及內部監控制度及相關配套操作指引,例如,本公司已制定《全面風險管理規定》, 從制度層面規範了風險管理體系的運行,使風險管理工作規範化、常態化:《內部審計管理規定》,以規範內 部審計工作,完善內部控制監督系統,強化經濟運行風險防範機制,促進本集團健康、可持續發展:《信息披 露管理規定》,以規範發布包括內幕消息在內之各類信息之程序。借助上述監控制度及指引,本集團得以建 立規範、有效的風險管理及內部監控體系,保障本集團資產及股東利益。

### MAJOR RISKS AND RESPONSE MEASURES

In 2021, the material risks listed by the Group included policy risk and operational risk. For the identified material risks, the Group has taken proactive measures to cope with various risks.

For the contingent risks from the emergencies in relation to "Tong Ren Tang" brand, the Group established a good brand protection emergency mechanism, in which the legal department will cooperate with all relevant departments in monitoring and collecting information about the emergencies in relation to the "Tong Ren Tang" brand and set up countermeasures in a timely manner to effectively maintain the brand image.

For the increase in investment cost arising from safe production management and uncertainty risks due to potential safety hazards and safety accidents, the Group continued to strengthen safety training to enhance safety awareness of all employees, increased the frequency and intensity in elimination of potential hazards and supervision, ensured explicit division of labour and improved the effectiveness of potential hazards management; stepped up the input in fire safety and other areas, actively purchased liability insurance of safe production, so as to ensure both prevention and post-handling.

For the risks such as reduction in harvest of production materials, decline in quality of raw materials and market price fluctuations brought about by significant climate change or extreme disastrous weather, the Group has strengthened identification, assessment and supervision of impacts and risks of significant climate change on different businesses. Meanwhile, the Group pays close attention to the changes in market conditions and related industrial policies, and has built closer connection between procurement and production and sales, and maintained a reasonable inventory structure and appropriate strategic reserves to ensure maximum supply of required materials and avoid the risk of continual price increases brought by an imbalance between supply and demand.

In view of the impact of the pandemic on the production and operation, the Group strictly implemented the requirements for the pandemic prevention and control issued by the nation and local government, timely guided and made deployment according to the pandemic prevention and control situation, and ensured the safety and stability of production. Meanwhile, with the market demand and characteristics of the Group's products under the normalization of the pandemic prevention and control, the Group actively formulated sales policies and put efforts in reducing the operational risk caused by the pandemic.

The Board has reviewed the risk management and internal control system for the period from 1 January 2021 to 31 December 2021 at the Board meeting held on 18 March 2022. The special internal audit department and Audit Committee have reviewed the effectiveness of internal control systems of the Company and its subsidiaries covering financial, operational, compliance and risk management procedures.

In addition, the review of the Directors also took into account the adequacy of resources, staff qualification and experience, and training programs and the relevant budgets of the Group's accounting and financial reporting function. The Board is satisfied that the risk management and internal control system of the Group are working effectively, and adequately on an ongoing basis for the year ended 31 December 2021. The Group will continue to improve the internal control system and strengthen the risk management function when necessary, so as to continuously optimize the risk management and internal control system.

## 主要風險及應對措施

二零二一年,本集團所列示的主要風險包括政策風險及經營風險。針對已識別出的主要風險,本集團已採取 積極措施以應對各類風險。

針對有關「同仁堂」品牌的突發事件而給本集團帶來之不確定風險,本集團制定有品牌保護應急機制,由法務部門聯合各相關單位,及時監控、收集有關「同仁堂」品牌的突發事件,並制定應對措施,切實維護品牌形象。

針對安全生產管理投資成本增加及可能存在的安全隱患、安全事故而帶來的不確定性風險,本集團持續強化 安全培訓,提高全員安全意識;加大隱患排查、監察的頻次和力度,確實保障責任落實到人,分工明確,提 高隱患治理成效;加大消防安全等方面的投入力度,積極投保安全生產責任保險,實現事前預防和事後處理 相結合。

針對重大氣候變化或出現極端災害天氣可能出現的生產物料採收量減少、原材料質量下降、市場價格波動等 風險,本集團加強重大氣候變化對各項業務產生的影響及風險識別、評估及監管,同時,及時關註市場行情 及相關產業政策變化,強化採購與生產、銷售之間的緊密銜接,保持合理庫存結構和適當的戰略性儲備,最 大限度保障所需物料的供應,及避免其價格因供需矛盾失衡而持續上升的風險。

針對疫情給本集團生產經營等方面帶來的影響,本集團嚴格貫徹落實國家及地方發佈的各項疫情防控工作要 求,及時根據疫情防控形勢進行指導和部署,確保生產安全與穩定。同時,結合疫情防控常態化下的市場需 求以及本集團產品特點,積極制定銷售政策,努力降低疫情帶來的經營風險。

董事會於二零二二年三月十八日舉行的董事會會議上檢討了涵蓋二零二一年一月一日至二零二一年十二月 三十一日止期間之風險管理及內部監控系統事宜,透過專門的內部審計部門和審核委員會檢討本公司及其子 公司內部監控制度之效能,包括財務、營運、合規以及風險管理程序。

此外,董事之審閱亦會考慮本集團會計及財務匯報職能方面的資源、員工資歷及經驗是否足夠,以及培訓課 程及有關預算是否充足。董事會確信,於截至二零二一年十二月三十一日止年度,本集團風險管理及內部監 控系統是有效、足夠而且持續進行。本集團將持續於必要時改善其內部監控制度及強化風險管理功能,以不 斷完善風險管理及內部監控系統。

# AUDIT COMMITTEE

The Company has set up an Audit Committee with specific written terms of reference and duties pursuant to the relevant requirements of the Listing Rules and "A Guide For The Formation of An Audit Committee" compiled by the Hong Kong Institute of Certified Public Accountants. Its primary duties are to review and monitor the completeness and effectiveness of the Company's financial information, risk management and internal control system, and review the Company's annual and interim results and other related documents.

The Audit Committee comprises the independent non-executive Directors, being Mr. Ting Leung Huel, Stephen, Ms. Chan Ching Har, Eliza and Mr. Zhan Yuan Jing, of which Mr. Ting Leung Huel, Stephen, the Chairman of the committee, possesses appropriate professional qualification and financial experience, which is fully complied with the requirements under Rule 3.21 of the Listing Rules.

During the year of 2021, the Audit Committee convened two meetings. The first meeting was held on 23 March 2021 to review and discuss the operating results, financial position and major accounting policies contained in the audited financial statements of the Group for the year ended 31 December 2020 as well as matters in relation to risk management, legal compliance and internal audit, and to listen to the result of audit reported by the auditors. The Audit Committee concluded the meeting with agreement to the contents of the 2020 annual report. The second meeting was held on 16 August 2021 to review and discuss the operating results, financial position and major accounting policies contained in the unaudited financial statements of the Group for the six months ended 30 June 2021 as well as matters in relation to risk management, legal compliance and internal audit. The Audit Committee concluded the meeting with agreement to the contents of the 2021 as well as matters in relation to risk management, legal compliance and internal audit. The Audit Committee concluded the meeting with agreement to the contents of the 2021 as well as matters in relation to risk management, legal compliance and internal audit. The Audit Committee concluded the meeting with agreement to the contents of the 2021 interim report.

In addition, the Audit Committee reviewed the effectiveness of the Company's financial control, internal control and risk management; made recommendation to the Board on matters relating to the reappointment of the auditors; and held separate meetings with the auditors to discuss matters relating to its audit fees and other issues arising from the audit.

At the meeting held on 15 March 2022, the Audit Committee reviewed and discussed the operating results, financial position and major accounting policies contained in the audited financial statements of the Group for the year ended 31 December 2021, as well as matters in relation to risk management, legal compliance and internal audit, and reviewed the effectiveness of risk management and internal control systems as well as internal audit, and to listened to the results of audit reported by the auditors. The Audit Committee concurred in the contents of the 2021 annual result and annual report.

# 審核委員會

本公司已根據上市規則有關規定及香港會計師公會編撰之「成立審核委員會指引」成立審核委員會,並書面 列示其職權及職責。其主要職責為審閱並監察本公司之財務資料、風險管理及內部監控系統之完整性與有效 性;審閱本公司之年度及中期業績等文件。

審核委員會現由獨立非執行董事丁良輝先生、陳清霞女士及詹原競先生組成,其中委員會主席丁良輝先生具備合適的專業資格和財務經驗,符合上市規則第3.21條的要求。

於二零二一年內,審核委員會已舉行了兩次會議。於二零二一年三月二十三日舉行的第一次會議上,審核委員會審閱及討論本集團截至二零二零年十二月三十一日止年度之經審核財務報表的經營業績及財務狀況、主 要會計政策,及有關風險管理、合法合規和內部審計事項,並聽取審計師對本公司審計結果之意見。審核委員會同意二零二零年年報的內容。於二零二一年八月十六日舉行的第二次會議上,審核委員會審閱及討論本 集團截至二零二一年六月三十日止六個月之未經審核財務報表的經營業績及財務狀況、主要會計政策及有關 風險管理、合法合規和內部審計事項,審核委員會同意二零二一年中期報告的內容。

此外,審核委員會檢討了本公司的財務監控、內部監控及風險管理的有效性;就續聘核數師的相關事宜向董 事會提供建議;召開與核數師單獨之會議,討論與審核費用有關的事宜以及其他與審計工作相關的事宜。

於二零二二年三月十五日舉行的會議上,審核委員會審閱及討論了本集團截至二零二一年十二月三十一日止 年度之經審核財務報表的經營業績及財務狀況、主要會計政策,及有關風險管理、合法合規和內部審計事項, 同時,檢討了風險管理及內部監控系統以及內部審核功能的有效性,並聽取核數師對本公司審計結果之意見。 審核委員會同意二零二一年年度業績及年報的內容。

### **REMUNERATION COMMITTEE**

The Company has established the Remuneration Committee according to the relevant provisions of the Listing Rules with specific written terms of reference and duties. Its primary duties are to make proposals to the Board with respect to the overall remuneration policy and framework for Directors, Supervisors and senior management of the Company and the establishment of formal and transparent procedures for formulating the remuneration policy.

With effect from 18 August 2021, Ms. Chan Ching Har, Eliza, an independent non-executive director, has been appointed as a member of the Remuneration Committee of the Company, and Mr. Gu Hai Ou, an executive director, is no longer a member of the Remuneration Committee.

The Remuneration Committee is chaired by Mr. Zhan Yuan Jing, an independent non-executive Director and the members comprise two independent non-executive Directors, Mr. Ting Leung Huel, Stephen and Ms. Chan Ching Har, Eliza, which is in compliance with the requirement of the Listing Rules that independent non-executive directors shall form the majority of the Remuneration Committee.

According to Rule E1.2 of the Code, the Remuneration Committee of the Company makes proposals to the Board with respect to the remuneration packages for individual executive Directors and senior management, including non-monetary benefits, pension rights and compensation (including the compensation for the loss or termination of office or appointment). The exact amount shall be determined by the general meeting.

During the year of 2021, three meetings were held by the Remuneration Committee. At the meeting held on 23 March 2021, the Remuneration Committee reviewed and discussed the matters including the Directors', Supervisors' and senior management's emoluments for the year ended 31 December 2020, and the Directors' and Supervisors' relevant service contracts. At the meeting held on 21 April 2021, the Remuneration Committee discussed the new session of the Directors' and Supervisors' emoluments and related services contracts, and made recommendations to the Board. At the meeting held on 18 October 2021, the Remuneration Committee discussed matters including the remuneration and related services contracts of newly appointed Directors, and made recommendations to the Board.

# 薪酬委員會

本公司已根據上市規則有關規定成立薪酬委員會,並書面列明其職權及職責。其主要職責是就本公司董事、 監事及高級管理人員的整體薪酬政策及架構,以及就制訂該等薪酬政策而設立正規而具透明度的程序,向董 事會提出建議。

自二零二一年八月十八日起,獨立非執行董事陳清霞女士獲委任為本公司薪酬委員會成員,執行董事顧海鷗 先生不再擔任薪酬委員會成員。

薪酬委員會由獨立非執行董事詹原競先生任主席,成員包括兩名獨立非執行董事丁良輝先生及陳清霞女士, 符合上市規則規定薪酬委員會中獨立非執行董事佔大多數的要求。

根據企業管治守則第E1.2條之規定,本公司由薪酬委員會向董事會建議個別執行董事及高級管理人員的薪酬 待遇,包括非金錢利益、退休金權利及賠償金額(包括喪失或終止職務或委任的賠償),具體數額由股東大會 確定。

於二零二一年內,薪酬委員會舉行了三次會議。於二零二一年三月二十三日舉行的會議上,薪酬委員會審閱 及討論本公司截至二零二零年十二月三十一日止年度之董事、監事及高級管理人員薪酬狀況,審閱及討論本 公司董事及監事的相關服務合約等事宜。於二零二一年四月二十一日舉行的會議上,討論本公司新一屆董事 及監事之薪酬及相關服務合約等事宜,並向董事會提出建議。於二零二一年十月十八日舉行的會議上,薪酬 委員會討論本公司新任董事之薪酬,及相關服務合約等事宜,並向董事會提出建議。

# NOMINATION COMMITTEE

The Company has established the Nomination Committee with specific written terms of reference and duties according to the relevant provisions of the Listing Rules. Its primary duties include (among others):

- i. reviewing the framework, size and composition including skills and professional knowledge of the Board on a regular basis and making proposals to the Board in respect of any proposed change;
- ii. reviewing the Board diversity policy regularly, including but not limited to gender, age, cultural and educational background as well as professional experience, and reviewing any measurable objectives that it has set for implementing the Board diversity policy and progress on achieving those objectives; and
- iii. identifying individuals suitably qualified to become Board members and selecting or making recommendations to the Board on the selection of individuals nominated for directorships.

The Nomination Committee is chaired by Mr. Gu Hai Ou, the executive Director and the Chairman of the Board and the members comprise two independent non-executive Directors, namely Ms. Chan Ching Har, Eliza and Mr. Zhan Yuan Jing, which is in compliance with the requirement of the Listing Rules that independent non-executive directors should form the majority of the Nomination Committee.



# Corporate Governance Report (Continued) 企業管治報告(續)

# 提名委員會

本公司已根據上市規則有關規定成立提名委員會,並書面列明其職權及職責。其主要負責(其中包括):

- i. 定期檢討董事會結構、規模及組成(包括技能及專業知識),並就任何變動建議向董事會提出推薦意見;
- ii. 定期檢討董事會多元化,包括(但不限於)性別、年齡、文化及教育背景及專業經驗,檢討為執行董事會 多元化政策而定的任何可計量目標及達目標進度;及
- iii. 物色具備合適資格擔任董事會成員之個別人士,並挑選或就挑選提名董事之個別人士向董事會提出推薦 意見。

提名委員會現由執行董事及董事長顧海鷗先生任主席,成員包括兩名獨立非執行董事陳清霞女士及詹原競先 生,符合上市規則規定提名委員會中獨立非執行董事佔大多數的要求。



# Corporate Governance Report (Continued) 企業管治報告(續)

Factors set out in Rule 3.13 of the Listing Rules shall be considered by the Nomination Committee while assessing the independence of the independent non-executive Directors.

During the year of 2021, three meetings were held by the Nomination Committee. At the meeting held on 26 March 2021, the Nomination Committee reviewed and discussed the structure, size and composition of the Board. At the meeting held on 21 April 2021, the Nomination Committee nominated candidates for the Eighth Session of the Board to the Board and proposed the reelection of Mr. Gu Hai Ou, Mr. Wang Yu Wei and Ms. Fang Jia Zhi as executive Directors of the Company, election of Mr. Jin Tao, Mr. Ma Guan Yu and Ms. Wu Qian as non-executive Directors of the Company, re-election of Mr. Ting Leung Huel, Stephen, Ms. Chan Ching Har, Eliza and Mr. Zhan Yuan Jing as independent non-executive Directors of the Company. At the meeting held on 18 October 2021, the Nomination Committee proposed elections of Ms. Feng Zhi Mei as executive Directors of the Company, Ms. Guo Ya Qing as non-executive Directors of the Company.

The Nomination Committee recommends candidates for nomination to the Board, which approves the final choice of candidates, and the Board submits to the general meeting of shareholders for approval. The Board has adopted written policy for the nomination of new directors. In evaluating and selecting candidates for directorship, the criteria to be taken into account when considering the suitability of a candidate shall be his or her ability to devote sufficient time and attention to the affairs of the Company and contribute to the diversity of the Board, and whether he or she can facilitate the Board to effectively fulfill its responsibilities.

In addition, the Nomination Committee assessed the independence of the independent non-executive Directors; and reviewed the adequacy of time devoted by Directors in performing their duties.

The Nomination Committee also attaches importance to the diversity of Board composition, which is believed to be beneficial for the Board as well as the Company. The Company established a policy in respect of the diversity of the Board Composition. In reviewing and evaluating the Board composition and making recommendations to the Board on appointment of new Directors, the Nomination Committee shall take account of the benefits of diversity in various aspects as well as the factors including integrity of relevant persons, their accomplishments and the time they can devote to the Company, in order to maintain an appropriate scope and the balance between expertise, skills, experience and background of the Board members. The Nomination Committee will make discussion to agree upon all the measurable targets to realize the diversity of Board composition each year, including but not limited to genders, ages, culture and educational backgrounds and professional experiences, and propose relevant targets to the Board for adoption.

### STRATEGY AND PLANNING COMMITTEE

The Company has set up a Strategy and Planning Committee, with specific written terms of reference and duties. Its primary duties are to conduct research and evaluation on the performance of the strategic planning of the Group's mid-and-long-term development, investment and financing plans, comprehensive budget management, brand protection, legal construction and product safety, and to make recommendations to the Board.

The Strategy and Planning Committee is chaired by Mr. Gu Hai Ou, the executive Director and the Chairman of the Board, and the members comprise one executive Director, namely Mr. Wang Yu Wei, and three independent non-executive Directors, namely Mr. Ting Leung Huel, Stephen, Ms. Chan Ching Har, Eliza and Mr. Zhan Yuan Jing.

During the year of 2021, three meetings were held by the Strategy and Planning Committee. At the meetings held on 26 March 2021, 18 August 2021 and 16 December 2021, the Strategy and Planning Committee reviewed and discussed matters on strategy and planning, legal system, brand protection and other special matters of the Group for annual and semi-annual work plan and reports, respectively.

提名委員會在評估獨立非執行董事的獨立性時,會考慮上市規則第3.13條所載因素。

於二零二一年內,提名委員會舉行了三次會議。於二零二一年三月二十六日舉行的會議上,提名委員會審閲及討論本公司董事會的架構、人數及組成等事宜。於二零二一年四月二十一日舉行的會議上,提名委員會向董事會提名第八屆董事會候選人,建議重選顧海鷗先生、王煜煒先生及房家志女士出任本公司執行董事候選人,選舉金濤先生、馬觀宇先生及吳倩女士出任本公司非執行董事候選人,重選丁良輝先生、陳清霞女士及詹原競先生出任本公司獨立非執行董事候選人。於二零二一年十月十八日舉行的會議上,提名委員會建議選舉馮智梅女士出任本公司第八屆董事會執行董事候選人,建議選舉郭雅卿女士出任本公司第八屆董事會非執行董事候選人。

提名委員會向董事會推薦提名候選人,由董事會通過最終人選,並由董事會提交股東大會批准。董事會已採 納提名新董事的書面政策。於評估及篩選董事候選人時,用於考慮候選人是否合適的標準,應視乎其能否投 入足夠時間專註於本公司事務及對董事會成員多元化作出貢獻,以及使董事會能有效履行其職責等。

此外,提名委員會評估了本公司獨立非執行董事的獨立性;以及檢討董事履職時間是否充足。

提名委員會亦重視董事結構多元化,並相信多元化組成對董事會及本公司十分有利。本公司訂有董事會成員 多元化政策。提名委員會在審閱及評估董事會組成,並就委任本公司新董事向董事會作出推薦建議時,會考 慮於各方面多元化的裨益,及有關人士的誠信、成就以及其可投入的時間等條件,以維持適當範圍及平衡董 事會成員的才能、技能、經驗及背景。提名委員會每年作出討論及協定為達致董事會成員多元化的所有可計 量目標,包括(但不限於)性別、年齡、文化及教育背景及專業經驗,並向董事會建議有關目標以供採納。

#### 戰略與規劃委員會

本公司已成立戰略與規劃委員會,並書面列明其職權及職責。其主要職責是對本集團中、長期發展戰略規劃、 投融資計劃、全面預算管理、品牌保護、法治建設、產品安全等領域的表現進行研究、評估並向董事會提出 建議。

戰略與規劃委員會由執行董事及董事長顧海鷗先生任主席,成員包括一名執行董事王煜煒先生和三名獨立非 執行董事丁良輝先生、陳清霞女士及詹原競先生。

二零二一年內,戰略與規劃委員共召開三次會議。於二零二一年三月二十六日、二零二一年八月十八日及二 零二一年十二月十六日舉行的會議上,戰略與規劃委員會審閱及討論本集團戰略與規劃、法治建設、品牌保 護等專題的年度/半年度工作計劃及報告。

# COMPLIANCE WITH THE CODE

For the year ended 31 December 2021, the Company had always strictly complied with the code provisions contained in the Code.

During the year of 2021, the Board reviewed the Company's compliance with the Code and other related rules, formulated and revised the rules in respect of the corporate governance, and approved the Company's annual corporate governance report and its publication on the websites of the Hong Kong Stock Exchange and the Company.

### DIRECTORS' AND SUPERVISORS' DEALINGS IN SECURITIES

The Company has adopted a Code of Conduct formulated on the basis of the Model Code regarding securities transactions by the Directors and Supervisors on terms no less exacting than the required standards contained in the Model Code. Having made specific enquiry to all the Directors and Supervisors, all of them confirmed that they had strictly complied with the required standards set out in the Model Code and the Code of Conduct of the Company in the year ended 31 December 2021.

# INDEPENDENT AUDITOR'S REMUNERATION

PricewaterhouseCoopers and PricewaterhouseCoopers Zhong Tian LLP were the overseas auditor and domestic auditor of the Company respectively for the year ended 31 December 2021. Other than annual auditing services, they also provided non-audit services for the other members of the Group.

The independent auditors' remuneration in respect of its audit and non-audit services for the year ended 31 December 2021 is set out as follows:

#### Serviced rendered to the Group 為本集團所提供服務

Audit services 核數服務 Non-audit services 非核數服務

Total 總計

Non-audit services mainly include tax consultancy services.

# JOINT COMPANY SECRETARY

Due to the adjustment in work arrangement, Ms. Zhang Jing Yan resigned as the company secretary of the Company with effect from 1 November 2021. At the same day, Ms. Jia Ze Tao was appointed as a joint company secretary along with Ms. So Shuk Yi, Betty, who is the vice president of SWCS Corporate Service Group (Hong Kong) Limited (an external company which provides related service for the Company). For detailed information of changing the company secretary, please refer to the announcement dated on 1 November 2021.

During the reporting period, Ms. Jia Ze Tao and Ms. So Shuk Yi, Betty attended no less than 15 hours of related professional training to meet the requirement of the Rule 3.29 of the Listing Rules. Meanwhile, Ms. Jia Ze Tao and Ms. So Shuk Yi, Betty were also actively learning and updating the related professional knowledges of the Listing Rules and corporate governance, to constantly improve the special skills being the company secretary. The main contact person for the Company is Ms. Jia Ze Tao.

Corporate Governance Report (Continued) 企業管治報告(續)

# 遵守企業管治守則

截至二零二一年十二月三十一日止年度,本公司一直嚴格遵守企業管治守則之守則條文。

於二零二一年度,董事會根據企業管治守則的規定檢討本公司遵守企業管治守則及其他相關規則的情況;制 定及修訂了有關企業管治規定;批准本公司年度企業管治報告並同意在香港聯交所和本公司網站披露。

#### 董事及監事的證券交易

本公司已就董事及監事進行的證券交易,採納了一套根據標準守則而制定的操守守則。本公司現時採納的守 則所載條款不低於標準守則的規定。經對全體董事及監事做出詳盡查詢後,彼等確認於截至二零二一年十二 月三十一日止年度期間均嚴格遵守標準守則及本公司操守守則的規定。

# 獨立核數師酬金

羅兵咸永道會計師事務所及普華永道中天會計師事務所(特殊普通合夥)分別為本公司截至二零二一年十二月 三十一日止年度之境外核數師和境內核數師。除年度核數外,其亦為本集團內其他公司提供非核數服務。

截至二零二一年十二月三十一日止年度之獨立核數師核數及非核數酬金載列如下:

	<b>Amount 金額</b> RMB'000人民幣千元
	6,584 356
VI 983	 6,940

非核數服務主要為税務諮詢服務費。

#### 聯席公司秘書

因工作調整,張京彦女士於二零二一年十一月一日起辭任本公司公司秘書,同日,賈澤濤女士及方圓企業服務集團(香港)有限公司(本公司外聘服務機構)之副總監蘇淑儀女士獲委任為本公司聯席公司秘書。有關本次 公司秘書變更的詳情,請參閱本公司於二零二一月十一月一日發佈的公告。

於報告期內,賈澤濤女士及蘇淑儀女士均已遵守上市規則第3.29條之要求參加不少於15小時的相關專業培訓。 同時,賈澤濤女士及蘇淑儀女士亦積極參與學習及更新上市規則和企業管治的相關專業知識,以不斷提高其 擔任公司秘書的專業技能,本公司的主要聯絡人為賈澤濤女士。

# SHAREHOLDERS COMMUNICATION POLICY

The Group is committed to enhancing long-term shareholder value through regular communication with its shareholders, both individual and institutional. To this end, the Group strives to ensure that all shareholders have ready and timely access to all publicly available information of the Group. The Shareholders Communication Policy sets out the framework the Company has put in place to promote effective communication with shareholders so as to enable them to engage actively with the Company and exercise their rights as shareholders in an informed manner.

### SHAREHOLDER'S RIGHTS AND INVESTOR RELATIONS

The Board and senior management recognise that they represent the interests of all shareholders and that they need to enhance the value of the Company in full force. The major rights enjoyed by shareholders and how to enforce them are highlighted in the chapters of "Shareholders' Rights and Obligations" and "Shareholders' General Meetings" of the Articles of Association.

The Company attaches great importance to the communication with the shareholders and investors. The Company uses a number of channels to account for the performance and operations of the Company to shareholders, particularly our periodical reports such as annual and interim reports. In addition to delivering circulars, announcements and financial reports to our shareholders, the Company also publishes its corporate information on its website (http://www.tongrentangkj.com) by electronic means. The general meeting provides a good opportunity for the communication between the Board and Company's shareholders. The Company regards the general meeting as an important event and all Directors, Supervisors, senior management and the Chairmen of the Audit Committee, the Remuneration Committee and the Nomination Committee should make efforts to attend and answer questions raised by the shareholders. The Company made great efforts to hold conferences and/or conference calls, as well as to arrange field trips for investors.

The Company encourages the shareholders to involve in the Company's affairs and to discuss the business and prospects of the Company directly at the AGMs or extraordinary general meetings.

Pursuant to the Articles of Association, two or more shareholders together holding 10% or more of voting shares at extraordinary general meeting can sign and submit one or more written requests in the same format and content to the Board to request the convening of an extraordinary general meeting, with the issues to be discussed clearly stated. The Board shall convene an extraordinary general meeting as soon as possible upon receiving such written request(s). If the Board fails to issue a convening notice within 30 days after the receipt of such written request(s), the shareholders making the request may convene an extraordinary general meeting shall be consistent with that for convening shareholder meetings by the Board to the greatest extent possible.

At the general meeting convened by the Company, shareholders holding, individually or in aggregate, 3% or more of the total voting shares shall have the right to make new proposals to the Company in writing. The Company shall incorporate the issues raised in the proposal that fall within the terms of reference of the general meeting into the meeting agenda.

Enquiries may be made to the Board either by contacting the Company Secretary through office and mailing address (No. 20 Nansanhuan Zhonglu, Fengtai District, Beijing, the PRC) or by directly raising questions at the AGMs or extraordinary general meetings.

# 股東通訊政策

本集團致力透過與個別及機構股東定期溝通以提高股東之長遠價值。為此,本集團力求確保所有股東可隨時 並及時取得本集團所有公開提供之資訊。股東通訊政策載列本公司現有之框架以促進與股東之間的有效溝通, 從而讓股東積極與本公司溝通並以知情方式行使其股東權利。

# 股東權利及投資者關係

董事會和高級管理人員知悉其代表全體股東的利益及需竭盡所能提升公司價值。公司章程中「股東的權利和 義務」、「股東大會」兩章重點説明了股東所享有的主要權利以及權利實現的方式。

本公司十分重視與股東和投資者的溝通,本公司透過多個渠道向股東交代公司的表現和運營情況,特別是年報、中期報告等定期報告。除向股東派發通函、通告及財務報告外,本公司亦透過公司網站 (http://www.tongrentangkj.com),以電子方式發佈公司資料。股東大會亦為董事會和股東溝通良機,本公司視 其為一項重要活動,所有董事、監事、高級管理人員以及審核委員會、薪酬委員會、提名委員會主席均盡量 出席,並回答股東的提問。本公司盡可能與投資者會面及/或舉行電話會議,並為投資者安排實地參觀。

本公司鼓勵股東參與本公司的事務,在股東週年大會或股東特別大會上直接討論本公司的業務和前景。

根據公司章程的規定,合計持有在擬舉行的股東特別大會上有表決權的股份百分之十以上(含百分之十)的兩 個或者兩個以上的股東,可以簽署一份或者數份同樣格式內容的書面要求,提請董事會召集股東特別大會, 並闡明會議的議題,董事會在收到前述書面要求後應當盡快召集股東特別大會。如果董事會在收到前述書面 要求後三十日內沒有發出召集會議的通知,提出該要求的股東可以在董事會收到該要求後四個月內自行召集 會議,召集的程序應當盡可能與董事會召集股東會議的程序相同。

本公司召開股東大會,單獨或合計持有本公司有表決權的股份總數百分之三以上(含百分之三)的股東,有權以書面形式向公司提出新的議案,本公司應當將提案中屬於股東大會職責範圍內的事項,列入該次會議的議程。

如欲向董事會作出相關查詢,可透過本公司辦公及通訊地址(中國北京市豐台區南三環中路20號)聯絡公司秘書,或於股東週年大會或股東特別大會上直接提問。

# Corporate Governance Report (Continued) 企業管治報告(續)

#### **Dividend Distribution Policy**

The Company has formulated a dividend distribution policy, which aims at providing sustainable and stable dividends to the shareholders of the Company, and sets out the principles and guidelines for the Board of the Company in determining dividends.

The Company may distribute semiannual or annual dividends to shareholders in such form as the Board deemed appropriate (e.g, cash or stocks), and shall maintain the continuity and stability of the dividend distribution policy. At the same time, the following factors of the Company should be taken into account:

- a) operations and profits;
- b) actual and expected financial position;
- c) cash flow;
- d) capital expenditure;
- e) future development needs;
- f) any other conditions or factors that the Board may consider relevant.

Sticking to the principle of sustainable returns to the shareholders, the Company has been distributing cash dividends each year since its listing. As at 31 December 2021, the Company has distributed cash dividends totaling over RMB2.6 billion.

# ARTICLES OF ASSOCIATION

During the Reporting Period, no amendment was made to the Articles of Association.

#### 股息分配政策

本公司制定股息分配政策,旨在向本公司股東提供持續、穩定的股息,並載列本公司董事會釐定股息時的原則和指引。

本公司可採取董事會認為合適的方式(如,現金、股票)向股東分配半年度或年度股息,並應當保持股息分配 政策的連續性及穩定性。同時應兼顧本公司如下因素:

- a) 營運及利潤;
- b) 實際及預期財務狀況;
- c) 現金流量;
- d) 資本開支;
- e) 未來發展需求;
- f) 董事會可能認為有關的任何其他條件或因素。

自上市以來,本著持續回報股東的原則,本公司每年均派發現金股息,截至二零二一年十二月三十一日止, 本公司累計已派發現金股息超過人民幣26億元。

# 公司章程

報告期內,公司章程概無變更。

### **EXECUTIVE DIRECTORS**

**Mr. Gu Hai Ou**, aged 56, is a licensed pharmacist and a researcher with a master's degree in medical science. He was formerly the director of the Company, the vice general manager, the chief engineer, the chairman and director of the Board of Tong Ren Tang Ltd.. Mr. Gu Hai Ou is currently the vice general manager and member of Standing Committee of Party Committee of Tong Ren Tang Holdings, and the vice president of the China Association of Traditional Chinese Medicine. Mr. Gu was appointed as a Director at the 2018 AGM of the Company.

**Mr. Wang Yu Wei**, aged 55, is a senior engineer with a postgraduate qualification. He formerly served as the deputy officer of the new technology development center and the deputy factory manager of Factory 2 of Beijing Tong Ren Tang Pharma, the assistant to the general manager and the deputy general manager of the Company. He is currently the general manager of the Company, the director of Tong Ren Tang Technologies Tangshan, Tong Ren Tang Tangshan Healthcare and Chinese Medicine Group. He is also a member of the 14th, 15th and 16th NPC of Fengtai District, Beijing. Mr. Wang was appointed as a Director at the 2008 AGM of the Company.

**Ms. Feng Zhi Mei**, aged 51, holds a postgraduate degree and is a senior accountant. She served as the deputy director and the director of the finance department, the deputy chief accountant, a director, and the chief accountant at Tong Ren Tang Ltd., and the deputy general manager of Beijing Tong Ren Tang Medical Caring Industry Investment Group Co., Ltd.. She currently serves as the deputy general manager of the Company, the director of Tong Ren Tang Yanbian, Tong Ren Tang Hebei, Tong Ren Tang Technologies Tangshan and Tong Ren Tang Liaoning. Ms. Feng was appointed as a Director at the EGM of the Company held on 16 December 2021.

### NON-EXECUTIVE DIRECTORS

**Mr. Jin Tao**, aged 53, holds a postgraduate degree. Mr. Jin successively served as the deputy director of the Administrative Office of the General Office of the People's Government of Beijing Municipality, the chief of the Confidentiality Department and the chief of the Conference Department. Mr. Jin currently serves as the general manager assistant of Tong Ren Tang Holdings. Mr. Jin was appointed as a Director at the 2019 AGM of the Company.

**Mr. Ma Guan Yu**, aged 40, holds a postgraduate degree and is a second-level legal adviser to state-owned enterprises. Mr. Ma successively served as chairman assistant of Beijing Bohuai Real Estate Development Co., Ltd. and Beijing Boyu Construction Engineering Co., Ltd., corporate legal consultant of Beijing Uni.-Construction Group Co., Ltd., general manager assistant and general counsel of Beijing Uni.-Construction Sixth Development Construction Co., Ltd., general manager assistant and general counsel of Beijing Uni.-Construction Real Estate Co., Ltd. Mr. Ma currently serves as the deputy director of the Legal Affairs Department (Brand Risk Control Department) of Tong Ren Tang Holdings. Mr. Ma was appointed as a Director at the 2019 AGM of the Company.

**Ms. Guo Ya Qing**, aged 43, holds a bachelor degree and is an auditor. She served as the deputy director and the deputy director (in charge) of the audit department at Tong Ren Tang Holdings. She currently acts as a member of the commission for discipline inspection, the deputy director of the Party Committee inspection office (the audit office) of Tong Ren Tang Holdings, the supervisor of Beijing Tong Ren Tang Biological Product Development Co., Ltd, and the chief supervisor of Beijing Tong Ren Tang Health Medicine Co., Ltd., Ms. Guo was appointed as a Director at the EGM of the Company held on 16 December 2021.

### 執行董事

**顧海鷗先生**,56歲,醫學碩士,執業藥師,研究員。曾任本公司董事,同仁堂股份副總經理、總工程師、董 事長、董事。現任集團公司副總經理、黨委常委,中國中藥協會副會長。顧先生於二零一八年度股東週年大 會上獲委任為董事。

**王煜煒先生**,55歲,研究生學歷,高級工程師。曾任北京同仁堂製藥二廠新技術開發中心副主任、副廠長, 本公司總經理助理、副總經理。現任本公司總經理、同仁堂科技唐山、同仁堂唐山保健品及國藥集團董事。 彼亦為北京市豐台區第十四屆、十五屆及十六屆人大代表。王先生於本公司二零零八年度股東週年大會上獲 委任為董事。

馮智梅女士,51歲,研究生學歷,高級會計師。曾任同仁堂股份財務部副部長、部長、副總會計師、董事、 總會計師,北京同仁堂醫養產業投資集團有限公司副總經理。現任本公司副總經理,同仁堂延邊、同仁堂河 北、同仁堂科技唐山及同仁堂遼寧董事。馮女士於本公司二零二一年十二月十六日舉行之股東特別大會上獲 委任為董事。

#### 非執行董事

**金濤先生**,53歲,研究生學歷。歷任北京市人民政府辦公廳行政辦公室副主任、機要保密處處長、會議處處 長。現任集團公司總經理助理。金先生於本公司二零一九年度股東週年大會上獲委任為董事。

馬觀宇先生,40歲,研究生學歷,國有企業二級法律顧問。曾任北京博懷房地產開發有限公司和北京博宇建築工程有限公司董事長助理、北京住總集團有限公司企業法律顧問、北京住總第六開發建設有限公司總經理助理、總法律顧問、北京住總置地有限公司和北京住總置業有限公司總法律顧問。現任集團公司法律事務部 (品牌風控部)副部長。馬先生於本公司二零一九年度股東週年大會上獲委任為董事。

**郭雅卿女士**,43歲,本科學歷,審計師。曾任集團公司審計部副部長、副部長(主持工作)。現任集團公司紀 委委員、黨委巡察辦公室(審計辦公室)副主任,北京同仁堂生物製品開發有限公司監事,北京同仁堂健康藥 業股份有限公司監事長。郭女士於本公司二零二一年十二月十六日舉行之股東特別大會上獲委任為董事。

# INDEPENDENT NON-EXECUTIVE DIRECTORS

**Mr. Ting Leung Huel, Stephen**, aged 68, MH, FCCA, FCPA (Practising), ACA, CTA (HK), FHKIoD. He is a non-executive director of Chow Sang Sang Holdings International Limited and an independent non-executive director of other six listed companies namely Tongda Group Holdings Limited, New Silkroad Culturaltainment Limited, Computer and Technologies Holdings Limited, Texhong Textile Group Limited, Dongyue Group Limited and China SCE Group Holdings Limited, respectively. Mr. Ting is an accountant in public practice and a partner of Messrs. Ting Ho Kwan & Chan, Certified Public Accountants (Practising). Mr. Ting has been appointed as an independent non-executive Director since 11 October 2000.

**Ms. Chan Ching Har, Eliza**, aged 65, SBS, JP, LL.D. (Hon), is qualified as Barrister & Solicitor of British Columbia Supreme Court, Canada, Solicitor of the Supreme Court of England and Wales and Solicitor of the High Court of Hong Kong.

Ms. Chan is a member of the National Committee of the Chinese People's Political Consultative Conference ("CPPCC"), a standing member of the CPPCC Tianjin Committee, Foreign Economic Affairs Legal Counsel to the Tianjin Municipal People's Government, an arbitrator of China International Economic and Trade and Arbitration Commission (CIETAC), and an Attesting Officer appointed by Ministry of Justice of the PRC.

Ms. Chan previously served as a member of the Selection Committee for the selection of the First Chief Executive of Hong Kong SAR, and member of the Election Committee for the selections of the Chief Executive of Hong Kong SAR and the Hong Kong SAR delegates to the National People's Congress. She was Chairman of Hong Kong CPPCC (Provincial) Members Association and now serves as Permanent Honorary Chairman.

She is Vice-president of Hong Kong Friendship Association and Honorary President of Hong Kong China Chamber of Commerce. She also served at a number of Hong Kong Government appointed positions, notably as a member of the Hong Kong Hospital Authority, member of Hong Kong Public Service Commission, member of the Hong Kong Board of Education, member of Hong Kong Examinations and Assessment Authority, Chairman of Kowloon Hospital, Chairman of Hong Kong Eye Hospital, Chairman of Tseung Kwan O Hospital, Hospital Governing Committee member of Queen Elizabeth Hospital, member of the Medical Council of Hong Kong, Chairman of Pensions Appeal Panel, member of Administration Appeals Board, adjudicator of Hong Kong Immigration Tribunal, member of Disciplinary Panel of Institute of Accountants, Council member of The University of Science & Technology and Board member of Hong Kong Science and Technology Park Corporation.

She is Senior Consultant and Founding Partner of Yang Chan & Jamison LLP as well as Senior Advisor of Deloitte Touche Tohmatsu. She is an independent non-executive Director of Bank of Communications (HK) Limited. Ms. Chan was appointed as a Director at the 2017 AGM of the Company.

**Mr. Zhan Yuan Jing**, aged 78, is a senior engineer. Mr. Zhan previously served as the chairman, general manager, deputy Party Committee of Tianjin Zhongxin Pharmaceutical Group Co., Ltd., vice president of China Association of Traditional Chinese Medicine, vice president of Tianjin Medical Association, vice president of Tianjin Association of Traditional Chinese Medicine; and a visiting professor of Tianjin University. From June 2009 to May 2015, Mr. Zhan served as an independent director of Tong Ren Tang Ltd.. Mr. Zhan was appointed as a Director at the 2017 AGM of the Company.

### 獨立非執行董事

**丁良輝先生**,68歲,MH,FCCA,FCPA (Practising),ACA,CTA (HK),FHKIoD。現任周生生集團國際有限公司之非執行 董事,以及其他六間上市公司之獨立非執行董事,分別為通達集團控股有限公司、新絲路文旅有限公司、科 聯系統集團有限公司、天虹紡織集團有限公司、東岳集團有限公司及中駿集團控股有限公司。丁先生為執業 會計師,彼為丁何關陳會計師行合夥人。彼自二零零零年十月十一日獲委任為獨立非執行董事。

**陳清霞女士**,65歲,銀紫荊星章、太平紳士、榮譽法學博士,持有加拿大英屬哥倫比亞高等法院大律師及律師資格、英國及威爾士高等法院律師以及香港高等法院律師資格。

陳女士是中國人民政治協商會議全國委員會委員、天津市人民政治協商會議常務委員、天津市人民政府對外 經濟事務法律顧問、中國國際經濟貿易仲裁委員會仲裁員及中國司法部委託公證人。

陳女士曾任香港特別行政區第一屆政府推選委員會委員、香港特別行政區行政長官選舉委員會委員及全國人 民代表大會香港特別行政區代表選舉會議委員。她曾擔任港區省級政協委員聯誼會主席,現為該會永遠榮譽 主席。她為香港友好協進會副會長及香港中國商會名譽主席。

多年來,她擔任香港特區政府委任的各項公職,主要包括:香港醫院管理局董事、香港教育委員會成員、香 港考試評核局董事、香港公務員敘用委員會委員、香港九龍醫院主席、香港眼科醫院主席、香港將軍澳醫院 主席、伊利沙伯醫院管治委員會成員、香港醫務委員會委員、退休金上訴委員會主席、香港行政上訴委員會 委員、香港入境事務審裁庭審裁員、香港會計師公會紀律委員會委員、香港科技大學校董、香港科技園公司 董事。

她現任勤信律師事務所有限法律責任合夥高級顧問(始創合夥人),以及德勤中國資深顧問,亦為交通銀行(香港)有限公司獨立董事。陳女士於本公司二零一七年度股東週年大會上獲委任為董事。

**詹原競先生**,78歲,正高級工程師。曾任天津中新藥業集團股份有限公司董事長、總經理、黨委副書記,中國中藥協會副會長、天津市醫藥協會副會長、天津市中醫藥協會副會長、天津大學客座教授。二零零九年六月至二零一五年五月,曾任同仁堂股份獨立董事。詹先生於本公司二零一七年度股東週年大會上獲委任為董事。

## **SUPERVISORS**

**Ms. Su Li**, aged 41, chief supervisor, is an accountant with a bachelor's degree. Ms. Su previously served as the finance supervisor and the deputy head of financial management department of Tong Ren Tang Holdings. Ms. Su currently serves as the supervisor of Beijing Tong Ren Tang Pharmaceutical Co., Ltd.. Ms. Su was appointed as a Supervisor at the 2017 AGM of the Company.

**Mr. Wu Yi Gang**, aged 63, holding a bachelor degree of law, was admitted as a solicitor in 1984 and started practice in the same year. Mr. Wu founded Wu Luan Zhao Yan Law Firm in Beijing in 1994 and has been the managing partner of the firm since then. He served as one of the arbitrators of the first session of the Beijing Arbitration Commission in 1995. He currently serves as the deputy director of Dedicated Working Committee for Reexamination of Disciplinary Actions Against Members of Beijing Lawyers Association, and member of the First Council of Beijing Club of Non-Party Senior Intellectuals. He was appointed as a Supervisor at the extraordinary general meeting of the Company on 22 October 2003.

**Mr. Li Yuan Hong**, aged 58, has a bachelor's degree. Mr. Li previously served as a staff member of the manufacturing department of Tong Ren Tang Holdings, a deputy business supervisor of medicinal materials department of the Company, a business supervisor of purchasing department, a deputy director of purchasing business department and a business director of medicinal material department of the raw material branch. Mr. Li currently serves as the vice chairman of labour union and director of administration department, the supervisor of Tong Ren Tang Tangshan Healthcare, Tong Ren Tang Second Traditional Chinese Medicine Hospital, Nansanhuan Zhonglu Drugstore and Tong Ren Tang Xingtang.

### SENIOR MANAGEMENT

**Mr. Yang De Chun**, aged 59, is a Pharmacist-incharge with a postgraduate qualification. He formerly served as the assistant to the factory manager and the deputy factory manager of Beijing Tong Ren Tang Pharma, the deputy factory manager in charge of production and the deputy manager of southern branch factory, the deputy factory manager, the factory manager and the secretary to the Party Committee of northern branch factory of Tong Ren Tang Ltd, the deputy secretary to the Party Committee, the secretary to the Disciplinary Inspection Committee and the chairman of the labour committee of the Company. He is currently the deputy general manager of the Company.

**Mr. Zhang Feng**, aged 57, with a university qualification, formerly served as the secretary to the Party Committee and the manager of a logistics distribution center of the Company, the deputy general manager of the operation branch of the Company, the general manager of the marketing branch of the Company and the assistant to the general manager of the Company. He currently serves as the deputy general manager of the Company.

**Ms. Wang Yue**, aged 53, is a senior engineer with a university qualification. She formerly served as the head of the product quality department of the Company, the secretary to the Party Committee and the factory manager of Liujiayao branch factory of the Company and the assistant to the general manager of the Company. She currently serves as the deputy general manager of the Company.

**Mr. Dong Ling Yun**, aged 48, is an engineer with a university qualification. He formerly served as the secretary to the Party Committee and the factory manager of Yi Zhuang branch factory of the Company and the assistant to the general manager of the Company. He currently serves as the deputy general manager of the Company.

## 監事

**蘇莉女士**,41歲,本公司監事長,本科學歷,會計師。曾任集團公司財務主管、財務管理部副部長。蘇女士現任北京同仁堂製藥有限公司監事。蘇女士於本公司二零一七年度股東週年大會上獲委任為監事。

吴以鋼先生,63歲,法律學士,一九八四年取得律師資格,同年開始執業。一九九四年創建北京市吳欒趙閻 律師事務所並擔任主任至今,一九九五年擔任首屆北京仲裁委員會仲裁員。現任北京市律師協會會員處分複 查專門工作委員會副主任、北京市黨外高級知識分子聯誼會第一屆理事會理事。吳先生於二零零三年十月 二十二日召開的本公司臨時股東大會獲委任為監事。

**李元紅先生**,58歲,本科學歷。歷任集團公司生產處科員,本公司藥材部業務副主管、採購部業務主管、原 料分公司採購業務部副部長、藥材部部長。現任本公司工會副主席、行政部部長、同仁堂唐山保健品、同仁 堂第二中醫醫院、同仁堂南三環中路藥店及同仁堂行唐監事。

## 高級管理人員

**楊德春先生**,59歲,研究生學歷,主管藥師。曾任同仁堂製藥廠廠長助理、副廠長,同仁堂股份南分廠生產 副廠長、副廠長,北分廠副廠長、廠長、黨總支書記,本公司黨委副書記、紀委書記、工會主席。現任本公 司副總經理。

**張鋒先生**,57歲,大學學歷。曾任本公司物流配送中心黨總支書記、經理,本公司經營公司總經理,本公司 行銷分公司總經理,本公司總經理助理。現任本公司副總經理。

**王悦女士**,53歲,大學學歷,高級工程師。曾任本公司產品質量部部長,本公司劉家窯分廠黨總支書記、廠長,本公司總經理助理。現任本公司副總經理。

**董淩雲先生**,48歲,大學學歷,工程師。曾任本公司亦莊分廠黨總支書記、廠長,本公司總經理助理。現任 本公司副總經理。

### SENIOR MANAGEMENT (CONTINUED)

**Mr. Han Guan Zhao**, aged 42, is a corporate legal adviser with a postgraduate qualification. He formerly served as the office senior legal affairs manager and manager of the legal affairs department of COFCO Feed Co. Ltd. He currently serves as deputy general manager, general legal counsel and head of the legal affairs (brand risk control) department of the Company.

**Mr. Zhao Shu Wu**, aged 39, is an engineer with a postgraduate qualification. He formerly served as the head of the planning and technical renovation department and head of the basic work management department of the Company. He currently serves as the deputy general manager of the Company and head of strategic planning department of the Company.

**Ms. Jia Ze Tao**, aged 45, is an assistant interpreter with a university qualification. She formerly served as the securities affairs representative, the Secretary of the Board, deputy general manager, Board director of the Tong Ren Tang Ltd., the assistant general manager and head of securities department of the Tong Ren Tang Holdings. She currently serves as the deputy general manager, joint company secretary and secretary of the Board.



# 高級管理人員(續)

**韓貫召先生**,42歲,研究生學歷,企業法律顧問。曾任中糧飼料有限公司辦公室法律事務高級經理、法律事務部經理。現任本公司副總經理、總法律顧問、法律事務(品牌風控)部部長。

**趙書武先生**,39歲,研究生學歷,工程師。曾任本公司規劃技改辦公室主任、基礎工作管理部部長。現任本 公司副總經理、本公司戰略規劃部部長。

**賈澤濤女士**,45歲,大學學歷,助理翻譯,曾任北京同仁堂股份有限公司證券事務代表、董事會秘書、副總經理、董事,集團公司總經理助理、證券部部長。現任本公司副總經理、聯席公司秘書、董事會秘書。



# Independent Auditor's Report 獨立核數師報告



羅兵咸永道

## INDEPENDENT AUDITOR'S REPORT TO THE SHAREHOLDERS OF TONG REN TANG TECHNOLOGIES CO. LTD.

(incorporated in the People's Republic of China with limited liability)

# **OPINION**

### What we have audited

The consolidated financial statements of Tong Ren Tang Technologies Co. Ltd. (the "**Company**") and its subsidiaries (the "**Group**"), which are set out on pages 122 to 240, comprise:

- the consolidated balance sheet as at 31 December 2021;
- the consolidated income statement for the year then ended;
- the consolidated statement of comprehensive income for the year then ended;
- // the consolidated statement of changes in equity for the year then ended;
- the consolidated statement of cash flows for the year then ended; and
- the notes to the consolidated financial statements, which include significant accounting policies and other explanatory information.

### Our opinion

In our opinion, the consolidated financial statements give a true and fair view of the consolidated financial position of the Group as at 31 December 2021, and of its consolidated financial performance and its consolidated cash flows for the year then ended in accordance with International Financial Reporting Standards ("**IFRSs**") and have been properly prepared in compliance with the disclosure requirements of the Hong Kong Companies Ordinance.

## **BASIS FOR OPINION**

We conducted our audit in accordance with International Standards on Auditing ("**ISAs**"). Our responsibilities under those standards are further described in the Auditor's Responsibilities for the Audit of the Consolidated Financial Statements section of our report.

We believe that the audit evidence we have obtained is sufficient and appropriate to provide a basis for our opinion.

### Independence

We are independent of the Group in accordance with the International Code of Ethics for Professional Accountants (including International Independence Standards) issued by the International Ethics Standards Board for Accountants ("**IESBA Code**"), and we have fulfilled our other ethical responsibilities in accordance with the IESBA Code.

PricewaterhouseCoopers, 22/F Prince's Building, Central, Hong Kong T: +852 2289 8888 F: +852 2810 9888, www.pwchk.com



羅兵咸永道

### 獨立核數師報告

**致北京同仁堂科技發展股份有限公司股東** (於中華人民共和國註冊成立的有限公司)

### 意見

### 我們已審計的內容

北京同仁堂科技發展股份有限公司(以下簡稱「**貴公司**」)及其附屬公司(以下統稱「**貴集團**」)列載於第122至 240頁的合併財務報表,包括:

- 於二零二一年十二月三十一日的合併資產負債表;
- 截至該日止年度的合併利潤表;
- 截至該日止年度的合併綜合收益表;
- 截至該日止年度的合併權益變動表;
- 截至該日止年度的合併現金流量表;及
- · 合併財務報表附註,包括主要會計政策及其他解釋信息。

### 我們的意見

我們認為,該等合併財務報表已根據《國際財務報告準則》真實而中肯地反映了貴集團於二零二一年十二月 三十一日的合併財務狀況及其截至該日止年度的合併財務表現及合併現金流量,並已遵照香港《公司條例》的 披露規定妥為擬備。

### 意見的基礎

我們已根據《國際審計準則》進行審計。我們在該等準則下承擔的責任已在本報告「核數師就審計合併財務報 表承擔的責任」部分中作進一步闡述。

我們相信,我們所獲得的審計憑證能充足及適當地為我們的審計意見提供基礎。

## 獨立性

根據國際會計師職業道德準則理事會頒佈的《國際會計師職業道德守則(包含國際獨立性標準)》(以下簡稱「道 德守則」),我們獨立於貴集團,並已履行道德守則中的其他職業道德責任。

羅兵咸永道會計師事務所,香港中環太子大廈22樓 電話:+852 2289 8888 傳真: +852 2810 9888,www.pwchk.com



羅兵咸永道

INDEPENDENT AUDITOR'S REPORT TO THE SHAREHOLDERS OF TONG REN TANG TECHNOLOGIES CO. LTD. (Continued) (incorporated in the People's Republic of China with limited liability)

## **KEY AUDIT MATTERS**

Key audit matters are those matters that, in our professional judgement, were of most significance in our audit of the consolidated financial statements of the current period. These matters were addressed in the context of our audit of the consolidated financial statements as a whole, and in forming our opinion thereon, and we do not provide a separate opinion on these matters.

Key audit matter identified in our audit is related to realisability of inventories:

#### **Key Audit Matter**

How our audit addressed the Key Audit Matter

Realisability of Inventories

Refer to Note 2.13 "Summary of Significant Accounting Policies — Inventories", Note 4 "Critical Accounting Estimates and Judgements" and Note 14 "Inventories" to the consolidated financial statements.

At 31 December 2021, the gross balances of inventories were RMB3,013,306,000, against which provision of RMB166,190,000 were set aside. Inventories are stated at the lower of cost and net realisable value, and the latter is the estimated selling price in the ordinary course of business less estimated costs to completion and those necessary to make the sale.

We focused on this area given the significance of inventories at 31 December 2021 and that management applies significant judgements in determining the appropriate level of provisions for inventories based on inspections and analyses of degree of obsolescence on various categories and types of inventories, pricing plans for different products, etc. We obtained evidence over the appropriateness of management's assumptions in determining the net realisable value of inventories by:

- evaluating and testing the Group's controls over analysing slow-moving indicators of raw materials and finished goods, such as turnover ratios and aging structures on monthly basis, as well as comparing sales budget with production plan;
- verifying the effectiveness of inventory controls being operated across the Group, including inspection of raw materials and products by quality control officers, as well as notification for products near expiries;
- attending physical observations at production premises and warehouses to identify any obsolescence and damages on the Group's inventories;
- assessing the appropriateness and consistency of management's judgements and assumptions applied in estimating the net realisable values; and
- comparing the net realisable values, to the carrying cost of inventories to check for adequacy and calculation of provisions.

Based on the above, we found that the assumptions and judgements applied by management on their assessment of the realisability of inventories were supported by the evidence we obtained.

pwc

羅兵咸永道

**獨立核數師報告** 致北京同仁堂科技發展股份有限公司股東(續) (於中華人民共和國註冊成立的有限公司)

# 關鍵審計事項

關鍵審計事項是根據我們的專業判斷,認為對本期合併財務報表的審計最為重要的事項。這些事項是在我們 審計整體合併財務報表及出具意見時進行處理的。我們不會對這些事項提供單獨的意見。

我們在審計中識別的關鍵審計事項與存貨可變現能力有關:

關鍵審計事項	我們的審計如何處理關鍵審計事項
存貨可變現能力	
參見合併財務報表附註2.13「重要會計政策摘要 - 存 貨」,附註4「關鍵會計估計與判斷」和附註14「存貨」。	我們通過以下程序獲取管理層決定存貨可變現淨值所採用假 設適當性的證據:
於二零二一年十二月三十一日,存貨原值為人民幣 3,013,306千元,對應的存貨跌價準備為人民幣166,190千 元。存貨按成本及可變現淨值兩者的較低者列賬,後者 乃按其於日常業務過程中的估計售價,抵減估計至完成	<ul> <li>一評價和測試貴集團月度監控原材料和產成品滯銷跡象</li> <li>的分析指標如周轉率和庫齡結構以及對比銷售預算和</li> <li>生產計劃的控制;</li> </ul>
及銷售的必要成本。 我們關注此領域是由於在二零二一年十二月三十一日存	<ul> <li>複核存貨控制在集團運行的有效性,包括質量管理人 員對材料和產品的檢查以及臨近效期產品的提示;</li> </ul>

我们翻注此領域定由於在\_\_冬\_\_\_年十\_\_月二十一日存 貨金額重大,且管理層運用基於檢查和分析各種類別和 類型存貨的過時程度、不同產品的定價計劃等重大判斷 來決定存貨跌價準備的適當水平。

 在生產車間和倉庫進行實物監盤以識別貴集團的存貨 有否存在陳舊和損壞;

- 評估管理層用於估計可變現淨值的判斷和假設的適當
   性和一致性;及
- 比較可變現淨值與存貨成本,檢查準備的充分性和計算。

基於以上所述,我們發現管理層對其存貨可變現能力的評估 所採用的假設和判斷能夠由我們獲得的證據所支持。



羅兵咸永道

INDEPENDENT AUDITOR'S REPORT TO THE SHAREHOLDERS OF TONG REN TANG TECHNOLOGIES CO. LTD. (Continued) (incorporated in the People's Republic of China with limited liability)

## **OTHER INFORMATION**

The directors of the Company are responsible for the other information. The other information comprises all of the information included in the annual report other than the consolidated financial statements and our auditor's report thereon.

Our opinion on the consolidated financial statements does not cover the other information and we do not express any form of assurance conclusion thereon.

In connection with our audit of the consolidated financial statements, our responsibility is to read the other information and, in doing so, consider whether the other information is materially inconsistent with the consolidated financial statements or our knowledge obtained in the audit or otherwise appears to be materially misstated.

If, based on the work we have performed, we conclude that there is a material misstatement of this other information, we are required to report that fact. We have nothing to report in this regard.

# RESPONSIBILITIES OF DIRECTORS AND THE AUDIT COMMITTEE FOR THE CONSOLIDATED FINANCIAL STATEMENTS

The directors of the Company are responsible for the preparation of the consolidated financial statements that give a true and fair view in accordance with IFRSs and the disclosure requirements of the Hong Kong Companies Ordinance, and for such internal control as the directors determine is necessary to enable the preparation of consolidated financial statements that are free from material misstatement, whether due to fraud or error.

In preparing the consolidated financial statements, the directors are responsible for assessing the Group's ability to continue as a going concern, disclosing, as applicable, matters related to going concern and using the going concern basis of accounting unless the directors either intend to liquidate the Group or to cease operations, or have no realistic alternative but to do so.

The Audit Committee is responsible for overseeing the Group's financial reporting process.

# AUDITOR'S RESPONSIBILITIES FOR THE AUDIT OF THE CONSOLIDATED FINANCIAL STATEMENTS

Our objectives are to obtain reasonable assurance about whether the consolidated financial statements as a whole are free from material misstatement, whether due to fraud or error, and to issue an auditor's report that includes our opinion. We report our opinion solely to you, as a body, and for no other purpose. We do not assume responsibility towards or accept liability to any other person for the contents of this report. Reasonable assurance is a high level of assurance, but is not a guarantee that an audit conducted in accordance with ISAs will always detect a material misstatement when it exists. Misstatements can arise from fraud or error and are considered material if, individually or in the aggregate, they could reasonably be expected to influence the economic decisions of users taken on the basis of these consolidated financial statements.

ржс

羅兵咸永道

### **獨立核數師報告** 致北京同仁堂科技發展股份有限公司股東(續) (於中華人民共和國註冊成立的有限公司)

# 其他信息

貴公司董事須對其他信息負責。其他信息包括年報內的所有信息,但不包括合併財務報表及我們的核數師報 告。

我們對合併財務報表的意見並不涵蓋其他信息,我們亦不對該等其他信息發表任何形式的鑒證結論。

結合我們對合併財務報表的審計,我們的責任是閱讀其他信息,在此過程中,考慮其他信息是否與合併財務 報表或我們在審計過程中所了解的情況存在重大抵觸或者似乎存在重大錯誤陳述的情況。

基於我們已執行的工作,如果我們認為其他信息存在重大錯誤陳述,我們需要報告該事實。在這方面,我們 沒有任何報告。

# 董事及審核委員會就合併財務報表須承擔的責任

貴公司董事須負責根據《國際財務報告準則》及香港《公司條例》的披露規定擬備真實而中肯的合併財務報表, 並對其認為為使合併財務報表的擬備不存在由於欺詐或錯誤而導致的重大錯誤陳述所需的內部控制負責。

在擬備合併財務報表時,董事負責評估貴集團持續經營的能力,並在適用情況下披露與持續經營有關的事項, 以及使用持續經營為會計基礎,除非董事有意將貴集團清盤或停止經營,或別無其他實際的替代方案。

審核委員會須負責監督貴集團的財務報告過程。

# 核數師就審計合併財務報表承擔的責任

我們的目標,是對合併財務報表整體是否不存在由於欺詐或錯誤而導致的重大錯誤陳述取得合理保證,並出 具包括我們意見的核數師報告。我們僅向閣下(作為整體)報告我們的意見,除此之外本報告別無其他目的。 我們不會就本報告的內容向任何其他人士負上或承擔任何責任。合理保證是高水平的保證,但不能保證按照 《國際審計準則》進行的審計,在某一重大錯誤陳述存在時總能發現。錯誤陳述可以由欺詐或錯誤引起,如果 合理預期它們單獨或匯總起來可能影響合併財務報表使用者依賴合併財務報表所作出的經濟決定,則有關的 錯誤陳述可被視作重大。



羅兵咸永道

# INDEPENDENT AUDITOR'S REPORT TO THE SHAREHOLDERS OF TONG REN TANG TECHNOLOGIES CO. LTD. (Continued)

(incorporated in the People's Republic of China with limited liability)

# AUDITOR'S RESPONSIBILITIES FOR THE AUDIT OF THE CONSOLIDATED FINANCIAL STATEMENTS (CONTINUED)

As part of an audit in accordance with ISAs, we exercise professional judgement and maintain professional scepticism throughout the audit. We also:

- Identify and assess the risks of material misstatement of the consolidated financial statements, whether due to fraud or error, design and perform audit procedures responsive to those risks, and obtain audit evidence that is sufficient and appropriate to provide a basis for our opinion. The risk of not detecting a material misstatement resulting from fraud is higher than for one resulting from error, as fraud may involve collusion, forgery, intentional omissions, misrepresentations, or the override of internal control.
- Obtain an understanding of internal control relevant to the audit in order to design audit procedures that are appropriate in the circumstances, but not for the purpose of expressing an opinion on the effectiveness of the Group's internal control.
- Evaluate the appropriateness of accounting policies used and the reasonableness of accounting estimates and related disclosures made by the directors.
- Conclude on the appropriateness of the directors' use of the going concern basis of accounting and, based on the audit evidence obtained, whether a material uncertainty exists related to events or conditions that may cast significant doubt on the Group's ability to continue as a going concern. If we conclude that a material uncertainty exists, we are required to draw attention in our auditor's report to the related disclosures in the consolidated financial statements or, if such disclosures are inadequate, to modify our opinion. Our conclusions are based on the audit evidence obtained up to the date of our auditor's report. However, future events or conditions may cause the Group to cease to continue as a going concern.
- Evaluate the overall presentation, structure and content of the consolidated financial statements, including the disclosures, and whether the consolidated financial statements represent the underlying transactions and events in a manner that achieves fair presentation.
- Obtain sufficient appropriate audit evidence regarding the financial information of the entities or business activities within the Group to express an opinion on the consolidated financial statements. We are responsible for the direction, supervision and performance of the group audit. We remain solely responsible for our audit opinion.

We communicate with the Audit Committee regarding, among other matters, the planned scope and timing of the audit and significant audit findings, including any significant deficiencies in internal control that we identify during our audit.



羅兵咸永道

**獨立核數師報告** 致北京同仁堂科技發展股份有限公司股東(續) (於中華人民共和國註冊成立的有限公司)

# 核數師就審計合併財務報表承擔的責任(續)

在根據《國際審計準則》進行審計的過程中,我們運用了專業判斷,保持了專業懷疑態度。我們亦:

- 識別和評估由於欺詐或錯誤而導致合併財務報表存在重大錯誤陳述的風險,設計及執行審計程序以應對這些風險,以及獲取充足和適當的審計憑證,作為我們意見的基礎。由於欺詐可能涉及串謀、偽造、蓄意遺漏、虛假陳述,或凌駕於內部控制之上,因此未能發現因欺詐而導致的重大錯誤陳述的風險高於未能發現因錯誤而導致的重大錯誤陳述的風險。
- 了解與審計相關的內部控制,以設計適當的審計程序,但目的並非對貴集團內部控制的有效性發表意見。
  - 評價董事所採用會計政策的恰當性及作出會計估計和相關披露的合理性。
- 對董事採用持續經營會計基礎的恰當性作出結論。根據所獲取的審計憑證,確定是否存在與事項或情況 有關的重大不確定性,從而可能導致對貴集團的持續經營能力產生重大疑慮。如果我們認為存在重大不 確定性,則有必要在核數師報告中提請使用者注意合併財務報表中的相關披露。假若有關的披露不足, 則我們應當發表非無保留意見。我們的結論是基於核數師報告日止所取得的審計憑證。然而,未來事項 或情況可能導致貴集團不能持續經營。
- · 評價合併財務報表的整體列報方式、結構和內容,包括披露,以及合併財務報表是否中肯反映交易和事項。
- 就貴集團內實體或業務活動的財務信息獲取充足、適當的審計憑證,以便對合併財務報表發表意見。我 們負責貴集團審計的方向、監督和執行。我們為審計意見承擔全部責任。

除其他事項外,我們與審核委員會溝通了計劃的審計範圍、時間安排、重大審計發現等,包括我們在審計中 識別出內部控制的任何重大缺陷。



羅兵咸永道

# INDEPENDENT AUDITOR'S REPORT TO THE SHAREHOLDERS OF TONG REN TANG TECHNOLOGIES CO. LTD. (Continued)

(incorporated in the People's Republic of China with limited liability)

# AUDITOR'S RESPONSIBILITIES FOR THE AUDIT OF THE CONSOLIDATED FINANCIAL STATEMENTS (CONTINUED)

We also provide the Audit Committee with a statement that we have complied with relevant ethical requirements regarding independence, and to communicate with them all relationships and other matters that may reasonably be thought to bear on our independence, and where applicable, actions taken to eliminate threats or safeguards applied.

From the matters communicated with the Audit Committee, we determine those matters that were of most significance in the audit of the consolidated financial statements of the current period and are therefore the key audit matters. We describe these matters in our auditor's report unless law or regulation precludes public disclosure about the matter or when, in extremely rare circumstances, we determine that a matter should not be communicated in our report because the adverse consequences of doing so would reasonably be expected to outweigh the public interest benefits of such communication.

The engagement partner on the audit resulting in this independent auditor's report is LEONG Kin Bong.

**PricewaterhouseCoopers** Certified Public Accountants

Hong Kong, 18 March 2022

(If there is any inconsistency between the English and Chinese version of the independent auditor's report, the English version shall prevail.)



羅兵咸永道

**獨立核數師報告** 致北京同仁堂科技發展股份有限公司股東(續) (於中華人民共和國註冊成立的有限公司)

# 核數師就審計合併財務報表承擔的責任(續)

我們還向審核委員會提交聲明, 説明我們已符合有關獨立性的相關專業道德要求, 並與他們溝通有可能合理 地被認為會影響我們獨立性的所有關係和其他事項, 以及在適用的情況下, 用以消除對獨立性產生威脅的行 動或採取的防範措施。

從與審核委員會溝通的事項中,我們確定哪些事項對本期合併財務報表的審計最為重要,因而構成關鍵審計 事項。我們在核數師報告中描述這些事項,除非法律法規不允許公開披露這些事項,或在極端罕見的情況下, 如果合理預期在我們報告中溝通某事項造成的負面後果超過產生的公眾利益,我們決定不應在報告中溝通該 事項。

出具本獨立核數師報告的審計項目合夥人是梁建邦。

**羅兵咸永道會計師事務所** 執業會計師

香港,二零二二年三月十八日

(本獨立核數師報告的中英文文本如有任何歧義,概以英文文本為準)

# Consolidated Balance Sheet 合併資產負債表

As at 31 December 2021 於二零二一年十二月三十一日

		<b>As at 31 Dec</b> 於十二月三	
		2021	2020
	Note 附註	<b>RMB′000</b> 人民幣千元	RMB′000 人民幣千元
Assets 資產			
lon-current assets 非流動資產			
Property, plant and equipment 房屋及建築物、廠房及設備	6	2,614,731	2,649,350
Right-of-use assets 使用權資產	7(a)	643,054	657,316
- Intangible assets 無形資產	8	62,943	59,448
- Investments accounted for using the equity method 按權益法入賬的投資	10	33,901	24,242
Financial assets at fair value through other comprehensive income			
以公允價值計量且其變動計入其他綜合收益的金融資產	12(a)	4,466	5,140
Prepayments for purchase of non-current assets 非流動資產預付款		37,987	39,935
Deferred income tax assets 遞延所得税資產	15	66,494	51,883
		3,463,576	3,487,314
urrent assets 流動資產			
Inventories 存貨	14	2 947 116	1 722 22
Trade and bills receivables 應收賬款及票據	14	2,847,116	2,733,332
	15	1,193,165	1,044,856
Other financial assets at amortised cost 以攤餘成本計量的其他金融資產		27,031	31,918
Prepayments and other current assets 預付款及其他流動資產		202,226	190,20
Financial assets at fair value through other comprehensive income	12/1)		50.00
以公允價值計量且其變動計入其他綜合收益的金融資產	12(b)	111,553	50,824
Short-term bank deposits 短期銀行存款	33(b)	503,040	454,395
Cash and cash equivalents 現金及現金等價物	33(b)	3,246,159	2,947,958
		8,130,290	7,453,484
otal assets 資產總計	(07)	11,593,866	10,940,798
quity and liabilities 權益及負債			
quity attributable to owners of the Company 歸屬於本公司所有者			
Share capital 股本	16	1,280,784	1,280,784
Reserves 儲備	17	4,698,695	4,450,765
	Siller.	-,,	
	State Caluto	5,979,479	5,731,549
lon-controlling interests 非控制性權益	9	2,178,923	2,019,956
		_,,	_,,
「otal equity 權益合計		8,158,402	7,751,505

# Consolidated Balance Sheet (Continued) 合併資產負債表(續)

As at 31 December 2021 於二零二一年十二月三十一日

		<b>As at 31 Dec</b> 於十二月三	
		2021	2020
	Note 附註	<b>RMB′000</b> 人民幣千元	RMB′000 人民幣千元
Liabilities 負債			
Non-current liabilities 非流動負債			
Borrowings 借款	19	732,153	483,222
Lease liabilities 租賃負債	7(b)	87,068	94,89
Deferred income tax liabilities 遞延所得税負債	15	6,767	5,842
Deferred income — government grants 遞延收入 — 政府補助	18	151,346	150,405
		977,334	734,36
Current liabilities 流動負債	20	002 714	71700
Trade and bills payables 應付賬款及票據	20	893,714	717,82
Salary and welfare payables 應付工資及福利費	22	55,433	52,61
Contract liabilities 合同負債 Current income tax liabilities 當期所得税負債	23	223,128	3,14
	21	43,889 417,465	36,22 536,12
Other payables 其他應付款 Borrowings 借款	19	760,692	1,056,29
Lease liabilities 租賃負債	7(b)	63,809	52,69
		2,458,130	2,454,924
Fotal liabilities 負債合計		3,435,464	3,189,29
Fotal equity and liabilities 權益及負債總計		11,593,866	10,940,79

The notes on pages 130 to 240 are an integral part of these financial 第130至240頁的附註為合併財務報表的整體部分。 statements.

The financial statements on pages 122 to 240 were approved by the Board of Directors on 18 March 2022 and were signed on its behalf.

Gu Hai Ou 顧海鷗

Chairman 董事長

第122至240頁的財務報表已由董事會於二零二二 年三月十八日批准,並代表董事會簽署。

123 北京同仁堂科技發展股份有限公司 ◆ 二零二一年年報

Feng Zhi Mei 馮智梅 Director 董事

# Consolidated Income Statement 合併利潤表

For the year ended 31 December 2021 截至二零二一年十二月三十一日止年度

		2021	2020
	Note	RMB'000	RMB'000
	附註	人民幣千元	人民幣千元
Revenue 收入	23	5,400,487	4,607,369
Cost of sales 銷售成本	25	(3,109,192)	(2,539,659)
Gross profit 毛利		2,291,295	2,067,710
Distribution expenses 銷售費用	25	(738,765)	(699,931)
Administrative expenses 管理費用	25	(477,788)	(402,521)
Net impairment gains/(losses) on financial assets 金融資產淨減值利得/(損失)	25	4,620	(22,296)
Other income and gains, net 其他收益及利得,淨額		149	587
Operating profit 營業利潤		1,079,511	943,549
Finance income 財務收益	24	29,273	48,085
Finance costs 財務費用	24	(61,796)	(51,564)
Finance costs, net 財務費用・淨額	24	(32,523)	(3,479)
Share of losses of investments accounted for using the equity method 享有按權益法入賬的投資的虧損份額	10	(1,931)	(451)
Profit before income tax 除所得税前利潤	2	1,045,057	939,619
Income tax expense 所得税費用	27	(178,213)	(153,112)
Profit for the year 年度利潤		866,844	786,507
<b>Profit attributable to: 利潤歸屬於:</b> Owners of the Company 本公司所有者 Non-controlling interests 非控制性權益	1	507,249 359,595	467,553 318,954
	Gilia	866,844	786,507
Earnings per share for profit attributable to owners of the Company during the year 年內的每股收益歸屬於本公司所有者 — Basic and diluted 基本及攤薄每股收益	28	RMB0.40	RMB0.37

The notes on pages 130 to 240 are an integral part of these consolidated 第130至240頁的附註為合併財務報表的整體部分。 financial statements.

# Consolidated Statement of Comprehensive Income 合併綜合收益表

For the year ended 31 December 2021 截至二零二一年十二月三十一日止年度

		2021	2020
	Note 附註	<b>RMB′000</b> 人民幣千元	RMB′000 人民幣千元
Profit for the year 年度利潤		866,844	786,507
<b>Other comprehensive losses 其他綜合損失</b> Items that may be reclassified to profit or loss 其後可能被重分類至損益的項目 Foreign currency translation differences 外幣折算差額 — Group 集團 — Joint ventures and associates 合營及聯營企業		(80,767) (910)	(153,484) (898)
Items that will not be reclassified to profit or loss 其後不能被重分類至損益的項目 Change in fair value of financial assets at fair value through other comprehensive income 以公允價值計量且其變動計入其他綜合收益的金融資產的價值變動	12(a)	(535)	(4,332)
Other comprehensive losses for the year, net of tax 本年度其他綜合損失 <sup>,</sup> 扣除税項		(82,212)	(158,714)
Total comprehensive income for the year 本年度總綜合收益		784,632	627,793
Attributable to: 歸屬於: Owners of the Company 本公司所有者 Non-controlling interests 非控制性權益		477,519 307,113	409,219 218,574
Total comprehensive income for the year 本年度總綜合收益		784,632	627,793

The notes on pages 130 to 240 are an integral part of these consolidated 第130至240頁的附註為合併財務報表的整體部分。 financial statements.

# Consolidated Statement of Changes in Equity 合併權益變動表

For the year ended 31 December 2021 截至二零二一年十二月三十一日止年度

				Attribu	table to shareho 歸屬於本	olders of the Com 公司股東	pany				Non- controlling interests 非控制性 權益	Total Equity 權益合計
	Share Capital	Capital Reserve	Statutory surplus reserve fund 法定盈餘	Statutory public welfare fund 法定		Foreign currency translation differences 外幣	Financial assets at FVOCI reserve 金融資產	Other reserve	Retained earnings 未分配	Total	14 <b>m</b>	催血口口
	股本 (Note 16) <i>(附註 16)</i> RMB'000 人民幣千元	資本儲備 (Note 17(a)) ( <i>附註 17(a))</i> RMB'000 人民幣千元	公積金 (Note 17(b)) ( <i>附註 17(b))</i> RMB'000 人民幣千元	公益金 (Note 17(b)) ( <i>附註 17(b))</i> RMB'000 人民幣千元	免税基金 (Note 17(c)) ( <i>附註 17(c))</i> RMB'000 人民幣千元	折算差額 (Note 17(d)) ( <i>附註 17(d)</i> ) RMB'000 人民幣千元	重估儲備 RMB'000 人民幣千元	其他儲備 (Note 17(e)) ( <i>附註 17(e))</i> RMB'000 人民幣千元	利潤 RMB'000 人民幣千元	合計 RMB'000 人民幣千元	RMB′000 人民幣千元	RMB'000 人民幣千元
alance as at 1 January 2020												
於二零二零年一月一日餘額	1,280,784	412,245	547,358	45,455	102,043	57,686	(956)	156,851	2,925,789	5,527,255	1,887,319	7,414,574
<b>omprehensive income 综合收益</b> ofit for the year 年度利潤 hange in fair value of financial assets at fair value through other comprehensive income ( <b>'FVOCI'</b> )	-	-	-	-	-	-	-	-	467,553	467,553	318,954	786,507
以公允價值計量且其變動計入其他綜合收益的 金融資產的公允價值變動	-	_	_	_	_	_	(1,648)	-	_	(1,648)	(2,684)	(4,332)
vreign currency translation differences 外幣折算差額												
— Group 集團		-	450	1111-	/// -	(56,344)	-	< -	-	(56,344)	(97,140)	(153,484)
— Joint ventures and associates 合營及聯營企業		-	<u>U</u>			(342)		<u>3</u> -	- (	(342)	(556)	(898)
ansactions with owners in their capacity as owners 與權益所有者以其所有者的身份進行的交易												
propriation from retained earnings 提取盈餘公積 19 dividends distributed to shareholders of the Company			38,172	-		- vov	-		(38,172)	Ć		
分派本公司股東二零一九年度股息 19 dividends distributed to non-controlling interests				-	5	- -	-	-	(204,925)	(204,925)	-	(204,925)
分派非控制性權益二零一九年度股息		B		-	7)	ille -	-		-		(130,527)	(130,527)
pital injection from non-controlling interests 非控制性權益出資				-	_		-			annun a	44,590	44,590
ance as at 31 December 2020 於二零二零年十二月三十一日餘額	1,280,784	412,245	585,530	45,455	102,043	1,000	(2,604)	156,851	3,150,245	5,731,549	2,019,956	7,751,505

				Attribut	able to shareh 歸屬於本	olders of the C :公司股東	ompany				Non- controlling interests 非控制性 權益	Total Equity 權益合計
	Share Capital 股本 (Note 16) ( <i>附註 16)</i> RMB'000 人民幣千元	Capital Reserve 資本儲備 (Note 17(a)) (附註 17(a)) RMB'000 人民幣千元	Statutory surplus reserve fund 法定盈餘 公積金 (Note 17(b)) (附註 17(b)) RMB'000 人民幣千元	Statutory public welfare fund 法定 公益金 (Note 17(b)) (附註 17(b)) RMB'000 人民幣千元	Tax reserve 免税基金 (Note 17(c)) ( <i>附註 17(c)</i> ) RMB'000 人民幣千元	Foreign currency translation differences 外幣 折算差額 (Note 17(d)) (附註 17(d)) RMB'000 人民幣千元	Financial assets at FVOCI reserve 金融資產 重估儲備 RMB'000 人民幣千元	Other reserve 其他儲備 (Note 17(e)) ( <i>附註 17(e)</i> ) RMB'000 人民幣千元	Retained earnings 未分配 利潤 RMB'000 人民幣千元	Total 合計 RMB'000 人民幣千元	₩₩₩ RMB′000 人民幣千元	RMB′000 人民幣千元
Balance as at 1 January 2021												
Balance as at Tainuary 2021 於二零二一年一月一日餘額	1,280,784	412,245	585,530	45,455	102,043	1,000	(2,604)	156,851	3,150,245	5,731,549	2,019,956	7,751,505
Comprehensive income 综合收益 Profit for the year 年度利潤 Change in fair value of financial assets at FVOCI 以公介價值計量且其變動計入其他綜合收益的	-	-	-	-	-	-	-	-	507,249	507,249	359,595	866,844
はいしていた。 金融資産的公允價值變動 Foreign currency translation differences	-	-	-	-	-	-	(204)	-	-	(204)	(331)	(535)
外幣折算差額 — Group 集團 — Joint ventures and associates 合營及聯營企業	-	-	-	-	-	(29,180) (346)	-	-	-	(29,180) (346)	(51,587) (564)	(80,767) (910)
Transactions with owners in their capacity as owners												
與權益所有者以其所有者的身份進行的交易 Appropriation from retained earnings 提取盈餘公積 2020 dividends distributed to shareholders of the Company	-	-	39,457	-	-	-	-	-	(39,457)	-	-	-
の the company 分派本公司股東二零二零年度股息 2020 dividends distributed to non-controlling interests	-	-	-	-	-	-	-	-	(204,925)	(204,925)	-	(204,925)
2020 dividents distributed to hole controlling interests 分派非控制性權益二零二零年度股息 Transactions with non-controlling interests (Note 9(a))	-	-	-	-	-	-	-	-	-	-	(126,742)	(126,742)
與非控制權益進行的交易(附註 9(a))	-	-	-	-	-	-	-	(24,664)	-	(24,664)	(22,019)	(46,683)
Capital injection from non-controlling interests 非控制性權益出資	-	-	-	-	-	-	-	-	-	-	615	615
Balance as at 31 December 2021 於二零二一年十二月三十一日餘額	1,280,784	412,245	624,987	45,455	102,043	(28,526)	(2,808)	132,187	3,413,112	5,979,479	2,178,923	8,158,402

The notes on pages 130 to 240 are an integral part of these consolidated 第130至240頁的附註為合併財務報表的整體部分。 financial statements.

# Consolidated Statement of Cash Flows 合併現金流量表

For the year ended 31 December 2021 截至二零二一年十二月三十一日止年度

		2021	2020
	Note 附註	<b>RMB′000</b> 人民幣千元	RMB'000 人民幣千元
ish flows from operating activities: 經營活動產生的現金流量:			
Cash generated from operations 經營活動收到的現金	33(a)	1,285,263	758,742
Interest paid 支付的利息		(67,876)	(63,518
Income tax paid 支付的所得税		(183,972)	(259,414
Net cash generated from operating activities 經營活動收到的現金流量淨額		1,033,415	435,810
sh flows from investing activities: 投資活動產生的現金流量:			
Purchase of property, plant and equipment 購買房屋及建築物、廠房及設備		(156,407)	(545,90)
Purchase of land use rights 購買土地使用權		(340)	(226,34)
Purchase of other long-term assets 購買其他長期資產		(13,842)	(9,053
Proceeds from government grants relating to property, plant and equipment			
收到與房屋及建築物、廠房及設備相關的政府補助		2,000	4,01
Proceeds from government grants relating to land use rights			
收到與土地使用權相關的政府補助		3,422	74,54
Proceeds from disposals of property, plant and equipment and			
other long-term assets 處置房屋及建築物、廠房及設備和			
其他長期資產所收到的現金		63	3,003
Proceeds from disposals of land use rights 處置土地使用權所收到的現金		- 7	11,34
ncrease in short-term bank deposits with original maturities exceeding			
three months 原期限為三個月以上之短期銀行存款增加所支付的現金		(503,040)	(454,39)
Redemption of short-term bank deposits with original maturities exceeding			
three months 原期限為三個月以上之短期銀行存款減少所收到的現金		454,395	859,45
Redemption of wealth management products 銀行理財產品現金流入		-	95,518
Purchase of wealth management products 銀行理財產品現金流出		-	(63,838
nvestment in an associate 對聯營公司的投資		(12,500)	-
Dividends received 收到的股息		236	142
nterest received 收到的利息		28,650	56,076
Net cash used in investing activities 投資活動支付的現金流量淨額	(and	(197,363)	(195,440

	2021	2020
Note 附註	<b>RMB′000</b> 人民幣千元	RMB′000 人民幣千元
Cash flows from financing activities: 籌資活動產生的現金流量︰		
Proceeds from borrowings 借款所收到的現金	1,430,351	236,237
Repayments of borrowings 償還借款所支付的現金	(1,470,138)	(50,148)
Principal elements of lease payments 租賃付款額的本金部分	(59,643)	(56,480)
Capital injection from non-controlling interests 非控制性權益出資	615	44,590
Dividends paid to shareholders of the Company 向本公司股東支付股息	(204,925)	(204,925)
Dividends paid to non-controlling interests 向非控制性權益支付股息	(126,742)	(133,787)
Acquisition of further interest in subsidiaries 收購子公司額外權益	(44,190)	-
Net cash used in financing activities 籌資活動支付的現金流量淨額	(474,672)	(164,513)
Net increase in cash and cash equivalents 現金及現金等價物淨增加	361,380	75,857
Cash and cash equivalents at beginning of the year		
現金及現金等價物的年初餘額	2,947,958	2,990,645
Effects of exchange rate changes on cash and cash equivalents 匯率變動對現金及現金等價物的影響	(63,179)	(118,544)
		. , ,
Cash and cash equivalents at end of the year		
現金及現金等價物的年末餘額 33(b)	3,246,159	2,947,958

The notes on pages 130 to 240 are an integral part of these consolidated 第130至240頁的附註為合併財務報表的整體部分。 financial statements.

# Notes to the Consolidated Financial Statements 合併財務報表附註

For the year ended 31 December 2021 截至二零二一年十二月三十一日止年度

### 1. GENERAL INFORMATION

Tong Ren Tang Technologies Co. Ltd. (the **"Company**") was incorporated as a joint stock limited company in Beijing, the People's Republic of China (the "**PRC**" or "**China**") on 22 March 2000. The address of its registered office is No. 16 Tongji Beilu, Beijing Economic and Technological Development Zone, Beijing, the PRC.

The Company and its subsidiaries are hereafter collectively referred to as the "**Group**". The Group is principally engaged in the production and distribution of Chinese medicine and primarily operates in Mainland China and Hong Kong.

The directors of the Company (the "**Directors**") consider China Beijing Tong Ren Tang Group Co., Ltd., a limited liability company incorporated in Beijing, the PRC, as the ultimate holding company.

The Company's H shares have been listed on the Growth Enterprise Market (the "**GEM**") of The Stock Exchange of Hong Kong Limited (the "**Stock Exchange**") since 31 October 2000. On 9 July 2010, the Company transferred the listing from GEM to the Main Board (the "**MB**") of the Stock Exchange.

These financial statements are presented in RMB unless otherwise stated.

These consolidated financial statements have been approved for issue by the Board of Directors on 18 March 2022.

# 1. 一般資料

北京同仁堂科技發展股份有限公司(「本公司」),是於二零零零年三月二十二日在中華人 民共和國(「中國」)北京成立的股份有限公司。 本公司的註冊地址為中國北京市北京經濟技術 開發區同濟北路16號。

本公司及其子公司以下統稱為「**本集團**」。本 集團主要業務為中藥製造和銷售,主要經營地 為中國內地及香港。

本公司董事(「董事」)認為,在中國北京成立的 中國北京同仁堂(集團)有限責任公司,為最終 控股公司,其主要經營地為中國內地及香港。

本公司自二零零零年十月三十一日於香港聯合 交易所有限公司(「**聯交所**」)創業板上市。於二 零一零年七月九日,本公司由聯交所創業板轉 至主板上市。

本財務報表以人民幣列示(除非另有説明)。

合併財務報表已於二零二二年三月十八日經董 事會批准刊發。

## 2. SUMMARY OF SIGNIFICANT ACCOUNTING POLICIES

The principal accounting policies applied in the preparation of these consolidated financial statements are set out below. These policies have been consistently applied to all the years presented, unless otherwise stated.

### 2.1 Basis of preparation

The consolidated financial statements of Tong Ren Tang Technologies Co. Ltd. have been prepared in accordance with International Financial Reporting Standards ("**IFRSs**") and the disclosure requirements of the Hong Kong Companies Ordinance. The consolidated financial statements have been prepared under the historical cost convention, as modified by the revaluation of financial assets at FVOCI and financial assets at fair value through profit or loss ("**FVPL**").

The preparation of financial statements in conformity with IFRS requires the use of certain critical accounting estimates. It also requires management to exercise its judgement in the process of applying the Group's accounting policies. The areas involving a higher degree of judgement or complexity, or areas where assumptions and estimates are significant to the consolidated financial statements are disclosed in Note 4.

### 2.1.1 Changes in accounting policies and disclosures 2.1.1.1 Adoption of new standards and amendments to standards

The Group has adopted the following new standards and amendments to standards which are mandatory for the financial year beginning on 1 January 2021:

Amendments to IFRS 9, IAS 39, IFRS 7, IFRS 4 and IFRS 16 國際財務報告準則第9號、國際會計準則第39號、 國際財務報告準則第7號、國際財務報告準則 第4號及國際財務報告準則第16號(修改) Amendments to IFRS 16 國際財務報告準則第16號(修改)

The adoption of the above amendments to standards did not have any significant financial impact on these consolidated financial statements.

# 2. 重要會計政策摘要

編製本合併財務報表採用的主要會計政策載於 下文。除另有説明外,此等政策在所列報的所 有年度內貫徹應用。

### 2.1 編製基準

北京同仁堂科技發展股份有限公司的合併財務 報表是根據國際財務報告準則和香港《公司條 例》的披露規定編製。合併財務報表按照歷史 成本法編製,並已就以公允價值計量且其變動 計入其他綜合收益的金融資產和以公允價值計 量且其變動計入損益的金融資產的重估作出修 訂。

編製符合國際財務報告準則的財務報表需要使 用若干關鍵會計估計。這亦需要管理層在應用 本集團的會計政策過程中行使其判斷。涉及高 度的判斷或高度復雜性,或涉及對合併財務報 表作出重大假設和估計的範疇,在附註4中披 露。

# 2.1.1會計政策和披露的變動 2.1.1.1已採納的新訂準則及準則之修訂

本集團所採納於二零二一年一月一日開始之財 政年度須強制採用的新訂準則及準則之修訂如 下:

Interest Rate Benchmark Reform — Phase 2 利率基準改革 — 第二階段

Covid-19-related Rent Concessions 新型冠狀病毒肺炎相關租金減免

> 採納上述準則之修訂對該等合併財務報表並無 任何重大財務影響。

### 2. SUMMARY OF SIGNIFICANT ACCOUNTING POLICIES (CONTINUED)

#### 2.1 Basis of preparation (Continued)

#### 2.1.1 Changes in accounting policies and disclosures (Continued)

# 2.1.1.2 Standards and amendments to standards which are not yet effective

The following are new/revised standards and amendments to existing standards that have been published and are relevant and mandatory for the Group's accounting periods beginning on or after 1 January 2022, but have not been early adopted by the Group.

# 2. 重要會計政策摘要(續)

### 2.1 编製基準(續)

## 2.1.1會計政策和披露的變動(續) 2.1.1.2尚未生效的準則及準則之修訂

下列已頒布新訂/經修訂準則及現有準則之修 訂與本集團於二零二二年一月一日或之後開始 的會計期間有關且強制實行,惟本集團並無提 早採納。

Amendments to IAS 16	Property, Plant and Equipment: Proceeds before Intended Use $^{(1)}$
國際會計準則第16號(修改)	物業、廠房及設備 — 擬定用途前的所得款項®
Amendments to IAS 37	Onerous Contracts — Cost of Fulfilling a Contract (1)
國際會計準則第37號(修改)	虧損合同 — 履行合同的成本 (1)
Amendments to IFRS 3	Reference to the Conceptual Framework (1)
國際財務報告準則第3號(修改)	概念框架
Amendments to IFRSs	Annual Improvements to IFRS Standards 2018–2020 <sup>(1)</sup>
國際財務報告準則之修訂	2018-2020年國際財務報告準則之年度改進
Amendments to IAS 1	Classification of Liabilities as Current/Non-current <sup>(2)</sup>
國際會計準則第1號(修改)	流動/非流動負債的分類 <sup>(2)</sup>
Amendments to IAS 8	Definition of Accounting Estimates <sup>(2)</sup>
國際會計準則第8號(修改)	會計估計的定義(2)
Amendments to IAS 12	Deferred Tax related to Assets and Liabilities arising from a Single Transaction <sup>(2)</sup>
國際會計準則第12號(修改)	與單一交易產生的資產和負債相關的遞延所得税四
FRS 17	Insurance Contracts <sup>(2)</sup>
國際財務報告準則第17號	保險合同 <sup>(2)</sup>
Amendments to IAS 1 and IFRS Practice Statement 2	Disclosure of Accounting Policies <sup>(2)</sup>
國際會計準則第1號和國際財務報告準則實務 説明第2號(修改)	會計政策的披露 <sup>(2)</sup>
Amendments to IFRS 10 and IAS 28	Sale or Contribution of Assets between an Investor and its Associate or Joint Venture <sup>(3)</sup>
國際財務報告準則第10號及國際會計準則第28號(修改)	投資者及其聯營或合營企業的資產出售或投入③
<ul> <li>Effective for the accounting period beginning on or after 1 Januar</li> <li>Effective for the accounting period beginning on or after 1 Januar</li> </ul>	
(3) Effective date to be determined	<sup>(3)</sup> 生效日期待定
These new standards or amendments to existing standards	s are not 新訂準則及準則之修訂預期不會對本集團在當

These new standards or amendments to existing standards are not expected to have a material impact on the Group in the current or future reporting periods and on foreseeable future transactions. 新訂準則及準則之修訂預期不會對本集團在當 前或未來報告期內以及對可預見的未來交易產 生重大影響。

## 2. SUMMARY OF SIGNIFICANT ACCOUNTING POLICIES (CONTINUED)

### 2.2 Subsidiaries

### 2.2.1 Consolidation

A subsidiary is an entity (including a structured entity) over which the Group has control. The Group controls an entity where the Group is exposed to, or has rights to, variable returns from its involvement with the entity and has the ability to affect those returns through its power over the entity.

Subsidiaries are consolidated from the date on which control is transferred to the Group. They are de-consolidated from the date that control ceases.

### (a) Merger accounting for common control combinations

The consolidated financial statements incorporate the financial statements of the combining entities or businesses in which the common control combination occurs as if they had been combined from the date when the combining entities or businesses first came under the control of the controlling party.

The net assets of the combining entities or businesses are combined using the existing book values from the controlling parties' perspective. No amount is recognised in consideration for goodwill or excess of acquirers' interest in the net fair value of acquiree's identifiable assets, liabilities and contingent liabilities over cost at the time of common control combination, to the extent of the continuation of the controlling party's interest.

The consolidated income statements include the results of each of the combining entities or businesses from the earliest date presented or since the date when the combining entities or businesses first came under the control of the controlling party, whichever is shorter.

Transaction costs, including professional fees, registration fees, costs of furnishing information to shareholders, costs or losses incurred in combining operations of the previously separate businesses, etc., incurred in relation to the common control combination that is to be accounted for by using merger accounting is recognised as an expense in the year in which it is incurred.

# 2. 重要會計政策摘要(續)

## 2.2 子公司

### 2.2.1合併賬目

子公司指本集團對其具有控制權的所有主體 (包括結構性主體)。當本集團因為參與該主體 而承擔可變回報的風險或享有可變回報的權 益,並有能力透過其對該主體的權力影響此等 回報時,本集團即控制該主體。

子公司在控制權轉移至本集團之日全面合併入 賬。子公司在控制權終止之日起停止合併入 賬。

## (a) 同一控制下合併的合併會計法

合併財務報表包括同一控制下合併的合併實體 或業務的財務報表,視同自該等合併實體或業 務首次受控制方控制當日起已經合併。

對控制方而言,合併實體或業務的資產淨值按 現有賬面值進行合併。在同一控制下合併時不 會就商譽或被收購公司的可識別資產、負債及 或有負債的公允淨值高出成本的部分確認任何 金額,並以控制方持續擁有的權益為限。

合併利潤表包括自最早呈列日期起或自該等合 併實體或業務首次受最終控股公司控制日期起 以期限較短者為准的業績。

與採用合併會計法入賬之同一控制下合併有關 的交易成本(包括專業費用、註冊費、向股東 提供數據的成本、為合併原獨立運營之業務所 產生的成本或虧損等)於產生年度確認為支出。

## 2. SUMMARY OF SIGNIFICANT ACCOUNTING POLICIES (CONTINUED)

#### 2.2 Subsidiaries (Continued)

#### 2.2.1 Consolidation (Continued)

# (b) Acquisition method for business combinations other than common control combinations

The Group applies the acquisition method to account for business combinations other than common control combinations. The consideration transferred for the acquisition of a subsidiary is the fair values of the assets transferred, the liabilities incurred to the former owners of the acquiree and the equity interests issued by the Group. The consideration transferred includes the fair value of any asset or liability resulting from a contingent consideration arrangement. Identifiable assets acquired and liabilities and contingent liabilities assumed in a business combination are measured initially at their fair values at the acquisition date.

The Group recognises any non-controlling interest in the acquiree on an acquisition-by-acquisition basis. Non-controlling interests in the acquiree that are present ownership interests and entitle their holders to a proportionate share of the entity's net assets in the event of liquidation are measured at either fair value or the present ownership interests' proportionate share in the recognised amounts of the acquiree's identifiable net assets. All other components of non-controlling interests are measured at their acquisition date fair value, unless another measurement basis is required by IFRS.

Acquisition-related costs are expensed as incurred.

If the business combination is achieved in stages, the acquisition date carrying value of the acquirer's previously held equity interest in the acquiree is re-measured to fair value at the acquisition date, any gains or losses arising from such re-measurement are recognised in through profit or loss.

## 2. 重要會計政策摘要(續)

## 2.2 子公司(續)

### **2.2.1**合併賬目(續)

### (b) 非同一控制下業務合併購買法

本集團利用購買法將非同一控制下業務合併入 賬。購買一子公司所轉讓的對價,為所轉讓資 產、對被收購方的前所有人產生的負債,及本 集團發行的股本權益的公允價值。所轉讓的對 價包括或有對價安排所產生的任何資產和負債 的公允價值。在業務合併中所購買可辨認的資 產以及所承擔的負債及或有負債,首先以彼等 於購買日期的公允價值計量。

本集團按個別收購基準,確認在被購買方的任 何非控制性權益。被購買方的非控制性權益為 現時的擁有所有權權益,並賦予持有人一旦清 盤時按比例應佔主體的淨資產,可按公允價值 或按現時擁有所有權權益應佔被收購方可識別 淨資產的確認金額比例而計量。非控制性權益 的所有其他組成部分按收購日期的公允價值計 量,除非國際財務報告準則規定必須以其他計 量基準計算。

購買相關成本在產生時支銷。

如業務合併分階段進行,收購方之前在被收購 方持有權益於收購日期的賬面值,按收購日期 的公允價值重新計量,重新計量產生的任何盈 虧在損益中確認。

## 2. SUMMARY OF SIGNIFICANT ACCOUNTING POLICIES (CONTINUED)

- 2.2 Subsidiaries (Continued)
- 2.2.1 Consolidation (Continued)
- (b) Acquisition method for business combinations other than common control combinations (Continued)

The excess of the consideration transferred, the amount of any noncontrolling interest in the acquiree and the acquisition-date fair value of any previous equity interest in the acquiree over the fair value of the identifiable net assets acquired is recorded as goodwill. If the total of consideration transferred, non-controlling interest recognised and previously held interest measured is less than the fair value of the net assets of the subsidiary acquired in the case of a bargain purchase, the difference is recognised directly in the income statement.

Intra-group transactions, balances and unrealised gains on transactions between group companies are eliminated. Unrealised losses are also eliminated unless the transaction provides evidence of an impairment of the transferred asset. When necessary, amounts reported by subsidiaries have been adjusted to conform with the Group's accounting policies.

Transactions with non-controlling interests that do not result in a loss of control are accounted for as equity transactions — that is, as transactions with the owners of the subsidiary in their capacity as owners. The difference between fair value of any consideration paid and the relevant share acquired of the carrying amount of net assets of the subsidiary is recorded in equity. Gains or losses on disposals to non-controlling interests are also recorded in equity.

# (c) Changes in ownership interests in subsidiaries without change of control

Transactions with non-controlling interests that do not result in a loss of control are accounted for as equity transactions — that is, as transactions with the owners of the subsidiaries in their capacity as owners. The difference between fair value of any consideration paid and the relevant share acquired of the carrying value of net assets of the subsidiary is recorded in equity. Gains or losses on disposals to non-controlling interests are also recorded in equity.

# 2. 重要會計政策摘要(續)

2.2 子公司(續)

### 2.2.1合併賬目(續)

(b) 非同一控制下業務合併購買法(續)

所轉讓對價、被收購方的任何非控制性權益數 額,及在被收購方之前任何權益在收購日期的 公允價值,超過購入可辨認淨資產公允價值的 數額記錄為商譽。如所轉讓對價、確認的任何 非控制性權益及之前持有的權益計量,低於購 入子公司淨資產的公允價值,即將該數額直接 在利潤表中確認。

集團內公司之間的交易、結餘及交易的未變現 利得予以對銷。未變現損失亦予以對銷,除非 交易提供所轉撥資產的減值證據。子公司報告 的數額已按需要作出改變,以確保與本集團採 用的政策一致。

不導致失去控制權之非控股權益交易入賬列作 權益交易一即以彼等為擁有人之身份與附屬 公司擁有人進行交易。任何已付代價的公允價 值與應佔所收購附屬公司資產淨值賬面值相關 部分的差額於權益列賬。向非控股權益出售的 收益或虧損亦於權益列賬。

## (c) 不導致失去控制權的子公司所有權變動

本集團將其與非控制性權益進行、不導致失去 控制權的交易入賬為權益交易 — 即與子公司 所有者以其作為所有者身份進行的交易。所支 付任何對價的公允價值與相關應佔所收購子公 司淨資產賬面值的差額記錄為權益。非控制性 權益的處置的盈虧亦記錄在權益中。

## 2. SUMMARY OF SIGNIFICANT ACCOUNTING POLICIES (CONTINUED)

#### 2.2 Subsidiaries (Continued)

#### 2.2.2 Separate financial statements

Investments in subsidiaries are accounted for at cost less impairment. Cost includes direct attributable costs of investment. The results of subsidiaries are accounted for by the Company on the basis of dividend received and receivable.

Impairment testing of the investments in subsidiaries is required upon receiving a dividend from these investments if the dividend exceeds the total comprehensive income of the subsidiary in the period the dividend is declared or if the carrying amount of the investment in the separate financial statements exceeds the carrying amount in the consolidated financial statements of the investee's net assets including goodwill.

### 2.3 Associates

An associate is an entity over which the Group has significant influence but not control, generally accompanying a shareholding of between 20% and 50% of the voting rights. Investments in associates are accounted for using the equity method of accounting. Under the equity method, the investment is initially recognised at cost, and the carrying amount is increased or decreased to recognise the investor's share of the profit or loss of the investee after the date of acquisition. The Group's investment in associates includes goodwill identified on acquisition. Upon the acquisition of the ownership interest in an associate, any difference between the cost of the associate and the Group's share of the net fair value of the associate's identifiable assets and liabilities is accounted for as goodwill.

If the ownership interest in an associate is reduced but significant influence is retained, only a proportionate share of the amounts previously recognised in other comprehensive income is reclassified to profit or loss where appropriate.

The Group's share of post-acquisition profit or loss is recognised in the income statement, and its share of post-acquisition movements in other comprehensive income is recognised in other comprehensive income with a corresponding adjustment to the carrying amount of the investment. When the Group's share of losses in an associate equals or exceeds its interest in the associate, including any other unsecured receivables, the Group does not recognise further losses, unless it has incurred legal or constructive obligations or made payments on behalf of the associate.

## 2. 重要會計政策摘要(續)

### 2.2 子公司(續)

### 2.2.2 獨立財務報表

子公司投資按成本扣除減值列賬。成本包括投 資的直接歸屬成本。子公司的業績由本公司按 已收及應收股息入賬。

如股息超過宣派股息期內子公司的總綜合收 益,或如在獨立財務報表的投資賬面值超過合 併財務報表中被投資公司淨資產(包括商譽) 的賬面值,則必須對子公司投資作減值測試。

### 2.3 聯營企業

聯營企業指所有本集團對其有重大影響力而無 控制權的主體,通常附帶有20%-50%投票權的 股權。聯營企業投資以權益法入賬。根據權益 法,投資初始以成本確認,而賬面值被增加或 減少以確認投資者享有被投資者在收購日期後 的損益份額。本集團於聯營企業的投資包括購 買時已辨認的商譽。在購買聯營企業的所有權 時,購買成本與本集團享有的對聯營企業可辨 認資產和負債的公允價值淨額的差額確認為商 譽。

如聯營企業的所有權持有被削減但仍保留重大 影響力,只有按比例將之前在其他綜合收益中 確認的數額重分類至損益(如適當)。

本集團應佔聯營企業購買後利潤或虧損於利潤 表內確認,而應佔其購買後的其他綜合收益變 動則於其他綜合收益內確認,並相應調整投資 賬面值。如本集團應佔一家聯營企業的虧損等 於或超過其在該聯營企業的權益,包括任何其 他無抵押應收款,本集團不會確認進一步虧 損,除非本集團對聯營企業已產生法律或推定 債務或已代聯營企業作出付款。

## 2. SUMMARY OF SIGNIFICANT ACCOUNTING POLICIES (CONTINUED)

#### 2.3 Associates (Continued)

The Group determines at each reporting date whether there is any objective evidence that the investment in the associate is impaired. If this is the case, the Group calculates the amount of impairment as the difference between the recoverable amount of the associate and its carrying value and recognises the amount adjacent to "share of profit/ loss of investments accounted for using the equity method" in the income statement.

Profits and losses resulting from upstream and downstream transactions between the Group and its associate are recognised in the Group's financial statements only to the extent of unrelated investor's interests in the associates. Unrealised losses are eliminated unless the transaction provides evidence of an impairment of the asset transferred. Accounting policies of associates have been changed where necessary to ensure consistency with the policies adopted by the Group.

Gain or losses on dilution of equity interest in associates are recognised in the income statement.

In the balance sheet of the Company, its investments in associates are stated at cost less provision for any impairment losses. Income from associates is recognised by the Company on the basis of dividends received and receivable.

In the balance sheet of the Company, impairment testing of the investments in associates is required upon receiving dividends from these investments if the dividend exceeds the total comprehensive income of the associates in the period the dividend is declared or if the carrying amount of the investment in the separate financial statements exceeds the carrying amount in the consolidated financial statements of the investee's net assets including goodwill.

# 2. 重要會計政策摘要(續)

## 2.3 聯營企業(續)

本集團在每個報告日期釐定是否有客觀證據證 明聯營企業投資已減值。如投資已減值,本集 團計算減值,數額為聯營企業投資可收回數額 與其賬面值的差額,並在利潤表中確認於「享 有按權益法入賬的投資的收益/虧損」旁。

本集團與其聯營企業之間的上流和下流交易的 利潤和虧損,在集團的財務報表中確認,但僅 限於無關連投資者在聯營企業權益的數額。除 非交易提供證據顯示所轉讓資產已減值,否則 未實現虧損亦予以對銷。聯營企業的會計政策 已按需要作出改變,以確保與本集團採用的政 策一致。

在聯營企業股權稀釋所產生的利得或損失於利 潤表確認。

在本公司的資產負債表中,於聯營公司的投資 按成本減任何減值虧損撥備列賬。本公司按已 收及應收股息確認來自聯營公司的收益。

在本公司的資產負債表中,如投資聯營企業收 取之股息超過宣派股息期內聯營公司的綜合收 益總額,或獨立財務報表的投資賬面值超過合 併財務報表被投資公司資產淨值(包括商譽) 的賬面值,則必須對聯營公司投資作減值測 試。

## 2. SUMMARY OF SIGNIFICANT ACCOUNTING POLICIES (CONTINUED)

### 2.4 Joint arrangements

The Group has applied IFRS 11 to all joint arrangements. Under IFRS 11 investments in joint arrangements are classified as either joint operations or joint ventures depending on the contractual rights and obligations of each investor. The Group has assessed the nature of its joint arrangements and determined them to be joint ventures. Joint ventures are accounted for using the equity method.

Under the equity method of accounting, interests in joint ventures are initially recognised at cost and adjusted thereafter to recognise the Group's share of the post-acquisition profits or losses and movements in other comprehensive income. The Group's investments in joint ventures include goodwill identified on acquisition. Upon the acquisition of the ownership interest in a joint venture, any difference between the cost of the joint venture and the Group's share of the net fair value of the joint venture's identifiable assets and liabilities is accounted for as goodwill. When the Group's share of losses in a joint venture equals or exceeds its interests in the joint venture (which includes any long-term interests that, in substance, form part of the Group's net investment in the joint venture), the Group does not recognise further losses, unless it has incurred obligations or made payments on behalf of the joint venture.

In the Company's balance sheet, its investments in joint ventures are stated at cost less provision for any impairment losses. Income from joint ventures is recognised by the Company on the basis of dividends received and receivable.

In the Company's balance sheet, impairment testing of the investments in joint ventures is required upon receiving dividends from these investments if the dividend exceeds the total comprehensive income of the joint venture in the period the dividend is declared or if the carrying amount of the investment in the separate financial statements exceeds the carrying amount in the consolidated financial statements of the investee's net assets including goodwill.

#### 2.5 Segment reporting

Operating segments are reported in a manner consistent with the internal reporting provided to the chief operating decision-maker. The chief operating decision-maker, who is responsible for allocating resources and assessing performance of the operating segments, has been identified as the Board of Directors that makes strategic decisions.

# 2. 重要會計政策摘要(續)

### 2.4 合營安排

本集團已對所有合營安排應用國際財務報告準 則第11號。根據國際財務報告準則第11號, 在合營安排的投資分類為共同經營或合營企 業,視乎每個投資者的合同權益和義務而定。 本集團已評估其合營安排的性質並釐定為合營 企業。合營企業按權益法入賬。

根據權益法, 合營企業權益初步以成本確認, 其後經調整以確認本集團享有的收購後利潤或 虧損以及其他綜合收益變動的份額。本集團對 合營企業的投資包括在購買時已辨認的商學。 在購買合營企業的所有權時,購買成本與對。 在購買合營企業的所有權時,購買成本與本, 價值淨額的差額確認為商譽。當集團之一 合營企業的虧損超過或相等於在該合營企業的 權益(包括任何實質上構成集團在該合營淨投 資的長期權益),則集團不確認進一步虧損, 除非集團已產生義務或已代合營企業付款。

在本公司的資產負債表上,對合營企業的投資 以成本扣除減值後的淨額列示,本公司按已收 及應收股息確認合營企業的收益。

在本公司的資產負債表中,如果宣告發放的股 息超過股息宣告發放當期合營企業綜合收益總 額,或者該投資在獨立財務報表上的賬面價值 超過包括商譽在內的被投資者的淨資產在合併 財務報表上的賬面價值,則需要對合營企業的 投資進行減值測試。

## 2.5 分部報告

經營分部按照向董事會提供的內部報告相一致 的方式報告。主要經營決策者負責分配資源和 評估經營分部的表現,被認定為作出策略性決 定的董事會。

## 2. SUMMARY OF SIGNIFICANT ACCOUNTING POLICIES (CONTINUED)

#### 2.6 Foreign currency translation

### (a) Functional and presentation currency

Items included in the financial statements of each of the Group's entities are measured using the currency of the primary economic environment in which the entity operates ("**the functional currency**"). The consolidated financial statements are presented in RMB, which is the Company's functional and the Group's presentation currency.

### (b) Transactions and balances

Foreign currency transactions are translated into the functional currency using the exchange rates prevailing at the dates of the transactions or valuation where items are re-measured. Foreign exchange gains and losses resulting from the settlement of such transactions and from the translation at year-end exchange rates of monetary assets and liabilities denominated in foreign currencies are recognised in the income statement, except when deferred in other comprehensive income as qualifying cash flow hedges and qualifying net investment hedges.

Foreign exchange gains and losses that relate to borrowings and financial assets that are held for cash management purposes are presented in the income statement within finance costs. All other foreign exchange gains and losses are presented in the income statement on a net basis within "Other income and gains/losses, net".

Non-monetary items that are measured at fair value in a foreign currency are translated using the exchange rates at the date when the fair value was determined. Translation differences on non-monetary financial assets, such as equities classified as FVOCI, are included in other comprehensive income.

# 2. 重要會計政策摘要(續)

## 2.6 外幣折算

### (a) 功能和列報貨幣

本集團每個主體的財務報表所列項目均以該主 體經營所在的主要經濟環境的貨幣計量(「功能 貨幣」)。合併財務報表以人民幣列報,人民幣 為本公司的功能貨幣及本集團的列報貨幣。

## (b) 交易及結餘

外幣交易採用交易日期或項目重新計量的估值 日期的匯率換算為功能貨幣。除了符合在其他 綜合收益中遞延入賬的現金流量套期和淨投資 套期外,結算此等交易產生的匯兑利得和損失 以及將外幣計值的貨幣資產和負債以年終匯率 折算產生的匯兑利得和損失在利潤表確認。

與借款及出於現金管理目的而持有的金融資產 有關的匯兑利得和損失在利潤表內的財務費用 中列報。所有其他匯兑利得和損失在利潤表內 的「其他收益及利得/損失,淨額」核算。

以公允價值計量的外幣非貨幣性項目,採用公 允價值確定日的匯率折算。非貨幣性金融資產 (例如分類為以公允價值計量且其變動計入其 他綜合收益的權益)的折算差額包括在其他綜 合收益中。

### 2. SUMMARY OF SIGNIFICANT ACCOUNTING POLICIES (CONTINUED)

### 2.6 Foreign currency translation (Continued)

#### (c) Group companies

The results and financial position of all the group entities (none of which has the currency of a hyper-inflationary economy) that have a functional currency different from the presentation currency are translated into the presentation currency as follows:

- assets and liabilities for each balance sheet presented are translated at the closing rate at the date of that balance sheet;
- income and expenses for each income statement are translated at average exchange rates (unless this average is not a reasonable approximation of the cumulative effect of the rates prevailing on the transaction dates, in which case income and expenses are translated at the rate on the dates of the transactions); and
- all resulting exchange differences are recognised in other comprehensive income.

Goodwill and fair value adjustments arising on the acquisition of a foreign entity are treated as assets and liabilities of the foreign entity and translated at the closing rate. Currency translation differences arising are recognised in other comprehensive income.

### 2.7 Property, plant and equipment

Land and buildings comprise mainly factories and offices. All property, plant and equipment are stated at historical cost less depreciation. Historical cost includes expenditure that is directly attributable to the acquisition of the items.

Subsequent costs are included in the asset's carrying amount or recognised as a separate asset, as appropriate, only when it is probable that future economic benefits associated with the item will flow to the Group and the cost of the item can be measured reliably. The carrying amount of the replaced part is derecognised. All other repairs and maintenance are charged to the income statement during the financial period in which they are incurred.

## 2. 重要會計政策摘要(續)

### 2.6 **外幣折算**(續)

(c) 集團公司

.

其功能貨幣與本集團的列報貨幣不同的所有集 團內的主體(當中沒有惡性通貨膨脹經濟的貨 幣)的業績和財務狀況按如下方法換算為列報 貨幣:

- 每份列報的資產負債表內的資產和負債 按該資產負債表日期的收市匯率換算;
- 每份利潤表內的收益和費用按平均匯率 換算(除非此匯率並不代表交易日期匯率 的累計影響的合理約數;在此情況下, 收支項目按交易日期的匯率換算);及
- 所有由此產生的匯兑差額在其他綜合收 益中確認。

購買境外主體產生的商譽及公允價值調整視為 該境外主體的資產和負債,並按期末匯率換 算。產生的匯兑差額在其他綜合收益中入賬。

## 2.7 房屋及建築物、廠房及設備

土地及樓宇主要包括廠房和辦公室。所有房屋 及建築物、廠房及設備按歷史成本減折舊列 賬。歷史成本包括購買該等項目直接應佔的開 支。

後續成本只有在很可能為本集團帶來與該項目 有關的未來經濟利益,而該項目的成本能可靠 計量時,才包括在資產的賬面值或確認為一項 單獨資產(按適用)。已更換零件的賬面值已被 終止確認。所有其他維修費用在產生的財務期 間內於利潤表列支。

## 2. SUMMARY OF SIGNIFICANT ACCOUNTING POLICIES (CONTINUED)

#### 2.7 Property, plant and equipment (Continued)

Depreciation is calculated using the straight-line method to allocate their cost to their residual values over their estimated useful lives, as follows:

Buildings	8–50 years	柞
Equipment and machinery	3–15 years	枋
Motor vehicles	4–10 years	뵜
Office equipment	2.5–15 years	莂

The assets' residual values and useful lives are reviewed, and adjusted if appropriate, at the end of each reporting period.

An asset's carrying amount is written down immediately to its recoverable amount if the asset's carrying amount is greater than its estimated recoverable amount (Note 2.10).

Gains and losses on disposals are determined by comparing the proceeds with the carrying amount and are recognised in the income statement.

Construction in progress ("**CIP**") represents property, plant and equipment in the course of construction or pending installation and is stated at cost less any recognised impairment losses. Cost includes the costs of construction of property, plant and equipment, and interest charges arising from borrowings used to these assets during the period of construction or installation and testing. Construction in progress is classified to the appropriate category of property, plant and equipment when completed and ready for intended use. Depreciation of these assets, on the same basis as other property, plant and equipment, commences when the assets are ready for their intended use.

### 2.8 Research and development costs

Research expenditure is recognised as an expense as incurred. Costs incurred in development projects (relating to the design and testing of new or improved products) are recognised as intangible assets when it is probable that the project will be successful considering its commercial and technical feasibility and its costs can be measured reliably. Other development expenditures that do not meet these criteria are expensed as incurred. Development costs previously recognised as expenses are not recognised as assets in subsequent periods. Capitalised development costs are recorded as intangible assets and amortised from the point at which the asset is ready for use on a straight-line basis over its useful life, not exceeding five years; and tested for impairment according to Note 2.10.

# 2. 重要會計政策摘要(續)

### 2.7 房屋及建築物、廠房及設備(續)

折舊以直線法計算,以於估計可使用年期將其 成本分配至剩餘價值,有關估計可使用年期如 下:

樓宇	8-50年
機器設備	3-15年
運輸工具	4-10年
辦公設備	2.5-15年

資產的剩餘價值及可使用年期在每個資產負債 表日進行測試,及在適當時調整。

若資產的賬面值高於其估計可收回價值,其賬 面值即時撇減至可收回金額(附註2.10)。

處置的利得和損失按所得款與賬面值的差額釐 定,並在利潤表內中確認。

在建工程指興建中的房屋及建築物、廠房及安 裝測試中的設備,按成本減累計減值後列賬。 成本包括房屋及建築物的建造成本、廠房及設 備成本,以及建造或安裝及測試期間為此等資 產提供資金的借款所產生的利息支出。在建工 程竣工並可投入使用後,有關成本轉為固定資 產的相關類別並按上述固定資產折舊的會計政 策計算折舊。

### 2.8 研究和開發費用

研究費支出於發生時作為費用列支。開發項目 (與新產品或改進產品相關的設計和測試)成本 在考慮其產品能夠產生未來的商業效益,獲證 實技術上可行且能準確計量時,可被記為無形 資產。其他不具備上述條件的開發費用支出於 發生時作為費用列支。以前會計期間已經列支 為費用的部分不得再予以資本化。被資本化的 開發成本記為無形資產,在其可投入使用後以 直線法攤銷。攤銷期不超過五年。無形資產的 減值測試依照附註2.10中披露的方法進行。

## 2. SUMMARY OF SIGNIFICANT ACCOUNTING POLICIES (CONTINUED)

#### 2.9 Intangible assets

### (a) Goodwill

Goodwill arises on the acquisition of subsidiaries represents the excess of the consideration transferred, the amount of any non-controlling interest in the acquiree and the acquisition-date fair value of any previous equity interest in the acquiree over the fair value of the identified net assets acquired.

For the purpose of impairment testing, goodwill acquired in a business combination is allocated to each of the cash-generating units ("**CGUs**"), or groups of CGUs, that is expected to benefit from the synergies of the combination. Each unit or group of units to which the goodwill is allocated represents the lowest level within the entity at which the goodwill is monitored for internal management purposes. Goodwill is monitored at the operating segment level.

Goodwill impairment reviews are undertaken annually or more frequently if events or changes in circumstances indicate a potential impairment. The carrying value of the CGU containing the goodwill is compared to the recoverable amount, which is the higher of value in use and the fair value less costs of disposal. Any impairment is recognised immediately as an expense and is not subsequently reversed.

# (b) Contractual customer relationships and other intangible assets

Contractual customer relationships acquired in a business combination are recognised at fair value at the acquisition date. The contractual customer relations have a finite useful life and are carried at cost less accumulated amortisation. Amortisation is calculated using the straightline method by ten years over the expected life of the contractual customer relationships.

There are two types of other intangible assets: management contract and exclusive supply contract. These intangible assets acquired have a finite useful life and are carried at cost less accumulated amortisation. Amortisation is calculated using the straight-line method over their expected useful lives.

## 2. 重要會計政策摘要(續)

### 2.9 無形資產

### (a) 商譽

商譽產生自收購子公司,並相當於所轉讓對 價,被收購方的非控制性權益金額以及享有的 被收購方過往的權益在收購日的公允價值超過 本集團獲得的被收購方的可辨認淨資產公允價 值的數額。

就減值測試而言,在業務合併中購入的商譽會 分配至每個現金產出單元或現金產出單元組 (預期可從合併中獲取協同利益)。商譽被分配 的每個單元或單元組指在主體內商譽被監控作 內部管理用途的最底層次。商譽在經營分部層 次進行監控。

對商譽的減值測試每年進行,或如事件或情況 轉變顯示可能存在減值,則更頻密地測試。包 含商譽的現金產出單元的賬面值與可收回數額 (使用價值與公允價值減處置成本較高者)比 較。任何減值須實時確認及不得在之後期間撥 回。

### (b) 客戶合同關係及其他無形資產

在業務合併中購入的客戶合同關係按購買日的 公允價值列賬。客戶合同關係有限定的可使用 年期,並按成本減累計攤銷列賬。攤銷是按客 戶合同關係的十年預計可使用年期利用直線法 分攤計算。

其他無形資產中,管理合同及獨家供貨合同均 有限定的可使用年期,並按成本減累計攤銷列 賬。攤銷是按其預計可使用年期利用直線法分 攤計算。

## 2. SUMMARY OF SIGNIFICANT ACCOUNTING POLICIES (CONTINUED)

#### 2.9 Intangible assets (Continued)

(c) Patented technology, trademark licence and computer software

Costs associated with maintaining patented technology, trademark licence and computer software programmes are recognised as an expense as incurred. Development costs that are directly attributable to the design and testing of identifiable and unique patented technology, trademark licence and software products controlled by the Group are recognised as intangible assets where the following criteria are met:

- it is technically feasible to complete the product so that it will be available for use;
- management intends to complete the product and use or sell it;
- there is an ability to use or sell the product;
- it can be demonstrated how the product will generate probable future economic benefits;
- adequate technical, financial and other resources to complete the development and to use or sell the product are available; and
- the expenditure attributable to the product during its development can be reliably measured.

Directly attributable costs that are capitalised as part of the patented technology, trademark licence and software product include the development employee costs and an appropriate portion of relevant overheads.

Other development expenditures that do not meet these criteria are recognised as an expense as incurred. Development costs previously recognised as an expense are not recognised as an asset in a subsequent period.

Patented technology, trademark licence and computer software development costs recognised as assets are amortised over their estimated useful lives, which does not exceed ten years.

## 2. 重要會計政策摘要(續)

- 2.9 **無形資產**(續)
- (c) 專利技術、商標權和計算機軟件

與維護專利技術、商標權和計算機軟件程序有 關的成本在產生時確認為費用。如符合下列條 件,由本集團控制的可辨認和獨有專利技術、 商標權和軟件產品在設計和測試中的直接應佔 開發成本,可確認為無形資產:

- 完成該產品以致其可供使用在技術上是 可行的;
- 管理層有意完成該產品並使用或出售;
- 有能力使用或出售該產品;

.

- 可證實該產品如何產生很可能出現的未 來經濟利益:
- 有足夠的技術、財務和其他資源完成開 發並使用或出售該產品;及
- 該產品在開發期內應佔的支出能可靠地 計量。

可資本化成為專利技術、商標權和軟件產品部 分成本的直接應佔成本包括軟件開發的職工成 本和相關生產費用的適當部分。

不符合以上條件的其他開發支出在產生時確認 為費用。以往確認為費用的開發成本不會在往 後期間確認為資產。

確認為資產的專利技術、商標權和計算機軟件 開發成本按估計可使用年期(不超過十年)攤 銷。

## 2. SUMMARY OF SIGNIFICANT ACCOUNTING POLICIES (CONTINUED)

#### 2.10 Impairment of non-financial assets

Assets that have an indefinite useful life — for example, goodwill or intangible assets not ready to use — are not subject to amortisation and are tested annually for impairment. Assets that are subject to amortisation are reviewed for impairment whenever events or changes in circumstances indicate that the carrying amount may not be recoverable. An impairment loss is recognised for the amount by which the asset's carrying amount exceeds its recoverable amount. The recoverable amount is the higher of an asset's fair value less costs to sell and value in use. For the purposes of assessing impairment, assets are grouped at the lowest levels for which there are separately identifiable cash flows (CGUs). Non-financial assets other than goodwill that suffered an impairment are reviewed for possible reversal of the impairment at each reporting date.

#### 2.11 Financial assets

#### (a) Classification

The Group classifies its financial assets in the following measurement categories:

- those to be measured subsequently at fair value (either through OCI, or through profit or loss), and
- those to be measured at amortised cost.

The classification depends on the entity's business model for managing the financial assets and the contractual terms of the cash flows.

For assets measured at fair value, gains and losses will either be recorded in profit or loss or OCI. For investments in equity instruments that are not held for trading, this will depend on whether the Group has made an irrevocable election at the time of initial recognition to account for the equity investment at FVOCI.

The Group reclassifies debt investments when and only when its business model for managing those assets changes.

## 2. 重要會計政策摘要(續)

## 2.10 非金融資產的減值

使用壽命不確定的資產 — 例如商譽或尚未可 供使用的無形資產 — 無需攤銷,但每年須就 減值進行測試。須作攤銷的各項資產,當有事 件出現或情況改變顯示賬面值可能無法收回時 就進行減值測試。減值虧損按資產的賬面值超 出其可收回金額的差額確認。可收回金額以資 產的公允價值扣除銷售成本或使用價值兩者之 間較高者為准。於評估減值時,資產按可分開 辨認現金流量的最低層次組合(現金產出單元) 分組。除商譽外,已蒙受減值的非金融資產在 每個報告日期均就減值是否可以轉回進行測 試。

## 2.11 金融資產

#### (a) 分類

.

本集團按以下計量類別對金融資產進行分類:

- 其後以公允價值計量(且其變動計入其他 綜合收益或損益)的金融資產,及
- 以攤餘成本計量的金融資產。

該分類取決於主體管理金融資產的業務模式以 及該資產的合同現金流量特徵。

對於以公允價值計量的金融資產,其利得和損 失計入損益或其他綜合收益。對於非交易性的 權益工具投資,其利得和損失的計量將取決於 本集團在初始確認時是否作出不可撤銷的選擇 而將其指定為以公允價值計量且其變動計入其 他綜合收益。

僅當該資產的業務模式發生變化時,本集團才 對債權投資進行重分類。

## 2. SUMMARY OF SIGNIFICANT ACCOUNTING POLICIES (CONTINUED)

#### 2.11 Financial assets (Continued)

#### (b) Recognition and derecognition

Regular way purchases and sales of financial assets are recognised on trade-date, the date on which the Group commits to purchase or sell the asset. Financial assets are derecognised when the rights to receive cash flows from the financial assets have expired or have been transferred and the Group has transferred substantially all the risks and rewards of ownership.

#### (c) Measurement

At initial recognition, the Group measures a financial asset at its fair value plus, in the case of a financial asset not at FVPL, transaction costs that are directly attributable to the acquisition of the financial asset. Transaction costs of financial assets carried at FVPL are expensed in profit or loss.

Financial assets with embedded derivatives are considered in their entirety when determining whether their cash flows are solely payment of principal and interest.

#### **Debt instruments**

Subsequent measurement of debt instruments depends on the Group's business model for managing the asset and the cash flow characteristics of the asset. There are three measurement categories into which the Group classifies its debt instruments:

 Amortised cost: Assets that are held for collection of contractual cash flows where those cash flows represent solely payments of principal and interest are measured at amortised cost. Interest income from these financial assets is included in finance income using the effective interest rate method. Any gain or loss arising on derecognition is recognised directly in profit or loss and presented in "Other income and gains/losses, net". Impairment losses are presented as separate line item in the income statement.

# 2. 重要會計政策摘要(續)

## 2.11 金融資產(續)

#### (b) 確認和終止確認

常規方式購買及出售的金融資產於交易日確 認。交易日是指本集團承諾購買或出售資產的 日期。當收取金融資產現金流量的權利已到期 或已轉讓,且本集團已經轉移了金融資產所有 權上幾乎所有的風險和報酬,金融資產即終止 確認。

## (c) 計量

對於不被分類為以公允價值計量且其變動計入 損益的金融資產,本集團以其公允價值加上可 直接歸屬於獲得該項金融資產的交易費用進行 初始確認。與以公允價值計量且其變動計入損 益的金融資產相關的交易費用計入損益。

對於包含嵌入式衍生工具的金融資產,本集團 對整個合同考慮其現金流量是否僅代表對本金 和利息的支付。

## 債務工具投資

債務工具投資的後續計量取決於本集團管理該 資產的業務模式以及該資產的合同現金流量特 徵。本集團將債務工具投資分為以下三種計量 類別:

 以攤餘成本計量:對於持有以收取合同 現金流量的資產,如果合同現金流量僅 代表對本金和利息的支付,則該資產以 攤餘成本計量。該等金融資產的利息收 入以實際利率法計算,計入財務收入。 終止確認時產生的利得或損失直接計入 損益,列示在「其他收益及利得/損失, 淨額」中。減值損失作為單獨的科目在利 潤表中列報。

## 2. SUMMARY OF SIGNIFICANT ACCOUNTING POLICIES (CONTINUED)

2.11 Financial assets (Continued)

#### (c) Measurement (Continued)

#### Debt instruments (Continued)

 FVOCI: Assets that are held for collection of contractual cash flows and for selling the financial assets, where the assets' cash flows represent solely payments of principal and interest, are measured at FVOCI. Movements in the carrying amount are taken through OCI, except for the recognition of impairment gains or losses, interest revenue and foreign exchange gains and losses which are recognised in profit or loss. When the financial asset is derecognised, the cumulative gain or loss previously recognised in OCI is reclassified from equity to profit or loss. Interest income from these financial assets is included in finance income using the effective interest rate method. Impairment losses are presented as separate line item in the income statement.

FVPL: Assets that do not meet the criteria for amortised cost or FVOCI are measured at FVPL. A gain or loss on a debt investment that is subsequently measured at FVPL is recognised in profit or loss in the period in which it arises.

## 2. 2. 重要會計政策摘要(續)

## 2.11 金融資產(續)

(c) 計量(續)

#### **債務工具投資**(續)

- 以公允價值計量且其變動計入其他綜合 收益:對於持有以收取合同現金流量及 出售的金融資產,如果該資產的合同現 金流量僅代表對本金和利息的支付,則 該資產被分類為以公允價值計量且其變 動計入其他綜合收益。除減值利得或損 失、利息收入以及匯兑利得和損失計入 損益外,賬面值的變動計入其他綜合收 益。該等金融資產終止確認時,之前計 入其他綜合收益的累計利得或損失從利 息收入用實際利率法計算,計入財務收 入。減值損失作為單獨的科目在利潤表 中列報。
  - 以公允價值計量且其變動計入損益:不 符合以攤餘成本計量或以公允價值計量 且其變動計入其他綜合收益標準的金融 資產,被分類為以公允價值計量且其變 動計入損益。對於後續以公允價值計量 且其變動計入損益的債務工具投資,其 利得或損失於產生期間計入損益。

#### **Equity instruments**

The Group subsequently measures all equity investments at fair value. Where the Group's management has elected to present fair value gains and losses on equity investments in OCI, there is no subsequent reclassification of fair value gains and losses to profit or loss following the derecognition of the investment. Dividends from such investments continue to be recognised in profit or loss as other gains when the Group's right to receive payments is established.

Changes in the fair value of financial assets at FVPL are recognised in profit or loss as applicable. Impairment losses (and reversal of impairment losses) on equity investments measured at FVOCI are not reported separately from other changes in fair value.

#### 權益工具投資

本集團以公允價值對所有權益工具投資進行後 續計量。如果本集團管理層選擇將權益工具投 資的公允價值利得和損失計入其他綜合收益, 則當終止確認該項投資時,不會將累計的公允 價值利得和損失重分類至損益。對於股利,當 本集團已確立收取股利的權利時,該等投資的 股利才作為其他利得而計入損益。

對於以公允價值計量且其變動計入損益的金融 資產,其公允價值變動計入損益。對於以公允 價值計量且其變動計入其他綜合收益的權益工 具投資,其減值損失(以及減值損失轉回)不在 其他公允價值變動外單獨列示。

## 2. SUMMARY OF SIGNIFICANT ACCOUNTING POLICIES (CONTINUED)

#### 2.11 Financial assets (Continued)

#### (d) Impairment

The Group assesses on a forward-looking basis the expected credit losses associated with its debt instruments carried at amortised cost and FVOCI. The impairment methodology applied depends on whether there has been a significant increase in credit risk. The details of impairment methodology refer to Note 3.1(b).

#### 2.12 Offsetting financial instruments

Financial assets and liabilities are offset and the net amount is reported in the balance sheet when there is a legally enforceable right to offset the recognised amounts and there is an intention to settle on a net basis or realise the asset and settle the liability simultaneously. The legally enforceable right must not be contingent on future events and must be enforceable in the normal course of business and in the event of default, insolvency or bankruptcy of the company or the counterparty.

#### 2.13 Inventories

Inventories are stated at the lower of cost and net realisable value. Cost is determined using the weighted average method. The cost of finished goods and work in progress comprises raw materials, direct labour, other direct costs and related production overheads (based on normal operating capacity). It excludes borrowing costs. Net realisable value is the estimated selling price in the ordinary course of business, less estimated cost to completion and applicable variable selling expenses.

#### 2.14 Trade receivables

Trade receivables are amounts due from customers for goods sold or services performed in the ordinary course of business. They are generally due for settlement within 120 days and therefore all classified as current.

Trade receivables are recognised initially at the amount of consideration that is unconditional unless they contain significant financing components, when they are recognised at fair value. The Group holds the trade receivables with the objective of collecting the contractual cash flows and therefore measures them subsequently at amortised cost using the effective interest method. See Note 3.1(b) for a description of the Group's impairment policies.

# 2. 重要會計政策摘要(續)

## 2.11 金融資產(續)

## (d) 減值

對於以攤餘成本計量和以公允價值計量且其變 動計入其他綜合收益的債務工具投資,本集團 就其預期信用損失做出前瞻性評估。減值方法 取決於其信用風險是否顯著增加。減值方法詳 見附註3.1(b)。

## 2.12 抵銷金融工具

當有法定可執行權力可抵銷已確認金額,並有 意圖按淨額基準結算或同時變現資產和結算負 債時,金融資產與負債可互相抵銷,並在資產 負債表報告其淨額。法定可執行權利必須不得 依賴未來事件而定,而在一般業務過程中以及 倘公司或對手方一旦出現違約、無償債能力或 破產時,這也必須具有約束力。

# 2.13 存貨

存貨按成本及可變現淨值兩者的較低者列賬。 成本利用加權平均法釐定。產成品及在產品的 成本包括原材料、直接勞工、其他直接成本和 相關的間接生產費用(依據正常營運能力)。這 不包括借款成本。可變現淨值為在日常經營活 動中的估計銷售價,減估計完成的成本及適用 的變動銷售費用。

## 2.14 應收賬款

應收賬款為在日常經營活動中就商品銷售或服 務執行而應收客戶的款項。應收賬款通常於 120日內結算,因此所有應收賬款均分類為流 動資產。

應收賬款按可無條件獲得的對價金額進行初始 確認,但當其包含重大融資成分時,按公允價 值進行初始確認。本集團持有應收賬款的目的 是收取合同現金流量,因此後續使用實際利率 法按攤餘成本計量應收賬款。關於本集團的減 值政策,請參見附註3.1(b)。

## 2. SUMMARY OF SIGNIFICANT ACCOUNTING POLICIES (CONTINUED)

#### 2.15 Cash and cash equivalents

In the consolidated statement of cash flows, cash and cash equivalents includes cash in hand, deposits held at call with banks and other short-term highly liquid investments with original maturities of three months or less.

#### 2.16 Share capital

Ordinary shares are classified as equity. Incremental costs directly attributable to the issue of new shares or options are shown in equity as a deduction, net of tax, from the proceeds.

#### 2.17 Trade payables

Trade payables are obligations to pay for goods or services that have been acquired in the ordinary course of business from suppliers. Trade payables are classified as current liabilities if payment is due within one year or less (or in the normal operating cycle of the business if longer). If not, they are presented as non-current liabilities.

Trade payables are recognised initially at fair value and subsequently measured at amortised cost using the effective interest method.

#### 2.18 Borrowings

Borrowings are recognised initially at fair value, net of transaction costs incurred. Borrowings are subsequently carried at amortised cost; any difference between the proceeds (net of transaction costs) and the redemption value is recognised in the income statement over the period of the borrowings using the effective interest method.

Borrowings are classified as current liabilities unless the Group has an unconditional right to defer settlement of the liability for at least 12 months after the end of the reporting period.

## 2. 重要會計政策摘要(續)

## 2.15 現金及現金等價物

在合併現金流量表中,現金及現金等價物包括 手頭現金、銀行通知存款及原到期為三個月或 以下的其他短期高流動性投資。

## 2.16 股本

普通股被分類為權益。直接歸屬於發行新股的 新增成本在權益中列為所得款的減少(扣除税 項)。

## 2.17 應付賬款

應付賬款為在日常經營活動中從供應商購買商 品或服務而應支付的債務。如應付賬款的支付 日期在一年或以內(如仍在正常經營周期中, 則可更長時間),其被分類為流動負債;否則 分類為非流動負債。

應付賬款以公允價值為初始確認,其後利用實 際利率法按攤銷成本計量。

## 2.18 借款

借款按公允價值並扣除產生的交易費用為初始 確認。借款其後按攤銷成本列賬;所得款(扣 除交易成本)與贖回價值的任何差額利用實際 利率法於借款期間內在利潤表確認。

除非本集團可無條件將負債的結算遞延至結算 日後最少12個月,否則借款分類為流動負債。

## 2. SUMMARY OF SIGNIFICANT ACCOUNTING POLICIES (CONTINUED)

#### 2.19 Borrowing costs

General and specific borrowing costs directly attributable to the acquisition, construction or production of qualifying assets, which are assets that necessarily take a substantial period of time to get ready for their intended use or sale, are added to the cost of those assets, until such time as the assets are substantially ready for their intended use or sale.

Investment income earned on the temporary investment of specific borrowings pending their expenditure on qualifying assets is deducted from the borrowing costs eligible for capitalisation.

All other borrowing costs are recognised in profit or loss in the period in which they are incurred.

#### 2.20 Current and deferred income tax

The tax expense for the period comprises current and deferred income tax. Tax is recognised in the income statement, except to the extent that it relates to items recognised in other comprehensive income or directly in equity. In this case the tax is also recognised in other comprehensive income or directly in equity, respectively.

#### (a) Current income tax

The current income tax charge is calculated on the basis of the tax laws enacted or substantively enacted at the balance sheet date in the countries where the Company and its subsidiaries, joint ventures and associates operate and generate taxable income. Management periodically evaluates positions taken in tax returns with respect to situations in which applicable tax regulation is subject to interpretation and considers whether it is probable that a taxation authority will accept an uncertain tax treatment. The Group measures its tax balances either based on the most likely amount or the expected value, depending on which method provides a better prediction of the resolution of the uncertainty.

## 2. 重要會計政策摘要(續)

## 2.19 借款成本

直接歸屬於收購、興建或生產合資格資產(指 必須經一段長時間處理以作其預定用途或銷售 的資產)的一般及指定借款成本,加入該等資 產的成本內,直至資產大致上備妥供其預定用 途或銷售為止。

就特定借款,因有待合資格資產的支出而臨時 投資賺取的投資收入,應自合資格資本化的借 款成本中扣除。

所有其他借款成本在產生期內的損益中確認。

## 2.20 當期及遞延所得税

本期間的税項支出包括當期和遞延税項。税項 在利潤表中確認,但與在其他綜合收益中或直 接在權益中確認的項目有關者則除外。在該情 況下,税項亦分別在其他綜合收益或直接在權 益中確認。

#### (a) 當期所得税

當期所得税支出根據本公司及其子公司、合營 及聯營企業經營及產生應課税收入的國家於資 產負債表日已頒布或實質上已頒布的税務法例 計算。管理層就適用税務法例解釋所規限的情 況定期評估報税表的狀況,並在適用情況下根 據預期須向税務機關支付的税款設定準備。本 集團根據最可能的金額或預期值計量其税收餘 額,取決於哪種方法可以更好地解決估計的不 確定性。

## 2. SUMMARY OF SIGNIFICANT ACCOUNTING POLICIES (CONTINUED)

#### 2.20 Current and deferred income tax (Continued)

#### (b) Deferred income tax

#### Inside basis differences

Deferred income tax is recognised, using the liability method, on temporary differences arising between the tax bases of assets and liabilities and their carrying amounts in the consolidated financial statements. However, deferred income tax liabilities are not recognised if they arise from the initial recognition of goodwill, the deferred income tax is not accounted for if it arises from initial recognition of an asset or liability in a transaction other than a business combination that at the time of the transaction affects neither accounting nor taxable profit or loss and does not give rise to equal taxable and deductible temporary differences. Deferred income tax is determined using tax rates (and laws) that have been enacted or substantively enacted by the balance sheet date and are expected to apply when the related deferred income tax asset is realised or the deferred income tax liability is settled.

Deferred income tax assets are recognised only to the extent that it is probable that future taxable profit will be available against which the temporary differences can be utilised.

#### **Outside basis differences**

Deferred income tax liabilities are provided on taxable temporary differences arising from investments in subsidiaries, associates and joint ventures, except for deferred income tax liability where the timing of the reversal of the temporary difference is controlled by the Group and it is probable that the temporary difference will not reverse in the foreseeable future.

Deferred income tax assets are recognised on deductible temporary differences arising from investments in subsidiaries, associates and joint ventures only to the extent that it is probable the temporary difference will reverse in the future and there is sufficient taxable profit available against which the temporary difference can be utilised.

#### (c) Offsetting

Deferred income tax assets and liabilities are offset where there is a legally enforceable right to offset current tax assets against current tax liabilities and where the deferred income tax assets and liabilities relate to income taxes levied by the same taxation authority on either the taxable entity or different taxable entities where there is an intention to settle the balances on a net basis.

# 2. 重要會計政策摘要(續)

#### 2.20 當期及遞延所得税(續)

#### (b) 遞延所得税

#### 內在差異

遞延所得税利用負債法確認資產和負債的税基 與資產和負債在合併財務報表的賬面值的差額 而產生的暫時性差異。然而,若遞延所得税負 債來自對商譽的初始確認,以及若遞延所得税負 來自在交易(不包括業務合併)中對資產或負 使的初始確認,而在交易時不影響會計損或 廣課税利潤或損失,不產生相等的暫時性負 處課税利潤或損失,不產生相等的暫時性差 具可前已頒布或實質上已頒布,並在有關的 疑 所得税資產實現或遞延所得税負債結算時預 期將會適用的税率(及法例)而釐定。

遞延所得税資產是就很可能有未來應課税利潤 而就此可使用暫時性差異而確認。

#### 外在差異

就子公司、聯營和合營投資產生的應課税暫時 性差異確認遞延所得税負債,但不包括本集團 可以控制暫時性差異的轉回時間以及暫時性差 異在可預見將來很可能不會轉回的遞延所得税 負債。

就子公司、聯營和合營投資產生的可扣減暫時 性差異確認遞延所得税資產,但只限於暫時性 差異很可能在將來轉回,並有充足的應課税利 潤抵銷可用的暫時性差異。

## (c) 抵銷

當有法定可執行權力將當期税項資產與當期税 務負債抵銷,且遞延所得税資產和負債涉及由 同一税務機關對應課税主體或不同應課税主體 但有意向以淨額基準結算所得税結餘時,則可 將遞延所得税資產與負債互相抵銷。

## 2. SUMMARY OF SIGNIFICANT ACCOUNTING POLICIES (CONTINUED)

#### 2.21 Employee benefits

#### (a) Short-term compensation

Short-term compensation includes salaries, bonuses, allowances and subsidies, staff welfare etc. When an employee has rendered service to the Group during the reporting period, the Group shall recognise the short-term compensation actually incurred as a liability and charge to the cost of an asset or to profit or loss in the same period.

#### (b) Pension obligations

The Group participates in a number of defined contribution plans in Mainland China and Hong Kong. The pension plans are generally funded by payments from employees and relevant group companies. The Group pays contributions to the pension plans which are calculated as a certain percentage of the employees' salaries.

The Group has no legal or constructive obligations to make further payments once the required contributions have been paid, even if the plans do not hold sufficient assets to pay all employees the benefits relating to employee service in the current and prior periods. The contributions are recognised as employee benefit expenses when they are due. Prepaid contributions are recognised as an asset to the extent that a cash refund or a reduction in the future payments is available.

The corporate annuity plan set up by the Group in accordance with State's corporate annuity regulations apart from basic pensions. The annuity is accrued for employees participate in the corporate annuity plan by the Group in proportion to the payroll. During the accounting period in which employees provide services, the amount calculated in line with the above-mentioned proportion is recognized as liabilities and is included into profit or loss or the cost of relevant assets for the current period refer to Note 31.

#### (c) Other employee benefits

Other employee benefits include termination benefits which are payable whenever an employee accepts voluntary redundancy in exchange for these benefits. In the case of an offer made to encourage voluntary redundancy, the termination benefits are measured based on the number of employees expected to accept the offer. Benefits falling due more than 12 months after the end of the reporting period are discounted to their present value.

# 2. 重要會計政策摘要(續)

## 2.21 職工福利

## (a) 短期薪酬

短期薪酬包括工資、獎金、津貼和補貼、職工 福利費等。本集團在職工提供服務的報告期 內,將實際發生的短期薪酬確認為負債,並計 入相關資產成本或當期損益。

## (b) 退休金債務

本集團參與中國內地和香港的多個供款計劃。 退休金計劃中的資金主要由公司職工和集團內 各相關公司提供。本集團向該計劃的供款按照 職工工資的一定比例計算。

本集團根據供款計劃支付供款後,即使該些計 劃並無持有足夠資產向所有職工就其在當期及 以往期間的服務支付福利,本集團亦無法定或 推定債務支付進一步供款。供款在應付時確認 為職工福利費用。預付供款按照現金退款或可 減少未來付款而確認為資產。

本集團依據國家企業年金制度的相關政策建立 企業年金計劃,對於符合相應條件的職工按照 其工資總額的一定比例計提年金。在相應職工 提供服務的會計期間,根據上述比例計算應繳 納的金額確認為負債,計入當期損益或相關資 產成本,請參見附註31。

## (c) 其他職工福利

其他職工福利包括離崗職工福利,即職工接受 自願離崗而換取的福利。在鼓勵職工自願離崗 的要約情況下,按預期接受要約的職工數目計 算,在報告期末後超過12個月支付的福利應 折現為現值。

## 2. SUMMARY OF SIGNIFICANT ACCOUNTING POLICIES (CONTINUED)

#### 2.22 Provision

Provisions are recognised when the Group has a present legal or constructive obligation as a result of past events; it is probable that an outflow of resources will be required to settle the obligation; and the amount has been reliably estimated. Provisions are not recognised for future operating losses.

Where there are a number of similar obligations, the likelihood that an outflow will be required in settlement is determined by considering the class of obligations as a whole. A provision is recognised even if the likelihood of an outflow with respect to any one item included in the same class of obligations may be small.

Provisions are measured at the present value of the expenditures expected to be required to settle the obligation using a pre-tax rate that reflects current market assessments of the time value of money and the risks specific to the obligation. The increase in the provision due to passage of time is recognised as interest expense.

#### 2.23 Revenue recognition

The Group recognises revenue when it satisfies a performance obligation by transferring control over a product or service to a customer.

#### (a) Sale of goods — wholesale

The Group manufactures and sells a range of healthcare products and Chinese medicines to wholesalers. Sales are recognised when control of the products has transferred, being when the products are delivered to the wholesaler, the wholesaler has full discretion over the channel and price to sell the products, and there is no unfulfilled obligation that could affect the wholesaler's acceptance of the products. Delivery occurs when the products have been shipped to the specific location, the risks of obsolescence and loss have been transferred to the wholesaler, and either the wholesaler has accepted the products in accordance with the sales contract, the acceptance provisions have lapsed, or the Group has objective evidence that all criteria for acceptance have been satisfied.

Revenue from these sales is recognised based on the price specified in the contract, net of the estimated discounts. And revenue is only recognised to the extent that it is highly probable that a significant reversal will not occur.

## 2. 重要會計政策摘要(續)

#### 2.22 準備

當本集團因已發生的事件而產生現有的法律或 推定債務:很可能需要有資源的流出以結算債 務:及金額已被可靠估計時,當確認準備。但 本集團不會就未來經營虧損確認準備。

如有多項類似債務,其需要在結算中有資源流 出的可能性,則可根據債務的類別整體考慮。 即使在同一債務類別所包含的任何一個項目相 關的資源流出的可能性極低,仍須確認準備。

準備採用税前利率按照預期需結算有關債務的 支出現值計量,該利率反映當時市場對貨幣時 間值和有關債務固有風險的評估。隨著時間過 去而增加的準備確認為利息支出。

## 2.23 收入確認

本集團在商品或服務的控制權被轉移至客戶, 履約義務得以滿足時確認收入。

#### (a) 貨物銷售一批發

本集團生產中藥產品和保健品並銷售予經銷 商。當產品控制權已轉移,產品已交付予批發 商,批發商對銷售產品的渠道和價格擁有完全 決定權,且不存在可能影響批發商對產品接收 的未履行債務時,本集團即確認產品銷售收 入。當產品已運至指定地點,過期和損失風險 已轉讓予批發商,而批發商已根據銷售合同接 收產品、或所有驗收條款已失效,或本集團有 客觀證據顯示所有接收條款已經履行後,才算 滿足貨品已交付的條件。

銷售收入是根據合同約定的價格扣除估計的折 扣後確認。並且僅當極可能不會發生重大轉回 時才確認收入。

## 2. SUMMARY OF SIGNIFICANT ACCOUNTING POLICIES (CONTINUED)

#### 2.23 Revenue recognition (Continued)

#### (a) Sale of goods — wholesale (Continued)

A receivable is recognised when the goods are delivered as this is the point in time that the consideration is unconditional because only the passage of time is required before the payment is due.

After signing contracts with wholesalers and receiving orders, the Group recognizes the amount of contract consideration received from the wholesalers as contract liabilities before delivering products to wholesalers.

#### (b) Sale of goods — retail

The Group also sells products to individual customers through its retail outlets. Revenue from the sale of goods is recognised when a group entity sells a product to the customer.

For retail sales, the Group operates a chain of retail outlets for selling products. Sales of goods are recognised when a group entity sells a product to the customer. Payment of the transaction price is due immediately. Retail sales are usually in cash or by credit card.

#### (c) Advertising services

Revenue from providing advertising services is recognised in the accounting period in which the services are rendered. For fixed-price contracts, revenue is recognised based on the actual service provided to the end of the reporting period as a proportion of the total services to be provided, because the customer receives and uses the benefits simultaneously. This is determined based on the stage of completion of service according to contractual agreement or by the reference to the percentage of completion method. Under this method, the percentage of completion is identified with proportion of incurred contract costs to estimated total cost. Advertising services have been completed within the reporting period.

#### (d) Services income

The Group provides Chinese medical consultation and treatments in retail outlets. Service income is recognised over-time in which the service is provided to the customer and it is settled in cash or by credit card.

## 2. 重要會計政策摘要(續)

## 2.23 收入確認(續)

#### (a) 貨物銷售一批發(續)

本集團在貨品交付時確認應收款,因為此時收 回對價的權利是無條件的,本集團僅需等待客 戶付款。

本集團在與經銷商簽訂合同並收到訂單但未向 經銷商交付產品之前,將已從經銷商收取的合 同對價金額確認為合同負債。

#### (b) 貨物銷售一零售

本集團還透過連鎖零售商舖銷售產品予個人消 費者。集團實體在產品出售給客戶時確認產品 銷售收入。

零售方面,本集團透過連鎖零售商舖銷售產 品。銷售貨品於集團實體向客戶銷售產品時確 認,並應立即支付交易價款。零售通常以現金 或信用卡結付。

#### (c) 廣告服務

提供廣告服務的收入於提供服務的會計期間內 確認。對於固定價格合同,由於客戶接受服務 的同時亦使用服務,本集團按截至報告期末實 際提供的服務所佔將提供的全部服務的比例確 認收入。該比例是基於合同約定的完成服務的 階段或參照完工百分比(根據已發生成本費用 佔預計總成本費用的比例來確定完工進度)來 確定。廣告服務均已在報告期內完成。

## (d) 服務收入

本集團於其零售商舖提供中醫診療。服務收益 於向客戶提供服務的會計期間確認,以現金或 信用卡結付。

## 2. SUMMARY OF SIGNIFICANT ACCOUNTING POLICIES (CONTINUED)

#### 2.23 Revenue recognition (Continued)

#### (e) Royalty fee income

Royalty fee income is based on pre-determined rates on the total turnover of entities outside Mainland China for them to use the "Tong Ren Tang" brand name. Royalty fee is recognised on an accrual basis upon sales recognised by the entities outside Mainland China.

#### (f) Financing components

The Group does not expect to have any contracts where the period between the transfer of the promised goods or services to the customer and payment by the customer exceeds one year. As a consequence, the Group does not adjust any of the transaction prices for the time value of money.

#### 2.24 Earnings per share

#### (a) Basic earnings per share

Basic earnings per share is calculated by dividing:

- the profit attributable to owners of the Company, excluding any costs of servicing equity other than ordinary shares
- by the weighted average number of ordinary shares outstanding during the financial year, adjusted for bonus elements in ordinary shares issued during the year and excluding treasury shares.

#### (b) Diluted earnings per share

Diluted earnings per share adjusts the figures used in the determination of basic earnings per share to take into account:

- the after-income tax effect of interest and other financing costs associated with dilutive potential ordinary shares, and
- the weighted average number of additional ordinary shares that would have been outstanding assuming the conversion of all dilutive potential ordinary shares.

## 2. 重要會計政策摘要(續)

## 2.23 收入確認(續)

### (e) 品牌使用費收入

品牌使用費收入乃就中國內地以外實體使用 「同仁堂」品牌,根據其營業額按預定費率收 取,品牌使用費於中國內地以外實體確認銷售 時按應付基準確認收入。

#### (f) 融資因素

本集團預計合同中承諾向客戶交付貨品或提供 服務的時間與客戶付款的時間間隔不會超過一 年。因此,本集團不因貨幣時間價值而調整任 何交易價格。

## 2.24 每股收益

(a)	基本每股收益		
基本	每股收益計算根據	:	

- 歸屬於本公司所有者的利潤,不包括普 通股以外的其他服務權益成本
- 除以扣除庫存股後並包含本年因兑現獎 勵的當年發行在外的普通股的加權平均 數。

#### (b) 攤薄每股收益

.

攤薄每股收益考慮下列因素調整基本每股收益 計算依據:

- 與攤薄潛在普通股相關的税後利息和其 他財務成本,以及
- 假定攤薄潛在普通股轉換為已發行普通 股而增加的普通股股數的加權平均數之 和。

## 2. SUMMARY OF SIGNIFICANT ACCOUNTING POLICIES (CONTINUED)

#### 2.25 Dividend income

Dividends are received from financial assets measured at FVPL and at FVOCI. Dividends are recognised as other income and gains, net in profit or loss when the right to receive payment is established.

#### 2.26 Interest income

Interest income on financial assets at amortised cost calculated using the effective interest method is recognised in profit or loss as part of finance income, net. Any other interest income is included in other income and gains, net.

Interest income is calculated by applying the effective interest rate to the gross carrying amount of a financial asset except for financial assets that subsequently become credit-impaired. For credit-impaired financial assets the effective interest rate is applied to the net carrying amount of the financial asset (after deduction of the loss allowance).

#### 2.27 Leases

Leases are recognised as a right-of-use asset and a corresponding liability at the date at which the leased asset is available for use by the Group.

The Group leases various property, plant and land use rights. Rental contracts are typically made for fixed periods of 6 months to 50 years, but may have extension options.

Contracts may contain both lease and non-lease components. The Group allocates the consideration in the contract to the lease and non-lease components based on their relative stand-alone prices. However, for leases of real estate for which the Group is a lessee, it has elected not to separate lease and non-lease components and instead accounts for these as a single lease component.

Lease terms are negotiated on an individual basis and contain a wide range of different terms and conditions. The lease agreements do not impose any covenants other than the security interests in the leased assets that are held by the lessor. Leased assets may not be used as security for borrowing purposes.

# 2. 重要會計政策摘要(續)

## 2.25 股利收入

股利源自以公允價值計量且其變動計入損益的 金融資產以及以公允價值計量且其變動計入其 他綜合收益的金融資產。當本集團已確立收取 股利的權利時,股利才作為其他收益及利得 一淨額而計入損益。

## 2.26 利息收入

按實際利率法計算的以攤餘成本計量的金融資 產利息收益於損益中確認為財務收入 — 淨額 的一部分。所有其他利息收益計入其他收 益/利得 — 淨額。

除後續會發生信用減值的金融資產外,按金融 資產的賬面餘額和實際利率計算利息收益。對 已發生信用減值的金融資產,按照其扣除減值 準備的賬面餘額和實際利率計算利息收益。

## 2.27 租賃

在本集團可使用租賃資產時,確認一項使用權 資產和相應的負債。

本集團租賃了不動產、廠房和土地使用權。租 賃合同通常是固定期限,6個月至50年不等, 還可能包含續租選擇權。

合同可能包含租賃組成部分和非租賃組成部 分。本集團基於各租賃組成部分與非租賃組成 部分的單獨價格相對比例分攤合同對價。不 過,對於本集團作為承租人的房地產租賃,本 集團已選擇不拆分租賃組成部分與非租賃組成 部分,而是將其作為一項單一的租賃組成部分 進行會計處理。

租賃期限應在每項租賃的基礎上進行商談,並 可能包含不同的條款和條件。租賃協議不應包 含出租人持有的租賃資產的擔保利息之外的任 何契約。租賃資產不得用作借款擔保。

## 2. SUMMARY OF SIGNIFICANT ACCOUNTING POLICIES (CONTINUED)

#### 2.27 Leases (Continued)

Assets and liabilities arising from a lease are initially measured on a present value basis. Lease liabilities include the net present value of the following lease payments:

- fixed payments (including in-substance fixed payments), less any lease incentives receivable
- variable lease payments that are based on an index or a rate, initially measured using the index or rate as at the commencement date
- amounts expected to be payable by the Group under residual value guarantees
- the exercise price of a purchase option if the Group is reasonably certain to exercise that option, and
- payments of penalties for terminating the lease, if the lease term reflects the Group exercising that option.

Lease payments to be made under reasonably certain extension options are also included in the measurement of the liability.

The lease payments are discounted using the interest rate implicit in the lease. If that rate cannot be readily determined, which is generally the case for leases in the Group, the lessee's incremental borrowing rate is used, being the rate that the individual lessee would have to pay to borrow the funds necessary to obtain an asset of similar value to the right-of-use asset in a similar economic environment with similar terms, security and conditions.

## 2. 重要會計政策摘要(續)

## 2.27 租賃(續)

租賃產生的資產和負債在現值基礎上進行初始 計量。租賃負債包括下列租賃付款額的淨現 值:

- 固定付款額(包括實質固定付款額),扣
   除任何應收的租賃激勵
- 基於指數或比率確定的可變租賃付款額, 採用租賃期開始日的指數或比率進行初 始計量
- 本集團根據餘值擔保預計應付的金額
- 本集團合理確定將行使的購買選擇權的 行權價格;以及
- 在租賃期反映出本集團將行使選擇權的 情況下終止租賃的罰款金額。

當本集團合理確定將行使續租選擇權時,租賃 付款額也納入負債的計量中。

租賃付款額按照租賃內含利率折現。本集團的 租賃內含利率通常無法直接確定,在此情況 下,則應採用承租人的增量借款利率,即承租 人為在類似經濟環境下獲得與使用權資產價值 相近的資產,在類似期間以類似抵押條件借入 資金而必須支付的利率。

## 2. SUMMARY OF SIGNIFICANT ACCOUNTING POLICIES (CONTINUED)

#### 2.27 Leases (Continued)

To determine the incremental borrowing rate, the Group:

- where possible, uses recent third-party financing received by the individual lessee as a starting point, adjusted to reflect changes in financing conditions since third party financing was received
- uses a build-up approach that starts with a risk-free interest rate adjusted for credit risk for leases held by the Group, which does not have recent third party financing, and
- makes adjustments specific to the lease, e.g. term, country, currency and security.

The Group is exposed to potential future increases in variable lease payments based on an index or rate, which are not included in the lease liability until they take effect. When adjustments to lease payments based on an index or rate take effect, the lease liability is reassessed and adjusted against the right-of-use asset.

Lease payments are allocated between principal and finance cost. The finance cost is charged to profit or loss over the lease period so as to produce a constant periodic rate of interest on the remaining balance of the liability for each period.

Right-of-use assets are measured at cost comprising the following:

- the amount of the initial measurement of lease liability
- any lease payments made at or before the commencement date
   less any lease incentives received
- any initial direct costs, and
- restoration costs.

Right-of-use assets are generally depreciated over the shorter of the asset's useful life and the lease term on a straight-line basis. If the Group is reasonably certain to exercise a purchase option, the right-of-use asset is depreciated over the underlying asset's useful life.

## 2. 重要會計政策摘要(續)

## 2.27 租賃(續)

為確定增量借款利率,本集團:

- 在可能的情況下,以承租人最近收到的 第三方融資為起點,並進行調整以反映 融資條件自收到第三方融資後的變化
- 對於近期未獲得第三方融資的本集團持 有的租賃,採用以無風險利率為起點的 累加法,並按照租賃的信用風險進行調 整;並
- 針對租賃做出特定調整,例如租賃期、 國家、貨幣及抵押。

本集團未來可能會面臨基於指數或利率確定的 可變租賃付款額增加的風險,這部分可變租賃 付款額在實際發生時納入租賃負債。當基於指 數或利率對租賃付款額進行調整時,租賃負債 應予以重估並根據使用權資產調整。

租賃付款額在本金和財務費用之間進行分攤。 財務費用在租賃期限內計入損益,以按照固定 的周期性利率對各期間負債餘額計算利息。

使用權資產按照成本計量,包括:

- 租賃負債初始計量金額
- 在租賃期開始日或之前支付的租賃付款 額,扣除收到的租賃激勵
- 任何初始直接費用,以及
- 復原成本。

使用權資產一般在資產的使用壽命與租賃期兩 者孰短的期間內按直線法計提折舊。如本集團 合理確定會行使購買權,則在標的資產的使用 壽命期間內對使用權資產計提折舊。

## 2. SUMMARY OF SIGNIFICANT ACCOUNTING POLICIES (CONTINUED)

#### 2.27 Leases (Continued)

Payments associated with short-term leases and all leases of low-value assets are recognised on a straight-line basis as an expense in profit or loss. Short-term leases are leases with a lease term of 12 months or less without a purchase option.

Lease income from operating leases where the Group is a lessor is recognised in income on a straight-line basis over the lease term.

#### 2.28 Dividend distribution

Provision is made for the amount of any dividend declared, being appropriately authorised and no longer at the discretion of the entity, on or before the end of the reporting period but not distributed at the end of the reporting period.

#### 2.29 Government grants

Grants from the government are recognised at their fair value where there is a reasonable assurance that the grant will be received and the Group will comply with all attached conditions.

Government grants relating to costs are deferred and recognised in the income statement over the period necessary to match them with the costs that they are intended to compensate.

Government grants relating to the purchase of property, plant and equipment are included in non-current liabilities as deferred income government grants and are credited to the income statement on a straight-line basis over the expected lives of the related assets.

## 2. 重要會計政策摘要(續)

## 2.27 租賃(續)

與短期租賃和低價值資產租賃相關的付款額按 照直線法確認為費用,計入損益。短期租賃是 指租賃期限為12個月或不足12個月的沒有購 買選擇權的租賃。

本集團作為出租人的經營租賃收入在租賃期內 按直線法確認為收入。

#### 2.28 股息分派

在報告期末尚未分派且已宣告發放並經過適當 授權不再由實體決定的股息需在報告期末或之 前予以計提。

#### 2.29 政府補助

當能夠合理地保證政府補助將可收取,而本集 團將會符合所有附帶條件時,將政府提供的補 助按其公允價值確認入賬。

與成本有關之政府補助遞延入賬,並按擬補償 之成本配合其所需期間在利潤表中確認。

與購買房屋及建築物、廠房及設備有關之政府 補助列入非流動負債作為遞延收入 — 政府補 助,並按有關資產之預計年期以直線法在利潤 表確認。

## 3. FINANCIAL RISK MANAGEMENT

#### 3.1 Financial risk factors

The Group's activities expose it to a variety of financial risks: market risk (including foreign exchange risk and interest rate risk), credit risk and liquidity risk. The Group's overall risk management programme focuses on the unpredictability of financial markets and seeks to minimise potential adverse effects on the Group's financial performance. Risk management is carried out by management of each individual entity within the Group.

#### (a) Market risk

#### (i) Foreign exchange risk

The Group operates on an international basis and foreign exchange risk arises from commercial transactions, recognised assets and liabilities and net investments in foreign operations, primarily with respect to the Hong Kong Dollar ("**HKD**").

The Group currently does not have a foreign currency hedging policy. The Group manages its foreign exchange risk by closely monitoring the movement of the foreign currency rates.

The foreign exchange is mainly as a result of foreign exchange gains/ losses on translation of HKD — denominated financial instruments held by group entities established in Mainland China whose functional currency is Renminbi and translation of Renminbi-denominated financial instruments held by entities incorporated in Hong Kong whose functional currency is HKD. If the respective functional currency of the Group's entities had strengthened/weakened by 5% against the relevant foreign currencies, with all other variables held constant, the profit before income tax for the year ended 31 December 2021 and 2020 would increase/ decrease as follows:

## 3. 財務風險管理

## 3.1 財務風險因素

本集團的活動承受著多種的財務風險:市場風險(包括外匯風險及利率風險)、信用風險及流動性風險。本集團的整體風險管理計劃專注於財務市場的不可預測性,並尋求盡量減低對本集團財務表現的潛在不利影響。風險管理由本集團內每個實體的管理層實施。

#### (a) 市場風險

## (i) 外匯風險

本集團在全球範圍內開展業務活動,外匯風險 來自貿易業務、已確認的資產和負債以及境外 經營淨投資,主要涉及港幣。

本集團現時並無任何外幣對沖政策。本集團主 要通過密切關注匯率變動來應對外匯風險。

外匯風險主要是由於換算中國內地註冊公司 (其功能貨幣為人民幣)所持港幣計價的金融工 具及中國香港註冊公司(其功能貨幣為港幣) 所持人民幣計價的金融工具的外匯收益/損失 所致。倘本集團實體各自的功能貨幣兑有關外 幣升值/貶值5%,而所有其他變量保持不變, 則截至二零二一年十二月三十一日及二零二零 年十二月三十一日止年度的除所得税前利潤增 加/減少幅度如下:

	2021		202	0	
	Increase/(	decrease)	Increase/(c	lecrease)	
	on profit befo	re income tax	on profit before income ta		
	if exchange ra	tes change by	if exchange rates change by		
	倘匯率出現下列變動,		倘匯率出現下列變動,		
	除所得税前利潤	將增加/(減少)	除所得税前利潤淵	将增加/(減少)	
	+5%	-5%	+5%	-5%	
	RMB'000	RMB'000	RMB'000	RMB'000	
	人民幣千元 人民幣千元		人民幣千元	人民幣千元	
HKD 港幣	34,031	(34,031)	25,127	(25,127)	

## 3. FINANCIAL RISK MANAGEMENT (CONTINUED)

- 3.1 Financial risk factors (Continued)
- (a) Market risk (Continued)

#### (ii) Interest rate risk

The Group's interest rate risk arises from long-term borrowings. Borrowings obtained at variable rates expose the Group to cash flow interest rate risk which is partially offset by cash held at variable rates. Borrowings obtained at fixed rates expose the Group to fair value interest rate risk. The interest rates and repayment terms of the Group's borrowings are disclosed in Note 19. As at 31 December 2021 and 2020, the operating cash flows are substantially independent of changes in market interest rates. The current debt level of the Group is relatively low and the exposure to the fair value interest rate risk is limited.

The management of the Group monitors the interest rate exposure regularly. The Group has not used any interest rate swaps to hedge its exposure to interest rate risk.

#### (b) Credit risk

#### (i) Risk Management

Credit risk is managed on group basis. Credit risk arises from cash and cash equivalents and deposits with banks and financial institutions, as well as credit exposures to wholesale and retail customers, including outstanding receivables and committed transactions.

Cash at bank and short-term bank deposits are deposited with highcredit-quality financial institutions. The Group has policies that limit the amount of credit exposure to any financial institution. As at 31 December 2021, majority of the bank deposits are placed with state-owned banks and listed financial institutions, which are at lower credit risk.

## 3. 財務風險管理(續)

## 3.1 財務風險因素(續)

(a) 市場風險(續)

#### (ii) 利率風險

本集團的利率風險來自長期借款。以浮動利率 獲得的借款令本集團承受現金流量利率風險, 部分為按浮動利率持有的現金所抵銷。以固定 利率獲得的借款令本集團承受公允價值利率風 險。本集團借款的利率及償還條款已在附註19 中予以披露。於二零二一年十二月三十一日及 二零二零年十二月三十一日,經營現金流量基 本不受市場利率變動的影響。本集團當前債務 水平相對較低,且面對之公允價值利率風險有 限。

本集團管理層定期監控利率風險。本集團並無使用利率掉期來規避利率風險。

# (b) 信用風險(i) 風險管理

信用風險是按照組合方式管理。信用風險來自 現金及現金等價物和銀行與財務機構的存款, 亦有來自批發和零售客戶的信用風險,包括未 償付的應收款和已承諾交易。

銀行活期存款及短期銀行存款僅存於高信用素 質的財務機構。本集團有政策限定任何財務機 構的信用額度。於二零二一年十二月三十一 日,主要的銀行存款均存於國有銀行和上市金 融機構,該部分存款的信用風險較低。

As at 31 De 於十二月三	
2021	2020
<b>RMB′000</b> 人民幣千元	RMB′000 人民幣千元
3,617,826 130,523	3,263,751 137,676
	3.401.427
	於十二月三 2021 RMB′000 人民幣千元 <b>3,617,826</b>

## 3. FINANCIAL RISK MANAGEMENT (CONTINUED)

- 3.1 Financial risk factors (Continued)
- (b) Credit risk (Continued)
- (ii) Impairment of financial assets

#### Trade and bills receivables

The Group applies the IFRS 9 simplified approach to measuring expected credit losses which uses a lifetime expected loss allowance for all trade and bills receivables.

Based on shared credit risk characteristics, the assessment of a significant increase in credit risk is performed on either an individual basis or a collective basis. When the assessment is performed on a collective basis, the expected loss rates are based on the corresponding historical credit losses experienced within this period. The historical loss rates are adjusted to reflect current and forward-looking information on macroeconomic factors affecting the ability of the customers to settle the receivables.

• Measurement of expected credit loss on individual basis

The trade receivables relating to customers with known financial difficulties or with significant doubt on collection of receivables are assessed individually for provision for impairment allowance. As at 31 December 2021, the balance of individually assessed receivables was RMB6,706,000 and the loss allowance in respect of individually assessed receivables was RMB6,706,000.

• Measurement of expected credit loss on collective basis Expected credit losses are also estimated by grouping the remaining receivables based on shared credit risk characteristics and collectively assessed for the likelihood of loss allowance for each group. During the year ended 31 December 2021, the impairment provision of bill receivables is immaterial, because they have a low risk of default and the issuer has a strong capacity to meet its contractual cash flow obligations in the near term. Taking into account the nature of the customer, its geographical location and its ageing category, the remaining trade receivables are grouped to the following classes and applying expected credit loss rates to the respective gross carrying amounts of the trade receivables.

# 3. 財務風險管理(續)

## 3.1 財務風險因素(續)

(b) 信用風險(續)

#### (ii) 金融資產的減值

應收賬款及票據

本集團採用國際財務報告準則第9號的簡化方 法計量預期信用損失,即對所有應收賬款及票 據確認整個存續期的預期損失撥備。

按照相同的信用風險特徵,以單獨基準或集體 基準對應收賬款信用風險顯著上升進行評估。 當按集體基準評估時,預期信用損失率基於期 間發生的相應歷史信用損失確定。本集團調整 了歷史信用損失率,以反映影響客戶應收款結 算能力的當前和前瞻性宏觀經濟因素信息。

按個別基準計量預期信用損失
 與已知財務困難或應收賬款收回存在重大疑慮
 的客戶相關的應收款項單獨評估減值準備。於
 二零二一年十二月三十一日,單獨評估的應收

二零二一年十二月三十一日,單獨評估的應收 款項為人民幣6,706,000元,相關的損失撥備餘 額為人民幣6,706,000元。

#### 按集體基準計量預期信用損失

本集團還按照相同的信用風險特徵將剩餘應收 款項分組並按組合估計預期信用損失,評估損 失撥備概率。截至二零二一年十二月三十一日 止年度,由於違約風險較低並且發行人具備可 在短期內履行合同現金流義務的較強能力,應 收票據預期信用損失不重大。在綜合考慮客戶 性質、地理位置及賬齡類別後,將剩餘應收賬 款分為以下組合,按照相應的應收賬款賬面價 值總額採用預期信用損失率進行計算。

# 3. FINANCIAL RISK MANAGEMENT (CONTINUED)

#### 3.1 Financial risk factors (Continued)

(b) Credit risk (Continued)

.

## (ii) Impairment of financial assets (Continued)

Trade and bills receivables (Continued)

Measurement of expected credit loss on collective basis (Continued)

# 3. 財務風險管理(續)

- 3.1 財務風險因素(續)
- (b) 信用風險(續)
- (ii) 金融資產的減值(續)

應收賬款及票據(續)

• 按集體基準計量預期信用損失(續)

<b>At 31 December 2021</b> 於二零二一年十二月三十一日	Expected loss rate 預期損失率	Loss allowance 損失撥備 RMB′000 人民幣千元
The Company and subsidiaries established in Mainland China		
本公司及中國內地子公司		
Within 4 months 四個月以內	1.9%	4,472
Over 4 months but within 1 year 四個月至一年	10.5%	5,841
Over 1 year but within 2 years 一年至二年	29.1%	2,601
Over 2 years but within 3 years 二年至三年	54.6%	3,181
Over 3 years 三年以上	100.0%	31,425
		47,520
Tong Ren Tang Chinese Medicine and its subsidiaries 同仁堂國藥及其子 — third parties 第三方 Within 4 months 四個月以內 Over 4 months but within 1 year 四個月至一年 Over 1 year but within 2 years 一年至二年	子公司 2.3% 2.4% 2.4%	8,626 513 101
		9,240

# 3. FINANCIAL RISK MANAGEMENT

(CONTINUED)

- 3.1 Financial risk factors (Continued)
- (b) Credit risk (Continued)
- (ii) Impairment of financial assets (Continued)

Trade and bills receivables (Continued)

 Measurement of expected credit loss on collective basis (Continued)

# 3. 財務風險管理(續)

#### 3.1 財務風險因素(續)

- (b) 信用風險(續)
- (ii) 金融資產的減值(續)

應收賬款及票據(續)

• 按集體基準計量預期信用損失(續)

At 31 December 2020 於二零二零年十二月三十一日	Expected loss rate 預期損失率	Loss allowance 損失撥備 RMB'000 人民幣千元
The Company and subsidiaries established in Mainland China		
本公司及中國內地子公司		
Within 4 months 四個月以內	1.8%	5,934
Over 4 months but within 1 year 四個月至一年	8.8%	2,828
Over 1 year but within 2 years 一年至二年	29.5%	4,84
Over 2 years but within 3 years 二年至三年	54.6%	22,582
Over 3 years 三年以上	100.0%	21,428
		57,613
Tong Ren Tang Chinese Medicine and its subsidiaries 同仁堂國藥及其子公司		
— third parties 第三方		
Within 4 months 四個月以內	0.0%	2 <u>3 5 1 2 5</u>
Over 4 months but within 1 year 四個月至一年	4.0%	90
Over 1 year but within 2 years 一年至二年	4.0%	20
	and Martin Street	
		116

Given there is no history of significant defaults from related parties of Beijing Tong Ren Tang Chinese Medicine Company Limited (**"Tong Ren Tang Chinese Medicine"**) and its subsidiaries and insignificant impact from forward-looking estimates, the assessed expected credit losses are not material. As at 31 December 2021, the loss allowance for Tong Ren Tang Chinese Medicine and its subsidiaries in respect of the trade receivables due from related parties was RMB20,000 (31 December 2020: RMB947,000). 鑒於過去北京同仁堂國藥有限公司(「同仁堂國 藥」)及其子公司關聯方無重大違約且前瞻性估 計的影響不重大,因此關聯方應收賬款的預期 信用損失不重大。於二零二一年十二月三十一 日,同仁堂國藥及其子公司關聯方應收賬款損 失撥備為人民幣20,000元(二零二零年十二月 三十一日:人民幣947,000元)。

Please refer to Note 13 for details.

詳情請參閱附註13。

## 3. FINANCIAL RISK MANAGEMENT (CONTINUED)

- 3.1 Financial risk factors (Continued)
- (b) Credit risk (Continued)
- (ii) Impairment of financial assets (Continued)

#### Other financial assets at amortised cost

For other financial assets at amortised cost, the Group recognises a loss allowance equal to 12-month expected credit losses unless there has been a significant increase in credit risk of the financial assets since initial recognition, in which case the loss allowance is measured at an amount equal to lifetime expected credit losses. During the year ended 31 December 2021, the impairment provision is determined based on the 12-month expected credit losses which is immaterial.

#### Bill receivables at FVOCI

The Group applies the IFRS 9 simplified approach which uses a lifetime expected loss allowance for bills receivables at FVOCI. During the year ended 31 December 2021, the impairment provision of bill receivables at FVOCI is not material.

#### (c) Liquidity risk

The Group's policy is to maintain sufficient cash and cash equivalents or have available funding through adequate amount of committed credit facilities to meet its working capital requirements. The amounts of borrowings and undrawn credit facilities at the balance sheet date are disclosed in Note 19 and Note 35 respectively.

Trade and bills payables and other payables are normally expected to be settled within one year after receipt of goods or services, while generally no specific credit period is granted by the suppliers.

## 3. 財務風險管理(續)

#### 3.1 財務風險因素(續)

- (b) 信用風險(續)
- (ii) 金融資產的減值(續)

以攤餘成本計量的其他金融資產

對於以攤餘成本計量的其他金融資產,本集團 根據12個月預期信用損失進行計量,除非信 用風險自初始確認後顯著增加,將按照整個存 續期的預期損失計提損失撥備。截至二零二一 年十二月三十一日止年度,減值撥備根據12 個月預期信用損失進行計量,預期信用損失不 重大。

以公允價值計量且其變動計入其他綜合收益的 應收票據

本集團採用國際財務報告準則第9號的簡化方法,對以公允價值計量且其變動計入其他綜合 收益的應收票據確認整個存續期的預期損失撥 備。截至二零二一年十二月三十一日止年度, 以公允價值計量且其變動計入其他綜合收益的 應收票據預期信用損失不重大。

## (c) 流動性風險

本集團的政策是持有充足的現金和現金等價物,或擁有足夠的已承諾信貸額度以獲得資金 來滿足對營運資金需求的承諾。於資產負債表 日,借款在附註19中予以披露,尚未使用的 信貸額度在附註35中予以披露。

一般來說,供應商不會給予特定信用期,但是 相應應付賬款及票據和其他應付款通常在收到 貨物或者服務後的一年內支付。

## 3. FINANCIAL RISK MANAGEMENT (CONTINUED)

#### 3.1 Financial risk factors (Continued)

#### (c) Liquidity risk (Continued)

The table below analyses the Group's financial liabilities into relevant maturity groupings based on the remaining period at the balance sheet date to the contractual maturity date. The amounts disclosed in the table are the contractual undiscounted cash flows.

# 3. 財務風險管理(續)

## 3.1 財務風險因素(續)

## (c) 流動性風險(續)

下表顯示本集團的金融負債,按照相關的到期 組別,根據由資產負債表日至合同到期日的剩 餘期間進行分析。在表內披露的金額為未經貼 現的合同現金流量。

	<b>Within</b> <b>1 year</b> 一年以內 RMB'000 人民幣千元	Over 1 year but within 2 years 一年至二年 RMB'000 人民幣千元	Over 2 years but within 5 years 二年至五年 RMB'000 人民幣千元	Over 5 years 五年以上 RMB'000 人民幣千元	<b>Total</b> 合計 RMB'000 人民幣千元
As at 31 December 2021					
<b>二零二一年十二月三十一日</b> Trade and bills payables 應付賬款及票據	893,714	_		_	893,714
Other payables 其他應付款	339,529		_	_	339,529
Borrowings 借款	793,498	47,267	721,177	_	1,561,942
Lease liabilities 租賃負債	68,386	36,630	45,952	10,429	161,397
ALL & CO	2,095,127	83,897	767,129	10,429	2,956,582
As at 31 December 2020					
二零二零年十二月三十一日					
Trade and bills payables 應付賬款及票據	717,825			3	717,825
Other payables 其他應付款	498,175	- 1	-		498,175
Borrowings 借款	1,089,046	396,723	94,632	5,535	1,585,936
Lease liabilities 租賃負債	58,407	47,254	50,053	5,458	161,172
	2,363,453	443,977	144,685	10,993	2,963,108
				The second s	

The carrying amounts of the Group's financial liabilities approximate their fair values as the impact of discounting is not significant.

本集團的金融負債的賬面價值近似其公允價 值,貼現影響並不重大。

## 3. FINANCIAL RISK MANAGEMENT (CONTINUED)

#### 3.2 Capital risk management

The Group's objectives when managing capital are to safeguard the Group's ability to continue as a going concern in order to provide returns for shareholders and benefits for other stakeholders and to maintain an optimal capital structure to reduce the cost of capital.

In order to maintain or adjust the capital structure, the Group may adjust the amount of dividends paid to shareholders, provide returns for shareholders, issue new shares or sell assets to repay borrowings.

The Group monitors capital on the basis of the gearing ratio. This ratio is calculated as total borrowings divided by total equity. Total borrowings included "current and non-current borrowings" as shown in the consolidated balance sheet. Total equity was shown in the consolidated balance sheet.

## 3. 財務風險管理(續)

## 3.2 資金風險管理

本集團的資金管理政策,是保障本集團能繼續 營運,以為股東提供回報和為其他權益持有人 提供利益為目標,同時維持最佳的資本結構以 減低資金成本。

為了維持或調整資本結構,本集團可能會調整 支付予股東的股利數額、向股東退還資本、發 行新股或出售資產以減低債務。

本集團利用負債比率監察其資本。此比率按照 借款總額除以權益總額計算。借款總額包括合 併資產負債表所列的「流動及非流動借款」。 權益總額為合併資產負債表所列。

	於十二月三	於十二月三十一日		
	2021	2020		
	<b>RMB′000</b> 人民幣千元	RMB′000 人民幣千元		
Total borrowings 借款總額	1,492,845	1,539,526		
Total equity 權益總額	8,158,402	7,751,505		
Gearing ratio 負債比率	18.3%	19.9%		

As at 31 December

## 3. FINANCIAL RISK MANAGEMENT (CONTINUED)

#### 3.3 Fair value estimation

The Group's financial assets include cash and cash equivalents, short-term bank deposits, receivables and financial assets at FVOCI. Financial liabilities include payables, short-term borrowings and long-term borrowings. The carrying amount of the financial assets and financial liabilities approximate their fair values due to their short maturities.

Below analyses the Group's financial instruments carried at fair value by level of the inputs to valuation techniques used to measure fair value. Such inputs are categorised into three levels within a fair value hierarchy as follows:

- Quoted prices (unadjusted) in active markets for identical assets or liabilities (level 1).
- Inputs other than quoted prices included within level 1 that are observable for the asset or liability, either directly (that is, as prices) or indirectly (that is, derived from prices) (level 2).
- Inputs for the asset or liability that are not based on observable market data (that is, unobservable inputs) (level 3).

Details on the fair value measurement for financial assets at FVOCI are set out in Note 12.

# 3. 財務風險管理(續)

## 3.3 公允價值估計

本集團金融資產的賬面值包括現金及現金等價物、短期銀行存款、應收款項及以公允價值計 量且其變動計入其他綜合收益的金融資產,而 金融負債包括應付款項、短期借款和長期借 款。本集團的金融資產和金融負債由於離到期 日均較短,因此賬面價值均與其公允價值相 近。

以下根據在評估公允價值的估值技術中所運用 到的輸入的層級,分析本集團按公允價值入賬 的金融工具。這些輸入按照公允價值層級歸類 為如下三層:

- 相同資產或負債在活躍市場的報價(未經 調整)(第1層)。
- 除了第1層所包括的報價外,該資產和負 債的可觀察的其他輸入,可為直接(即例 如價格)或間接(即源自價格)(第2層)。
- 資產和負債並非依據可觀察市場數據的 輸入(即非可觀察輸入)(第3層)。

以公允價值計量且其變動計入其他綜合收益的 金融資產的公允價值詳情載列於附註12。

## 4. CRITICAL ACCOUNTING ESTIMATES AND JUDGEMENTS

Estimates and judgements are continually evaluated and are based on historical experience and other factors, including expectations of future events that are believed to be reasonable under the circumstances.

The Group makes estimates and assumptions concerning the future. The resulting accounting estimates will, by definition, seldom equal to the related actual results. The estimates and assumptions that have a significant risk of causing a material adjustment to the carrying amounts of assets and liabilities within the next financial year are addressed below:

#### (a) Net realisable value of inventories

Net realisable value of inventories is the estimated selling price in the ordinary course of business, less estimated cost to completion and selling expenses. These estimates are based on the current market condition and the historical experience of manufacturing and selling products of similar nature. It could change significantly as a result of changes in consumer preferences and competitor actions in response to severe industry cycles. Management reassesses these estimations by each balance sheet date.

#### (b) Impairment of financial assets

The loss allowances for financial assets are based on assumptions about risk of default and expected loss rates. The Group uses judgement in making these assumptions and selecting the inputs to the impairment calculation, based on the Group's past history, existing market conditions as well as forward looking estimates at the end of each reporting period. Details of the key assumptions and inputs used are disclosed in Note 3.1(b).

#### (c) Income taxes

The Group is subject to income taxes in numerous jurisdictions. Significant judgement is required in determining the worldwide provision for income taxes. There are many transactions and calculations for which the ultimate tax determination is uncertain. The Group recognises liabilities for anticipated tax audit issues based on estimates of whether additional taxes will be due. Where the final tax outcome of these matters is different from the amounts that were initially recorded, such differences will impact the current and deferred income tax assets and liabilities in the period in which such determination is made.

## 4. 關鍵會計估計與判斷

估計和判斷會被持續評估,並根據過往經驗和 其他因素進行評價,包括在有關情況下相信對 未來事件的合理預測。

本集團對未來作出估計和假設。所得的會計估 計如其定義,很少會與其實際結果相同。很大 機會導致下個財政年度的資產和負債的賬面值 作出重大調整的估計和假設討論如下:

## (a) 存貨的可變現淨值

存貨的可變現淨值乃按其於日常業務過程中的 估計售價,減估計完成的成本及銷售費用。該 等估計乃基於目前市場狀況及製造與銷售同類 產品以往經驗。但可能會因為消費喜好的改變 及競爭對手為應對嚴峻行業形勢而採取的行動 出現重大變化。管理層於每個會計年度結算日 前重新評估該等估計。

## (b) 金融資產減值

金融資產損失撥備是基於對違約風險和預期損 失率的假設而計算的。本集團在做出假設和選 擇計算的輸入值時,按照本集團以往經驗、現 有市場條件以及於各報告期末的前瞻性估計進 行判斷。本集團所使用的關鍵假設和輸入值詳 情披露於附註3.1(b)。

## (c) 所得税

本集團需要在多個司法權區繳納所得税。在釐 定全球所得税撥備時,需要作出重大判斷。有 許多交易和計算所涉及的最終税務釐定都是不 確定的。本集團根據對是否需要繳付額外税款 的估計,就預期税務審計項目確認負債。如此 等事件的最終税務後果與最初記錄的金額不 同,此等差額將影響作出此等釐定期間的當期 及遞延所得税資產和負債。

## 5. SEGMENT INFORMATION

The Board of Directors is the Group's chief operating decision-maker. The Board of Directors has determined the operating segments for the purposes of allocating resources and assessing performance.

The Board of Directors considers the business from an operational entity perspective. Generally, the Board of Directors considers the performance of business of each entity within the Group separately. Thus, each entity within the Group is an operating segment.

The reportable operating segments derive their revenue primarily from (i) the manufacture and sale of Chinese medicine of the Company in Mainland China ("**The Company**" Segment), and (ii) Tong Ren Tang Chinese Medicine and its subsidiaries engaged in manufacturing, retail and wholesale of Chinese medicine products and healthcare products, and provision of Chinese medical consultation and treatments outside Mainland China and wholesale of healthcare products in Mainland China ("**Tong Ren Tang Chinese Medicine**" Segment).

Other companies are engaged in processing and purchasing of Chinese medicinal raw materials, sales of medicinal products, medical services and advertising, etc. They do not form separate reportable segments as they do not meet the quantitative thresholds required by IFRS 8.

The Board of Directors assesses the performance of the operating segments based on revenue and profit after income tax of each segment.

# 5. 分部信息

董事會為本集團的主要決策者。為分配資源及 評估業績,董事會釐定了經營分部。

董事會從經營實體角度研究業務狀況。一般而 言,董事會單獨考慮集團內各實體業務的表 現。因而,集團內各實體均是一個經營分部。

報告經營分部的收益主要來自於:(i)本公司在 中國內地製造和銷售中藥產品(「本公司」分 部),(ii)同仁堂國藥及其子公司在中國內地以 外地區從事中藥產品和保健品的生產、零售及 批發並提供中醫診療服務,在中國內地批發保 健品(「同仁堂國藥」分部)。

其他公司從事生產加工及收購中藥材、藥品銷 售、醫療服務和廣告等業務。由於不符合國際 財務報告準則第8號規定的數量披露要求,因 而不作為單獨的報告分部。

董事會根據收入和税後利潤評估各經營分部的 表現。

## 5. SEGMENT INFORMATION (CONTINUED)

5. 分部信息(續)

The segment information provided to the Board of Directors for the reportable segments for the year ended 31 December 2021 is as follows:

## 截至二零二一年十二月三十一日止年度,向董 事會提供有關報告分部的分部資料如下:

	Company 本公司 RMB′000 人民幣千元	Medicine 同仁堂國藥 RMB'000 人民幣千元	All others 其他 RMB′000 人民幣千元	Total 總計 RMB′000 人民幣千元
Segment revenue 分部收入 Inter-segment revenue 分部間收入	3,285,732 (28,062)	1,291,760 (583)	1,385,198 (533,558)	5,962,690 (562,203)
Revenue from external customers 來自外部客戶的收入	3,257,670	1,291,177	851,640	5,400,487
Timing of revenue recognition 收入確認的時間 At a point in time 在某一時點確認 Over time 在某一時段內確認	3,257,670 -	1,254,644 36,533	823,376 28,264	5,335,690 64,797
	3,257,670	1,291,177	851,640	5,400,487
Profit for the year 年度利潤	322,069	540,316	4,459	866,844
Interest income 利息收入 Interest expense 利息支出 Depreciation of property, plant and equipment	19,361 (55,886)	3,914 (3,904)	4,776 (2,006)	28,051 (61,796)
房屋及建築物、廠房及設備折舊 Depreciation of right-of-use assets 使用權資產折舊 Amortisation of other long-term assets 其他長期資產攤銷 Provision for impairment of inventories 存貨跌價準備計提	(93,109) (24,241) (4,960) (94,089)	(10,838) (45,320) (1,870) (48)	(61,922) (4,277) (3,178) –	(165,869) (73,838) (10,008) (94,137)
Reversal of/(Provision for) impairment of receivables 壞賬準備轉回/(計提) Provision for impairment of goodwill 商譽減值準備計提 Share of (losses)/profit of investments accounted for using the equity method	11,379 (900)	(6,247) _	(512) –	4,620 (900)
享有按權益法入賬的投資的(虧損)/收益份額 Income tax expense 所得税費用	(2,034) (63,408)	103 (105,195)	_ (9,610)	(1,931) (178,213)
Segment assets and liabilities 分部資產和負債				
Total assets 總資產	6,006,755	3,102,052	2,485,059	11,593,866
Investments accounted for using the equity method 按權益法入賬的投資	19,759	14,142	-	33,901
Additions to non-current assets <sup>①</sup> 非流動資產的增加 <sup>①</sup>	64,524	67,698	69,857	202,079
Total liabilities 總負債	2,493,218	231,078	711,168	3,435,464

<sup>(1)</sup> Excluding investments accounted for using the equity method, financial instruments and deferred income tax assets.

不包括按權益法入賬的投資、金融工具和遞延所得 税資產。

## 5. SEGMENT INFORMATION (CONTINUED)

5. 分部信息(續)

The segment information provided to the Board of Directors for the reportable segments for the year ended 31 December 2020 is as follows:

## 截至二零二零年十二月三十一日止年度,向董 事會提供有關報告分部的分部資料如下:

	The Company 本公司 RMB'000 人民幣千元	Tong Ren Tang Chinese Medicine 同仁堂國藥 RMB'000 人民幣千元	All others 其他 RMB'000 人民幣千元	Total 總計 RMB'000 人民幣千元
Segment revenue 分部收入 Inter-segment revenue 分部間收入	3,058,737 (140,549)	1,170,364 (7,704)	1,001,970 (475,449)	5,231,071 (623,702)
Revenue from external customers 來自外部客戶的收入	2,918,188	1,162,660	526,521	4,607,369
Timing of revenue recognition 收入確認的時間 At a point in time 在某一時點確認 Over time 在某一時段內確認	2,918,161 27	1,128,213 34,447	502,832 23,689	4,549,206 58,163
	2,918,188	1,162,660	526,521	4,607,369
Profit for the year 年度利潤	276,512	504,685	5,310	786,507
Interest income 利息收入 Interest expense 利息支出 Depreciation of property, plant and equipment	24,356 (46,302)	18,509 (3,821)	6,253 (1,441)	49,118 (51,564)
房屋及建築物、廠房及設備折舊 Depreciation of right-of-use assets 使用權資產折舊	(91,773) (18,055)	(14,857) (49,371)	(77,022) (5,645)	(183,652) (73,071)
Amortisation of other long-term assets 其他長期資產攤銷 Provision for impairment of inventories 存貨跌價準備計提 Provision for impairment of receivables 壞賬準備計提 Provision for impairment of goodwill 商譽減值準備計提 Share of profit/(losses) of investments accounted for using	(3,946) (14,506) (14,122) (1,235)	(5,167) _ (2,948) _	(4,417) (8,302) (5,226)	(13,530) (22,808) (22,296) (1,235)
the equity method 享有按權益法入賬的投資的收益/(虧損)份額 Income tax expense 所得税費用	314 (52,613)	(765) (104,879)	4,380	(451) (153,112)
Segment assets and liabilities 分部資產和負債	9 (2)-7-1			
Total assets 總資產	5,780,240	2,872,702	2,287,856	10,940,798
Investments accounted for using the equity method 按權益法入賬的投資	9,293	14,949	_	24,242
Additions to non-current assets <sup>(1)</sup> 非流動資產的增加 <sup>(1)</sup>	687,732	58,170	149,238	895,140
Total liabilities 總負債	2,423,474	228,452	537,367	3,189,293

Excluding investments accounted for using the equity method, financial instruments and deferred income tax assets.

不包括按權益法入賬的投資、金融工具和遞延所得 税資產。

### 5. SEGMENT INFORMATION (CONTINUED)

Sales between segments are carried out at arm's length. The revenue from external parties reported to the Board of Directors is measured in a manner consistent with that in the income statement.

The amounts provided to the Board of Directors with respect to total assets and liabilities are measured in a manner consistent with that of the financial statements. These assets are allocated based on the operations of the segment and the physical location of the asset.

Revenues from external customers are derived from the sales of medicine and provision of services. The breakdown of sales of medicine by region is provided in Note 23.

The total of the non-current assets other than financial instruments and deferred income tax assets located in Mainland China is RMB2,963,403,000 (2020: RMB3,045,147,000), and the total of these non-current assets located outside Mainland China is RMB429,213,000 (2020: RMB385,144,000).

During 2021 and 2020, revenue from two customers each accounted for ten percent or more of the Group's total external revenue. These revenues are mainly attributable to the Company Segment and Tong Ren Tang Chinese Medicine Segment. The revenues from these customers are summarised below:

# 5. 分部信息(續)

分部之間的銷售是按公允交易原則進行。向董 事會報告的外部收入按與利潤表內的收入一致 的核算方式。

向董事會提供有關總資產和總負債的金額,是 按照與財務報表一致的核算方式。此等資產根 據分部的經營和資產所處的地域進行分配。

來自外部客戶的收入源自藥品銷售及服務提 供。藥品銷售分地區分析如附註23所示。

位於中國內地的除金融資產及遞延所得税資產 之外的非流動資產總額為人民幣2,963,403,000 元(二零二零年:人民幣3,045,147,000元),而 中國內地以外的此等非流動資產總額則為人民 幣429,213,000元(二零二零年:人民幣 385,144,000元)。

二零二一年及二零二零年來自二名客戶的收入 各佔本集團來自外部客戶的總收入百分之十以 上。該等收入主要來自本公司分部及同仁堂國 藥分部。來自該等客戶的收入概述如下:

	2021	2020
	<b>RMB′000</b> 人民幣千元	RMB′000 人民幣千元
Entities under control of ultimate holding company 最終控股公司所控制的實體 Customer A Group 客戶A集團	1,324,906 599,044	1,284,781 683,078
	1,923,950	1,967,859

# 6. PROPERTY, PLANT AND EQUIPMENT 6. 房屋及建築物、廠房及設備

	Buildings and freehold land 樓宇及永久	Equipment and machinery	Motor vehicles	Office equipment	CIP	Total
	產權土地 RMB'000 人民幣千元	機器設備 RMB′000 人民幣千元	運輸工具 RMB′000 人民幣千元	辦公設備 RMB′000 人民幣千元	在建工程 RMB′000 人民幣千元	合計 RMB′000 人民幣千元
Cost 成本	1,733,657	1,183,409	41,462	85,234	24,975	3,068,737
Accumulated depreciation 累計折舊	(261,052)	(412,161)	(28,225)	(53,518)	-	(754,956)
Accumulated impairment 減值準備		(12,118)		(402)	_	(12,520)
Net book amount 賬面淨值	1,472,605	759,130	13,237	31,314	24,975	2,301,261
Year ended 31 December 2020 截至二零二零年十二月三十一日止年度						
Opening net book amount 期初賬面淨值	1,472,605	759,130	13,237	31,314	24,975	2,301,261
Additions 增加	371,239	31,944	15,478	18,481	105,672	542,814
Transferred from CIP 在建工程轉入	8,855	26,026	910	3,798	(39,589)	
Disposals 減少	(3,102)	(668)	(41)	(150)		(3,961)
Depreciation 折舊	(58,656)	(106,100)	(5,052)	(13,844)		(183,652)
Exchange differences 匯兑差額	(5,945)	(744)	(81)	(342)		(7,112)
Closing net book amount 期末賬面淨值	1,784,996	709,588	24,451	39,257	91,058	2,649,350
As at 31 December 2020 於二零二零年十二月三十一日						
Cost 成本	2,094,521	1,226,631	56,340	104,483	91,058	3,573,033
Accumulated depreciation 累計折舊	(309,525)	(505,829)	(31,889)	(64,846)		(912,089)
Accumulated impairment 減值準備		(11,214)		(380)	117-	(11,594)
Net book amount 賬面淨值	1,784,996	709,588	24,451	39,257	91,058	2,649,350

# 6. PROPERTY, PLANT AND EQUIPMENT 6. 房屋及建築物、廠房及設備(續) (CONTINUED)

	Buildings and freehold land 樓宇及永久 產權土地 RMB'000 人民幣千元	Equipment and machinery 機器設備 RMB'000 人民幣千元	Motor vehicles 運輸工具 RMB'000 人民幣千元	Office equipment 辦公設備 RMB'000 人民幣千元	CIP 在建工程 RMB′000 人民幣千元	Total 合計 RMB'000 人民幣千元
Year ended 31 December 2021 截至二零二一年十二月三十一日止年度						
Opening net book amount 期初賬面淨值	1,784,996	709,588	24,451	39,257	91,058	2,649,350
Additions 增加	10,750	32,520	307	6,468	106,748	156,793
Transferred from CIP 在建工程轉入	74,353	50,953	235	5,332	(130,873)	-
Disposals 減少	(333)	(820)	(9,793)	(8,449)	-	(19,395)
Depreciation 折舊	(50,306)	(102,399)	(2,676)	(10,617)	-	(165,998)
Exchange differences 匯兑差額	(5,335)	(340)	(45)	(299)	-	(6,019)
Closing net book amount 期末賬面淨值	1,814,125	689,502	12,479	31,692	66,933	2,614,731
As at 31 December 2021 於二零二一年十二月三十一日						
Cost 成本	2,170,009	1,292,234	46,451	103,283	66,933	3,678,910
Accumulated depreciation 累計折舊	(355,884)	(591,610)	(33,972)	(71,237)	-	(1,052,703)
Accumulated impairment 減值準備	-	(11,122)	-	(354)	-	(11,476)
Net book amount 賬面淨值	1,814,125	689,502	12,479	31,692	66,933	2,614,731

Depreciation expenses were charged to the consolidated income 折舊費用在合併利潤表中列示如下: statements as follows:

	2021	2020	
	<b>RMB′000</b> 人民幣千元	RMB′000 人民幣千元	
Cost of sales 銷售成本	146,932	153,081	
Distribution expenses 銷售費用	4,777	7,713	
Administrative expenses 管理費用	14,289	22,858	
	165,998	183,652	

As at 31 December 2021, the bank borrowing of AUD10,000 (equivalent to approximately RMB46,000) (2020: AUD10,000, equivalent to approximately RMB49,000) is secured by buildings and freehold land of carrying amounts of AUD1,853,000 (equivalent to approximately RMB8,508,000) (2020: AUD1,899,000, equivalent to approximately RMB9,472,000) of the Group (Note 19).

於二零二一年十二月三十一日,銀行借款以本 集團的樓宇及永久產權土地賬面價值澳大利亞 元1,853,000元,相當於人民幣8,508,000元 (2020:澳大利亞元1,899,000元,相當於人民 幣9,472,000元)為抵押,借款金額為澳大利亞 元10,000元,相當於人民幣46,000元(2020:澳 大利亞元10,000元,相當於人民幣49,000元)(附 註19)。

## 7. LEASES

Right-of-use assets (a)

# 7. 租賃 (a) 使用權資產

	<b>Buildings</b> 樓宇 RMB'000 人民幣千元	<b>Leasehold</b> land 租賃土地 RMB'000 人民幣千元	<b>Total</b> 合計 RMB′000 人民幣千元
As at 1 January 2020 於二零二零年一月一日	96,093	307,906	403,999
Year ended 31 December 2020 截至二零二零年十二月三十一日止年度			
Opening net book amount 期初賬面淨值	96,093	307,906	403,999
Additions 增加	80,681	259,535	340,216
Disposals 減少	(3,272)	(405)	(3,677
Depreciation 折舊	(61,042)	(13,605)	(74,647
Exchange differences 匯兑差額	(3,382)	(5,193)	(8,575
5			
Closing net book amount 期末賬面淨值	109,078	548,238	657,316
<b>Year ended 31 December 2021 截至二零二一年十二月三十一日止年度</b> Opening net book amount 期初賬面淨值	109,078	548,238	657,316
Additions增加	71,578	546,256	71,578
Disposals 減少	(4,117)	_	(4,117
Depreciation 折舊	(56,344)	(19,303)	(75,647
Exchange differences 匯兑差額	(3,816)	(2,260)	(6,076
		(=)====)	(0)070
Closing net book amount 期末賬面淨值	116,379	526,675	643,054
	如任女体	13-2-1	
(b) Lease liabilities (b)	租賃負債		
		As at 31 Dec	ember
		於十二月三-	+

The standing of the stand	於十二月三十一日		
	2021	2020	
	<b>RMB′000</b> 人民幣千元	RMB′000 人民幣千元	
Current 流動 Non-current 非流動	63,809 87,068	52,693 94,895	
	150,877	147,588	

(c) The total cash outflow for leases in 2021 was RMB92,764,000 (2020: (c) 二零二一年度因租賃發生的現金流出合 RMB83,640,000).

計為人民幣92,764,000元(二零二零年: 人民幣83,640,000元)。

# Notes to the Consolidated Financial Statements (Continued) 合併財務報表附註(續)

For the year ended 31 December 2021 截至二零二一年十二月三十一日止年度

## 8. INTANGIBLE ASSETS

8. 無形資產

	<b>Goodwill</b> <b>商譽</b> RMB'000 人民幣千元	Contractual customer relationships and others 客戶合同 關係及其他 RMB'000 人民幣千元	Patented technology, trademark licence and computer software 專利技術、 商標權及 計算機軟件 RMB'000 人民幣千元	<b>Total</b> 合計 RMB'000 人民幣千元
Cost 成本	47,402	31,136	19,596	98,134
Accumulated amortisation 累計攤銷	-	(21,058)	(10,924)	(31,982)
Net book amount 賬面淨值	47,402	10,078	8,672	66,152
Year ended 31 December 2020 截至二零二零年十二月三十一日止年度	47 400	10.070	0.670	22 4 F C
Opening net book amount 期初賬面淨值 Additions 增加	47,402	10,078	8,672 6,752	66,152 6,752
Additions 写加 Amortisation 攤銷費用	_	(5,167)	(4,024)	(9,191)
Impairment charge 減值損失	(1,235)	(3,107)	(1,021)	(1,235)
Exchange differences 匯兑差額	(2,678)	(352)		(3,030)
Closing net book amount 期末賬面淨值	43,489	4,559	11,400	59,448
CASE IN A CAN	CAN INAN			
As at 31 December 2020 於二零二零年十二月三十一日	44 724	20.167	26.240	100 220
Cost 成本 Accumulated amortisation 累計攤銷	44,724 (1,235)	29,167 (24,608)	26,348 (14,948)	100,239 (40,791)
Accumulated almoltisation 余时 康明	(1,233)	(24,000)	(14,940)	(40,791)
Net book amount 賬面淨值	43,489	4,559	11,400	59,448
Year ended 31 December 2021 截至二零二一年十二月三十一日止年度				
Opening net book amount 期初賬面淨值	43,489	4,559	11,400	59,448
Additions 增加	-	-	12,236	12,236
Amortisation 攤銷費用	-	(1,078)	(5,375)	(6,453)
Impairment charge 減值損失	(900)	-	-	(900)
Exchange differences 匯兑差額	(1,186)	(115)	(87)	(1,388)
Closing net book amount 期末賬面淨值	41,403	3,366	18,174	62,943
As at 31 December 2021 於二零二一年十二月三十一日				
As at 51 December 2021 於一令一一午十一月三十一日 Cost 成本	43,538	28,639	38,486	110,663
	13,330			
Accumulated amortisation and impairment 累計攤銷和減值準備	(2,135)	(25,273)	(20,312)	(47,720)

## 8. INTANGIBLE ASSETS (CONTINUED)

The goodwill acquired in the acquisitions of Honour Essence and Tong Ren Tang Chengdu during 2015 is allocated to each unit respectively. As at 31 December 2021, goodwill allocated to Tong Ren Tang Chinese Medicine Segment and other segments is RMB40,405,000 and RMB3,133,000 respectively. The recoverable amounts of these CGUs are determined based on value-in-use calculations. These calculations use cash flow projections based on financial budgets approved by management covering a five-year period. Cash flows beyond the fiveyear period are extrapolated using estimated growth rates of 3% and 0% for Honour Essence and Tong Ren Tang Chengdu respectively. Other key assumptions used for value-in-use calculations include 16% (2020:16%) and 12% (2020: 12%) discount rates applied to the cash flow projections of Honour Essence and Tong Ren Tang Chengdu respectively.

Management determined annual volume growth rate for Honour Essence ranging between 3% to 6% (2020: 0% to 21%), covering over the five-year forecast period to be a key assumption. The volume of sales in each period is the main driver for revenue and costs. The annual volume growth rates are based on past performance and management's expectations of market development. The discount rates used are pre-tax and reflect specific risks relating to the relevant business.

Amortisation expenses were charged to the consolidated income statements under administrative expenses and cost of sales.

## 8. 無形資產(續)

自二零一五年收購大宏貿易和同仁堂成都產生的商譽會分別分配至每個現金產出單元。於二 零二一年十二月三十一日,分配到同仁堂國藥 分部和其他業務分部的商譽分別為人民幣 40,405,000元和人民幣3,133,000元。現金產出 單元的可收回金額根據使用價值計算。計算方 式利用現金流量預測,依據管理層批核的五年 期財政預算。大宏貿易和同仁堂成都超過該五 年期的現金流量分別採用3%及0%的估計增長 率作出推算。大宏貿易和同仁堂成都在使用價 值的計算中使用的其他關鍵假設還包括計算現 金流量預測分別使用16%(二零二零年:16%) 及12%(二零二零年:12%)的貼現率。

管理層確定大宏貿易五年期財政預算的年銷量 增長率為3%至6%(二零二零年:0%至21%)是 一個關鍵假設。每期的銷量是收入和成本的主 要驅動因素。銷量增長率是根據過往表現和管 理層對市場發展的預期而計算。所採用的貼現 率為税前比率,並反映相關行業的特定風險。

攤銷費用在合併利潤表內計入管理費用和營業 成本。

## 9. SUBSIDIARIES, JOINT VENTURES AND ASSOCIATES

#### (a) Subsidiaries

The following is a list of principal subsidiaries as at 31 December 2020 and 2021:

# 9. 子公司、合營公司及聯營公司

(a) 子公司

下文載列於二零二零年及二零二一年十二月 三十一日的主要子公司:

Name 公司名稱	Place/date of incorporation/ kind of legal entity 成立地點、日期及 法人類別	Effective interes 所持實	t held	paid-up capital 已發行/註冊/	Principal activities/ place of operation 主營業務和經營地	
		2021	2020			
Beijing Tong Ren Tang Henan Technological development of Chinese Medicinal Raw Materials Co., Limited ( <b>*Tong Ren Tang Henan</b> *) 北京同仁堂河南中蔡材科技開發 有限公司 (「同仁堂河南」)	Henan, PRC 24 October 2001 Limited liability company 中國河南 2001 年 10 月 24 日 有限責任公司	51%*	51%*	RMB4,000,000 人民幣 4,000,000 元	Cultivating,selling and technological development of Chinese medicinal raw materials Henan, PRC 中藥材種植、銷售、 中藥材技術開發 中國河南	
Beijing Tong Ren Tang Hubei Chinese Medicinal Raw Materials Co., Limited ( <b>"Tong Ren Tang Hubei"</b> ) 北京同仁堂湖北中蔡材有限公司 (「同仁堂湖北」)	Hubei, PRC 26 October 2001 Limited liability company 中國湖北 2001 年 10 月 26 日 有限責任公司	51%*	51%*	RMB3,000,000 人民幣 3,000,000 元	Cultivating, purchasing and selling of Chinese medicinal raw materials Hubei, PRC 中藥材種植、收購、銷售 中國湖北	
Beijing Tong Ren Tang Zhejiang Chinese Medicinal Raw Materials Co., Limited (" <b>Tong Ren Tang Zhejiang</b> ") 北京同仁堂浙江中蔡材有限公司 (「同仁堂浙江」)	Zhejiang, PRC 31 October 2001 Limited liability company 中國浙江 2001 年 10 月 31 日 有限責任公司	51%*	51%*	RMB10,000,000 人民幣10,000,000元	Cultivating, purchasing and selling of Chinese medicinal raw materials Zhejiang, PRC 中藥材種植、收購、銷售 中國浙江	
Beijing Tong Ren Tang Hebei Technological development of Chinese Medicinal Raw Materials Co., Limited ( <b>'Tong Ren Tang Hebei'</b> ) 北京同仁堂河北中藥材科技開發 有限公司 (「同仁堂河北」)	Hebei, PRC 19 November 2001 Limited liability company 中國河北 2001 年 11 月 19 日 有限責任公司	51%*	51%*	RMB48,000,000 人民幣 48,000,000 元	Cultivating, purchasing and selling of Chinese medicinal raw materials Hebei, PRC 中蔡材種植、收購、銷售 中國河北	

\* Effective equity interests directly held by the Company

由本公司直接持有的實際權益

\*

# 9. SUBSIDIARIES, JOINT VENTURES AND ASSOCIATES (CONTINUED)

# 9. 子公司、合營公司及聯營公司(<sup>續)</sup>

(a) Subsidiaries (Continued)

(a) 子公司(續)

Name 公司名稱	Place/date of incorporation/ kind of legal entity 成立地點、日期及 法人類別	intere	e equity st held 際權益 2020	已發行/註冊/	Principal activities/ place of operation 主營業務和經營地
Beijing Tong Ren Tang Tongke Pharmaceutical Company Limited (" <b>Tong Ren Tang Tongke</b> ") 北京同仁堂通科蔡業有限責任公司 (「同仁堂通科」)	Beijing, PRC 4 November 2003 Limited liability company 中國北京 2003年11月4日 有限責任公司	95%*	95%*	RMB75,000,000 人民幣 75,000,000 元	Production of ointment, medical research and development Beijing, PRC 製造膏劑、醫藥技術開發 中國北京
Beijing Tong Ren Tang Technologies (Tangshan) Co., Ltd (" <b>Tong Ren Tang</b> <b>Technologies Tangshan</b> ") 北京同仁堂科技發展(唐山)有限公司 (「同仁堂科技唐山」)	Hebei, PRC 17 June 2015 Limited liability company 中國河北 2015 年6月17日 有限責任公司	100%*	100%*	RMB850,000,000 人民幣850,000,000元	Production (including extraction) of Chinese medicine, food and healthcare products Hebei, PRC 生產製造中成藥(含中藥 提取)、食品及保健品 中國河北
Beijing Tong Ren Tang Technologies Chengdu Co., Ltd ( <b>'Tong Ren Tang Chengdu'</b> ) 北京同仁堂科技發展成都有限公司 (「同仁堂成都」)	Sichuan, PRC 26 February 2003 Limited liability company 中國四川 2003 年2 月 26 日 有限責任公司	51%*	51%*	RMB53,061,200 人民幣53,061,200元	Production and processing of biochemical products and Chinese medicine, extraction and processing of plants Sichuan, PRC 生產、加工生化製品和中藥 制劑及天然植物加工與提取 中國四川

\* Effective equity interests directly held by the Company

由本公司直接持有的實際權益

#### 9. SUBSIDIARIES, JOINT VENTURES AND ASSOCIATES (CONTINUED)

# 9. 子公司、合營公司及聯營公司(續)

(a) Subsidiaries (Continued)

(a) 子公司(續)

Name 公司名稱	Place/date of incorporation/ kind of legal entity 成立地點、日期及 法人類別	Effective interes 所持實	t held	paid-up capital 已發行/註冊/	Principal activities/ place of operation 主營業務和經營地
Beijing Tong Ren Tang Second Traditional Chinese Medicine Hospital Co., Ltd ( <b>"Tong Ren Tang Second Traditional</b> Chinese Medicine Hospital") 北京同仁堂第二中醫醫院有限責任公司 (「同仁堂第二中醫醫院」)	Beijing, PRC 12 September 2000 Limited liability company 中國北京 2000年9月12日 有限責任公司	2021 100%*	2020 100%*	RMB10,492,914 人民幣 10,492,914元	Internal and external surgery, medical examination, traditional Chinese medicine department and hospital management Beijing, PRC 內外科、醫學檢驗、中醫科 以及醫院管理 中國北京
Beijing Tong Ren Tang Chinese Medicine Company Limited <sup>(1)</sup> (" <b>Tong Ren Tang Chinese Medicine</b> ") 北京同仁堂國藥有限公司 <sup>(1)</sup> (「同仁堂國藥」)	Hong Kong, PRC 18 March 2004 Limited liability company 中國香港 2004年3月18日 有限責任公司	38.05%*	38.05%*	HKD938,789,000 港幣 938,789,000 元	Manufacturing, retail and wholesale of Chinese medicine products and healthcare products and provision of Chinese medical consultation and treatments Hong Kong, PRC 中藥產品和保健品的生產、 零售及批發並提供中醫診療 中國香港
Beijing Tong Ren Tang Nansanhuan Zhonglu Drugstore Co., Limited ( <b>"Nansanhuan Zhonglu Drugstore"</b> ) 北京同仁堂南三環中路藥店有限公司 (「 <b>南三環中路藥店</b> 」)	Beijing, PRC 28 April 2004 Limited liability company 中國北京 2004年4月28日 有限責任公司	100%*	100%*	RMB500,000 人民幣500,000元	Sales of medicinal products Beijing, PRC 蔡品銷售 中國北京

\* Effective equity interests directly held by the Company

由本公司直接持有的實際權益

### 9. SUBSIDIARIES, JOINT VENTURES AND ASSOCIATES (CONTINUED)

# 9. 子公司、合營公司及聯營公司(續)

(a) Subsidiaries (Continued)

(a) 子公司(續)

Name 公司名稱	Place/date of incorporation/ kind of legal entity 成立地點、日期及 法人類別	Effective interes 所持實「	t held 際權益	paid-up capital 已發行/註冊/	Principal activities/ place of operation 主營業務和經營地
Beijing Tong Ren Tang Yanbian Chinese Medicinal Raw Materials Co., Limited (" <b>Tong Ren Tang Yanbian</b> ") 北京同仁堂延邊中藥材基地有限公司 (「同仁堂延邊」)	Jilin, PRC 24 September 2004 Limited liability company 中國吉林 2004年9月24日 有限責任公司	2021 51%*	2020 51%*	RMB4,000,000 人民幣 4,000,000 元	Cultivating and selling of Chinese medicinal raw materials Jilin, PRC 中藥材種植、銷售 中國吉林
Beijing Tong Ren Tang Anhui Chinese Medicinal Raw Materials Co., Limited (" <b>Tong Ren Tang Anhui</b> ") 北京同仁堂安徽中蔡材有限公司 (「同仁堂安徽」)	Anhui, PRC 18 October 2004 Limited liability company 中國安徽 2004年10月18日 有限責任公司	51%*	51%*	RMB24,000,000 人民幣 24,000,000元	Cultivating, purchasing and selling of Chinese medicinal raw materials Anhui, PRC 中藥材種植、收購、銷售 中國安徽
Beijing Tong Ren Tang WM Dianorm Biotech Co., Limited <sup>(2)</sup> (" <b>Tong Ren Tang WM</b> ") 北京同仁堂麥爾海生物技術有限公司(2) (「同仁堂麥爾海」)	Beijing, PRC 20 February 2001 Sino-foreign equity joint venture 中國北京 2001年2月20日 中外合資企業	60%*	60%*	USD3,000,000 美元 3,000,000 元	Technological development and sales of biological products, Chinese and western medicines, cosmetics and healthcare products Beijing, PRC 生物製品、中西藥、化妝品和 保健食品的技術開發及銷售 中國北京
Beijing Tong Ren Tang Chinese Medicine (Hong Kong) Group Co., Ltd. ("Chinese Medicine Group") 北京同仁堂國藥(香港)集團有限公司 (「國藥集團」)	Hong Kong, PRC 1 March 2012 Limited liability company 中國香港 2012年3月1日 有限責任公司	53.09%*	53.09%*		Investment holding Hong Kong, PRC 投資控股 中國香港

\* Effective equity interests directly held by the Company

由本公司直接持有的實際權益

#### 9. SUBSIDIARIES, JOINT VENTURES AND ASSOCIATES (CONTINUED)

# 9. 子公司、合營公司及聯營公司(續)

(a) Subsidiaries (Continued)

(a) 子公司(續)

Name 公司名稱	Place/date of incorporation/ kind of legal entity 成立地點、日期及 法人類別	Effective interes 所持實課 2021	t held	paid-up capital 已發行/註冊/	Principal activities/ place of operation 主營業務和經營地
Beijing Tong Ren Tang Xing An Healthcare Technologies Co., Limited ( <b>Tong Ren Tang Xing An Healthcare</b> )) 北京同仁堂興安保健科技有限責任公司 (「同仁堂興安保健」)	Beijing, PRC 14 April 2004 Limited liability company 中國北京 2004年4月14日 有限責任公司	51%*	51%*	RMB69,000,000 人民幣 69,000,000 元	Cultivating, purchasing and selling of Chinese medicinal raw materials, production and selling of tea drinks product series and foot care product series Beijing, PRC 中藥材種植、收購、銷售; 茶類產品及足浴類產品 生產、銷售 中國北京
Beijing Tong Ren Tang Century Advertising Co., Limited ( <b>"Tong Ren Tang Century Advertising"</b> ) 北京同仁堂世紀廣告有限公司 (「同仁堂世紀廣告」)	Beijing, PRC 25 September 2013 Limited liability company 中國北京 2013年9月25日 有限責任公司	100%*	100%*	RMB1,000,000 人民幣 1,000,000 元	Advertisement services Beijing, PRC 廣告策劃服務 中國北京
Beijing Tong Ren Tang (Tangshan) Nutrition and Healthcare Co., Ltd (" <b>Tong Ren Tang</b> <b>Tangshan Healthcare</b> ") 北京同仁堂(唐山)營養保健品有限公司 (「同仁堂唐山保健品」)	Hebei, PRC 13 September 2010 Limited liability company 中國河北 2010年9月13日 有限責任公司	74%*	74%*	RMB170,000,000 人民幣 170,000,000元	Production and sales of healthcare products and Chinese medicine Hebei, PRC 保健品及中藥生產及銷售 中國河北
Beijing Tong Ren Tang Technologies (Liaoning) Pharmaceutical Company Limited (" <b>Tong Ren Tang Liaoning</b> ") 北京同仁堂(遼寧)科技蔡業有限公司 (「同仁堂遼寧」)	Liaoning, PRC 25 July 2018 Limited liability company 中國遼寧 2018年7月25日 有限責任公司	51%*	51%*	RMB136,000,000 人民幣 136,000,000元	Production and sales of deer series Chinese medicine and healthcare food Liaoning, PRC 應系列中成藥及保健食品生產 及銷售 中國遼寧

\* Effective equity interests directly held by the Company

\*

### 9. SUBSIDIARIES, JOINT VENTURES AND ASSOCIATES (CONTINUED)

# 9. 子公司、合營公司及聯營公司(續)

(a) Subsidiaries (Continued)

(a) 子公司(續)

Name 公司名稱	Place/date of incorporation/ kind of legal entity 成立地點、日期及 法人類別	Effective interest 所持實際 2021	held	paid-up capital 已發行/註冊/	Principal activities/ place of operation 主營業務和經營地
Beijing Tong Ren Tang Technologies (Xingtang) Donkey Industry Company Limited (" <b>Tong Ren Tang Xingtang</b> ") 北京同仁堂科技發展(行唐)驢業 有限公司 (「同仁堂行唐」)	Hebei, PRC 15 March 2019 Limited liability company 中國河北 2019年3月15日 有限責任公司	51%*	51%*	RMB66,000,000 人民幣 66,000,000 元	Cultivation technology development, production and sales of food Hebei, PRC 養殖技術開發、食品加工及 銷售 中國河北
Beijing Tong Ren Tang International Natural-Pharm Co., Ltd. ( <b>"Tong Ren Tang</b> International Natural-Pharm") 北京同仁堂國際蔡業有限公司 (「同仁堂國際藥業」)	Beijing, PRC 6 March 2006 Limited liability company 中國北京 2006年3月6日 有限責任公司	100%**	100%**	HKD10,000,000 港幣10,000,000元	Sales and distribution of Chinese medicine products and healthcare products Beijing, PRC 銷售及分銷中藥產品與保健品 中國北京
Beijing Tong Ren Tang Australia Pty. Ltd. ( <b>'Tong Ren Tang Australia</b> '') 北京同仁堂(澳大利亞)有限公司 (「同仁堂澳大利亞」)	Sydney, Australia 20 May 2004 Limited liability company 澳大利亞悉尼 2004年5月20日 有限責任公司	75%**	75%**	AUD1,000,000 澳大利亞元 1,000,000元	Wholesale and retail of Chinese medicine products and healthcare products and provision of Chinese medical consultation and treatments Sydney, Australia 批發及零售中藥產品與保健品 以及提供中醫診療服務 澳大利亞悉尼

- \* Effective equity interests directly held by the Company
- \*\* Effective equity interests directly held by Tong Ren Tang Chinese Medicine
- \* 由本公司直接持有的實際權益
- \* 由同仁堂國藥直接持有的實際權益

#### 9. SUBSIDIARIES, JOINT VENTURES AND ASSOCIATES (CONTINUED)

# 9. 子公司、合營公司及聯營公司(續)

(a) Subsidiaries (Continued)

(a) 子公司(續)

Name 公司名稱	Place/date of incorporation/ kind of legal entity 成立地點、日期及 法人類別	Effective e interest 所持實際 2021	held	paid-up capital 已發行/註冊/	Principal activities/ place of operation 主營業務和經營地
Beijing Tong Ren Tang Science Arts (Singapore) Co Pte. Ltd. (" <b>Tong Ren Tang Singapore</b> ") 北京同仁堂新加坡(科藝)私人有限公司 (「同仁堂新加坡」)	Singapore 1 December 2003 Limited liability company 新加坡 2003 年 12 月 1 日 有限責任公司	51%**	51%**	SGD857,000 新加坡元857,000元	Wholesale and retail of Chinese medicine products and healthcare products and provision of Chinese medical consultation and treatments Singapore 批發及零售中藥產品與保健品 以及提供中醫診療服務 新加坡
Beijing Tong Ren Tang (Toronto) Inc. (" <b>Tong Ren Tang Toronto</b> ") 北京同仁堂(多倫多)有限公司 (「同仁堂多倫多」)	Toronto, Canada 24 June 2010 Limited liability company 加拿大多倫多 2010年6月24日 有限責任公司	51%**	51%**	CAD497,300 加拿大元497,300元	Retail of Chinese medicine products and healthcare products and provision of Chinese medical consultation and treatments Toronto, Canada 零售中藥產品與保健品以及 提供中醫診療服務 加拿大多倫多
Beijing Tong Ren Tang (Macau) Company Limited (" <b>Tong Ren Tang Macau</b> ") 北京同仁堂 (澳門) 有限公司 (「同仁堂澳門」)	Macau, PRC 28 October 2002 Limited liability company 中國澳門 2002 年 10 月 28 日 有限責任公司	51%**	51%**	MOP1,000,000 澳門元1,000,000元	Wholesale and retail of Chinese medicine products and healthcare products and provision of Chinese medical consultation and treatments Macau, PRC 批發及零售中藥產品與保健品 以及提供中醫診療服務 中國澳門

\*\* Effective equity interests directly held by Tong Ren Tang Chinese Medicine

由同仁堂國藥直接持有的實際權益

\*\*

### 9. SUBSIDIARIES, JOINT VENTURES AND ASSOCIATES (CONTINUED)

# 9. 子公司、合營公司及聯營公司(續)

(a) Subsidiaries (Continued)

(a) 子公司(續)

Name			Effective interes			Principal activities/ place of operation	
公司	名稱	法人類別	所持實際 <b>2021</b>	祭 <b>權益</b> 2020	實收資本	主營業務和經營地	
( <b>"T</b> 北京	ig Tong Ren Tang Gulf FZ-LLC f <b>ong Ren Tang Gulf</b> ") 同仁堂海灣有限公司 <b>同仁堂海灣</b> 」)	Dubai, United Arab Emirates 8 June 2011 Limited liability company 阿拉伯聯合酋長國迪拜 2011年6月8日 有限責任公司	51%**	51%**	AED1,920,000 阿聯酋迪拉姆 1,920,000元	Retail of Chinese medicine products and healthcare products and provision of Chinese medical consultation and treatments Dubai, United Arab Emirates 零售中蔡產品與保健品以及 提供中醫診療服務 阿拉伯聯合酋長國迪拜	
( <b>"T</b> 北京	g Tong Ren Tang Poland sp.zo.o. <b>'ong Ren Tang Poland</b> ") 同仁堂(波蘭)有限公司 同仁堂波蘭」)	Warsaw, Poland 26 July 2012, Limited liability company 波蘭華沙 2012年7月26日 有限責任公司	100%**	100%**	Zloty130,000 波蘭茲羅提 130,000元	Retail of Chinese medicine products and healthcare products and provision of Chinese healthcare treatments Warsaw, Poland 零售中藥產品與保健品以及 提供中醫診療服務 波蘭華沙	
( <b>"T</b> 北京	ng Tong Ren Tang Canada Co. Ltd. Tong Ren Tang Canada") 同仁堂(加拿大)有限公司 同仁堂加拿大」)	Vancouver, Canada 11 January 2002 Limited liability company 加拿大溫哥華 2002年1月11日 有限責任公司	51%**	51%**	CAD1,000,000 加拿大元 1,000,000元	Retail of Chinese medicine products and healthcare products and provision of Chinese medical consultation and treatments Vancouver, Canada 零售中蔡產品與保健品以及 提供中醫診療服務 加拿大溫哥華	

\*\* Effective equity interests directly held by Tong Ren Tang Chinese Medicine

\*\* 由同仁堂國藥直接持有的實際權益

#### 9. SUBSIDIARIES, JOINT VENTURES AND ASSOCIATES (CONTINUED)

# 9. 子公司、合營公司及聯營公司(續)

(a) Subsidiaries (Continued)

(a) 子公司(續)

Name	Place/date of incorporation/ kind of legal entity 成立地點、日期及	Effective e interest	held	paid-up capital 已發行/註冊/	Principal activities/ place of operation
公司名稱	法人類別	所持實際 2021	<b>催益</b> 2020	員收貨本	主營業務和經營地
Beijing Tong Ren Tang (Seoul) Company Limited (" <b>Tong Ren Tang Seoul</b> ") 比京同仁堂(首爾)株式會社 (「 <b>同仁堂首爾</b> 」)	Seoul, South Korea 10 March 2014 Limited liability company 韓國首爾 2014年3月10日 有限責任公司	51%**	51%**	WON1,052,000,000 韓元 1,052,000,000元	Wholesale of Chinese medicine products and healthcare products Seoul, South Korea 批發中藥產品與保健品 韓國首爾
Beijing Tong Ren Tang (Auckland) Company Limited <sup>(3)</sup> ( <b>"Tong Ren Tang Auckland</b> ") 比京同仁堂 (奧克蘭)有限公司 <sup>(3)</sup>	Auckland, New Zealand 2 May 2014 Limited liability company	100%**	51%**	NZD2,000,000 新西蘭元 2,000,000元	Retail of Chinese medicine products and healthcare products and provision of
(「同仁堂奧克蘭」)	新西蘭奧克蘭 2014年5月2日 有限責任公司				Chinese medical consultation and treatments Auckland, New Zealand 零售中蔡產品與保健品以及 提供中醫診療服務 新西蘭奧克蘭
Beijing Tong Ren Tang Tong Xin Tong Le Company Limited ( <b>"Tong Ren Tang Tong Xin Tong Le"</b> ) 比京同仁堂同心同樂有限公司 (「同仁堂同心同樂」)	Hong Kong, PRC 19 May 2014 Limited liability company 中國香港 2014年5月19日 有限責任公司	100%**	100%**	HKD10,000 港幣10,000元	Retail of Chinese medicine products and healthcare products and provision of Chinese medical consultation and treatments Hong Kong, PRC 零售中藥產品與保健品以及 提供中醫診療服務 中國香港

\*\* Effective equity interests directly held by Tong Ren Tang Chinese Medicine

由同仁堂國藥直接持有的實際權益

\*\*

### 9. SUBSIDIARIES, JOINT VENTURES AND ASSOCIATES (CONTINUED)

# 9. 子公司、合營公司及聯營公司(<sup>續)</sup>

(a) Subsidiaries (Continued)

(a) 子公司(續)

Name 公司名稱	Place/date of incorporation/ kind of legal entity 成立地點、日期及 法人類別	Effective e interest 所持實際	held	paid-up capital 已發行/註冊/	Principal activities/ place of operation 主營業務和經營地
		2021	2020	A WALL	
Honour Essence Trading Limited (" <b>Honour Essence</b> ") 大宏貿易有限公司 (「 <b>大宏貿易</b> 」)	Hong Kong, PRC 10 March 1997 Limited liability company 中國香港 1997年3月10日 有限責任公司	51%**	51%**	HKD2,000 港幣2,000元	Wholesale of Chinese medicine products and healthcare products Hong Kong, PRC 批發中藥產品與保健品 中國香港
Beijing Tong Ren Tang Vancouver Healthcare Center Co., Ltd ( <b>Tong Ren Tang Vancouver</b> ") 北京同仁堂溫哥華養生中心有限公司 (「同仁堂溫哥華」)	Vancouver, Canada 19 January 2016 Limited liability company 加拿大溫哥華 2016年1月19日 有限責任公司	51%**	51%**	CAD1,000,000 加拿大元 1,000,000元	Retail of Chinese medicine products and healthcare products and provision of Chinese medical consultation and treatments Vancouver, Canada 零售中藥產品與保健品以及 提供中醫診療服務 加拿大溫哥華

\*\* Effective equity interests directly held by Tong Ren Tang Chinese Medicine

\*\* 由同仁堂國藥直接持有的實際權益

#### 9. SUBSIDIARIES, JOINT VENTURES AND ASSOCIATES (CONTINUED)

#### (a) Subsidiaries (Continued)

- <sup>(1)</sup> Tong Ren Tang Chinese Medicine was incorporated in Hong Kong in 2004, listed on the GEM of the Stock Exchange in May 2013, and transferred to the MB of the Stock Exchange in May 2018 (stock code: 3613.HK). Beijing Tong Ren Tang Company Limited ("**Tong Ren Tang Ltd.**") held 33.62% equity interest of Tong Ren Tang Chinese Medicine. Although the Group owns less than half of the equity interest, it has secured 71.67% of the voting rights at the general meeting of stockholders of Tong Ren Tang Chinese Medicine by virtue of a concert party agreement with Tong Ren Tang Ltd.. Consequently, the Group consolidates Tong Ren Tang Chinese Medicine.
- <sup>(2)</sup> On 30 September 2021, Tong Ren Tang Chinese Medicine acquired 40% equity interests in Tong Ren Tang WM from non-controlling interests at a consideration of RMB33,109,000. The carrying amount of Tong Ren Tang WM on the acquisition date was RMB10,395,000. The Company and Tong Ren Tang Chinese Medicine own 60% and 40% interests in Tong Ren Tang WM respectively after the acquisition.
- <sup>(3)</sup> Tong Ren Tang Chinese Medicine acquired 49% equity interests in Tong Ren Tang Auckland from non-controlling interests at a consideration of RMB13,574,000 on 31 December 2021. The carrying amount of Tong Ren Tang Auckland at acquisition date was RMB8,449,000. Tong Ren Tang Chinese Medicine owns 100% interests in Tong Ren Tang Auckland after the acquisition.

#### **Material non-controlling interests**

As at 31 December 2021, the total non-controlling interest is RMB2,178,923,000 (31 December 2020: RMB2,019,956,000), of which RMB1,830,517,000 (31 December 2020: RMB1,667,509,000) is for Tong Ren Tang Chinese Medicine. The non-controlling interest in respect of others is not material.

Set out below are the summarised financial information for Tong Ren Tang Chinese Medicine that has non-controlling interests that are material to the Group.

### 9. 子公司、合營公司及聯營公司(續)

#### (a) 子公司(續)

- 同仁堂國藥於二零零四年在中國香港註冊成立,於 二零一三年五月在聯交所創業板掛牌上市,並於二 零一八年五月轉至聯交所主板上市(股票代碼: 3613.HK)。北京同仁堂股份有限公司(「同仁堂股 份」)持有同仁堂國藥33.62%的股權。雖然本集團所 持股份小於50%,但是本集團與同仁堂股份已簽署 一致行動協議有能力取得股東大會71.67%的表決 權,所以本集團將同仁堂國藥納入合併範圍。
- 2021年9月30日,同仁堂國藥用人民幣33,109,000元 的對價向非控股權益收購了同仁堂麥爾海40%的股 權。同仁堂麥爾海於收購日的賬面值為人民幣 10,395,000元。交易完成後,本公司和同仁堂國藥分 別持有同仁堂麥爾海60%和40%的股權。
- (3) 2021年12月31日,同仁堂國藥用人民幣13,574,000 元的對價向非控股權益收購了同仁堂奧克蘭49%的 股權。同仁堂奧克蘭於收購日的賬面值為人民幣 8,449,000元。交易完成後,同仁堂國藥持有同仁堂 奧克蘭100%股權。

#### 重大的非控制性權益

於二零二一年十二月三十一日,非控制性權益 的總額為人民幣2,178,923,000元(二零二零年 十二月三十一日:人民幣2,019,956,000元),其 中人民幣1,830,517,000元(二零二零年十二月 三十一日:人民幣1,667,509,000元)屬於同仁堂 國藥,其他有關的非控制性權益不重大。

以下所載為對本集團重大的非控制性權益同仁 堂國藥的財務數據摘要。

#### 9. SUBSIDIARIES, JOINT VENTURES AND ASSOCIATES (CONTINUED)

#### (a) Subsidiaries (Continued)

Material non-controlling interests (Continued) Summarised balance sheet

# 9. 子公司、合營公司及聯營公司(<sup>續)</sup>

### (a) 子公司(續)

重大的非控制性權益(續) 資產負債表摘要

Tong	Ren	Tang	Chinese	Medicine
			ᆇᆿᆇ	

#### 同仁堂國藥 As at 31 December

於十二月三十一日

	バー 月二   一		
	2021	2020	
	RMB'000	RMB'000	
	人民幣千元	人民幣千元	
Current 流動			
Assets 資產	2,679,120	2,468,36	
Liabilities負債	(174,194)	(182,30	
	102		
Total current net assets 流動淨資產總額	2,504,926	2,286,06	
Non-current 非流動			
Assets 資產	456,361	407,35	
Liabilities負債	(67,388)	(59,62	
Total non-current net assets 非流動淨資產總額	388,973	347,73	
Non-controlling interests 非控制性權益	(99,200)	(94,27	
Net assets 淨資產	2,794,699	2,539,51	

#### 9. SUBSIDIARIES, JOINT VENTURES AND ASSOCIATES (CONTINUED)

#### (a) Subsidiaries (Continued)

Material non-controlling interests (Continued)

Summarised statement of comprehensive income

# 9. 子公司、合營公司及聯營公司(續)

Town Don Town Chinasa Madisina

### (a) 子公司(續)

重大的非控制性權益(續) *綜合收益表摘要* 

		Tong Ren Tang Chinese Medicine 同仁堂國藥		
	2021	2020		
	<b>RMB′000</b> 人民幣千元	RMB′000 人民幣千元		
Revenue 收入	1,291,760	1,170,364		
Profit before income tax 除所得税前利潤 Income tax expense 所得税費用	645,519 (105,195)	609,555 (104,879)		
Profit for the year 年度利潤 Other comprehensive losses 其他綜合損失	540,324 (81,162)	504,676 (157,617)		
Total comprehensive income 綜合收益合計	459,162	347,059		
Total comprehensive income allocated to non-controlling interests 综合收益分配至非控制性權益	296,721	222,163		
Dividends paid to non-controlling interests 股息支付予非控制性權益	122,704	125,616		

#### 9. SUBSIDIARIES, JOINT VENTURES AND ASSOCIATES (CONTINUED)

Subsidiaries (Continued)

Summarised statement of cash flows

Material non-controlling interests (Continued)

(a)

# 9. 子公司、合營公司及聯營公司(續)

### (a) 子公司(續)

重大的非控制性權益(續) 現金流量表摘要

	Tong Ren Tang Chinese Medicine 同仁堂國藥		
	2021	2020	
	<b>RMB′000</b> 人民幣千元	RMB′000 人民幣千元	
Cash generated from operations 經營活動收到的現金 Income tax paid 支付的所得税	758,815 (114,307)	291,128 (187,991)	
Net cash generated from operating activities 經營活動收到的現金流量淨額 Net cash (used in)/generated from investing activities	644,508	103,137	
投資活動(支付)/收到的現金流量淨額 Net cash used in financing activities 籌資活動支付的現金流量淨額	(220,373) (231,084)	450,329 (234,882)	
Net increase in cash and cash equivalents 現金及現金等價物的淨增加	193,051	318,584	
Cash and cash equivalents at beginning of year 現金及現金等價物的年初餘額 Effects of exchange rate changes on cash and cash equivalents	1,200,155	946,602	
匯率變動對現金及現金等價物的影響	(35,741)	(65,031)	
Cash and cash equivalents at end of year 現金及現金等價物的年末餘額	1,357,465	1,200,155	

The information above is the amount before inter-company eliminations. 以上財務數據摘要均為公司間抵銷前金額。

#### 9. SUBSIDIARIES, JOINT VENTURES AND ASSOCIATES (CONTINUED)

#### (b) Joint ventures and associates

The following is a list of principal joint ventures and associates as at 31 December 2020 and 2021:

## 9. 子公司、合營公司及聯營公司(續)

#### (b) 合營企業及聯營企業

下文載列於二零二零年及二零二一年十二月 三十一日的主要合營企業和聯營企業:

Name 公司名稱	Place/date of incorporation/ kind of legal entity 成立地點、日期及 法人類別	Effective er interest h 所持實際 2021	neld	lssued/registered/ paid-up capital 已發行/ 註冊/實收資本	Principal activities 主營業務
Joint ventures: 合營企業:					
Peking Tongrentang (M) SDN. BHD. <sup>(1)</sup> (" <b>Tong Ren Tang Malaysia</b> ") 北京同仁堂(馬)有限公司 <sup>(1)</sup> (「同仁堂馬來西亞」)	Kuala Lumpur, Malaysia 19 January 2001 Limited liability company 馬來西亞吉隆坡 2001年1月19日 有限責任公司	60%**	60%**	MYR1,900,000 馬來西亞林吉特 1,900,000元	Retail of Chinese medicine products and healthcare products and provision of Chinese medical consultation and treatments 零售中蔡產品與保健品以及 提供中醫診療服務
Beijing Tong Ren Tang (Thailand) Co., Ltd. <sup>(1)</sup> (" <b>Tong Ren Tang Thailand</b> ") 北京同仁堂(泰國)有限公司 <sup>(1)</sup> (「同仁堂泰國」)	Bangkok, Thailand 23 March 2000 Limited liability company 泰國曼谷 2000年3月23日 有限責任公司	<b>49</b> %**	49%**	THB38,000,000 泰銖 38,000,000 元	Wholesale and retail of Chinese medicine products and healthcare products and provision of Chinese medical consultation and treatments 批發及零售中蔡產品與保健品 以及提供中醫診療服務
Union Health International Limited ( <b>"Tong Ren Tang Fook Ming Tang"</b> ) 耀康國際有限公司 (「同仁堂福明堂」)	Hong Kong, PRC 3 May 2004 Limited liability company 中國香港 2004年5月3日 有限責任公司	50%**	50%**	HKD10,000 港幣10,000元	Retail of Chinese medicine products and healthcare products and provision of Chinese medical consultation and treatments 零售中藥產品與保健品以及 提供中醫診療服務

Although the Company owns more or less than 50% of the equity interests in these entities, the directors of the Company consider that these entities are joint ventures of the Company because decisions about their operating, investing and financing activities are jointly controlled by the Company and the joint venture partners in accordance with the joint venture agreements rather than under the unilateral control or significant influence of the Company.

(1) 儘管本公司持有該等實體多於或少於50%股權,惟 由於根據合營協議,該等實體的經營、投資及融資 活動決定均由本公司及合營伙伴共同控制,而非由 本公司單方面控制或發揮重大影響,故本公司董事 認為該等實體乃本公司合營企業。

### 9. SUBSIDIARIES, JOINT VENTURES AND ASSOCIATES (CONTINUED)

# 9. 子公司、合營公司及聯營公司(續)

(b) Joint ventures and associates (Continued)

(b) **合營企業及聯營企業**(續)

Name 公司名稱	Place/date of incorporation/ kind of legal entity 成立地點、日期及 法人類別	Effective interes 所持實	t held	Issued/registered/ paid-up capital 已發行/ 註冊/實收資本	Principal activities 主營業務
		2021	2020		
Associates: 聯營企業:					
Tong Ren Tang Shanxi Sheye Co., Ltd. (" <b>Tong Ren Tang Sheye</b> ") 北京同仁堂陝西麝業有限公司 (「 <b>同仁堂麝業</b> 」)	Shanxi, PRC 14 December 2015 Limited liability company 中國陝西 2015年12月14日 有限責任公司	29%*	29%*	RMB30,000,000 人民幣 30,000,000 元	Manufacturing and breed of musk production and sales of related products 林麝養殖、繁育及相關產品 生產銷售
Beijing Tong Ren Tang Shuzi Technology Co., Ltd. (" <b>Tong Ren Tang Shuzi</b> <b>Technology</b> ") 北京同仁堂數字科技有限公司 (「同仁堂數科」)	Beijing, PRC 25 May 2021 Limited liability company 中國北京 2021年5月25日 有限責任公司	25%*	-	RMB50,000,000 人民幣50,000,000元	

由本公司直接持有的實際權益

#### 10. INVESTMENTS ACCOUNTED FOR USING THE EQUITY METHOD

# 10. 按權益法入賬的投資

	As at 31 [ 於十二月	December 三十一日
	2021	2020
	<b>RMB′000</b> 人民幣千元	RMB′000 人民幣千元
Joint ventures (Note (a)) 合營企業(附註(a)) Associates (Note (b)) 聯營企業(附註(b))	14,142 19,759	14,949 9,293
	33,901	24,242

#### (a) Interests in joint ventures

The Group has interests in a number of individually immaterial joint ventures. The following table analyses, in aggregate, the movement of the carrying amount of the Group's interests in these joint ventures, and its share of results, other comprehensive income and commitments of these joint ventures.

#### (a) 於合營企業之權益

本集團擁有若干個別不重大的合營企業的權益。下表分析本集團合共所持該等合營企業的 權益賬面值變動和應佔該等合營企業的業績、 其他綜合收益及承擔。

			2021	2020
			<b>RMB′000</b> 人民幣千元	RMB'000 人民幣千元
As a	t 1 January 於一月一日		14,949	16,612
	e of profits/(losses) for the year 應佔年度利潤/(損失)的份額 ange differences 匯兑差額	2	103 (910)	(765) (898)
As a	t 31 December 於十二月三十一日		14,142	14,949
	<b>t 31 December 於十二月三十一日</b> Group's share of joint ventures' commitments 本集團應佔合營企業承	《諾份客		14,949 467
The	Group's share of joint ventures' commitments 本集團應佔合營企業承	K諾份客 <i>附註</i>		
The Note:	Group's share of joint ventures' commitments 本集團應佔合營企業承	Ē. 3		467
	Group's share of joint ventures' commitments 本集團應佔合營企業承 s: The joint ventures are private companies and there are no quoted market	附註	g7 -	467 2有市場報價。

### 10. INVESTMENTS ACCOUNTED FOR USING THE EQUITY METHOD

#### (CONTINUED)

#### (b) Interests in associates

The Group has interests in a number of individually immaterial associates.

# 10. 按權益法入賬的投資(續)

#### (b) 於聯營企業之權益

本集團擁有若干個別不重大的聯營公司的權 益。

				2021	2020
				<b>RMB′000</b> 人民幣千元	RMB′000 人民幣千元
As a	at 1 January 於一月一日			9,293	9,066
Shar	uisition of interest in an associate 收購一間聯營公司之權益 re of (losses)/profits for the year 應佔年度 ( 損失 )/利潤的份額 dends proposed 應收股息			12,500 (2,034) –	- 314 (87)
As a	at 31 December 於十二月三十一日			19,759	9,293
Note	s: 1/2003	附註	:		
(i)	The associates are private companies and there are no quoted market prices available for their shares.	(i)	聯營企業為	非上市公司・其股份	没有市場報價。
(ii)	There are no contingent liabilities relating to the Group's interests in the	(ii)	並無有關本	集團持有聯營企業權	•关的武方自信。
	associates.	()			E面叫以有貝貝。

#### 11. FINANCIAL INSTRUMENTS BY CATEGORY

# 11. 金融工具(按類別)

	As at 31 December 於十二月三十一日	
	2021	2020
	RMB'000	RMB'000
	人民幣千元	人民幣千元
Financial assets 金融資產		
Financial assets at amortised cost 以攤餘成本計量的金融資產		
Trade and bills receivables 應收賬款及票據	1,193,165	1,044,856
Other financial assets at amortised cost 以攤餘成本計量的其他金融資產	27,031	31,830
Short-term bank deposits 短期銀行存款	503,040	454,395
Cash and cash equivalents 現金及現金等價物	3,246,159	2,947,958
Financial assets at fair value through other comprehensive income		
以公允價值計量且其變動計入其他綜合收益的金融資產	116,019	55,964
	5,085,414	4,535,003

As at 31 December 於十二月三十一日

	2021	2020
	RMB′000	RMB'000
	人民幣千元	人民幣千元
Financial liabilities 金融負債		
.iabilities at amortised cost 以攤餘成本計量的負債		
Trade and bills payables 應付賬款及票據	893,714	717,825
Other payables 其他應付款	339,529	498,175
Borrowings 借款	1,492,845	1,539,526
Lease liabilities 租賃負債	150,877	147,588
	2,876,965	2,903,114

### 12. FINANCIAL ASSETS AT FAIR VALUE THROUGH OTHER COMPREHENSIVE INCOME

Financial assets at FVOCI comprise:

(a) Equity securities which are not held for trading, and which the Group has irrevocably elected at initial recognition to recognise in this category. These are strategic investments and the Group considers this classification to be more relevant.

### 12. 以公允價值計量且其變動計入 其他綜合收益的金融資產

以公允價值計量且其變動計入其他綜合收益的 金融資產包括:

(a) 本集團在初始確認時已不可撤銷地選擇 在此分類中予以確認的非交易性權益證 券。這些金融資產屬於戰略性投資,並 且本集團認為這一分類更恰當。

	2021	2020
	<b>RMB′000</b> 人民幣千元	RMB′000 人民幣千元
At 1 January 於一月一日	5,140	9,839
Loss recognised in other comprehensive income 虧損計入至其他綜合收益	(535)	(4,332)
Exchange differences 匯兑差額	(139)	(367)
At 31 December 於十二月三十一日	4,466	5,140

The equity investments at FVOCI is denominated in HKD. The fair value is within level 1 of the fair value hierarchy (Note 3.3).

(b) Part of bills receivable where the contractual cash flows are solely principal and the objective of the Group's business model is achieved both by collecting contractual cash flows and selling of these assets. 以公允價值計量且其變動計入其他綜合收益的 權益投資以港幣計價。公允價值在公允價值層 級的第一層內(附註3.3)。

(b) 合同現金流量僅為本金且本集團業務模 式為持有以收取合同現金流量及出售的 部分應收票據。

	2021	2020
	<b>RMB′000</b> 人民幣千元	RMB′000 人民幣千元
Bills receivable 應收票據	111,553	50,824

The bills receivable at FVOCI is denominated in RMB. The fair value is within level 3 of the fair value hierarchy (Note 3.3).

以公允價值計量且其變動計入其他綜合收益的 應收票據以人民幣計價。公允價值在公允價值 層級的第三層內(附註3.3)。

#### 13. TRADE AND BILLS RECEIVABLES 1

### 13. 應收賬款及票據

	As at 31 December 於十二月三十一日		
	2021	2020	
	<b>RMB′000</b> 人民幣千元	RMB′000 人民幣千元	
Trade receivables 應收賬款			
— third parties 第三方	692,942	561,719	
— related parties (Note 34(d)) 關聯方 (附註 34(d))	92,915	353,888	
Bills receivables 應收票據	785,857 470,794	915,607 197,432	
DIIIS TECEIVADIES 愿收示了	4/0,/94	197,432	
	1,256,651	1,113,039	
Less:provision for impairment 減:減值準備	(63,486)	(68,183)	
Trade and bills receivables, net 應收賬款及票據,淨值	1,193,165	1,044,856	

The carrying amounts of trade and bills receivables approximate their fair values.

Retail sales at the Group's stores are usually made in cash or by debit or credit cards. For wholesale to distributors, the Group normally grants a credit period ranging from 30 days to 180 days. As at 31 December 2021 and 2020, the ageing analysis of trade and bills receivables based on invoice date was as follows:

應收賬款及票據的賬面值接近其公允價值。

本集團零售銷售一般以現金、借記卡或信用卡 結賬,對於批發商通常給予30日至180日的賬 期。於二零二一年十二月三十一日及二零二零 年十二月三十一日,應收賬款及票據根據發票 日期的賬齡分析如下:

#### As at 31 December

	於十二月三	÷+-в(
	2021	2020
	<b>RMB′000</b> 人民幣千元	RMB′000 人民幣千元
Within 4 months 四個月以內	1,115,121	831,424
Over 4 months but within 1 year 四個月至一年	84,461	128,243
Over 1 year but within 2 years 一年至二年	13,112	81,665
Over 2 years but within 3 years 二年至三年	6,073	42,238
Over 3 years 三年以上	37,884	29,469
	1.256.651	1,113,039

# 13. TRADE AND BILLS RECEIVABLES

As at 31 December 2021, trade receivables of RMB63,486,000 (31 December 2020: RMB68,183,000) were provided for impairment. Movements in the provision for impairment of receivables were as follows:

### 13. 應收賬款及票據(續)

於二零二一年十二月三十一日,應收賬款已計 提了人民幣63,486,000元(二零二零年十二月 三十一日:人民幣68,183,000元)減值準備。應 收款減值準備的變動如下:

	2021	2020
	<b>RMB′000</b> 人民幣千元	RMB′000 人民幣千元
As at 1 January 於一月一日	68,183	45,960
(Reversal of)/provision for impairment 減值(轉回)/計提	(4,622)	22,296
Exchange differences 匯兑差額	(75)	(73)
As at 31 December 於十二月三十一日	63,486	68,183

The maximum exposure to credit risk at the reporting date is the carrying value of trade and bills receivables mentioned above. The Group does not hold any collateral as security.

在報告日期,信貸風險的最高風險承擔為上述 每類應收賬款及票據的賬面價值。本集團不持 有任何作為質押的抵押品。

The carrying amounts of the Group's trade and bills receivables are denominated in the following currencies:

本集團應收賬款及票據的賬面價值以下列的貨 幣計值:

	As at 31 De 於十二月3	
	2021	2020
	<b>RMB′000</b> 人民幣千元	RMB′000 人民幣千元
RMB 人民幣 HKD 港幣	1,047,910 202,055	980,224 125,046
United States Dollar 美元 Others 其他	6,190 496	7,053 716
Carlos and the second s	1,256,651	1,113,039

## Notes to the Consolidated Financial Statements (Continued) 合併財務報表附註(續)

For the year ended 31 December 2021 截至二零二一年十二月三十一日止年度

#### 14. INVENTORIES

14. 存貨

	<b>As at 31 D</b> 於十二月	
	2021	2020
	<b>RMB′000</b> 人民幣千元	RMB′000 人民幣千元
Raw materials 原材料 Work-in-progress 在產品	1,470,510 523,704	1,466,566 571,442
Finished goods 產成品	1,019,092	799,801
	3,013,306	2,837,809
Less:provision for impairment 減:減值準備	(166,190)	(104,477)
	2,847,116	2,733,332

The cost of inventories recognised as expense and included in "cost of sales" amounted to RMB1,908,105,000 (2020: RMB1,512,788,000).

The impairment loss on inventories and written off of inventories included in the "cost of sales" amounted to approximately RMB94,137,000 (2020: RMB22,808,000) and RMB32,424,000 (2020: RMB11,155,000) for the year ended 31 December 2021, respectively.

存貨成本中確認為費用並列入「銷售成本」的 金額共計人民幣1,908,105,000元(二零二零年: 人民幣1,512,788,000元)。

截至二零二一年十二月三十一日止年度,計入 「銷售成本」的存貨減值及存貨撇減金額分別 約為人民幣94,137,000元(二零二零年:人民幣 22,808,000元)和人民幣32,424,000元(二零二零 年:人民幣11,155,000元)。

### **15. DEFERRED INCOME TAX**

Deferred income tax is calculated on temporary differences under the liability method using the tax rates which are expected to apply at the time of reversal of the temporary differences.

The analysis of deferred income tax assets and deferred income tax liabilities is as follows:

# 15. 遞延所得税

遞延所得税是按負債法下的暫時差異以預期回 撥暫時差異時適用的税率計算。

遞延所得税資產與遞延所得税負債的分析如 下:

	<b>As at 31 De</b> 於十二月三	
	2021	2020
	RMB′000	RMB'000
	人民幣千元	人民幣千元
Deferred income tax assets: 遞延所得税資產:		
— Deferred income tax assets to be recovered after 12 months		
超過十二個月後收回的遞延所得税資產	38,531	20,497
<ul> <li>Deferred income tax assets to be recovered within 12 months</li> </ul>		
在十二個月內收回的遞延所得税資產	54,468	56,946
	92,999	77,443
Set-off of deferred income tax liabilities pursuant to set-off provisions		
按照抵銷規定所抵銷的遞延所得税負債	(26,505)	(25,560
Deferred income tax assets, net 淨遞延所得税資產	66,494	51,883
Deferred income tax liabilities: 遞延所得税負債:		
- Deferred income tax liabilities to be settled after 12 months		
超過十二個月後支付的遞延所得税負債	(20,728)	(21,213
— Deferred income tax liabilities to be settled within 12 months	(	
在十二個月內支付的遞延所得税負債	(12,544)	(10,189
		(24.10
	(33,272)	(31,402
Set-off of deferred income tax assets pursuant to set-off provisions	26 505	
按照抵銷規定所抵銷的遞延所得税資產	26,505	25,560
Defendencesterlichilderest巡话花化但我在住		15.045
Deferred income tax liabilities, net 淨遞延所得税負債	(6,767)	(5,842
Deferred income tax, net 遞延所得税淨額	59,727	46,041

# Notes to the Consolidated Financial Statements (Continued) 合併財務報表附註(續)

For the year ended 31 December 2021 截至二零二一年十二月三十一日止年度

#### 15. DEFERRED INCOME TAX (CONTINUED)

The movement in deferred income tax assets and liabilities during the year, without taking into consideration the offsetting of balances within the same tax jurisdiction, is as follows:


# 15. 遞延所得税 (續)

年內遞延所得税資產和負債(沒有考慮結餘可 在同一徵税區內抵銷)的變動如下:

#### Deferred income tax assets

#### 遞延所得税資產

	2021	2020
	<b>RMB′000</b> 人民幣千元	RMB′000 人民幣千元
Beginning of the year 年初餘額 Credited to income statement 貸記損益 Exchange differences 匯兑差額	77,443 16,891 (1,335)	61,360 17,101 (1,018)
End of the year 年末餘額	92,999	77,443



#### 15. DEFERRED INCOME TAX (CONTINUED)

Deferred income tax assets (Continued)

# 15. 遞延所得税(續) 遞延所得税資產(續)

遞延所得税負債

	Provision for termination benefits	Other provisions, depreciation and amortisation	Unrealised profit resulting from intragroup transactions 集團內部	Lease liabilities	Others	Total
	<b>離崗員工</b> 相關費用 RMB'000 人民幣千元	<b>資產減值準備</b> <b>與折舊攤銷</b> RMB'000 人民幣千元	<b>交易產生的</b> <b>未實現利潤</b> RMB′000 人民幣千元	<b>租賃負債</b> RMB'000 人民幣千元	<b>其他</b> RMB'000 人民幣千元	<b>合計</b> RMB′000 人民幣千元
As at 1 January 2020 於二零二零年一月一日 (Charged)/credited to income statement	129	22,164	13,855	20,812	4,400	61,360
(借記)/貸記損益	(61)	8,269	2,730	6,074	89	17,101
Exchange differences 匯兑差額	-	(3)	(549)	(471)	5	(1,018)
As at 31 December 2020 於二零二零年十二月三十一日 (Charged)/credited to income statement	68	30,430	16,036	26,415	4,494	77,443
(借記)/貸記損益	(41)	8.282	5.873	1,444	1.333	16,891
Exchange differences 匯兑差額	-	(10)	(331)	(921)	(73)	(1,335)
As at 31 December 2021 於二零二一年十二月三十一日	27	38,702	21,578	26,938	5,754	92,999

#### Deferred income tax liabilities

#### 2021 RMB'000 RMB'000 人民幣千元 人民幣千元 Beginning of the year 年初餘額 31,402 26,611 2,918 5,559 Charged to income statement 借記損益 Exchange differences 匯兑差額 (1,048) (768) End of the year 年末餘額 33,272 31,402

### Notes to the Consolidated Financial Statements (Continued) 合併財務報表附註(續)

For the year ended 31 December 2021 截至二零二一年十二月三十一日止年度

#### 15. DEFERRED INCOME TAX (CONTINUED)

#### Deferred income tax liabilities (Continued)

15. 遞延所得税 (續) 遞延所得税負債 (續)

	Accelerated tax depreciation allowance 税法之加速 折舊提存 RMB'000 人民幣千元	Deferred income tax liabilities arising from business combination 業務合併產生的 遞延所得税負債 RMB'000 人民幣千元	Right-of- use assets 使用權資產 RMB'000 人民幣千元	<b>Total</b> 合計 RMB′000 人民幣千元
As at 1 January 2020 於二零二零年一月一日	5,064	1,195	20,352	26,611
Charged/(credited) to income statement 借記/(貸記)損益	391	(154)	5,322	5,559
Exchange differences 匯兑差額	(313)	–	(455)	(768)
As at 31 December 2020 於二零二零年十二月三十一日	5,142	1,041	25,219	31,402
Charged/(credited) to income statement 借記/(貸記)損益	1,810	(149)	1,257	2,918
Exchange differences 匯兑差額	(168)	–	(880)	(1,048)
As at 31 December 2021 於二零二一年十二月三十一日	6,784	892	25,596	33,272

Deferred income tax assets are recognised for tax loss carry-forwards to the extent that the realisation of the related tax benefit through future taxable profits is probable. The Group did not recognise deferred income tax assets of RMB15,030,000 (2020: RMB13,013,000) in respect of losses amounting to RMB72,308,000 (2020: RMB73,146,000) at 31 December 2021. As at 31 December 2021, these tax losses have no expiry dates except for the tax losses of RMB37,215,000 (2020: RMB35,590,000) which will expire between 2022 and 2040 (2020: between 2021 and 2040).

對可抵扣虧損確認為遞延所得税資產的數額, 是按透過很可能產生的未來應課税利潤而實現 的相關税務利益而確認。於二零二一年十二月 三十一日,本集團並無就税務虧損人民幣 72,308,000元(二零二零年:人民幣73,146,000 元)確認遞延所得税資產人民幣15,030,000元(二 零二零年:人民幣13,013,000元)。於二零二一 年十二月三十一日,除人民幣37,215,000元(二 零二零年:人民幣35,590,000元)的税務虧損將 於二零二二年至二零四零年(二零二零年:二 零二一年至二零四零年)到期外,其餘税務虧 損並無到期日。

### 16. SHARE CAPITAL

# 16. 股本

		<b>As at 31 December</b> 於十二月三十一日			
		2021		2020	
		nares 數目	Nominal value 股份面值 RMB'000 民幣千元	Number of shares 股份數目	Nominal value 股份面值 RMB'000 人民幣千元
	1,280,784	l,000	1,280,784	1,280,784,000	1,280,784
lssued and fully paid 已發行並已繳足之股本 — Domestic shares with a par value of RMB1 per share 內資股,每股面值人民幣1元 — H shares with a par value of RMB1 per share H股,每股面值人民幣1元	652,080 628,704		652,080 628,704	652,080,000 628,704,000	652,080 628,704
	1,280,784	l,000	1,280,784	1,280,784,000	1,280,784
	2021			2020	
Domestic shares	H shares	Total	Domest share	es H shares	Total
內資股 RMB′000 人民幣千元	H股 RMB′000 人民幣千元	合計 RMB′000 人民幣千元	內資顏 RMB′00 人民幣千	00 RMB'000	合計 RMB'000 人民幣千元

	人氏常十九	人氏常十九	人氏常十九	人氏帘十儿	人氏帘十儿	人氏帘十儿
At 1 January 於一月一日	652,080	628,704	1,280,784	652,080	628,704	1,280,784
At 31 December 於十二月三十一日	652,080	628,704	1,280,784	652,080	628,704	1,280,784

All the domestic shares are non-circulating shares. Domestic shares and H shares rank pari passu in all respects.

上述所有內資股均為非流通股,內資股與H股 在重大方面均享有相等權益。

#### **17. RESERVES**

#### (a) Capital reserve

Capital reserve represents the difference between the amount of share capital issued by the Company and the historical net value of the assets, liabilities and interests transferred to the Company upon its establishment and net premium on issue of shares upon listing of the Company and issuance of additional shares.

#### (b) Statutory reserves

The Company sets aside 10% of its net profit after income tax, before distribution of dividend to shareholders, as stated in the financial statements prepared under PRC accounting standards to the statutory surplus reserve fund. Approximately RMB39,457,000 (2020: RMB38,172,000), being 10% of the net profit after income tax as stated in the financial statements prepared under PRC accounting standards, was transferred to the statutory surplus reserve fund as at 31 December 2021.

In accordance with the amendment of the Company Law of the PRC on 27 October 2005 effective from 1 January 2006, it is not required to accrue for statutory public welfare fund since the year 2006. The balance together with statutory surplus reserve fund can be used to offset accumulated losses or convert as share capital of the Company.

#### (c) Tax reserve

According to the preferential enterprise income tax policy for new technology enterprises ("**NTE**") under the old PRC Enterprise Income Tax ("**EIT**") regulation (effective before 1 January 2008), an NTE located in a designated area of Beijing Economic and Technological Development Zone was subject to EIT at a preferential income tax rate of 15%. Moreover, upon approval by the relevant local tax bureau, the Company was entitled to full exemption from EIT from 2000 to 2002 and 50% reduction from 2003 to 2005. An amount for exemption and reduction has to be appropriated to a non-distributable tax reserve. However, the utilisation of the exempted tax is restricted to specified purposes and not distributable to shareholders.

# 17. 儲備 (a) 資本儲備

資本儲備反映本公司發行的股本金額與於成立 時轉入的資產、負債和權益的歷史淨值的差 額,本公司上市時和上市後發行新股產生的資 本公積淨額。

#### (b) 法定儲備

本公司每年根據中國會計準則報告之淨利潤的 10%撥入法定盈餘公積金。於二零二一年十二 月三十一日,本公司根據中國會計準則報告按 税後淨利潤的10%提取法定盈餘公積金,約為 人民幣39,457,000元(二零二零年:人民幣 38,172,000元)。

根據於二零零五年十月二十七日修訂並於二零 零六年一月一日起施行的《中華人民共和國公 司法》,本公司從二零零六年起不再計提法定 公益金。本公司法定公益金結餘,與法定盈餘 公積金一併用於彌補虧損或轉增公司資本。

#### (c) 免税基金

根據中國舊所得税法下(於二零零八年一月一日以前有效)對高新技術企業所得税優惠政策 的有關規定,位於北京經濟技術開發區指定地 點內的高新技術企業適用的所得税優惠税率為 15%。且經有關地方税務局批准,本公司自二 零零零年度至二零零二年度免繳企業所得税, 二零零三年度至二零零五年度減半繳納企業所 得税。但是上述三免三減半政策所免税款需轉 為不可分配的免税基金,必須用於特定目的並 不得用於派發股息。

#### 17. RESERVES (CONTINUED)

#### (d) Foreign currency translation differences

Foreign currency translation differences reserve arises from currency translations of all group entities that have a functional currency different from the RMB being translated into the Group's presentation currency of RMB.

#### (e) Other reserve

Other reserve mainly includes reserves arising from the issuance of additional shares by subsidiaries and transactions with non-controlling interests without change in control.

#### 18. DEFERRED INCOME — GOVERNMENT 1 GRANTS

### 17. 儲備(續)

### (d) 外幣折算差額

外幣折算差額產生於集團中的所有實體將使用 的不同於人民幣的功能性貨幣換算成本集團的 記賬本位幣人民幣時的差額。

#### (e) 其他儲備

其他儲備主要產生於子公司增發股份及不導致 失去控制權的子公司權益變動。

### 18. 遞延收入 — 政府補助

	2021	2020
	<b>RMB′000</b> 人民幣千元	RMB′000 人民幣千元
Beginning of the year 年初餘額	150,405	76,492
Government grants received 本年收到的政府補助	13,708	90,690
Amortisation in the income statement (Note 25) 確認收益金額(附註 25)	(12,767)	(16,777)
End of the year 年末餘額	151,346	150,405

The ending balance of the government grants are relating to:

年末政府補助餘額與以下項目相關:

	As at 31 De 於十二月3	
	2021	2020
	<b>RMB′000</b> 人民幣千元	RMB′000 人民幣千元
Research and development expenditure 研究開發支出	6,097	6,519
Property, plant and equipment 房屋及建築物、廠房及設備	40,134	43,815
Land use rights 土地使用權	94,711	93,530
Other expenditures 其他支出	10,404	6,541
	151,346	150,405

# Notes to the Consolidated Financial Statements (Continued) 合併財務報表附註(續)

For the year ended 31 December 2021 截至二零二一年十二月三十一日止年度

### 19. BORROWINGS

19. 借款

	As at 31 December 於十二月三十一日		
	2021	2020	
	<b>RMB′000</b> 人民幣千元	RMB′000 人民幣千元	
Non-current 非流動			
Bank borrowings and government loans 銀行借款及政府借款			
— Secured 抵押	46	49	
— Unsecured 無抵押	732,107	483,178	
	732,153	483,227	
Current 流動 Bonds (Note (b)) 債券(附註(b)) Bank borrowings 銀行借款	-	806,080	
— Guaranteed 擔保	3,000	3,000	
— Unsecured 無抵押	700,000	200,000	
Add: Current portion of non-current unsecured borrowings 增加: 無抵押非流動借款的即期部分	25,392	15,219	
Borrowings from a related party (Note 34(d)) 從關聯公司借入的款項(附註 34(d))	32,300	32,000	
asso II II addition	760,692	1,056,299	
Total borrowings 借款總額	1,492,845	1,539,526	

#### 19. BORROWINGS (CONTINUED)

# 19. 借款(續)

- (a) As at 31 December 2021 and 2020, the Group's borrowings would be repayable as follows:
- (a) 於二零二一年十二月三十一日及二零二
   零年十二月三十一日,本集團借款的償
   還期如下:

## As at 31 December

	於十二月	三十一日
	2021	2020
	<b>RMB′000</b> 人民幣千元	RMB′000 人民幣千元
Within 1 year 一年以內 Between 1 and 2 years 一年至二年 Between 2 and 5 years 二年至五年 Over 5 years 五年以上	760,692 25,381 706,772 –	1,056,299 385,594 92,133 5,500
	1,492,845	1,539,526

(b) In 2016, the Company issued bonds with aggregate principal amount of RMB800 million with a maturity of five years and a nominal interest rate of 2.95% per annum, which are listed on the Shanghai Stock Exchange. The bonds were matured on 30 July 2021. The Company has repaid the bonds principal and the last annual interest on 2 August 2021, amounting to a total of RMB834,800,000. (b) 本公司於二零一六年在上海證券交易所 發行8億元債券,票面年利率為2.95%, 期限為5年。本公司的公司債券於二零 二一年七月三十日到期,並已於二零 二一年八月二日支付債券本金和最後一 個年度利息,約人民幣834,800,000元。

# Notes to the Consolidated Financial Statements (Continued) 合併財務報表附註(續)

For the year ended 31 December 2021 截至二零二一年十二月三十一日止年度

#### 19. BORROWINGS (CONTINUED)

19. 借款(續)

(c) The carrying amounts of the Group's borrowings are denominated in the following currencies:

(c) 本集團借款的賬面值以下列貨幣為單位:

提(二零二零年:加元、波蘭茲羅提以及美元)計價。

		As at 31 December 於十二月三十一日	
	2021	2020	
	<b>RMB′000</b> 人民幣千元	RMB′000 人民幣千元	
RMB 人民幣 Macanese Pataca (Note (i)) 澳門元 (附註(i)) Poland Złote (Note (i)) 波蘭茲羅提 (附註(i)) Canadian Dollar (Note (ii)) 加拿大元 (附註(i)) Australian Dollar (Note (ii)) 澳大利亞元 (附註(ii)) United States Dollar (Note (i)) 美元 (附註(i))	1,491,800 544 256 199 46 –	1,537,582 700 377 153 49 665	
	1,492,845	1,539,526	

Not	es:	附註		
(i) 5	The government loans represent a fund from Macau Economic Bureau under a special assistance scheme for small-medium corporations affected by typhoon and funds from governments under the schemes related to COVID-19. For Macau government loan, the interest free loan is unsecured and repayable in 7 years (2020: same). The loan is denominated in Macao Pataca.	(i)	政府借款為澳門經濟局受颱風影響中小企業特別援助計劃下的款項以及其他關於新冠肺炎疫情的政府借款。關於澳門政府借款,此無息借款無抵押並需於七年內償還(二零二零年:相同)。借款以澳門元計價。	
	For other government loans, all loans are interest free (2020: two of the loans bears interest at 1% per annum and the remaining loans are interest free). All of the loans are unsecured and repayable in 1 to 2 years (2020: 2 to 5 years). The loans are denominated in Canadian Dollar and Poland Złote		關於其他政府借款,所有借款無利息(二零二零年: 其中兩個借款的年利率為1%,其餘的借款無利 息)。所有借款都無抵押並需於一至二年(二零二零 年:二至五年)內償還。借款以加元以及波蘭茲羅	

(2020: Canadian Dollar, Poland Złote and United States Dollar) respectively.

#### 19. 借款(續) **19. BORROWINGS** (CONTINUED) 本集團借款的賬面值以下列貨幣為單位: (C) The carrying amounts of the Group's borrowings are denominated (C) in the following currencies: (continued) (續) Notes: (continued) 附註:(續) The bank borrowing is secured by buildings and freehold land of the Group (ii) 銀行借款由本集團賬面價值為人民幣8,508,000元的 (ii) amounted to RMB8,508,000 (2020: RMB9,472,000) (Note 6). 樓宇及永久產權土地做抵押(二零二零年:人民幣 9,472,000元)(附註6)。 The bank borrowing bears interest at 1.5% plus the bank bill rate in Australia 銀行借款按澳大利亞的銀行票據利率加1.5%按年計 per annum and is fully repayable in 2023. 算,且銀行借款需於二零二三年全部償還。 借款的賬面價值與其公允價值差異不重大。 The carrying amounts of borrowings are not materially different to their fair value.

(d) The average interest rates (per annum) are as follows:

(d) 平均年利率如下:

	2021	2020
Bonds 債券 — RMB 人民幣	3.008%	3.008%
Other borrowings 其他借款 — RMB 人民幣 — Australian Dollar 澳大利亞元 — United States Dollar 美元	3.571% 3.480% 1.000%	2.832% 3.774% 1.000%

#### 20. TRADE AND BILLS PAYABLES

### 20. 應付賬款及票據

	As at 31 December 於十二月三十一日	
	2021	2020
	<b>RMB′000</b> 人民幣千元	RMB′000 人民幣千元
Trade payables 應付賬款		
— third parties 第三方	868,083	588,177
— related parties (Note 34(d)) 關聯方 (附註 34(d))	25,631	29,648
	893,714	617,825
Bills payables 應付票據	-	100,000
Trade and bills payables 應付賬款及票據	893,714	717,825

As at 31 December 2021 and 2020, the ageing analysis of trade and bills payables based on invoice date and financial position was as follows:

於二零二一年十二月三十一日及二零二零年 十二月三十一日,應付賬款及票據根據發票日 期和財務狀況的賬齡分析如下:

		As at 31 December 於十二月三十一日	
	2021	2020	
	<b>RMB′000</b> 人民幣千元	RMB′000 人民幣千元	
Within 4 months 四個月以內	767,282	627,718	
Over 4 months but within 1 year 四個月至一年	119,724	78,971	
Over 1 year but within 2 years 一年至二年	2,432	4,956	
Over 2 years but within 3 years 二年至三年	429	4,831	
Over 3 years 三年以上	3,847	1,349	
	893,714	717,825	

Trade payables are unsecured and are usually paid within 120 days of recognition.

應付賬款無擔保,並通常在確認120天內予以 支付。

The carrying amounts of trade and bills payables are considered to be the same as their fair values, due to their short-term nature.

由於期限較短,應付賬款及票據的賬面價值被 視為與其公允價值相等。

### 21. OTHER PAYABLES

# 21. 其他應付款

	As at 31 December 於十二月三十一日	
	2021	2020
	<b>RMB′000</b> 人民幣千元	RMB′000 人民幣千元
Other payables 其他應付款		
— third parties 第三方	391,559	511,376
— related parties (Note 34(d)) 關聯方(附註 34(d))	25,906	24,745
	417,465	536,121

#### As at 31 December

	於十二月日	於十二月三十一日	
	2021	2020	
	<b>RMB′000</b> 人民幣千元	RMB′000 人民幣千元	
Sales discount and promotion payable 銷售折讓及宣傳推廣費	130,666	105,542	
Payable to vendors of construction, machinery and equipment 應付設備工程款	60,249	146,600	
Advances from customers 預收款	39,573	117,860	
Service fee payable 應付服務費	31,497	32,275	
Labour-union expenditure and education funds 工會經費及職工教育經費	22,707	21,383	
Accruals for travel expenses 預提差旅費	4,361	5,413	
Payment for land use right 應付土地款	7,870	7,870	
Non-controlling interests payable 應付少數股東款項	7,964	6,365	
Research and development payable 應付研究開發費	5,572	5,476	
Indirect taxes payable 應交間接税	55,229	16,506	
Deposits received 應付保證金	9,175	6,897	
Dividends payable 應付股利	474	474	
Others 其他	42,128	63,460	
	417,465	536,121	

# 22. SALARY AND WELFARE PAYABLES 22. 應付工資及福利費

	As at 31 December 於十二月三十一日	
	2021	2020
	<b>RMB′000</b> 人民幣千元	RMB′000 人民幣千元
Salary payable 應付工資 Welfare payable 應付福利費	54,336 1,097	52,295 324
	55,433	52,619

#### 23. REVENUE

# 23. 收入

	2021	2020
	RMB'000	RMB'000
	人民幣千元	人民幣千元
Sales of Chinese medicine products 中藥產品銷售收入	4 427 200	2 700 200
— Mainland China 於中國內地 — Outside Mainland China 除中國內地以外	4,427,309	3,788,289
— Outside Mainland China 际中國内地以外	906,296	758,659
	5,333,605	4,546,948
Advertising services income 廣告服務收入		
— Mainland China 於中國內地	28,233	23,616
Services income 服務收入		
一 Mainland China 於中國內地	5,756	6,525
— Outside Mainland China 除中國內地以外	32,629	30,100
	38,385	36,625
Develo factores 日始休田博山		
Royalty fee income 品牌使用權收入 — Outside Mainland China 除中國內地以外	264	180
	204	100
	5,400,487	4,607,369

#### 23. REVENUE (CONTINUED)

- 23. 收入(續)
- (a) The Group has recognised the following assets and liabilities related to contract with customers:

# 、本准同己族初的工

(a) 本集團已確認以下與客戶合同有關的 資產和負債:

	As at 31 December 於十二月三十一日	
2021	2020	
<b>RMB′000</b> 人民幣千元	RMB′000 人民幣千元	
 6,446 216,682	3,142	
223,128	3,142	

The Group has not recognised any contract assets related to contract with customers as at 31 December 2021 and 2020.

Contract liabilities mainly arise from the advance payments made by customers while the goods have not been delivered. Management expects that most of the contract liabilities as of 31 December 2021 will be recognised as revenue during the next reporting period.

#### (b) Revenue recognised in relation to contract liabilities

The following table shows revenue recognised in relation to contract liabilities in the year ended 31 December 2021 and 2020 related to carried forward contract liabilities at the beginning of the year.

於二零二一年十二月三十一日和二零二零年 十二月三十一日,本集團未確認與客戶合同有 關的合同資產。

合同負債主要為已簽訂合同訂單但尚未交付產 品的預收貨款。管理層預期於二零二一年十二 月三十一日確認的合同負債大部分將於一年內 履行完畢並轉為收入。

#### (b) 已確認的與合同負債有關的收入

下表所示為截至二零二一年十二月三十一日及 二零二零年十二月三十一日止年度已確認的與 合同負債有關的收入中與年初已結轉合同負債 有關的收入金額。

	As at 31 December 於十二月三十一日	
	2021	2020
	<b>RMB′000</b> 人民幣千元	RMB′000 人民幣千元
Revenue recognised that was included in contract liabilities at the beginning of the year 於年初已確認的與合同負債有關的收入	2,078	1,180

# Notes to the Consolidated Financial Statements (Continued) 合併財務報表附註(續)

For the year ended 31 December 2021 截至二零二一年十二月三十一日止年度

## 24. FINANCE INCOME AND COSTS

# 24. 財務收益及費用

	2021	2020
	RMB'000	RMB'000
	人民幣千元	人民幣千元
Finance income 財務收益		
Interest income 利息收入	(28,051)	(49,118)
Exchange losses, net 匯兑損失,淨額	2,420	1,033
Others 其他	(3,642)	-
	(29,273)	(48,085)
Finance costs 財務費用	44.000	24554
Interest on bonds 債券利息	14,220	24,554
Interest on bank borrowings 銀行貸款利息	40,753	20,994
Interest on lease liabilities 租賃負債利息	6,823	6,016
	61,796	51,564
	2	100 miles
Finance costs, net 財務費用 <sup>,</sup> 淨額	32,523	3,479

## 25. EXPENSES BY NATURE

# 25. 按照性質對費用進行列示

Operating profit was arrived at after charging/(crediting) the following:

#### 下列各項已借記/(貸記)税前利潤:

	2021	2020
	RMB′000	RMB'000
	人民幣千元	人民幣千元
Raw materials, merchandise and consumables used 原材料、商品及消耗品消耗	2,079,658	1,558,536
Changes in inventories of finished goods and work-in-progress 產成品及在產品的存貨變動	(171,553)	(45,748)
Employee benefit expenses (Note 26) 員工福利開支(附註 26)	903,793	753,335
Depreciation of property, plant and equipment (Note 6)		
房屋及建築物、廠房及設備折舊(附註6)	165,869	183,652
Depreciation of right-of-use assets (Note 7) 使用權資產折舊(附註 7)	73,838	73,071
Amortisation of intangible assets (Note 8) 無形資產攤銷(附註8)	6,453	9,191
Amortisation of other long-term assets 其他長期資產攤銷	3,555	4,339
Provision for impairment of inventories 存貨跌價準備計提	94,137	22,808
Provision for impairment of goodwill 商譽減值準備計提	900	1,235
(Reversal of)/provision for impairment of receivables 應收款項壞賬準備(轉回)/計提	(4,620)	22,296
Expenses relating to short-term leases 短期租賃費用	26,434	21,988
Variable lease payments not included in the measurement of lease liabilities (1)		
可變租賃付款額費用(不包含於租賃負債) <sup>(1)</sup>	265	2,142
COVID-19-related rent concessions 新型冠狀病毒肺炎相關租金減讓	(401)	(2,986)
Auditors' remuneration 核數師酬金		
— Audit services 核數服務		
— PricewaterhouseCoopers and PricewaterhouseCoopers Zhong Tian LLP		
羅兵咸永道及普華永道中天	6,584	6,096
— Other auditors 其他審計師	1,682	1,328
— Non-audit services 非核數服務		
— PricewaterhouseCoopers 羅兵咸永道	356	271
Research and development costs <sup>(2)</sup> 研究開發費用 <sup>(2)</sup>	48,904	65,548
Losses/(gains) on disposal of non-current assets 非流動資產清理損失/(收益)	1,132	(10,051)
Amortisation of deferred income — government grants (Note 18)		
遞延收入一政府補助的攤銷(附註18)	(12,767)	(16,777)
Processing costs 加工費	298,552	244,384
Advertising and promotion expenses 廣告及宣傳推廣費	236,340	229,952
Transportation costs 運輸費	48,325	48,399
Repair and maintenance 維修及保養	63,805	52,697
Utilities 燃料及供暖支出	130,629	120,586
Other taxes 其他税金	4,685	40,508
	.,	.0,000

(1)

 Variable lease payments represent the amounts which are calculated based on percentages of revenue generated by certain retail outlets that exceed their fixed rentals. 可變租賃付款額費用指若干零售店產生的收入按百 分比計算後超出其固定租金的金額。

(2) It represents the research and development costs excluding employee benefit expenses, depreciation and amortisation expenses. The costs including employee benefit expenses, depreciation and amortisation expenses were RMB100,155,000 (2020: RMB103,641,000).

(2) 上述研究開發費用不包括員工福利開支、折舊及攤 銷費用,包括該等費用的研究開發費用為人民幣 100,155,000元(二零二零年:人民幣103,641,000元)。

# Notes to the Consolidated Financial Statements (Continued) 合併財務報表附註(續)

For the year ended 31 December 2021 截至二零二一年十二月三十一日止年度

#### 26. EMPLOYEE BENEFIT EXPENSES

## 26. 員工福利開支

	2021	2020
	<b>RMB′000</b> 人民幣千元	RMB′000 人民幣千元
	658,438	609,033
Staff welfare 福利費	49,890	43,165
Contribution to pension schemes (Note 31) 退休金供款(附註 31)	128,486	51,462
Contribution to supplementary retirement schemes (Note 31)		
補充退休後福利計劃(附註31)	13,459	-
Housing fund (Note 32) 住房公積金 (附註 32)	53,520	49,675
	903,793	753,335

During the years ended 31 December 2020 and 2021, there is no forfeited contributions of the Group utilised and available at the year-end to reduce future contributions.

The five individuals whose emoluments before individual income tax were the highest in the Group for the year include one (2020: one) director and no (2020: no) supervisor whose emoluments are reflected in the analysis presented in Note 30. The emoluments payable to the remaining four (2020: four) individuals during the year are as follows:

截至二零二零年及二零二一年十二月三十一日 止年度,本集團沒有動用沒收的供款,年末也 沒有可用來減少未來供款的沒收供款。

本年度本集團個人所得税前薪金最高的五位人 士包括一位(二零二零年:一位)董事,零位 (二零二零年:零位)監事,而董事和監事的酬 金在附註30的分析中反映。本年度支付予其 餘四位(二零二零年:四位)人士的酬金如下:

	2021	2020
	<b>RMB′000</b> 人民幣千元	RMB′000 人民幣千元
Basic salaries, allowances and bonuses 基本酬金、津貼及獎金 Contribution to pension scheme 退休金供款	5,133 248	6,308 125
	5,381	6,433

#### 26. EMPLOYEE BENEFIT EXPENSES (CONTINUED)

The emoluments of these individuals fell within the following band:

## 26. 員工福利開支(續)

此等人士的酬金在以下範圍的人數為:

HKD1,000,001-HKD1,500,000 (Equivalent to RMB829,301-RMB1,243,950) 港幣1,000,001-1,500,000元(相等於人民幣829,301-1,243,950元) HKD1,500,001-HKD2,000,000 (Equivalent to RMB1,243,951-RMB1,658,600) 港幣1,500,001-2,000,000元(相等於人民幣1,243,951-1,658,600元) HKD2,000,001-HKD2,500,000 (Equivalent to RMB1,658,601-RMB2,073,250) 港幣2,000,001-2,500,000元(相等於人民幣1,658,601-2,073,250元) HKD2,500,001-HKD3,000,000 (Equivalent to RMB2,073,251-RMB2,487,900) 港幣2,500,001-3,000,000元(相等於人民幣2,073,251-2,487,900元)

Among the above four (2020: four) individuals, there are three (2020: four) individuals whose emoluments were paid by Tong Ren Tang Chinese Medicine and its subsidiary for the year.

None of the five highest paid individuals of the Group waived any emoluments and no emoluments were paid by the Group to any of such individuals as an inducement to join or upon joining the Group or as compensation for loss of office.

## 27. INCOME TAX EXPENSE

Pursuant to the Corporate Income Tax Law of the PRC effective from 1 January 2008, enterprises with a High/New Technology Enterprise ("**HNTE**") status are able to enjoy a preferential tax rate of 15%. For the entities without the HNTE status, the PRC income tax rate is 25% (2020: 25%). As of 31 December 2021 and 2020, the Company and certain of its subsidiaries have obtained the HNTE certificate. Consequently, their applicable income tax rate in 2021 is 15% (2020: 15%).

Hong Kong profits tax has been provided at the rate of 16.5% (2020: 16.5%) on the estimated assessable profit for the year.

2021	2020
2	1
2	2
-	-
-	1

本年度上述四位(二零二零年:四位)人士中有 三位(二零二零年:四位)人士的薪酬由同仁堂 國藥及其子公司支付。

上述五位最高薪人士並未放棄任何酬金。本集 團並無向五位最高薪人士支付酬金作為邀請彼 等加入本集團的酬金,或失去職位的賠償。

## 27. 所得税費用

根據自二零零八年一月一日執行的中國企業所 得税法規定,高新技術企業能夠享有15%的所 得税優惠税率。對於非高新技術企業,所得税 税率為25%(二零二零年:25%)。截至二零 二一年十二月三十一日及二零二零年十二月 三十一日,本公司及部分子公司已取得高新技 術企業證書。因此,該部分公司二零二一年適 用所得税税率為15%(二零二零年:15%)。

按照本年度估計應課税利潤,中國香港地區盈 利之税款適用所得税税率為16.5%(二零二零 年:16.5%)。

### 27. INCOME TAX EXPENSE (CONTINUED)

Income tax on other countries and regions (excluding Mainland China and Hong Kong) profits has been calculated on the estimated assessable profit for the year at the income tax rates prevailing in the tax jurisdictions in which the Group operates.

# 27. 所得税費用(續)

除中國內地及中國香港以外的國家或地區盈利 之税款按照本年度估計應課税利潤依照本集團 經營業務所在國家或地區之現行税率計算。

	2021	2020
	<b>RMB′000</b> 人民幣千元	RMB'000 人民幣千元
 Current income tax expense 當期所得税費用		
— Mainland China 中國內地	87,687	71,724
— Hong Kong 中國香港	94,825	83,478
— Other countries and regions (excluding Mainland China and Hong Kong)		
除中國內地及中國香港以外的國家或地區	9,674	9,452
	192,186	164,654
Deferred income tax credit 遞延所得税貸項	(13,973)	(11,542)
	178,213	153,112

## 27. INCOME TAX EXPENSE (CONTINUED)

The tax on the Group's profit before income tax differs from the theoretical amount that would arise using the weighted average income tax rate of 21.0% (2020: 20.9%) to profits of the consolidated entities as follows:

# 27. 所得税費用(續)

本集團就除所得税前利潤的税項,與採用合併 主體利潤適用的加權平均税率21.0%(二零二零 年:20.9%)而應產生的理論税額的差額如下:

	2021	2020
	<b>RMB′000</b> 人民幣千元	RMB′000 人民幣千元
Profit before income tax 除所得税前利潤	1,045,057	939,619
Tax calculated at domestic tax rates applicable to profits in the respective countries or regions 在各有關國家或地區的盈利按適用的當地税率計算的税項 Tax effects of: 税項影響:	219,531	196,093
— Income not subject to tax 無需納税之收入	(940)	(5,855)
— Expenses not deductible for tax purposes 不可抵税之費用	4,924	6,100
<ul> <li>Tax losses and temporary differences for which no deferred income tax assets were recognised</li> </ul>		
未確認遞延所得税資產的税務虧損及暫時性差異 — Previously unrecognised tax losses used to reduce deferred tax expense	774	1,681
使用前期未確認遞延所得税資產的税務虧損	(1,281)	(398)
— Effect of preferential income tax treatments 所得税優惠政策的影響	(47,148)	(41,687)
— Final settlements and payments 匯算清繳調整	2,313	(2,269)
— Others 其他	40	(553)
Income tax expense 所得税費用	178,213	153,112

#### 28. EARNINGS PER SHARE

Basic earnings per share is calculated by dividing the profit attributable to owners of the Company of approximately RMB507,249,000 by the weighted average number of 1,280,784,000 shares in issue during the year.

The Company had no dilutive potential shares in 2021 and 2020.

## 28. 每股收益

每股基本收益按本公司所有者應佔淨利潤約人 民幣507,249,000元,除以當期已發行普通股的 加權平均數目1,280,784,000股來計算的。

本公司於二零二一年及二零二零年並無潛在之 攤薄股份。

	2021	2020
	<b>RMB′000</b> 人民幣千元	RMB′000 人民幣千元
Profit attributable to owners of the Company 利潤歸屬於本公司所有者	507,249	467,553
Weighted average number of ordinary shares in issue (thousands) 加權平均已發行普通股股數(千股)	1,280,784	1,280,784
Earnings per share 每股收益	RMB0.40	RMB0.37

## 29. DIVIDENDS

The cash dividends paid in 2021 and 2020 were RMB204,925,000 (RMB0.16 (including tax) per share) and RMB204,925,000 (RMB0.16 (including tax) per share) respectively.

On 18 March 2022, the Board of Directors proposed a cash dividend in respect of the year ended 31 December 2021 of RMB0.16 (including tax) per share, amounting to a total of RMB204,925,440, which is subject to the shareholders' approval at the 2021 annual general meeting to be held on Thursday, 16 June 2022. These financial statements do not reflect this dividend payable.

## 29. 股息

於二零二一年及二零二零年內支付的現金股息 分別為人民幣204,925,000元(每股人民幣0.16 元(含税))及人民幣204,925,000元(每股人民幣 0.16元(含税))。

於二零二二年三月十八日,董事會建議按每股 人民幣0.16元(含税)派發截至二零二一年十二 月三十一日止年度現金股息,總額為人民幣 204,925,440元。該股息分配預案需經二零二二 年六月十六日(星期四)召開的二零二一年度 股東周年大會批准。本財務報表未反映此項應 付股息。

	2021	2020
	<b>RMB′000</b> 人民幣千元	RMB′000 人民幣千元
Interim dividend paid of RMB nil (2020: RMB nil) per ordinary share 中期派發股息,每股人民幣0元(二零二零年:每股人民幣0元) Final dividend proposed of RMB0.16 (including tax)	-	-
(2020: RMB0.16 (including tax)) per ordinary share 擬派末期股息,每股人民幣0.16元(含税)(二零二零年:每股人民幣0.16元(含税))	204,925	204,925
	204,925	204,925

## 30. BENEFITS AND INTERESTS OF DIRECTORS AND SUPERVISORS

#### Directors' and supervisors' emoluments

For the year ended 31 December 2021:

## 30. 董事及監事的利益和權益

#### 董事及监事薪酬

截至二零二一年十二月三十一日止年度:

	Emoluments paid or receivable in respect of a person's services as a director/ supervisor, whether of the Company or its subsidiary undertaking 作為董事/監事 (不管是本公司或其子	Emoluments paid or connection with the man	receivable in respect of agement of the affairs o	director's/supervisor's of f the Company or its subs	ther services in idiary undertaking 	
	公司企業)提供服務 而支付或應收的酬金	就管理本公司或其子	子公司企業的事務提供其	他董事/監事服務而支付	Employer's	
	Fees	Salary	Discretionary bonuses <sup>(1)</sup>	Allowances and benefits (2)	contribution to a retirement benefit scheme 退休福利計劃的	Total
	袍金 <b>RMB′000</b> 人民幣千元	薪金 RMB'000 人民幣千元	酌情獎金 <sup>⑴</sup> <b>RMB'000</b> 人民幣千元	津貼及福利 <sup>⑵</sup> RMB′000 人民幣千元	这种福利計劃的 僱主供款 RMB'000 人民幣千元	總計 <b>RMB′000</b> 人民幣千元
Chairman 董事長						
Mr. Gu Hai Ou 顧海鷗先生	-	-	-	-	-	-
Executive directors 執行董事						
Mr. Wang Yu Wei <sup>(3)</sup> 王煜煒先生 <sup>(3)</sup>	-	399	1,461	43	53	1,956
Ms. Fang Jia Zhi <sup>@</sup> 房家志女士 <sup>@</sup> Ms. Feng Zhi Mei <sup>(5)</sup> 馮智梅女士 <sup>(5)</sup>	-	210 157	507 109	27 20	35 27	779 313
Non-Executive directors 非執行董事						
Mr. Jin Tao 金濤先生	_	-	-	-	-	-
Mr. Ma Guan Yu 馬觀宇先生	-	-	-	-	-	-
Ms. Wu Qian <sup>(4)</sup> 吴倩女士 <sup>(4)</sup>	-	-	-	-	-	-
Ms. Guo Ya Qing <sup>(5)</sup> 郭雅卿女士 <sup>(5)</sup>	-	-	-	-	-	-
Independent non-executive directors 獨立非執行董事						
Mr. Ting Leung Huel, Stephen 丁良輝先生	199	-	-	-	-	199
Ms. Chan Ching Har, Eliza 陳清霞女士	199	-	-	-	-	199
Mr. Zhan Yuan Jing 詹原競先生	100	-	-	-	-	100
Supervisors 監事						
Ms. Su Li 蘇莉女士	-	-	-	-	-	-
Mr. Wu Yi Gang 吳以鋼先生	100	-	-	-	-	100
Mr. Li Yuan Hong 李元紅先生	-	606	-	-	52	658

(1) Bonuses are estimated according to current year's results, which will be paid in the following year after approval by the Board of Directors

(2) Include housing and travel allowance

(3) General manager of the Company

- (4) Resigned on 18 October 2021
- (5) Appointed on 18 October 2021 and approved at the extraordinary general meeting of the Company on 16 December 2021
- (1) 本公司根據當年業績預提高級管理人員獎金,並於 次年經董事會批准後發放
- (2) 包括房屋津貼及交通補貼
- (3) 公司總經理

(5)

- (4) 於二零二一年十月十八日辭任
  - 於二零二一年十月十八日接受委任,並於二零二一 年十二月十六日通過本公司股東特別大會批准

## 30. BENEFITS AND INTERESTS OF DIRECTORS AND SUPERVISORS

(CONTINUED)

#### Directors' and supervisors' emoluments (Continued)

For the year ended 31 December 2020:

# 30. 董事及監事的利益和權益(續)

#### 董事及監事薪酬(續)

截至二零二零年十二月三十一日止年度:

		Emoluments paid or receivable in respect of a person's services as a director/ supervisor, whether of the Company or its subsidiary undertaking 作為董事/監事 (不管是本公司或其子 公司企業)提供服務 而支付或應收的酬金 就管理本公司或其子公司企業的事務提供其他董事/監事服務而支付或應收的酬金 Employer's contribution					
		Fees	Salary	Discretionary bonuses <sup>(1)</sup>	Allowances and benefits <sup>(2)</sup>	to a retirement benefit scheme 退休福利計劃的	Total
		袍金 RMB'000 人民幣千元	薪金 RMB'000 人民幣千元	酌情獎金 <sup>⊕</sup> RMB′000 人民幣千元	津貼及福利 <sup>[2]</sup> RMB'000 人民幣千元	<u>送い価利計画</u> 的 僱主供款 RMB'000 人民幣千元	總計 RMB′000 人民幣千元
	<b>nan 董事長</b> Hai Ou 顧海鷗先生	<u> </u>	The second se	R	- 628		
Mr. War	<b>tive directors 執行董事</b> ng Yu Wei <sup>(3)</sup> 王煜煒先生 <sup>(3)</sup> ng Jia Zhi 房家志女士	- 2	253 147	1,402 548	45 42	4	1,704 741
Mr. Jin T	<b>xecutive directors 非執行董事</b> Tao <sup>(4)</sup> 金濤先生 <sup>(4)</sup> Guan Yu <sup>(4)</sup> 馬觀宇先生 <sup>(4)</sup>				Der -	7/ 3	
Mr. Wu	ang Ning © 黃寧先生 © Le Jun © 吳樂軍先生 © IQian 吳倩女士			-			
獨立非 Mr. Ting Ms. Cha	endent non-executive directors 執行董事 g Leung Huel, Stephen 丁良輝先生 an Ching Har, Eliza 陳清霞女士 an Yuan Jing 詹原競先生	213 213 100	-				213 213 100
Ms. Su L Mr. Wu Mr. Li Yu	visors 監事 Li 蘇莉女士 Yi Gang 吳以鋼先生 uan Hong <sup>@</sup> 李元紅先生 <sup>@</sup> ng Ke Man <sup>©</sup> 董克滿先生 <sup>©</sup>	- 100 - -	- 591 49		42 14	4	100 637 391
Notes	5:			附註			
(1)	Bonuses are estimated ac paid in the following year a			be (1)	本公司根據當年業次年經董事會批准	績預提高級管理人員 後發放	獎金,並於
(2)	Include housing and trave	allowance		(2)	包括房屋津貼及交	通補貼	
(3)	General manager of the Co			(3)	公司總經理		
(4)	Appointed on 18 June 202			(4)	於二零二零年六月		
<sup>(5)</sup> 224							

#### 30. BENEFITS AND INTERESTS OF DIRECTORS AND SUPERVISORS (CONTINUED)

#### Directors' and supervisors' emoluments (Continued)

No directors and supervisors waived any emoluments and no emoluments were paid by the Group to any of the directors and supervisors as an inducement to join or upon joining the Group or as compensation for loss of position.

No payments or benefits in respect of termination of directors' and supervisors' services were paid or made, directly or indirectly, to or receivable by any director or supervisor; nor are any payable.

No consideration was provided to or receivable by third parties for making available directors' or supervisors' services.

There are no loans, quasi-loans or other dealings in favour of the directors and supervisors, their controlled bodies corporate and connected entities.

Saved as disclosed in Note 34 and elsewhere in these financial statements, none of the directors and supervisors had a material interest, either directly or indirectly, in any transactions, arrangements and contracts of significance relating to the business of the Group, to which the Company or any of its subsidiaries was a party, and which was subsisting at the end of the year or at any time during the year.

#### 31. RETIREMENT AND TERMINATION BENEFITS

Pursuant to the PRC laws and regulations, the Group is required to make monthly contributions to various retirement benefit schemes organised by the relevant provincial and municipal governments for the Group's employees in the PRC at rates ranging from 22% to 24% (2020: 22% to 24%) of the employees' standard salaries, of which 14% to 16% (2020: 14% to 16%) is borne by the Group and the remaining portion is borne by the employees.

In response to COVID-19 pandemic, with effective during 2020, the Group was exempted from paying certain statutory social benefits to the statesponsored retirement scheme based on a joint announcement issued by the Chinese authorities, including the Ministry of Finance and the State Administration of Taxation.

## 30. 董事及監事的利益和權益(續)

#### 董事及監事薪酬(續)

本公司並無董事及監事放棄任何酬金,本集團 亦無向本公司任何董事及監事支付任何酬金, 作為吸引加入本集團之獎勵或在加入時獎勵或 作為離職補償。

本年度內並無直接或間接因董事及監事終止提 供服務而向其支付(或其應收)的款額。

本年度內並無因董事及監事提供服務而向第三 方支付或收取的款額。

本年度內並無董事及監事、董事及監事控制企 業、董事關聯實體之貸款、准貸款以及其他交 易相關信息。

如反映在附註34及本財務報表其他部分,本 年度內或年結時,本集團概無簽訂任何涉及本 集團之業務而本公司之董事及監事直接或間接 在其中擁有重大權益之重要交易、安排或合 同。

## 31. 退休福利及離崗報酬

根據中國有關法律法規之規定,本集團應當為 境內員工按月向政府代理機構繳納基本養老保 險。提交基礎為當地政府制定的標準工資的 22%至24%之間(二零二零年:22%至24%之 間),其中由本集團承擔的比例為14%至16% (二零二零年:14%至16%),其餘部分由員工 承擔。

為應對新冠肺炎疫情,根據財政部、國家税務 總局等中國政府部門聯合發佈的公告,本集團 在2020年度獲得減免繳納國家統籌退休保障 的部分法定社會福利費用。

#### 31. RETIREMENT AND TERMINATION BENEFITS (CONTINUED)

During the year, apart from the statutory requirement of contribution to the government-sponsored retirement benefit schemes mentioned above, the Group has voluntarily established a supplementary retirement schemes for its employees in Beijing. The Group makes contributions based specified rates on the salaries of the employees during the period in which employees provide services. The Group has no legal or constructive obligation to pay further contributions after the specific contributions. For the year ended December 31, 2021, the Group made contributions totaling RMB13,459,000 (2020: Nil).

The Group's subsidiaries in Hong Kong participate in a Mandatory Provident Fund scheme (the "**MPF scheme**") in accordance with the Mandatory Provident Fund Scheme Ordinance of Hong Kong (the "**MPF Ordinance**"). The only obligation of the Group with respect to the MPF scheme is to make the required contributions under the scheme. These defined contribution schemes are responsible for the pension liabilities of the employees. The Group's contributions to these defined contribution schemes are expensed as incurred.

The Group provides termination benefits to certain employees up to their normal retirement age as set out in Note 2.21(c). The carrying amount of the relevant provision as at 31 December 2021 was approximately RMB177,000 (2020: RMB454,000).

## 32. HOUSING FUND

The Group's full-time employees in the Mainland China participate in a state-sponsored housing fund ("**Fund**"). The housing fund can be used by the Group's employees for purchasing houses, or withdrawn upon their retirement. The Group is required to make annual contributions to the Fund based on certain percentages of the employees' salaries. The Group's liability in respect of the housing fund is limited to the contributions payable in each period. For the year ended 31 December 2021, the Group contributed approximately RMB53,645,000 (2020: RMB49,752,000) to the Fund.

## 31. 退休福利及離崗報酬(續)

本年度,除以上政府要求的基本養老保險外, 本集團為北京地區的員工實施了一項補充退休 後福利計劃。在職工提供服務的期間,將按照 工資總額的一定比例計算應繳納的金額。在繳 存特定費用後,本集團不再承擔進一步支付義 務。截至二零二一年十二月三十一日止年度, 本集團為此等年金計劃共承擔約人民幣 13,459,000元(二零二零年:無)。

本集團位於中國香港的子公司根據香港強制性 公積金條例(「**強積金條例**」)參與強制性公積 金計劃(「**強積金計劃**」)。在強積金計劃內,本 集團之責任僅為向計劃作出所需供款。該等員 工退休後之養老金由強積金計劃負擔。本集團 對政府代理機構的供款於發生時費用化。

此外,本集團為某些僱員因提前退休而計提其 至正常退休年齡之前的離崗報酬(附註 2.21(c))。於二零二一年十二月三十一日該項計 提的餘額約為人民幣177,000元(二零二零年: 人民幣454,000元)。

## 32. 住房公積金

所有本集團的中國內地全職員工有權參加國家 資助的住房公積金計劃(「**公積金計劃**」)。本集 團員工可用公積金購買房屋或於退休時一次性 支取。本集團每年按員工工資一定百分比向公 積金計劃供款。就此等公積金而言,本集團的 責任只限於在每一期間作出供款。截至二零 二一年十二月三十一日止年度,本集團為此等 公積金共承擔約人民幣 53,645,000元(二零二零 年:約人民幣 49,752,000元)。

## 33. CASH FLOW INFORMATION

- 33. 現金流量表信息
- (a) Reconciliation from profit before income tax to cash generated from operations:

## (a) 除所得税前利潤與經營活動收到現金 流量淨額調節表:

	2021	2020
	<b>RMB′000</b> 人民幣千元	RMB'000 人民幣千元
Profit before income tax 除所得税前利潤	1,045,057	939,619
Adjustments for: 調整項目:		
Depreciation of property, plant and equipment (Note 6)		
房屋及建築物、廠房及設備折舊(附註6)	165,869	183,652
Amortisation of right-of-use assets (Note 7) 使用權資產攤銷(附註 7)	73,838	73,07
Amortisation of intangible assets (Note 8) 無形資產攤銷(附註 8)	6,453	9,19
Amortisation of other long-term assets 其他長期資產攤銷	3,555	4,33
Provision for impairment of inventories 存貨跌價準備計提	94,137	22,80
(Reversal of)/provision for impairment of receivables 應收款項減值(轉回)/計提	(4,620)	22,29
Provision for impairment of goodwill 商譽減值準備計提	900	1,23
Losses/(gains) on disposal of non-current assets 非流動資產清理損失/(收益)	1,132	(10,05
Amortisation of deferred income — government grants (Note 18)		
遞延收入一政府補助的攤銷(附註18)	(12,767)	(16,77
Interest income (Note 24) 利息收入(附註24)	(28,051)	(49,11
Interest expense (Note 24) 利息支出(附註 24)	61,796	51,56
Exchange losses (Note 24) 匯兑損失(附註 24)	2,420	1,03
Share of losses of investments accounted for using the equity method (Note 10)		
享有按權益法入賬的投資的虧損份額(附註10)	1,931	45
Other income and gains, net 其他收益及利得,淨額	(149)	(58
Operating profit before working capital changes 營運資金變動前之經營利潤	1,411,501	1,232,72
Changes in: 變動:		
Inventories 存貨	(218,755)	(454,81
Trade and bills receivables 應收賬款及票據	(196,426)	55,60
Other financial assets at amortised cost 以攤餘成本計量的其他金融資產	4,199	(2,57
Prepayments and other current assets 預付款及其他流動資產	(12,025)	(71,14
Financial assets at fair value through other comprehensive income		
以公允價值計量且其變動計入其他綜合收益的金融資產	(60,729)	(23,51
Trade and bills payables 應付賬款及票據	175,889	35,51
Contract liabilities 合同負債	219,986	1,20
Other current liabilities 其他流動負債	(46,663)	(26,39
Proceeds from government grants 遞延收入 — 政府補助	8,286	12,13
		110
Cash generated from operations 經營活動收到的現金	1,285,263	758,74

# Notes to the Consolidated Financial Statements (Continued) 合併財務報表附註(續)

For the year ended 31 December 2021 截至二零二一年十二月三十一日止年度

#### 33. CASH FLOW INFORMATION (CONTINUED)

# (b) Analysis of the balances of cash and cash equivalents and short-term bank deposits

As at 31 December, cash and cash equivalents were denominated in the following currencies:

## 33. 現金流量表信息(續)

(b) 現金及現金等價物和短期銀行存款

於十二月三十一日,現金及現金等價物按幣種 列示如下:

	<b>As at 31 De</b> 於十二月三	
	2021	2020
	RMB′000	RMB'000
	人民幣千元	人民幣千元
Cash at bank and in hand 現金及銀行活期存款		
RMB人民幣	1,933,326	1,748,411
HKD港幣	1,162,352	1,079,591
Macanese Pataca 澳門元	57,896	23,299
Australian Dollar澳大利亞元	25,344	25,648
United States Dollar美元	17,396	30,543
Canadian Dollar 加拿大元	16,155	9,450
Singapore Dollar 新加坡元	14,878	15,308
New Zealand Dollar 新西蘭元	6,486	7,305
UAE Dirham 阿聯酋迪拉姆	3,749	3,509
Other currencies 其他貨幣	8,577	4,894
	3,246,159	2,947,958

#### 33. CASH FLOW INFORMATION (CONTINUED)

# (b) Analysis of the balances of cash and cash equivalents and short-term bank deposits (Continued)

Bank deposits with original maturities of over three months were classified as short-term bank deposits and denominated in the following currencies:

## 33. 現金流量表信息(續)

#### (b) 現金及現金等價物和短期銀行存款(續)

原始存款期限超過三個月的銀行存款列示為短 期銀行存款,按幣種列示如下:

	As at 31 D 於十二月	
	2021	2020
	<b>RMB′000</b> 人民幣千元	RMB′000 人民幣千元
HKD港幣	482,711	328,510
Canadian Dollar 加拿大元	10,774	16,035
Singapore Dollar 新加坡元	8,061	8,387
RMB人民幣	-	100,000
Other currencies 其他貨幣	1,494	1,463
	503,040	454,395

As at 31 December 2021, the cash in hand balance of the Group was RMB850,000 (2020: RMB926,000). Cash at bank and short-term bank deposits balance of the Group was RMB3,748,349,000 (2020: RMB3,401,427,000). Management did not expect any losses from non-performance by those banks.

於二零二一年十二月三十一日,本集團庫存現 金餘額為人民幣850,000元(二零二零年:人民 幣926,000元)。本集團銀行存款及短期銀行存 款餘額為人民幣3,748,349,000元(二零二零年: 人民幣3,401,427,000元)。管理層認為該等存款 餘額信用風險較低。

#### 33. CASH FLOW INFORMATION (CONTINUED)

#### (c) Reconciliation of cash flows from financing activities

This section sets out an analysis of cash flows of financial liabilities from financing activities and its movement for each of the year presented.

# 33. 現金流量表信息(續)

# (c) 籌資活動所產生的現金流量調節

本節載列每個期間內所列示的籌資活動所產生的現金流量的分析和變動。

	2021	2020
	<b>RMB′000</b> 人民幣千元	RMB′000 人民幣千元
Gross debt — fixed interest rates 總債務 — 固定利率 Gross debt — variable interest rates 總債務 — 浮動利率 Lease liabilities 租賃負債	(105,499) (1,387,346) (150,877)	(1,117,476) (422,050) (147,588)
	(1,643,722)	(1,687,114)

	Borrowings due within 1 year 一年內到期借款 RMB'000 人民幣千元	Borrowings due after 1 year 一年後到期借款 RMB'000 人民幣千元	<b>Lease liabilities</b> 租賃負債 RMB'000 人民幣千元	<b>Total</b> 總計 RMB <sup>r</sup> 000 人民幣千元
Liability from financing activity as at 1 January 2020 於二零二零年一月一日籌資活動的負債 Cash flows 現金流量 Acquisition — leases 增加 — 租賃 Foreign exchange adjustments 匯率調整 Other changes <sup>(1)</sup> 其他變動 <sup>(1)</sup>	(140,198) (184,852) – – (731,249)	(1,223,571) (1,237) - 86 741,495	(99,971) 56,480 (111,244) 3,624 3,523	(1,463,740) (129,609) (111,244) 3,710 13,769
Liability from financing activity as at 31 December 2020 於二零二零年十二月三十一日籌資活動的負債 Cash flows 現金流量	(1,056,299) <b>314,919</b>	(483,227) (275,132)	(147,588) <b>59,643</b>	(1,687,114) <b>99,430</b>
Acquisition — leases 增加 — 租賃 Foreign exchange adjustments 匯率調整 Other changes <sup>(2)</sup> 其他變動 <sup>(2)</sup>	- - (19,312)	- 45 26,161	(54,805) 3,996 (12,123)	(54,805) 4,041 (5,274)
Liability from financing activity as at 31 December 2021 於二零二一年十二月三十一日籌資活動的負債	(760,692)	(732,153)	(150,877)	(1,643,722)
<sup>(1)</sup> During 2020, other changes are non-cash moveme non-current borrowings of RMB731,249,000 reclassifier and lease modification.			度,其他變動為非現金 49,000元長期借款重分	
<sup>(2)</sup> During 2021, other changes are non-cash moveme non-current borrowings of RMB25,392,000 reclassifie and lease modification.	. , , ,		度,其他變動為非現金 92,000元長期借款重分	

## 34. RELATED PARTY TRANSACTIONS

Related parties are those parties that have the ability to control the other party or exercise significant influence in making financial and operating decisions. Parties are also considered to be related if they are subject to common control.

Related parties include the ultimate holding company and its subsidiaries, other entities and corporations in which the Company is able to control or exercise significant influence in making financial and operating decisions and key management personnel of the Company as well as their close family members.

During the year, the Group had the following material transactions with related parties, which were entered into at terms mutually agreed with these related parties in the ordinary course of business.

#### (a) Transactions with the ultimate holding company

Transactions with the ultimate holding company during the year are summarised as follows:

## 34. 關聯方交易

關聯方是指一方有能力控制另一方或在其財務 和經營決策上施加重大影響。任何受到相同控 制的人士亦屬於關聯方。

關聯方包括最終控股公司及其下屬子公司、其 他本公司有能力對其財務和經營決策實施控制 或施加重大影響之公司以及本公司關鍵管理人 員及他們關係密切的家庭成員。

本年度本集團與關聯公司有如下重大交易。這 些交易是於一般業務過程中按與關聯公司議定 的條款進行的。

#### (a) 與最終控股公司交易

本年度與最終控股公司的交易如下:

	2021	2020
	<b>RMB′000</b> 人民幣千元	RMB′000 人民幣千元
Trademark licence fee (Note (i)) 商標使用費(附註(i))	3,850	3,550
Property leasing expense (Note (ii)) 物業租賃費用 (附註(ii))	817	687
Additions to right-of-use assets 新增的使用權資產 — Property, plant and equipment (Note (ii)) 房屋及建築物、廠房及設備 ( 附註 (ii) ) — Land use right (Note (iii)) 土地使用權 ( 附註 (iii) )	-	31,496 33,189
Interest on lease liabilities 租賃負債利息支出 — Property, plant and equipment (Note (ii)) 房屋及建築物、廠房及設備(附註(ii)) — Land use right (Note (iii)) 土地使用權(附註(iii))	937 1,588	1,415 429

# 34. RELATED PARTY TRANSACTIONS

#### $(a) \qquad Transactions \ with \ the \ ultimate \ holding \ company \ (Continued)$

Notes:

(i) A licence agreement was entered on 28 February 2018 between the Company and the ultimate holding company whereby the Company is allowed to use certain trademarks and trademark logos (collectively, "Trademarks") of the ultimate holding company. The licence agreement is effective from 1 March 2018 to 31 March 2021. The annual licence agreement fee is RMB3,000,000 with an annual increase of RMB300,000 thereafter.

During 2021, the Company renewed the licence agreements with the ultimate holding company with similar terms, for a term from 1 April 2021 to 31 December 2024. The annual licence agreement fee is RMB3,850,000.

- (ii) On 30 December 2019, the Company renewed the property leasing framework agreement with the ultimate holding company, for a term of three years from 1 January 2020 to 31 December 2022. The continuing connected transactions under the Property Leasing Framework Agreement was entered into in accordance with the pricing policies below: (1) The relevant market price. (2) Where the market price is not available, then the contracted price, which shall be determined after arm's length negotiation between the parties of the agreement based on the principle of cost plus a fair and reasonable profit ratio and by reference to the historical rentals. The reasonable cost shall be determined by reference to the size of the premises provided by the ultimate holding company, and the cost of premises management.
- (iii) A land use right leasing agreement (the "Old Agreement") dated 6 October 2000 was entered into between the Company and the ultimate holding company, with a lease period of 20 years commencing from 6 October 2000. The annual rental is calculated at a rate of RMB53.95 per sq.m. Any adjustments to the annual rental shall be made at the market rent, provided that such adjustment shall not exceed 10% of that of the previous year.

On 26 March 2021, a land use right leasing agreement was entered into between the Company and the ultimate holding company, with a lease period of 5 years commencing from 6 October 2020. The annual rental expense is about RMB8,373,000.

## 34. 關聯方交易(續)

#### (a) 與最終控股公司交易(續)

附註:

(i) 本公司已於二零一八年二月二十八日與最終控股公司訂立一份商標使用許可合同,據此,本公司可使用最終控股公司的商標及商標圖樣(統稱「商標])。 商標使用期限自二零一八年三月一日起至二零二一年三月三十一日止。二零一八年度商標使用許可合同金額為人民幣300萬元,以後每年定增人民幣30萬元。

於二零二一年,本公司與最終控股公司以相似的條 款先後續訂商標使用許可合同,使用期限從二零 二一年四月一日至二零二四年十二月三十一日,二 零二一年度商標使用許可合同金額為385萬元。

- (ii) 於二零一九年十二月三十日,本公司與最終控股公司續訂物業租賃框架協議,為期三年,自二零二零年一月一日起至二零二二年十二月三十一日止。物業租賃框架協議項下持續關連交易根據以下定價政策訂立:(1)相關市價。(2)倘不能獲取市價,則訂約價應由協議雙方根據成本加公平合理利潤比率原則並參考過往租金,經公平磋商後釐定。合理成本應根據最終控股公司提供的物業規模,以及物業管理費用而釐定。
- (iii) 本公司於二零零零年十月六日與最終控股公司簽訂 一份土地使用權租賃協議(「原協議」)。租賃期自二 零零零年十月六日起,為期二十年。年租金為每平 方米人民幣53.95元。若需調整該年租賃費,年增減 幅應按照市場價釐定,但不應超過上年度的百分之 十。

本公司於二零二一年三月二十六日與最終控股公司 簽訂一份土地使用權租賃協議。租賃期自二零二零 年十月六日起,為期五年。年租金約為人民幣 8,373,000元。

# 34. RELATED PARTY TRANSACTIONS

(CONTINUED)

(b) Transactions with the subsidiaries and joint ventures of the ultimate holding company

# 34. 關聯方交易(續)

### (b) 與最終控股公司的子公司及合營企業 的交易

	2021	2020
	<b>RMB′000</b> 人民幣千元	RMB′000 人民幣千元
	1,297,032	1,262,162
Purchases of Chinese medicine related products (Note (ii)) 採購中藥相關產品 (附註(ii))	125,104	114,585
Purchases of products for exclusive distributorship (Note (iii)) 採購獨家經銷產品 (附註(iii))	11,858	44,224
Advertising services income (Note (iv)) 廣告服務收入(附註(iv))	27,874	22,619
Property leasing expense (Note (a)(ii)) 物業租賃費用(附註(a)(ii))	-	4,332
Additions to right-of-use assets (Note (a)(ii)) 新增的使用權資產(附註(a)(ii))	-	11,595
Interest on lease liabilities (Note (a)(ii)) 租賃負債利息支出(附註(a)(ii))	250	387

Notes:

- (i) On 16 October 2019, the Company entered into the distribution framework agreement with the ultimate holding company. Pursuant to the renewed agreement, the price of the products to be sold by the Group to the ultimate holding company's subsidiaries and joint ventures shall not be lower than that charged by the Group to other independent third parties and shall be determined in accordance with a reasonable cost plus a fair and reasonable profit margin. The renewed agreement was approved at the extraordinary general meeting of the Company on 16 December 2019 and for a term of three years from 1 January 2020 to 30 December 2022.
- (ii) On 16 October 2019, the Company entered into the master procurement agreement with the ultimate holding company. Pursuant to the agreement, the subsidiaries and joint ventures of the ultimate holding company can supply to the Group the products that are required for the Group's production, sale and distribution. The price procured by the Group from the ultimate holding company's subsidiaries and joint ventures shall be negotiated by the parties on an arm's length basis. The renewed agreement was approved at the extraordinary general meeting of the Company on 16 December 2019 and for a term of three years from 1 January 2020 to 31 December 2022.

附註:

(i)

- 於二零一九年十月十六日,本公司與最終控股公司 簽訂銷售框架性協議,根據該協議,本集團將銷售 予最終控股公司的子公司及合營企業之產品價格將 不低於本集團向其他獨立第三方銷售之價格,並按 合理成本加公平合理利潤率釐定。該續訂協議已獲 本公司二零一九年十二月十六日召開的股東特別大 會批准,為期三年,從二零二零年一月一日至二零 二二年十二月三十一日。
- (ii) 本公司於二零一九年十月十六日與最終控股公司簽 訂一份採購框架性協議。據此,最終控股公司的子 公司及合營企業可向本集團供應本集團生產、銷售 及分銷所需之產品。本集團向最終控股公司的子公 司及合營企業採購的價格將按公平原則進行磋商。 該續訂協議已獲本公司二零一九年十二月十六日召 開的股東特別大會批准,為期三年,從二零二零年 一月一日至二零二二年十二月三十一日。

# 34. RELATED PARTY TRANSACTIONS (CONTINUED)

# (b) Transactions with the subsidiaries and joint ventures of the ultimate holding company (Continued)

Notes: (Continued)

(iii) Tong Ren Tang Chinese Medicine entered an exclusive distributorship frame-work agreement with Tong Ren Tang Ltd. on 8 November 2017, with an effective period from 1 January 2018 to 31 December 2020, pursuant to which, Tong Ren Tang International Natural-Pharm, a wholly-owned subsidiary of Tong Ren Tang Chinese Medicine, is appointed as the sole distributor outside Mainland China of the Tong Ren Tang Ltd., for the purpose of the distribution of the relevant Tong Ren Tang branded products supplied by Tong Ren Tang Ltd. ("**Relevant Products**") outside Mainland China. The price of the Relevant Products supplied shall not be higher than the wholesale price of the Relevant Products sold to the wholesale customers in Mainland China and shall be determined with reference to the then prevailing market price. The agreement has been approved by the extraordinary general meeting of Tong Ren Tang Chinese Medicine on 1 December 2017.

Tong Ren Tang Chinese Medicine renewed the agreement with Tong Ren Tang Ltd. with similar pricing policies on 6 November 2020, with an effective period from 1 January 2021 to 31 December 2023. The renewed agreement has been approved by the extraordinary general meeting of Tong Ren Tang Chinese Medicine on 17 December 2020.

(iv) On 28 February 2020, Tong Ren Tang Century Advertising renewed the advertising agency framework agreement with the ultimate holding company for a term of three years from 1 January 2020 to 31 December 2022. Accordingly, the fees for the provision of specific services by Tong Ren Tang Century Advertising to the ultimate holding company or its subsidiaries and joint ventures under individual implementation agreement shall be determined with reference to the actual quotation offered by thirdparty advertising providers on the basis of their published price lists, plus a reasonable fee for the advertising agency service provided by Tong Ren Tang Century Advertising (generally not higher than 10% of the quote offered by third-party advertising providers).

## 34. 關聯方交易 (續)

#### (b) 與最終控股公司的子公司及合營企業 的交易(續)

附註:(續)

(iii) 於二零一七年十一月八日,同仁堂國藥與同仁堂股份訂立獨家經銷協議,有效期從二零一八年一月一日至二零二零年十二月三十一日。根據協議,同仁堂國藥的全資子公司同仁堂國際藥業作為同仁堂股份中國內地以外獨家經銷商,可以於中國內地以外地區銷售同仁堂股份供應之有關同仁堂品牌產品(「相關產品」),同仁堂股份提供相關產品的價格將參考可得到的市場價格確定,且不得高於其銷售予中國內地經銷商的批發價格。該協議已獲於二零一七年十二月一日召開的同仁堂國藥股東特別大會批准。

於二零二零年十一月六日,同仁堂國藥與同仁堂股 份以相似的價格政策續簽了該協議,有效期從二零 二一年一月一日至二零二三年十二月三十一日。該 協議已獲於二零二零年十二月十七日召開的同仁堂 國藥股東特別大會批准。

(iv) 於二零二零年二月二十八日,同仁堂世紀廣告與最終控股公司續訂廣告代理框架協議,為期三年,有效期從二零二零年一月一日至二零二二年十二月三十一日。據此,同仁堂世紀廣告向最終控股公司及其子公司或合營企業就具體執行協議項下所提供的具體服務之費用乃經參考第三方廣告提供商在其廣告刊例價的基礎上提供的實際報價以及同仁堂世紀廣告的合理服務費用(一般不高於第三方廣告提供商報價的10%)。

# 34. RELATED PARTY TRANSACTIONS

(CONTINUED)

#### (c) Key management compensation

Key management includes directors (executive and non-executive) and senior management. The compensation paid or payable to key management for employee services is shown below:

# 34. 關聯方交易(續)

#### (c) 主要管理人員薪酬

主要管理人員包括執行及非執行董事和高級管 理人員。就僱員服務向主要管理人員支付或應 付的酬金如下:

	As at 31 [ 於十二月	December 三十一日
	2021	2020
	<b>RMB′000</b> 人民幣千元	RMB′000 人民幣千元
Salaries and other short-term employee benefits 薪金和其他短期僱員福利 Pension costs — defined contribution plans 退休金成本 — 定額供款計劃	9,288 448	7,056 26
	9,736	7,082

#### (d) Balances with related parties

#### (d) 關聯公司往來餘額

As at 31 December, balances with related parties consisted of:

於十二月三十一日, 關聯公司往來餘額為:

As at 31 December

2021 RMB′000 人民幣千元	2020 RMB′000 人民幣千元
698	
87,721	345,133
794	818
1,092	1,046
	87,721 794

# Notes to the Consolidated Financial Statements (Continued) 合併財務報表附註(續)

For the year ended 31 December 2021 截至二零二一年十二月三十一日止年度

# 34. RELATED PARTY TRANSACTIONS

(CONTINUED)

# 34. 關聯方交易(續)

#### (d) Balances with related parties (Continued)

## (d) 關聯公司往來餘額(續)

				<b>As at 31 De</b> d 於十二月三	
				2021	2020
				<b>RMB′000</b> 人民幣千元	RMB′000 人民幣千元
Amo	ounts due to related parties (Note (i)): 應付關聯公司款項 (附註 (i)	):			
	sidiaries and joint ventures of the ultimate holding company 《控股公司的子公司及合營企業				
Tr	rade payables 應付賬款			25,631	29,648
	空股公司的子公司及合營企業 le payables 應付賬款 er payables 其他應付款 tract liabilities 合同負債 liabilities: 租賃負債: mate holding company or its subsidiaries (Note (a)(ii)), (Note (a)(iii)) 冬控股公司及其子公司(附註(a)(ii))・附註((a)(iii)) wings from a related party (Note (ii)): 從關聯公司借入的款項(附註(ii)): mate holding company 最終控股公司 The amounts due from/to related parties are unsecured, interest-free and recoverable or repayable within twelve months.	25,906	24,745		
C	ontract liabilities 合同負債			3,406	-
				54,943	54,393
U	ltimate holding company 最終控股公司	ŴK	n N	32,300	32,000
vote.	5:	附註	•		
i)	The amounts due from/to related parties are unsecured, interest-free and recoverable or repayable within twelve months.	(i)		付關聯公司餘額為免息 十二個月內結算。	l、無設定擔保 <del>。</del>
ii)	Borrowings from a related party are in the form of entrusted loans which are unsecured, bear interest by reference to benchmark lending interest rate published by the People's Bank of China with moderate decrease and repayable within one year.	(ii)	利率參考	借款為無設定擔保款項自 中國人民銀行同期貸款 一年內結算。	的委託貸款,貸款 《基準利率適度】

## **35. BANKING FACILITIES**

As at 31 December 2021, the Group had aggregated banking facilities of RMB1,543,290,000 (2020: RMB1,037,775,000) for loan and other trade financing. As at 31 December 2021, the unutilised banking facilities amounted to RMB86,446,000 (2020: RMB737,002,000).

### **36. COMMITMENTS**

#### (a) Capital commitments

As at 31 December, the Group had the following capital commitments which were contracted but not provided for:

## 35. 銀行融資

於二零二一年十二月三十一日,本集團擁有人 民幣1,543,290,000元銀行借貸額度(二零二零 年:人民幣1,037,775,000元),可用於貸款和貿 易融資。於二零二一年十二月三十一日,未用 之貸款額度為人民幣86,446,000元(二零二零 年:人民幣737,002,000元)。

## 36. 承諾事項

#### (a) 資本承諾

於十二月三十一日,本集團有如下尚未反映在 財務報表內但已簽約的資本承諾:

	As at 31 De 於十二月三	
	2021	2020
	<b>RMB′000</b> 人民幣千元	RMB′000 人民幣千元
Property, plant and equipment 房屋及建築物、廠房及設備	69,210	43,208

#### (b) Operating lease commitments

The Group leases various warehouse and factory premises under noncancellable operating leases.

From 1 January 2019, the Group has recognised right-of-use assets for these leases (Note 7), except for short-term and low-value leases as set out below.

#### (b) 經營租賃承諾

本集團對倉庫和生產經營用地的租賃為不可撤 銷的租約。

自二零一九年一月一日起,本集團已確認這些 租賃的使用權資產(附註7),但以下所載之短 期租賃和低價值租賃除外。

	As at 31 D 於十二月:	
	2021	2020
	<b>RMB′000</b> 人民幣千元	RMB′000 人民幣千元
Not later than one year 一年內	2,794	5,792

As at 31 December 2020, undiscounted future lease payments amounted to RMB11,832,000 were committed by the Group but the relevant lease periods had not commenced. These lease commitments were recognised as right-of-use assets upon the lease commencement date in 2021. As at 31 December 2021, the Group has no relevant lease commitments not commenced.

於二零二零年十二月三十一日,本集團已承諾 但未開始的未折現未來租賃付款額為人民幣 11,832,000元。這些租賃承諾在二零二一年租 賃期開始日時確認為被使用權資產。於二零 二一年十二月三十一日,本集團無已相關未開 始執行的租賃承諾。 Notes to the Consolidated Financial Statements (Continued) 合併財務報表附註(續)

For the year ended 31 December 2021 截至二零二一年十二月三十一日止年度

## 37. BALANCE SHEET AND RESERVE MOVEMENT OF THE COMPANY

Balance sheet of the Company

# 37. 公司資產負債表及權益變動表

## 公司資產負債表

	As at 31 December 於十二月三十一日	
	2021	2020
	<b>RMB′000</b> 人民幣千元	RMB'000 人民幣千元
ssets 資產		
on-current assets 非流動資產		
Property, plant and equipment 房屋及建築物、廠房及設備	1,478,846	1,504,53
Right-of-use assets 使用權資產	281,457	304,47
Intangible assets 無形資產	10,056	9,05
Investments in subsidiaries 對子公司的投資	1,429,477	1,429,47
Investments accounted for using the equity method 按權益法入賬的投資	21,200	8,70
Prepayments for purchase of property, plant and equipment		
房屋及建築物、廠房及設備預付款	24,471	28,09
Deferred income tax assets 遞延所得税資產	25,572	16,06
	$\leq$	
	3,271,079	3,300,402
urrent assets 流動資產		
Inventories 存貨	2,110,240	1,968,17
Trade and bills receivables 應收賬款及票據	584,689	447,63
Amounts due from subsidiaries 應收子公司款項	258,668	279,22
Other financial assets at amortised cost 以攤餘成本計量的其他金融資產	4,265	3,44
Prepayments and other current assets 預付款及其他流動資產	33,682	69,78
Financial assets at fair value through other comprehensive income		
以公允價值計量且其變動計入其他綜合收益的金融資產	111,553	50,82
Short-term bank deposits 短期銀行存款	-	100,00
Cash and cash equivalents 現金及現金等價物	1,367,261	1,301,90
	4,470,358	4,220,97
	4,470,558	4,220,97

## 37. BALANCE SHEET AND RESERVE MOVEMENT OF THE COMPANY

## 37. 公司資產負債表及權益變動表 <sup>(續)</sup>

(CONTINUED)

Balance sheet of the Company (Continued)

### 公司資產負債表(續)

		As at 31 December 於十二月三十一日		
	2021	2020		
	<b>RMB′000</b> 人民幣千元	RMB′000 人民幣千元		
Equity attributable to owners of the Company 歸屬於本公司所有者				
Share capital 股本 Reserves (Note (a)) 儲備(附註 (a))	1,280,784 3,788,140	1,280,784 3,596,465		
Total equity 權益合計	5,068,924	4,877,249		
Liabilities負債				
Non-current liabilities 非流動負債				
Borrowings 借款	731,500	481,500		
Lease liabilities 租賃負債	21,090	38,427		
Deferred income — government grants 遞延收入一政府補助	37,261	37,978		
	789,851	557,905		
Current liabilities 流動負債				
Trade and bills payables 應付賬款及票據	642,446	455,308		
Salary and welfare payables 應付工資及福利費	26,501	26,777		
Amounts due to subsidiaries 應付子公司款項	174,719	220,652		
Current income tax liabilities 當期所得税負債	14,993	3,741		
Other payables 其他應付款	248,962	310,140		
Borrowings 借款 Lease liabilities 租賃負債	757,300	1,053,080		
Lease liabilities 祖貝貝頂	17,741	10,525		
	1,882,662	2,086,221		
Total liabilities 負債合計	2,672,513	2,644,126		
Total equity and liabilities 權益及負債總計	7,741,437	7,521,375		

The balance sheet of the Company was approved by the Board of Directors on 18 March 2022 and was signed on its behalf.

公司財務報表已由董事會於二零二二年三月 十八日批准,並代表董事會簽署。

Gu Hai Ou 顧海鷗 Chairman 董事長 Feng Zhi Mei 馮智梅 Director 董事

## 37. BALANCE SHEET AND RESERVE MOVEMENT OF THE COMPANY

(CONTINUED)

#### Balance sheet of the Company (Continued)

#### (a) Reserve movement of the Company

37. 公司資產負債表及權益變動表 (續)

### 公司資產負債表(續)

(a) 公司權益變動表

	Capital reserve 資本儲備 (Note 17(a)) ( <i>附註 17(a))</i> RMB'000 人民幣千元	Statutory surplus reserve fund 法定盈餘 公積金 (Note 17(b)) (附註 17(b)) RMB'000 人民幣千元	Statutory public welfare fund 法定公益金 (Note 17(b)) (附註 17(b)) RMB'000 人民幣千元	<b>Tax reserve</b> <b>免税基金</b> (Note 17(c)) ( <i>附註 17(c)</i> ) RMB'000 人民幣千元	Retained earnings 留存收益 RMB'000 人民幣千元	<b>Total</b> <b>權益合計</b> RMB'000 人民幣千元
Balance as at 1 January 2020						
於二零二零年一月一日餘額	414,100	547,358	45,455	102,043	2,311,024	3,419,980
Profit for the year 年度利潤	-	-	-	-	381,410	381,410
Appropriation from retained earnings						
提取盈餘公積		38,172		g -	(38,172)	-10 Billion
2019 dividends distributed to shareholders						
of the Company						
分派本公司股東二零一九年度股息	Call-I		78 / M N	-	(204,925)	(204,925)
Balance as at 31 December 2020						
於二零二零年十二月三十一日餘額	414,100	585,530	45,455	102,043	2,449,337	3,596,465
Balance as at 1 January 2021 於二零二一年一月一日餘額 Profit for the year 年度利潤	414,100 -	585,530	45,455 -	102,043 _	2,449,337 396,600	3,596,465 396,600
Appropriation from retained earnings 提取盈餘公積 2020 dividends distributed to shareholders of the Company 分派本公司股東二零二零年度股息	-	39,457	-	-	(39,457) (204,925)	- (204,925)
	414,100	624,987	45,455	102,043	2,601,555	3,788,140



Tong Ren Tang Technologies Co. Ltd. 北京同仁堂科技發展股份有限公司



This Annual Report is printed on environmentally friendly paper 本年報以環保紙張印製