





2021年對國泰君安國際是穩中求進的一年。在母公司領導下,面對著極富挑戰的市場環境,我們依然 保持較强的戰略定力,穩抓風險管理与合規建設,輸出强勁的財富管理轉型成果,經營業績繼續於在 港中資同業中保持前列。

未來,我們將堅持穩字當頭,行穩致遠,堅定「金融報國」理念与「金融向善」的情懷,立足「扎根香港, 背靠祖國,服務全球」的戰略方針,建設成為「受人尊敬、全面領先、具有國際競爭力」的金融服務商。

2021 was a year of steady progress for Guotai Junan International. Under the leadership of the parent company, facing the extremely challenging market environment, we maintained a strong strategic focus, firmly adhered to strengthen risk management and compliance, and demonstrated strong wealth management transformation results, delivering a performance at the forefront of the industry.

In the future, we will continue to put priority to stability and act steadily to achieve long-term goals, strengthen the concept of "Serving the Country with Finance" and the sentiment of "Financing for Good". Based on the strategy of "Rooting in Hong Kong, Relying on the motherland, and Serving the world", we will build into a "Well Respected, Comprehensively Leading and Internationally Competitive" financial service provider.

# CONTENTS —

# About Us

Corporate Profile	073
Awards	074
Chairman's Statement	076

# Results and Operation Analysis

Financial Highlights	080
Management Discussion and Analysis	082
Risk Management Report	096

# Corporate Governance

Corporate Governance Report	104
Biographies of the Directors and Senior Management	120
Report of the Directors	124
Corporate Information	136

# Financial Statement

Independent Auditor's Report	139
Consolidated Statement of Profit or Loss and	149
Other Comprehensive Income	
Consolidated Statement of Financial Position	150
Consolidated Statement of Changes in Equity	153
Consolidated Statement of Cash Flows	155
Notes to Financial Statements	157
Five Years Financial Summary	304



### 073

Corporate Profile

#### 074

Awards

### 076

Chairman's Statement

Along with its continuous growth in different business areas, Guotai Junan International has successfully transformed from a brokerage-oriented securities firm to a large "Integrated Financial Service Provider with Diversified Businesses".



PROFESSIONALISM

# **Corporate Profile**

### Based in Hong Kong, serving the world

As one of the world's leading international financial centers, Hong Kong is not only the preferred location for financial services, but also the location of many large financial institutions. Hong Kong is located in the heart of Asia, closely integrated with the Mainland China and connected to all parts of the world. A sound legal system, a simple and low tax system, free access to funds, a comprehensive range of financial products and services, and a large number of financial talents are the long-term competitiveness of Hong Kong as a financial center.

Guotai Junan International Holdings Limited ("Guotai Junan International" or the "Company") (stock code: 1788.HK) (together with its subsidiaries, collectively referred to as the "Group") was established in Hong Kong in 1995. In 2010, it became the first Chinese securities company approved by the China Securities Regulatory Commission to list its shares on the Main Board of the Stock Exchange of Hong Kong Limited (the "Stock Exchange") through an initial public offering ("IPO(s)"). The Company is based in Hong Kong and promotes business development in Southeast Asia through Singapore and Vietnam subsidiaries, becoming a bridge connecting quality Chinese and global enterprises with the capital market. By providing a series of innovative and pragmatic financial products and services, the Company meets the investment and financing needs of high-net-worth individual clients, corporate issuers and financial institutions from the Mainland China, Hong Kong and overseas, assisting them with various market opportunities in different market stages, to realize the preservation and appreciation of their assets.

### An integrated financial service provider with diversified businesses

In recent years, as the Company's diversified development strategy has been fully implemented, it has successfully transformed from a "brokerage oriented" securities company to a large "integrated financial service provider" with diversified businesses. The Company's core business now includes seven categories of brokerage, corporate finance, asset management, loans and financing, financial products, market making and investments, which covers three dimensions including individual finance (wealth management), institutional finance (institutional investor services and corporate finance services) and investment management.

### Risk management being the edge

The Company firmly believes that risk management is the primary core competitive edge of securities companies. Through an effective risk management system, the Company has penetrated its risk management culture and rules into various business lines and daily operation, thereby striving for ideal risk-adjusted investment returns to shareholders of the Company ("Shareholder(s)") and investors. As of the end of 2021, the Company has been rated "Baa2/Prime-2" and "BBB+/A-2" by Moody's and Standard & Poor's respectively, with "stable" outlook.

# Strong controlling shareholder

Guotai Junan Securities Co., Ltd. (the "parent company" or "Guotai Junan Securities") (stock code: 601211.SH/2611. HK), the controlling shareholder of the Company, is a long-term, continuous and comprehensive leading integrated financial service provider in the Chinese securities industry. With the strong brand advantage of the parent company, extensive customer base and abundant capital support, the Company plays an important role in the parent company's international development strategy and open the way for its international development.

The Company's professional team boasts a deep knowledge and understanding of the capital market, and has established a good reputation. With its effective risk management system and a wide range of financial services and innovative products, the Company will stick to the promise of "integrity, responsibility, amicability, professionalism and innovation" and strive to provide clients with quality services.

# Awards



# THEASSET #

#### The Asset

Triple A Country Awards 2021

• Best Sustainability Bond (China Offshore) Triple A Sustainable Capital Markets Country & Regional Awards 2021

• Best Green Bond

- February 2022

# **乙**智通财经

#### Zhitongcaijing

The Sixth Golden Hong Kong Stocks Awards

- Best Financial Stock Company
- Best ESG

- January 2022



#### **China Financial Market**

- Best Listed Company
- Best ESG
- Capital Markets Star Investment Bank

- December 2021



#### Carbon Care Asia, CarbonCare InnoLab

• CarbonCare® ESG Label

- December 2021

# THEASSet #

#### The Asset

Gold Award – ESG Corporate Awards 2021

- December 2021



#### Hong Kong Economic Journal

2021

• Listed Company Awards of Excellence 2021

- December 2021



Awards



#### **Corporate Governance Asia**

- Best Investor Relations Company
- Asia's Best CEO
- Asia's Best CFO

- November 2021



#### Navigation "9+2" Award

- Best Financial Service Provider of the Greater Bay Area
- Outstanding Leadership Award of the Greater Bay Area - Dr. YIM Fung
  - November 2021



#### Asia Risk

- Securities House of the Year
- September 2021



#### Hong Kong Investor Relations Association

- Best IR Company
- Best IR by Chairman/CEO
- Best IR by CFO
- Best IR Team
- Best ESG (Environment)
- Best ESG (Social)
- Best ESG (Corporate Governance)
- Best Investor Presentation Material
- Best Annual Report

- September 2021



#### Institutional Investor

- 2<sup>nd</sup> in the "Best Investor Relations" Selection in China's Financial/Banks Sector (Sell-side)
- Honored Company

- June 2021



#### Bloomberg Businessweek

- "Excellence Award" of "Wealth Management Platform (Greater Bay Area)"
- "Excellence Award" of "Securities Company of the Year (Greater Bay Area)"
- "Excellence Award" of "Risk Management"

- June 2021

# iFAST

#### iFAST

• iFAST Wealth Advisers Awards

- May 2021



#### **China Venture Institute**

Emerging Private Equity Investment Institutions in China
 - May 2021



#### Insights & Mandate

• "Asian High Yield" Performance Awards

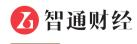
- March 2021

# ASIAMONEY

#### Asiamoney

- Best Analyst/Commentator (Hong Kong)
- Best Retail Broker (Hong Kong)

- January 2021



#### Zhitongcaijing

- Best Financial Company
- Best Wealth Management
- Most All-round Broker

- January 2021

# **Chairman's Statement**



### Dear Shareholders,

In 2021, Hong Kong was affected by material adverse factors, causing significant adjustments and volatility in the capital market. The Hong Kong market was hit hard by the rebound of the novel coronavirus outbreak (COVID-19), the default risks of the debts of mainland real estate corporates ("mainland real estate corporate(s)") due to the regulatory policies of the industry, continued complications in the US-China relations, and tightening of liquidity due to the expected rate hike in the US. During the year, the price index of high-yield Chinese-issued US dollar bonds fell sharply by 38%, while the Hang Seng Tech Index, the China Enterprises Index and the Hang Seng Index ("HSI") fell by 33%, 23% and 14%, respectively. On the other hand, it was encouraging that in 2021, the Mainland China overcame difficulties such as the rebound of the COVID-19 and rising geopolitical tensions to achieve an annual economic growth of 8.1%, providing a solid economic foundation for the stability and development of the Mainland China and Hong Kong.

Due to unexpected significant changes in the market environment, the securities industry in Hong Kong was generally affected in terms of revenue and profit. As a financial institution based in Hong Kong, Guotai Junan International prudently managed all business risks and took proactive measures to reduce risk exposure, strengthen hedging and dispose assets of high risk level based on risk assessment, thus effectively maintaining stable results and sustainable business development and upholding its leading position among the Chinese securities firms in Hong Kong in terms of overall operating results and core competitiveness. Under the strong leadership, support and empowerment of the parent company, we insisted on the implementation of the development strategy of "Three Three-Years in Three Steps" proposed by the parent company. On one hand, we firmly believed in the concept of risk management creating value, always adhered to a risk-based approach and prioritised risk control and stability in the highly volatile market; on the other hand, we seized the opportunities arising from the development of the Greater Bay Area of Guangdong, Hong Kong and Macao and "One Belt, One Road" initiative to accelerate the implementation of major projects such as transformation of the wealth management business and comprehensive digital transformation.

Chairman's Statement

In 2021, the Group's wealth management transformation achieved remarkable results, with wealth management becoming one of the Group's key revenue growth areas for the second consecutive year. At the same time, the Group's share of the brokerage market in Hong Kong has increased continuously over the past two years, with fee and commission income reaching a record high for three consecutive years and the quality of earnings continuing to improve. In addition, despite the significant market value adjustment in the Hong Kong market, the scale of assets under custody (including the market value of securities) and the assets under management of the Group's clients increased year-on-year ("YOY"), demonstrating the continuous trust of our clients in Guotai Junan International.

In the past year, risk management continued to create value for the Group. Amidst the complicated situation underlined by substantial volatilities in the Hong Kong stock and bond markets, we were able to reduce risk exposure and strengthen risk hedging in a timely manner in response to the market situation, thus enhancing the resilience in revenue and profit. As at the end of 2021, international credit rating agencies S&P and Moody's assigned to the Group long-term issuer ratings of BBB+ and Baa2, respectively, with a "stable" outlook.

At the same time, we actively responded to the national "Dual Carbon" objectives, taking a responsible and keen approach to environmental, social and governance ("ESG") activities and offering high-quality green financial services to our clients. Last year, the Company became the first Chinese securities firm in Hong Kong to sign the United Nations Global Compact, aligning its sustainability development with the international standards. Meanwhile, the Company's total amount of green finance for the year exceeded HK\$100 billion to reach a record high, among which, the size of green bonds business for the year exceeded HK\$70 billion, maintaining a leading position in the green bond issuance market among Chinese securities firms in Hong Kong. The Company has been listed in the FTSE ESG Index since 2019, highlighting the recognition from the international investment community of our ESG efforts.

Looking ahead to 2022, many challenges, such as the escalating bond crisis of property enterprises, the resurgence of the COVID-19, the accelerated implementation of interest rate hikes by the Federal Reserve and the outbreak of geopolitical risk events, will continue to pose a threat to the global capital market. We will adhere to the development direction set by the parent company and strive to become a "Well Respected, Comprehensively Leading and Internationally Competitive" financial service provider, while continuously emphasizing stability in business developing process. We will continue to enhance our risk management capabilities, implement financial technology applications, accelerate digital transformation and strive to achieve important breakthroughs in the transformation of corporate finance, capital intermediary and wealth management businesses, and increase the revenue contribution of risk-neutral businesses, so as to maintain our leading position among Chinese securities firms in Hong Kong in terms of return on shareholder's equity (ROE) and provide better returns to Shareholders and investors.

**Dr. YIM Fung,** *JP Chairman of the Board* 

Hong Kong, 28 March 2022



# 080

Financial Highlights

### 082

Management Discussion and Analysis

### 096

Risk Management Report

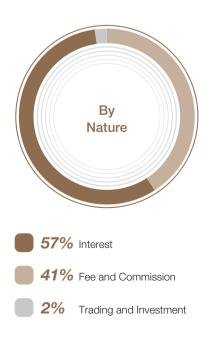
Despite an extremely challenging market environment, Guotai Junan International not only made strong achievement in wealth management transformation but also prevented occurrence of risk events in advance, which minimised the effects brought by the unfavorable market factors to its performance. The overall performance of Guotai Junan International continued to remain at the forefront of the Chinese peers in Hong Kong.

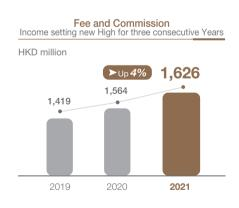
# **Financial Highlights**

	2021	2020	Change
Results			
Revenue (HK\$'000)	3,966,415	4,872,952	(18.6%)
- Commission and fee income	1,626,079	1,563,672	4.0%
- Interest income	2,280,539	2,652,075	(14.0%)
- Net trading and investment income	59,797	657,205	(90.9%)
Profit attributable to ordinary equity holders (HK\$'000)	1,094,743	1,562,587	(29.9%)
Dividend (HK\$'000)	576,259	815,270	(29.3%)
Dividend payment ratio	53%	52%	1p.p.
Return on equity (ROE)	7.2%	11.8%	(4.6p.p.)
Per Share			
Basic earnings per Share (HK cents)	11.4	16.9	(32.5%)
Diluted earnings per Share (HK cents)	11.4	16.8	(32.1%)
Dividend per Share (HK cents) (Note)	6.0	8.5	(29.4%)
Financial position			
Total assets (HK\$'000)	106,288,093	121,720,741	(12.7%)
Shareholders' equity (HK\$'000)	15,307,361	15,118,119	1.3%
Number of issued Shares	9,618,994,707	9,617,228,644	_
Equity per Share (HK\$) (Note)	1.59	1.58	0.6%

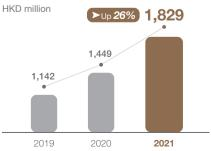
Note: Based on 9,618,994,707 ordinary shares of the Company ("Share(s)") in issue as at 31 December 2021 (2020: 9,598,741,244 Shares, being 9,617,228,644 Shares issued and fully paid less 18,487,400 Shares held under the share award scheme of the Company (the "Share Award Scheme")).

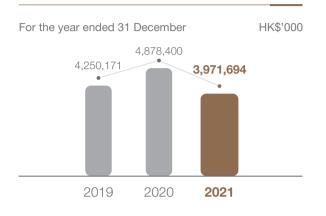
### **Revenue Mix**





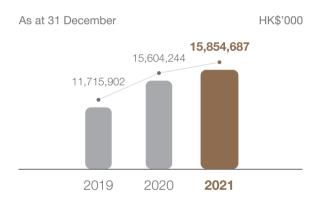




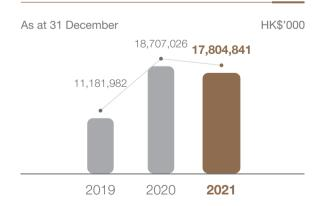


Revenue and other income

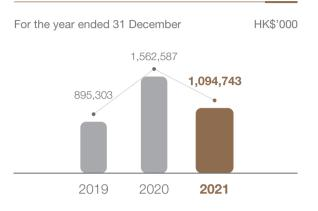
#### Loans and advances to customers



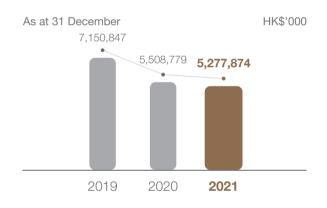
Client trust bank balances



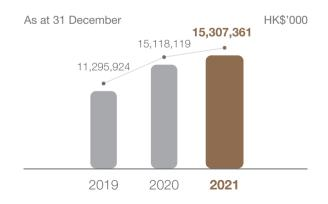
# Profit attributable to ordinary equity holders of the Company



#### Cash and cash equivalents



#### Shareholders' fund



# **Management Discussion and Analysis**

### I. Capital Market Review

Uncertainty became the main theme of global capital markets in 2021. Hong Kong stock market has been severely tested by the recurring impacts from the pandemic, the default risk of mainland real estate corporate bonds, the Federal Reserve's announcement of reducing bond purchase and releasing expectations about interest rate hikes, as well as Hong Kong's policy of raising stamp duty on stocks. As at the end of 2021, the HSI fell by 14% YOY to 23,397 points, posting the worst performance in the decade and lagging behind other global capital markets for the year, whereas the average daily turnover of Hong Kong stock market increased by 29% YOY to HK\$166.7 billion. On the other hand, the US stock market delivered a strong performance in 2021, with the S&P 500 Index up 27%, the Dow Jones Industrial Average up 19% and the Nasdaq Composite up 21%.

In terms of the primary stock market, Hong Kong IPO(s) market showed a lackluster result in 2021, especially in the second half of the year where the increase in the amount of funds raised slowed down significantly. The scale of IPO financing fell by 18% YOY to HK\$328.9 billion for the year, the funds raised mainly came from the mega IPOs dominated by new-economy companies with a weighted voting rights structure.

In terms of bonds, in 2021, the primary issuance market of Chinese-issued US dollar-denominated bonds declined at first but then rose again, while the secondary trading market was extremely volatile. According to data from Bloomberg, the total amount of bonds issued in Asian (ex-Japan) G3 currencies (US dollar, euro and yen) decreased by 0.5% YOY to US\$346.9 billion during the year. In terms of the trading market, investors' risk appetite diverged, with significant yield disparities across bonds with different credit ratings. Amidst the ongoing oscillation of the ten-year US treasury bond rates to the upside and the occurrence of defaults by mainland real estate corporates, the price index of investment grade and high yield grade Chinese-issued US dollar-denominated bonds from ICE Bank of America Merrill Lynch fell by 3.4% and 38.1%, respectively, showing a retracement range rarely seen in recent years.

### **II.** Business Operation Review

#### (I) Staying positive to the pandemic while maintaining high quality services

During the year, facing the menace brought by the variants of COVID-19, the Group implemented numerous virus preventive measures to actively respond. In 2021, the Company comprehensively strengthened its online client service capabilities and continued to provide high-quality digitalized services and solutions. Meanwhile, to protect the life, health and safety of employees, the arrangements for group rotation and the "minimum-scale office model" were timely implemented. The Group properly arranged division of labour and cooperation to ensure efficient and stable work. The Information Technology Department strongly supported remote work, while the Administration Department maintained the safety of the office, regularly disinfected and distributed anti-pandemic supplies to minimize the risk of infection for employees. During the year, the COVID-19 did not cause material impact on the Group's operations.

# (II) Holding risk management as core competitive edge to build a strong balance sheet

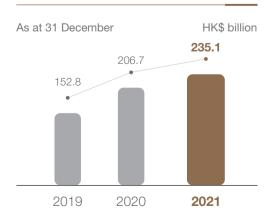
The Group firmly believes that risk management is the core competitive edge of a financial institution. In the recent years, the Company has established a comprehensive and effective risk management and internal control system and has been putting in efforts to build a solid balance sheet which could respond to challenges and opportunities that may arise at any time in a steady and reliable manner. In 2021, facing a series of ongoing credit and market risks, the Group timely optimized its business portfolio and financial structure. Firstly the Group devised strategies to modify its risk appetite, following which it began to reduce risk exposures in high-risk industries and increase its risk hedging position. As a result, the Group avoided significant losses before risk events occurred.

During the year, the Group actively identified the economic risks arising from climate change in its operations and business following the "Action Plan for Implementing Carbon Emission Peak and Carbon Neutrality of Guotai Junan" launched by the parent company, Guotai Junan Securities. According to a third-party assessment, the Group's climate change-related physical and transitional risks in its operations are both "low". In terms of business, the Group has incorporated ESG risk factors into its Risk Framework and the scope of credit risk assessment during the year to further improve the comprehensive risk management system. In the future, the Group will refer to ESG rating reports on clients and investment targets issued by third-party authoritative rating agencies to assess and avoid the ESG risk arising from clients and investment targets.

As at the end of 2021, the Group maintained a long-term issuer rating of BBB+ by S&P and Baa2 by Moody's, the international credit rating agencies, with the outlook being "stable", ranking in par with first-tier global investment banks, staying in a leading position among its peers in Hong Kong.

# (III) Wealth management transformation progressed steadily, while assets under custody increased despite negative market sentiment

During the year, the Group seized the opportunities in the wealth management market, adhered to the client-centric concept for its services, focused on digitalization and financial product empowerment, and ultimately enlarged its client base and actual satisfaction, achieving important milestones in its transformation. As at the end of 2021, the market share of the Group's brokerage business in Hong Kong stock market doubled as compared with that of 2018, and the rank has climbed for two consecutive years, while the total client assets under custody of the Group increased YOY by 14% to HK\$235.1 billion.



#### Assets under custody (overall)

On the other hand, during the year, the Group has been promoting digital transformation in full swing. Taking into account the needs of clients and management efficiency, the Company has been increasing its investment in financial technology to empower overall business development. During the year, the Group launched several digital services, including "eDDA Express Deposit" service, which enables fund transfers in as quick as five minutes, "Flexi-Money"(惡財寶), a cash management tool for professional investors, remote account opening application and customer service chatbot, facilitating clients with every investment opportunity instantly. The existing trading functions of "Rich Easy"(富易港股通) platform were continuously upgraded to provide clients with more convenient online financial services.

# (IV) Record scale of green bond business, guiding ESG investments to support sustainable economy

During the year, the Group actively responded to the business philosophy of the parent company, Guotai Junan Securities, "Finance for the Good" and "Finance for the People", by guiding global capital allocation to high-quality, sustainable Chinese enterprises through businesses such as corporate finance, asset management and private equity, to meet the needs of corporate and institutional clients to transform to low-carbon and sustainable development. During the year, the amount of funds raised by the Group's green and sustainability bond business increased by 271% YOY to HK\$70.1 billion, while funds raised by green equity business increased by 11.41 times YOY to HK\$33.1 billion, both at record-breaking levels.

#### (V) Private equity business boosts China's new economy, driving business synergies within the Group

During the year, the Group's private equity business continued to gain a foothold in high quality companies in the primary market of China by tapping into industries such as artificial intelligence, new energy development, high-end manufacturing, consumer upgrading, biotechnology, etc. In 2021, the Group completed new quality investments including Innovusion (an image LIDAR manufacturer), VSPN (an e-sports operator), Plus (a heavy truck autonomous driving company), Miotech (ESG data service provider), among other quality projects. As at 31 December 2021, assets under management of private equity business amounted to approximately HK\$2,000 million. The Group was awarded "Top 10 Emerging Private Equity Investment Institutions in China 2020" (投中2020年度中國新鋭私募股權投資機構十強) and "Best Private Equity Firm in Guangdong, Hong Kong and Macao Greater Bay Area in 2021" (投中2021年度粵港澳大灣區最佳私募股權投資機構) by China Venture Institute, a renowned investment consulting firm.

#### (VI) "Guotai Junan" brand highly recognized by international media

During the year, the Group received a record high of 34 professional awards from 15 authoritative domestic and international media platforms, including "Institutional Investor", "Bloomberg Businessweek", "Asiamoney", "Corporate Governance Asia", "The Asset" and "Insights and Mandate", etc. Such awards not only covered the fast-growing business of wealth management, fixed income, private equity and asset management, but also gave high recognition and commendation to the Group's overall governance in terms of ESG, risk management and investor relations.

#### **III.** Results Summary

In 2021, the capital market in Hong Kong has experienced a volatile fluctuation both in stock and bond markets. Throughout the year, HSI dropped by 14%, fundraising amount in the Hong Kong IPO market dropped by 18% and the price index of Chinese-issued high-yield US dollar-denominated bond dropped by 38%. Despite an extremely challenging market environment, leveraging on diversified business development strategies and sound risk management capabilities, the Group made achievement in wealth management transformation and promoted the development of capital intermediary business. Meanwhile, the Group prevented occurrence of risk events in advance, which minimised the effects brought by the unfavourable market factors to its performance. The overall performance of the Group continued to remain at the forefront of Chinese peers in Hong Kong. The summary of the Group's annual results is as follows for the year ended/ as at 31 December 2021:

- Revenue and other income (total revenue) decreased by 19% YOY to HK\$3,972 million (2020: HK\$4,878 million), mainly due to YOY impact on the Group's trading and investment income and interest income from the significant pullback in market indices and the low interest rate environment during the year;
  - By nature of revenue: 1) Fee and commission income increased by 4% YOY to HK\$1,626 million (accounted for 41% of revenue), setting a new high for three consecutive years; 2) Interest income decreased by 14% YOY to HK\$2,281 million (accounted for 57% of revenue); and 3) Net trading and investment income decreased by 91% YOY to HK\$59.8 million (accounted for 2% of revenue); and
  - By business segment: 1) Wealth management segment income increased by 26% YOY to HK\$1,829 million (accounted for 46% of revenue), setting a new high for three consecutive years; 2) Institutional investor services segment income decreased by 25% YOY to HK\$1,619 million (accounted for 41% of revenue); 3) Corporate financing services segment income increased by 1% YOY to HK\$617 million (accounted for 16% of revenue); and 4) Investment management segment income showed a turn from gain to loss of HK\$99.3 million (accounted for -3% of revenue);
- Profit attributable to ordinary equity holders of the Company ("Attributable Profit") decreased by 30% YOY to HK\$1,095 million;
- Basic earnings per Share decreased by 33% YOY to HK11.4 cents;
- Equity per Share increased by 1% YOY to HK\$1.59;
- A final dividend of HK\$0.010 per Share was proposed. Together with the interim dividend, dividend per Share for the year decreased by 29% YOY to HK\$0.060 (2020: HK\$0.085) with a payout ratio increased by 1 percentage point YOY to 53%;

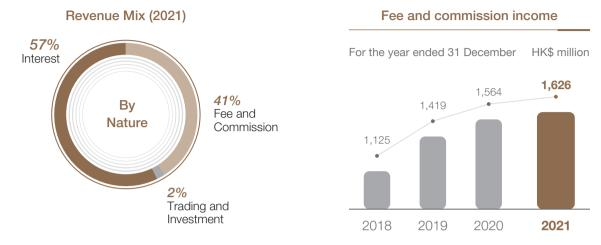
- Return on shareholder's equity (ROE) (Note) decreased by 4.6 percentage points YOY to 7.2%;
- Total assets decreased by 13% YOY to HK\$106.3 billion. Total liabilities decreased by 15% YOY to HK\$90.9 billion; The nominal leverage ratio was 5.78 times (end of 2020: 6.81 times);
- Assets under custody increased by 14% YOY to HK\$235.1 billion;
- Total size of sustainable finance exceeded HK\$106 billion. Among them, the total issuance amount under green bond business during the year increased by 271% YOY to HK\$70.1 billion, while the total issuance amount under green equity business increased 11.41 times YOY to HK\$33.1 billion, both breaking historical records.

#### (I) Revenue structure (by nature)

During the year, the Group's revenue from fee and commission income, interest income and net trading and investment income accounted for 41%, 57% and 2%, respectively.

- Fee and commission income increased by 4% YOY to HK\$1,626 million (2020: HK\$1,564 million), which was mainly driven by the growth in brokerage and corporate financing businesses. The Group believes that the steady increase in fee and commission income during the year has strengthened the elasticity and quality of income;
- Interest income amounted to HK\$2,281 million (2020: HK\$2,652 million), representing a decrease of 14% YOY, mainly due to 1) a substantial decrease in market interest rate during the year as compared to last year; 2) in the face of the default risk of mainland real estate corporate bonds, the Group strategically adjusted its bond positions for market-making purposes, resulting in lower coupon income of bonds; and 3) the quality of collaterals for the loan business continuously improved and the effective interest rate charged on the loans has been adjusted. The Group believes that the interest income, which represented the highest proportion in the Group's revenue, stabilized the Group's revenue and profitability during the market cycle; and
- Net trading and investment income decreased to HK\$59.8 million (2020: HK\$657 million), mainly due to the significant pullback in the Hong Kong stock market and Chinese-issued US dollar-denominated bond market during the year. The Group conducted trading and investment business with a purpose mainly for supporting development of wealth management, corporate finance and asset management, etc., and creating business eco-system running on a virtuous circle. As at the end of 2021, the Group's investment position mainly comprised fixed income securities and warrant derivatives, and risk hedging was applied based on market conditions.

#### Management Discussion and Analysis



#### 1. Fee and Commission

1.1 Brokerage

The Group provides comprehensive brokerage services across multiple securities markets around the globe to clients. During the year, the Group's income from brokerage services increased by 24% YOY to HK\$806 million (2020: HK\$649 million), in which commission income from stock trading increased by 28% YOY to HK\$708 million, contributed mainly by Hong Kong stock market and over-the-counter market trading, representing 49% and 25% of the income respectively (net income contribution).

1.2 Corporate finance

The Group provides professional services in debt capital market ("DCM"), equity capital market ("ECM"), consultancy and financial advisory to corporate clients and issuers. During the year, underwriting commission income from the corporate finance business remained stable, up 1% YOY to HK\$598 million (2020: HK\$592 million).

In terms of DCM, income from underwriting service during the year decreased by 13% YOY to HK\$403 million (2020: HK\$462 million). In 2021, the Group assisted corporate clients in raising funds of HK\$495.3 billion (2020: HK\$464.3 billion), representing an increase of 7% YOY, and completed a total of 247 bond underwriting projects (2020: 221), of which the amount of green bond underwriting increased by 271% YOY to HK\$70.1 billion, both setting a record high.

In terms of ECM, the Group's income from underwriting service significantly increased by 40% YOY to HK\$119 million (2020: HK\$85.1 million) during the year. In 2021, the Group completed a total of 20 underwriting projects (2020: 32) on the capital market, assisted corporations in raising funds of HK\$106.8 billion (2020: HK\$124.3 billion). The projects completed included large-scale IPOs in Hong Kong stock market and US stock market such as JD Logistics (2618.HK), Bilibili (9626.HK), ATRenew (RERE.US), etc.

Income from consultancy and financial advisory services increased significantly by 69% YOY to HK\$76.1 million (2020: HK\$45.1 million). During the year, the continued weakness of the Hong Kong stock market led to a decrease in the number of IPO projects. The Group completed three listing sponsorship projects (2020: four), including Conant Optical (2276.HK), Tam Jai International (2217.HK), etc.

#### 1.3 Asset management

The Group provides a full range of asset management services to corporates, institutions and individual investors based on their risk appetite and return expectations.

During the year, the management fee and performance fee income from the relevant funds under the Group's asset management business amounted to HK\$106 million (2020: HK\$154 million), showing a decrease as compared with last year, mainly due to the YOY decrease in fund performance fees caused by the volatile market. As at 31 December 2021, the assets under management from its relevant asset management business of the Group increased by 9% YOY to HK\$10.1 billion (2020: HK\$9.3 billion).

#### 1.4 Handling fee from financial products

The Group provides diversified financial products and solutions to institutional, corporate and wealth management clients. During the year, the handling fee income from financial products decreased by 31% YOY to HK\$116 million (2020: HK\$169 million), mainly due to certain financial products issued to clients have matured during the year.

#### 2. Interest Income

#### 2.1 Interest income from clients and counterparty financing

The Group provides wealth management clients, institutional and other clients with various loans and financing services. During the year, the low interest rate environment continued, resulting in a 2% decline in the Group's interest income to HK\$745 million. Nevertheless, as the Group's wealth management business grew, interest income from clients' margin loans and financing increased by 17% YOY to HK\$674 million. As at the end of 2021, the balance of loans and advances to customers of the Group increased by 2% YOY to HK\$15.9 billion (2020: HK\$15.6 billion). As collaterals from the Group's margin business continued to diversify and asset quality continued to improve, the effective interest rate charged on margin financing was further adjusted accordingly. On the other hand, low IPO financing activity has led to a 37% decrease in interest income to HK\$71 million.

#### 2.2 Interest income from banks

Under the global low interest rate environment, during the year, as the London Interbank Offered Rate (LIBOR) and the Hong Kong Interbank Offered Rate (HIBOR) dropped largely, the Group's interest income from banks decreased significantly by 62% YOY to HK\$91.06 million.

#### 2.3 Interest income from financial products

The Group provides diversified financial products and solutions to institutional, corporate and wealth management clients, including total return swap, leveraged notes, participation notes and other products. During the year, Hong Kong capital market was sluggish, however, interest income from financial products increased by 8% YOY to HK\$321 million (2020: HK\$296 million), mainly due to the Group's ability to seize the market opportunities and made cross-border products a new business growth area.

2.4 Interest income from investments in fixed income securities

The Group's investments in fixed income securities included seed funding in asset management, structured financing products and other products. During the year, the interest from fixed income securities of the Group increased by 10% YOY to HK\$583 million (2020: HK\$529 million), mainly benefited from the increase in business such as structured financing notes.

#### 2.5 Interest income from market making business

The Group provides bond market making services to institutional clients to support the development of DCM business. During the year, the Group's bond coupon income from market making business decreased by 38% YOY to HK\$507 million (2020: HK\$819 million). In 2021, mainland real estate corporates have faced problems of negative publicity and debt defaults due to liquidity issues. Based on the consistent and prudent risk management principles, the Group strategically reduced its bond holdings for market making purposes during the year to minimize and control the risks relating to the market making business.

#### 3. Trading and Investments

3.1 Market making business (mark-to-market)

During the year, the Group suffered a loss of HK\$71.3 million (2020: loss of HK\$50.8 million) from the market making, mainly due to the impact of the significant fluctuation of the Chinese-issued US dollar-denominated bond secondary market.

#### 3.2 Securities investments (mark-to-market)

Securities investments of the Group included investments in asset management as seed funds, private equity funds, the issuance and market making of financial derivatives and over-the-counter products for wealth management clients, and other equity securities. During the year, thanks to the sound risk management and diversified portfolio strategies, the effects of the unfavourable market factors to the Group's performance have been effectively relieved, the income from securities investments amounted to HK\$131 million (2020: HK\$708 million).

#### (II) Revenue structure (by segment)

The Group's revenue is divided into four categories as follows:

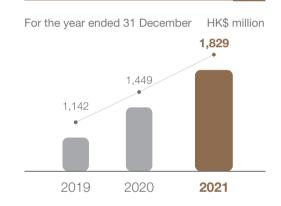
- Revenue from wealth management mainly arises from: 1) brokerage (wealth management); 2) loans and financing (wealth management); and 3) financial products (wealth management);
- Revenue from institutional investor services mainly arises from: 1) financial products (institutions); 2) market making; 3) brokerage (institutions); and 4) loans and financing (institutions);
- Revenue from corporate finance services mainly arises from: 1) DCM, ECM and consultancy and financial advisory services; and 2) brokerage services provided to corporate finance clients; and
- Revenue from investment management mainly arises from: 1) asset management; and 2) proprietary investment.

#### Management Discussion and Analysis

					Char	nges
	2021		2020	)	Change in	Change in
	HK\$'000	%	HK\$'000	%	amount	%
Wealth management	1,829,446	46%	1,449,216	30%	26%	16 p.p
Institutional investor services	1,619,086	<b>41</b> %	2,168,488	45%	(25%)	(4 p.p)
Corporate finance services	617,194	16%	610,481	12%	1%	4 p.p
Investment management	(99,311)	(3%)	644,767	13%	Turn from	(16 p.p)
			profit to loss			
Total	3,966,415	100%	4,872,952	100%	(19%)	

During the year, the Group's revenue from wealth management, institutional investor services, corporate finance services and investment management segments accounted for approximately 46%, 41%, 16% and (3%), respectively, with the wealth management segment accounted for an increase of 16 percentage points, being the Group's top revenue generator.

#### Revenue from wealth management segment



#### 1. Wealth Management

During the year, revenue from the wealth management segment increased by 26% YOY to HK\$1,829 million (2020: HK\$1,449 million), mainly due to the Group's timely launch of diversified trading products and services in different market environments, with client demand for products and services such as trading, financing and derivatives remaining robust. The wealth management segment was the main driver of the Group's revenue growth and demonstrated a better revenue generating capacity than the traditional brokerage business in the past.

#### 2. Institutional Investor Services

During the year, revenue from the institutional investor services segment decreased by 25% YOY to HK\$1,619 million (2020: HK\$2,168 million), mainly due to the Group's strategical reduction of its bond positions for market-making purposes to effectively minimize the risks associated.

#### 3. Corporate Finance Services

During the year, revenue from the corporate finance services segment increased by 1% YOY to HK\$617 million (2020: HK\$610 million). The Group's corporate finance team seized the market window such as the return of Chinese concept stocks to Hong Kong stock market and provided high-quality capital market and financial advisory services to clients, supporting the development of China's real economy.

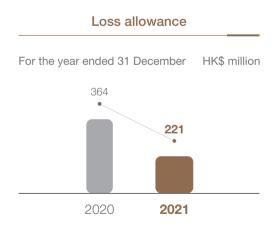
#### 4. Investment Management

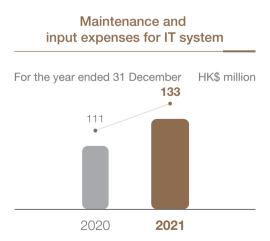
During the year, loss from the investment management segment was HK\$99.3 million (2020: HK\$645 million profit), mainly due to the significant pullback in the Hong Kong capital market in the Year, the Group recorded a mark-to-market loss on seed funding investment.

#### (III) Cost structure

					Char	nges
	2021		2020	)	Change in	Change in
	HK\$'000	%	HK\$'000	%	amount	%
Staff costs	803,434	31 %	1,148,710	38%	(30%)	(7 p.p)
Commission to account executives	224,602	8%	188,382	6%	19%	2 p.p
Other commission expenses	64,961	2%	45,371	1%	43%	1 p.p
Depreciation	78,639	3%	68,859	2%	14%	1 p.p
Loss allowance	220,597	8%	363,565	12%	(39%)	(4 p.p)
Other operating expenses	516,952	<b>19%</b>	418,578	14%	24%	5 p.p
Finance costs	774,863	29%	830,256	27%	(7%)	2 p.p
Total costs	2,684,048	100%	3,063,721	100%	(12%)	

During the year, the Group's total costs decreased by 12% YOY to HK\$2,684 million (2020: HK\$3,064 million), mainly due to lower loss allowance and finance costs YOY. The Group's cost-to-income ratio increased by 5 percentage points YOY to 68%, mainly due to 1) the Group's revenue adjustments; 2) other operating expenses increased (including issuance costs of wealth management derivatives, information system maintenance and input expenses, etc.); and 3) other factors including extra finance costs incurred during the year from issuing medium-long term debt securities. The Group's staff costs decreased by 30% YOY to HK\$803 million, mainly due to the volatile market during the year, which led to an adjustment in the Company's performance and its corresponding bonus expenses. The Group believes the costs and expenses during the year were generally within expectation and conducive to the medium to long-term sustainable development.





Management Discussion and Analysis

### IV. Financial Positions Analysis

#### (I) Balance sheet summary

1. General

As at 31 December 2021, total assets of the Group were HK\$106.3 billion, representing a decrease of 13% as compared to that as at the end of 2020, while total liabilities of the Group were HK\$90.9 billion, representing a decrease of 15% as compared to that as at the end of 2020. The total equity amounted to HK\$15.4 billion, representing an increase of 1% as compared to that as at the end of 2020.

The Group has been devoting every effort in optimizing the loans and financing business structure, adjusting the proportion of margin financing with collateral of small and mid-cap stocks and making provisions for high-risk assets. As a result, the Group's assets are of high quality and sound liquidity with reasonable structure.

#### 2. Assets

As at 31 December 2021, the Group's total assets decreased by 13% YOY to HK\$106.3 billion (as at the end of 2020: HK\$121.7 billion), mainly due to the decrease of financial assets held for trading and investment as well as the financial products held for clients. Specifically, the financial assets from the financial products held on behalf of the clients decreased by 20% as compared to that as at the end of 2020 to HK\$31.6 billion (accounted for 30% of the total assets), while financial assets held for trading and investments decreased by 26% as compared to that as at the end of 2020 to HK\$23.2 billion (accounted for 22% of the total assets), mainly due to the fact that as Chinese-issued US dollar-denominated bond market experienced a certain degree of volatility during the year, the Group managed the risk prudently by reducing its financing risk exposure in financial products as well as positions in bond market making business. On the other hand, loans and advances to customers increased by 2% as compared to that as at the end of 2020 to HK\$15.9 billion (accounted for 15% of the total assets), mainly driven by the growth of wealth management business and clients' demand. In addition, the trust bank balances held on behalf of the clients decreased by 5% as compared to that as at the end of 2020 to HK\$6,560 million.

#### 3. Liabilities

As at 31 December 2021, the Group's total liabilities decreased by 15% YOY to HK\$90.9 billion (end of 2020: HK\$106.5 billion), mainly due to the decrease of liabilities under repurchase agreements, interest-bearing borrowings and debt securities in issue. Obligations under repurchase agreements decreased by 47% YOY to HK\$9,256 million (accounted for 10% of the total liabilities (end of 2020: HK\$17.4 billion)), mainly due to the fact that the Group strategically divested from risky assets in market during the year, and its corresponding funding requirement decreased accordingly. Interest bearing borrowings from banks decreased by 45% YOY to HK\$5,375 million (accounted for 6% of the total liabilities (end of 2020: HK\$9,739 million)) mainly due to the fact that the Group managed to replace part of its short term interest-bearing borrowing with longer term liabilities, which further enhanced its management on the balance sheet. As at 31 December 2021, debt securities in issue of the Group decreased by 5% YOY to HK\$45.5 billion (accounted for 50% of the total liabilities (end of 2020: HK\$47.9 billion)), mainly due to the maturity of financial product notes issued to the clients.

#### 4. Financial ratios

As at 31 December 2021, the nominal leverage ratio (defined as total assets less accounts payable to clients divided by total equity) was 5.78 times (end of 2020: 6.81 times). If excluding the financial assets from the financial products held on behalf of the clients, the leverage ratio was 3.74 times (end of 2020: 4.22 times). The gearing ratio (defined as the sum of bank borrowings and debt securities in issue at amortised cost divided by total equity) was 1.73 times (end of 2020: 1.64 times). The Group's current ratio was 1.11 times (end of 2020: 1.10 times).

#### (II) Charges on the Group's Assets

No asset of the Group was subject to any charge as at 31 December 2021 and 31 December 2020, respectively.

#### (III) Capital commitments, other commitments and contingent liabilities

Details of capital commitments and other commitments of the Group are set out in note 35 to financial statements of this report. The Group did not have any contingent liabilities as at 31 December 2021.

#### (IV) Liquidity and financial resources

As at 31 December 2021, the current assets of the Group were HK\$88.2 billion, decreased by 15% as compared to that as at the end of 2020. The balance of cash and cash equivalents of the Group was HK\$5,278 million (end of 2020: HK\$5,509 million). Net cash outflow of the Group was HK\$231 million (end of 2020: outflow of HK\$1,709 million).

The Company maintained a Medium Term Note Programme for financing purposes, under which listed and unlisted notes denominated in any currency may be issued from time to time. On 18 February 2021, the cap amount of the Medium Term Note Programme increased from HK\$15.0 billion to HK\$25.0 billion. On 15 July 2021, the Company successfully renewed the Medium Term Note Programme with a period of 12 months, and the cap amount of HK\$25.0 billion further increased to HK\$35.0 billion. The Company, through its subsidiary, also maintained a US\$15.0 billion Guaranteed Structured Note Programme, under which unlisted notes denominated in any currency may be issued from time to time. As at 31 December 2021, the medium term notes and structured notes issued and outstanding amounted to HK\$19.1 billion (end of 2020: HK\$17.1 billion) and US\$4.0 billion (end of 2020: US\$4.0 billion), respectively.

On 3 March 2021, the Company issued US\$400 million 2% listed medium term note due 2026 under the Medium Term Note Programme.

Save as disclosed above, there were no other debt instruments issued by the Group during the year.

Taking into account the position of liquidity and financial resources of the Group, the Group believes that its operating cash flow is adequate and sufficient to finance the recurring working capital requirements and meet any investment opportunities that may arise in the future.

Management Discussion and Analysis

#### (V) Material acquisitions and disposals

For the year ended 31 December 2021, the Group had no material acquisition and disposal of subsidiaries, associated companies and joint ventures.

#### (VI) Significant investments held

The Group did not hold any significant investment with a value greater than 5% of its total assets as at 31 December 2021.

#### (VII) Capital structure and regulatory capital

For the year ended 31 December 2021, a total of 1,766,063 Shares were allotted and issued by the Company in respect of share options exercised under the share option scheme of the Company (the "Share Option Scheme").

As at 31 December 2021, there were 9,618,994,707 Shares in issue. Save as disclosed above, there was no other movement in the number of issued Shares during the year.

The Group monitors its capital structure from time to time to ensure the compliance of the capital requirements under the Securities and Futures (Financial Resources) Rules (Cap. 571N) for its licensed subsidiaries and to support the development needs of new business. All licensed corporations within the Group have complied with their respective liquid capital requirements during the year and up to the date of this report.

#### V. Prospects

Global financial markets will face more uncertainties in 2022. Not only the global economy will continue to be disrupted by the rapid spread of the variants of COVID-19, but the prolonged supply-side tensions will lead to the continued de-anchoring of global inflation expectations, which will ultimately affect the economic growth and financial market stability. Meanwhile, the economic development of the Mainland China is facing the triple pressure from demand contraction, supply shock and weakening expectations. While the short-term objectives will still focus on stable growth, it is believed that after certain adjustments, the Chinese economy will be of great investment value to global investors. On the other hand, the US economy showed signs of overheating in early 2022, with inflation remaining at historically high level. The Federal Reserve's plan to start a rate hike cycle and tighten monetary policy in March 2022 is becoming clear, and these factors, coupled with the increasingly complex geopolitical landscape, will pose challenges to the capital market.

In 2022, under the complex external environment, guided by "three three-years in three steps", the development strategy of its parent company, Guotai Junan Securities, the Group will continue to leverage on its sound risk management capabilities, optimise its cross-border business development, seize the opportunities arising from the development of "One Belt, One Road" and the Greater Bay Area of Guangdong, Hong Kong and Macao, and further promote wealth management business. At the same time, the Group will adhere to the following development directions:

- To strengthen and further promote the transformation and upgrading of wealth management business and expand products, services and investment channels for clients. Meanwhile, synergy among wealth management, private equity, asset management, corporate finance and other businesses will be deepened;
- To accelerate digital transformation and actively deploy fintech applications to enhance client transaction experience and loyalty;

- To strengthen globalization and deployment in Guangdong, Hong Kong and Macao Greater Bay Area for the new growth driver of revenue and profit. The Group will take the Belt and Road Initiative as an opportunity to expedite its pace in exploring the Southeast Asian markets through its subsidiaries in Singapore and Vietnam;
- To respond to national policies, adhere to the concept of green finance and guide the flow of global capital to green industries through high-quality financial services and products, fully implementing the ESG and sustainability concept in business development; and
- To enhance cooperation with the parent company, Guotai Junan Securities, to explore new opportunities in the cross-border financial market.

The Group has been implementing a solid and steady operational strategy. As always, the Company will continue to improve its risk management measures and strengthen the execution, as well as consolidate and enhance its outstanding risk management capabilities through timely identification, measurement, hedging and mitigation of risks, so as to lay a solid foundation for further business development. The Group always aims to increase the risk-adjusted return on net assets with steady and solid compound growth to reward the investors for their continuous supports.

# VI. Human Capital Diversity and Remuneration Policies

The Company has always attached importance to the construction and nurture of high-quality talent teams, while it continuously attracted professional and international talents to join in, promoted their continuous growth, to maintain a diverse and inclusive working environment for the Company's long-term and stable development. The Company's human capital diversity aspects include, but not limited to, gender, age, color, disability, ethnicity, family or marital status, national origin, and religion, etc., which are applicable to practices and policies on recruitment and selection process, compensation and benefits, professional development and trainings, promotions and working environment, etc. Employees may be subject to disciplinary action if they are found to exhibit any inappropriate conduct or behavior against the others. The management considers that the Group has balanced diversity in its human capital. The gender ratio of the Group as at 31 December 2021 is set out below:

	Male	Female
Total workforce (including senior management)	1.27	1

Competitive remuneration packages are offered to employees by reference to prevailing market rate and individual merits. As at 31 December 2021, the Group had 691 employees in total (excluding self-employed account executives). Salaries are reviewed on an annual basis and discretionary bonus is paid on an annual basis with reference to the Group's performance and individual performance. Other benefits offered by the Group include mandatory provident fund scheme and medical and dental insurance. Details of the remuneration of employees are set out in note 6 to the financial statements in this report.

The Company adheres to fostering a working environment with opportunities for learning and career development for employees and provides employees with a comprehensive range of staff training scheme, including financial knowledge, compliance and leadership management, so as to help them achieve both their personal and professional development goals.

### **Overview**

The Group firmly believes that risk management is the core competitiveness of financial institutions. In recent years, the Company has established a comprehensive and effective risk management and internal control system, and has continued to focus on building a strong and robust balance sheet that can stably and solidly respond to challenges and opportunities that may arise at any time.

In 2021, Hong Kong capital market has been severely tested by the recurring impacts from the pandemic, the default risk of mainland real estate corporate bonds, the Federal Reserve's announcement of reducing bond purchase and releasing expectations about interest rate hikes, as well as Hong Kong's policy of raising stamp duty on stocks. In 2021, HSI and Hang Seng Technology Index in Hong Kong dropped by 14% and 33% respectively, while the price index of high yield grade Chinese-issued US dollar-denominated bonds dropped by 38%. Faced with a series of credit risks and market risks, the Group optimized its business portfolio and financial structure in a timely manner, first adjusted its risk appetite, formulated execution strategies, and then gradually reduced its risk exposure in high-risk industries, and increased its risk hedging positions. Possible material losses were avoided.

In the future, the Company will continue to address market fluctuations with a prudent attitude, strengthen risk prediction capabilities, optimize response measures, and maintain efficient execution, including timely reduction of risk exposures, active hedging of risks, improvement of asset quality, and enhancement of concentration risk management, as well as risk management and control measures such as monitoring of negative public news on risk exposures.

## **Risk Management Structure**

The Company has established an organizational risk management hierarchy. The board of the Company (the "Board"), at the top of the organizational risk management hierarchy, is responsible for overseeing the firm-wide risk management framework and risk management policy. The Board has established and delegated the Risk Committee to assist in the implementation of risk management framework, review and approve the Group's risk management strategies, risk appetite, risk tolerance and material risk limits. The Risk Committee holds meetings at least twice a year to review the effectiveness of the overall risk management framework and strategies and material risk-related issues. The management shall, when necessary, report to the Board from time to time on material risk issues which may affect the Group's performance. The Risk Management Committee, a management-tier committee under the Risk Committee, shall report to the Risk Committee on all potential material risks and changes it identified in business activities as well as actions taken to enhance the risk management process and mitigate relevant risks.

The Risk Management Department is the key department for risk management and responsible for identifying, assessing, monitoring and reporting risks associated with the business activities of the Group. The Risk Management Department measures and quantifies the business risks through the risk management systems and internal risk measurement models, including but not limited to the value at risk (VaR), stress testing, internal rating and sensitivity analysis. The Group develops a limit-focused risk index system that sets top-down risk limits covering various specific risks and businesses to reflect different levels of authorization, risk appetite and risk tolerance of the Company.

#### **Credit Risk**

Credit risk occurs when the Group commits to, or enters into, an agreement with any borrower or counterparty. The Group manages credit risk by conducting risk assessment on borrowers or counterparties, which may include, but not limited to, assessing their repayment sources, underlying collaterals, and the expected impact of current and future economy on the borrower or counterparty.

The Group formulates credit risk policies, risk indicators and key risk thresholds, and performs independent risk monitoring and limit management. The Risk Management Department assesses the key credit risk exposure under both normal and stress scenarios, and manages credit risk by establishing and monitoring loan exposure/credit limits, internal credit ratings and the hierarchical indicator system to reflect the different levels of authorization and reporting mechanisms from top to bottom.

#### Loan business

The Group has established monitoring measures for loan business, including pre-lending limit approval, real-time post-lending monitoring, executing margin calls and forced liquidations, setting single client and single securities collateral loan limit, and conducting regular stress tests, etc. Should the borrowers fail to fulfil their obligations, the business line and control units will firmly carry out the loss recovery actions under the procedures of the Group. Where losses are unlikely to be recovered or provisions for impairment of expected losses are required pursuant to relevant accounting standards, such provisions for impairment would be made in the financial statements of the Group. For details of analysis of the customer gross carrying loan amount by the Group's internal credit rating and the corresponding expected credit loss ("ECL") allowance, please refer to note 16 to financial statements in this report.

#### Counterparties

Regarding the risk of the counterparties, the Group monitors the margin call process in accordance with the credit terms under the trading master agreement entered into with the counterparties. In addition, the Group assesses counterparty's credit risk through assigning internal credit ratings and sets counterparty limits according to counterparty's types, credit ratings and business demand.

#### Credit rating of listed debt securities

The following table presents an analysis of the credit rating of listed debt financial assets held for trading and investments at fair value through profit or loss (FVTPL) and fair value through other comprehensive income (FVTOCI).

Financial assets at FVTPL and FVTOCI Listed debt securities held for trading and investments	As at 31 December 2 The carrying amounts HK\$'000	2 <b>021</b> %
AAA to A-	1,100,380	14%
BBB+ to BBB-	2,961,235	36%
BB+ to BB-	2,581,446	31%
B+ and below	592,706	7%
Non-rated	994,306	12%
Total	8,230,073	100%

Note:

The ratings refer to the credit ratings of the listed debt securities or the securities issuers granted by three well-known rating agencies. The ratings are the average ratings granted by three well-known rating agencies (if any); "Non-rated" is recorded when no rating has been granted by any of the three rating agencies.

#### **Market Risk**

The Group is exposed to market risk, which refers to the risk on the changes of fair value or future cash flows of a financial instrument due to market price fluctuations. Market risk is originated from open positions which are exposed to the volatility of general and specific market movements such as interest rates, credit spread, foreign exchange rates and securities prices.

In response to this risk, the Risk Committee is responsible for reviewing and approving the overall risk management strategies, risk appetite, risk tolerance, key risk limits and the risk management policy of the Group. The Company sets appropriate risk limits based on the nature of different businesses, such as transaction limits, size limits, VaR limits, concentration limits, sensitivity limits and stop loss limits. The Risk Management Department is responsible for day-to-day identification, measurement, monitoring and control of the overall market risk, and reports to the Risk Management Committee and Risk Committee on a regular basis. The Group has established policies and procedures for monitoring and controlling the market risk which is originated from the ordinary and usual course of business. Stress tests are conducted on a regular and case by case basis.

The Group's interest rate and credit spread risk refers to the risk arising from the volatility of fair value of financial instruments held by the Group due to market interest rate or credit spread negative fluctuation. Other price risk is the risk that the fair value or future cash flows of a financial instrument may fluctuate because of change in market price. The Group adopts sensitivity analysis to measure the interest rate risk and other price risk. Please refer to note 41 to the financial statements in this report for details of interest rate sensitivity and price sensitivity analysis.

The Group's principal operations are transacted and recorded in Hong Kong dollar, US dollar and Renminbi. The Group is not exposed to material foreign exchange risk because Hong Kong dollar is pegged with US dollar. The Group also conducts appropriate hedging activities when it is exposed to material exchange risk in Renminbi. Other foreign currency exposure is relatively minimal to its total assets and liabilities. The foreign exchange risk is daily managed and monitored by the Treasury Department and the Finance Department. As a result, it is considered that foreign exchange risk exposure is manageable. For the leveraged foreign exchange brokerage business, the Group hedges the majority of the client positions through back-to-back transactions with external counterparties. As the Group adopts a stringent control over its positions, it is considered that foreign exchange risk exposure is manageable.

#### **Operational Risk**

Operational risk refers to losses resulting from inadequate or ineffective internal processes, personnel and systems, or from other events. Since operational risk is embodied in every activity within the Group, the Group relies on all employees to maintain an effective internal control environment and manage operational risk within their respective roles. Operational risk must be managed by all employees as part of the Group's day-to-day activities.

The Risk Management Committee, the management-tier committee, is responsible for defining the group-wide operational risk strategy, approving and periodically reviewing the operational risk management framework, and ensuring the operational risks are managed properly. Each business line and supporting function is responsible for identifying, assessing, monitoring, controlling, mitigating and reporting operational risk specifically from its business, products and activities under the Group's operational risk management framework. The Risk Management Department assists the management in discharging their responsibilities of understanding and managing operational risk and ensuring the consistent application of operational risk policies, processes and procedures throughout the Group.

#### **Liquidity Risk**

Liquidity risk is originated from the Company's inability to meet contractual or contingent financial obligations when they fall due. Such risk also involves all operations and activities of the Company. Hence, the Asset and Liability Committee is designated to oversee liquidity risk and the Risk Management Department, the Finance Department and the Treasury Department are designated to perform daily monitoring and control of liquidity position.

The Group has asset and liability management measures in place in managing its liquidity through its diversified sources of funding (both short-term and long-term), such as bank loans, rights issue, placement, debt issuance and medium term note program, etc.

The Group's licensed subsidiaries are subject to specific statutory liquidity requirements as prescribed in the Securities and Futures (Financial Resources) Rules (Cap. 571N of the Laws of Hong Kong). The Group has put in place a monitoring system to ensure that it maintains sufficient liquidity to fund its financial obligations. As a safeguard measure, the Group has also maintained stand-by banking facilities and committed bank lines to meet any emergent operational needs.

#### Model Risk

Model refers to a quantitative method, system or approach that applies statistical, economic, financial or mathematical theories, techniques, and assumptions to process input data into quantitative estimations. The use of models invariably presents model risk, which is the potential for adverse consequences from decisions based on incorrect or misused model outputs and reports. Model risk can lead to financial loss, poor business and strategic decision-making, or damage to organization's reputation. As models are increasingly complicated and widely used, the Group is also exposed to more significant model risks amid business development and risk management.

The Company is fully aware of the importance of model risk and has developed a corporate model management framework. It specifies the responsibilities of each department in the three-line defense management mechanism, and categorizes the models in accordance with the complexity and impact of them. The Company also strengthens model management step by step, and manages the model life cycle, from the development, validation, use limitation and update, through a series of internal control measures such as approval, review and testing.

#### Legal and Compliance Risks

Legal risk includes the financial and reputational impacts on the Company which is originated from (1) defective contracts, documents or deal structures which may lead to contractual or legal claims against the Group; (2) the inability or failure to manage litigation or other dispute proceedings effectively; and (3) legal consequences of compliance risk. These risks may also be caused by change of laws.

Compliance risk refers to the risk of impairment of the integrity of the Company. It is originated from failure to comply with its values and laws and regulations relating to compliance risk as well as standards relating to specific financial services provided by the business units, which may damage the reputation of the Company and lead to legal or regulatory sanctions and/or financial losses.

The Group manages legal and compliance risks through a comprehensive set of control systems and procedures to deal with external and internal risks. Business and operational departments are responsible for proactive identification and management of legal and compliance risks within the Group. The Legal and Compliance Department is responsible for setting policies and procedures for the Company and providing independent supervision on and guidance to business departments. The Risk Committee is the primary body to oversee the legal and compliance risks, while the Legal and Compliance Department prepares reports on key risks regularly for the Risk Committee's and the Board's review.

#### **Concentration Risk**

Concentrations may arise with respect to specific risk exposures, industries, countries, geographic regions, products, asset classes, and any other category that falls within the Group's definition of concentration risk. The Group's concentration risk management covers all businesses with risk exposures, including margin financing, financial products, corporate finance, asset management, and sales and trading.

The concentration risk management is one of the key concerns as the Group's businesses and products have become much more sophisticated and diversified. The Risk Management Department monitors the key and relevant concentration risk regularly and reports the material ones to the Risk Committee. Risk appetite and tolerance are set for relevant and material concentrations and concentration risk is identified, measured, monitored and controlled continuously and effectively.

#### **Strategic Risk**

Strategic risk refers to factors which may affect the development direction, corporate culture, competitiveness or corporate efficiency of an enterprise as a whole. Such risk is embedded in every operating unit while other key types of risk may also affect strategic risk. The Company manages strategic risk by the following principles: (1) proactively consider strategic risk during the strategic planning process; (2) set strategies within the context of its overall risk appetite; and (3) monitor the performance of its strategic plan and analyze the progress on yearly basis.

The strategic plan, capital plan, financial operating plan and risk appetite are reviewed and approved annually by the Board. Major strategic actions, such as capital activities, material acquisitions and disposals must be reviewed and approved by the Board and/or by the Shareholders (as the case may be).

#### **ESG Risks**

ESG risks refer to risks arising from environmental (E), social (S) and governance (G) aspects during the operation of an enterprise, which adversely affect the Company's medium and long-term financial status and intangible value. On the other hand, as a financial institution, ESG risks may create risks related to the operation and financial conditions of its loan clients and the invested companies. To manage related risks more effectively, the Company has completed the following measures:

- The Board has delegated the ESG Committee to manage matters related to sustainability and ESG practices, covering all aspects of governance, policies, objectives, strategies, performance and reporting;
- The ESG Committee has set up working groups with members from multiple functional departments, responsible for formulating and implementing the specific work plans formulated by the ESG Committee. At the same time, the Company has formulated ESG development strategies, which includes long-term execution planning and performance tracking guidelines for sustainable development issues such as environment (E), society (S) and governance (G);
- The Company has issued relevant ESG policies, specifying its sustainable development practices and procedures, and guiding the identification and management of ESG-related risks in daily operations; and
- The Group has incorporated ESG risk factors into the model for credit risk management, which helps to control and avoid the occurrence of ESG risks involved in the business level of the Group.

#### **Reputational Risk**

Reputational risk refers to negative public opinions or comments in relation to the Company's operations, management and other behaviors or external events, which cause/may cause damage of, and have adverse impact on, the Company's reputation and brand image ultimately.

The Group continues to proactively optimize its policies, systems and process of reputational risk management by adhering to the principles of comprehensiveness, transparency, prospectiveness and effectiveness. By inclusion of reputational risk management into its comprehensive risk management system, the Company ensures preventive approach and contingency plan of reputational risk are in place. The Company applies accurate identification, prudent assessment, dynamic monitoring, prompt responses to and full controls of reputational risk in terms of operating management, with an aim to prevent any incidents that may affect the reputation of the Company.

#### **Unknown Risk**

Unknown risk refers to a situation where the Company is unable to identify or not even aware of certain risks which the Group is exposed to. Such risks are generally referred to as "unknown unknowns" and the Company needs to continuously review and examine its risk identification and assessment ability, and cultivate a robust risk culture (i.e. managing risk is everyone's duty).



# 104

Corporate Governance Report

## 120

Biographies of the Directors and Senior Management

### 124

Report of the Directors

### 136

Corporate Information

Guotai Junan International strongly believes that good corporate governance is essential for effective management, healthy corporate culture, sustainable business growth and enhancing Shareholders' value.

# **Corporate Government Report**

The directors of the Company (the "Director(s)") firmly believe that good corporate governance is crucial to maintaining effective corporate operations, establishing a comprehensive corporate culture, realizing sound business development and protecting long-term Shareholders' value. Therefore, the Company has been practicing high standards of corporate governance. The Company adopted all principles and code provisions of the Corporate Governance Code set out in Appendix 14 (the "CG Code") to the Rules Governing the Listing of Securities on the Stock Exchange (the "Listing Rules") as its own code of corporate governance. Throughout the year 2021, the Company has complied with all principles and code provisions of the CG Code, except for code provision A.2.1, details of which are set out in the paragraphs headed "Chairman and Chief Executive Officer" in this Corporate Governance Report.

Looking ahead, the Board will keep corporate governance practices of the Group under continual review to ensure consistent application, make updates and improvements following the developments of the CG Code.

## **Board of Directors**

As at 31 December 2021, the Board comprised six Directors, of whom two were executive directors (the "Executive Director(s)") and four were independent non-executive directors (the "Independent Non-executive Director(s)"). Subsequent to the appointment of non-executive directors (the "Non-executive Director(s)") on 16 February 2022, the Board comprises nine Directors, of whom two are Executive Directors, three are Non-executive Directors, and four are Independent Non-executive Directors. There is a strong independent element on the Board to ensure the independence and objectivity of the Board's decision making process as well as the thoroughness and impartiality of the Board's oversight of the management. For detailed information about the change of the Board composition during the year and up to the date of this report, please refer to the section headed "Corporate Information" of this report.

The Company has received from each Independent Non-executive Director a confirmation of his independence. The Board has affirmed that all Independent Non-executive Directors continued to be independent based on the assessment made in accordance with the criterion set out in Rule 3.13 of the Listing Rules.

Dr. FU Tingmei, Dr. SONG Ming and Mr. TSANG Yiu Keung, the Independent Non-executive Directors, have served the Board for more than nine years. The Board considers that they have continued to exercise independent judgment on the matters of the Company and there is no evidence that the length of tenure is having adverse impact on their independence. The Board therefore considers that Dr. FU Tingmei, Dr. SONG Ming and Mr. TSANG Yiu Keung remain independent, notwithstanding the length of their tenure. Nevertheless, Professor CHAN Ka Keung Ceajer has been appointed in 2018 as an additional Independent Non-executive Director as part of the board refreshment process.

None of the Directors has any financial, business, family or other material/relevant relationship with each other. Brief biographical particulars of the Directors are set out from pages 120 to 123 of this annual report.

#### **Responsibilities and Delegation**

Under the leadership of chairman of the Board (the "Chairman"), the Board is accountable to Shareholders and the Company as a whole, and primarily responsible for formulating overall strategic plans and key policies of the Group, supervising business and financial performance, and ensuring effective corporate governance practices with appropriate risks (including ESG risks) management system and control measures in place so as to enhance Shareholders' value. The Board has delegated certain of the functions to its committees, while the duties of managing daily operations of the Group are vested in Executive Directors and senior management. Matters such as approval of financial statements, declaration of dividends, capital restructure and issuance of securities, mergers and acquisitions, major investments, connected transactions, appointment and removal of auditors, remuneration policies, etc. are specifically reserved to the Board.

The Company has arranged Directors' and Officers' Liability Insurance for its directors and officers in respect of possible legal proceedings and other claims against them arising from their office and execution of their powers, duties and responsibilities. The directors and officers shall not be indemnified where there is any negligence, fraud, breach of duty or breach of trust proven against them.

#### **Appointment and Re-election of Directors**

Any appointment of director shall be approved by Shareholders in accordance with the Articles of Association of the Company (the "Articles of Association") adopted on 30 August 2021. All Directors, including Non-executive Directors (other than the Non-executive Directors appointed after the amendments to the CG Code takes effect on 1 January 2022 that specific term is no longer required), have a specific term of appointment which is not more than three years. However, each of the Directors has entered into a service agreement or a letter of appointment with the Company and shall be subject to retirement by rotation for re-election at the annual general meeting of the Company (the "AGM") at least once every three years. In accordance with the Articles of Association, one-third of the Directors (if the number is not three or a multiple of three, then the number nearest to one-third) shall retire from office at each AGM and be eligible for re-election. In addition, any director appointed to fill a casual vacancy shall hold the office only until the next following AGM and shall then be eligible for re-election by Shareholders.

#### **Chairman and Chief Executive Officer**

The roles of the Chairman and the chief executive officer of the Company (the "Chief Executive Officer") were performed by Dr. YIM Fung since 24 August 2012 until his re-designation as the Chairman and the re-designation of Ms. QI Haiying as the Chief Executive Officer on 14 December 2021. Following the re-designations, the Company has complied with Code provision A.2.1 of the CG Code which states that the roles of chairman and chief executive should be separate and performed by different individuals. The corporate governance standard of the Group has been further enhanced by effectively improving its balance of power and authorities.

#### **Board Meetings**

The Board meets at least four times a year and at about quarterly interval. Notice of at least 14 days is given for a regular Board meeting so as to give all Directors an opportunity to attend. Agenda accompanying board papers are circulated to all Directors normally a week before the meeting and in any event not less than 3 days before the meeting. Draft and final version of minutes of each Board meeting are circulated to Directors for their comment and record respectively.

All Board members have separate and independent access to management, and are provided with full and timely information about the Group for them to perform their duties and responsibilities. Besides, all Board members are provided with monthly management updates and accounts which contain periodic financial information with summaries of key events, outlook and business related matters of the Group. All Directors are entitled to seek independent professional advice on performing their duties at the Company's expense.

# Attendance Record at Board Meetings, Board Committee Meetings and General Meetings

The number of meetings of the Board, the Board committees and the general meetings held in 2021 and the attendance record of each Director at the meetings are set out below:

	Board Meeting	Audit Committee Meeting	Nomination Committee Meeting	Remuneration Committee Meeting	Risk Committee Meeting	ESG Committee Meeting	AGM	Extraordinary General Meating
No. of meetings held	4	3	2	1	2	2	1	2
Executive Directors								
Dr. YIM Fung	4/4	-	2/2	_	2/2	-	1/1	2/2
Mr. WONG Tung Ching <sup>(1)</sup>	4/4	_	_	_	_	-	1/1	2/2
Ms. QI Haiying	4/4	_	_	_	2/2	-	1/1	2/2
Mr. LI Guangjie <sup>(1) (3)</sup>	4/4	_	_	_	_	2/2	1/1	2/2
Non-executive Directors								
Dr. XIE Lebin <sup>(1) (3)</sup>	4/4	_	_	1/1	_	-	1/1	2/2
Mr. LIU Yiyong <sup>(1) (3)</sup>	4/4	_	_	_	2/2	_	1/1	2/2
Independent Non-executive Directors								
Dr. FU Tingmei	4/4	3/3	_	1/1	2/2	2/2	1/1	2/2
Dr. SONG Ming	4/4	2/3	1/2	0/1	1/2	-	0/1	2/2
Mr. TSANG Yiu Keung	4/4	3/3	2/2	1/1	2/2	-	1/1	2/2
Professor CHAN Ka Keung Ceajer	4/4	3/3	2/2	1/1	2/2	-	1/1	2/2
Other ESG Committee Members								
Mr. LAI Changhua <sup>(2)</sup>	_	_	_	_	_	2/2	_	_
Mr. NG Chi To Graham	_	_	_	_	_	2/2	_	_
Mr. WONG George Ka Kui	_	_	_	_	_	2/2	_	_
Ms. FENG Zheng Yao Helen	_	_	_	_	_	2/2	_	_
Ms. CHAN Man Lin Juenn <sup>(5)</sup>	_	_	_	_	_	1/1	-	_
Ms. DAI Yu Hong Daisy <sup>(4)</sup>	_	_	_	_	_	1/1	-	_

Notes:

(1) Resigned as a Director on 14 December 2021 due to business arrangement of the Group.

(2) Ceased to be a member of the relevant Committee on 10 December 2021.

(3) Ceased to be a member of the relevant Committee on 14 December 2021.

(4) Appointed as a member of the relevant Committee on 10 December 2021.

(5) Appointed as a member of the relevant Committee on 10 December 2021, and ceased to be its member on 5 March 2022.

In addition to the above-mentioned meetings, the Chairman also had a meeting with the Independent Non-executive Directors without the Executive Directors presence during the year.

#### **Directors' Training and Professional Development**

Each newly appointed Director shall be provided with a comprehensive and tailored induction training which covers, among others, information about the Group's operations and business, the roles and responsibilities of the Board and its key committees, the Company's governance structure and practices, and relevant rules and regulations. On an ongoing basis, all Directors are encouraged to participate in continuous professional development to develop and refresh their knowledge and skills. The Company also updates the Directors from time to time on the development of the Listing Rules and other applicable laws, rules and regulations, news on corporate governance issues and development trend of corporate governance, in order to enhance their awareness of good corporate governance practices. During the year, the Company has arranged an in-house training for the Directors on anti-corruption.

A summary of the training record received from each Director for the year ended 31 December 2021 is set out below:

	Type of	Type of training				
		Attending seminars/				
		workshops/forums/				
Name of Directors	Reading materials <sup>(1)</sup>	conferences <sup>(2)</sup>				
Executive Directors						
Dr. YIM Fung	✓	✓				
Mr. WONG Tung Ching <sup>(3)</sup>	✓	✓				
Ms. QI Haiying	$\checkmark$	1				
Mr. LI Guangjie <sup>(3)</sup>	✓	✓				
Non-executive Directors						
Dr. XIE Lebin <sup>(3)</sup>	1	1				
Mr. LIU Yiyong <sup>(3)</sup>	✓	✓				
Independent Non-executive Directors						
Dr. FU Tingmei	✓	1				
Dr. SONG Ming	✓	1				
Mr. TSANG Yiu Keung	✓	1				
Professor CHAN Ka Keung Ceajer	1	1				

Notes:

(1) Reading materials relevant to the industry, regulatory updates and monthly management reports, etc.

(2) Attending seminars/workshops/forums/conferences relevant to the industry, business and directors' duties.

(3) Resigned as a Director on 14 December 2021 due to business arrangement of the Group.

#### **Corporate Governance Functions**

The Board, directly and indirectly through its committees, is responsible for, and has reviewed and performed during the year, the corporate governance duties, including:

(a) to develop and review the Company's policies and practice on corporate governance;

(b) to review and monitor internal control and risk management framework and system;

#### Corporate Government Report

- (c) to review and monitor the training and continuous professional development of directors and senior management;
- (d) to review and monitor the Company's policies and practice on compliance with legal and regulatory requirements;
- (e) to develop, review and monitor the code of conduct and the Compliance Manual which applicable to employees and directors; and
- (f) to review the Company's compliance with the CG Code and disclosure in this report.

## **Board Committees**

Under the Board, there are Board committees, namely Audit Committee, Remuneration Committee, Nomination Committee and Risk Committee as well as a functional committee, namely ESG Committee. All these committees perform their distinct roles in accordance with their respective terms of reference.

#### Nomination Committee

As at 31 December 2021, the Nomination Committee comprised four Directors, including one Executive Director, being Dr. YIM Fung and three Independent Non-executive Directors, being Dr. SONG Ming (chairman), Mr. TSANG Yiu Keung and Professor CHAN Ka Keung Ceajer. For the change of its composition during the year and up to the date of this report, please refer to the section headed under the "Corporate Information".

Under its terms of reference, the duties of the Nomination Committee include, but not limited to, setting out the nomination procedures and the process and criteria to select and recommend candidates for directorship, reviewing the structure and size and composition of the Board, assessing the independence of independent non-executive directors, and making recommendations to the Board on the selection of individuals nominated for directorships. The full terms of reference of the Nomination Committee are available on the websites of both the Company and the Stock Exchange.

The meeting attendance of each member of the Nomination Committee is set out in the paragraph headed "Attendance Record at Board Meetings, Board Committee Meetings and General Meetings" of this report.

During the year, the Nomination Committee reviewed the structure, size and composition of the Board and opined that it has the skills, experience and diversity perspective appropriate to the requirements of the Company's business and identified and evaluated individuals suitably qualified to become Board members as required and made recommendations to the Board on the appointment of Non-executive Directors. The Nomination Committee also reviewed and recommended to the Board in relation to the re-election of the retiring Directors at the AGM held in 2021 as well as assessed the independence of the Independent Non-executive Directors.

#### Nomination Policy

The Board has adopted the Nomination Policy, with a view to give an adequate consideration on a balanced composition of the Board, the policy sets out the ways to identify potential candidates, selection criteria, selection process and appointment or re-appointment procedures with regard to the nomination and appointment of directors. The selection criteria in assessing the suitability of potential candidates includes, but not limited to, their professionalism and personal ethics, board experience, expertise, time commitment and measurable objectives set out in the Board Diversity Policy. The Nomination Committee may use any process it considers appropriate for evaluating and shortlisting candidates, which may include, personal interviews, background checks, written submission by the candidates and third party references.

The selection process for each of their appointments shall be evaluated using a substantially similar process and shall be fair and transparent. The Nomination Committee is responsible for reviewing this policy to ensure the effectiveness of this policy.

#### Board Diversity

The Board has adopted the Board Diversity Policy, which is available on the Company's website. The Company recognizes the benefits of having a diverse Board to enhance the standards of corporate governance and to realize a sustainable and balanced development. The Company seeks to achieve board diversity with a number of aspects includes, but not limited to, gender, age, cultural and educational background, ethnicity, professional experience, skills, knowledge and length of service. All Board appointments shall be based on meritocracy, and candidates shall be considered against objective criteria, having due regard for the benefits of diversity of the Board. The Nomination Committee is responsible for reviewing this policy to ensure the effectiveness of this policy. During the year, the Nomination Committee has reviewed the Board diversity based on these aspects and considered that it has a balanced diversity.

As at the date of this report, 2 out of 9 Directors are female. The Board diversity matrix as at 31 December 2021 and as at the date of this report is set out below:

	As at 31 December 2021	As at the date of this report
Designation		
Executive Director	2	2
Non-executive Director	0	3
Independent Non-executive Director	4	4
Age Group		
40 or below	1	1
41 – 50	0	2
51 - 60	3	4
61 – 70	2	2
Gender		
Male	5	7
Female	1	2
Education Background*		
Doctorate degree	4	5
Master's degree	1	3
Bachelor's degree and others	1	1
Ethnicity		
Chinese	6	9
Year of service		
Below 5	1	4
5 – 10	1	1
Above 10	4	4

\* Including Economics, Engineering, Business and Administration, Finance, Law, Mathematics, Accounting and Aeronautics Engineering

For details of human capital diversity, please refer to the section headed "Human Capital Diversity and Remuneration Policies" under "Management Discussion and Analysis".

Corporate Government Report

#### **Remuneration Committee**

As at 31 December 2021, the Remuneration Committee comprised four Independent Non-executive Directors, being Dr. FU Tingmei (chairman), Dr. SONG Ming, Mr. TSANG Yiu Keung and Professor CHAN Ka Keung Ceajer. For the change of its composition during the year and up to the date of this report, please refer to the section headed under the "Corporate Information".

The Company adopted the model whereby the Remuneration Committee is responsible for determining, with delegated responsibility, the remuneration package of individual executive director and senior management according to its terms of reference. Under its terms of reference, the duties of the Remuneration Committee also include, but not limited to, making recommendation to the Board on the remuneration matters for non-executive directors, setting up of formal and transparent procedure for developing remuneration policy. The full terms of reference of the Remuneration Committee are available on the websites of both the Company and the Stock Exchange.

No director or any of his/her associates is allowed to determine his/her own remuneration. In determining the remuneration of executive director and senior management, the Remuneration Committee shall consider factors such as salaries paid by comparable companies, time commitment and their responsibilities, employment conditions, desirability of performance-based remuneration and the performance of the Company as well as the individual executive director or senior management.

The meeting attendance of each member of the Remuneration Committee is set out in the paragraph headed "Attendance Record at Board Meetings, Board Committee Meetings and General Meetings" of this report.

During the year, the Remuneration Committee assessed the performance of Executive Directors, reviewed and approved the proposal for the remuneration of Executive Directors and senior management.

The remuneration by band for the year of the senior management as at 31 December 2021 is set out below:

Remuneration bands	Number of individuals
HK\$9,000,000 or below	2
HK\$9,000,001 to HK\$12,000,000	2

The particulars regarding Directors' and chief executives' emoluments are set out in note 36 to the financial statements of this report.

#### **Audit Committee**

The Audit Committee comprises four Independent Non-executive Directors, being Mr. TSANG Yiu Keung (chairman), Dr. FU Tingmei, Dr. SONG Ming and Professor CHAN Ka Keung Ceajer, all of them are equipped with commercial and financial skills and experiences required for understanding of accounting information. The chairman of the Audit Committee has professional accounting qualification.

Under its terms of reference, the duties of the Audit Committee include, but not limited to, making recommendations on the appointment of external auditor and monitoring the independence and objectivity of external audit, overseeing the integrity of financial information and financial reporting system, supervising the internal control system and internal audit functions and ensuring such functions are adequately resourced. The full terms of reference of the Audit Committee are available on the websites of both the Company and the Stock Exchange.

The meeting attendance of each member of the Audit Committee is set out in the paragraph headed "Attendance Record at Board Meetings, Board Committee Meetings and General Meetings" of this report.

The major work performed by the Audit Committee during the year included:

- (a) reviewed the 2020 annual results (including annual financial statements, annual report and final results announcement) and 2021 interim results (including interim financial statements, interim report and interim results announcement) and recommended the same to the Board for approval;
- (b) reviewed reports submitted by external auditor on its statutory audit of the 2020 annual financial statements and its review of the 2021 interim financial statements, and made recommendations on the control matters in relation to accounting, internal audit and financial reporting functions;
- (c) reviewed the external auditor's statutory audit plan for 2021, reporting obligations and the terms of engagement;
- (d) reviewed the independence and objectivity of the external auditor, the scope and nature of audit and non-audit services and audit-related and non-audit fees;
- (e) reviewed the representation letters submitted by each of relevant departments on its effectiveness of internal control functions;
- (f) reviewed reports submitted by internal auditor on the efficiency of internal control system of the Group, including the audit findings and recommendations, and the implementation status of audit-related recommendations;
- (g) reviewed the adequacy on staffing and resources of the internal audit function and the internal audit plan for 2022;
- (h) reviewed the adequacy on staffing and resources, staff qualifications and experience, training programmes and budget of the accounting and financial reporting function; and
- (i) reviewed the continuing connected transactions undertaken by the Group and the letter on continuing connected transactions issued by the external auditor.

#### Corporate Government Report

#### Internal Control

The Board acknowledges its responsibility of overseeing the Group's systems on risk management and internal control and reviews their effectiveness through meetings of the Risk Committee and the Audit Committee at least twice a year and at least three times a year respectively. To facilitate the effective and efficient operations and to ensure compliance with relevant laws and regulations, the Group emphasizes the importance of a sound internal control system which is also indispensable for mitigating the Group's risk (including ESG risks) exposures. The Group's system of internal control is designed to provide a reasonable, but not absolute, assurance against material misstatement or loss and to manage and eliminate risks of failure in operational systems and fulfillment of the business objectives. The internal control system is reviewed on an ongoing basis by the Board in order to make it practical and effective in providing reasonable assurance in relation to protection of material assets and identification of business risks. The Group is committed to the identification, monitoring and management of risks associated with business activities and has implemented a practical and effective control system which includes a defined management structure with limits of authority, a sound risk management system and periodic review of the Group's performance by the Audit Committee and the Risk Committee.

#### Internal Audit

The Company has an independent internal audit team, which plays an important role in providing objective assurance to the Board that a sound internal control system is maintained and operated by management. The head of the internal audit team directly reports to the Audit Committee on audit matters. By adopting a risk-based approach to evaluate risk level on control environment, the internal audit team makes their audit schedules annually in consultation with, but independent of, the management, and the audit plan is submitted to the Audit Committee for approval. The head of the internal audit team shall periodically present audit reports and express opinion to the Audit Committee on the internal control of the audit units. The annual audit work plan covers major activities and processes of the Group's operating business. Moreover, special reviews shall be conducted on request of the Audit Committee or the management.

The Audit Committee has reviewed the adequacy of resources, qualifications and experience of staff of the internal audit functions, and their training programmes and budget, and considered that the staffing is adequate and the staffs are competent to carry out their roles and responsibilities, and the performance of the internal audit functions for the year under review was efficient.

#### External Auditor

Following the retirement of Ernst & Young as the auditor of the Company at the AGM held on 21 May 2020, KPMG, Certified Public Accountants, was appointed as the auditor of the Company by the Shareholders at that AGM.

During the year ended 31 December 2021, KPMG, Certified Public Accountants, was re-appointed as the external auditor of the Company. The remunerations paid/payable by the Group to the external auditors are set out as follows:

	Other external			
Services rendered	<b>KPMG</b> HK\$'000	<b>auditor</b> HK\$'000	<b>Total</b> HK\$'000	
Audit services	2,235	45	2,280	
Interim review services	1,010	-	1,010	
Compliance and other consultancy services	2,348	-	2,348	
	5,593	45	5,638	

#### **Risk Committee**

As at 31 December 2021, the Risk Committee comprised six Directors, including two Executive Directors, being Dr. YIM Fung and Ms. QI Haiying, and four Independent Non-executive Directors, being Professor CHAN Ka Keung Ceajer (chairman), Dr. FU Tingmei, Dr. SONG Ming and Mr. TSANG Yiu Keung. For the change of its composition during the year and up to the date of this report, please refer to the section headed under the "Corporate Information".

Under its terms of reference, the duties of the Risk Committee include, but not limited to, overseeing management in design, implementation and monitoring of risk management system and ensuring it has an effective system, advising the Board on the Group's overall risk appetite and principles, approving the Group's risk policies and risk tolerance, and reviewing major investigation findings on risk management matters as well as significant risk control failings or weaknesses where identified.

The meeting attendance of each member of the Risk Committee is set out in the paragraph headed "Attendance Record at Board meetings, Board Committee Meetings and General Meetings" of this report.

During the year, the Risk Committee has discussed with the management to ensure that the management has performed its duty to have effective risk management system, including the changes, since last review, the nature and extent of significant risks faced by the Group and its ability to respond to the changes.

#### Risk Management

The Board has overall responsibility of evaluating and determining the risk appetite and risk tolerance (including ESG risks) that the Group is willing to take in achieving its strategic objectives, maintaining a sound risk management system and reviewing its effectiveness on regular basis.

The Risk Committee has approved the amendments of the Group's Risk Framework by incorporating ESG risks and related management approach this year, it sets out the risk culture and governance, defining the risk appetite and risk limit, key risk types and overall risk management process. The Risk Framework serves as an outline of the Group's overall risk management system and process, which facilitates the Board to identify and assess the nature and extent of significant risks (including ESG risks), the Group's ability to respond to changes in its business and the external environment, as well as the scope and quality of management's ongoing risk (including ESG risks) monitoring and related internal control measures.

The Group's risk management framework is embodied by the three-tier system, the Risk Committee, which delegated by the Board, being the first-tier level, whereas the Risk Management Committee, consists of management members from frontline and internal control functions, being the second-tier level, along with the third-tier level under the Risk Management Committee, i.e. Risk Management Department, other risk control departments and working groups, which manage day-to-day specific risks. All significant risks (including ESG risks), material changes and the associated mitigating actions to enhance the accountability and quality of risk management process shall be reported to the Risk Committee through the chief risk officer of the Company or the ESG Committee through designated risk management staff (as the case may be). For details, please refer to the section headed "Risk Management Report" in this annual report.

#### Review of Risk Management and Internal Control Effectiveness

For the year ended 31 December 2021, the Board has conducted reviews of the effectiveness of the Group's risk (including ESG risks) management and internal control systems through two meetings of the Risk Committee, three meetings of the Audit Committee and two meetings of the ESG Committee (as the case may be), covering all material controls, including financial, operational and compliance controls, and is of the view that the Group's risk (including ESG risks) management and internal control systems are effective and adequate to safeguard the interests of Shareholders and the Company as a whole.

#### **ESG Committee**

As at 31 December 2021, the ESG Committee comprised six members, including one Independent Non-executive Director, being Dr. FU Tingmei (chairman), together with other management members and heads of relevant departments, namely Mr. NG Chi To Graham, Mr. WONG George Ka Kui, Ms. FENG Zheng Yao Helen, Ms. CHAN Man Lin Juenn and Ms. DAI Yu Hong Daisy. Ms. CHAN Man Lin Juenn ceased to be a member of the ESG Committee with effect from 5 March 2022. The ESG Committee is a functional committee established by the Board and assists the Board to oversee matters relating to sustainability development and ESG of the Group, covering governance, policies, objectives and strategy, performance and reporting, and reports to the Board regularly.

The meeting attendance of each member of the ESG Committee is set out in the paragraph headed "Attendance Record at Board Meetings, Board Committee Meetings and General Meetings" of this report.

The major work performed by the ESG Committee during the year included:

- (a) set overall ESG vision, objectives and strategy of the Group;
- (b) adopted new ESG Policy and approved the new ESG governance structure;
- (c) considered the ESG risks that identified, assessed and determined by the departments and reviewed the ESG-related risk management system;
- (d) reviewed the progress of implementing the carbon reduction plans for 2021 and approved the environmental targets and plans for ensuing year;
- (e) reviewed the progress of implementing the community investment plans for 2021 and approved the plans and budgets for ensuing year;
- (f) reviewed the sustainable finance strategies submitted by business units;
- (g) considered the stakeholders' feedback, and monitored the ESG-related trends and issues in understanding emerging ESG matters that affected or may affect the Group's operations and made recommendations on areas for improvement; and
- (h) scrutinised the ESG performance of the Group and reviewed the ESG report for 2020.

Please refer to the "2021 ESG Report" to be issued by the Company for further details.

#### Anti-Corruption and Whistleblowing

The Group attaches great importance to integrity and anti-corruption and is committed to the highest standard of business ethics, with zero tolerance for bribery and corruption activities. The Company's statement on the anti-bribery, anti-corruption as well as the audit of its ethical standards are available on the Company's website.

In December 2021 and March 2022, the Company has upgraded the Professional Integrity Policy and the Anti-bribery and Anti-corruption Manual (with detailed whistleblowing procedures) from the Compliance Manual as standalone policies, respectively. The Professional Integrity Policy clarifies the internal control mechanism on corruption and bribery, sets out specific requirements on integrity, strictly forbids employees to convey or seek illegitimate benefits to others, and it also clarifies that the Board is responsible for overseeing the effectiveness of the integrity management. The Anti-Bribery and Anti-Corruption Manual encourages employees and external parties (including clients and suppliers) to timely report the suspected misconduct or malpractice including bribery and corruption issues to the Company, and the Company has undertaken to do its best to keep the whistleblower's identity and related information confidential. In June 2021, the Company has also revised its Service Procurement Policy, which clearly defines the principles of openness, transparency, fairness and integrity in its procurement, and lists out control measures on supplier selection, quotation comparison and contract execution, etc., preventing corruption activities in the procurement process.

Meanwhile, the Company expects our business partners (including contractors, suppliers, service providers, consultants, representatives, etc.) to comply with the Anti-Bribery and Anti-Corruption Manual of the Company when performing work or services for the Group. If the service contract exceeds a certain amount, the business partners are required to sign the Anti-Bribery Undertaking.

# Anti-Money Laundering and Counter Financing of Terrorism

The Group pledges to actively prevent money laundering and terrorist financing and comply with applicable laws and regulations in respect of anti-money laundering and counter-terrorist financing in relevant jurisdictions during the course of business, such as the Anti-Money Laundering and Counter-Terrorist Financing Ordinance (Cap. 615 of the Laws of Hong Kong), and continuously to perform various anti-money laundering obligations.

The Group has established the Anti-Money Laundering and Counter Financing of Terrorism Manual and the Customer Due Diligence Manual, which expressly define money laundering actions, the roles and responsibilities of the three lines of defense, and requirements on various anti-money laundering efforts, including institutional risk assessment, client risk assessment, client due diligence, continuous monitoring (e.g. transaction monitoring, regular review, etc.), suspicious transaction reporting, employee training and record keeping, etc.

The Legal and Compliance Department is responsible for monitoring the execution and implementation of various anti-money laundering efforts by each department and reporting to the management in a timely manner. Based on the latest laws and regulations, regulatory requirements and practical situation of the Company, it also amends and refines relevant rules and further improves the risk management policies in respect of anti-money laundering of the Company. In addition, the Group also applies advanced monitoring system to the identification of suspicious transactions to effectively avoid the risk of the Group being used for money laundering and terrorist financing.

Corporate Government Report

#### Handling and Dissemination of Inside Information

For the purpose of handling and disseminating inside information in accordance with the Listing Rules and the Securities and Futures Ordinance (Cap. 571 of the Laws of Hong Kong) (the "SFO"), the Group has a policy on disclosure of inside information with various procedures and measures, including arousing the awareness to preserve confidentiality of inside information within the Group, sending blackout period and securities dealing restriction notifications to the directors and relevant employees, and disseminating information to specific persons on a need-to-know basis. In all cases, great care must be taken to ensure that no inside information will be disclosed to selected outsiders.

## **Directors' Securities Transactions**

The Company has adopted the Model Code for Securities Transactions by Directors of Listed Issuers (the "Model Code") sets out in Appendix 10 of the Listing Rules as its code of conduct regarding securities transactions by the directors. On specific enquiry made by the Company, all Directors confirmed that they have complied with the required standards as set out in the Model Code throughout the year of 2021.

# **Directors' Responsibilities on Financial Statements**

The Directors acknowledge their responsibilities of supervising the preparation of financial statements of each financial period which shall consistently adopt suitable accounting policies and to comply with the accounting standards issued by the Hong Kong Institute of Certified Public Accountants and to reflect the financial position, the results and cash flow of the Company during the year in a true and fair manner.

# **Company Secretary**

The Company Secretary, Ms. FENG Zheng Yao Helen was appointed by the Board. She is an employee of the Company and responsible for facilitating the Board's processes and communications among Board members, Shareholders and management. She has confirmed her compliance with the requirements of at least 15 hours of relevant professional training under Rule 3.29 of the Listing Rules during the year of 2021.

# **Dividend Policy**

The Company endeavors to reward Shareholders with stable dividend income while retaining adequate reserves for its future development. The Company aims to distribute to Shareholders with regular dividends semi-annually with a certain percentage of Attributable Profit and may also distribute special dividends from special income. The Board considers that it would be appropriate to target a payout ratio between 30% and 50%, and subject to the economic conditions as well as the Company's position. From 2018 to 2021, the annual dividend payments amounted to 51% to 57% of Attributable Profit. The Dividend Policy summary and the dividend statistics are available on the website of the Company.

# **Constitutional Documents**

The Company adopted a new Articles of Association by a special resolution passed at the extraordinary general meeting held on 30 August 2021 in order to clarify the powers of the Shareholders and the Board and enhance its corporate governance, as well as to tidy up typographical errors and update the Articles of Association to reflect the amendments to the Listing Rules since last update. The latest Articles of Association are available on the websites of the Company and the Stock Exchange.

# **Communications with Shareholders**

The Board recognizes the importance of effective communication with Shareholders and other stakeholders and maintains an ongoing dialogue to ensure Shareholders and other stakeholders are provided with equal and timely access to balanced and understandable information about the Company, in which they are able to exercise their rights in an informed manner and engage actively with the Company.

#### **Shareholders Communication Policy**

The Shareholders Communication Policy has been reviewed and updated during the year, which sets out the channels for Shareholders and potential investors to communicate their views on various matters affecting the Group. This policy is available on the website of the Company.

#### **Communication Channel**

The Company aims to enhance Shareholders' and other stakeholders' understanding of the Company's financial performance, strategic plan, ESG related initiatives and growth prospects. The investor relations ("IR") team of the Company, under the supervision of the Company Secretary, is designated to receive and respond to the inquiries from and arrange meetings with investors and media community. The IR team can be reached by ir@gtjas.com.hk. Stakeholders may at any time send their enquiries to the Board in writing through the Company Secretary (contact information as shown below). Besides, the Company has also provided the following communication channels to Shareholders and other stakeholders:

- Corporate website (www.gtjai.com). Important information such as annual and interim reports, announcements, press releases, business development and operations as well as ESG performance and other information are available for public's access.
- Investor calls and meetings. The Company holds two analysts briefing conferences a year after its results announcement. The video records of the conferences are uploaded on the website of the Company on the same day. The video records of the last three years' results announcement conferences are available for public's access.
- General Meetings. The Company's general meetings have always been the most traditional platform for face-to-face communication between the Board and Shareholders, where separate resolutions are proposed on each motion at the general meetings.
- Social media platforms. Such as WeChat, LinkedIn, Facebook as well as YouTube are set up so as to solicit and receive feedback from public, particularly during the COVID-19 pandemic.

Further information about the Company's stakeholder engagement activities during the year is set out in the 2021 ESG Report.

#### **Communications During COVID-19**

The Company values safety and wellbeing of Shareholders and other stakeholders. In 2021, the Company has taken various measures, such as imposing social distancing restrictions, for face-to-face communications. In light of the uncertain development of the COVID-19 situation, Shareholders were encouraged to appoint the chairman of the general meetings as their proxy to vote on the resolutions, instead of attending the general meetings in person, and most investor meetings were conducted through online platform. In accordance with prevailing guidelines published by the Hong Kong Government and/or regulatory authorities, the Company will implement additional preventive measures to ensure the safety of the Shareholders and other stakeholders for the communications and engagements.

# Shareholders' Rights

Subject to the applicable laws and regulations, including but not limited to, the Companies Ordinance (Chapter 622 of the Laws of Hong Kong) (the "CO"), the Listing Rules and the Articles of Association as amended from time to time, Shareholder(s) may call general meeting, put forward proposals at AGM and direct enquiries to the Board in accordance with the following procedures:

#### **Convening an Extraordinary General Meeting by Shareholders**

Shareholder(s) holding at the date of the deposit of the requisition not less than one-twentieth of the paid up capital of the Company may request the directors to convene an extraordinary general meeting pursuant to Section 566 to 568 of the CO.

In accordance with sections 566 of the CO, the directors are required to call a general meeting if the Company has received requests to do so from Shareholder(s) representing at least 5% of the total voting rights of all the Shareholders having a right to vote at general meeting. Such requests must state the general nature of the business to be dealt with at the meeting; and may include the text of a resolution that may properly be moved and is intended to be moved at the meeting. Such requests may be sent to the Company and attention to the Board or the Company Secretary in hard copy form (by depositing at the registered office of the Company at 27/F., Low Block, Grand Millennium Plaza, 181 Queen's Road Central, Hong Kong) or in electronic form (by fax: 2509-0030); and must be authenticated by the person or persons making it. In accordance with Section 567 of the CO, the directors must call a meeting within 21 days after the date on which they become subject to the requirement under Section 566 of the CO and such meeting must be held on a date not more than 28 days after the date of the notice convening the meeting.

#### **Putting Forward Proposals at AGM**

To put forward a resolution at AGM, Shareholder(s) is/are requested to follow the requirements and procedures set out in Section 615 and 616 of the CO.

Section 615 of the CO provides that the Company must give notice of a resolution if it has received requested to do so from (a) the Shareholder(s) representing at least 2.5% of the total voting rights of all the Shareholders who have a right to vote on the resolution at the AGM to which the requests relate; or (b) at least 50 Shareholders who have the rights to vote on the resolution at the AGM to which the requests relate.

Such requests (a) may be sent to the Company and attention to the Board or the Company Secretary in hard copy form (by depositing at the registered office of the Company at 27/F., Low Block, Grand Millennium Plaza, 181 Queen's Road Central, Hong Kong) or in electronic form (by fax: 2509-0030); (b) must identify the resolution of which notice is to be given; (c) must be authenticated by the person or persons making it; and (d) must be received by the Company not later than (i) 6 weeks before the AGM to which the requests relate; or (ii) if later, the time at which notice is given of that meeting. Section 616 of the CO provides that the Company that is required under Section 615 of the CO to give notice of a resolution must send a copy of it at the Company's own expense to each Shareholder entitled to receive notice of the AGM (a) in the same manner as the notice of the meeting; and (b) at the same time as, or as soon as reasonably practicable after, it gives notice of the meeting.

The procedures for Shareholders to propose a person for election as a director can be found on the website of the Company at www.gtjai.com.

#### **Procedures for Directing Enquiries to the Board**

#### Enquiries to the Board

The Board is grateful to Shareholders and other stakeholders for their continued support and welcomes their views as well as any questions they may have about the management and governance of the Company. Shareholders and stakeholders may at any time send their enquiries and concerns to the Board in writing through the Company Secretary at the contact details below:

Registered office: 27/F., Low Block, Grand Millennium Plaza, 181 Queen's Road Central, Hong Kong Email: comsec@gtjas.com.hk Tel: (852) 2509-9118 Fax: (852) 2509-0030

#### Share Registration Related Matters

For share registration related matters, such as share transfer and registration, change of name or address, loss of share certificates or dividend warrants, Shareholders can contact the share registrar of the Company, at the contact details below:

Name: Computershare Hong Kong Investor Services Limited Address: Shops 1712–1716, 17th Floor, Hopewell Centre, No. 183 Queen's Road East, Wanchai, Hong Kong Website: https://www.computershare.com/hk/zh/contact-us Tel: (852) 2862-8555 Fax: (852) 2865-0990

# **Biographies of the Directors and Senior Management**

# **Executive Directors**

**Dr. YIM Fung**, *JP*, aged 59, the Chairman since August 2012 and an Executive Director since March 2010. Dr. YIM is concurrently a member of the Risk Committee and the Nomination Committee of the Company. Dr. YIM is a director of various subsidiaries of the Company, including Guotai Junan Securities (Vietnam) Corp. (formerly known as Vietnam Investment Securities Company) (stock code: IVS. HN), which is listed on the Hanoi Stock Exchange in Vietnam. In addition, he is also a director and the general manager of Guotai Junan Financial Holdings Limited, the controlling shareholder of the Company, and a director of its subsidiary. He acted as the vice-chairman of the Company and the Chief Executive Officer during the period from March 2010 to August 2012 and during the period from March 2010 to 13 December 2021, respectively. Dr. YIM joined the Group in 1993. He has over 30 years of experience in the securities industry. Dr. YIM is a Senior Economist and holds a doctorate degree in Economics from the Graduate School of the Chinese Academy of Social Sciences and a bachelor's degree in Environmental Engineering from the Tsinghua University. Dr. YIM was an independent non-executive director of Shenzhen International Holdings Limited (stock code: 152.HK) during the period from 2017 to 15 May 2020 and Beijing Urban Construction Design & Development Group Co., Limited (stock code: 1599.HK) during the period from 2013 to 30 December 2019.

At present, he is a member of the 13th National Committee of the Chinese People's Political Consultative Conference, a director and vice chairman of the Hong Kong Chinese Enterprises Association, the honorary life president of Chinese Securities Association of Hong Kong Company Limited, a director and standing committee member of the Chinese General Chamber of Commerce and the life president of the Tsinghua Alumni Association of Hong Kong.

**Ms. QI Haiying**, aged 40, an Executive Director since March 2015 and the Chief Executive Officer since 14 December 2021 and is responsible for the overall business management of the Group. Ms. QI is concurrently a director of various subsidiaries of the Company. Ms. QI was the Deputy Chief Executive Officer of the Company since March 2015 until 13 December 2021. Prior joining to the Group, Ms. QI worked for Shenzhen Supervision Bureau of the China Securities Regulatory Commission and was responsible for regulatory supervision of securities companies and listed companies between 2004 and 2012. In 2012, Ms. QI joined Guotai Junan Securities Co., Ltd. (stock code: 2611.HK; 601211.SH), the parent company, and held the positions as deputy general manager in compliance department and strategic management department respectively. Ms. QI holds a master's degree in Financial Economics from the London School of Economics and Political Science (LSE) and a bachelor's degree in International Economics and Trade from the University of International Business and Economics (UIBE) in China.

At present, Ms. QI is a member of All-China Youth Federation, a member of All-China Financial Youth Federation, a deputy director of International Cooperation Committee of Securities Association of China, a director and vice president of Chinese Securities Association of Hong Kong Company Limited, a director and vice president of Chinese Asset Management Association of Hong Kong Limited and the vice president of Youth Committee of the Hong Kong Chinese Enterprises Association.

#### **Non-executive Directors**

**Mr. YU Jian**, aged 58, a Non-executive Director since 16 February 2022. Mr. YU is also a member of the Nomination Committee of the Company. Mr. YU joined Guotai Junan Securities Co., Ltd. (stock code: 2611.HK; 601211.SH), the parent company, in 1993, and is currently an executive director, the secretary to the board and the head of the office of the board of Guotai Junan Securities Co., Ltd. and a director of Guotai Junan Financial Holdings Limited, the controlling shareholder of the Company. Mr. YU has over 28 years of experience in the securities industry. Prior to his current role, Mr. YU was a project head of the science department of the research institution under the Ministry of Aerospace for seven years. Mr. YU obtained a master's degree in Business Administration jointly granted by the Shanghai National Accounting Institute and the Arizona State University and a bachelor's degree in Engineering from the Beijing Institute of Aeronautics (currently known as Beihang University).

**Dr. HU Xupeng**, aged 46, a Non-executive Director since 16 February 2022. Dr. HU is also a member of the Risk Committee of the Company. Dr. HU Xupeng joined the group of Guotai Junan Securities Co., Ltd. (stock code: 2611.HK; 601211.SH), the parent company, in 2013, and is currently the general manager of the risk management department of Guotai Junan Securities Co., Ltd and a director of Guotai Junan Financial Holdings Limited, the controlling shareholder of the Company. Prior to his current role, Dr. HU was a prosecution officer of the Criminal Prosecution Division and the Arrest Division of the People's Procuratorate of Bengbu City in Anhui Province, a legal specialist of the security department of Shanghai Pudong Development Bank headquarter, and held several management positions in Zhonghai Trust Co., Ltd.. Dr. HU has over 19 years of experience in the financial industry. Dr. HU obtained a doctorate degree in Law and a master's degree in Law from the East China University of Political Science and Law.

**Ms. YU Xuping**, aged 41, a Non-executive Director since 16 February 2022. Ms. YU is also a member of the Remuneration Committee of the Company. Ms. YU joined Guotai Junan Securities Co., Ltd. (stock code: 2611.HK; 601211.SH), the parent company, in 2007, and held various positions in different departments, including the audit department, retail customer department, integrated management team for committee of economic affairs and treasury department. Ms. YU is currently the deputy general manager (execution) of asset and liability department of Guotai Junan Securities Co., Ltd.. Prior to her current role, Ms. YU worked for Shanghai Mingpin Shangsha Co., Ltd. (上海 名品商廈有限公司). Ms. YU has over 14 years of experience in the securities industry. Ms. YU obtained a master's degree in Business Administration from the Shanghai University of Finance and Economics. She is a member of the Chinese Institute of Certified Public Accountants and holds the Certificate of Certified Internal Auditor.

Biographies of the Directors and Senior Management

#### **Independent Non-executive Directors**

**Dr. FU Tingmei**, aged 55, an Independent Non-executive Director since June 2010. Dr. FU is currently the chairman of the Remuneration Committee and the ESG Committee as well as a member of the Audit Committee and the Risk Committee of the Company. Dr. FU has extensive experiences in investment, finance, law and business management. Between 1992 and 2003, he conducted many corporate finance transactions in several investment banking firms based in Hong Kong, including serving as a director of Peregrine Capital Limited, and a deputy managing director and subsequently a managing director of BNP Paribas Peregrine Capital Limited. Dr. FU is currently engaged in private investment business. Presently, he is also an independent non-executive director of Postal Savings Bank of China Co., Ltd (stock code: 1658.HK), China Resources Pharmaceutical Group Limited (stock code: 3320.HK) and COFCO Joycome Foods Limited (formerly known as COFCO Meat Holdings Limited) (stock code: 1610.HK). He was an independent non-executive director of CPMC Holdings Limited (stock code: 906.HK) during the period from 2008 to 2 July 2019 and was an independent non-executive director of Beijing Enterprises Holdings Limited (stock code: 392. HK). Dr. FU graduated from the University of London with a doctorate degree and a master's degree in Law in 1993 and 1989, respectively.

**Dr. SONG Ming**, aged 60, an Independent Non-executive Director since June 2010. Dr. SONG is also the chairman of the Nomination Committee and a member of the Audit Committee, the Remuneration Committee and the Risk Committee of the Company. Dr. SONG has over 27 years of experience in research of banking regulations and management, financial market and macroeconomics. Dr. SONG is currently the dean of the School of Economics and Management at the Wuhan University. He is also an independent non-executive director of The United Laboratories International Holdings Limited (stock code: 3933.HK), Great Wall Pan Asia Holdings Limited (formerly known as Armada Holdings Limited) (stock code: 583.HK), and an independent director of Tande Co., Ltd. (stock code: 600665.SH). In addition, he was an independent non-executive director of Wuzhou International Holdings Limited (previous stock code: 1369.HK) during the period from 2013 to 20 December 2020, the listing of its shares on the Stock Exchange was cancelled on 8 December 2020. Dr. SONG holds a doctorate degree in Economics from the Ohio State University, a master's degree of Science in Mathematics from the Huazhong University of Science and Technology and a bachelor's degree of Science in Mathematics from the Zhejiang University.

**Mr. TSANG Yiu Keung**, aged 68, an Independent Non-executive Director since 2010. Mr. TSANG is also the chairman of the Audit Committee and a member of the Remuneration Committee, the Nomination Committee and the Risk Committee of the Company. Mr. TSANG joined KPMG in 1975 and retired as a senior banking partner in 2003. At present, Mr. TSANG is an independent non-executive director of L. K. Technology Holdings Limited (stock code: 558.HK). Mr. TSANG was an independent non-executive director of China CITIC Bank International Limited, a licensed bank in Hong Kong, and CITIC International Financial Holdings Limited, from 2004 to 2017. Mr. TSANG holds a higher diploma in Accountancy from the Hong Kong Polytechnic University. He is also a fellow member of the Hong Kong Institute of Certified Public Accountants, the Association of Chartered Certified Accountants and the Chartered Governance Institute/Institute of Chartered Secretaries and Administrators.

Professor CHAN Ka Keung Ceajer, GBS, SBS, JP, aged 65, an Independent Non-executive Director since August 2018. Professor CHAN is concurrently the chairman of the Risk Committee and a member of the Audit Committee, the Remuneration Committee and the Nomination Committee of the Company. At present, he is also an adjunct professor of the Business School of the Hong Kong University of Science and Technology ("HKUST"). He was appointed as the secretary for Financial Services and the Treasury of the Government of the Hong Kong Special Administrative Region from 2007 to 2017. Prior to that, he was the dean of the HKUST Business School. Before joining the HKUST in 1993, Professor CHAN taught for nine years at the Ohio State University in the United States. Professor CHAN was a non-executive director of MTR Corporation Limited (stock code: 66.HK) and The Hong Kong Mortgage Corporation Limited. He is currently an independent non-executive director of Langham Hospitality Investments and Langham Hospitality Investments Limited (stock code: 1270.HK), China Overseas Land & Investment Ltd. (stock code: 688.HK), NWS Holdings Limited (stock code: 659.HK) and Hong Kong Aerospace Technology Group Limited (stock code: 1725.HK). He is also a chairman of WeLab Bank Limited (formerly known as WeLab Digital Limited), a senior advisor of WeLab Holdings Limited, an independent non-executive director of CMB International Capital Corporation Limited and Greater Bay Area Homeland Investments Limited, a non-executive director of Trivium Holdings Limited, a director and member of One Country Two Systems Research Institute and a member of the Competition Commission of Hong Kong. Professor CHAN holds a bachelor's degree in Economics from the Wesleyan University and followed by M.B.A. and Ph.D. in Finance from the University of Chicago. He specialized in assets pricing, evaluation of trading strategies and market efficiency and has published numerous articles on these topics.

#### Senior Management

**Mr. LAI Changhua**, aged 55, the Chief Risk Officer of the Group since December 2017 and responsible for overall risk management of the Group. He joined the Group in October 2015. Before that, Mr. LAI held a management role in the risk management departments of several international investment banks, with over 20 years of experience in financial markets and risk management. Mr. LAI holds a master's degree in Economics from the Nankai University, a master's degree in Business Administration from the Western Sydney University and a bachelor's degree in Engineering from the Sichuan University. He is also a certified FRM (Financial Risk Manager) and PRM (Professional Risk Manager).

**Mr. AO Qishun**, aged 35, the Chief Financial Officer of the Group since 14 December 2021. He joined Guotai Junan Securities Co., Ltd. (stock code: 2611.HK; 601211.SH), the parent of the Company, in 2011 and was the head of information disclosure and investor relations in the planning and finance department and acted as the head of finance of Guotai Junan Financial Holdings Limited, the controlling shareholder of the Company. Prior to these roles, he worked for Pricewaterhouse Coopers in Shanghai and Ping An Asset Management Co., Ltd., respectively. Mr. AO has over 13 years of experience in audit and finance areas. Mr. AO obtained a master's degree in Business Administration from the East China Normal University and a bachelor's degree in Investment Economics from the Shanghai University of Finance and Economics. In addition, he is a member of the Chinese Institute of Professional Risk Manager and holds the qualifications as a Certified Professional Risk Manager (CPRM) and an International Project Management Professional (IPMP).

# **Report of the Directors**

The Directors have the pleasure in presenting to Shareholders this annual report together with the audited consolidated financial statements of the Group for the year ended 31 December 2021.

# **Principal Activities and Business Review**

The Company is an investment holding company and its subsidiaries are principally engaged in wealth management, brokerage, corporate finance, asset management, loans and financing, financial products and market making and investments. There were no significant changes in the nature of the Group's principal activities during the year.

Further discussion and analysis of the business review as required by Schedule 5 of the CO, including a description of the principal risks and uncertainties facing the Group, important events affecting the Group that have occurred since the end of this financial year and an indication of likely future development in the Group's business are set out in the sections of "Chairman's Statement", "Management Discussion and Analysis", "Risk Management Report" and "Notes to the Financial Statements" in this annual report.

#### **Results and Dividends**

The results of the Group for the year ended 31 December 2021 are set out in the consolidated statement of profit or loss and other comprehensive income on page 149 of this annual report.

The Board recommended the payment of a final dividend of HK\$0.010 per Share for the year ended 31 December 2021 (2020: a final dividend of HK\$0.051 per Share), subject to the approval by Shareholders at the forthcoming AGM, and will be payable on Friday, 24 June 2022 to Shareholders whose names appear on the register of members of the Company on Tuesday, 7 June 2022. Together with an interim dividend of HK\$0.050 per Share which was paid on 23 September 2021, the total dividends for the year ended 31 December 2021 will amount to HK\$0.060 per Share (2020: HK\$0.085 per Share). Details of the dividend amount are set out in note 10 to the financial statements of this annual report.

# **Segment Information**

Detailed segment information of the Group's revenue and segment results is showed in note 4 to the financial statements of this annual report.

#### **Summary of Financial Information**

A summary of the published results, assets, liabilities and non-controlling interests of the Group for the last five financial years, as extract from the audited financial statements as appropriate, is set out on page 304 of this annual report. This summary is not part of the audited financial statements.

#### **Distributable Reserves**

As at 31 December 2021, the Company's reserves available for distribution, calculated in accordance with the provisions of Sections 291, 297 and 299 of the CO, amounted to HK\$5,393,974,000. Details of movements in the reserves of the Group during the year are set out in the consolidated statement of changes in equity on pages 153 to 154.

# Donations

During the year, charitable donations made by the Group amounted to approximately HK\$250,000.

## Particulars of Subsidiaries

On 27 August 2021, the Company simplified the corporate structure of the Group in order to improve operational efficiency and reduce administrative costs by acquiring all the shares in each of its eight subsidiaries incorporated in Hong Kong and its two subsidiaries incorporated in Singapore previously held by Guotai Junan (Hong Kong) Limited and Guotai Junan International (Singapore) Pte. Limited (formerly known as Guotai Junan International (Singapore) Holdings Pte. Limited), being wholly-owned subsidiaries of the Company, respectively. Particulars of the Company's subsidiaries are set out in note 1 to the financial statements of this annual report.

#### Shares/Debentures Issued

Details of movements in share capital of the Company and the number of Shares in issue during the year are set out in note 30 to the financial statements of this annual report.

During the year, a total of 1,766,063 Shares were allotted and issued by the Company in respect of share options exercised under the Share Option Scheme. Details are set out in this report under the section headed "Share Option Scheme".

Details of issued debentures of the Company during the year are set out in note 27 to the financial statements and the section headed "Financial Position Analysis" under "Management Discussion and Analysis" of this annual report.

# Purchase, Sale or Redemption of the Company's Listed Securities

Neither the Company nor any of its subsidiaries had purchased, sold or redeemed any of the Company's listed securities during the year ended 31 December 2021 other than acted as an agent for the trustee of the Share Award Scheme.

#### **Major Customers and Suppliers**

During the year, both the aggregate sales attributable to the Group's five largest customers and the aggregate purchases attributable to the Group's five largest suppliers were less than 30% of the Group's total sales and purchases respectively.

# Directors

The list of the Directors during 2021 and up to the date of this report is set out under the section of "Corporate Information" on page 136 of this annual report.

In accordance with Article 99(A) of the Articles of Association, Dr. YIM Fung, Dr. FU Tingmei and Dr. SONG Ming will retire by rotation at the forthcoming AGM and except for Dr. SONG, both the other two retiring Directors, being eligible, have offered themselves for re-election.

As announced by the Company on 28 March 2022 that Dr. SONG Ming will retire and will not seek for re-election at the AGM as he would like to focus on and devote more time to his other business and personal commitments. Dr. SONG will also cease to be the chairman of the Nomination Committee and a member of the Audit Committee, the Remuneration Committee and the Risk Committee of the Company upon his retirement becomes effective from the conclusion of the AGM.

Mr. YU Jian, Dr. HU Xupeng and Ms. YU Xuping have been appointed as Non-executive Directors by Shareholders on 16 February 2022 pursuant to Article 66A(f) of the Articles of Association as addition to the Board, and therefore, they will not be required to retire at the forthcoming AGM.

Report of the Directors

# **Biographies of the Directors and Senior Management**

Biographical details of the Directors and senior management of the Company are set out on pages 120 to 123 of this annual report.

# Emoluments of Directors and Chief Executives and the Five Highest Paid Employees

Details of the Directors' and chief executives' emoluments and the five highest paid employees of the Group are set out in notes 36 and 39 to the financial statements of this report respectively.

# **Directors of Subsidiaries**

The names of directors who have served on the boards of the subsidiaries of the Company for the year ended 31 December 2021 and up to the date of this annual report are set out below:

(in alphabetical order)

CHAN Lap Tak Jeffrey*	LO Kwong Shun Wilson*	WEI Xi
CHIU Simon Siu Hung	NG Chi To Graham	WONG Anthony
DAI Bo	NG Pui Nee	WONG Chung Mun
DUANMU Zhenyu*	NGUYÊN Thanh Ký	WONG George Ka Kui
HUANG Bo	NGUYĒN Thanh Tú**	WONG Tung Ching
LAI Changhua**	ONG Wei Hiam	YANG Yanhua*
LAI Kai Hung*	OUYANG Shu	YEUNG Tze Fung
LEE Ming Chuan Eric*	QI Haiying	YIM Fung
LEI Qiang	SIN Hau Yi	ZHANG Gaobo*
LI Guangjie	TAY Shu Wei Yvonne	ZHANG Jinhui
LI Xining	WANG Junhong	

\* no longer the director(s) of the subsidiaries of the Company as at 31 December 2021.

\*\* no longer the director(s) of the subsidiaries of the Company as at the date of this annual report.

# **Change of Information of Directors**

Professor CHAN Ka Keung Ceajer has been appointed as an independent non-executive director of NWS Holdings Limited (659.HK) and Hong Kong Aerospace Technology Group Limited (1725.HK) on 1 January 2022 and 3 January 2022, respectively.

Save as disclosed above, there is no other information required to be disclosed pursuant to Rule 13.51B(1) of the Listing Rules since last published report.

# **Directors' Service Contracts**

None of the Directors has a service contract with the Company which is not determinable by the Company within one year without payment of compensation, other than statutory compensation.

# Directors' Material Interests in Transaction, Arrangement and Contract

None of the Directors or his/her connected entity had a material interest, whether directly or indirectly, in any transactions, arrangements, or contracts of significance in relation to the business of the Group where were entered into by the Group and subsisting during, or at the end of, the year.

# **Directors' Interest in Competing Businesses**

None of the Directors and their associates had any interest in an entity whose business competes or is likely compete, either directly or indirectly, with the Group's business during the year.

## **Management Contracts**

No contracts concerning the management and administration of the whole or any substantial part of business of the Company or its subsidiaries were entered into or existed during the year.

# Directors' and Chief Executives' Interests in Shares and Underlying Shares of the Company or Any Associated Corporation

As at 31 December 2021, the interests and short positions of the Directors and chief executives of the Company in the Shares, underlying shares and debentures of the Company or any of its associated corporations (within the meaning of Part XV of the SFO) which have been notified to the Company and the Stock Exchange pursuant to Divisions 7 and 8 of Part XV of the SFO, or which were recorded in the register required to be kept pursuant to Section 352 of the SFO or as otherwise notified to the Company and the Stock Exchange pursuant to Section 352 of the SFO.

Name of Directors	Capacity	Number of Shares	Number of underlying shares in relation to share options	Total	Percentage of Shares in issue <sup>(1)</sup>
YIM Fung	Personal interest	68,546,955	2,300,000	70,846,955	0.74%
QI Haiying	Personal interest	6,012,000	2,300,000	8,312,000	0.09%
FU Tingmei	Personal interest	1,512,096	_	1,512,096	0.02%
SONG Ming	Personal interest	1,512,096	—	1,512,096	0.02%
TSANG Yiu Keung	Personal interest	1,512,096	_	1,512,096	0.02%

#### Long position in Shares and underlying shares of the Company

Note:

(1) The percentage was calculated based on 9,618,994,707 Shares in issue on 31 December 2021.

Save as disclosed above, as at 31 December 2021, none of the Directors or chief executives of the Company had any interests or short positions in Shares, underlying shares or debentures of the Company or any of its associated corporations which would have to be notified to the Company and the Stock Exchange pursuant to Divisions 7 and 8 of Part XV of the SFO or which were required, pursuant to Section 352 of the SFO, to be recorded in the register referred to therein or which were required, pursuant to the Model Code, to be notified to the Company and the Stock Exchange.

Report of the Directors

## Shared-based Compensation Scheme

The Company adopted two equity-settled share-based compensation schemes including the Share Option Scheme and the Share Award Scheme. Details of which are set out in the paragraphs below.

#### **Share Option Scheme**

The Company adopted the Share Option Scheme on 19 June 2010. The Share Option Scheme was valid for a period of 10 years from the date of adoption and has expired on 19 June 2020. No further share options shall be granted after it expired, but all granted and outstanding share options remain exercisable for a period of 10 years after the respective dates of grant, the provisions of the Share Option Scheme thereof remain in full force and effect.

The purpose of the Share Option Scheme was to provide the people working for the interests of the Group with an opportunity to obtain equity interest in the Company, thus linking their interests of the Group and thereby providing them with an incentive to work better for the interests of the Group.

The participants of the Share Option Scheme were the directors (whether executive or non-executive and whether independent or not) and employees of the Group who, in the absolute opinion of the Board, had contributed to the Company or the Group.

The maximum number of Shares issued and to be issued upon exercise of share options granted and to be granted (including both exercised, cancelled and outstanding options) pursuant to the Share Option Scheme and any other share option schemes to: (A) each participant in the 12-month period up to and including the date of grant, shall not exceed 1% of the total number of Shares in issue; and (B) a participant of a substantial shareholder or an independent non-executive director, or any of their respective associates in the 12-month period up to and including the date of grant (i) representing in aggregate shall not exceed 0.1% of the total number of Shares in issue; and (ii) having an aggregate value, based on the closing price of the Shares as stated in the Stock Exchange's daily quotations sheet on the date of each grant, shall not in excess of HK\$5,000,000. Any further grant of share options in excess of the above limits is subject to Shareholders' approval in general meeting.

The exercise period of share option granted under the Share Option Scheme was determined by the Board at its absolute discretion, and shall expire no later than the 10th anniversary of date on which the share option was granted.

There was neither any minimum period for which a share option must be held, nor any performance target which required to be achieved before the share option could be exercised unless otherwise determined by the Board and specified at the time of the offer.

The consideration of HK\$1 for the acceptance of the grant shall be remitted in favour of the Company within 28 days from the date of offer or other period as may be determined by the Board.

The exercise price of share options was determined by the Board in its absolute discretion, and shall be at least the higher of (i) the closing price of the Shares as stated in the daily quotations sheet issued by the Stock Exchange on the date of offer; and (ii) the average closing price of the Shares as stated in the daily quotations sheets issued by the Stock Exchange for the five consecutive days on which Shares are traded on the Stock Exchange immediately preceding the date of offer.

The total number of Shares that may be issued upon exercise of all share options granted and to be granted must not in aggregate exceed 10% of the Shares in issue on the date of adoption of the Share Option Scheme (i.e. 164,000,000 Shares). As at the date of this annual report, a total number of Shares available for issue in respect of the share options which had been granted and were outstanding under the Share Option Scheme were 48,362,131, representing approximately 0.50% of the Shares in issue.

Movements of the share options under the Share Option Scheme for the year ended 31 December 2021 are set out as follows, details of which are set out in note 31 of the financial statements of this report:

			Nu	mber of share o	options					
	At	Granted	Exercised	Cancelled	Lapsed	Reclassified	At	Exercise		
Name of participants	1 January 2021	during the year <sup>(3)</sup>	31 December 2021	price	Date of grant	<sup>(2)</sup> Exercise period <sup>(2)</sup>				
	LULI	the year	LVLI	Πψ	Date of grant					
Directors	000 000						000.000	0.440	10/07/0017	10/07/0010 10/07/0007
YIM Fung	800,000	_	-	_	_	_	800,000	2.440	13/07/2017	13/07/2018-12/07/2027
	500,000	_	-	-	-	-	500,000	1.720	04/07/2018	04/07/2019-03/07/2028
	1,000,000	-	-	-	-	-	1,000,000	1.450	11/09/2019	11/09/2020-10/09/2029
WONG Tung Ching <sup>(3)</sup>	800,000	-	-	-	-	(800,000)	-	2.440	13/07/2017	13/07/2018-12/07/2027
	500,000	-	-	-	-	(500,000)	-	1.720	04/07/2018	04/07/2019-03/07/2028
	1,000,000	-	-	-	-	(1,000,000)	-	1.450	11/09/2019	11/09/2020-10/09/2029
QI Haiying	800,000	-	-	-	-	-	800,000	2.440	13/07/2017	13/07/2018-12/07/2027
	500,000	-	-	-	-	-	500,000	1.720	04/07/2018	04/07/2019-03/07/2028
	1,000,000	-	-	-	-	-	1,000,000	1.450	11/09/2019	11/09/2020-10/09/2029
LI Guangjie <sup>(3)</sup>	800,000	-	-	-	-	(800,000)	-	2.440	13/07/2017	13/07/2018-12/07/2027
	500,000	-	-	-	-	(500,000)	-	1.720	04/07/2018	04/07/2019-03/07/2028
	1,000,000	_	-	_	_	(1,000,000)	_	1.450	11/09/2019	11/09/2020-10/09/2029
Sub-total	9,200,000	-	-	-	-	(4,600,000)	4,600,000			
Employees (in aggregate)	1,260,480 <sup>(1)</sup>	_	(1,260,192)	_	(288)	_	_	0.827 <sup>(1</sup>	24/04/2012	10/06/2012-09/06/2021
	26,682,237(1)	-	(505,871)	-	(5,414,235)	-	20,762,131	1.264 <sup>(1</sup>	10/01/2014	10/01/2015-09/01/2024
	6,200,000	_	_	_	(2,100,000)	1,600,000	5,700,000	2.440	13/07/2017	13/07/2018-12/07/2027
	6,900,000	-	-	-	(1,700,000)	1,000,000	6,200,000	1.720	04/07/2018	04/07/2019-03/07/2028
	13,050,000	-	-	-	(2,550,000)	2,000,000	12,500,000	1.450	11/09/2019	11/09/2020-10/09/2029
Sub-total	54,092,717	-	(1,766,063)	-	(11,764,523)	4,600,000	45,162,131			
Total	63,292,717	-	(1,766,063)	-	(11,764,523)	-	49,762,131			

Notes:

<sup>(1)</sup> The number of outstanding share options and the exercise price may be subject to adjustment in case of reorganization of the capital structure of the Company. Pursuant to the announcements dated 29 September 2014 and 9 July 2015, the Company adjusted respectively the number of outstanding share options and the exercise price with reference to the terms of the Share Option Scheme and the supplementary guidance attached to the letter of the Stock Exchange relating to share option scheme dated 5 September 2005.

#### Report of the Directors

(2) In respect of the share options granted on 24 April 2012, one-third of the share options had been vested evenly on 10 June 2012, 10 June 2013 and 10 June 2014 and was valid until 9 June 2021.

In respect of the share options granted on 10 January 2014, one-third of the share options has been vested evenly on 10 January 2015, 10 January 2016 and 10 January 2017 and shall be exercisable until 9 January 2024.

In respect of the share options granted on 13 July 2017, one-third of the share options has been vested evenly on 13 July 2018, 13 July 2019 and 13 July 2020 and shall be exercisable until 12 July 2027.

In respect of the share options granted on 4 July 2018, one-third of the share options has been vested evenly on 4 July 2019, 4 July 2020 and 4 July 2021 and shall be exercisable until 3 July 2028.

In respect of the share options granted on 11 September 2019, one-third of the share options has been vested evenly on 11 September 2020 and 11 September 2021 and shall be vested on 11 September 2022 and exercisable until 10 September 2029.

(3) Share options held by Directors were reclassified as held by employees due to resignation of Executive Directors on 14 December 2021.

#### **Share Award Scheme**

The Company adopted the Share Award Scheme on 27 October 2011 (as amended on 30 October 2014 and 25 November 2015 subsequently). The Share Award Scheme was valid for a period of 10 years from the date of adoption and has terminated on 27 October 2021. All awarded Shares became vested upon the termination of the Share Award Scheme.

The purpose of the Share Award Scheme was (i) to recognise the contributions by certain employees and directors of any member of the Group and to give incentives in order to retain them for the continuing operation and development of the Group; and (ii) to attract suitable personnel for further development of the Group.

The maximum number of Shares which can be awarded under the Share Award Scheme was 10% of the Shares in issue on the adoption date (i.e. 164,000,000 Shares), and the maximum number of the Shares which may be awarded to a grantee in the 12-month period up to and including the date of award shall not in aggregate exceed 1% of the Shares in issue on the adoption date (i.e. 16,400,000 Shares).

When a grantee has satisfied all vesting conditions, which might include performance, operating and financial targets and other criteria, as determined by the Board at the time of making the award and become entitled to the Shares forming the subject of the award, the trustee shall then transfer respective awarded Shares to that employee or director at no cost. There is no minimum period for which an awarded Share must be held before it can be vested.

No payment to purchase Shares shall be made, and no instruction to acquire Shares shall be given, to the trustee of the Share Award Scheme where any director is in possession of inside information in relation to the Company or where dealing in securities by directors are prohibited under any codes or rules and applicable laws from time to time.

Before the Shares are transferred to the grantee, the voting rights and powers of any Shares held by the trustee shall be exercised by the trustee who shall abstain from voting.

During the year, 1,000,000 Shares were awarded, 544,000 Shares were lapsed and 9,856,000 Shares were vested. As at 31 December 2021, no Shares were unvested. Movements of the awarded Shares under the Share Award Scheme for the year ended 31 December 2021 are set out as follow, details of which are set out in note 32 to the financial statements of this report.

		Numb	er of Shares				
	At 1	Awarded	Vested	Lapsed	At 31		
	January	during	during	during	December	Date of	
Name of participants	2021	the year	the year	the year	2021	award	Vesting date <sup>(2)</sup>
Directors							
WONG Tung Ching <sup>(3)</sup>	272,000	_	(272,000)	_	_	16/04/2019	27/10/2021
QI Haiying	479,000	_	(479,000)	_	_	16/04/2019	27/10/2021
LI Guangjie <sup>(3)</sup>	310,000	_	(310,000)	_	_	16/04/2019	27/10/2021
Sub-total	1,061,000	_	(1,061,000)	_	_	-	
Employage (in aggregate)	0 000 000		(7,795,000) <sup>(1)</sup>	(544.000)		16/04/2010	27/10/2021
Employees (in aggregate)	8,339,000		(1,000,000)	(544,000)	_	16/04/2019 22/10/2021	27/10/2021
-		1,000,000	(1,000,000)			-	21/10/2021
Sub-total	8,339,000	1,000,000	(8,795,000)	(544,000)	_	-	
Total	9,400,000	1,000,000	(9,856,000)	(544,000)	-		

Notes:

(1) Special vesting of a total of 966,000 awarded Shares during the year in accordance with the terms of the Share Award Scheme.

(2) All awarded Shares became vested upon termination of the Share Award Scheme.

(3) Resigned as Executive Directors on 14 December 2021.

# **Equity-linked Agreements**

Save as the Share Option Scheme disclosed above, no equity-linked agreements that will or may result in the Company issuing Shares or that require the Company to enter into any agreements that will or may result in the Company issuing Shares were entered into by the Company during the year or subsisted at the end of the year.

#### **Directors' Rights to Acquire Shares or Debentures**

Save as the Share Option Scheme and the Share Award Scheme disclosed above, for the year ended 31 December 2021, none of the Company or any of its subsidiaries was a party to any arrangement to enable Directors to acquire benefits by means of acquisition of Shares in, or debt securities (including debentures) of, the Company or its associated corporations and none of the Directors, their spouses or children under the age of 18 had any rights to subscribe for equity or debt securities of the Company or its associated corporations, or had exercised any such rights.

Report of the Directors

# Substantial Shareholders' Interests and Short Positions in Shares and Underlying Shares

So far as is known to any Director or chief executive of the Company, as at 31 December 2021, the following persons (not being a Director or the chief executive of the Company) who had interests or short positions in the Shares or underlying shares of the Company which had been disclosed to the Company under the provisions of Division 2 and 3 of Part XV of the SFO, or which were recorded in the register required to be kept by the Company under Section 336 of the SFO were as follows:

Name of Shareholders	Capacity	Number of Shares (Long positions)	Percentage of Shares in issue <sup>(2)</sup>
Guotai Junan Financial Holdings Limited	Beneficial owner	7,044,877,066	73.24%
Guotai Junan Securities Co., Ltd. (1)	Interested in controlled corporation	7,044,877,066	73.24%

Notes:

(1) Guotai Junan Financial Holdings Limited is a wholly-owned subsidiary of Guotai Junan Securities Co., Ltd. and accordingly, Guotai Junan Securities Co., Ltd. is deemed to be interested in these 7,044,877,066 Shares.

(2) The percentage was calculated based on 9,618,994,707 Shares in issue on 31 December 2021.

Save as disclosed above, as at 31 December 2021, the Company has not been notified by any persons (other than the Directors or the chief executives of the Company) who had interests or short positions in the Shares or underlying shares of the Company which would fall to be disclosed to the Company under the provisions of Division 2 and 3 of Part XV of the SFO, or which were recorded in the register required to be kept by the Company under Section 336 of the SFO.

# **Continuing Connected Transactions**

On 2 December 2020, the Company and Guotai Junan Securities Co., Ltd. ("GTJA") entered into a master agreement (the "Master Agreement"), pursuant to which both parties conditionally agreed that each of them will, and will procure the Company (and its subsidiaries from time to time, collectively referred to as the "Group") and GTJA (and its subsidiaries from time to time, collectively referred to as "GTJA Group") respectively, to provide 1) brokerage services, 2) investment management and advisory services, 3) consulting services, 4) corporate finance services to, and to engage in 5) investment and finance transactions with, the other for a term of three years from 1 January 2021 to 31 December 2023. As GTJA is the ultimate controlling shareholder of the Company and therefore is a connected person of the Company and are expected to be of a recurrent nature and may occur on a regular and continuous basis in the ordinary and usual course of business of the Group. The transactions contemplated under the Master Agreement Shareholders' approval requirement as part of the applicable percentage ratios exceeds 5% under the Listing Rules. The Master Agreement and the transactions contemplated thereunder have been approved by the independent Shareholders on 20 January 2021. For further details, please refer to the circular dated 5 January 2021.

The Group and GTJA Group shall, from time to time during the term of the Master Agreement, enter into separate operational agreements in respect of the provision of any services and transactions, provided that such operational agreements and their terms shall be subject to and shall not exceed the terms of the Master Agreement.

The annual caps in respect of continuing connected transactions contemplated under the Master Agreement for three years ended 31 December 2021, and ending 31 December 2022 and 2023 are shown as below:

		For the year ended 31 December 2021 HK\$ million	For the year ending 31 December 2022 HK\$ million	For the year ending 31 December 2023 HK\$ million
Cat	egory 1 Transactions			
(a)	Income (to be) received by the Group for services provided to the GTJA Group	226	274	329
(b)	Expenses (to be) incurred by the Group for services provided by the GTJA			
	Group	160	187	219
		HK\$ billion	HK\$ billion	HK\$ billion
Cat	egory 2 Transactions			
	nsaction amount attributable to rincipal-to-principal transactions between			
th	e Group and the GTJA Group	64.1	73.7	83.3

Details of the related party transactions undertaken by the Group in the normal course of business are set out in note 40 to the financial statements of this report, some of those transactions constituted non-exempted continuing connected transactions under the Listing Rules, for which the Company has complied with applicable disclosure requirements in accordance with Chapter 14A of the Listing Rules in above.

The Independent Non-executive Directors have reviewed and confirmed that the aforesaid continuing connected transactions were entered into (i) in the ordinary and usual course of business of the Group; (ii) on normal commercial terms or better; and (iii) in accordance with the relevant agreements governing them on terms that are fair and reasonable and in the interests of the Shareholders as a whole.

According to the Group's policy on pricing and internal control measures for continuing connected transactions, the relevant business units are required to consult and obtain pre-approvals from the relevant departments for each continuing connected transaction (except for brokerage transactions with standard brokerage rate applied). Each of the legal and compliance, risk management, finance departments and office of the board of the Company is assigned to review each of the continuing connected transactions from their respective expertise with reference to comparable transactions with independent third parties. The Group regularly monitors transactions between the Group and the GTJA Group as to whether such transactions fall within the scope of the Master Agreement, whether the relevant annual caps have nearly been fully utilised, and issues reminders to the responsible business units where necessary. The Group also conducts sampling inspections based on the internal audit plan so as to ensure the appropriateness and effectiveness of its internal control procedures.

#### Report of the Directors

The Directors engaged the auditor of the Company to report on the aforesaid continuing connected transactions in accordance with Hong Kong Standard on Assurance Engagement 3000 (Revised) "Assurance Engagements Other Than Audits or Reviews of Historical Financial Information" ("HKSAE 3000") and with reference to Practice Note 740 "Auditor's letter on Continuing Connected Transactions under the Hong Kong Listing Rules" ("PN740") issued by the Hong Kong Institute of Certified Public Accountants.

The auditor has reported to the Directors in accordance with HKSAE 3000 and with reference to PN740 that the transactions (i) had been approved by the Board; (ii) were in accordance with the pricing policies of the Company; (iii) had been entered into in accordance with the relevant agreements governing such transactions; and (iv) had not exceeded the relevant annual caps.

# Disclosure Pursuant to Rule 13.21 of the Listing Rules

On 21 August 2020, the Company (as guarantor) and Guotai Junan (Hong Kong) limited ("GJHK"), a wholly-owned subsidiary of the Company (as borrower), entered into several committed facility agreements with certain banks in Hong Kong (as lenders) (the "1st Facility Agreement(s)") in relation to the committed revolving facilities with an aggregate amount of up to HK\$2,150,000,000 with final repayment date falling 36 months after the date of respective 1st Facility Agreement(s) and an aggregate amount of up to HK\$1,350,000,000 with the final repayment date falling 24 months after the date of respective 1st Facility Agreement(s).

On 25 September 2020, the Company (as guarantor) and GJHK (as borrower) entered into a committed facility agreement with a bank in Hong Kong (as lender) (the "2nd Facility Agreement", together with the 1st Facility Agreement(s) collectively referred to as the "Facility Agreements") in relation to the committed revolving facility with an amount of up to HK\$500,000,000 with the final repayment date falling 24 months after the date of the 2nd Facility Agreement.

Under the Facility Agreements, it will be an event of default if Guotai Junan Securities Co., Ltd., the controlling shareholder of the Company, is not, or ceases (directly or indirectly) to be the single largest legal and beneficial holder of shares in the Company or does not, or cease to, control the Company. In case of the occurrence of an event of default, the lender(s) may, by notice to borrower, (i) cancel all or part of the commitment(s); and/or (ii) declare all or part of the loan(s), together with accrued interest, and all other amounts accrued or outstanding under the Facility Agreements be immediately due and payable; and/or (iii) declare that all or part of the loan(s) become payable on demand.

# Permitted Indemnity

Subject to the CO and under the Articles of Association, every Director is entitled to be indemnified out of the assets of the Company against all losses and liabilities which he or she may sustain or incur in or about the execution or discharge of his or her duties and/or the exercise of his or her powers and/or otherwise in connection with his or her duties, powers or office. In addition, the Company has maintained appropriate Directors' and Officers' Liability Insurance in respect of relevant legal actions against the directors and officers.

# Sufficiency of Public Float

Based on information that is publicly available to the Company and within the knowledge of the Directors, at least 25% of the total number of issued Shares was held by the public throughout the year ended 31 December 2021 and up to the date of this report.

# **Corporate Governance**

The Company's corporate governance principles and practices are set out in the Corporate Governance Report on pages 104 to 119 of this report.

# **Compliance with Laws and Regulations**

The major laws and regulations that have a significant impact on the Group's business include the CO, the SFO, the Anti-Money Laundering and Counter-Terrorist Financing Ordinance (Cap. 615 of the Laws of Hong Kong) and the Listing Rules. Throughout the year of 2021 and as at the date of this report, as far as the Board and management are aware, there was no material breach of, or non-compliance with, the applicable laws and regulations by the Group that has a significant impact on its businesses and operations.

# Environmental, Social and Corporate Responsibility

The Company creates sustainable value for its stakeholders by proactively managing risks deriving from environmental, social and governance conditions. ESG practices are embedded across all operations of the Group and the Board recognizes the different needs in economic, environmental and social by various stakeholder groups. In achieving ESG-related goals, the Company has identified certain ESG areas that present challenges and opportunities for its business to operate in a responsible and sustainable manner. The Company has joined the United Nations Global Compact ("UN Global Compact") this year and is committed to supporting the ten principles of the UN Global Compact in areas of human rights, labour, environment and anti-corruption.

The participation of stakeholders is essential for the development of the Group. The Group attaches its great importance to the expectations and needs of various stakeholders and has strengthened the existing communication mechanism. It has also engaged an independent consultant to collect feedback from stakeholders both internally and externally by way of online survey. For further details about its ESG performance, please refer to the "2021 ESG Report" to be issued by the Company.

# Auditor

The consolidated financial statements of the Group for the year ended 31 December 2021 have been audited by KPMG, Certified Public Accountants and Public Interest Entity Auditor registered in accordance with the Financial Reporting Council Ordinance, who will retire, being eligible, and has offered itself for the re-appointment at the AGM to be held on 31 May 2022.

By order of the Board Dr. YIM Fung, JP Chairman of the Board

Hong Kong, 28 March 2022

# **Corporate Information**

# **Board of Directors**

#### **Executive Directors**

Dr. YIM Fung (chairman)Mr. WONG Tung Ching (resigned on 14 December 2021)Ms. QI HaiyingMr. LI Guangjie (resigned on 14 December 2021)

#### **Non-executive Directors**

Dr. XIE Lebin (resigned on 14 December 2021) Mr. LIU Yiyong (resigned on 14 December 2021) Mr. YU Jian (appointed on 16 February 2022) Dr. HU Xupeng (appointed on 16 February 2022) Ms. YU Xuping (appointed on 16 February 2022)

#### **Independent Non-executive Directors**

Dr. FU Tingmei Dr. SONG Ming Mr. TSANG Yiu Keung Professor CHAN Ka Keung Ceajer

#### Members of Audit Committee

Mr. TSANG Yiu Keung *(chairman)* Dr. FU Tingmei Dr. SONG Ming Professor CHAN Ka Keung Ceajer

#### **Members of Remuneration Committee**

Dr. FU Tingmei *(chairman)* Dr. SONG Ming Mr. TSANG Yiu Keung Dr. XIE Lebin *(resigned on 14 December 2021)* Professor CHAN Ka Keung Ceajer Ms. YU Xuping *(appointed on 16 February 2022)* 

#### Members of Nomination Committee

Dr. SONG Ming *(chairman)* Dr. YIM Fung Mr. TSANG Yiu Keung Professor CHAN Ka Keung Ceajer Mr. YU Jian *(appointed on 16 February 2022)* 

#### Members of Risk Committee

Professor CHAN Ka Keung Ceajer (chairman) Dr. YIM Fung Ms. QI Haiying (resigned on 16 February 2022) Dr. FU Tingmei Dr. SONG Ming Mr. TSANG Yiu Keung Mr. LIU Yiyong (resigned on 14 December 2021) Dr. HU Xupeng (appointed on 16 February 2022)

# **Company Secretary**

Ms. FENG Zheng Yao Helen

# **Registered Office**

27/F, Low Block Grand Millennium Plaza No. 181 Queen's Road Central Hong Kong

#### Auditors

KPMG Certified Public Accountants

# Share Registrar

Computershare Hong Kong Investor Services Limited 17M Floor, Hopewell Centre No. 183 Queen's Road East Wanchai, Hong Kong

# **Principal Bankers**

Bank of China (Hong Kong) Limited Standard Chartered Bank (Hong Kong) Limited The Hongkong and Shanghai Banking Corporation Limited

# **Company's Website**

www.gtjai.com

# **Investor Relations Contact**

ir@gtjas.com.hk

# STATEMENT 財務報告

## 139

Independent Auditor's Report 獨立核數師報告

#### 149

Consolidated Statement of Profit or Loss and Other Comprehensive Income 綜合損益及其他全面收益表

#### 150

Consolidated Statement of Financial Position 綜合財務狀況表

# 153

Consolidated Statement of Changes in Equity 綜合權益變動表

#### 155

Consolidated Statement of Cash Flows 綜合現金流量表

## 157

Notes to Financial Statements 財務報表附註

#### 304

Five Years Financial Summary 五年財務概要 The consolidated financial statements give a true and fair view of the consolidated financial position of the Group as at 31 December 2021 and of its consolidated financial performance and its consolidated cash flows for the year then ended in accordance with Hong Kong Financial Reporting Standards issued by the Hong Kong Institute of Certified Public Accountants and have been properly prepared in compliance with the Hong Kong Companies Ordinance.

綜合財務報表已根據香港會計師公會頒佈的《香港 財務報告準則》真實而中肯地反映了集團於2021年 12月31日的綜合財務狀況及截至該日止年度的綜 合財務表現及綜合現金流量,並已遵照香港《公司 條例》妥為擬備。

### TO THE MEMBERS OF

### **GUOTAI JUNAN INTERNATIONAL HOLDINGS LIMITED**

(Incorporated in Hong Kong with limited liability)

## Opinion

We have audited the consolidated financial statements of Guotai Junan International Holdings Limited ("the Company") and its subsidiaries ("the Group") set out on pages 149 to 303, which comprise the consolidated statement of financial position as at 31 December 2021, the consolidated statement of profit or loss and other comprehensive income, the consolidated statement of changes in equity and the consolidated statement of cash flows for the year then ended and notes to the consolidated financial statements, including a summary of significant accounting policies.

In our opinion, the consolidated financial statements give a true and fair view of the consolidated financial position of the Group as at 31 December 2021 and of its consolidated financial performance and its consolidated cash flows for the year then ended in accordance with Hong Kong Financial Reporting Standards ("HKFRSs") issued by the Hong Kong Institute of Certified Public Accountants ("HKICPA") and have been properly prepared in compliance with the Hong Kong Companies Ordinance.

## **Basis for opinion**

We conducted our audit in accordance with Hong Kong Standards on Auditing ("HKSAs") issued by the HKICPA. Our responsibilities under those standards are further described in the Auditor's responsibilities for the audit of the consolidated financial statements section of our report. We are independent of the Group in accordance with the HKICPA's Code of Ethics for Professional Accountants ("the Code") and we have fulfilled our other ethical responsibilities in accordance with the Code. We believe that the audit evidence we have obtained is sufficient and appropriate to provide a basis for our opinion.

### 致國泰君安國際控股有限公司股東

(於香港註冊成立的有限公司)

## 意見

我們已審計列載於第149頁至第303頁的 國泰君安國際控股有限公司(「貴公司」) 及其附屬公司(以下統稱「貴集團」)的 綜合財務報表,此綜合財務報表包括於 2021年12月31日的綜合財務狀況表與截 至該日止年度的綜合損益及其他全面收 益表、綜合權益變動表和綜合現金流量 表,以及綜合財務報表附註,包括主要 會計政策概要。

我們認為,該等綜合財務報表已根據香 港會計師公會(「香港會計師公會」)頒佈 的《香港財務報告準則》(「香港財務報告 準則」)真實而中肯地反映了 貴集團於 2021年12月31日的綜合財務狀況及截至 該日止年度的綜合財務表現及綜合現金 流量,並已遵照香港《公司條例》妥為擬 備。

### 意見的基礎

我們已根據香港會計師公會頒佈的《香港 審計準則》(「香港審計準則」)進行審計。 我們在該等準則下承擔的責任已在本報 告「核數師就審計綜合財務報表承擔的責 任」部分中作進一步闡述。根據香港會計 師公會頒佈的《專業會計師道德守則》(以 下簡稱「守則」),我們獨立於 貴集團, 並已履行守則中的其他專業道德責任。 我們相信,我們所獲得的審計憑證能充 足及適當地為我們的審計意見提供基礎。

## Key audit matters

Key audit matters are those matters that, in our professional judgement, were of most significance in our audit of the consolidated financial statements of the current period. These matters were addressed in the context of our audit of the consolidated financial statements as a whole, and in forming our opinion thereon, and we do not provide a separate opinion on these matters.

## 關鍵審計事項

關鍵審計事項是根據我們的專業判斷, 認為對本期綜合財務報表的審計最為重 要的事項。這些事項是在對綜合財務報 表整體進行審計並形成意見的背景下處 理的,我們不對這些事項提供單獨的意 見。

l	Expected credit loss assessment for loans and advances to customers
	給予客戶的貸款及墊款的預期信用損失評估
L	

Refer to Note 16 to the consolidated financial statements and the accounting policies on pages 163-199. 請參閱綜合財務報表附註16及第163至199頁內會計政策。

The Key Audit Matter	How the matter was addressed in our audit
關鍵審計事項	該事項在我們的審計中是如何應對的
As at 31 December 2021, the gross carrying amount of loans and advances to customers and its related expected credit loss ("ECL") allowance amounted to HK\$17,889 million and HK\$2,035 million respectively. The net carrying amount of HK\$15,855 million represented 14.9% of the Group's total assets. 於2021年12月31日,給予客戶的貸款及墊款的賬面總值及 其相關預期信用損失(「預期信用損失」)撥備分別為17,889 百萬港元及2,035百萬港元。賬面淨值15,855百萬港元佔 貴集團總資產14.9%。 The Group uses the ECL model to determine the loss allowance for loans and advances to customers. The Group classifies loans and advances to customers measured at amortised cost into three loss stages. A financial asset is classified as stage one when its credit risk has not increased significantly since its initial recognition; otherwise it is classified as stage two or stage three. Stage three applies when a financial asset is credit- impaired. The loss allowance for stage one financial assets is measured at an amount equal to a 12-month ECL. The loss allowance for stage two and stage three financial assets is measured at an amount equal to a lifetime ECL. 貴集團採用預期信用損失模型釐定給予客戶的貸款及墊款 虧損撥備。 貴集團將按攤銷成本計量的給予客戶的貸款 及墊款歸入三個虧損階段。當信貸風險自初始確認以來並 無顯著增加,則金融資產歸入第一階段,否則歸入第二或 第三階段。第三階段適用於信貸減值的金融資產。第一階 段金融資產的虧損撥備乃按相等於12個月預期信用損失的 金額計量。第二及第三階段金融資產虧損撥備乃按相等於 全期預期信用損失的金額計量。	<ul> <li>Our audit procedures to assess ECL for loans and advances to customers included the following: 我們對給予客戶的貸款及墊款的預期信用損失評估所 作審計程序包括下列各項:</li> <li>understanding and assessing the design, implementation and operating effectiveness of key internal controls over the credit risk management of loans and advances to customers and the ECL assessment. For the key systems used for the processing of transactions in relation to loans and advances to customers, we involved our information technology specialists to assess the design, implementation and operating effectiveness of a selection of key internal controls over access to these systems and controls over data and change management;</li> <li>了解及評估給予客戶的貸款及墊款的信貸風險管 理的關鍵內部控制及預期信用損失評估的設計、執行及運作成效。對於用於處理給予客戶的貸款 及墊款相關的交易的關鍵系統,我們委派我們的 資訊科技專家評估針對該等系統使用權限及數據 控制及變動管理的經挑選關鍵內部控制的設計、執行及運行成效:</li> <li>understanding and assessing the appropriateness of the established policies and procedures for the ECL assessment including the staging criteria, application of assumptions and inputs into the ECL model;</li> <li>了解及評估所制定的預期信用損失評估政策及程序的合適度,包括階段標準、假設運用及預期信用損失課意及整款的預測信用損失評估所制信</li> </ul>

## Key audit matters (continued)

**關鍵審計事項**(續)

# Expected credit loss assessment for loans and advances to customers 給予客戶的貸款及墊款的預期信用損失評估

Refer to Note 16 to the consolidated financial statements and the accounting policies on pages 163-199. 請參閱綜合財務報表附註16及第163至199頁內會計政策。

The Key Audit Matter	How the matter was addressed in our audit
關鍵審計事項	該事項在我們的審計中是如何應對的
The determination of the loss allowance is subject to a number of key parameters and assumptions, including the classification of loss stages, estimates of probability of default, loss given default, exposures at default and the discount rate, adjustments for forward-looking information and other adjustment factors. Management judgement is involved in the selection of those parameters and the application of the assumptions. 釐定虧損撥備須考慮多項參數及假設,包括虧損階段歸類、 估計違約可能性、違約虧損率、違約風險及貼現率、就前 瞻性資料及其他調整因素所作調整。於選定該等參數及應 用有關假設時,涉及管理層判斷。 In particular, the determination of the loss allowance is heavily dependent on the macro-economic environment and the Group's internal credit risk management strategy. The loss allowance for loans and advances to customers is determined based on estimates whereby management takes into consideration market data, historical overdue data, historical loss experience and other adjustment factors. 尤其是,釐定虧損撥備倚重宏觀經濟環境及 貴集團內部 信貸風險管理策略。給予客戶的貸款及墊款的虧損撥備乃 根據管理層考慮到市場數據、過往逾期數據、過往虧損經 驗及其他調整因素後所作估計釐定。	<ul> <li>evaluating the reasonableness and appropriateness of the ECL model by assessing the critical assumptions, inputs and parameters used in the model that has been reviewed by our internal risk modelling specialists. This included the classification of loss stages, probability of default, loss given default, exposure at default, discount rate, adjustments for forward-looking information and other management adjustments. As part of these procedures, we challenged management's revision to estimate and input parameters by comparing with prior period and considered the consistency of judgement;</li> <li>在我們內部風險模型專家的協助下評估預期信用 損失模型的合理性及合適度以及模型採用的關鍵 假設、輸入數據及參數,包括虧損階段歸類、違約概率、違約虧損率、違約面險、貼現率、就前 瞻性資料所作調整及其他管理調整。作為該等程 序的一部分,我們通過與前一期間的比較對管理 層的估計及輸入參數的修訂提出質疑,並考慮判 斷的一致性:</li> <li>assessing the value of collateral held for a sample of loans and advances to customers with reference to publicly available market prices;</li> <li>抽樣評估就給予客戶的貸款及墊款所持抵押品的 價值,當中參考公開可得市場價格:</li> <li>assessing the existence of collateral by obtaining independent confirmations or statements from brokers or clearing houses for a sample of securities held as collateral per the Group's records;</li> <li>根據 貴集團記錄就持作抵押品的證券,透過自 經紀人或結算所取得獨立確認或聲明,抽樣評估 抵押品的真實存在性:</li> </ul>

## Key audit matters (continued)

**關鍵審計事項**(續)

# Expected credit loss assessment for loans and advances to customers 給予客戶的貸款及墊款的預期信用損失評估

Refer to Note 16 to the consolidated financial statements and the accounting policies on pages 163-199. 請參閱綜合財務報表附註16及第163至199頁內會計政策。

The Key Audit Matter	How the matter was addressed in our audit
關鍵審計事項	該事項在我們的審計中是如何應對的
Management also exercises judgement in determining the quantum of loss given default based on a range of factors. These include available remedies for recovery, the financial situation of the borrower, the recoverable amount of collateral, the seniority of the claim and existence and cooperativeness of other creditors. When listed stocks are pledged as collateral, the loan balances to collateral ratio, and the stock holding concentration of the borrower, the industry sector and the operation of the issuer, the liquidity restriction on sales of the stock are taken into account in the assessment. For loans and advances to customers that are categorised as stage three, management performs individual assessment for each borrower by considering credit enhancements provided to the Group. 管理層亦行使判斷以根據多項因素釐定違約虧損率程度。 該等因素包括可用於收回的補救措施、借款人財務狀況、 抵押品可收回金額、索償優先次序及其他債權人是否存在 及其合作意向。當上市股票作為抵押品予以質押,貸款結 餘抵押品比率及借款人持股集中度、發行人所在行業及經 營狀況、銷售該股票的流動性限制等因素會被納入評估。 對於歸入第三階段的給予客戶的貸款及墊款,管理層經考 慮提供予 貴集團的信貸提升對每名借款人進行個別評估。 We identified the ECL assessment for loans and advances to customers as a key audit matter due to its significance to the consolidated financial statements and the significante management estimates and judgements required in the assessment. 我們將給予客戶的貸款及墊款的預期信用損失評估識別為 關鍵審計事項,乃由於其對綜合財務報表的重要性及於評 估中管理層須作出重大估計及判斷。	<ul> <li>assessing the existence and quality of collateral, guarantees or other forms of credit support such as remedies for recovery in evaluating the adequacy of ECL allowance made by the Group for material loans and advances to customers classified as Stage three; and</li> <li>於評估 貴集團對歸入第三階段的給予客戶的重大貸款及墊款所作預期信用損失撥備充足性時,評估抵押品、擔保及其他形式信貸支持(如收回補救措施)的真實存在性及素質;及</li> <li>evaluating whether the disclosures on ECLs for loans and advances to customers meet the disclosure requirements of prevailing accounting standards.</li> <li>評估給予客戶的貸款及墊款的預期信用損失披露 是否符合現行會計準則披露規定。</li> </ul>

## Key audit matters (continued)

**關鍵審計事項**(續)

Refer to Note 41 to the consolidated financial statements an 請參閱綜合財務報表附註41及第163至199頁內會計政策。	d the accounting policies on pages 163-199.
The Key Audit Matter 關鍵審計事項	How the matter was addressed in our audit 該事項在我們的審計中是如何應對的
As at 31 December 2021, the fair value of the Group's financial assets and financial liabilities at level 3 amounted to HK\$10,091 million and HK\$6,349 million, representing 18% and 19% of the Group's financial assets and financial liabilities measured at fair value. 於2021年12月31日, 貴集團第三級金融資產及金融負債 的公平值分別為10,091百萬港元及6,349百萬港元,佔 貴 集團按公平值計量的金融資產及金融負債的18%及19%。 The valuation of the Group's financial instruments is based on a combination of market data and valuation models which often require judgement. 貴集團金融工具估值乃基於對市場數據及估值模型的綜合 考慮而定,其通常需要作出判斷。 Some of the inputs used in the valuation models are obtained from readily available data for liquid markets. Where such observable data is not readily available, as in the case of level 3 financial instruments, estimates need to be developed which can involve significant management judgement. 估值模型所用若干輸入數據乃自流動市場現時可得數據中 取得。倘有關可觀察數據並非現時可得,即屬第三級金融 工具之情況,則須作出估計,當中會涉及重大管理層判斷。 We identified assessing the fair value of level 3 financial instruments as a key audit matter because of the degree of complexity involved in valuing these financial instruments and the significant degree of judgement exercised by management in determining the inputs used in the valuation models. 我們將評估第三級金融工具公僅讓別為一項關鍵審計事 項,概因該等金融工具估值較為複雜且釐定估值模型所用 輸入數據須管理層作出重大判斷。	<ul> <li>Our audit procedures to assess the fair value of level 3 financial instruments included the following: 我們評估第三級金融工具公平值的審計程序包括下列各項:</li> <li>assessing the design, implementation and operating effectiveness of key internal controls ove the valuation of level 3 financial instruments;</li> <li>評估第三級金融工具估值的關鍵內部控制的設計、執行及運行成效:</li> <li>reading investment agreements for level 3 financia instruments to understand the relevant investments terms and identify any conditions that were relevant to the valuation of these financial instruments;</li> <li>審閱第三級金融工具投資協議以了解相關投資條款及識別與該等金融工具估值相關的任何條件:</li> <li>engaging our internal valuation specialists to assis us in performing independent valuations of certair level 3 financial instruments where appropriate and compare these valuations with the Group's valuations. This included comparing the valuation derived from the Group's valuation models to perform revaluations if the valuation is determined based on recent transaction price, we evaluated the appropriate ess of management assessment and verified the transaction price, we evaluated the appropriate fixed income securities and unlisted funct investments, we also assessed the quality and sufficiency of the collaterals where appropriate; and sufficiency of the collaterals where appropriate transaction price, we evaluated the appropriate ess of management assessment and verified the transaction price, we evaluated the appropriate; and unlisted fixed income securities and unlisted funct investments, we also assessed the quality and sufficiency of the collaterals where appropriate; and sufficiency of the collaterals where appropriate; and fixed fixed fixed fixed fixed fixed mith application as a sufficiency of the collaterals where appropriate; and sufficiency of the collaterals where appropriate; and fixed fixed fixed fixed fixed fixed fixed mith application as a sufficiency of the collaterals where appropriate; and a sufficiency of the collaterals where appropriate; and application and estabilishing our own valuation and e</li></ul>

## Key audit matters (continued)

**關鍵審計事項**(續)

Valuation of Level 3 financial instruments 第三級金融工具估值										
	Refer to Note 41 to the consolidated financial statements and the accounting policies on pages 163-199. 請參閱綜合財務報表附註41及第163至199頁內會計政策。									
The Key Audit Matter 關鍵審計事項	How the matter was addressed in our audit 該事項在我們的審計中是如何應對的									
	<ul> <li>assessing the appropriateness of the use of the net asset value reports provided by external fund administrators as the fair value of the level 3 financial instruments at reporting date. This included comparing the fair value movements against available market information where appropriate. For the valuation of fund interests we obtained and agreed the latest reported net asset values from the fund managers, our procedures also included obtaining audited financial statements of the funds where applicable and checking the historical accuracy of the reported net asset values; and</li> <li>評估於報告日期將外部基金管理者所提供資產淨 值報告用作第三級金融工具公平值的合適度。此 包括將公平值變動與可得市場資料進行比較(如 適用)。對於我們取得及認同的基金權益估值、基金管理者提供的最新呈報資產淨值,我們的程序亦包括取得基金的經審核財務報表(如適用)及 檢驗所呈報資產淨值的過往準確性;及</li> <li>assessing the disclosures in the consolidated financial statements with reference to the requirements of the prevailing accounting standards.</li> <li>評估綜合財務報表內披露,當中參考現行會計準 則規定。</li> </ul>									

# Information other than the consolidated financial statements and auditor's report thereon

The directors are responsible for the other information. The other information comprises all the information included in the annual report, other than the consolidated financial statements and our auditor's report thereon.

Our opinion on the consolidated financial statements does not cover the other information and we do not express any form of assurance conclusion thereon.

In connection with our audit of the consolidated financial statements, our responsibility is to read the other information and, in doing so, consider whether the other information is materially inconsistent with the consolidated financial statements or our knowledge obtained in the audit or otherwise appears to be materially misstated.

If, based on the work we have performed, we conclude that there is a material misstatement of this other information, we are required to report that fact. We have nothing to report in this regard.

# Responsibilities of the directors for the consolidated financial statements

The directors are responsible for the preparation of the consolidated financial statements that give a true and fair view in accordance with HKFRSs issued by the HKICPA and the Hong Kong Companies Ordinance and for such internal control as the directors determine is necessary to enable the preparation of consolidated financial statements that are free from material misstatement, whether due to fraud or error.

In preparing the consolidated financial statements, the directors are responsible for assessing the Group's ability to continue as a going concern, disclosing, as applicable, matters related to going concern and using the going concern basis of accounting unless the directors either intend to liquidate the Group or to cease operations, or have no realistic alternative but to do so.

The directors are assisted by the Audit Committee in discharging their responsibilities for overseeing the Group's financial reporting process.

## 除綜合財務報表及相關核數 師報告外的信息

董事需對其他信息負責。其他信息包括 刊載於年度報告內的所有信息,但不包 括綜合財務報表及我們的核數師報告。

我們對綜合財務報表的意見並不涵蓋其 他信息,我們亦不對該等其他信息發表 任何形式的鑒證結論。

結合我們對綜合財務報表的審計,我們 的責任是閱讀其他信息,在此過程中, 考慮其他信息是否與綜合財務報表或我 們在審計過程中所瞭解的情況存在重大 抵觸或者似乎存在重大錯誤陳述的情況。

基於我們已執行的工作,如果我們認為 其他信息存在重大錯誤陳述,我們需要 報告該事實。在這方面,我們沒有任何 報告。

## 董事就綜合財務報表須承擔 的責任

董事須負責根據香港會計師公會頒佈的 香港財務報告準則及香港《公司條例》擬 備真實而中肯的綜合財務報表,並對其 認為為使綜合財務報表的擬備不存在由 於欺詐或錯誤而導致的重大錯誤陳述所 需的內部控制負責。

在擬備綜合財務報表時,董事負責評估 貴集團持續經營的能力,並在適用情況 下披露與持續經營有關的事項,以及使 用持續經營為會計基礎,除非董事有意 將 貴集團清盤或停止經營,或別無其 他實際的替代方案。

審 核 委 員 會 協 助 董 事 履 行 職 責 , 監 督 貴集團的財務報告過程。

# Auditor's responsibilities for the audit of the consolidated financial statements

Our objectives are to obtain reasonable assurance about whether the consolidated financial statements as a whole are free from material misstatement, whether due to fraud or error, and to issue an auditor's report that includes our opinion. This report is made solely to you, as a body, in accordance with section 405 of the Hong Kong Companies Ordinance, and for no other purpose. We do not assume responsibility towards or accept liability to any other person for the contents of this report.

Reasonable assurance is a high level of assurance, but is not a guarantee that an audit conducted in accordance with HKSAs will always detect a material misstatement when it exists. Misstatements can arise from fraud or error and are considered material if, individually or in the aggregate, they could reasonably be expected to influence the economic decisions of users taken on the basis of these consolidated financial statements.

As part of an audit in accordance with HKSAs, we exercise professional judgement and maintain professional scepticism throughout the audit. We also:

- Identify and assess the risks of material misstatement of the consolidated financial statements, whether due to fraud or error, design and perform audit procedures responsive to those risks, and obtain audit evidence that is sufficient and appropriate to provide a basis for our opinion. The risk of not detecting a material misstatement resulting from fraud is higher than for one resulting from error, as fraud may involve collusion, forgery, intentional omissions, misrepresentations, or the override of internal control.
- Obtain an understanding of internal control relevant to the audit in order to design audit procedures that are appropriate in the circumstances, but not for the purpose of expressing an opinion on the effectiveness of the Group's internal control.

## 核數師就審計綜合財務報表 承擔的責任

我們的目標,是對綜合財務報表整體是 否不存在由於欺詐或錯誤而導致的重大 錯誤陳述取得合理保證,並出具包括我 們意見的核數師報告。我們遵照香港《公 司條例》第405條僅對 閣下(作為一個整 體)作出本報告,除此以外,本報告並無 其他用途。我們不會就核數師報告的內 容向任何其他人士負上或承擔任何責任。

合理保證是高水平的保證,但不能保證 按照香港審計準則進行的審計,在某一 重大錯誤陳述存在時總能發現。錯誤陳 述可以由欺詐或錯誤引起,如果合理預 期它們單獨或匯總起來可能影響綜合財 務報表使用者依賴綜合財務報表所作出 的經濟決定,則有關的錯誤陳述可被視 作重大。

在根據香港審計準則進行審計的過程中, 我們運用了專業判斷,保持了專業懷疑 態度。我們亦:

- 識別和評估由於欺詐或錯誤而導致 綜合財務報表存在重大錯誤陳述的 風險,設計及執行審計程序以應對 這些風險,以及獲取充足和適當的 審計憑證,作為我們意見的基礎。 由於欺詐可能涉及串謀、偽造、蓄 意遺漏、虛假陳述,或凌駕於內部 控制之上,因此未能發現因欺詐而 導致的重大錯誤陳述的風險高於未 能發現因錯誤而導致的重大錯誤陳 述的風險。
- 瞭解與審計相關的內部控制,以設 計於有關情況下適當的審計程序, 但目的並非對 貴集團內部控制的 有效性發表意見。

# Auditor's responsibilities for the audit of the consolidated financial statements (continued)

- Evaluate the appropriateness of accounting policies used and the reasonableness of accounting estimates and related disclosures made by the directors.
- Conclude on the appropriateness of the directors' use of the going concern basis of accounting and, based on the audit evidence obtained, whether a material uncertainty exists related to events or conditions that may cast significant doubt on the Group's ability to continue as a going concern. If we conclude that a material uncertainty exists, we are required to draw attention in our auditor's report to the related disclosures in the consolidated financial statements or, if such disclosures are inadequate, to modify our opinion. Our conclusions are based on the audit evidence obtained up to the date of our auditor's report. However, future events or conditions may cause the Group to cease to continue as a going concern.
- Evaluate the overall presentation, structure and content of the consolidated financial statements, including the disclosures, and whether the consolidated financial statements represent the underlying transactions and events in a manner that achieves fair presentation.
- Obtain sufficient appropriate audit evidence regarding the financial information of the entities or business activities within the Group to express an opinion on the consolidated financial statements. We are responsible for the direction, supervision and performance of the group audit. We remain solely responsible for our audit opinion.

We communicate with the Audit Committee regarding, among other matters, the planned scope and timing of the audit and significant audit findings, including any significant deficiencies in internal control that we identify during our audit.

We also provide the Audit Committee with a statement that we have complied with relevant ethical requirements regarding independence, and communicate with them all relationships and other matters that may reasonably be thought to bear on our independence and, where applicable, actions taken to eliminate threats or safeguards applied.

## 核數師就審計綜合財務報表 承擔的責任(續)

- 評價董事所採用會計政策的恰當性 及作出會計估計和相關披露的合理 性。
- 對董事採用持續經營會計基礎的 恰當性作出結論。根據所獲取的審 計憑證,確定是否存在與事項或情 況有關的重大不確定性,從而可能 導致對 貴集團的持續經營能力產 生重大疑慮。如果我們認為存在重 大不確定性,則有必要在核數師報 告中提請使用者注意綜合財務報 表中的相關披露。假若有關的披露 不足,則我們應當發表非無保留意 見。我們的結論是基於核數師報告 日止所取得的審計憑證。然而,未 來事項或情況可能導致 貴集團不 能持續經營。
- 評價綜合財務報表的整體列報方 式、結構和內容,包括披露,以及 綜合財務報表是否中肯反映相關交 易和事項。
- 就 貴集團內實體或業務活動的 財務信息獲取充足、適當的審計 憑證,以便對綜合財務報表發表 意見。我們負責 貴集團審計的方 向、監督和執行。我們為審計意見 承擔全部責任。

除其他事項外,我們與審核委員會溝通 了計劃的審計範圍、時間安排、重大審 計發現等,包括我們在審計中識別出內 部控制的任何重大缺陷。

我們還向審核委員會提交聲明, 説明我 們已符合有關獨立性的相關專業道德要 求, 並與他們溝通有可能合理地被認為 會影響我們獨立性的所有關係和其他事 項, 以及在適用的情況下, 採取行動消 除威脅或應用防範措施。

# Auditor's responsibilities for the audit of the consolidated financial statements (continued)

From the matters communicated with the Audit Committee, we determine those matters that were of most significance in the audit of the consolidated financial statements of the current period and are therefore the key audit matters. We describe these matters in our auditor's report unless law or regulation precludes public disclosure about the matter or when, in extremely rare circumstances, we determine that a matter should not be communicated in our report because the adverse consequences of doing so would reasonably be expected to outweigh the public interest benefits of such communication.

The engagement partner on the audit resulting in this independent auditor's report is Chan Siu Tung.

### KPMG *Certified Public Accountants* 8th Floor, Prince's Building 10 Chater Road Central, Hong Kong 28 March 2022

## 核數師就審計綜合財務報表 承擔的責任(續)

從與審核委員會溝通的事項中,我們確 定哪些事項對本期綜合財務報表的審計 最為重要,因而構成關鍵審計事項。我 們在核數師報告中描述這些事項,除非 法律法規不允許公開披露這些事項,或 在極端罕見的情況下,如果合理預期在 我們報告中溝通某事項造成的負面後果 超過產生的公眾利益,我們決定不應在 報告中溝通該事項。

出具本獨立核數師報告的審計項目合夥 人是陳少東。

畢馬威會計師事務所
 執業會計師
 香港中環
 遮打道10號
 太子大廈8樓
 2022年3月28日

# Consolidated Statement of Profit or Loss and Other Comprehensive Income 综合損益及其他全面收益表

		Notes 附註	2021 2021年 HK\$'000 千港元	2020 2020年 HK\$'000 千港元
Revenue	收入	5	3,966,415	4,872,952
Other income	其他收益		5,279	5,448
Revenue and other income	收入及其他收益		3,971,694	4,878,400
Staff costs	員工成本	6	(803,434)	(1,148,710)
Commission to account executives	客戶主任佣金		(224,602)	(188,382)
Depreciation	折舊		(78,639)	(68,859)
Net loss allowance charge	虧損撥備淨額		(220,597)	(363,565)
Other operating expenses	其他經營開支		(581,913)	(463,949)
Operating profit	經營溢利		2,062,509	2,644,935
Finance costs	融資成本	7	(774,863)	(830,256)
Profit before tax	除税前溢利	8	1,287,646	1,814,679
Income tax expense	所得税開支	9	(184,373)	(246,907)
Profit for the year	年內溢利		1,103,273	1,567,772
Other comprehensive income	年內其他全面收益,			
for the year, net of tax	扣除税項			
<ul> <li>Investments at fair value through other comprehensive income (net movement in investment revaluation reserve –</li> </ul>	- 按公平值計入其他 全面收益的投資(扣除 投資重估儲備變動,可			
recycling)	劃轉)		8,308	(7,255)
<ul> <li>Exchange difference on translation of foreign exchange</li> </ul>	- 外匯匯兑差額		38,684	(496)
Total comprehensive income for the	年內全面收益總額			( )
year			1,150,265	1,560,021
-			-,,	.,
Profit for the year attributable to:	<b>應佔年內溢利</b> : 本公司擁有人		1 004 742	1 560 507
Owners of the Company Non-controlling interests	非控股權益		1,094,743 8,530	1,562,587 5,185
Non-controlling interests	F ′ ′ ′ ′ ′ ′ ′ ′ ′ ′ ′ ′ ′ ′ ′ ′ ′ ′ ′			
			1,103,273	1,567,772
Total comprehensive income for the year attributable to:	應佔年內全面收益總額:			
Owners of the Company	本公司擁有人		1,141,735	1,554,836
Non-controlling interests	非控股權益		8,530	5,185
			1,150,265	1,560,021
Earnings per share attributable to ordinary	γ 母公司普通股股東應佔每股			
equity holders of the parent	盈利			
– Basic (in HK cents)	- 基本(以港仙計)	11(a)	11.4	16.9
- Diluted (in HK cents)	- 攤薄(以港仙計)	11(b)	11.4	16.8

# Consolidated Statement of Financial Position 综合財務狀況表

As at 31 December 2021 於2021年12月31日

		Notes 附註	2021 2021年 HK\$'000 千港元	2020 2020年 HK\$'000 千港元
Non-current assets	非流動資產			
Property, plant and equipment	物業、廠房及設備	12	514,853	475,924
Goodwill and other intangible assets	商譽及其他無形資產	13	22,886	22,886
Other assets	其他資產	14	27,959	11,613
Deferred tax assets	遞延税項資產	15	157,631	150,880
Derivative financial instruments	衍生金融工具	21	12,325	108,172
Financial assets at fair value through	按公平值計入損益的金融			
profit or loss	資產	20	17,368,819	16,976,561
- Financial assets held for trading and	- 持作買賣及投資的金融			
investments	資產		6,153,930	6,805,621
- Financial products	- 金融產品		11,214,889	10,170,940
Total non-current assets	非流動資產總額		18,104,473	17,746,036
Current assets	流動資產			
Loans and advances to customers	給予客戶的貸款及墊款	16	15,854,687	15,604,244
Accounts receivable	應收款項	18	6,559,681	5,638,797
Prepayments, deposits and other	預付款項、按金及其他應收			
receivables	款項	19	118,311	143,744
Financial assets at fair value through	按公平值計入損益的金融			
profit or loss	資產	20	37,472,478	53,937,004
- Financial assets held for trading and	- 持作買賣及投資的			
investments	金融資產		17,088,058	24,595,855
<ul> <li>Financial products</li> </ul>	- 金融產品		20,384,420	29,341,149
Financial assets at fair value through	按公平值計入其他全面收益			
other comprehensive income	的金融資產	20	11,529	105,574
Derivative financial instruments	衍生金融工具	21	606,905	1,153,182
Receivable from reverse repurchase	反向回購協議應收款項		,	.,,.
agreements		22	4,443,729	3,022,800
Tax recoverable	可收回税項		33,585	153,555
Client trust bank balances	客戶信託銀行結餘	23	17,804,841	18,707,026
Cash and cash equivalents	現金及現金等價物	23	5,277,874	5,508,779
Total current assets	流動資產總額		88,183,620	103,974,705

# Consolidated Statement of Financial Position 综合財務狀況表

As at 31 December 2021 於2021年12月31日

		Notes 附註	2021 2021年 HK\$'000 千港元	2020 2020年 HK\$'000 千港元
Current liabilities	流動負債			
Accounts payable	應付款項	24	(20,587,166)	(22,783,232)
Other payables and accrued liabilities	其他應付款項及應計負債	25	(632,317)	(930,801)
Derivative financial instruments	衍生金融工具	21	(426,552)	(528,184)
Interest bearing borrowings	計息借款	26	(5,334,661)	(9,732,840)
Debt securities in issue	已發行債務證券	27	(34,153,825)	(36,076,779)
– At amortised cost – Designated at fair value through	– 按攤銷成本 – 指定按公平值計入損益		(18,298,551)	(13,798,151)
profit or loss			(15,855,274)	(22,278,628)
Financial liabilities at fair value through	按公平值計入損益的金融			
profit or loss	負債	28	(8,772,805)	(6,666,260)
Obligations under repurchase agreements	回購協議債項	29	(9,255,723)	(17,396,163)
Tax payable	應付税項		(157,353)	(165,492)
Total current liabilities	流動負債總額		(79,320,402)	(94,279,751)
Net current assets	流動資產淨值		8,863,218	9,694,954
Total assets less current liabilities	資產總額減流動負債		26,967,691	27,440,990
Non-current liabilities	非流動負債			
Deferred tax liabilities	遞延税項負債	15	(45,843)	(17,928)
Interest bearing borrowings	計息借款	26	(40,542)	(6,557)
Derivative financial instruments	衍生金融工具	21	(106,409)	(334,245)
Debt securities in issue	已發行債務證券	27	(11,337,958)	(11,843,093)
<ul> <li>At amortised cost</li> </ul>	- 按攤銷成本		(3,139,345)	(1,549,563)
- Designated at fair value through	- 指定按公平值計入損益			
profit or loss			(8,198,613)	(10,293,530)
			(11,530,752)	(12,201,823)
Net assets	資產淨值		15,436,939	15,239,167

# Consolidated Statement of Financial Position 综合財務狀況表

As at 31 December 2021 於2021年12月31日

		Notes 附註	2021 2021年 HK\$'000 千港元	2020 2020年 HK\$'000 千港元
Equity	權益			
Share capital	股本	30	10,911,163	10,908,749
Other reserve	其他儲備	34	(1,236,460)	(1,236,460)
Currency translation reserve	貨幣換算儲備		37,078	(1,606)
Share-based compensation reserve	以股份為基礎薪酬儲備		27,429	41,606
- Share option reserve	- 購股權儲備	31	27,429	32,521
- Share award reserve	- 股份獎勵儲備	32	-	9,085
Shares held under the share award	按股份獎勵計劃持有的股份			
scheme		33	-	(30,672)
Investment revaluation reserve	投資重估儲備		1,053	(7,255)
Retained profits	保留溢利		5,567,098	5,443,757
Equity attributable to holders of the	普通股股東應佔權益			
ordinary shares			15,307,361	15,118,119
Non-controlling interests	非控股權益		129,578	121,048
Total equity	權益總額		15,436,939	15,239,167

Dr. YIM Fung 閻峰博士 Director 董事 Ms. QI Haiying 祁海英女士 Director 董事

# Consolidated Statement of Changes in Equity 综合權益變動表

		Share capital 股本 HK\$'000 千港元	Other reserve 其他儲備 HK\$'000 千港元	Currency translation reserve 貨幣換算 儲備 HK\$'000 千港元	Share option reserve 購股權儲備 HK\$'000 千港元	Share award reserve 股份獎勵 儲備 HK\$'000 千港元	Shares held under the share award scheme 股份獎勵 計劃項下 持有的股份 HK\$'000 千港元	Retained profits 保留溢利 HK\$'000 千港元	Investment revaluation reserve (recycling) 投資重估 儲備 (可劃轉) HK\$'000 千港元	Total 總計 HK\$'000 千港元	Non- controlling interests 非控股權益 HK\$'000 千港元	Total equity 權益總額 HK\$'000 千港元
Balance at 1 January 2020	於2020年1月1日的結餘	8,125,856	(1,236,460)	(1,110)	30,513	25,576	(73,058)	4,424,607	-	11,295,924	115,863	11,411,787
Total comprehensive income for the year	年內全面收益總額	-	-	(496)	-	-	-	1,562,587	(7,255)	1,554,836	5,185	1,560,021
Shares issued under rights issue (note 30)	根據供股發行股份 (附註30)	2,779,976	_	_	_	_	_	_	_	2,779,976	_	2,779,976
Shares repurchased (note 30) Recognition of equity-settled share-based payments	所購回股份(附註30) 確認以權益計算以股份 為基礎的付款	-	-	-	-	-	-	(19,854)	-	(19,854)		(19,854)
(notes 31 and 32) Vesting of shares for the share award scheme	(附註31及32) 股份獎勵計劃歸屬 股份(附註32及33)	-	-	-	6,239	19,223	-	-	-	25,462	-	25,462
(notes 32 and 33) Shares issued upon exercise of share options under the share option scheme	購股權計劃項下行使 購股權而發行的股份 (附註30及31)	-	-	-	-	(35,714)	42,386	(9,469)	-	(2,797)	-	(2,797)
(notes 30 and 31) Transfer of share option reserve upon the forfeiture of share	購股權失效而轉讓購 股權儲備	2,917	-	-	(983)	-	-	-	-	1,934	-	1,934
options		-	-	-	(3,248)	-	-	3,248	-	-	-	-
Final dividend for 2019 (note 10)	支付2019年末期股息 (附註10)	-	-	-	-	-	-	(191,628)	-	(191,628)	-	(191,628)
Interim dividend for 2020 (note 10)	支付2020年中期股息 (附註10)	-	-	-	-	-	-	(325,734)	-	(325,734)	-	(325,734)

# Consolidated Statement of Changes in Equity 综合權益變動表

		Share capital 股本 HK\$'000 千港元	Other reserve 其他儲備 HK\$'000 千港元	Currency translation reserve 貨幣換算 儲備 HK\$'000 千港元	Share option reserve 購股權儲備 HK\$'000 千港元	Share award reserve 股份獎勵 儲備 HK\$'000 千港元	Shares held under the share award scheme 股份獎勵 計劃項下 持有的股份 HK\$'000 千港元	Retained profits 保留溢利 HK\$'000 千港元	Investment revaluation reserve (recycling) 投資重估 儲備 (可劃轉) HKS <sup>*</sup> 000 千港元	Total 總計 HK\$'000 千港元	Non- controlling interests 非控股權益 HK\$'000 千港元	Total equity 權益總額 HK\$'000 千港元
Balance at 31 December 2020	於2020年12月31日及											
and 1 January 2021	2021年1月1日的結餘	10,908,749	(1,236,460)	(1,606)	32,521	9,085	(30,672)	5,443,757	(7,255)	15,118,119	121,048	15,239,167
Total comprehensive income	年內全面收益總額										0 = 0 0	
for the year Recognition of equity-settled	確認以權益計算以股份	-	-	38,684	-	-	-	1,094,743	8,308	1,141,735	8,530	1,150,265
share-based payments	唯心以催血可异以应() 為基礎的付款											
(notes 31 and 32)	(附註31及32)	_	_	_	1,462	6,314	_	_	_	7,776	_	7,776
Vesting of shares for	股份獎勵計劃歸屬股份											
the share award scheme	(附註32及33)											
(notes 32 and 33)		-	-	-	-	(15,399)	16,879	(7,484)	-	(6,004)	-	(6,004)
Shares issued upon exercise of	購股權計劃項下行使購股											
share options under	權而發行的股份											
the share option scheme (notes 30 and 31)	(附註30及31)	2,414			(733)					1,681		1 001
Transfer of share option reserve	購股權失效而轉讓購股權	2,414	-	-	(733)	-	-	-	-	1,001	-	1,681
upon the forfeiture of share	儲備											
options	100 114	_	-	-	(5,821)	-	-	5,821	-	-	-	_
Disposal of shares held under	出售股份獎勵計劃項下											
share award scheme	持有的股份	-	-	-	-	-	13,793	-	-	13,793	-	13,793
Final dividend for 2020 (note 10)	支付2020年末期股息											
	(附註10)	-	-	-	-	-	-	(489,670)	-	(489,670)	-	(489,670)
Interim dividend for 2021 (note 10)								(400.000)		(400.000)		(400.000)
	(附註10)	-	-	-	-	-	-	(480,069)		(480,069)		(480,069)
Balance at 31 December 2021	於2021年12月31日的結餘	10,911,163	(1,236,460)	37,078	27,429	-	-	5,567,098	1,053	15,307,361	129,578	15,436,939

# Consolidated Statement of Cash Flows 综合現金流量表

		Notes 附註	2021 2021年 HK\$'000 千港元	2020 2020年 HK\$'000 千港元
Net cash flows from/(used in) operating activities	經營活動所得/(動用)現金 流量淨額	37	5,879,052	(15,072,535)
<b>Cash flows from investing activities</b> Purchases of intangible assets Purchases of property, plant and	<b>投資活動現金流量</b> 購買無形資產		-	(500)
equipment	購買物業、廠房及設備	12	(43,062)	(35,646)
Net cash flows used in investing activities	投資活動動用現金流量淨額		(43,062)	(36,146)
Cash flows from financing activities Net repayment of bank borrowings Proceeds from issuance of debt	<b>融資活動現金流量</b> 銀行借款還款淨額 發行債務證券所得款項		(4,408,497)	(1,485,274)
securities			96,210,967	54,424,395
Repayment of debt securities Net proceeds from issuance of shares	償還債務證券 因購股權獲行使而發行股份		(96,794,533)	(41,743,699)
upon exercise of share options Disposal of shares held under share	所得款項淨額 出售股份獎勵計劃項下持有	31	1,681	1,934
award scheme	的股份		13,793	-
Dividend paid to shareholders	支付股東股息	10	(969,739)	(517,362)
Principal portion of lease payments	租賃付款的本金部份		(30,364)	(25,403)
Interest portion of lease payments	租賃付款的利息部份		(1,292)	(1,353)
Net proceeds from issuance of shares upon right issue	因供股而發行股份所得 款項淨額	30		2,779,976
Repurchase of shares	回購股份	30	_	(19,854)
Net cash flows (used in)/from financing				(10,001)
activities	現金流量淨額		(5,977,984)	13,413,360
Net decrease in cash and cash	現金及現金等價物減少淨額			·····
equivalents			(141,994)	(1,695,321)
Cash and cash equivalents at beginning	年初現金及現金等價物			( ) ) /
of year			5,258,088	6,953,890
Effect of foreign exchange rate changes, net	匯率變動的影響淨額		38,845	(499)
Effect of impairment allowance on cash	虧損撥備對現金及現金等			. ,
and cash equivalents, net	價物的影響淨額		(191)	18
Cash and cash equivalents at end of year	年末現金及現金等價物		5,154,748	5,258,088

# Consolidated Statement of Cash Flows 综合現金流量表

		Notes 附註	2021 2021年 HK\$'000 千港元	2020 2020年 HK\$'000 千港元
Analysis of balances of cash and cash equivalents	現金及現金等價物的 結餘分析			
Cash and bank balances	現金及銀行結餘	23	5,080,107	5,178,802
Non-pledged time deposits with original maturity of less than three months	存放時原到期日不足三個月 的未抵押定期存款			
when acquired	叫小江叶仁知什抓	23	74,641	79,286
Cash and cash equivalents as stated in the consolidated statement of cash flows	綜合現金流量表所列之 現金及現金等價物		5,154,748	5,258,088
Non-pledged time deposits with original	存放時原到期日超過三個月,		0,101,110	0,200,000
maturity more than three months but less than one year when acquired	但不足一年的未抵押定期 存款	23	123,126	250,691
Cash and cash equivalents as stated in		20	123,120	230,091
the consolidated statement of financial	現金及現金等價物			
position			5,277,874	5,508,779

31 December 2021 2021年12月31日

## 1. Corporate and group information

Guotai Junan International Holdings Limited (the "Company") was incorporated on 8 March 2010 in Hong Kong with limited liability under the Hong Kong Companies Ordinance and its shares were listed on the Main Board of The Stock Exchange of Hong Kong Limited (the "Stock Exchange") on 8 July 2010. The registered office address of the Company is 27th Floor, Low Block, Grand Millennium Plaza, 181 Queen's Road Central, Hong Kong. The Company is an investment holding company and its subsidiaries are principally engaged in brokerage, corporate finance, asset management, loans and financing, financial products, market making and investments.

The Company's immediate holding company and ultimate holding company are Guotai Junan Financial Holdings Limited ("GJFHL") incorporated in Hong Kong and Guotai Junan Securities Company Limited ("GJSCL") incorporated in the People's Republic of China, respectively.

Particulars of the principal subsidiaries as at 31 December 2021 are as follows:

## 1. 公司及集團資料

國泰君安國際控股有限公司(「本公 司」)為於2010年3月8日根據香港 公司條例在香港註冊成立之有限公 司,本公司的股份於2010年7月8日 在香港聯合交易所有限公司(「聯交 所」)主板上市。本公司訂冊辦事局 的地址為香港皇后大道中181號新 紀元廣場低座27樓。本公司為投資 控股公司,其附屬公司主要從事系 紀、企業融資、資產管理、貸款及 融資、金融產品、做市及投資業務。

本公司的直接控股公司及最終控股 公司分別為於香港註冊成立的國泰 君安控股有限公司(「國泰君安金融 控股」)及於中華人民共和國註冊 成立的國泰君安証券股份有限公司 (「國泰君安証券」)。

於2021年12月31日,主要附屬公司 的詳情如下:

		P	ercentage of equit	y attributable	
	Place of		to the Com	pany	
	incorporation and		本公司應佔股柞	雚百分比	
Company name	business	Share capital	Direct	Indirect	Principal activities
公司名稱	註冊成立及經營地點	股本	直接	間接	主要業務
Guotai Junan (Hong Kong) Limited ("GJHK")	Samoa/Hong Kong	US\$816,300,000	100%	-	Provision of general administration and support services to its fellow subsidiaries
國泰君安(香港)有限公司 (「國泰君安香港」)	薩摩亞/香港	816,300,000美元	100%	-	向同系附屬公司提供一般管理及 支援服務
Guotai Junan International (Singapore) Pte. Limited	Singapore	SG\$9,300,000	100%	-	Provision of general administration and support services to its fellow subsidiaries
	新加坡	9,300,000新加坡元	100%	-	向同系附屬公司提供一般管理及 支援服務

31 December 2021 2021年12月31日

## 1. Corporate and group information (continued) 1. 公司及集團資料(續)

	Percentage of equity attributable				
	Place of	f to the Company			
	incorporation and		本公司應佔股權	直分比	
Company name	business	Share capital	Direct	Indirect	Principal activities
公司名稱	註冊成立及經營地點	股本	直接	間接	主要業務
Guotai Junan International Asset	Singapore	SG\$4,200,000	100%	-	Asset management
Management (Singapore) Pte. Limited	新加坡	4,200,000新加坡元	100%	-	資產管理
Guotai Junan International Securities (Singapore) Pte.	Singapore	SG\$3,500,000	100%	-	Securities brokerage and other financial services
Limited	新加坡	3,500,000新加坡元	100%	-	證券經紀及其他金融服務
Guotai Junan Securities (Hong Kong) Limited	Hong Kong	HK\$7,500,000,000	100%	-	Securities dealing and broking and provision of wealth management services
國泰君安證券(香港)有限公司	香港	7,500,000,000港元	100%	-	證券交易及經紀以及提供財富管理服務
Guotai Junan Futures (Hong Kong) Limited	Hong Kong	HK\$50,000,000	100%	-	Futures dealing and broking
國泰君安期貨(香港)有限公司	香港	50,000,000港元	100%	-	期貨買賣及經紀
Guotai Junan Finance (Hong Kong) Limited	Hong Kong	HK\$300,000,000	100%	-	Money lending and trading in securities
國泰君安財務(香港)有限公司	香港	300,000,000港元	100%	-	借貸及證券買賣
Guotai Junan Capital Limited	Hong Kong	HK\$50,000,000	100%	-	Provision of consultancy and financial services
國泰君安融資有限公司	香港	50,000,000港元	100%	-	提供諮詢及財務服務
Guotai Junan Assets (Asia) Limited	Hong Kong	HK\$50,000,000	100%	-	Asset management
國泰君安資產管理(亞洲)有限公司	]香港	50,000,000港元	100%	-	資產管理

31 December 2021 2021年12月31日

## 1. Corporate and group information (continued)

1. 公司及集團資料(續)

		F	Percentage of equity	/ attributable	
	Place of		to the Comp	bany	
	incorporation and		本公司應佔股權	百分比	
Company name	business	Share capital	Direct	Indirect	Principal activities
公司名稱	註冊成立及經營地點	股本	直接	間接	主要業務
Guotai Junan Fund Management Limited <sup>1</sup>	Hong Kong	HK\$10,000,000	50%	-	Asset management and trading in securities
國泰君安基金管理有限公司1	香港	10,000,000港元	50%	-	資產管理及證券買賣
Guotai Junan Financial Products Limited	Hong Kong	HK\$1,000,000	100%	-	Trading in securities
國泰君安金融產品有限公司	香港	1,000,000港元	100%	-	證券買賣
Guotai Junan FX Limited	Hong Kong	HK\$30,000,000	100%	-	Leveraged foreign exchange dealing and broking
國泰君安外匯有限公司	香港	30,000,000港元	100%	-	槓桿式外匯交易及經紀
Guotai Junan Securities (Vietnam) Corporation	Vietnam	VND693,500 million	50.97%	-	Securities dealing and broking and margin financing
國泰君安証券(越南)股份公司	越南	693,500,000,000 越南盾	50.97%	-	證券交易、經紀及孖展融資

Note 1: The Group considers that it has the ability to govern the financial and operating policies of the entity as the Group has the power to appoint or remove the majority of the members of its board of directors.

The above table lists the subsidiaries of the Company which, in the opinion of the directors, principally affected the results for the year or formed a substantial portion of the net assets of the Group. To give details of other subsidiaries would, in the opinion of the directors, result in particulars of excessive length.

These financial statements were approved and authorised for issue by the board of directors on 28 March 2022.

附註1: 由於本集團有權力委任或罷免董 事會大多數成員,故本集團認為 其有能力監管該實體的財務及營 運政策。

上表載列董事認為對本年度業績產 生主要影響或構成本集團資產淨值 主要部分之本公司附屬公司。董事 認為,列出其他附屬公司之資料會 導致篇幅過於冗長。

該等財務報表已於2022年3月28日 獲董事會批准及授權刊發。

31 December 2021 2021年12月31日

### 2.1 Basis of preparation

These financial statements have been prepared in accordance with Hong Kong Financial Reporting Standards ("HKFRSs") (which include all applicable HKFRSs, Hong Kong Accounting Standards ("HKASs") and Interpretations) issued by the Hong Kong Institute of Certified Public Accountants ("HKICPA"), accounting principles generally accepted in Hong Kong and the Hong Kong Companies Ordinance. They have been prepared under the historical cost convention, except for financial assets and financial liabilities at fair value through profit or loss, financial assets at fair value through other comprehensive income, debt securities in issue designated at fair value through profit or loss and derivative financial instruments which have been measured at fair value.

These financial statements are presented in Hong Kong dollars and all values are rounded to the nearest thousand except when otherwise stated.

### **Basis of consolidation**

The consolidated financial statements include the financial statements of the Company and its subsidiaries (collectively referred to as the "Group") for the year ended 31 December 2021. A subsidiary is an entity (including a structured entity), directly or indirectly, controlled by the Company. Control is achieved when the Group is exposed, or has rights, to variable returns from its involvement with the investee and has the ability to affect those returns through its power over the investee (i.e., existing rights that give the Group the current ability to direct the relevant activities of the investee).

## 2.1 編製基準

除非另有説明,該等財務報表乃以 港元呈列,且所有數值已約整至最 接近之千位數。

### 綜合基準

綜合財務報表載有截至2021年12月 31日止年度的本公司及其附屬公司 (下文統稱「本集團」)財務報表。附 屬公司為本公司直接或間接控制的 實體(包括結構性實體)。當本集別 承受或享有參與被投資公司業務的 可變回報以及能透過對被投資公司 的權力(即本集團獲賦予現有能力 以主導被投資公司相關活動的既存 權利)影響該等回報時,即取得控 制權。

31 December 2021 2021年12月31日

### 2.1 Basis of preparation (continued)

When the Company has, directly or indirectly, less than a majority of the voting or similar rights of an investee, the Group considers all relevant facts and circumstances in assessing whether it has power over an investee, including:

- the contractual arrangement with the other vote holders of the investee;
- (b) rights arising from other contractual arrangements; and
- (c) the Group's voting rights and potential voting rights.

The financial statements of the subsidiaries are prepared for the same reporting period as the Company, using consistent accounting policies. The results of subsidiaries are consolidated from the date on which the Group obtains control, and continue to be consolidated until the date that such control ceases.

Profit or loss and each component of other comprehensive income are attributed to the owners of the parent of the Group and to the non-controlling interests, even if this results in the non-controlling interests having a deficit balance. All intra-group assets and liabilities, equity, income, expenses and cash flows relating to transactions between members of the Group are eliminated in full on consolidation.

The Group reassesses whether or not it controls an investee if facts and circumstances indicate that there are changes to one or more of the three elements of control described above. A change in the ownership interest of a subsidiary (without a loss of control) is accounted for as an equity transaction.

Certain comparative figures have been reclassified to conform current year's presentation.

## 2.1 編製基準(續)

倘本公司直接或間接擁有被投資公司不足構成大多數的投票權或類似 權利,則本集團於評估其是否擁有 對被投資公司的權力時會考慮一切 相關事實及情況,包括:

- (a) 與被投資公司其他投票權持 有人的合約安排;
- (b) 其他合約安排所產生的權利; 及
- (c) 本集團的投票權及潛在投票權。

附屬公司的財務報表乃與本公司於 相同申報期間採納一致的會計政策 編製。附屬公司業績自本集團取得 控制權當日起綜合入賬,並將一直 綜合入賬直至該控制權終止當日。

損益及其他全面收益的各組成部分 乃屬本集團母公司擁有人及非控股 權益所有,即使此舉將導致非控股 權益產生虧絀餘額。有關本集團成 員公司間交易之全部集團內公司間 資產及負債、權益、收入、開支及 現金流量將於綜合入賬時悉數抵銷。

本集團將於有事實及情況顯示上述 三個控制要素中的一個或多個出現 變動時重新評估是否控制被投資公 司。附屬公司之擁有權變動(並無 失去控制權)將計入股權交易。

若干比較數字乃經重新分類以與本 年度所呈列者一致。

31 December 2021 2021年12月31日

## 2.2 Changes in accounting policies and 2.2 會計政策變動及披露 disclosures

The group has applied the following amendments to HKFRSs issued by the HKICPA to these financial statements for the current accounting period:

- Amendment to HKFRS 16, Covid-19-related rent concessions • beyond 30 June 2021
- Amendments to HKFRS 9, HKAS 39, HKFRS 7, HKFRS 4 and HKFRS 16, Interest rate benchmark reform - phase 2

The Group has elected not to adopt and apply the practical expedient of amendments to HKFRS 16 as there is no Covid-19related rent concessions granted to the Group during the reporting period.

## Amendments to HKFRS 9, HKAS 39, HKFRS 7, HKFRS 4 and HKFRS 16, Interest rate benchmark reform – phase 2

The amendments provide targeted reliefs from (i) accounting for changes in the basis for determining contractual cash flows of financial assets, financial liabilities and lease liabilities as modifications, and (ii) discontinuing hedge accounting when an interest rate benchmark is replaced by an alternative benchmark rate as a result of the reform of interbank offered rates ("IBOR reform").

The amendments do not have a significant impact to the Group as the Group's majority London Interbank Best Offering Rate ("LIBOR") linked financial assets, liabilities and derivative contracts would mature after LIBOR's cessation date on 30 June 2023.

本集團已將香港會計師公會頒佈的 下列香港財務報告準則修訂本應用 於本會計期間的財務報表:

- 香港財務報告準則第16號(修 • 訂本),2021年6月30日之後 的新冠疫情相關相金優惠
- 香港財務報告準則第9號、香 港會計準則第39號、香港財務 報告準則第7號、香港財務報 告準則第4號及香港財務報告 準則第16號(修訂本), 利率 基準改革一第二階段

本集團選擇不採納及應用香港財務 報告準則第16號修訂本中的可行權 宜法,乃由於本集團於報告期間並 未獲授予新冠疫情相關租金優惠。

香港財務報告準則第9號、 香港會計準則第39號、香港 財務報告準則第7號、香港 財務報告準則第4號及香港 財務報告準則第16號(修訂 本),利率基準改革-第二 階段

該等修訂本提供了有針對性的寬 免,即(i)將釐定金融資產、金融負 債及租賃負債的合約現金流的基準 變化作為修改進行會計處理,及(ii) 當銀行同業拆借利率改革(「銀行同 業拆借利率改革」)導致利率基準被 替代基準利率所取代時,停止對沖 會計。

該等修訂本對本集團並無重大影 響,乃由於本集團大部分與金融資 產、負債及衍生合約掛鈎的倫敦銀 行同業拆借利率(「倫敦銀行同業拆 借利率」)將於倫敦銀行同業拆借利 率終止日期2023年6月30日後到期。

31 December 2021 2021年12月31日

## 2.3 Summary of significant accounting policies

### Fair value measurement

The Group measures its financial assets and financial liabilities at fair value through profit or loss, financial assets at fair value through other comprehensive income, debt securities in issue designated at fair value through profit or loss and derivative financial instruments, fund investments, debt investments and equity investments at fair value at the end of each reporting period. Fair value is the price that would be received to sell an asset or paid to transfer a liability in an orderly transaction between market participants at the measurement date. The fair value measurement is based on the presumption that the transaction to sell the asset or transfer the liability takes place either in the principal market for the asset or liability, (or in the absence of a principal market) in the most advantageous market for the asset or liability. The principal or the most advantageous market must be accessible by the Group. The fair value of an asset or a liability is measured using the assumptions that market participants would use when pricing the asset or liability, assuming that market participants act in their economic best interest.

A fair value measurement of a non-financial asset takes into account a market participant's ability to generate economic benefits by using the asset in its highest and best use or by selling it to another market participant that would use the asset in its highest and best use.

The Group uses valuation techniques that are appropriate in the circumstances and for which sufficient data are available to measure fair value, maximising the use of relevant observable inputs and minimising the use of unobservable inputs.

## 2.3 主要會計政策概要

### 公平值計量

本集團於各報告期末按公平值計量 其按公平值計入損益的金融資產及 金融負債、按公平值計入其他全面 收益的金融資產、指定為按公平值 計入損益之已發行債務證券、衍生 金融工具、基金投資、債務投資及 股本投資。公平值為市場參與者於 計量日期在有序交易中出售資產所 收取的價格或轉讓負債所支付的價 格。公平值計量乃基於出售資產或 轉讓負債的交易於資產或負債主要 市場或(在無主要市場情況下)最具 優勢的資產或負債市場進行的假設 而作出。主要或最具優勢市場須為 本集團可進入之市場。資產或負債 的公平值乃採用市場參與者於資產 或負債定價時會採用的假設計量, 並假定市場參與者以其最佳經濟利 益行事。

非金融資產的公平值計量須計及市 場參與者透過最大限度使用該資產 達致最佳用途,或將該資產出售予 將最大限度使用該資產達致最佳用 途的其他市場參與者,以產生經濟 效益的能力。

本集團採納適用於不同情況且具備 充分數據以供計量公平值的估值方 法,以盡量使用相關可觀察參數及 盡量減少使用無法觀察參數。

31 December 2021 2021年12月31日

## 2.3 Summary of significant accounting policies 2.3 主要會計政策概要(續) (continued)

### Fair value measurement (continued)

All assets and liabilities for which fair value is measured or disclosed in the financial statements are categorised within the fair value hierarchy, described as follows, based on the lowest level input that is significant to the fair value measurement as a whole:

Level 1	_	based on quoted prices (unadjusted) in active markets for identical assets or liabilities
Level 2	-	based on valuation techniques for which the lowest level input that is significant to the fair value measurement is observable (either directly or indirectly)
Level 3	-	based on valuation techniques for which the lowest level input that is significant to the fair value measurement is unobservable

For assets and liabilities that are recognised in the financial statements on a recurring basis, the Group determines whether transfers have occurred between levels in the hierarchy by reassessing categorisation (based on the lowest level input that is significant to the fair value measurement as a whole) at the end of each reporting period.

### Impairment of non-financial assets

Where an indication of impairment exists, or when annual impairment testing for an asset is required (other than financial assets), the asset's recoverable amount is estimated. An asset's recoverable amount is the higher of the asset's or cash-generating unit's value in use and its fair value less costs of disposal, and is determined for an individual asset, unless the asset does not generate cash inflows that are largely independent of those from other assets or groups of assets, in which case the recoverable amount is determined for the cash-generating unit to which the asset belongs.

公平值計量(續) 所有於財務報表計量或披露公平值 的資產及負債乃基於對公平值計量 **整體而言屬重大的最低層參數按以** 下公平值等級分類:

- 第1級 基於相同資產或負債於 活躍市場的報價(未經 調整)
- 基於對公平值計量而言 第2級 屬重大的最低層參數為 可觀察(直接或間接) 的估值方法
- 基於對公平值計量而言 第3級 \_ 屬重大的最低層參數為 無法觀察的估值方法

就按經常性基準於財務報表確認的 資產及負債而言,本集團透過於各 報告期末重新評估分類(基於對公 平值計量整體而言屬重大的最低層 參數)確定是否發生不同等級轉移。

### 非金融資產減值

倘有跡象顯示資產出現減值,或須 對資產(金融資產除外)進行年度減 值測試,則會估計該項資產的可收 回金額。資產的可收回金額為該資 產或現金產生單位的使用價值與其 公平值減出售成本中的較高者,並 就個別資產予以釐定,除非該資產 並不產生很大程度上獨立於其他資 產或資產組別的現金流入,在此情 況下,可收回金額乃就該資產所屬 現金產生單位予以釐定。

31 December 2021 2021年12月31日

## 2.3 Summary of significant accounting policies 2.3 主要會計政策概要(續) (continued)

### **Impairment of non-financial assets** (continued)

An impairment loss is recognised only if the carrying amount of an asset exceeds its recoverable amount. In assessing value in use, the estimated future cash flows are discounted to their present value using a pre-tax discount rate that reflects current market assessments of the time value of money and the risks specific to the asset. An impairment loss is charged to profit or loss in the period in which it arises in those expense categories consistent with the function of the impaired asset.

An assessment is made at the end of each reporting period as to whether there is an indication that previously recognised impairment losses may no longer exist or may have decreased. If such an indication exists, the recoverable amount is estimated. A previously recognised impairment loss of an asset is reversed only if there has been a change in the estimates used to determine the recoverable amount of that asset, but not to an amount higher than the carrying amount that would have been determined (net of any depreciation) had no impairment loss been recognised for the asset in prior years. A reversal of such an impairment loss is credited to profit or loss in the period in which it arises.

### Property, plant and equipment and depreciation

Property, plant and equipment are stated at cost less accumulated depreciation and any impairment losses. The cost of an item of property, plant and equipment comprises its purchase price and any directly attributable costs of bringing the asset to its working condition and location for its intended use.

Expenditure incurred after items of property, plant and equipment have been put into operation, such as repairs and maintenance, is normally charged to profit or loss in the period in which it is incurred. In situations where the recognition criteria are satisfied, the expenditure for a major inspection is capitalised in the carrying amount of the asset as a replacement. Where significant parts of property, plant and equipment are required to be replaced at intervals, the Group recognises such parts as individual assets with specific useful lives and depreciates them accordingly.

### 非金融資產減值(續)

減值虧損僅於資產的賬面值超過其 可收回金額時確認。評估使用價值 時,估計未來現金流量會以反映現 時市場對該資產的貨幣時間價值及 特定風險評估的税前貼現率,貼現 至其現值。減值虧損於產生期間內 在損益賬中與已減值資產功能一致 的支出類別內扣除。

於各報告期結束時須評估是否有跡 象顯示過往確認減值虧損不再存在 或已減少。如存在該跡象,則會估 計可收回金額。過往確認的資產減 值虧損僅會於用以釐定該資產可收 回金額的估計改變時撥回,惟撥回 後的金額不得高於假設過往年度並 無就資產確認減值虧損而應已釐定 的賬面值(扣除任何折舊)。撥回的 減值虧損於所產生期間計入損益賬。

物業、廠房及設備與折舊 物業、廠房及設備乃以成本減累計 折舊及任何減值虧損後列賬。物 業、廠房及設備項目成本包括其購 買價及使該項資產處於現行運作狀 況及運送至其預期使用位置的任何 直接應佔成本。

物業、廠房及設備項目投入運作後 產生的支出,如維修及維護費用, 一般於產生期間自損益賬扣除。在 符合確認標準的情況下,用於重大 檢測的開支將作為重置該資產,並 撥作資本性費用列入該資產的賬面 值中。倘物業、廠房及設備的重要 部分需不時更換,本集團會將該等 部分確認為具特定可使用年期的個 別資產,並相應計算折舊。

31 December 2021 2021年12月31日

## 2.3 Summary of significant accounting policies 2.3 主要會計政策概要(續) (continued)

### Property, plant and equipment and depreciation (continued)

Depreciation is calculated on the straight-line basis to write off the cost of each item of property, plant and equipment to its residual value over its estimated useful life. The principal annual rates used for this purpose are as follows:

Buildings	25-40 years
Leasehold improvements	3 years
Office equipment	3 years
Furniture and fixtures	3 years
Motor vehicles	3 years

Where parts of an item of property, plant and equipment have different useful lives, the cost of that item is allocated on a reasonable basis among the parts and each part is depreciated separately. Residual values, useful lives and the depreciation method are reviewed, and adjusted if appropriate, at least at each financial year end.

An item of property, plant and equipment including any significant part initially recognised is derecognised upon disposal or when no future economic benefits are expected from its use or disposal. Any gain or loss on disposal or retirement recognised in profit or loss in the year the asset is derecognised is the difference between the net sales proceeds and the carrying amount of the relevant asset.

物業、廠房及設備與折舊 (續)

物業、廠房及設備項目乃按直線 法,就其估計可使用年期,撇銷成 本至其剩餘價值計算折舊。就此而 採用的主要年率如下:

樓宇	二十五至四十年
租賃物業裝修	三年
辦公室設備	三年
傢俬及裝置	三年
汽車	三年

當物業、廠房及設備項目的部分各 有不同可使用年期,該項目的成本 按合理基準在各部分中分配,而各 部分作個別折舊。剩餘價值、可使 用年期及折舊方法至少於每個財政 年度結束時進行檢討並作出適當調 整。

物業、廠房及設備項目以及初始確 認的任何重大部分於出售或預期使 用或出售不再帶來未來經濟效益 時終止確認。在終止確認資產年度 內於損益賬所確認的出售或報銷盈 虧,為有關資產的銷售所得款項淨 額與賬面值的差額。

31 December 2021 2021年12月31日

## 2.3 Summary of significant accounting policies 2.3 主要會計政策概要(續)

(continued)

### Leases

The Group assesses at contract inception whether a contract is, or contains, a lease. A contract is, or contains, a lease if the contract conveys the right to control the use of an identified asset for a period of time in exchange for consideration.

### Group as a lessee

The Group applies a single recognition and measurement approach for all leases, except for short-term leases and leases of low-value assets. The Group recognises lease liabilities to make lease payments and right-of-use assets representing the right to use the underlying assets.

### Right-of-use assets (a)

Right-of-use assets are recognised at the commencement date of the lease (that is the date the underlying asset is available for use). Right-of-use assets are measured at cost, less any accumulated depreciation and any impairment losses, and adjusted for any remeasurement of lease liabilities. The cost of right-of-use assets includes the amount of lease liabilities recognised, initial direct costs incurred, and lease payments made at or before the commencement date less any lease incentives received. Right-of-use assets are depreciated on a straight-line basis over the shorter of the lease terms and the estimated useful lives of the assets as follows:

Leasehold land	25 to 40 years
Building	1 to 3 years

If ownership of the leased asset transfers to the Group by the end of the lease term or the cost reflects the exercise of a purchase option, depreciation is calculated using the estimated useful life of the asset.

The Group's right-of-use assets are included in property, plant and equipment.

### 和賃

本集團於合約開始時評估合約是否 屬於或包含租賃。倘合約授予權利 以代價為交換在某一時期內控制使 用已識別資產,則合約屬於或包含 租約。

### 本集團作為承租人

本集團就所有租賃應用單一確認及 計量方法,惟短期租賃及低價值資 產租賃除外。本集團確認作出租賃 付款的租賃負債及使用權資產(即 使用相關資產的權利)。

(a) 使用權資產 使用權資產乃於租賃開始日 期(即相關資產可供使用日期) 確認。使用權資產按成本減任 何累計折舊及任何減值虧損 計量,並就任何重新計量租賃 負債作出調整。使用權資產的 成本包括已確認之租賃負債 金額、已產生之初始直接成本 以及於開始日期或之前作出 的租賃付款減已收取之任何 租賃優惠。使用權資產按直線 法就租期與資產的估計可使 用年期中的較短者折舊如下:

> 租賃土地 二十五至四十年 樓宇 一至三年

> 倘已租賃資產的所有權在租 賃期結束時轉移至本集團或 成本反映了購買選擇權的行 使,則利用資產的估計可使用 年期計算折舊。

> 本集團的使用權資產計入物 業、廠房及設備。

31 December 2021 2021年12月31日

## 2.3 Summary of significant accounting policies 2.3 主要會計政策概要(續)

(continued)

### Leases (continued) Group as a lessee (continued)

### (b) Lease liabilities

Lease liabilities are recognised at the commencement date of the lease at the present value of lease payments to be made over the lease term. The lease payments include fixed payments (including in-substance fixed payments) less any lease incentives receivable, variable lease payments that depend on an index or a rate, and amounts expected to be paid under residual value guarantees. The lease payments also include the exercise price of a purchase option reasonably certain to be exercised by the Group and payments of penalties for termination of a lease (if the lease term reflects the Group exercising the option to terminate). The variable lease payments that do not depend on an index or a rate are recognised as an expense in the period in which the event or condition that triggers the payment occurs.

In calculating the present value of lease payments, the Group uses its incremental borrowing rate at the lease commencement date because the interest rate implicit in the lease is not readily determinable. After the commencement date, the amount of lease liabilities is increased to reflect the accretion of interest and reduced for the lease payments made. In addition, the carrying amount of lease liabilities is remeasured if there is a modification, a change in the lease term, a change in lease payments (e.g., a change to future lease payments resulting from a change in an index or rate) or a change in assessment of an option to purchase the underlying asset.

The Group's lease liabilities are included in interest bearing borrowings.

和 信 (續) 本集團作為承租人(續) (b) 租賃負債

> 租賃負債於租賃開始日期按 租期內將作出的租賃付款現 值確認。租賃付款包括固定付 款(包括實質固定付款)減任 何應收租賃優惠、以指數或利 率為基準的可變租賃付款,及 預期將根據剩餘價值擔保支 付的金額。租賃付款亦包括可 合理確認由本集團行使的購 買選擇權的行使價及終止租 賃的罰款(倘租期反映本集團 行使終止權)。並非基於指數 或利率而定的可變租賃付款 於引發付款的事件或條件出 現期間確認為開支。

在計算租賃付款現值時,由於 租賃隱含的利率無法立即確 定,本集團使用租賃開始日期 的遞增借貸利率。開始日期 後,增加租賃負債金額以反映 利息的累計及減少租賃負債金 額以反映已作出租賃付款。此 外,倘進行修改、租期變動、 租賃付款變動(如因指數或利 率變化而導致的未來租賃付 款變更) 或購買相關資產的選 擇權評估變動,則重新計量租 賃負債賬面值。

本集團的租賃負債乃計入計 息借款。

31 December 2021 2021年12月31日

## 2.3 Summary of significant accounting policies 2.3 主要會計政策概要(續)

(continued)

### Leases (continued)

Group as a lessee (continued)

(c) Short-term leases and leases of low-value assets

The Group applies the short-term lease recognition exemption to its short-term leases of property and office equipment (that is those leases that have a lease term of 12 months or less from the commencement date and do not contain a purchase option). It also applies the recognition exemption for leases of low-value assets to leases of office equipment and laptop computers that are considered to be of low value.

Lease payments on short-term leases and leases of low-value assets are recognised as an expense on a straight-line basis over the lease term.

### Group as a lessor

When the Group acts as a lessor, it classifies at lease inception (or when there is a lease modification) each of its leases as either an operating lease or a finance lease.

Leases in which the Group does not transfer substantially all the risks and rewards incidental to ownership of an asset are classified as operating leases. When a contract contains lease and non-lease components, the Group allocates the consideration in the contract to each component on a relative stand-alone selling price basis. Rental income is accounted for on a straight-line basis over the lease terms and is included in revenue in the consolidated statement of profit or loss due to its operating nature. Initial direct costs incurred in negotiating and arranging an operating lease are added to the carrying amount of the leased asset and recognised over the lease term on the same basis as rental income. Contingent rents are recognised as revenue in the period in which they are earned.

Leases that transfer substantially all the rewards and risks and rewards incidental to of ownership of an underlying assets to the lessee Group (other than legal title) are accounted for as finance leases.

和 信 (續) 本集團作為承租人(續) (c) 短期租賃及低價值資產租 賃 本集團對其物業及辦公室設 備的短期租賃(從開始日期起 租期為12個月或以下且不包 含購買選擇權的和信)應用短 期租賃確認豁免。本集團對於 被視作低價值辦公室設備及

> 短期租賃及低價值資產租賃 的租賃付款在租賃期內採用 直線法確認作開支。

> 手提電腦租賃亦應用低價值

資產租賃確認豁免。

### 本集團作為出租人

當本集團作為出租人時,其於租賃 開始時(或修改租約時)釐定各租賃 是否為經營租賃或融資租賃。

倘屬本集團並未轉移資產擁有權所 附帶之絕大部分風險及報酬之租 賃,均分類為經營租賃。當合約包 含租賃及非租賃組成部分時,本集 團以相對獨立的銷售價格為基礎將 合約中的代價分配至各組成部分。 租金收入於租賃期按直線法入賬並 由於其經營性質於綜合損益表內計 入收益。磋商及安排經營租賃所產 生最初直接成本會加入租賃資產賬 面值, 並按與租金收入相同之基準 於租賃期內確認。或然租金於賺取 期間確認為收益。

將相關資產所有權附帶的絕大部分 報酬及風險轉讓予承租人集團的租 賃(法定所有權除外)均作為融資租 賃入賬。

31 December 2021 2021年12月31日

## 2.3 Summary of significant accounting policies 2.3 主要會計政策概要(續) (continued)

### **Business combinations and goodwill**

Business combinations are accounted for using the acquisition method. The consideration transferred is measured at the acquisition date fair value which is the sum of the acquisition date fair values of assets transferred by the Group, liabilities assumed by the Group to the former owners of the acquiree and the equity interests issued by the Group in exchange for control of the acquiree. For each business combination, the Group elects whether to measure the non-controlling interests in the acquiree that are present ownership interests and entitle their holders to a proportionate share of net assets in the event of liquidation at fair value or at the proportionate share of the acquiree's identifiable net assets. All other components of non-controlling interests are measured at fair value. Acquisition-related costs are expensed as incurred.

When the Group acquires a business, it assesses the financial assets and liabilities assumed for appropriate classification and designation in accordance with the contractual terms, economic circumstances and pertinent conditions as at the acquisition date. This includes the separation of embedded derivatives in host contracts of the acquiree.

If the business combination is achieved in stages, the previously held equity interest is remeasured at its acquisition date fair value and any resulting gain or loss is recognised in profit or loss.

Any contingent consideration to be transferred by the acquirer is recognised at fair value at the acquisition date. Contingent consideration classified as an asset or liability is measured at fair value with changes in fair value recognised in profit or loss. Contingent consideration that is classified as equity is not remeasured and subsequent settlement is accounted for within equity.

### 業務合併及商譽

業務合併採用收購法列賬。轉讓代 價按收購日的公平值計量,即本集 團所轉讓資產、本集團承擔之所收 購公司前擁有人負債與本集團為換 取所購公司控制權而發行的股權於 收購日的公平值的總和。就各項業 務合併而言,本集團選擇是否按公 平值或佔所收購公司的可識別資產 淨值的比例計量於收購公司的非控 股權益(為現有所有權權益及授權 其持有人在清盤情況下按比例分佔 資產淨值)。非控股權益的所有其 他組成部分按公平值計量。收購相 關成本於產生時支銷。

當本集團收購業務時,會根據合約 條款、收購日的經濟環境及有關條 件來評估承擔的金融資產及負債, 並進行適當的分類及列示。其包括 區分被收購方所訂立的主合約中的 嵌入式衍生工具。

倘業務合併為分階段實現,之前持 有的股權按收購日的公平值重新計 量,且產生的任何收益或虧損於損 益中確認。

收購方將予轉讓的任何或然代價按 收購日的公平值確認。分類為資產 或負債的或然代價按公平值計量, 公平值的變動於損益中確認。分類 為權益的或然代價並不重新計量且 隨後結算於權益內列賬。

31 December 2021 2021年12月31日

## 2.3 Summary of significant accounting policies 2.3 主要會計政策概要(續) (continued)

### **Business combinations and goodwill** (continued)

Goodwill is initially measured at cost, being the excess of the aggregate of the consideration transferred, the amount recognised for non-controlling interests and any fair value of the Group's previously held equity interests in the acquiree over the identifiable net assets acquired and liabilities assumed. If the sum of this consideration and other items is lower than the fair value of the net assets acquired, the difference is (after reassessment) recognised in profit or loss as a gain on bargain purchase.

After initial recognition, goodwill is measured at cost less any accumulated impairment losses. Goodwill is tested for impairment annually or more frequently if events or changes in circumstances indicate that the carrying value may be impaired. The Group performs its annual impairment test of goodwill as at 31 December. For the purpose of impairment testing, goodwill acquired in a business combination is, from the acquisition date, allocated to each of the Group's cash-generating units, or groups of cash-generating units, that are expected to benefit from the synergies of the combination, irrespective of whether other assets or liabilities of the Group are assigned to those units or groups of units.

Impairment is determined by assessing the recoverable amount of the cash-generating unit (group of cash-generating units) to which the goodwill relates. Where the recoverable amount of the cash-generating unit (group of cash-generating units) is less than the carrying amount, an impairment loss is recognised. An impairment loss recognised for goodwill is not reversed in a subsequent period.

Where goodwill has been allocated to a cash-generating unit (or group of cash-generating units) and part of the operation within that unit is disposed of, the goodwill associated with the operation disposed of is included in the carrying amount of the operation when determining the gain or loss on the disposal. Goodwill disposed of in these circumstances is measured based on the relative value of the operation disposed of and the portion of the cash-generating unit retained.

### 業務合併及商譽(續)

商譽初步按成本計量,即已轉讓代 價、就非控股權益確認金額及本集 團任何之前於被收購方持有股權的 公平值之總額超逾所收購可識別資 產淨值及所承擔負債的差額。倘該 代價及其他項目的總和低於所收購 資產淨值的公平值,其差額(經重 新評估後)將於損益確認為議價購 買收益。

首次確認後,商譽按成本減任何累 積減值虧損計量。商譽每年進行一 次減值測試或倘出現任何事件或情 況轉變顯示賬面值可能減值,則須 進行更頻密的測試。本集團每年於 12月31日進行其商譽減值測試。為 進行商譽減值測試,業務合併中所 收購的商譽應當自收購日起分攤至 本集團預計能自業務合併的協同效 應中收益的各現金產生單位或現金 產生單位組別,而不論本集團的其 他資產或負債是否分攤至該等單位 或單位組別。

減值乃透過評估與商譽有關現金產 生單位(現金產生單位組別)的可收 回金額而釐定。倘現金產生單位(現 金產生單位組別)的可收回金額低 於賬面值,則確認減值虧損。就商 譽確認的減值虧損不會於其後期間 撥回。

當商譽分配至現金產生單位(或現 金產生單位組別)且該單位內的部 分營運被出售,則在確認出售收益 或虧損時,出售營運相關的商譽也 被包括在營運賬面值中。在此情況 下出售的商譽乃根據所出售的營運 及所保留的現金產生單位部分的相 關價值而計量。

31 December 2021 2021年12月31日

# **2.3 Summary of significant accounting policies** *(continued)*

### Intangible assets (other than goodwill)

Intangible assets are measured on initial recognition at cost. The useful lives of intangible assets are assessed to be either finite or indefinite. Intangible assets with finite lives are subsequently amortised over the useful economic life and assessed for impairment whenever there is an indication that the intangible asset may be impaired. The amortisation period and the amortisation method for an intangible asset with a finite useful life are reviewed at least at each financial year end.

Intangible assets, representing eligibility rights to trade on or through The Hong Kong Stock Exchange Limited (the "Stock Exchange") and The Hong Kong Futures Exchange Limited, with indefinite useful lives are tested for impairment annually either individually or at the cash-generating unit level. These intangible assets are not amortised. The useful life of an intangible asset with an indefinite life is reviewed annually to determine whether indefinite life assessment continues to be supportable. If not, the change in the useful life assessment from indefinite to finite is accounted for on a prospective basis.

### **Financial assets and liabilities**

### Initial recognition and measurement

Financial assets and financial liabilities are recognised when the entity becomes a party to the contractual provisions of the instrument. Regular way purchases and sales of financial assets are recognised on trade-date, the date on which the Group commits to purchase or sell the asset.

## 2.3 主要會計政策概要(續)

### 無形資產(商譽除外)

### 金融資產及負債

初始確認及計量 當實體成為工具合約條文的訂約方 時,確認金融資產及金融負債。常 規金融資產買賣於交易日(即本集 團承諾購買或出售資產之日)確認。

31 December 2021 2021年12月31日

### 2.3 Summary of significant accounting policies 2.3 主要會計政策概要(續) (continued)

## Financial assets and liabilities (continued) Initial recognition and measurement (continued)

At initial recognition, the Group measures a financial asset or financial liability at its fair value plus or minus, in the case of a financial asset or financial liability not at fair value through profit or loss, transaction costs that are incremental and directly attributable to the acquisition or issue of the financial asset or financial liability, such as fees and commissions. Transaction costs of financial assets and financial liabilities carried at fair value through profit or loss are expensed in profit or loss. Immediately after initial recognition, an expected credit loss ("ECL") allowance is recognised for financial assets measured at amortised cost and investments in debt instruments measured at fair value through other comprehensive income ("FVOCI"), which results in an accounting loss being recognised in profit or loss when an asset is newly originated.

When the fair value of financial assets and liabilities differs from the transaction price on initial recognition, the entity recognises the difference as follows:

- When the fair value is evidenced by a quoted price in an (i) active market for an identical asset or liability (i.e. a Level 1 input) or based on a valuation technique that uses only data from observable markets, the difference is recognised as a gain or loss.
- In all other cases, the difference is deferred and the (ii) timing of recognition of deferred day one profit or loss is determined individually. It is either amortised over the life of the instrument, deferred until the instrument's fair value can be determined using market observable inputs, or realised through settlement.

### 金融資產及負債(續) 初始確認及計量(續)

於初始確認時,如屬並非按公平值 計入損益的金融資產或金融負債, 本集團按公平值加或減收購或發行 金融資產或金融負債附帶及直接應 佔的交易成本(如費用及佣金)計 量金融資產或負債。按公平值計入 損益的金融資產及金融負債的交易 成本於損益列支。當新產生一項資 產時,緊隨初始確認後,就按攤銷 成本計量的金融資產及按公平值計 入其他全面收益(「按公平值計入其 他全面收益」)的債務工具投資確認 預期信用損失(「預期信用損失」)撥 備,這導致於損益確認會計損失。

當金融資產及負債的公平值有別於 初始確認時的交易價格,實體按如 下方式確認有關差額:

- 當可識別資產或負債的公平值 (i) 有活躍市場的報價為依據(即 第一級參數)或基於僅採用可 觀察市場數據的估值技術時, 相關差額確認為收益或虧損。
- 在所有其他情況下,差額予以 (ii) 遞延,確認遞延首日損益的時 間逐項釐定。其可於工具的年 期內攤銷,或遞延百至工具的 公平值可使用市場可觀察數 據釐定,或透過結算變現。

31 December 2021 2021年12月31日

## 2.3 Summary of significant accounting policies 2.3 主要會計政策概要(續) (continued)

## Financial assets and liabilities (continued)

### (a) Financial assets

Classification and subsequent measurement (i) The Group's financial assets include accounts receivable, deposits and other receivables, loans and advances to customers, client trust bank balances, financial assets at fair value through profit or loss, financial assets at fair value through other comprehensive income, receivable from reverse repurchase agreements, derivative financial instruments, other assets and cash and cash equivalent.

The Group has applied HKFRS 9 and classifies its financial assets in the following measurement categories:

- Fair value through profit or loss ("FVTPL"); (i)
- (ii) Fair value through other comprehensive income ("FVOCI"); or
- (iii) Amortised cost.

The classification requirements for debt and equity instruments are described below:

### Debt instruments

Classification and subsequent measurement of debt instruments depend on:

- the Group's business model for managing the (i) asset; and;
- (ii) the cash flows characteristics of the asset.

金融資產及負債(續)

- (a) 金融資產 (i) 分類及隨後計量
  - 本集團的金融資產包括 應收款項、按金及其他 應收款項、給予客戶的 貸款及墊款、客戶信託 银行結餘、按公平值計 入損益的金融資產、按 公平值計入其他全面收 益的金融資產、反向回 **購協議應收款項、衍生** 金融工具、其他資產以 及現金及現金等價物。

本集團已應用香港財務 報告準則第9號並按下列 計量類別劃分其金融資 產:

- (i) 按公平值計入損益 (「按公平值計入損 益」);
- 按公平值計入其他 (ii) 全面收益(「按公平 值計入其他全面收 益」);或

(iii) 攤銷成本。

債務及權益工具的分類 規定説明如下:

債務工具 債務工具的分類及隨後 計量視乎以下而定:

- (i) 本集團管理資產的 業務模式;及
- 資產的現金流量特 (ii) 徵。

31 December 2021 2021年12月31日

## 2.3 Summary of significant accounting policies 2.3 主要會計政策概要(續) (continued)

#### Financial assets and liabilities (continued)

- (a) Financial assets (continued)
  - Classification and subsequent measurement (i) (continued)

#### Debt instruments (continued)

#### Business model assessment:

The business model reflects how the Group manages the assets in order to generate cash flows. That is, whether the Group's objective is solely to collect the contractual cash flows from the assets or is to collect both the contractual cash flows and cash flows arising from the sale of assets. If neither of these is applicable (e.g. financial assets are held for trading purposes). then the financial assets are classified as part of 'other' business model and measured at FVTPL. Factors considered by the Group in determining the business model for a group of assets include past experience on how the cash flows for these assets were collected, how the asset's performance is evaluated and reported to key management personnel, how risks are assessed and managed and how managers are compensated.

#### SPPI test:

The Group assesses the contractual terms of instruments to identify whether the contractual cash flows are 'solely payments of principal and interest on the principal amount outstanding' ("SPPI"). Financial assets that are consistent with a basic lending arrangement are considered to meet the SPPI criterion. In a 'basic lending arrangement', consideration for the time value of money and credit risk are typically the most significant elements of interest. It may also include consideration for other basic lending risks such as liquidity risks, costs associated with holding the financial assets for a period of time (e.g., servicing or administrative costs) and a profit margin.

# 金融資產及負債(續)

- (a) 金融資產(續)
  - 分類及隨後計量(續) (i)

#### 債務工具(續)

#### 業務模式評估:

業務模式反映本集團如 何管理資產以產生現金 流量。亦即,本集團的 目標是否僅為自資產收 取現金流量或同時收取 合約現金流量及出售資 產產生的現金流量。如 果以上均不適用(例如金 融資產持作買賣),則金 融資產劃分為「其他」業 務模式的一部分並按公 平值計入損益計量。本 集團於釐定一組資產的 業務模式時考慮的因素 包括如何收取該等資產 的現金流量、資產表現 如何評估及如何向主要 管理人員呈報、風險如 何評估及管理以及管理 者薪酬等方面的過往經 驗。

#### 僅為本金及利息付款測 試:

本集團評估工具的合約 條款以識別合約現金流 量是否「僅為未償還本 金額的本金及利息付 款」(「僅為本金及利息付 款」)。與基本借貸安排 相符的金融資產被視為 符合僅為本金及利息付 款標準。在「基本借貸安 排」中,貨幣時間價值及 信貸風險通常為利息的 最重要的考慮因素。其 所考慮的因素亦可能包 括其他基本借貸風險, 如流動性風險、持有金 融資產一段期間的相關 成本(例如服務或行政成 本)及利潤率。

31 December 2021 2021年12月31日

## 2.3 Summary of significant accounting policies 2.3 主要會計政策概要(續) (continued)

## Financial assets and liabilities (continued)

- (a) Financial assets (continued)
  - Classification and subsequent measurement (i) (continued) Debt instruments (continued) SPPI test: (continued)

Financial assets with embedded derivatives are considered in their entirety when determining whether their cash flows are solely payments of principal and interest.

Based on these factors, the Group classifies its debt instruments into one of the following three measurement categories:

Amortised cost: Assets that are held for collection of contractual cash flows where those cash flows represent solely payments of principal and interest ("SPPI"), and that are not designated at FVTPL, are measured at amortised cost. The carrying amount of these assets is adjusted by any ECL allowance recognised and measured as described in note 2.3(a)(ii). Interest income from these financial assets is included in 'Market making - debt securities and exchange traded funds' and 'Investments - fixed income securities, funds, derivatives and equity investments' using the effective interest rate method.

金融資產及負債(續) (a) 金融資產(續) 分類及隨後計量(續) (i)

> 債務工具(續) 僅為本金及利息付款測 試:(續) 附帶嵌入式衍生工具的 金融資產於釐定其現金 流量是否僅為本金及利 息付款時整體予以考慮。

> 基於該等因素,本集團 將其債務工具劃分為下 列三個計量類別:

> 攤銷成本:持作收取合 約現金流量的資產,倘 該等現金流量僅為本金 及利息付款,且未指定 為按公平值計入損益, 則按攤銷成本計量。該 等資產的賬面值就確認 及計量的預期信用損失 撥備予以調整(見附註 2.3(a)(ii))。該等金融資 產的利息收入採用實際 利率法計入「做市一債務 證券及交易所交易基金」 及「投資一固定收益證 券、基金、衍生工具及 股本投資|。

31 December 2021 2021年12月31日

## 2.3 Summary of significant accounting policies 2.3 主要會計政策概要(續) (continued)

#### Financial assets and liabilities (continued)

- (a) Financial assets (continued)
  - Classification and subsequent measurement (i) (continued) Debt instruments (continued) SPPI test: (continued)

EVOCI: Financial assets that are held for collection of contractual cash flows and for selling the assets. where the assets' cash flows represent SPPI, and that are not designated at FVTPL, are measured at FVOCI. Movements in the carrying amount are taken through OCI, except for the recognition of impairment gains or losses, interest revenue and foreign exchange gains and losses on the instrument's amortised cost which are recognised in profit or loss. When the financial asset is derecognised, the cumulative gain or loss previously recognised in OCI is reclassified from equity to profit or loss and recognised in 'Other income'. Interest income from these financial assets is included in 'Market making - debt securities and exchange traded funds' and 'Investments - fixed income securities, funds, derivatives and equity investments' using the effective interest rate method.

金融資產及負債(續) (a) 金融資產(續) 分類及隨後計量(續)

(i)

債務工具(續) 僅為本金及利息付款 測試:(續) 按公平值計入其他全面 收益:持作收取合約現 金流量及出售的金融資 產,倘該等資產的現金 流量僅為本金及利息付 款,且未指定為按公平

值計入損益,則按平值 計入其他全面收益計量。 賬面值的變動計入其他 全面收益,惟工具攤銷 成本的減值收益或虧損、 利息收入及外匯收益及 虧損除外,在此情況下 於損益確認。當金融資 產被終止確認時,先前 於其他全面收益確認的 累計收益或虧損由權益 重新分類至損益並於[其 他收益」確認。該等金融 資產的利息收入採用實 際利率法計入 [做市-債 務證券及交易所交易基 金」及「投資一固定收益 證券、基金、衍生工具

及股本投資」。

31 December 2021 2021年12月31日

## 2.3 Summary of significant accounting policies 2.3 主要會計政策概要(續) (continued)

### Financial assets and liabilities (continued)

- (a) Financial assets (continued)
  - Classification and subsequent measurement (i) (continued)

#### Debt instruments (continued)

FVTPL: Assets that do not meet the criteria for amortised cost or FVOCI are measured at fair value through profit or loss. A gain or loss on a debt investment that is subsequently measured at fair value through profit or loss and is not part of a hedging relationship is recognised in profit or loss and presented in the statement of profit or loss and other comprehensive income within 'Market making - debt securities' in the period in which it arises. Interest income from these financial assets is included in 'Market making - debt securities and exchange traded funds' and 'Investments - fixed income securities, funds, derivatives and equity investments' using the effective interest rate method.

The Group reclassifies debt investments when and only when its business model for managing those assets changes. The reclassification takes place from the start of the first reporting period following the change. Such changes are expected to be very infrequent and none occurred during the period.

# 金融資產及負債(續)

(a) 余融資產(續) 分類及隨後計量(續) (i)

#### 債務工具(續)

按公平值計入損益:不 符合攤銷成本或按公平 值計入其他全面收益標 準的資產按公平值計入 損益計量。其後按公平 值計入損益計量且並非 對沖關係組成部分的債 務投資收益或虧損於損 益確認,並於其產生期 間在損益及其他全面收 益表的「做市一債務證 券」內呈列。該等金融資 產的利息收入採用實際 利率法計入「做市一債務 證券及交易所交易基金」 及「投資一固定收益證 券、基金、衍生工具及 股本投資|。

當且僅當管理債務投資 的業務模式發生變動時, 本集團方將該等資產重 新分類。重新分類於發 生變動後的首個報告期 間的期初進行。預期此 類變動非常罕見,且期 內並未發生。

31 December 2021 2021年12月31日

## 2.3 Summary of significant accounting policies 2.3 主要會計政策概要(續) (continued)

### Financial assets and liabilities (continued)

- (a) Financial assets (continued)
  - Classification and subsequent measurement (i) (continued)

### Equity instruments

Equity instruments are instruments that meet the definition of equity from the issuer's perspective; that is, instruments that do not contain a contractual obligation to pay and that evidence a residual interest in the issuer's net assets. Examples of equity instruments include basic ordinary shares.

The Group subsequently measures all equity investments at fair value through profit or loss, except where the Group's management has elected, at initial recognition, to irrevocably designate an equity investment at fair value through other comprehensive income. The Group's policy is to designate equity investments as FVOCI when those investments are held for purposes other than to generate investment returns. When this election is used, fair value gains and losses are recognised in OCI and are not subsequently reclassified to profit or loss, including on disposal. Impairment losses (and reversal of impairment losses) are not reported separately from other changes in fair value. Dividends, when represent a return on such investments, continue to be recognised in profit or loss as other income when the Group's right to receive payments is established.

Gains and losses on equity investments at FVTPL are included in the 'Investments - fixed income securities, funds, derivatives and equity investments' line in the statement of profit or loss and other comprehensive income.

## 金融資產及負債(續)

- (a) 金融資產(續)
  - 分類及隨後計量(續) (i)

#### 權益工具

權益工具為從發行人的 角度符合權益定義的工 具;亦即並不包含合約 付款責任且為於發行人 淨資產剩餘權益憑證的 工具。權益工具的例子 包括基本普通股。

本集團隨後將所有權益 工具按公平值計入損益 計量,惟倘本集團管理 層於初始確認時不可撤 回地選擇指定權益工具 為按公平值計入其他全 面收益除外。本集團的 政策為,當權益投資持 作產生投資回報以外的 用涂時,將該等投資指 定為按公平值計入其他 全面收益。當作出該選 擇時,公平值收益及虧 損於其他全面收益確認, 並 防後 重 新 分 類 至 損 益 , 包括於出售時。減值虧 損(及減值虧損撥回)不 與公平值的其他變動分 開呈報。該等投資的回 報產生的股息,當本集 團收取相關款項的權利 確立時繼續於損益內確 認為其他收益。

按公平值計入損益的權 益工具的盈利及虧損計 入損益及其他全面收益 表的「投資一固定收益證 券、基金、衍生工具及 股本投資」一項內。

31 December 2021 2021年12月31日

## 2.3 Summary of significant accounting policies 2.3 主要會計政策概要(續) (continued)

#### Financial assets and liabilities (continued)

- (a) Financial assets (continued)
  - ECL allowance (ii)

The Group applies a simplified approach to measure ECL on trade receivable and a general approach to measure ECL on loans and advances to customers, time deposits and other financial assets accounted for at amortised cost as well as loan commitment.

Under the simplified approach, the Group measures the loss based on lifetime ECL. Under the general approach, financial assets migrate through the following three stages based on the change in credit risk since initial recognition:

#### Stage 1: 12-month ECL

For exposures where there has not been a significant increase in credit risk since initial recognition and that are not credit-impaired upon origination, the portion of the lifetime ECL associated with the probability of default events occurring within the next 12 months is recognised.

### Stage 2: Lifetime ECL - not credit-impaired

For exposures where there has been a significant increase in credit risk since initial recognition but are not credit-impaired, a lifetime ECL (i.e. reflecting the remaining lifetime of the financial asset) is recognised.

## 金融資產及負債(續)

- (a) 金融資產(續)
  - 預期信用損失撥備 (ii) 本集團應用簡易方法計 量交易應收款項的預期 信用損失,並應用一般 方法計量給予客戶的貸 款及墊款、定期存款及 其他按攤銷成本入賬的 金融資產以及貸款承擔 的預期信用損失。

根據簡易方法,本集團 根據全期預期信用損失 計量虧損。按照一般方 法, 金融工具乃基於初 步確認後的信貸風險變 動,透過下列三個階段 予以轉撥:

第一階段:12個月的 預期信用損失

就自初步確認後的信貸 風險並無重大變動,且 於產生時並無信貸減值 的情況而言,乃將與未 來十二個月出現違約事 件的可能性有關的全期 預期信用損失部分予以 確認。

第二階段:全期預期 信用損失一並無信貸 減值 至於自初步確認後的信 貸風險出現重大變動, 惟並無信貸減值的情況, 乃確認全期預期信用損 失,即反映 金融 資產 剩 餘生命周期。

31 December 2021 2021年12月31日

## 2.3 Summary of significant accounting policies 2.3 主要會計政策概要(續) (continued)

Financial assets and liabilities (continued)

- (a) Financial assets (continued)
  - ECL allowance (continued) (ii) Stage 3: Lifetime ECL - credit-impaired

Exposures are assessed as credit-impaired when one or more events that have a detrimental impact on the estimated future cash flows of that asset have occurred. For exposures that have become credit-impaired. a lifetime ECL is recognised and interest revenue is calculated by applying the effective interest rate to the amortised cost (net of provision) rather than the gross carrying amount.

At each reporting date, the Group assesses whether there has been a significant increase in credit risk for exposures since initial recognition by comparing the risk of default occurring over the expected life between the reporting date and the date of initial recognition. The Group considers reasonable and supportable information that is relevant and available without undue cost or effort for this purpose. This includes quantitative and qualitative information and also, forward-looking analysis. For certain portfolio of margin loans, the Group rebuts the presumption that there have been significant increases in credit risk since initial recognition when financial assets are more than 30 days past due as management considers the probability of default is highly correlated with the collateral value rather than the past due days.

金融資產及負債(續) (a) 金融資產(續) 預期信用損失撥備(續) (ii) 第三階段:全期預期 信用損失一信貸減值 當發生會對該資產估計

未來現金流量造成不利

影響的一項或多項事件, 則有關情況會被評定為

出現信貸減值。就已出 現信貸減值的情況而言,

會確認全期預期信用損

失, 並透過於攤銷成本

(扣除撥備)而非賬面總

值應用實際利率,以計 算利息收入。 於各報告日期,本集團 會將由報告日期至初步 確認日期的預計生命周 期內發生的違約風險比 較,以評估自初步確認 以來信貸風險是否顯著 增加。本集團就此會考 慮相關及毋須支付過多 成本或努力而已可得的 合理及具支持理據的資 料,當中包括量化及質 化資料以及前瞻性分析。 關於若干孖展貸款組合, 當金融資產逾期超過30 天時,由於管理層認為 違約機會與抵押價值(而 非逾期天數) 具密切關 連,故本集團將自初步 確認以來信貸風險顯著 增加的假設推翻。

31 December 2021 2021年12月31日

## 2.3 Summary of significant accounting policies 2.3 主要會計政策概要(續) (continued)

### Financial assets and liabilities (continued)

- (a) Financial assets (continued)
  - ECL allowance (continued) (ii) Stage 3: Lifetime ECL – credit-impaired (continued)

The Group assesses whether the credit risk on an exposure has increased significantly on an individual or collective basis. For the purposes of a collective evaluation of impairment, financial instruments are grouped on the basis of shared credit risk characteristics, taking into account instrument type, remaining term to maturity and other relevant factors.

The amount of ECL is measured as the probabilityweighted present value of all cash shortfalls over the expected life of the financial asset discounted at its original effective interest rate. The cash shortfall is the difference between all contractual cash flows that are due to the Company and all the cash flows that the Company expects to receive. The amount of the loss is recognised using a provision for doubtful debts account.

If, in a subsequent period, credit quality improves and reverses any previously assessed significant increase in credit risk since origination, then the provision for doubtful debts reverts from lifetime ECL to 12-month ECL.

金融資產及負債(續)

- (a) 金融資產(續)
  - 預期信用損失撥備(續) (ii) 第三階段:全期預期 信用損失一信貸減值 (續) 本集團按個別或集體基 準評估信貸風險是否顯 著增加。為集體評估減 值,本集團按共享信貸 風險特徵之基準,並考 慮到工具類別、距離到 期之剩餘年期及其他相 關因素,將金融工具分 門別類。

預期信用損失的金額乃 計量為按原實際利率貼 現的金融資產預計年期 內所有現金不足額的可 能性加權現值。現金不 足額為所有結欠本公司 的合約現金流量與本公 司預期將收取的現金流 量兩者的差額。虧損余 額採用呆賬撥備確認。

倘於往後期間,信貸質 素改善及撥回早前所評 估自產生以來信貸風險 的顯著增長,則將呆賬 撥備由全期預期信用損 失恢復為12個月的預期 信用損失。

31 December 2021 2021年12月31日

## 2.3 Summary of significant accounting policies 2.3 主要會計政策概要(續) (continued)

### Financial assets and liabilities (continued)

- (a) Financial assets (continued)
  - (iii) Modification of loans

The Group sometimes renegotiates or otherwise modifies the contractual cash flows of loans to customers. When this happens, the Group assesses whether or not the new terms are substantially different to the original terms. The Group does this by considering, among others, the following factors:

- If the borrower is in financial difficulty, whether the modification merely reduces the contractual cash flows to amounts the borrower is expected to be able to pay.
- Whether any substantial new terms are introduced, • such as a profit share/equity-based return that substantially affects the risk profile of the loan.
- Significant extension of the loan term when the borrower is not in financial difficulty.
- Significant change in the interest rate. •
- Change in the currency the loan is denominated in.
- Insertion of collateral, other security or credit • enhancements that significantly affect the credit risk associated with the loan.

# 金融資產及負債(續)

- (a) 金融資產(續)
  - (iii) 貸款的修訂 本集團有時會重新協定 或以其他方式修訂給予 客戶的貸款的合約現金 流量。在此情況下,本 集團會評估新條款是否 與原條款存在較大差異。 本集團在評估時考慮(其 中包括)下列因素:
    - 借款人是否面臨財 務困境,修訂是否 僅僅將合約現金流 量減少至借款人預 期能夠支付的金額。
    - 是否引入任何實質 性的新條款,如對 貸款的風險狀況產 生實質影響的利潤 分成/以權益為基 礎的回報。
    - 當借款人未面臨財 務困境時大幅延長 貸款期限。
    - 利率大幅變動。
    - 貸款的計價貨幣變 動。
    - 插入對貸款相關的 信貸風險產生重大 影響的抵押品、其 他擔保或強化信貸 條件。

31 December 2021 2021年12月31日

## 2.3 Summary of significant accounting policies 2.3 主要會計政策概要(續) (continued)

# Financial assets and liabilities (continued)

- (a) Financial assets (continued)
  - (iii) Modification of loans (continued)

If the terms are substantially different, the Group derecognises the original financial asset and recognises a 'new' asset at fair value and recalculates a new effective interest rate for the asset. The date of renegotiation is consequently considered to be the date of initial recognition for impairment calculation purposes, including for the purpose of determining whether a significant increase in credit risk has occurred. However, the Group also assesses whether the new financial asset recognised is deemed to be credit-impaired at initial recognition, especially in circumstances where the renegotiation was driven by the debtor being unable to make the originally agreed payments. Differences in the carrying amount are also recognised in profit or loss as a gain or loss on derecognition.

If the terms are not substantially different, the renegotiation or modification does not result in derecognition, and the Group recalculates the gross carrying amount based on the revised cash flows of the financial asset and recognises a modification gain or loss in profit or loss. The new gross carrying amount is recalculated by discounting the modified cash flows at the original effective interest rate (or credit-adjusted effective interest rate for purchased or originated credit-impaired financial assets).

金融資產及負債(續)

- (a) 余融資產(續)
  - (iii) 貸款的修訂(續) 倘若條款存在較大差異, 則本集團終止確認原金 融資產並按公平值確認 一項[新|資產,並重新 計算該資產新的實際利 率。重訂日期因而被視 為就減值計算而言(包括 就釐定信貸風險是否大 幅增加而言)的初始確認 日期。然而,本集團亦 評估所確認的新金融資 產於初始確認時是否出 現信貸減值,特別是當 重訂是在債務人無法作 出原定付款而促成的情 況下。賬面值差額亦於 損益確認為終止確認產 生的收益或虧損。

倘若條款並無較大差異, 則重訂或修訂不會導致 終止確認,而本集團會 基於金融資產的經修訂 現金流量重新計算賬面 總值, 並於損益確認修 訂收益或虧損。新的賬 面總值透過按原實際利 率(或購入或產生的信貸 減值金融資產的信貸調 整實際利率)貼現經修訂 現金流量重新計算得出。

31 December 2021 2021年12月31日

## 2.3 Summary of significant accounting policies 2.3 主要會計政策概要(續) (continued)

### Financial assets and liabilities (continued)

- (a) Financial assets (continued)
  - (iv) Derecognition other than on a modification Financial assets, or a portion thereof, are derecognised when the contractual rights to receive the cash flows from the assets have expired, or when they have been transferred and either (i) the Group transfers substantially all the risks and rewards of ownership, or (ii) the Group neither transfers nor retains substantially all the risks and rewards of ownership and the Group has not retained control.

The Group enters into transactions where it retains the contractual rights to receive cash flows from assets but assumes a contractual obligation to pay those cash flows to other entities and transfers substantially all of the risks and rewards. These transactions are accounted for as 'pass through' transfers that result in derecognition if the Group:

- (i) has no obligation to make payments unless it collects equivalent amounts from the assets;
- is prohibited from selling or pledging the assets; (ii) and
- (iii) has an obligation to remit any cash it collects from the assets without material delay.

金融資產及負債(續)

- (a) 金融資產(續)
  - (iv) 終止確認(修訂除外) 當收取現金資產現金流 量的合約權利到期,或 已被轉讓且(i)本集團已轉 讓所有權的絕大部分風 險及回報,或(ii)本集團 既未轉讓亦未保留所有 權的絕大部分風險及回 報且本集團並無保留控 制權時,則金融資產(或 其中一部分)終止確認。

本集團訂立保留收取資 產現金流量的合約權利 但承擔向其他實體支付 該等現金流量的合約責 任並轉讓絕大部分風險 及回報的交易。該等交 易作為「轉嫁」轉讓入 賬,於下列情況下終止 確認:

- 本集團除非在收取 (i) 來自該等資產的同 等金額的情況下, 否則並無付款責任;
- (ii) 本集團被禁止出售 或質押該等資產; 及
- 本集團於收取來自 (iii) 該等資產的現金後 有責任在不出現重 大延誤的情況下將 現金匯出。

31 December 2021 2021年12月31日

## 2.3 Summary of significant accounting policies 2.3 主要會計政策概要(續) (continued)

#### Financial assets and liabilities (continued)

- (a) Financial assets (continued)
  - (iv) Derecognition other than on a modification (continued)

Collateral (shares and bonds) furnished by the Group under standard repurchase agreements and securities lending and borrowing transactions is not derecognised because the Group retains substantially all the risks and rewards on the basis of the predetermined repurchase price, and the criteria for derecognition are therefore not met. This also applies to certain securitisation transactions in which the Group retains a subordinated residual interest.

Financial liabilities (b)

Classification and subsequent measurement

In both the current and prior period, financial liabilities are classified as subsequently measured at amortised cost, except for:

Financial liabilities at fair value through profit or loss: this classification is applied to derivatives and financial liabilities held for trading. Gains or losses on financial liabilities designated at fair value through profit or loss are presented partially in other comprehensive income (the amount of change in the fair value of the financial liability that is attributable to changes in the credit risk of that liability, which is determined as the amount that is not attributable to changes in market conditions that give rise to market risk) and partially profit or loss (the remaining amount of change in the fair value of the liability). This is unless such a presentation would create, or enlarge, an accounting mismatch, in which case the gains and losses attributable to changes in the credit risk of the liability are also presented in profit or loss.

Financial liabilities are derecognised when the obligation specified in the contract is discharged or cancelled, or expires.

### 金融資產及負債(續)

- (a) 金融資產(續)
  - (iv) 終止確認(修訂除外) (續) 本集團根據標準回購協 議及證券借貸交易提供 的抵押品(股份及債權) 不予終止確認,原因為 本集團保留基於事先釐 定的回購價格的絕大部 分風險及回報,因此不 符合終止確認標準。這 亦適用於本集團保留後 償剩餘權益的某些證券 化交易。
- (b) 金融負債 分類及隨後計量 於本期間及過往期間,金融負 債分類為隨後按攤銷成本計 量,惟以下除外:

按公平值計入損益的金融負 債:此分類適用於持作買賣的 衍生工具及金融負債。指定為 按公平值計入損益的金融負 債的盈利或虧損部分於其他 全面收益呈列(金融負債信貸 風險變動導致的公平值變動 金額,其釐定為並非歸因於產 生市場風險的市場狀況變動 的金額)及部分於損益呈列(負 **債公平值的其餘變動金額**)。 但倘若該呈列方式會產生或 擴大會計錯配,則負債信貸風 險變動導致的盈利或虧損亦 於損益呈列。

倘合約中列明的責任被解除、 取消或到期,則須終止確認金 融負債。

31 December 2021 2021年12月31日

## 2.3 Summary of significant accounting policies 2.3 主要會計政策概要(續) (continued)

#### **Derivative financial instruments**

The Group's derivative financial instruments are initially recognised at their fair value on the date on which a derivative contract is entered into and are subsequently remeasured at fair value.

Derivatives are carried as assets when the fair value is positive and as liabilities when the fair value is negative. Any gains or losses arising from changes in fair value of derivatives are taken directly to statement of profit or loss and other comprehensive income.

Whilst the Group enters into a derivative contract for trading purposes or to provide economic hedges under the Group's risk management framework, it does not apply hedge accounting.

### Offsetting of financial instruments

Financial assets and financial liabilities are offset and the net amount is reported in the statement of financial position if there is a currently enforceable legal right to offset the recognised amounts and there is an intention to settle on a net basis, or to realise the assets and settle the liabilities simultaneously.

### Shares held under the share award scheme

Own equity instruments which are reacquired (shares held under the share award scheme) are recognised at cost and deducted from equity. No gain or loss is recognised in profit or loss on the purchase, sale, issue or cancellation of the Group's own equity instruments. Any difference between the carrying amount and the consideration is recognised in equity.

#### 衍生金融工具

本集團衍生金融工具於衍生合約訂 立日期初步按其公平值確認,其後 按公平值再次計量。

倘公平值為正數,衍生工具以資產 入賬,而公平值倘為負數,則以負 債入賬。衍生工具的公平值變動產 生的任何盈虧直接計入損益及其他 全面收益表。

當本集團根據本集團風險管理框架 為交易目的或提供經濟對沖而訂立 衍生工具合約時,並不應用對沖會 計。

#### 抵銷金融工具

倘存在現時可強制執行的法律權利 可抵銷已確認金額,且有意以淨額 基準結算或同時變現資產及清償 負債,則可抵銷金融資產及金融負 **債**,而淨額於財務狀況表呈報。

## 股份獎勵計劃項下持有的 股份

購回本身的權益工具(股份獎勵計 劃項下持有的股份)按成本確認並 於權益中扣除。本集團購買、出 售、發行或註銷本身的權益工具所 得收益或虧損概不於損益賬確認。 賬面值與代價之間的任何差額於權 益確認。

31 December 2021 2021年12月31日

## 2.3 Summary of significant accounting policies 2.3 主要會計政策概要(續) (continued)

### **Client trust bank balances**

The Group maintains trust and segregated accounts with authorised financial institutions to hold clients' deposits arising from normal business transactions. The Group has classified the clients' monies as client trust bank balances under the current assets in the consolidated statement of financial position as the Group is allowed to retain some or all of the interest income on the clients' monies and recognised corresponding accounts payable to the respective customers in the current liabilities clients on grounds that it is liable for any loss or misappropriation of clients' monies. Under the Hong Kong Securities and Futures Ordinance (Cap. 571) and the Hong Kong Insurance Companies Ordinance (Cap. 41), the Group is not allowed to use the clients' monies to settle its own obligation.

#### **Fiduciary activities**

Apart from the client trust bank balances as mentioned above, the Group provides brokerage and asset management services and the Group acts in a fiduciary capacity which results in the holding or placing of assets on behalf of its customers. These assets and any gains or losses arising thereon are not included in these financial statements as the Group has no contractual rights to these assets and its gains or losses under fiduciary activities.

### Cash and cash equivalents

For the purpose of the consolidated statement of cash flows, cash and cash equivalents comprise cash on hand and demand deposits, and have a short maturity of generally within three months when acquired, less bank overdrafts which are repayable on demand and form an integral part of the Group's cash management.

For the purpose of the consolidated statement of financial position, cash and cash equivalents comprise cash on hand and at banks, including term deposits, and assets similar in nature to cash, which are not restricted as to use.

#### 客戶信託銀行結餘

本集團於獲授權金融機構開設信託 及獨立賬戶,以保管客戶來自一般 業務交易的存款。本集團將客戶款 項歸類為綜合財務狀況表流動資產 項下的客戶信託銀行結餘,原因為 本集團獲准保留客戶款項的部分或 全部利息收入, 並基於其對客戶款 項的任何損失或挪用負責而確認應 付流動負債賬戶內有關客戶的相應 款項。根據香港法例第571章香港 證券及期貨條例及香港法例第41章 香港保險公司條例,本集團不得動 用客戶款項清償其自身債務。

### 受託活動

除上文所述的客戶信託銀行結餘 外,本集團提供經紀服務及資產管 理服務,本集團在當中以受託人身 份行事,以致須代其客戶持有或配 售資產。該等資產及其所產生的任 何收益或虧損不會計入該等財務報 表,原因為本集團對該等資產及其 根據受託活動的收益或虧損概無合 約權利。

#### 現金及現金等價物

就綜合現金流量表而言,現金及現 金等價物包括手頭現金及活期存 款,通常於購入後三個月以內的較 短期限到期,減須按要求償還的銀 行透支,並構成本集團現金管理的 一部分。

就綜合財務狀況表而言,現金及現 金等價物包括手頭及銀行現金(包 括定期存款及與現金性質相似的資 產),其用途並無限制。

31 December 2021 2021年12月31日

# 2.3 Summary of significant accounting policies 2.3 主要會計政策概要(續)

(continued)

### Other assets

Other assets represent the deposits and admission fee paid to the Stock Exchange, Hong Kong Futures Exchange Limited, Hong Kong Securities Clearing Company Limited and other regulators. They are intended to be held on a long-term basis and are stated at the nominal amount.

#### **Provisions**

A provision is recognised when a present obligation (legal or constructive) has arisen as a result of a past event and it is probable that a future outflow of resources will be required to settle the obligation, provided that a reliable estimate can be made of the amount of the obligation.

When the effect of discounting is material, the amount recognised for a provision is the present value at the end of the reporting period of the future expenditures expected to be required to settle the obligation. The increase in the discounted present value amount arising from the passage of time is included in finance costs in profit or loss.

#### **Income tax**

Income tax comprises current and deferred tax. Income tax relating to items recognised outside profit or loss is recognised outside profit or loss, either in other comprehensive income or directly in equity.

Current tax assets and liabilities for the current and prior periods are measured at the amount expected to be recovered from or paid to the taxation authorities, based on tax rates (and tax laws) that have been enacted or substantively enacted by the end of the reporting period, taking into consideration interpretations and practices prevailing in the countries in which the Group operates.

Deferred tax is provided, using the liability method, on all temporary differences at the end of the reporting period between the tax bases of assets and liabilities and their carrying amounts for financial reporting purposes.

#### 其他資產

其他資產指支付予聯交所、香港期 貨交易所有限公司、香港中央結算 有限公司及其他監管機構的按金及 准入費。其他資產擬作長期持有, 並按面額列賬。

### 撥備

由於過往發生的事件引致目前出現 法定或推定責任,而該等責任很可 能導致日後資源流出以履行責任, 並能夠可靠估計責任金額時,則確 認撥備。

當有重大貼現影響時,會就預期須 用作支付責任的未來開支於報告期 未的現值確認撥備。因時間流逝所 導致折現現值的金額增加,會列入 損益賬的融資成本。

### 所得税

所得税包括即期及遞延税項。於損 益賬外確認的各項目,其有關所得 税於損益賬外的其他全面收益或直 接於權益內確認。

本期及過往期間的即期税項資產及 負債乃經考慮本集團經營所在國家 的現行詮釋及慣例,根據於報告期 末的已制訂或實際已制定的税率(及 税務法例),按預期可自税務機關 收回或付予税務機關的數額計量。

於報告期末,資產與負債的税基與 其作為財務申報用途的賬面值之間 的所有暫時差額,須按負債法就遞 延税項計提撥備。

31 December 2021 2021年12月31日

## 2.3 Summary of significant accounting policies 2.3 主要會計政策概要(續) (continued)

#### **Income tax** (continued)

Deferred tax liabilities are recognised for all taxable temporary differences, except:

- when the deferred tax liability arises from the initial recognition of goodwill or an asset or liability in a transaction that is not a business combination and, at the time of the transaction, affects neither the accounting profit nor taxable profit or loss; and
- in respect of taxable temporary differences associated with investments in subsidiaries, when the timing of the reversal of the temporary differences can be controlled and it is probable that the temporary differences will not reverse in the foreseeable future.

Deferred tax assets are recognised for all deductible temporary differences, the carryforward of unused tax credits and any unused tax losses. Deferred tax assets are recognised to the extent that it is probable that taxable profit will be available against which the deductible temporary differences, the carryforward of unused tax credits and unused tax losses can be utilised, except:

- when the deferred tax asset relating to the deductible temporary differences arises from the initial recognition of an asset or liability in a transaction that is not a business combination and, at the time of the transaction, affects neither the accounting profit nor taxable profit or loss; and
- in respect of deductible temporary differences associated with investments in subsidiaries, deferred tax assets are only recognised to the extent that it is probable that the temporary differences will reverse in the foreseeable future and taxable profit will be available against which the temporary differences can be utilised.

所得税(續) 所有應課税暫時差額均會確認遞延 税項負債,惟以下情況例外:

- 非業務合併的交易中經初始 確認商譽或資產或負債而產 生的遞延税項負債,而於關交 易時對會計溢利或應課税損 益概無構成影響;及
- 對於涉及於附屬公司的投資 的應課税暫時差額而言,撥回 暫時差額的時間可以控制,而 暫時差額很可能不會在可見 將來撥回。

對於所有可予扣減的暫時差額、承 前未動用税項抵免及未動用税項虧 損,均確認遞延税項資產。若很可 能出現應課税溢利用以抵銷該等可 扣減暫時差額、承前未動用税項抵 免及未動用税項虧損,則遞延税項 資產可確認入賬,惟以下情況例外:

- 非業務合併的交易中初始確 認資產或負債而產生可扣減 暫時差額的遞延税項資產,而 於有關交易時對會計溢利或 應課税損益概無構成影響;及
- 對於涉及於附屬公司的投資 的可扣減暫時差額而言,只有 在暫時差額很可能於可見將 來撥回,且很可能出現應課税 溢利用以抵銷該等暫時差額 時,方會確認遞延税項資產。

31 December 2021 2021年12月31日

## 2.3 Summary of significant accounting policies 2.3 主要會計政策概要(續) (continued)

### **Income tax** (continued)

The carrying amount of deferred tax assets is reviewed at the end of each reporting period and reduced to the extent that it is no longer probable that sufficient taxable profit will be available to allow all or part of the deferred tax asset to be utilised. Unrecognised deferred tax assets are reassessed at the end of each reporting period and are recognised to the extent that it has become probable that sufficient taxable profit will be available to allow all or part of the deferred tax asset to be recovered.

Deferred tax assets and liabilities are measured at the tax rates that are expected to apply to the period when the asset is realised or the liability is settled, based on tax rates (and tax laws) that have been enacted or substantively enacted by the end of the reporting period.

#### Revenue from contracts with customers

Revenue from contracts with customers is recognised when control of goods or services is transferred to the customers at an amount that reflects the consideration to which the Group expects to be entitled in exchange for those goods or services.

When the consideration in a contract includes a variable amount, the amount of consideration is estimated to which the Group will be entitled in exchange for transferring the goods or services to the customer. The variable consideration is estimated at contract inception and constrained until it is highly probable that a significant revenue reversal in the amount of cumulative revenue recognised will not occur when the associated uncertainty with the variable consideration is subsequently resolved.

#### 所得税(續)

期末進行審閱, 並予以相應扣減, 直至不可能有足夠應課税溢利用以 抵銷全部或部分遞延税項資產為 止。未確認的遞延税項資產乃按可 能獲得足夠應課税溢利以收回全部 或部分遞延税項資產的情況下於報 告期末重新評估並予以確認。

遞延税項資產及負債乃根據於各報 告期末已實施或實質上已實施的税 率(及税務法例),按變現資產或清 償負債的期間預期適用的税率予以 計量。

#### 客戶合約收益

當商品或服務的控制權轉移至客戶 時,則按可反映本集團預期將就該 等商品或服務交換可收取的代價金 額確認客戶合約收益。

倘合約代價包含可變金額,則按本 集團將就轉移商品或服務予客戶交 換所得金額估計代價金額。可變代 價於合約開始時估計及受限制,直 至與可變代價相關的不確定因素其 後解除時累計已確認的收入很可能 不會發生重大撥回。

31 December 2021 2021年12月31日

## 2.3 Summary of significant accounting policies 2.3 主要會計政策概要(續) (continued)

### **Revenue from contracts with customers** (continued)

Provision of securities and futures brokerage services The performance obligation is satisfied at a point in time when the customer has obtained control of the service, generally when the trades are executed.

#### Provision of investment banking services

The performance obligation for sponsoring and certain consultancy and financial advisory services are fulfilled when all the relevant duties of a sponsor or a financial advisor as stated in the contract are completed.

Revenue from sponsoring fee is recognised at a point in time when all the relevant duties of a sponsor as stated in the contract are completed. Certain consultancy and financial advisory services' performance obligations are satisfied over time as services are rendered if the customer simultaneously receives and consumes the benefits provided by the Group.

#### Provision of asset management services

Revenue from asset management services is recognised over time as the services are provided. Fees for asset management services are calculated based on a fixed percentage of the value of assets managed.

Performance fees are recognised on the performance fee valuation day of the investment funds and managed accounts when there is a positive performance for the relevant performance period and it is determined that it will not result in significant reversal in a subsequent period, taking into consideration the relevant basis of calculation for the investment funds and managed accounts.

Fund distribution activities are separate performance obligations from the asset management and the obligation being satisfied at a point in time upon the investors' subscription. Subscription and handling fees relating to the distribution services are recognised at a point in time when the services are performed and the amount is known.

客戶合約收益(續)

提供證券及期貨經紀服務 履約責任在客戶取得服務控制權之 時達成,通常為交易簽立時。

#### 提供投資銀行服務

保薦及若干顧問及財務諮詢服務的 履約責任乃於合約所載保薦人或財 務顧問相關職責全部完成時達成。

保薦費用所得收入於合約所載保薦 人相關職責全部完成時確認。倘客 戶同時收到及消耗本集團提供的利 益,則若干顧問及財務諮詢服務履 約責任隨提供服務而達成。

#### 提供資產管理服務

資產管理服務所得收入隨提供服務 確認。資產管理服務費用按所管理 資產價值的某個固定百分比計算。

倘於相關表現期間有正面表現,且 釐定不會導致後續期間作出重大撥 回(當中考慮投資基金及管理賬戶 的相關計算基準),則表現費於投 資基金及管理賬戶的表現費估值日 確認。

基金分派活動是獨立於資產管理的 表現責任,該責任於投資者認購後 在某一時間點履行。與分銷服務有 關的認購及手續費於提供服務且金 額已知時在某時間點確認。

31 December 2021 2021年12月31日

## 2.3 Summary of significant accounting policies 2.3 主要會計政策概要(續) (continued)

## **Revenue from contracts with customers** (continued)

#### Provision of wealth management service

The performance obligation relating to the insurance brokerage service is satisfied at the point when the terms of the insurance policy have been agreed contractually by the insurer and policyholder, and the insurer has a present right to payment from the policyholder (the 'transaction date').

### Revenue from other sources and other income

Interest income is recognised on an accrual basis using the effective interest method by applying the rate that exactly discounts the estimated future cash receipts over the expected life of the financial instrument, to the gross carrying amount of the financial asset.

### **Employee benefits**

(a) Retirement benefit scheme

The Group operates a defined contribution Mandatory Provident Fund retirement benefit scheme (the "MPF Scheme") under the Mandatory Provident Fund Schemes Ordinance for all of its employees. Contributions are made based on a percentage of the employees' basic salaries and are charged to profit or loss as they become payable in accordance with the rules of the MPF Scheme. The assets of the MPF Scheme are held separately from those of the Group in an independently administered fund. The Group's employer contributions vest fully with the employees when contributed into the MPF Scheme.

(b) Bonuses

The Group recognises a liability and an expense for bonuses, based on an approved formula that takes into consideration the profit attributable to the Group after certain adjustments. The Group recognises a provision where contractually obliged or where there is a past practice that has created a constructive obligation.

客戶合約收益(續)

#### 提供財富管理服務

與保險經紀服務有關的履約責任於 保險公司與保單持有人以合約協定 保單條款,且保險公司有現有權利 向保單持有人收取付款時(「交易日 期1)履行。

來自其他來源的收入及其他 收益

利息收入使用實際利率法,採用將 金融工具預計年期內的估計未來現 金收款準確貼現至金融資產賬面值 總額的利率,按累計基準確認。

#### 僱員福利

- (a) 退休福利計劃 本集團根據強制性公積金計 **劃條例**,為所有僱員設立界定 供款的強制性公積金退休福 利計劃(「強積金計劃」)。根 據強積金計劃的規則,供款額 按僱員基本薪酬的一定百分 比計算,並於產生時在損益賬 中扣除。強積金計劃的資產乃 以獨立管理基金方式與本集 團的資產分開持有。本集團向 強積金計劃繳納僱主供款後, 該等供款即全數歸僱員所有。
- (b) 花紅

本集團按照認可計算方法就 花紅確認負債及開支,該計算 方法已考慮本集團應佔溢利 並作出若干調整。於出現合約 責任或過往慣例引致推定責 任時,本集團即確認撥備。

31 December 2021 2021年12月31日

## 2.3 Summary of significant accounting policies 2.3 主要會計政策概要(續) (continued)

#### **Employee benefits** (continued)

#### (c) Share-based payments

The Group operates two equity-settled share-based compensation schemes including a share option scheme and a share award scheme for the purpose of assisting in recruiting, retaining and motivating key staff members. Employees (including directors) of the Group receive remuneration in the form of share-based payments, whereby employees render services as consideration for equity instruments ("equity-settled transactions").

The cost of equity-settled transactions with employees is measured by reference to the fair value at the date at which they are granted. The cost of equity-settled transactions is recognised, together with a corresponding increase in the "share award reserve" and "share option reserve" under equity, over the period in which the performance and/or service conditions are fulfilled in share-based compensation expense. The cumulative expense recognised for equity-settled transactions at the end of each reporting period until the vesting date reflects the extent to which the vesting period has expired and the Group's best estimate of the number of equity instruments that will ultimately vest. The charge or credit to profit or loss for a period represents the movement in the cumulative expense recognised as at the beginning and end of that period.

No expense is recognised for awards that do not ultimately vest, except for equity-settled transactions where vesting is conditional upon a market or non-vesting condition, which are treated as vesting irrespective of whether or not the market or non-vesting condition is satisfied, provided that all other performance and/or service conditions are satisfied.

僱員福利(續)

(c) 以股份為基礎付款 本集團採納兩項以權益結算 以股份為基礎薪酬計劃(包括 一項購股權計劃及一項股份 獎勵計劃),以協助招聘、挽 留及激勵關鍵員工。本集團 的僱員(包括董事)獲得以股 份為基礎付款形式的薪酬,據 此,僱員以提供服務作為權益 工具的代價(「以權益結算交 易|)。

> 與僱員以權益結算交易的成 本乃參考其於授出日期的公 平值計量。以權益結算交易的 成本於表現及/或服務條件 達成期間與相應的權益下 [股 份獎勵儲備」及「購股權儲備」 增加一併在以股份為基礎的 薪酬開支下確認。於各報告期 末直至歸屬日期就以權益結 算交易確認的累計開支,反映 歸屬期間已屆滿及本集團將 最終歸屬的權益工具數目的 最佳估計。於某期間的損益賬 內扣除或計入的金額指於該 期間的期初及期末確認的累 計開支變動。

> 最終並無歸屬的獎勵不會確 認開支,惟歸屬以市場或非歸 屬條件為條件的以權益結算 交易除外,無論市場或非歸屬 條件是否達成,其均會被視為 已歸屬,惟所有其他表現及/ 或服務條件須已達成。

31 December 2021 2021年12月31日

## 2.3 Summary of significant accounting policies 2.3 主要會計政策概要(續) (continued)

### **Employee benefits** (continued)

(c) Share-based payments (continued)

Where the terms of an equity-settled award are modified, as a minimum an expense is recognised as if the terms had not been modified. In addition, an expense is recognised for any modification that increases the total fair value of the share-based payments, or is otherwise beneficial to the employee as measured at the date of modification.

Where an equity-settled award is cancelled, it is treated as if it had vested on the date of cancellation, and any expense not yet recognised for the award is recognised immediately. This includes any award where non-vesting conditions within the control of either the Group or the employee are not met. However, if a new award is substituted for the cancelled award, and is designated as a replacement award on the date that it is granted, the cancelled and new awards are treated as if they were a modification of the original award, as described in the previous paragraph.

The dilutive effect (if any) of outstanding options is reflected as additional share dilution in the computation of earnings per share.

#### **Dividends**

Final dividends are recognised as a liability when they are approved by the shareholders in a general meeting.

Interim dividends are simultaneously proposed and declared, because the Company's articles of association grant the directors the authority to declare interim dividends. Consequently, interim dividends are recognised immediately as a liability when they are proposed and declared.

#### 僱員福利(續)

(c) 以股份為基礎付款(續) 倘以權益結算獎勵的條款獲 修訂,開支會按最低金額予以 確認,猶如條款並未修改。此 外,倘任何修訂會增加以股份 為基礎付款的公平值總額,或 於修訂日期計量時有利於僱 員,則會確認為開支。

> 倘以權益結算獎勵被註銷,則 被視為於註銷當日已歸屬處 理,而尚未就該獎勵確認的任 何開支須即時予以確認,當中 包括未達成本集團或僱員控 制以內非歸屬條件的任何獎 勵。然而,倘有一項新獎勵取 代已經註銷獎勵,及於授出當 日被指定為該獎勵的替代品, 則該已註銷及新獎勵均被視 為原有獎勵的修訂(見上段所 述)處理。

> 尚未行使購股權的攤薄影響 (如有) 乃於計算每股盈利時 反映為額外股份攤薄。

#### 股息

末期股息將於股東大會上獲股東批 准後確認為負債。

由於本公司組織章程細則授予董事 會權力宣派中期股息,擬派中期股 息可即時宣派。因此,中期股息於 擬派發及宣派時即時確認為負債。

31 December 2021 2021年12月31日

## 2.3 Summary of significant accounting policies 2.3 主要會計政策概要(續) (continued)

#### Securities borrowing and lending agreements

The Group has engaged in the securities borrowing and lending business with financial institutions and the Group's customers. under which all transactions are secured in the form of cash. The Group maintains no net position in such securities borrowing and lending transactions and is not subject to significant price risk. However, under the securities borrowing and lending arrangements, the cash collateral received and cash collateral placed is included in the accounts pavable and accounts receivable from brokers and dealers respectively. Fees received or paid in connection with securities borrowing and lending is recorded as interest income or interest expense, respectively.

### Assets sold under repurchase agreements (repos)

In addition, the Group may enter into repurchase agreements whereby securities are sold to third parties with a concurrent agreement to repurchase the securities at a specified date. The Group may be required to provide additional collateral based on the fair value of the underlying assets if necessary.

### Assets purchased under agreements to resell (reverse repos)

The Group may enter into purchases of assets under agreements to resell. Reverse repos are initially recorded at the cost of the loan or collateral advanced in the consolidated statement of financial position. These securities are not recognised in the Group's consolidated statement of financial position as the counterparty retains substantially all risks and returns of the securities. In the event of failure by the counterparty to repay the loan, the Group has the right to the underlying assets.

#### 證券借貸協議

本集團從事與金融機構及本集團客 戶的證券借貸業務,所有交易均以 現金作為抵押品。本集團於該等證 券借貸交易中並無維持任何淨倉, 故並無面對重大價格風險。然而, 根據證券借貸安排,所收取的現金 抵押品以及所存放的現金抵押品分 別計入應付款項以及應收經紀及交 易商款項。與證券借貸有關的已收 或已付費用分別記錄為利息收入或 利息開支。

### 根據回購協議(回購協議) 出售的資產

此外,本集團可能訂立回購協議, 據此向同時訂有於指定日期回購證 券的協議的第三方出售證券。於必 要時,本集團可能須基於相關資產 的公平值提供額外抵押品。

### 根據重售協議(反向回購協 議)購置的資產

本集團可能根據重售協議進行資產 購買。反向回購協議初始按貸款或 墊付抵押品的成本於綜合財務狀況 表內入賬。該等證券未於本集團的 综合財務狀況表內確認,因為交易 方保留相關證券的絕大部分風險及 回報。倘交易方未能償還貸款,則 本集團有權擁有相關資產。

31 December 2021 2021年12月31日

## 2.3 Summary of significant accounting policies 2.3 主要會計政策概要(續) (continued)

# **Foreign currencies**

These financial statements are presented in Hong Kong dollars, which is the Company's functional and presentation currency. Each entity in the Group determines its own functional currency and items included in the financial statements of each entity are measured using that functional currency. Foreign currency transactions recorded by the entities in the Group are initially recorded using their respective functional currency rates prevailing at the dates of the transactions. Monetary assets and liabilities denominated in foreign currencies are retranslated at the functional currency rates of exchange prevailing at the end of the reporting period. Differences arising on settlement or translation of monetary items are recognised in profit or loss.

The functional currencies of certain overseas subsidiaries are currencies other than the Hong Kong dollar. As at the end of the reporting period, the assets and liabilities of these entities are translated into Hong Kong dollars at the exchange rates prevailing at the end of the reporting period and their statements of profit or loss and other comprehensive income are translated into Hong Kong dollars at the weighted average exchange rates for the year.

The resulting exchange differences are recognised in other comprehensive income and accumulated in the currency translation reserve. On disposal of a foreign operation, the component of other comprehensive income relating to that particular foreign operation is recognised in the consolidated statement of profit or loss and other comprehensive income.

#### 外幣

該等財務報表乃以港元(即本公司 的功能及呈列貨幣)呈列。本集團 屬下各實體自行釐定其本身的功能 貨幣,而各實體的財務報表項目均 以功能貨幣計量。本集團屬下實體 的外幣交易初始按交易當日適用的 功能貨幣匯率入賬。以外幣列賬的 貨幣資產及負債按於報告期末適用 的功能貨幣匯率重新換算。貨幣項 目結算或換算產生的差額於損益賬 內確認。

若干海外附屬公司的功能貨幣並非 港元。於報告期末,有關實體的資 產與負債,按報告期末適用的匯率 換算為港元,而其損益及其他全面 收益表按本年度的加權平均匯率換 算為港元。

因此而產生的匯兑差額於其他全面 收益確認並於貨幣換算儲備累計。 出售海外業務時,與該項特定海外 業務有關的其他全面收益的組成部 分在綜合損益及其他全面收益表中 確認。

31 December 2021 2021年12月31日

2.3		<b>mm</b> tinue	ary of significant accounting policies	2.3	主事	要會	<b>計政策概要</b> (續)
			<b>d parties</b> considered to be related to the Group if:				況下,一方將被視為與本 聯:
	(a)		party is a person or a close member of that person's ly and that person		(a)		為以下人士或以下人士 的近親屬:
		(i)	has control or joint control over the Group;			(i)	控制或共同控制本集團;
		(ii)	has significant influence over the Group; or			(ii)	對本集團有重大影響力; 或
		(iii)	is a member of the key management personnel of the Group or of a parent of the Group;			(iii)	為本集團或本集團母公 司的主要管理層成員;
	or				或		
	(b)	the appl	party is an entity where any of the following conditions ies:		(b)	該方 實體	為符合下列任何條件的 :
		(i)	the entity and the Group are members of the same group;			(i)	該實體與本集團屬同一 集團的成員公司:
		(ii)	one entity is an associate or joint venture of the other entity (or of a parent, subsidiary or fellow subsidiary of the other entity);			(ii)	一間實體為另一實體(或 另一實體的母公司、附 屬公司或同系附屬公司) 的聯營公司或合資公司;
		(iii)	the entity and the Group are joint ventures of the same third party;			(iii)	該實體及本集團均為同 一第三方的合資公司;
		(i∨)	one entity is a joint venture of a third entity and the other entity is an associate of the third entity;			(i∨)	一間實體為第三方實體 的合資公司,而另一實 體為該第三方實體的聯 營公司;
		(v)	the entity is a post-employment benefit plan for the benefit of employees of either the Group or an entity related to the Group;			(v)	該實體為離職後福利計 劃,該計劃的受益人為 本集團或與本集團有關

的實體的僱員;

31 December 2021 2021年12月31日

## 2.3 Summary of significant accounting policies 2.3 主要會計政策概要(續) (continued)

## Related parties (continued)

- (continued) (b)
  - (vi) the entity is controlled or jointly controlled by a person identified in (a);
  - (vii) a person identified in (a)(i) has significant influence over the entity or is a member of the key management personnel of the entity (or of a parent of the entity); and
  - (viii) the entity, or any member of a group of which it is a part, provides key management personnel services to the Group or to the parent of the Group.

## 3. Significant accounting judgements and estimates

The preparation of the Group's financial statements requires management to make judgements, estimates and assumptions that affect the reported amounts of revenues, expenses, assets and liabilities, and their accompanying disclosures, and the disclosure of contingent liabilities. Uncertainty about these assumptions and estimates could result in outcomes that could require a material adjustment to the carrying amounts of the assets or liabilities affected in the future.

### Judgements

In the process of applying the Group's accounting policies, management has made the following judgements, apart from those involving estimations, which have the most significant effect on the amounts recognised in the financial statements:

#### Taxes

Significant judgement is required in determining the provisions for income and other taxes. There are transactions and calculations for which the ultimate tax determination is uncertain during the ordinary course of business. The Group recognises liabilities for anticipated tax audit issues based on estimates of whether additional taxes will be due. Where the final tax outcome of these matters is different from the amounts that were initially recorded, the differences will impact the income tax and deferred tax provisions in the period in which the determination is made.

### 閣聯方(續)

- (b) *(續)* 
  - (vi) 該實體由(a)項所述人士 控制或共同控制;
  - (vii) 於(a)(i)項所述人士對該 實體有重大影響或屬該 司)主要管理層成員;及
  - (viii) 向本集團或向本集團的 母公司提供主要管理人 員服務的實體或其所屬 集團的任何成員公司。

# 3. 重大會計判斷及估計

於編製本集團的財務報表時,管理 層須作出會影響收益、開支、資產 及負債的已呈報金額、其隨附披露 以及或然負債披露的判斷、估計及 假設。該等假設及估計的不確定因 素可能導致未來須對受到影響的資 產或負債的賬面值作出重大調整。

#### 判斷

於應用本集團會計政策過程中,除 涉及估計外,管理層已作出下列判 斷,該等判斷對財務報表內確認的 數額具重大影響:

#### 税項

釐定所得税及其他税項撥備時需 要作出重大判斷。於一般業務過程 中,多項交易及計算的最終税項結 果不能確定。本集團就預期税務審 計事宜(基於是否需要額外税項的 估計)確認負債。倘若該等事宜的 最終税項結果與最初記錄的金額有 差異,則有關差異將會影響於作出 確定的期間內所得税及遞延税項撥 備。

31 December 2021 2021年12月31日

# 3. Significant accounting judgements and estimates (continued)

### **Estimation uncertainty**

The key assumptions concerning the future and other key sources of estimation uncertainty at the end of the reporting period, that have a significant risk of causing a material adjustment to the carrying amounts of assets and liabilities within the next financial year, are described below.

#### Deferred tax assets

Deferred tax assets are recognised for all unused tax losses to the extent that it is probable that taxable profit will be available against which the losses can be utilised. Significant management judgement is required to determine the amount of deferred tax assets that can be recognised, based upon the likely timing and level of future taxable profits together with future tax planning strategies. The carrying value of deferred tax assets relating to recognised tax losses as at 31 December 2021 was amounted to HK\$188.1 million (2020: HK\$64.4 million). The amount of unrecognised tax losses at 31 December 2021 was approximately nil (2020: nil). Further details are contained in note 15 to the financial statements.

#### Impairment allowances on financial assets

The measurement of ECL allowance under HKFRS 9 across all categories of financial assets requires judgement, in particular, the estimation of the amount and timing of future cash flows and collateral values when determining ECL allowance and the assessment of a significant increase in credit risk. These estimates are driven by a number of factors, changes in which can result in different levels of allowances.

At each reporting date, the Group assesses whether there has been a significant increase in credit risk for exposures since initial recognition by comparing the risk of default occurring over the expected life between the reporting date and the date of initial recognition. The Group considers reasonable and supportable information that is relevant and available without undue cost or effort for this purpose. This includes quantitative and qualitative information and also, forward-looking analysis. Further details are contained in note 16 to the financial statements.

## 3. 重大會計判斷及估計(續)

#### 估計不確定因素

下文所述為有關未來的主要假設以 及其他主要估計不確定因素來源, 均具有導致下個財政年度的資產與 負債賬面值須重大調整的重大風險。

#### 遞延税項資產

遞延税項資產僅於可能有應課税溢 利可用於抵扣虧損的情況下方就所 有未動用税項虧損確認。在釐弱的 遞延税項資產的數額可 予確認的處理稅項資產的數額時, 管理層須根據可能的時間、未 就 和的之確認稅可 虧 2021年12月 31日的已確認税項虧損的遞 延税 算 產 4.4百萬港元)。於2021年12 月 31日的未確認税項虧損數額 約 案 (2020年:零)。進一步詳情載於 財務報表附註15。

#### 金融資產減值撥備

根據香港財務報告準則第9號對所 有類別的金融資產進行預期信用損 失撥備計量須作出判斷,特別是在 釐定預期信用損失撥備及評估信 貸風險的大幅增加時,對未來現金 流量及抵押價值的金額及發生的時 間的估計。此等估計受多項因素推 動,當中有關的變動可能導致須作 出不同程度的撥備。

於各報告日期,本集團會對由報告 日期至初步確認日期之間的預計年 期內發生的違約風險進行比較,以 評估自初步確認以來信貸風險是 有顯著增加。本集團就此會考慮相 關及毋須付出過度成本或努力而可 用的合理及具支持理據的資料,當 中包括量化及質化資料以及前瞻性 分析。進一步詳情載於財務報表附 註16。

31 December 2021 2021年12月31日

# 3. Significant accounting judgements and 3. estimates (continued)

#### Estimation uncertainty (continued)

Valuation of financial assets at fair value through profit or loss and fair value through other comprehensive income

The fair value of financial assets designated at fair value through profit or loss that are not traded in an active market is determined by using external valuations or valuation techniques. The Group uses a variety of methods and makes assumptions that are mainly based on market conditions existing at each reporting date. Valuation techniques used include the use of comparable recent arm's length transactions, discounted cash flows analysis, option pricing models and other valuation techniques commonly used by other market participants. Changes in assumptions on the valuation techniques could affect the reported fair values of these financial assets. Further details are contained in notes 20 and 41 to the financial statements.

## 4. Operating segment information

Operating segments are reported in a manner consistent with the internal reporting provided to the Group's senior executive management and in accordance with HKFRSs. The Group's operating businesses are structured and managed separately according to the nature of their operations and the services they provide. Each of the Group's operating segments represents a strategic business unit that offers services which are subject to risks and returns that are different from those of the other operating segments.

## 3. 重大會計判斷及估計(續)

估計不確定因素(續)

按公平值計入損益及按公平值 計入其他全面收益的金融資產 估值

## 4. 經營分部資料

經營分部報告的方式按照香港財務 報告準則與向本集團高級行政管理 人員提供的內部報告一致。本集團 的經營業務乃按其營運性質及所提 供服務分開組織及管理。本集團旗 下各經營分部均為提供服務的策略 業務單位,其服務所承受風險及所 獲回報有別於其他經營分部。

31 December 2021 2021年12月31日

## 4. Operating segment information (continued)

The institutional investor services segment provides financial services to corporations, governments and financial institutions. The wealth management segment provides a comprehensive financial services and solutions to individual investors and small to medium-sized businesses and family office. In preparing the segment information for the year ended 31 December, 2021, the executive directors considered that the business relating to wealth management, institutional investor services, corporate finance services, investment management are considered a separate reportable segments. Accordingly, the comparative information has been re-presented to achieve a consistent presentation.

Details of each of the operating segments are as follows:

- (a) wealth management provides a comprehensive financial services and solutions to individual investors and small to medium-sized businesses and family office including: brokerage, loans and financing and other wealth management services;
- (b) institutional investor services provide market making, investments, structured product solutions, lending and other services to corporations, governments and financial institutions;
- (c) corporate finance services provide advisory services, placing and underwriting services of debts and equity securities;
- (d) investment management provides asset management and fund management services to institutions and individuals, and also includes investment in funds, debts and equity securities; and
- (e) the "others" mainly represents rental income and the provision of information channel services.

Inter-segment transactions, if any, are conducted with reference to the prices charged to third parties.

## 4. 經營分部資料(續)

機構投資者服務分部向企業、政府 及金融機構提供金融服務。財富管 理分部則為個人投資者及中小型企 業及家族辦公室提供綜合金融化型企 業及解決方案。於編製截至2021年12 月31日止年度的分部資料時,執行 董事認為財富管理、機構投資者相關 的業務被視為獨立可呈報分部。因 此,比較資料乃經重列以表述一致。

有關各經營分部的詳情概述如下:

- (a) 財富管理分部向個體投資者 及中小型企業及家族辦公室 提供全面金融服務及解決方 案,包括:經紀、貸款及融資 以及其他理財服務;
- (b) 機構投資者服務分部向企業、 政府及金融機構提供做市、投 資、結構性產品解決方案、放 貸及其他服務;
- (c) 企業融資服務分部提供諮詢 服務、債務及股本證券的配售 及承銷服務;
- (d) 投資管理分部向機構及個人 提供資產管理及基金管理服 務,亦包括基金、債務及股票 證券投資;及
- (e) 「其他」分部主要指租金收入 及提供資訊渠道服務。

分部之間的交易(如有)乃參照向第 三方收取的價格而進行。

31 December 2021 2021年12月31日

# 4. Operating segment information (continued)

The segment results of the Group for the years ended 31 December 2021 and 2020 are as follows:

## Year ended 31 December 2021

4. 經營分部資料(續)

截至2021年及2020年12月31日止 年度,本集團的分部業績如下:

截至2021年12月31日止 年度

		Wealth Management 財富管理 HK\$'000 千港元	Institutional Investor Services 機構投資者 服務 HK\$'000 千港元	Corporate Finance Services 企業融資 服務 HK\$'000 千港元	Investment Management 投資管理 HK\$'000 千港元	Others 其他 HK\$'000 千港元	Total 總計 HK\$'000 千港元
Segment revenue and other income: Commission and handling income Interest and coupon income Net trading and investment income Other income	分部收入及其他收益: 佣金及手續費收入 利息及票息收入 交易及投資收入淨額 其他收入	705,752 752,032 371,662 -	182,065 1,349,303 87,718 –	617,194 - -	121,068 179,204 (399,583) –	- - - 5,279	1,626,079 2,280,539 59,797 5,279
Total	總計	1,829,446	1,619,086	617,194	(99,311)	5,279	3,971,694
Segment results Income tax expense Profit for the year	分部業績 所得税開支 年內溢利	611,929	732,520	317,504	(374,307)	-	1,287,646 (184,373) 1,103,273
Other segment information: Net loss allowance charge on loans and advances to customers Net loss allowance charge/(reversal)	其他分部資料: 給予客戶貸款及墊款 虧損撥備淨額 應收款項虧損撥備	27,694	170,602	-	-	-	198,296
on accounts receivable Net loss allowance charge/(reversal)	支出/(撥回)淨額 其他金融資產虧損撥備	495	4,124	12,853	(10)	-	17,462
on other financial assets Loss allowance charge on financial assets at fair value through other	支出/(撥回)淨額 按公平值計入其他全面 收益的金融資產虧損	(2,234)	(3,145)	-	8	-	(5,371)
comprehensive income	撥備支出	-	10,210	-	-	-	10,210
Depreciation	折舊	54,331	5,686	9,953	8,669	-	78,639
Finance costs	融資成本	329,915	273,634	-	171,314	-	774,863

31 December 2021 2021年12月31日

# 4. Operating segment information (continued)

# 4. 經營分部資料(續)

# Year ended 31 December 2020

截至2020年12月31日止 年度

		Wealth Management 財富管理 HK\$'000 千港元	Institutional Investor Services 機構投資者 服務 HK\$'000 千港元	Corporate Finance Services 企業融資 服務 HK\$'000 千港元	Investment Management 投資管理 HK\$'000 千港元	Others 其他 HK\$'000 千港元	Total 總計 HK\$'000 千港元
Segment revenue and other income: Commission and handling income Interest and coupon income Net trading and investment income Other income	分部收入及其他收益: 佣金及手續費收入 利息及票息收入 交易及投資收入淨額 其他收入	571,176 651,218 226,822 –	227,304 1,804,418 136,766 –	609,281 - 1,200 -	155,911 196,439 292,417 –	- - 5,448	1,563,672 2,652,075 657,205 5,448
Total	總計	1,449,216	2,168,488	610,481	644,767	5,448	4,878,400
Segment results Income tax expense Profit for the year	分部業績 所得税開支 年內溢利	391,340	790,432	278,859	354,048	-	1,814,679 (246,907) 1,567,772
Other segment information: Net loss allowance charge on loans and advances to customers	其他分部資料: 給予客戶貸款及墊款 虧損撥備支出淨額	56,917	295.567	_	_	_	352,484
Net loss allowance charge/(reversal) on accounts receivable	應收款項虧損撥備 支出/(撥回)淨額 其他金融資產虧損撥備	792	(1,228)	452	(538)	-	(522)
Net loss allowance charge/(reversal) on other financial assets Loss allowance charge on financial	其他並融員座虧俱撥備 支出/(撥回)淨額 按公平值計入其他全面 收益的金融資產虧損	10,327	-	-	(424)	-	9,903
assets at fair value through other comprehensive income Depreciation	收益的並融員產虧損 撥備支出 折舊	- 51,775	1,700 3,145	- 8,394	- 5,545	-	1,700 68,859
Finance costs	融資成本	439,550	315,891	-	74,815	-	830,256

31 December 2021 2021年12月31日

## 4. Operating segment information (continued)

### **Geographical information**

(a) Revenue and other income from external customers

## 4. 經營分部資料(續)

地均	或資料
(a)	外部客戶收入及其他收益

		2021 2021年 HK\$'000 千港元	2020 2020年 HK\$'000 千港元
Hong Kong	香港	3,634,402	4,621,039
Other countries	其他國家	337,292	257,361
		3,971,694	4,878,400

The information of revenue and other income above is based on the locations of the markets.

#### (b) Non-current assets

Majority of the non-current assets (excluding deferred tax assets) of the Group are located in Hong Kong.

上文的收入及其他收益資料乃按市 場地點編製。

(b) 非流動資產 本集團大部分非流動資產(不 包括遞延税項資產)均位於香 港。

31 December 2021 2021年12月31日

# 5. Revenue

# 5. 收入

The Group's revenue is disaggregated as follows:

本集團的收入細分如下:

		2021 2021年 HK\$'000 千港元	2020 2020年 HK\$'000 千港元
Fee and commission income (note (i))	費用及佣金收入(附註(i))		
Brokerage Corporate finance Placing, underwriting and sub-underwriting commission	經紀業務 企業融資 1 配售、承銷及分承銷的佣金	805,982	649,471
<ul> <li>Debt securities</li> <li>Equity securities</li> <li>Consultancy and financial advisory fee</li> </ul>	- 債務證券 - 股票證券 顧問及融資諮詢費收入	402,848 118,845	461,737 85,055
income Asset management fee and performance	資產管理費及績效費收入	76,058	45,080
fee income Handling income on financial products	金融產品手續費收入	106,015 116,331	153,508 168,821
		1,626,079	1,563,672
Interest income (note (ii))	利息收入(附註(ii))		
Interest and handling income from customers and counterparty financing Interest income from banks and others Interest income from market making debt	客戶及對手方融資的利息及 手續費收入 銀行及其他利息收入	744,990 125,269	757,477 250,178
securities Interest income from fixed income securities Interest income from financial products	做市債務證券利息收入 固定收益證券利息收入 金融產品利息收入	506,595 582,768 320,917	819,032 529,282 296,106
		2,280,539	2,652,075
Trading and investments (note (ii))	交易投資(附註(ii))		
Net trading loss from debt securities market making Net trading income from fixed income securities, unconsolidated investment	來自債務證券做市的交易虧損 淨額 來自固定收益證券、非合併 投資基金、衍生工具及股本	(71,280)	(50,832)
funds, derivatives and equity investments	投資的交易收入淨額	131,077	708,037
		59,797	657,205
		3,966,415	4,872,952

Note (i): Revenue arising from customer contracts under HKFRS 15

Note (ii): Revenue arising from other sources

附註(i): 根據香港財務報告準則第15號來 自與客戶合約產生的收入

附註(ii): 其他來源產生的收入

31 December 2021 2021年12月31日

# 6. Staff costs

<sup>6.</sup> 員工成本

		2021 2021年 HK\$'000 千港元	2020 2020年 HK\$'000 千港元
Staff costs (including directors' remuneration):	員工成本(包括董事酬金):		
Salaries, bonuses and allowances Share-based compensation expense	薪金、花紅及津貼 以股份為基礎的薪酬開支	782,661	1,112,330
- Share option scheme (note 31)	- 購股權計劃(附註31)	1,462	6,239
- Share award scheme (note 32)	- 股份獎勵計劃(附註32)	6,314	19,223
Pension scheme contributions	退休金計劃供款	12,997	10,918
		803,434	1,148,710

# 7. Finance costs

7. 融資成本

		2021 2021年 HK\$'000 千港元	2020 2020年 HK\$'000 千港元
Bank borrowings and overdrafts	銀行借款及透支	142,843	335,288
Debt securities in issue	已發行債務證券	355,507	280,078
Securities borrowing and lending	證券借貸	1,933	2,319
Repurchase agreements	回購協議	61,497	148,218
Short selling of debt securities	賣空債務證券	208,806	61,637
Lease liabilities	租賃負債	1,292	1,353
Others	其他	2,985	1,363
		774,863	830,256

31 December 2021 2021年12月31日

## 8. Profit before tax

The Group's profit before tax is arrived at after charging/(crediting):

# 8. 除税前溢利

本集團的除税前溢利乃經扣減/ (計入)以下各項後得出:

		2021 2021年 HK\$'000 千港元	2020 2020年 HK\$'000 千港元
Auditor's remuneration	核數師酬金		
(i) audit services	(i) 核數服務	2,280	2,325
(ii) interim review	(ii) 中期審閲	1,010	1,008
(iii) Compliance and other consultancy	(iii) 合規及其他		
services	諮詢服務	2,348	3,016
Foreign exchange differences, net	外匯淨差額	6,750	(61,944)
Other commission expenses	其他佣金開支	64,961	45,371
Information services expenses	資訊服務支出	51,611	45,398
Marketing, advertising and promotion	市場推廣、廣告及		
expenses	宣傳支出	9,348	10,135
Professional and consultancy fee	專業及諮詢費	107,233	137,118
Repair and maintenance (including system	維修及維護		
maintenance)	(包括系統維護)	81,874	65,211
Net loss allowance charge on loans and	給予客戶貸款及墊款		
advances to customers	虧損撥備支出淨額	198,296	352,484
Net loss allowance charge/(reversal) on	應收款項虧損撥備支出/		
accounts receivable	(撥回)淨額	17,462	(522)
Net loss allowance (reversal)/charge on	其他金融資產虧損撥備		
other financial assets	(撥回)/支出淨額	(5,371)	9,903
Loss allowance charge on financial assets	按公平值計入其他		
at fair value through other comprehensive	全面收益的金融資產之		
income	虧損撥備支出	10,210	1,700

31 December 2021 2021年12月31日

## 9. Income tax expense

Hong Kong profits tax has been provided at the rate of 16.5% (2020: 16.5%) on the estimated assessable profits arising in Hong Kong during the year.

# 9. 所得税開支

香港利得税乃就年內在香港產生的 估計應課税溢利按税率16.5%(2020 年:16.5%)撥備。

		2021 2021年 HK\$'000 千港元	2020 2020年 HK\$'000 千港元
Current – Hong Kong	即期-香港		
<ul> <li>Charge for the year</li> </ul>	一年內開支	162,388	103,342
- Under provision in prior years	一過往年度撥備不足	821	11,630
Deferred (note 15)	遞延(附註15)	21,164	131,935
Total tax charge for the year	年內税項開支總額	184,373	246,907

A reconciliation of the tax expense applicable to profit before tax using the statutory rate to the tax expense at the effective tax rate is as follows: 按適用法定税率之除税前溢利計算之税 項費用與按實際税率計算之税項費用之 對賬如下:

		2021 2021年 HK\$'000 千港元	2020 2020年 HK\$'000 千港元
Profit before tax	除税前溢利	1,287,646	1,814,679
Tax at the statutory tax rate at 16.5% (2020: 16.5%) Under provision in prior years Income not subject to tax Expenses not deductible for tax Tax losses utilised Temporary difference not recognised	按法定税率16.5%計算之 税項(2020年:16.5%) 過往年度撥備不足 毋須課税收入 不可扣税開支 已動用税項虧損 未確認暫時差額	212,462 821 (43,127) 31,338 (19,079) 1,958	299,422 11,630 (146,290) 82,149 - (4)
Tax charge for the year	年內税項開支	184,373	246,907

31 December 2021 2021年12月31日

## **10. Dividends**

10. 股息

\*

		2021 2021年 HK\$'000 千港元	2020 2020年 HK\$'000 千港元
Interim, paid – HK\$0.05	中期,已支付-每股 普通股0.05港元		
(2020: HK\$0.034) per ordinary share	(2020年:0.034港元)	480,950	326,985
Less: Dividend for shares held under the	減:本公司股份獎勵計劃	,	,
Company's share award scheme	項下所持股份的股息	(881)	(1,251)
		480,069	325,734
Final, proposed – HK\$0.01	末期,擬派發-每股		
(2020: HK\$0.051) per ordinary share	普通股0.01港元		
	(2020年:0.051港元)	96,190	490,479
Less: Dividend for shares held under the	減:本公司股份獎勵計劃		
Company's share award scheme	項下所持股份的股息	-	(943)
		96,190	489,536*
		576,259	815,270

The Company paid a final dividend of approximately HK\$489,670,000 for the year ended 31 December 2020, as further adjusted to include the dividend for shares issued under the share option scheme and share award scheme amounting to HK\$134,000.

The proposed final dividend for the year is subject to the approval of the Company's shareholders at the forthcoming annual general meeting. 本公司已派付截至2020年12月31日 止年度之末期股息約489,670,000港 元,當中已進一步作出調整以計及 本公司於根據購股權計劃及股份獎 勵計劃發行的股份股息134,000港 元。

年內擬派末期股息須經本公司股東 於應屆股東週年大會上批准,方可 作實。

31 December 2021 2021年12月31日

# 11. Earnings per share attributable to ordinary 11. 母公司音 equity holders of the parent 每股盈利

The calculations of the basic and diluted earnings per share are based on:

### (a) Basic earnings per share

The calculation of basic earnings per share is as follows:

11. 母公司普通股股東應佔 每股盈利

每股基準及攤薄盈利的計算乃基於:

(a) 每股基本盈利 每股基本盈利的計算方法如下:

		2021 2021年 HK\$'000 千港元	2020 2020年 HK\$'000 千港元
Profit attributable to ordinary equity holders of the parent (in HK\$'000)	母公司普通股股東應佔溢利 (以千港元計)	1,094,743	1,562,587
Weighted average number of ordinary shares in issue less shares held for the share award scheme (in '000)	已發行普通股的加權平均數 減就股份獎勵計劃持有 的股份(以千計)	9,604,635	9,268,622
Basic earnings per share (in HK cents)	每股基本盈利(以港仙計)	11.4	16.9

#### (b) Diluted earnings per share

The calculation of diluted earnings per share is based on the profit for the year attributable to ordinary equity holders of the parent. The weighted average number of ordinary shares used in the calculation is the number of ordinary shares in issue during the year, as used in the basic earnings per share calculation, and the weighted average number of ordinary shares outstanding to assume conversion of all dilutive ordinary shares. (b) 每股攤薄盈利 每股攤薄盈利乃按母公司普 通股股東應佔年內溢利計算。 計算時所用的普通股加權平 均數乃指計算每股基本盈利 所採用的年內已發行普通股 數目,以及假設所有潛在攤薄 普通股獲轉換而發行的普通 股加權平均數。

31 December 2021 2021年12月31日

### 11. Earnings per share attributable to ordinary 11. 母公司普通股股東應佔 equity holders of the parent (continued)

- (b) Diluted earnings per share (continued) The calculation of diluted earnings per share is as follows:
- 每股盈利(續)
  - (b) 每股基本盈利(續) 每股攤薄盈利的計算方法如下:

		2021 2021年 HK\$'000 千港元	2020 2020年 HK\$'000 千港元
Profit attributable to ordinary equity holders of the parent (in HK\$'000)	母公司普通股股東應佔溢利 (以千港元計)	1,094,743	1,562,587
Weighted average number of ordinary shares in issue less shares held for the share award scheme used in the basic earnings per share calculation (in '000)	用於計算每股基本盈利 的已發行普通股的 加權平均數減就股份 獎勵計劃持有的股份 (以千計)	9,604,635	9,268,622
Effect of dilution – weighted average number of ordinary shares: Share options under the share option scheme (in '000)	攤薄影響一普通股的加權 平均數: 購股權計劃項下的購股權 (以千計)	799	1.297
Awarded shares under the share award scheme (in '000)	股份獎勵計劃項下的獎勵 股份(以千計)	4,777	15,603
Number of ordinary shares for the purpose of the diluted earnings per share calculation (in '000)	就每股攤薄盈利計算而言的 普通股數目(以千計)	9,610,211	9,285,522
Diluted earnings per share (in HK cents)	每股攤薄盈利(以港仙計)	11.4	16.8

31 December 2021 2021年12月31日

## 12. Property, plant and equipment

### 12. 物業、廠房及設備

								Rig	ht of use asse 使用權資產	ts	
			Furniture								
		Office	and		Leasehold	Motor		Leasehold			
		equipment	fixtures	Buildings ir	nprovements	vehicles	Sub-total	land	Buildings	Sub-total	Total
		辦公室	傢俬及		租賃物業			租賃			
		設備	裝置	樓宇	裝修	汽車	小計	土地	樓宇	小計	總計
		HK\$'000	HK\$'000	HK\$'000	HK\$'000	HK\$'000	HK\$'000	HK\$'000	HK\$'000	HK\$'000	HK\$'000
		千港元	千港元	千港元	千港元	千港元	千港元	千港元	千港元	千港元	千港元
31 December 2021	2021年12月31日										
As at 1 January 2021	於2021年1月1日										
Cost	成本	158,210	6,960	81,999	46,945	3,069	297,183	481,832	73,149	554,981	852,164
Accumulated depreciation	累計折舊	(112,615)	(6,331)	(23,736)	(42,952)	(3,048)	(188,682)	(137,658)	(49,900)	(187,558)	(376,240)
Net carrying amount	賬面淨值	45,595	629	58,263	3,993	21	108,501	344,174	23,249	367,423	475,924
Opening net carrying amount	年初賬面淨值	45,595	629	58,263	3,993	21	108,501	344,174	23,249	367,423	475,924
Additions	添置	37,621	90	-	5,165	-	42,876	-	74,599	74,599	117,475
Exchange realignment	外匯調整	67	-	-	(3)	-	64	-	29	29	93
Depreciation charged during	年內折舊										
the year		(29,318)	(536)	(2,199)	(3,873)	(21)	(35,947)	(12,988)	(29,704)	(42,692)	(78,639)
Closing net carrying amount	年終賬面淨值	53,965	183	56,064	5,282	-	115,494	331,186	68,173	399,359	514,853
As at 31 December 2021	於2021年12月31日										
Cost	成本	208,507	6,918	81,999	52,090	3,069	352,583	481,832	91,834	573,666	926,249
Accumulated depreciation	累計折舊	(154,542)	(6,735)	(25,935)	(46,808)	(3,069)	(237,089)	(150,646)	(23,661)	(174,307)	(411,396)
Net carrying amount	賬面淨值	53,965	183	56,064	5,282	-	115,494	331,186	68,173	399,359	514,853

31 December 2021 2021年12月31日

## 12. Property, plant and equipment (continued)

## 12. 物業、廠房及設備(續)

								Rig	ht of use asset 使用權資產	S	
			Furniture								
		Office	and		Leasehold	Motor		Leasehold			
		equipment	fixtures	Buildings	improvements	vehicles	Sub-total	land	Buildings	Sub-total	Total
		辦公室	傢俬及		租賃物業			租賃			
		設備	裝置	樓宇	裝修	汽車	小計	土地	樓宇	小計	總計
		HK\$'000	HK\$'000	HK\$'000	HK\$'000	HK\$'000	HK\$'000	HK\$'000	HK\$'000	HK\$'000	HK\$'000
		千港元	千港元	千港元	千港元	千港元	千港元	千港元	千港元	千港元	千港元
31 December 2020	2020年12月31日										
As at 1 January 2020	於2020年1月1日										
Cost	成本	126,819	6,797	81,999	45,848	3,069	264,532	481,832	72,919	554,751	819,283
Accumulated depreciation	累計折舊	(92,628)	(5,736)	(21,538)	(38,832)	(2,997)	(161,731)	(124,670)	(23,943)	(148,613)	(310,344)
Net carrying amount	賬面淨值	34,191	1,061	60,461	7,016	72	102,801	357,162	48,976	406,138	508,939
Opening net carrying amount	年初賬面淨值	34,191	1,061	60,461	7,016	72	102,801	357,162	48,976	406,138	508,939
Additions	添置	35,315	166	-	1,111	-	36,592	-	220	220	36,812
Exchange realignment	外匯調整	13	-	-	(7)	-	6	-	(28)	(28)	(22)
Depreciation charged during	年內折舊										
the year		(22,978)	(598)	(2,198)	(4,127)	(51)	(29,952)	(12,988)	(25,919)	(38,907)	(68,859)
Disposals	出售	(946)	-	-	-	-	(946)	-	-	-	(946)
Closing net carrying amount	年終賬面淨值	45,595	629	58,263	3,993	21	108,501	344,174	23,249	367,423	475,924
As at 31 December 2020	於2020年12月31日										
Cost	成本	158,210	6,960	81,999	46,945	3,069	297,183	481,832	73,149	554,981	852,164
Accumulated depreciation	累計折舊	(112,615)	(6,331)	(23,736)	(42,952)	(3,048)	(188,682)	(137,658)	(49,900)	(187,558)	(376,240)
Net carrying amount	賬面淨值	45,595	629	58,263	3,993	21	108,501	344,174	23,249	367,423	475,924

31 December 2021 2021年12月31日

#### 13. Goodwill and other intangible assets

#### 13. 商譽及其他無形資產

		Trading rights 交易權 HK\$'000 千港元	Goodwill 商譽 HK\$'000 千港元	Total 總計 HK\$'000 千港元
Net carrying amounts As at 1 January 2020 Additions	賬面淨值 於2020年1月1日 添置	1,913 500	20,473	22,386 500
As at 31 December 2020	於2020年12月31日	2,413	20,473	22,886
		Trading rights 交易權 HK\$'000 千港元	Goodwill 商譽 HK\$'000 千港元	Total 總計 HK\$'000 千港元
Net carrying amounts As at 1 January and	賬面淨值 於2021年1月1日及			

As at 31 December 2021 and 2020, the Group had three trading rights in the Stock Exchange and one trading right in The Hong Kong Futures Exchange Limited. The intangible assets are not amortised as they have no expiry date.

於2021年及2020年12月31日,本集 團擁有於聯交所的三個交易權及香 港期貨交易所有限公司的一個交易 權。由於並無到期日,故並無攤銷 無形資產。

31 December 2021 2021年12月31日

## 13. Goodwill and other intangible assets

#### (continued)

#### Impairment testing of goodwill

Goodwill acquired through business combinations is allocated to the Guotai Junan Securities (Vietnam) Corporation ("GJSV") cash-generating unit for impairment testing. The recoverable amount of GJSV has been determined based on the value-in-use calculation using cash flow projections covering a five-year period approved by the management. The discount rate applied to the cash flow projections is 11% (2020: 11%) which is determined based on the past business performance, the management's expectation of the market development and future business plan. The discount rate used reflects specific risks relating to GJSV and have taken into account of the risk of business uncertainties in the foreseeable future.

#### 13. 商譽及其他無形資產(續)

#### 商譽減值測試

通過業務合併獲得的商譽分配給 國泰君安證券(越南)股份公司 (「國泰君安證券(越南)」)現金產 生單位用於減值測試。國泰君安證券 (越南)可收回金額乃基於使理 算位用於減值之額乃基於使理理 意定之預測所用貼現率為11%(2020 年:11%),其乃基於過預期及未 現、管理層釐定。所用貼現率反 大時 蘭泰君安證券(越南)相關特定 廠,當中已計及可見未來內業務不 確定性風險。

#### 14. Other assets

#### 14. 其他資產

		2021 2021年 HK\$'000 千港元	2020 2020年 HK\$'000 千港元
Basic contribution of the guarantee fund	支付予香港中央結算有		
paid to Hong Kong Securities Clearing	限公司(「香港結算」)		
Company Limited ("HKSCC")	的保證基金基本供款	800	867
Deposits with Stock Exchange:	於聯交所的按金:		
<ul> <li>Compensation fund</li> </ul>	- 補償基金	150	150
– Fidelity fund	一互保基金	150	150
<ul> <li>Stamp duty deposit</li> </ul>	- 印花税按金	500	500
Admission fee paid to HKSCC	支付予香港結算的准入費	150	150
Reserve fund with The SEHK Options	於香港聯合交易所期權結算		
as ref Clearing House Limited	有限公司的儲備金	19,520	3,387
Settlement Risk Fund paid to the	支付予上海證券交易所的		
Shanghai Stock Exchange	結算風險基金	245	238
Deposit with HKFE Clearing Corporation	於香港期貨結算有限公司		
Limited	的按金	3,000	3,000
License deposit with the Monetary	於新加坡金融管理局的		
Authority of Singapore	牌照按金	577	586
Statutory deposit with Hanoi Stock	於河內證券交易所的		
Exchange	法定存款	2,867	2,585
		27,959	11,613

The carrying amounts of the Group's other assets approximate to their fair values.

本集團其他資產的賬面值與其公平 值相若。

31 December 2021 2021年12月31日

### 15. Deferred tax

The movements in deferred tax liabilities and assets during the year are as follows:

年內遞延税項負債及資產變動如下:

			Losses available for offsetting				
		Accelerated tax	against future		Share-based		
		depreciation	taxable profits	Fair value loss	compensation	ECL allowance	Total
			可供抵銷				
			未來税項溢利		以股份為	預期信用	
		加速税項折舊	的虧損	公平值虧損	基礎的薪酬	損失撥備	總計
		HK\$'000	HK\$'000	HK\$'000	HK\$'000	HK\$'000	HK\$'000
		千港元	千港元	千港元	千港元	千港元	千港元
At 1 January 2020 Deferred tax credited/(charged)	於2020年1月1日 於損益計入/(扣除)	(3,679)	62,631	(45,352)	4,220	247,067	264,887
to profit or loss	遞延税項	(3,443)	1,776	115,113	(2,721)	(242,660)	(131,935)
At 31 December 2020 and at 1 January 2021 Deferred tax credited/(charged)	於2020年12月31日及 於2021年1月1日 於損益計入/(扣除)	(7,122)	64,407	69,761	1,499	4,407	132,952
to profit or loss	遞延税項	(1,490)	123,684	(143,654)	(1,499)	1,795	(21,164)
At 31 December 2021	於2021年12月31日	(8,612)	188,091	(73,893)	-	6,202	111,788

Deferred income tax assets and liabilities are offset when there is a legally enforceable right to set off current tax assets against current tax liabilities and when the deferred income taxes relate to the same taxation authority. The deferred income tax assets and liabilities are to be utilised and settled after one year and the following amounts, determined after appropriate offsetting, are shown in the consolidated statement of financial position.

當有法定權利可以將本期税項資產 與本期税項負債抵銷及遞延所得税 涉及同一税務機關時,則可將遞延 所得税資產與負債互相抵銷。遞延 所得税資產及負債將於一年後予以 動用及結算,而下列在計入適當抵 銷後釐定的金額則在綜合財務狀況 表內列賬。

		2021 2021年 HK\$'000 千港元	2020 2020年 HK\$'000 千港元
Deferred tax assets	遞延税項資產	157,631	150,880
Deferred tax liabilities	遞延税項負債	(45,843)	(17,928)
		111,788	132,952

#### 15. 遞延税項

31 December 2021 2021年12月31日

#### 15. Deferred tax (continued)

In accordance with the accounting policy set out in note 2.3, the Group has recognised deferred tax assets in respect of cumulative tax losses of HK\$1,139.9 million (2020: 390.3 million) as it is probable that future taxable profits against which the losses can be utilised will be available in the relevant jurisdiction and entity. The tax losses do not expire under the current tax legislation.

#### 16. Loans and advances to customers

#### 15. 遞延税項(續)

根據附註2.3所載會計政策,本集團 就累計税項虧損1,139.9百萬港元 (2020年:390.3百萬港元)確認遞 延税項資產,蓋因相關司法權區及 實體可能有未來應課税溢利抵銷該 等虧損。根據當前税法,税項虧損 並未到期。

#### 16. 給予客戶的貸款及墊款

		2021 2021年 HK\$'000 千港元	2020 2020年 HK\$'000 千港元
Margin loans	子展貸款 	16,644,045	15,522,931
Term loans to customers	給予客戶的定期貸款	1,245,143	488,418
IPO Loans	首次公開發售貸款	-	1,429,100
Less: Loss allowance	減:虧損撥備	(2,034,501)	(1,836,205)
		15,854,687	15,604,244

Loans and advances are categorised into "excellent", "good", "fair" and "individually impaired". Excellent refers to exposures which margin obligation are consistently met and the payment of principal and interest is not in doubt, collaterals provided are highly liquid and of good quality. Good refers to exposures which principal and interest are fully secured but collaterals provided are at a relatively lower quality where shortfall may be recorded when there is a significant drop in collateral value. Fair refers to exposures which principal and interest are fully secured but the quality of the collateral is deteriorating, shortfall would be expected when the collateral value continues to deteriorate. Individually impaired refers to exposures which loss, partial or full, has incurred and with insufficient collateral. 31 December 2021 2021年12月31日

## **16.** Loans and advances to customers (continued)

Analysis of the gross carrying amount as at 31 December by the Group's internal credit rating and year end classification:

2021

**16. 給予客戶的貸款及墊款** (續)

> 按本集團內部信貸評級及年末分類 的於12月31日的賬面總值分析:

#### 2021年

			Lifetime ECL	Lifetime	
		12-month	not credit-	ECL credit-	
		ECL	impaired	impaired	Total
			未信貸減值	已信貸減值	
		12個月預期	的全期預期	的全期預期	
		信用損失	信用損失	信用損失	總計
		(Stage 1)	(Stage 2)	(Stage 3)	
		(第一階段)	(第二階段)	(第三階段)	
		HK\$'000	HK\$'000	HK\$'000	HK\$'000
Internal rating grade	內部評級	千港元	千港元	千港元	千港元
Performing	正常				
Excellent	優秀	15,727,974	-	-	15,727,974
Good	良好	-	-	-	-
Fair	普通	-	-	-	-
Non-performing	不良				
Individually impaired	個別減值	-	-	2,161,214	2,161,214
		15,727,974	-	2,161,214	17,889,188

31 December 2021 2021年12月31日

16. Loans and advan	. Loans and advances to customers (continued)		16. 給予客戶的貸款及墊 (續)			
2020	2020					
			Lifetime ECL	Lifetime		
		12-month	not credit-	ECL credit-		
		ECL	impaired	impaired	Total	
			未信貸減值	已信貸減值		
		12個月預期	的全期預期	的全期預期		
		信用損失	信用損失	信用損失	總計	
		(Stage 1)	(Stage 2)	(Stage 3)		
		(第一階段)	(第二階段)	(第三階段)		
		HK\$'000	HK\$'000	HK\$'000	HK\$'000	
Internal rating grade	內部評級	千港元	千港元	千港元	千港元	
Performing	正常					
Excellent	優秀	14,598,692	_	_	14,598,692	
Good	良好	698,159	_	_	698,159	
Fair	普通	-	_	-	-	
Non-performing	不良					
Individually impaired	個別減值	-	-	2,143,598	2,143,598	
		15,296,851	_	2,143,598	17,440,449	

17,889,188

2,161,214

-

# **Notes to Financial Statements** 財務報表附註

31 December 2021 2021年12月31日

6. Loans and advances to custome	ers (continued)	<b>16. 給う</b> (續)	<sup>5</sup> 客戶的貸	款及墊款
Analysis of the gross carrying amount and the or allowance is as follows:	corresponding ECL	賬面 <i>編</i> 分析5	悤值及相應預期 如下:	信用損失撥備
	12-month ECL	Lifetime ECL not credit- impaired 未信貸減值	Lifetime ECL credit- impaired 已信貸減值	Total
	12個月預期 信用損失 (Stage 1) (第一階段)	的全期預期 信用損失 (Stage 2) (第二階段)	的全期預期 信用損失 (Stage 3) (第三階段)	總計
	HK\$'000 千港元	HK\$'000 千港元	HK\$'000 千港元	HK\$'000 千港元
Gross carrying amount as at 於2020年1月1日的 1 January 2020 賬面總值	11,129,230	-	2,070,393	13,199,623
New assets originated, purchased 已產生、已購買的新 or assets transferred         或已轉讓的資產           Assets derecognised or repaid         已終止確認或已償還	8,721,335	-	23,958	8,745,293
資產 Transfer from stage 1 to stage 3 由第一階段轉入至 第三階段	(4,407,906) (145,808)	-	(96,561) 145,808	(4,504,467)
Gross carrying amount as at 於2020年12月31日及 31 December 2020 and as at 1 於2021年1月1日的	文 匀賬			17 440 440
New assets originated, purchased 已產生、已購買的新 or assets transferred 或已轉讓的資產	7,984,019	-	2,143,598 36,697	17,440,449 8,020,716
Assets derecognised or repaid 已終止確認或已償還 資產 Transfer from stage 1 to stage 3 由第一階段轉入至	的 (7,552,896)	-	(19,081)	(7,571,977)
新加速的 Non Stage 1 to Stage 2 日本的 Internet Stage 3 日本的 Internet Stage 3 日本的 Internet Stage 3 日本的 Internet Stage 3	-	-	-	-

於2021年12月31日的

賬面總值

Gross carrying amount as at 31 December 2021

15,727,974

31 December 2021 2021年12月31日

#### **16.** Loans and advances to customers (continued)

**16.** 給予客戶的貸款及墊款 (續)

The movements in the ECL allowance on loans and advances to customers are as follows:

給予客戶的貸款及墊款預期信用損 失的撥備變動如下:

		12-month ECL	Lifetime ECL not credit- impaired 未信貸減值	Lifetime ECL credit- impaired 已信貸减值	Total
		12個月預期 信用損失 (Stage 1) (第一階段)	的全期預期 信用損失 <b>(Stage 2)</b> (第二階段)	的全期預期 信用損失 <b>(Stage 3)</b> (第三階段)	總計
		HK\$'000 千港元	HK\$'000 千港元	HK\$'000 千港元	HK\$'000 千港元
ECL allowance as at 1 January 2020 New assets originated or	於2020年1月1日的預期 信用損失撥備 已產生或已購買的	(7,193)	-	(1,476,528)	(1,483,721)
purchased Assets derecognised or repaid	新資產 已終止確認或已償還的	(715)	-	-	(715)
Changes to risk parameters	資產 風險參數變動	138 4,793	-	1 (356,701)	139 (351,908)
ECL allowance as at 31 December 2020 and 1 January 2021	於2020年12月31日及 2021年1月1日的 預期信用損失撥備	(2,977)	-	(1,833,228)	(1,836,205)
New assets originated or purchased Assets derecognised or repaid	已產生或已購買的 新資產 已終止確認或已償還的	-	-	(799)	(799)
Changes to risk parameters	資產 風險參數變動	1,756 (774)	-	7 (198,486)	1,763 (199,260)
ECL allowance as at 31 December 2021	於2021年12月31日的 預期信用損失撥備	(1,995)	-	(2,032,506)	(2,034,501)

The contractual amount outstanding on loans and advances to customers have been written off but were still subject to enforcement activity was nil at 31 December 2021 (2020: nil).

於2021年12月31日,已撤銷但仍 須進行強制執法行動的給予客戶的 貸款及墊款的未償還合約金額為零 (2020年:零)。

31 December 2021 2021年12月31日

#### 16. Loans and advances to customers (continued)

#### Margin financing operations

The Group provides customers with margin financing for securities transactions, which are secured by customers' securities held as collateral. The maximum credit limit granted for each customer is based on the customer's financial background and the quality of related collateral. The Group seeks to maintain strict control over its outstanding receivables and has a credit and risk management department to monitor credit risks.

Margin loans to the customers are secured by the underlying pledged securities, bear interest at a rate with reference to the Hong Kong dollar prime rate and are repayable on demand. The carrying value of margin loans approximates to their fair value. No ageing analysis is disclosed as, in the opinion of the directors, an ageing analysis does not give additional value in view of the nature of the margin loans business. The amount of credit facilities granted to margin clients is determined by the discounted market value of the collateral securities accepted by the Group. As at 31 December 2021, the total value of securities pledged as collateral in respect of the margin loans was approximately HK\$58,946 million (2020: HK\$48,183 million) based on the market value of the securities as at the end of the reporting period.

#### Term loans to customers

The Group also provides term loans to customers. In determining the interest rates, reference is made to the credit standing of the relevant customers and the quality and value of the collateral pledged. The term loans granted to customers amounted to HK\$1,210,522,000 (2020: HK\$456,128,000), and the accrued interest amounted to HK\$34,621,000 (2020: HK\$32,290,000) as at 31 December 2021. The carrying amounts of the term loans to customers approximate to their fair values.

# **16.** 給予客戶的貸款及墊款

#### 孖展融資業務

本集團就證券交易向客戶提供孖展 融資,以客戶的證券持作抵押品擔 保。每名客戶獲授的最高信貸額度 乃以客戶的財務背景及所持相關度 押品的質素為基準。本集團擬保持 對其未清償應收款項的嚴格控制, 並成立了信貸及風險管理部門監控 信貸風險。

給予客戶的孖展貸款以相關已抵押 證券擔保,按根據港元最優惠創 童定的利率計息,並按要求償還。 孖展貸款的賬面值與其公平償值 之。由於董事認為,鑒於孖展貸款的賬齡分析露於子子展 額外價值,故概無披露資析。 授予孖展客戶的信貸融資貼現市值 款 近7展客戶的信貸融貨助市值 設 58,946百萬港元(2020年:48,183 百萬港元),此乃按證券於報告期 末的市值計算得出。

#### 給予客戶的定期貸款

本集團亦向客戶提供定期貸款。於 釐定利率時,會參考相關客戶的財 務信貸狀況以及所質押的抵押品質 素及價值。於2021年12月31日授予 客戶的定期貸款為數1,210,522,000 港元(2020年:456,128,000港元), 其應計利息為數34,621,000港元 (2020年:32,290,000港元)。給予 客戶的定期貸款的賬面值與其公平 值相若。

31 December 2021 2021年12月31日

#### 17. Loans to directors

Loans to directors, disclosed pursuant to section 383(1)(d) of the Hong Kong Companies Ordinance and Part 3 of the Companies (Disclosure of Information about Benefits of Directors) Regulation, are as follows:

#### 17. 給予董事的貸款

根據香港公司條例第383(1)(d)條及 公司(披露董事利益資料)規例第3 部規定,本集團給予董事的貸款披 露如下:

		Maximum		Maximum		
		amount	At 31	amount		
	At 31	outstanding	December	outstanding	At	
	December	during the	2020 and 1	during the	1 January	
Name	2021	year	January 2021	prior year	2020	Collateral held
			於2020年			
			12月31日			
	於2021年	年內最高	及2021年	往年內最高	於2020年	
姓名	12月31日	未償還金額	1月1日	未償還金額	1月1日	持有抵押品
	HK\$'000	HK\$'000	HK\$'000	HK\$'000	HK\$'000	
	千港元	千港元	千港元	千港元	千港元	
Mr. LI Guangije (note(i))	-	525	525	9,726	-	Marketable securities
李光杰先生(附註(i))						有價證券
Ms. QI Haiying	-	-	-	4,189	-	Marketable securities
祁海英女士						有價證券
Mr. WONG Tung Ching (note(i))	-	-	-	3,029	-	Marketable securities
王冬青先生(附註(j))						有價證券

The loans granted to directors bear interest range from Hong Kong dollar prime rate +/- 3% per annum depending on risk assessment on collateral received and the facilities were granted to the directors for a period of 3 years ended on 31 December 2020 and renewed for a period of 3 months ended on 31 March 2021.

Note (i): Mr. WONG Tung Ching and Mr. LI Guangjie resigned as executive director with effective from 14 December 2021.

授予董事的貸款乃按港元最優惠利 率加/減每年3%計息,視乎對已收 抵押品的風險評估而定,及授予董 事之融資安排,有關安排截至2020 年12月31日止年度為期3年及截至 2021年3月31日止年度重續3個月期 限。

附註(i): 王冬青先生及李光杰先生已辭任 執行董事,自2021年12月14日起 生效。

of business of the Group are as follows:

31 December 2021 2021年12月31日

#### 18. 應收款項 **18.** Accounts receivable The carrying values of accounts receivable arising from the course

本集團業務過程中所產生的應收款 項的賬面值如下:

		2021 2021年 HK\$'000 千港元	2020 2020年 HK\$'000 千港元
Accounts receivable arising from brokerage – cash and custodian clients – the Stock Exchange and other	經紀業務應收款項 一現金及託管客戶 一聯交所及其他	64,814	110,705
clearing houses - brokers and dealers	結算所 一經紀及交易商	3,195,809 2,786,524	1,642,743 2,800,396
Accounts receivable arising from insurance brokerage services	保險經紀服務應收款項		
- cash and custodian clients	一現金及託管客戶	4	5
Accounts receivable arising from securities borrowing and lending	證券借貸業務應收款項		
- brokers and dealers	一經紀及交易商	419,506	720,545
Accounts receivable arising from corporate finance, asset management, financial products, market making and investments – corporate clients, investment funds and	企業融資、資產管理、 金融產品、做市及 投資業務應收款項 一企業客戶、投資		
others	基金及其他	117,538	371,455
Less: Loss allowance	減:虧損撥備	6,584,195 (24,514)	5,645,849 (7,052)
		6,559,681	5,638,797

31 December 2021 2021年12月31日

## 18. Accounts receivable (continued)

**18. 應收款項**(續)

The movements in the impairment allowance on accounts receivable are as follows:

應收款項減值撥備變動如下:

		2021 2021年 HK\$'000 千港元	2020 2020年 HK\$'000 千港元
At 1 January Loss allowance charged to profit or loss	於1月1日 年內計入損益的虧損	7,052	7,574
during the year	撥備	17,816	1,177
Loss allowance reversed during the year	年內撥回的虧損撥備	(354)	(1,699)
At 31 December	於12月31日	24,514	7,052

The contractual amount outstanding on accounts receivable have been written off but were still subject to enforcement activity was nil at 31 December 2021 (2020: nil). 於2021年12月31日,已撇銷但仍須 進行強制執法行動的應收款項未償 還合約金額為零(2020年:零)。

31 December 2021 2021年12月31日

#### **18. Accounts receivable** (continued)

The carrying values of accounts receivable arising from the course of business of the Group are as follows:

#### 31 December 2021

18. 應收款項(續)

本集團業務過程中所產生的應收款 項的賬面值如下:

#### 2021年12月31日

					Accounts		
					receivable		
		Accounts	Accounts		from		
		receivable	receivable		corporate	Accounts	
		from cash	from the Stock	Accounts	clients,	receivable	
		and	Exchange and	receivable	investment	from	
		custodian	other clearing	from brokers	funds and	insurance	
		clients	houses	and dealers	others	brokerage	Total
			聯交所及	經紀及	企業客戶、	保險	
		現金及託管	其他結算所	交易商	投資基金及	經紀業務	
		客戶應收款項	應收款項	應收款項	其他應收款項	應收款項	總計
		HK\$'000	HK\$'000	HK\$'000	HK\$'000	HK\$'000	HK\$'000
		千港元	千港元	千港元	千港元	千港元	千港元
Gross carrying amount	總賬面值	64,814	3,195,809	3,206,030	117,538	4	6,584,195
Less: impairment	減:減值						
- Stage 1	一第一階段	(32)	(1,499)	(5,193)	N/A 不適用	-	(6,724)
- Stage 2	一第二階段	(3)	-	-	N/A 不適用	-	(3)
- Stage 3	一第三階段	(453)	-	-	N/A 不適用	-	(453)
- Simplified approach	一簡易法	N/A 不適用	N/A 不適用	N/A 不適用	(17,334)	N/A 不適用	(17,334)
		64,326	3,194,310	3,200,837	100,204	4	6,559,681

31 December 2021 2021年12月31日

#### 18. Accounts receivable (continued)

#### 31 December 2020

2020年12月31日

				Accounts		
				receivable		
	Accounts	Accounts		from		
	receivable	receivable		corporate	Accounts	
	from cash	from the Stock	Accounts	clients,	receivable	
	and	Exchange and	receivable	investment	from	
	custodian	other clearing	from brokers	funds and	insurance	
	clients	houses	and dealers	others	brokerage	Total
	現金及	聯交所及	經紀及	企業客戶、	保險	
	託管客戶	其他結算	交易商應	投資基金及	經紀業務	
	應收款項	所應收款項	收款項	其他應收款項	應收款項	總計
	HK\$'000	HK\$'000	HK\$'000	HK\$'000	HK\$'000	HK\$'000
	千港元	千港元	千港元	千港元	千港元	千港元
總賬面值	110,705	1,642,743	3,520,941	371,455	5	5,645,849
減:減值						
一第一階段	(55)	(821)	(1,312)	N/A 不適用	-	(2,188)
一第二階段	(2)	-	-	N/A 不適用	-	(2)
一第三階段	(371)	-	-	N/A 不適用	-	(371)
一簡易法	N/A 不適用	N/A 不適用	N/A 不適用	(4,491)	N/A 不適用	(4,491)
	110 277	1,641,922	3,519,629	366,964	5	5,638,797
	減:減值 一第一階段 一第二階段 一第三階段	receivable from cash and custodian clients 現金及 託管客戶 應收款項 HK\$'000 干港元 總賬面值 110,705 減:減值 -第二階段 (55) -第二階段 (2) -第三階段 (371)	receivable         receivable           from cash         from the Stock           and         Exchange and           custodian         other clearing           clients         houses           現金及         聯交所及           託管客戶         其他結算           應收款項         HK\$'000           干港元         千港元           總賬面值         110,705         1,642,743           減:減值         -           -第二階段         (55)         (821)           -第三階段         (371)         -           一簡易法         N/A 不適用         N/A 不適用	receivablereceivablereceivablefrom cashfrom the StockAccountsandExchange andreceivablecustodianother clearingfrom brokersclientshousesand dealers現金及聯交所及經紀及琵管客戶其他結算交易商應應收款項所應收款項HK\$'000干港元千港元千港元總賬面值110,7051,642,7433,520,941滅:減值	AccountsAccountsfromreceivablereceivablecorporatefrom cashfrom the StockAccountsclients,andExchange andreceivableinvestmentcustodianother clearingfrom brokersfunds andclientshousesand dealersothers現金及聯交所及經紀及企業客戶、託管客戶其他結算交易商應投資基金及應收款項所應收款項收款項其他應收款項HK\$'000HK\$'000HK\$'000HK\$'000千港元千港元千港元千港元總賬面值110,7051,642,7433,520,941371,455滅:滅值[2]第二階段(2)N/A 不適用-第三階段(371)N/A 不適用-簡易法N/A 不適用N/A 不適用(4,491)	AccountsAccountsAccountsfromreceivablereceivablecorporateAccountsfrom cashfrom the StockAccountsclients,receivableandExchange andreceivableinvestmentfromcustodianother clearingfrom brokersfunds andinsurancegabaBwofn KMexabc#arbbrokerage現金及Bwofn KMexabc#arbbrokerage現金及Bwofn KMexabc#arbgeubsig服務室戶其他總旗交易商應投資基金及經紀業務應收款項所應收款項Mk\$'000HK\$'000HK\$'000千港元千港元千港元千港元千港元總賬面值110,7051,642,7433,520,941371,4555滅:滅值N/A 不適用第二階段(371)N/A 不適用第三階段(371)N/A 不適用 簡易法N/A 不適用N/A 不適用N/A 不適用-

Accounts receivable from cash and custodian clients represent unsettled client trades on various securities exchanges transacted on the last two to three business days prior to the end of the reporting year. When the cash and custodian clients fail to settle on the settlement date, the Group has the rights to force-sell the collateral underlying the securities transactions. The collateral held against these receivables is publicly traded securities. The loss allowance is made after taking into consideration the recoverability from the collateral. No ageing analysis is disclosed as, in the opinion of the directors, an ageing analysis does not give additional value in view of the nature of these accounts receivable.

現金及託管客戶的應收款項是指在 報告年度末之前的最後兩到三個工 作日內在不同證券交易所進行的未 結算客戶交易。一旦現金及託管客 戶未能於結算日償付款項,本集團 有權強制出售證券交易相關的抵押 品。針對該等應收款項持有的抵押 品為公開交易證券。虧損撥備在考 慮抵押品的可收回性後作出。董事 認為,由於該等應收款項的性質, 賬齡分析不會帶來額外價值,故未 披露任何賬齡分析。

## 18. 應收款項(續)

31 December 2021 2021年12月31日

### 18. Accounts receivable (continued)

Analysis of the gross carrying amount and the corresponding ECL allowance of accounts receivable arising from brokerage of cash and custodian clients are as follows:

## 18. 應收款項(續)

經紀現金及託管客戶的應收款項之 總賬面值及相應預期信用損失撥備 分析如下:

		12-month ECL 12個月預期	Lifetime ECL not credit- impaired 未信貸減值 的全期預期	Lifetime ECL credit- impaired 已信貸減值 的全期預期	Total (彼主
		信用損失 <b>(Stage 1)</b> (第一階段)	信用損失 <b>(Stage 2)</b> (第二階段)	信用損失 <b>(Stage 3)</b> (第三階段)	總計
		HK\$'000 千港元	HK\$'000 千港元	HK\$'000 千港元	HK\$'000 千港元
Gross carrying amount as at 1 January 2020 New assets originated, purchased	於2020年1月1日的 總賬面值 已產生、已購買的新資產	40,153	-	221	40,374
or assets transferred Assets derecognised or repaid	式已轉讓的資產 已終止確認或已償還	109,818	7	58	109,883
Transfer of stages	的資產 轉移階段	(39,552) (96)	- 4	- 92	(39,552) –
Gross carrying amount as at 31 December 2020 and as at 1	於2020年12月31日及 於2021年1月1日的	440.000		074	440 705
January 2021 New assets originated, purchased or assets transferred	總賬面值 ·已產生、已購買的新資產 或已轉讓的資產	110,323 60,512	5	371 67	110,705 60,584
Assets derecognised or repaid	已終止確認或已償還 的資產	(106,467)	_	(8)	(106,475)
Transfer of stages	轉移階段	(20)	(3)	23	-
Gross carrying amount as at 31 December 2021	於2021年12月31日的 總賬面值	64,348	13	453	64,814

31 December 2021 2021年12月31日

### 18. Accounts receivable (continued)

The movements in the ECL loss allowance of accounts receivable arising from brokerage of cash and custodian clients are as follows:

18. 應收款項(續)

經紀現金及託管客戶的應收款項的 預期信用損失虧損撥備變動載列如 下:

		Lifetime ECL	Lifetime	
	12-month	not credit-	ECL credit-	
	ECL	impaired	impaired	Total
		未信貸減值	已信貸減值	
	12個月預期	的全期預期	的全期預期	
	信用損失	信用損失	信用損失	總計
	(Stage 1)	(Stage 2)	(Stage 3)	
	(第一階段)	(第二階段)	(第三階段)	
	HK\$'000	HK\$'000	HK\$'000	HK\$'000
	千港元	千港元	千港元	千港元
於2020年1月1日的				
預期信用損失撥備	(20)	-	(183)	(203)
已產生或已購買的	( )		( )	( )
新資產	(46)	(2)	(122)	(170)
已終止確認或已償還	( )	( )	( )	( )
的資產	20	-	1	21
風險參數變動	(9)	-	(67)	(76)
於2020年12月31日及				
2021年1月1日的				
預期信用損失撥備	(55)	(2)	(371)	(428)
已產生或已購買的	× ,	. ,	· · · ·	, , , , , , , , , , , , , , , , , , ,
新資產	(30)	(3)	(42)	(75)
已終止確認或已償還				
的資產	29	2	10	41
風險參數變動	24	-	(50)	(26)
於2021年12月31日的				
預期信用損失撥備	(32)	(3)	(453)	(488)
	已產生或已購買的 新資產 已終止確認或已償還 的資產 風險參數變動 於2020年12月31日及 2021年1月1日的 預期信用損失撥備 已產生或已購買的 新資產 已終止確認或已償還 的資產 風險參數變動 於2021年12月31日的	ECL           12個月預期 信用損失 (Stage 1) (第一階段) HK\$'000 王港元           放2020年1月1日的 預期信用損失撥備         (20)           已產生或已購買的 新資產         (46)           已終止確認或已償還         (46)           回險參數變動         (9)           於2020年12月31日及 2021年1月1日的 預期信用損失撥備         (55)           已產生或已購買的 新資產         (30)           日蘇企確認或已償還         (30)           日蘇企確認或已償還         (30)           白資產         29           風險參數變動         24	12-month         not credit- impaired 未信貸減值           12個月預期         的全期預期           信用損失         信用損失           12個月預期         的全期預期           信用損失         (Stage 1)           (Stage 1)         (Stage 2)           (第一階段)         (Stage 2)           (第一階段)         (HK\$'000           千港元         千港元           於2020年1月1日的         (20)           一         一           定產生或已購買的         (46)           新資產         (20)           一         一           放2020年12月31日及         20           2021年1月1日的         (55)           預期信用損失撥備         (55)           (2)         一           於2020年12月31日及         (30)           2021年1月1日的         (30)           預期信用損失撥備         (55)         (2)           已產生或已購買的         (30)         (3)           新資產         (30)         (3)           已產火止確認或已償還         1         1           的資產         29         2           風險參數變動         24         -           防資產         24         -	12-month         not credit- impaired         ECL credit- impaired           12-month         not credit- impaired         impaired           未信貸減值         已信貸減值           12個月預期         的全期預期           信用損失         信用損失           信用損失         信用損失           信用損失         信用損失           (第二階段)         (第二階段)           (第二階段)         (第三階段)           (第二階段)         (第三階段)           (第二階段)         (第三階段)           (第二階段)         (第三階段)           日本S'000         千港元           予進元         千港元           旅資產         (20)           三         (183)           已產生或已購買的         (46)           新資產         (20)           三         (122)           已終止確認或已償還         (46)           (20)         (122)           自該会數變動         (9)           (55)         (2)           (30)         (3)           (41)         (42)           自該会勤變動         (30)           (30)         (3)           (42)         (371)           三         (46)           (30)         (3)           (

31 December 2021 2021年12月31日

#### 18. Accounts receivable (continued)

For accounts receivable from the Stock Exchange and other clearing houses, brokers and dealers, and insurance brokerage, no ageing analysis is disclosed as, in the opinion of the directors, an ageing analysis does not give additional value in view of the nature of these accounts receivable. None of the transfer of impairment to different stages were made during the year ended 31 December 2021 and 2020.

Accounts receivable from corporate clients and investment funds arising from asset management, corporate finance, investment holding and market making which have not yet been settled by clients after the Group's normal credit period. The credit rating and reputation of the trade counterparties were considered as sound for the past due accounts receivable from corporate clients and investment funds.

The ageing analysis of relevant trade receivables at the date of consolidated statement of financial position based on past due date is as follows:

#### 18. 應收款項(續)

對於聯交所及其他結算所、經紀及 交易商以及保險經紀的應收款項, 董事認為,由於該等應收款項的性 質,賬齡分析不會帶來額外價值, 故未披露任何賬齡分析。於截至 2021年及2020年12月31日止年度, 概無將減值轉移至不同階段。

客戶於本集團一般信貸期後尚未清 償的企業客戶及投資基金的應收款 項(產生自資產管理、企業融資、 投資控股及做市)。對於企業客戶 及投資基金的已逾期應收款項,交 易對手方的信貸評級及聲譽被視為 穩定。

於綜合財務狀況表日期根據逾期日 期相關應收貿易款項的賬齡分析如 下:

		2021 2021年 HK\$'000 千港元	2020 2020年 HK\$'000 千港元
Not yet past due	尚未逾期	48,412	346,409
Past due less than 1 month	逾期一個月以內	3,076	3,017
Past due between 1 to 3 months	逾期一至三個月	7,693	18,104
Past due over 3 months	逾期三個月以上	58,357	3,925
Total	總計	117,538	371,455

Accounts receivable from corporate clients and investment funds arising from asset management, corporate finance, investment holding and market making using a provision matrix under simplified approach. The provision rates are based on days past due for groupings of various customer segments with similar loss patterns (i.e., by geographical region, product type, customer type and rating, and coverage by letters of credit or other forms of credit insurance). The calculation reflects the probability-weighted outcome, the time value of money and reasonable and supportable information that is available at the reporting date about past events, current conditions and forecasts of future economic conditions. Generally, trade receivables are written off if past due for more than one year and are not subject to enforcement activity. 按簡易法使用撥備矩陣計算的企業 客戶及投資基金的應收款項(產生 自資產管理、企業融資、投資控股 及做市)。撥備率乃基於將具相似 虧損模式(即地理區域、產品類型、 客戶類別及評級、以及信用證覆蓋 範圍或其他形式的信貸保險)之各 個客戶分部進行分組之逾期天數 計算。該計算反映概率加權結果、 金錢之時間價值以及於有關過去事 件、當前狀況及對未來經濟狀況預 測的報告日期可獲得的合理及支持 性資料。一般而言,倘應收貿易款 項逾期一年以上,則撇銷應收貿易 款項,並且不受強制執行活動所規 限。

31 December 2021 2021年12月31日

#### 18. Accounts receivable (continued)

Set out below is the information about the credit risk exposure on the Group's trade receivables using a provision matrix:

#### 2021

18. 應收款項(續)

以下是使用撥備矩陣計算的有關本 集團應收貿易款項之信貸風險資料:

2021年

		Gross carrying		
		amount	ECL	Total
		總賬面值	預期信用損失	總計
		HK\$'000	HK\$'000	HK\$'000
		千港元	千港元	千港元
Not pass due	尚未逾期	48,412	(22)	48,390
Past due less than 1 month	逾期一個月以內	3,076	(18)	3,058
Past due between 1 to 3 months	逾期一至三個月	7,693	(1,536)	6,157
Past due over 3 months	逾期三個月以上	58,357	(15,758)	42,599
Total	總計	117,538	(17,334)	100,204

2020

		Gross carrying amount 總賬面值 HK\$'000 千港元	ECL 預期信用損失 HK\$'000 千港元	Total 總計 HK\$'000 千港元
Not pass due Past due less than 1 month Past due between 1 to 3 months Past due over 3 months	尚未逾期 逾期一個月以內 逾期一至三個月 逾期三個月以上	346,409 3,017 18,104 3,925	(78) (18) (3,621) (774)	346,331 2,999 14,483 3,151
Total	總計	371,455	(4,491)	366,964

#### 19. Prepayments, deposits and other receivables

**19.**預付款項、按金及其他 應收款項

		2021 2021年 HK\$'000 千港元	2020 2020年 HK\$'000 千港元
Prepayments and deposits	預付款項及按金	107,529	129,302
Interest receivables	應收利息	10,782	14,442
		118,311	143,744

None of the above assets is either past due or credit-impaired. The financial assets included in the above balances relate to receivables for which there was no recent history of default.

上述資產概無逾期亦並無信貸減 值。計入上述結餘的金融資產與近 期無違約記錄的應收款項有關。

#### 2020年

31 December 2021 2021年12月31日

## 20. Financial assets at fair value

## 20. 按公平值計量的金融資產

		2021	2020
		2021年	2020年
		HK\$'000	HK\$'000
		千港元	千港元
Non-current	非流動		
Financial assets held for trading and investments	持作買賣及投資的金融資產		
- Unlisted fixed income securities	一非上市固定收益證券	4,106,706	5,878,878
- Unlisted convertible securities	一非上市可換股證券	223,427	195,758
<ul> <li>Unlisted equity securities</li> </ul>	一非上市股本證券	1,823,797	730,985
Financial assets at fair value through profit or loss	按公平值計入損益的金融資產		
- Financial products (note (b))	一金融產品(附註(b))	11,214,889	10,170,940
		17,368,819	16,976,561
Current	流動		
Financial assets held for trading and	持作買賣及投資的		
investments	金融資產		
- Unlisted fixed income securities	- 非上市固定收益證券	5,238,267	5,261,345
<ul> <li>Listed equity securities</li> </ul>	一上市股本證券	1,166,283	1,439,070
- Listed debt securities	一上市債務證券	8,218,544	15,683,053
Financial assets at fair value through	按公平值計入損益的		
profit or loss	金融資產		
<ul> <li>Unlisted fund investments (note (a))</li> </ul>	一非上市基金投資(附註(a))	2,370,084	1,986,769
<ul> <li>Other financial instruments</li> </ul>	一其他金融工具	94,880	225,618
- Financial products (note (b))	一金融產品(附註(b))	20,384,420	29,341,149
		37,472,478	53,937,004
Total financial assets at fair value through	按公平值計入損益的金融		
profit or loss	資產總額	54,841,297	70,913,565
Financial assets at fair value through other	按公平值計入其他全面收益		
comprehensive income	的金融資產		
Current	流動		
Financial assets held for investments	持作投資的金融資產		
<ul> <li>Unlisted debt securities</li> </ul>	一非上市債務證券	11,529	105,574

31 December 2021 2021年12月31日

#### 20. Financial assets at fair value (continued)

#### Notes:

- (a) The Group invested in unconsolidated investment funds for capital appreciation and investment income. The interests held by the Group are in the form of participating shares which provide the Group with the share of returns from the investment funds, but not any decision making power nor any voting right. Given that the Group only held the beneficial interests without holding any voting right or substantial decision making power as principal, these investments are classified as financial assets at fair value through profit or loss.
- (b) The financial products invested by the Group included listed equity investments, listed debt investments, unlisted fund investments, unlisted equity investments and derivatives. As at 31 December 2021, cash collateral of HK\$96.4 million (2020: HK\$257.8 million) and securities collateral of HK\$198.2 million (2020: HK\$1,541.6 million) were placed to the counterparties.

Financial assets are categorised as "financial products" when it is acquired by the Group for the primary purpose of meeting customers' investment needs and used as hedging instruments for structured notes issued under the MTN Programme (note 27), financial liabilities (note 28) or derivative instruments acquired by customers (note 21). As a result, the variable return of these financial products and the financial liabilities in relation to these financial products is not significant.

# 20. 按公平值計量的金融資產

附註:

- (a) 本集團投資於未合併投資基金以獲 得資本增值及投資收入。本集團以 參股形式持有權益,其使本集團可 分享投資基金所得回報,但並無任 何決策權或任何投票權。鑒於本集 團僅持有實益權益而並無任何投票 權或如委託人有重大決策權,該等 投資分類為按公平值計入損益的金 融資產。
- (b) 本集團投資的金融產品包括上市股本投資、上市債務投資、非上市基金投資、非上市股本投資及衍生工具。於2021年12月31日,存放於交易對手的現金抵押品及證券抵押品分別為96.4百萬港元(2020年: 257.8百萬港元)及198.2百萬港元(2020年:1,541.6百萬港元)。
  - 金融資產於被本集團主要因滿足客 戶投資需求而收購時分類為「金融 產品」,並作為根據中期票據計劃發 行的結構性票據(附註27)、金融負 債(附註28)或客戶收購的衍生工具 (附註21)的對沖工具。故此該等金 融產品及其相關金融負債之可變回 報不大。

31 December 2021 2021年12月31日

### 21. Derivative financial instruments

The table below shows the fair values of derivative financial instruments recorded as assets or liabilities together with their notional amounts. The notional amount, recorded gross, is the amount of a derivative's underlying asset, reference rate or index and is the basis upon which changes in the value of the derivative are measured. The notional amounts indicate the volume of transactions outstanding at the year end and are indicative of neither the market risk nor the credit risk. 21. 衍生金融工具

下表呈列記錄為資產或負債的衍生 金融工具的公平值連同其名義金 額。所記錄的名義金額總額為衍生 工具相關資產、參考匯率或指數的 金額,並為衍生工具價值計量變動 的基準。名義金額表明於年末未完 成的交易量,既不是市場風險亦非 信貸風險的指標。

		_	Fair va 公平f	
		Notional amount 名義金額 HK\$'000 千港元	Assets 資產 HK\$'000 千港元	Liabilities 負債 HK\$'000 千港元
As at 31 December 2021	於2021年12月31日			
Non-current	非流動			
Interest rate swaps	利率掉期	7,205,586	12,325	(61,468)
Foreign exchange forwards	遠期外匯	440,530	-	(41,004)
Warrants	窩輪	1,200	-	(129)
Callable bull/bear contracts	牛熊證	89,766	-	(3,808)
		7,737,082	12,325	(106,409)
Current	流動			
Interest rate swaps	利率掉期	3,505,749	-	(43,538)
Foreign exchange forwards	遠期外匯	9,913,566	232,968	(166,275)
Index futures	指數期貨	338,195	756	(825)
Listed options	上市期權	1,990,827	68,915	(26,343)
OTC options	場外期權	133,979	1,383	(23)
Warrants	窩輪	4,309,812	-	(22,351)
Credit default swaps	信貸違約掉期	389,925	77,199	-
Credit Derivatives	信貸衍生工具	46,791	1,419	(25)
Callable bull/bear contracts	牛熊證	77,250	-	(2,796)
Rates Swap	息率掉期	70,187	155	(4)
Equity swaps	股權掉期	3,492,603	103,052	(105,419)
Other swaps	其他掉期	38,211	306	(114)
Other equity derivatives	其他股本衍生工具	1,027,641	120,752	(58,839)
		25,334,736	606,905	(426,552)
		33,071,818	619,230	(532,961)

31 December 2021 2021年12月31日

#### **21. Derivative financial instruments** (continued)

21. 衍生金融工具(續)

			Fair val 公平值	
		Notional		
		amount	Assets	Liabilities
		名義金額	資產	負債
		HK\$'000	HK\$'000	HK\$'000
		千港元	千港元	千港元
As at 31 December 2020	於2020年12月31日			
Non-current	非流動			
Interest rate swaps	利率掉期	7,594,189	-	(218,994)
Foreign exchange forwards	遠期外匯	3,979,163	107,326	(113,138)
Warrants	窩輪	2,114	_	(244)
Callable bull/bear contracts	牛熊證	13,000	_	(1,023)
Other equity derivatives	其他股東衍生工具	9,643	846	(846)
		11,598,109	108,172	(334,245)
Current	流動			
Interest rate swaps	利率掉期	3,208,476	-	(24,730)
Foreign exchange forwards	遠期外匯	11,312,550	696,907	(70,834)
Index futures	指數期貨	376,828	_	(10,196)
Options	期權	4,291,752	204,316	(75,790)
Currency options	貨幣期權	232,584	8,009	-
Warrants	窩輪	6,861,314	-	(204,995)
Callable bull/bear contracts	牛熊證	8,953	-	(156)
Equity swaps	股權掉期	3,182,947	134,046	(110,756)
Other equity derivatives	其他股本衍生工具	1,396,271	109,904	(30,727)
		30,871,675	1,153,182	(528,184)
		42,469,78	1,261,354	(862,429)

The Group entered into International Swaps and Derivatives Association, Inc. ("ISDA") master netting agreements or similar agreements with substantially all of its derivative counterparties. Where legally enforceable, these master netting agreements give the Group the right to offset cash collateral paid or received with the same counterparty. As at 31 December 2021, amounts of cash collateral of HK\$545.0 million and HK\$661.0 million were paid to and received from respective counterparties (2020: HK\$422.9 million and HK\$1,086.7 million), which are included in "accounts receivable and accounts payable arising from brokerage – brokers and dealers" in notes 18 and 24 to the financial statements respectively.

本集團與絕大部分衍生工具交 易方訂立國際掉期及衍生品 協會(International Swaps and Derivatives Association, Inc.) (「ISDA」)淨額抵銷總協議或類似 協議。在依法可強制執行情況下, 該等淨額抵銷總協議賦予本集團權 利以抵銷與相同交易方的已付或已 收現金抵押品。於2021年12月31 日,現金抵押品金額分別545.0百 萬港元及661.0百萬港元(2020年: 422.9百萬港元及1,086.7百萬港元) 分别付予及收自相關交易方,分別 包括在財務報表附註18及24的「經 紀業務應收款項及應付款項一經紀 及交易商」。

31 December 2021 2021年12月31日

# 22. Receivable from reverse repurchase agreements

The receivable from reverse repurchase agreements arises when the securities are bought by the Group with a concurrent agreement to resell at a specified later date and price. These securities are not recognised in the Group's consolidated statement of financial position as the counterparty retains substantially all risks and returns of the securities. The amount paid by the Group is recognised as receivable. In the event of default by the counterparty, the Group has the right to sell the underlying securities for settling the outstanding receivable.

As at 31 December 2021, the outstanding amount paid for the reverse repurchase ⊞agreements was HK\$4,443,729,000 (2020: HK\$3,022,800,000) and was recognised as receivable from reverse repurchase agreements.

The fair value of financial liabilities held for trading received as collateral for the outstanding receivable at the year-end was HK\$4,426,919,000 (2020: HK\$3,506,175,000).

# 23. Cash and cash equivalents and client trust bank balances

#### 22. 反向回購協議應收款項

反向回購協議之應收款項於本集團 購買證券時產生,連帶同時訂立一 項協議以按指定其後日期及價格 轉務狀況表並無於本集團綜合 財務狀況表中確認,原因是交易方 保留該券的絕大部分風險及回 報項。倘交易方違約,本集團有權 出售相關證券以結算未結清的應收 款項。

於2021年12月31日,就反向 回購協議支付的未結清款項為 4,443,729,000港元(2020年: 3,022,800,000港元),並確認為反 向回購協議應收款項。

於年末已收取作為未結清應收款項 抵押品的持作買賣金融負債的公平 值為4,426,919,000港元(2020年: 3,506,175,000港元)。

#### 23. 現金及現金等價物及客 戶信託銀行結餘

		2021 2021年 HK\$'000 千港元	2020 2020年 HK\$'000 千港元
Cash and bank balances	現金及銀行結餘	5,080,107	5,178,802
Time deposits	定期存款	197,767	329,977
<ul> <li>with original maturity of less than three months</li> <li>with original maturity of more than three</li> </ul>	一原到期日少於 三個月 一原到期日超過	74,641	79,286
months	三個月	123,126	250,691
Total cash and cash equivalents	現金及現金等價物總額	5,277,874	5,508,779

31 December 2021 2021年12月31日

# 23. Cash and cash equivalents and client trust bank balances (continued)

23. 現金及現金等價物及客 戶信託銀行結餘(續)

		2021	2020
		2021年	2020年
		HK\$'000	HK\$'000
		千港元	千港元
Cash and cash equivalents	按以下幣種計值的現金及		
denominated in:	現金等價物:		
HK\$	港元	1,483,748	1,505,453
US\$	美元	3,507,671	3,623,042
RMB	人民幣	116,891	195,765
VND	越南盾	85,304	115,031
Others	其他	84,260	69,488
		5,277,874	5,508,779

Cash at banks earns interest at floating rates based on daily bank deposit rates. Time deposits are made for varying periods of between one month and 13 months depending on the cash requirements of the Group, and earn interest at the respective time deposit rates. The bank balances are deposited with creditworthy banks with no history of default.

As at 31 December 2021, the ECL allowance of bank deposits, cash and cash equivalents, and client trust bank balances amounted to HK\$10,535,000 (2020: HK\$13,085,000) aggregately. All of them are classified as Stage 1 under the ECL model and there was no transfer to/from the other stages.

The Company maintains segregated accounts with authorised institutions to hold client money in the normal course of business.

銀行現金基於每日銀行存款利率按 浮動利率計息。定期存款的存款期 視本集團的現金需求而定,介乎一 個月至十三個月,並按相關定期存 款利率計息。銀行結餘已存入信譽 良好且無拖欠歷史的銀行中。

於2021年12月31日,銀行存款、 現金及現金等價物以及客戶信託 銀行結餘的預期信用損失撥備合 共為10,535,000港元(2020年: 13,085,000港元),均按預期信用 損失模型劃分至第一階段,且並未 轉入/轉自其他階段。

本公司在授權機構設有獨立帳戶, 於日常業務過程中持有客戶資金。

31 December 2021 2021年12月31日

#### 24. Accounts payable

#### 24. 應付款項

		2021 2021年 HK\$'000 千港元	2020 2020年 HK\$'000 千港元
Accounts payable arising from brokerage	經紀業務應付款項		
- clients	一客戶	16,986,206	17,961,145
<ul> <li>brokers and dealers</li> </ul>	一經紀及交易商	790,787	2,652,515
<ul> <li>the Stock Exchange and other</li> </ul>	- 聯交所及其他結算所		
clearing houses		2,212,759	1,365,299
Accounts payable arising from securities borrowing and lending	證券借貸業務應付款項	37,289	17,299
Accounts payable arising from corporate	企業融資、資產管理、		
finance, asset management, financial	金融產品、做市、投資		
products, market making, investments	及其他業務應付款項		
and others		559,622	785,658
Accounts pouchla origing from incurses	保险领妇限改産付款百		
Accounts payable arising from insurance	保險經紀服務應付款項	500	1 016
brokerage services		503	1,316
		20,587,166	22,783,232

The majority of the accounts payable are repayable on demand except for certain accounts payable to clients which represent margin deposits received from clients for their trading activities in the normal course of business. Only the excess amounts over the required margin deposits stipulated are repayable on demand.

The Group has a practice to satisfy all the requests for payment within one business day. No ageing analysis is disclosed as, in the opinion of the directors, the ageing analysis does not give additional value in view of the nature of these businesses.

Accounts payable to clients also include those payables in trust accounts with authorised institutions of HK\$17,815 million (2020: HK\$18,707 million), Hong Kong Futures Exchange Clearing Corporation Limited and other futures dealers of HK\$215 million (2020: HK\$224 million). 大部分應付款項須於要求時償還, 惟若干應付予客戶的款項為就客戶 於正常業務過程中進行買賣活動收 取客戶的保證金除外。只有超出規 定保證金的金額須於要求時發還客 戶。

本集團慣於在一個營業日內清償所 有付款要求。本集團並無披露賬齡 分析,原因為董事考慮到該等業務 的性質,認為賬齡分析不會提供額 外價值。

應付予客戶的款項亦包括分別存放 於認可機構信託賬戶的17,815百萬 港元(2020年:18,707百萬港元)、 香港期貨結算有限公司及其他期貨 交易商的215百萬港元(2020年: 224百萬港元)的應付款項。

31 December 2021 2021年12月31日

### 24. Accounts payable (continued)

Accounts payable arising from insurance brokerage services include those payables in trust accounts with authorised institutions of HK\$503,000 (2020: HK\$1,316,000). Accounts payable are non-interest-bearing, except for the accounts payable to clients.

## 25. Other payables and accrued liabilities

#### 24. 應付款項(續)

保險經紀服務應付款項包括認可機 構信託賬戶的應付款項503,000港 元(2020年:1,316,000港元)。除 應付客戶款項外,應付款項均不計 息。

**25.** 其他應付款項及應計 負債

		2021 2021年 HK\$'000 千港元	2020 2020年 HK\$'000 千港元
Other payables	其他應付款項	46,154	9,697
Accrued liabilities	應計負債	586,163	921,104
		632,317	930,801

Other payables and accrued liabilities are non-interest-bearing and have an average term of three months.

其他應付款項及應計負債均不計 息,平均期限為三個月。

#### 26. Interest bearing borrowings

26. 計息借款

		2021 2021年 HK\$'000 千港元	2020 2020年 HK\$'000 千港元
Non-current:	非流動:		
Lease liabilities	租賃負債	40,542	6,557
Current:	流動:		
Lease liabilities	租賃負債	27,322	17,004
Unsecured bank borrowings	無抵押銀行借款	5,307,339	9,715,836
		5,334,661	9,732,840
Total interest bearing borrowings	計息借款總額	5,375,203	9,739,397

31 December 2021 2021年12月31日

## 26. Interest bearing borrowings (continued)

**26. 計息借款**(續)

4.23%)。

			2021 2021年 HK\$'000 千港元	2020 2020年 HK\$'000 千港元
Denominated in:	按以下幣種計值:			
HK\$	港元		3,157,025	3,960,621
US\$	美元		2,167,983	5,775,836
Other currencies	其他貨幣		50,195	2,940
			5,375,203	9,739,397
The Group's bank borrowings bear Rate plus an interest spread. The carrying amounts of the bank	borrowings approximate to their	加		不屬重大,故該
air values as the impact on discou	nting is not significant.		銀行借款的賬面 。	值與其公平值相

31 December 2021 2021年12月31日

## 27. Debt securities in issue

## 27. 已發行債務證券

		2021	2020
		2021年	2020年
		HK\$'000 工进二	HK\$'000 工:进二
		千港元	千港元
Non-current	非流動		
At amortised cost (note(a)):	按攤銷成本(附註(a)):		
Unlisted unsecured medium-term notes	非上市無抵押中期票據	3,139,345	1,549,563
Designated at fair value through profit	指定按公平值計入損益		
or loss (note (b)):	(附註(b)):		
Structured notes issued in relation to	已發行的金融產品		
financial products	相關之結構性票據	8,198,613	10,293,530
	N 71	11,337,958	11,843,093
Current	流動		
At amortised cost (note(a)):	按攤銷成本(附註(a)):		
Unlisted unsecured medium-term notes	非上市無抵押中期票據	18,298,551	13,798,151
Designated at fair value through profit	指定按公平值計入損益		
or loss (note (b)):	(附註(b)):		
Structured notes issued in relation to	已發行的金融產品		
financial products	相關之結構性票據	15,855,274	22,278,628
		34,153,825	36,076,779
		45,491,783	47,919,872
Unsecured medium-term notes	按下列貨幣列值的		
denominated in:	無抵押中期票據:		
US\$	美元	11,903,280	7,227,977
HK\$	港元	9,242,162	8,095,905
RMB	人民幣	192,709	23,832
Other currencies	其他貨幣	99,745	
		21,437,896	15,347,714
Structured notes issued in relation to	按下列貨幣列值的		
financial products denominated in:	已發行的金融產品		
	相關之結構性票據:		
HK\$	港元	3,077,692	2,034,539
US\$	美元	19,437,596	28,059,361
RMB	人民幣	974,462	1,862,637
NZD	紐西蘭元	564,137	615,621
		24,053,887	32,572,158
		45,491,783	47,919,872

31 December 2021 2021年12月31日

#### 27. Debt securities in issue (continued)

#### Notes:

- (a) The outstanding balance of HK\$21,438 million (2020: HK\$15,348 million) stated at amortised cost represents the amount of unsecured notes issued by the Company under the Company's Medium Term Note Programme (the "MTN Programme"). As at 31 December 2021, the debt securities in issue bore fixed interest rates ranging from 0.4% to 3.5% (2020: 0.3% to 3.1%). The carrying amounts of the debt securities in issue approximate to their fair values.
- (b) The outstanding balance of HK\$24,054 million (2020: HK\$32,572 million) represented the amount of unlisted structured notes which arose from selling structured products under the MTN Programme with underlying investments related to listed equity investments, listed debt investments, unlisted debt investments, unlisted fund investments and derivatives.

The Group has not had any defaults of principal, interest or other breaches with respect to their liabilities during the year (2020: nil).

Part of debt securities in issue are repayable on demand and the Group has a practice to satisfy the request for redemption on the settlement date.

# 28. Financial liabilities at fair value through profit or loss

#### 27. 已發行債務證券(續)

附註:

- (a) 按攤銷成本列賬的未償還餘額 21,438百萬港元(2020年:15,348 百萬港元)指本公司根據本公司中 期票據計劃(「中期票據計劃」)發行 的無抵押票據款額。於2021年12 月31日,已發行債務證券按固定利 率0.4%至3.5%(2020年:0.3%至 3.1%)計息。已發行債務證券的賬 面值與其公平值相若。
- (b) 未償還餘額24,054百萬港元(2020 年:32,572百萬港元)指根據中期票 據計劃銷售結構產品產生的非上市 結構性票據款額,相關投資與上市 股本投資、上市債務投資、非上市 債務投資、非上市基金投資及衍生 工具有關。

本集團於年內並無拖欠任何本金、 利息或其他未履行其責任的情況 (2020年:無)。

已發行債務證券部分須按要求償 還,而本集團的慣例為在結算日期 滿足贖回要求。

# 28. 按公平值計入損益的金融負債

		2021 2021年 HK\$'000 千港元	2020 2020年 HK\$'000 千港元
Financial liabilities held for trading: – Listed equity securities – Listed debt securities – Unlisted debt securities	持作買賣的金融負債: 一上市股本證券 一上市債務證券 一非上市債務證券	69,105 4,760,009 13,370	263,722 2,956,878 –
<ul> <li>Financial liabilities designated at fair value through profit or loss</li> <li>Financial products (note (a))</li> <li>Other financial instruments</li> <li>Third-party interests in consolidated investment funds (note (b))</li> </ul>	指定按公平值計入損益的 金融負債 一金融產品(附註(a)) 一其他金融工具 一納入合併投資基金的 第三方權益(附註(b))	3,120,012 36,601 773,708	2,968,586 - 477,074
		8,772,805	6,666,260

31 December 2021 2021年12月31日

# 28. Financial liabilities at fair value through profit or loss (continued)

#### Notes:

 Included in the fair value in financial products is cash collateral of HK\$2 million (31 December 2020: HK\$65 million) received from counterparty.

The amount of change in fair value of financial liabilities at fair value through profit or loss, during the year and cumulatively, attributable to changes in own credit risk was insignificant.

(b) Third-party interests in consolidated investment funds consist of third-party unitholders' interests in consolidated investment funds which are reflected as liabilities since they can be put back to the Group for cash. The realisation of third-party interests in investment funds cannot be predicted with accuracy since these represent the interests of third-party unitholders in consolidated investment funds that are subject to market risk and the actions of third-party investors.

#### 29. Obligations under repurchase agreements

The obligations under repurchase agreements arise when the securities are sold by the Group with a concurrent agreement to repurchase at a specified later date and price. The amount received by the Group is recognised as liabilities as the Group retains substantially all risks and returns of the securities.

As at 31 December 2021, the outstanding amount received from repurchase agreements was HK\$9,255,723,000 (2020: HK\$17,396,163,000) which was recognised as obligations under repurchase agreements.

#### **28.** 按公平值計入損益的金 融負債(續)

附註:

(a) 金融產品之公平值包括從對手方收
 取的現金抵押品2百萬港元(2020年
 12月31日:65百萬港元)。

於年內,因本身信貸風險變動累積 而導致按公平值計入損益的金融負 債公平值出現的金額變動並不重大。

(b) 納入合併投資基金的第三方權益包括納入合併投資基金的第三方單位持有人權益,由於該等權益可退回本集團以收取現金,故列為負債。投資基金中第三方權益的變現無法準確預測,乃因有關權益代表納入合併投資基金的第三方單位持有人的權益,並受制於市場風險及第三方投資者的行為。

### 29. 回購協議的債項

本集團根據回購協議出售證券,連 帶同時訂立一項協議以按指定其後 日期及價格回購證券。本集團收取 的款項確認為負債,原因是本集團 保留證券的絕大部分風險及回報。

於2021年12月31日,自回購協議收 取的未結清款項為9,255,723,000 港元(2020年:17,396,163,000港 元),並確認為回購協議的債項。

31 December 2021 2021年12月31日

## 29. Obligations under repurchase agreements 29. 回購協議的債項(續)

(continued)

Fair value of financial assets under the repurchase agreements:

回購協議項下金融資產的公平值:

		2021 2021年 HK\$'000 千港元	2020 2020年 HK\$'000 千港元
Financial assets held for trading – Listed debt securities – Unlisted debt securities	持作買賣的金融資產 一上市債務證券 一非上市債務證券	2,724,914 91,772	8,570,137 42,626
Financial assets designated at fair value through profit or loss – Financial products	指定按公平值計入損益 的金融資產 一金融產品	9,067,314	12,704,127
Clients' pledged securities	客戶質押證券	- 11,884,000	1,356,941

31 December 2021 2021年12月31日

### 30. Share capital

#### 30. 股本

		Number of issued and fully paid shares 已發行及繳足 股份數目	Share capital 股本 HK\$'000 千港元
At 1 January 2020 Shares issued under rights issue (note (a)) Shares repurchased (note (b)) Shares issued upon exercise of share options under the share option scheme (note 31)	於2020年1月1日 根據供股發行股份(附註(a)) 所購回股份(附註(b)) 購股權計劃項下行使 購股權而發行的股份 (附註31)	7,715,673,090 1,919,219,266 (20,000,000) 2,336,288	8,125,856 2,779,976 - 2,917
At 31 December 2020 and 1 January 2021 Shares issued upon exercise of share options under the share option scheme (note 31)	於2020年12月31日及 2021年1月1日 購股權計劃項下行使 購股權而發行的股份 (附註31)	9,617,228,644 1,766,063	10,908,749 2,414
At 31 December 2021	於2021年12月31日	9,618,994,707	10,911,163

(a) On 14 January 2020, the Company proposed a rights issue on the basis of one (1) Rights Share for every three (3) existing Shares held at a price of HK\$1.45 per Rights Share. On 17 March 2020, the Company completed the Rights Issue and allotted a total of 1,919,219,266 Shares for a gross proceed of HK\$2,782 million.

(b) During the year ended 31 December 2020, the Company bought back and cancelled a total of 20,000,000 shares at an aggregate consideration (before expenses) of HK\$19.9 million on the Hong Kong Stock Exchange at share prices ranging from HK\$0.92 to HK\$1.05. (a) 於2020年1月14日,本公司建議以 每持有三(3)股現有股份可獲發一(1) 股供股股份的基準,以每股供股股 份1.45港元的價格進行供股。供股 於2020年3月17日完成,本公司配 發共1,919,219,266股股份,供股所 得款項總額為2,782百萬港元。

(b) 截至2020年12月31日止年度,本 公司於香港聯交所以每股0.92港元 至1.05港元的價格購回及註銷合共 20,000,000股股份,總代價為19.9 百萬港元(扣除開支前)。

31 December 2021 2021年12月31日

### 31. Share option reserve

The Company operates a share option scheme (the "Share Option Scheme") for the purpose of assisting in recruiting, retaining and motivating key staff members. The board of directors has the discretion to grant share options to employees and directors of any members of the Group, including independent non-executive directors. The Share Option Scheme became effective on 19 June 2010 and, unless otherwise cancelled or amended, will remain in force for 10 years from that date (i.e., ended 18 June 2020).

The total number of shares which may be issued upon exercise of all share options to be granted under the Share Option Scheme must not in aggregate exceed 10% of the shares of the Company in issue at the date of approval of the Share Option Scheme (i.e. 164,000,000 shares). The maximum number of shares issuable under share options to each eligible participant in the Share Option Scheme within any 12-month period is limited to 1% of the shares of the Company in issue at any time (i.e. 16,400,000 shares). Any further grant of share options in excess of this limit is subject to shareholders' approval in a general meeting.

Share options granted to a director or chief executive of the Company, or to any of their associates, are subject to approval in advance by the independent non-executive directors. In addition, any share options granted to a substantial shareholder or an independent non-executive director of the Company, or to any of their associates, in excess of 0.1% of the shares of the Company in issue at any time or with an aggregate value (based on the price of the Company's shares at the date of grant) in excess of HK\$5 million, within any 12-month period, are subject to shareholders' approval in advance in a general meeting.

The offer of a grant of share options may be accepted within 28 days from the date of offer, upon payment of a nominal consideration of HK\$1 in total by the grantee. The exercise period of the share options granted is determinable by the directors, and ends on a date which is not later than ten years from the date of offer of the share options.

### 31. 購股權儲備

本公司設有一項購股權計劃(「購股 權計劃」),旨在協助招攬、挽留及 激勵主要員工。董事會可酌情向本 集團任何成員公司的僱員及董事(包 括獨立非執行董事)授出購股權。 購股權計劃於2010年6月19日生 效,而除非另行取消或修訂,否則 將自該日期起十年(即至2020年6月 18日)有效。

購股權計劃項下授出的所有購股權 獲行使而發行的股份總數不能合計 超過在購股權計劃批准日本公司已 發行股份的10%(即164,000,000股 股份)。於任何十二個月期間內可 根據 股權向購股權計劃下的每間 內限於本公司於任何時間已發行股 份的1%(即16,400,000股股份)。 任何超出此限額的進一步授出購股 權須經股東於股東大會上批准。

授予本公司董事或最高行政人員, 或彼等任何聯繫人的購股權,均須 事先獲得獨立非執行董事的批准。 此外,於任何十二個月期間內授予 本公司主要股東或獨立非執行董 事,或彼等任何聯繫人的任何購 。 於授出日期之股價計算)超過5百 萬港元,均須於股東大會上事先取 得股東的批准。

授出購股權的要約可由承授人自要約日期起計二十八日內於支付名義 代價合共1港元後被接納。所授出 購股權的行使期由董事釐定,最遲 至自購股權要約日期起計滿十年之 日為止。

31 December 2021 2021年12月31日

### **31. Share option reserve** (continued)

The exercise price of share options is determinable by the directors, but may not be less than the higher of (i) the Stock Exchange closing price of the Company's shares on the date of offer of the share options; and (ii) the average Stock Exchange closing price of the Company's shares for the five trading days immediately preceding the date of offer.

The fair values of share options at the date of grant of the options are calculated using a Binomial Option Pricing Model. The fair value of the share option is based on the terms and conditions of the share options upon which the options were granted, share price at the date of the grant, the historical volatility of the Company's shares, the historical dividend yield and the risk-free interest rate is referenced to the prevailing interest rate of the Hong Kong Government Bonds.

Upon completion of the bonus issue on 9 July 2015, the exercise price and the number of shares to be issued and allotted under the outstanding share options had been adjusted pursuant to the terms of the Share Option Scheme in the manner set out below:

### 31. 購股權儲備(續)

購股權的行使價由董事釐定,惟不 可低於以下最高者:(i)本公司股份 於購股權要約日期在聯交所的收市 價:及(ii)本公司股份於緊接要約日 期前五個交易日在聯交所的平均收 市價。

購股權授出日期的公平值乃用二項 式期權定價模型計算。購股權的公 平值為根據授予購股權的條款和條 件、授予日期的股價、本公司股份 的過往波幅、過往股息收益率和無 風險利率(參考香港政府債券的現 行利率)計算得出。

於2015年7月9日完成紅股發行後, 尚未行使購股權的行使價及據此將 予發行及配發股份數目已根據購股 權計劃的條款調整如下:

	Immediately before the completion of the bonus issue 緊接紅股發行完成前		Immediately after the completion of the bonus issue 緊隨紅股發行完成後	
Date of share options granted	Exercise price per share	Number of outstanding options 未行使購	Adjusted exercise price per share	Adjusted number of outstanding options 經調整未行使
授出購股權的日期	每股行使價	股權的數目	經調整每股行使價	購股權的數目
24/4/2012	HK\$2.48 2.48港元	4,856,448	HK\$0.827 0.827港元	14,569,344
10/1/2014	HK\$3.79 3.79港元	36,959,910	HK\$1.264 1.264港元	110,879,730
11/6/2015	HK\$14.56 14.56港元	4,500,000	HK\$4.854 4.854港元	13,500,000

Share options do not confer rights on the holders to dividends or to vote at shareholders' meetings.

1,766,063 share options were exercised during the year ended 31 December 2021 (2020: 2,336,288), resulting in the issue of 1,766,063 shares (2020: 2,336,288) for a total cash consideration of HK\$1,681,000 (2020: HK\$1,934,000). HK\$733,000 (2020: HK\$983,000) was transferred from the share option reserve to the share capital account upon the exercise of the share options. The weighted average closing share price immediately before the dates on which the share options were exercised during the year was HK\$1.23 per share (2020: HK\$1.24). 購股權並無賦予持有人獲派股息或 於股東大會上投票之權利。

截至2021年12月31日止年度, 1,766,063份購股權獲行使(2020 年:2,336,288份),導致1,766,063 股股份發行(2020年:2,336,288 股),現金代價總額為1,681,000 港元(2020年:1,934,000港元)。 733,000港元(2020年:983,000港 元)因購股權獲行使而由購股權儲 備轉撥至股本賬。年內,緊接購股 權獲行使日期之前的加權平均收市 價為每股1.23港元(2020年:1.24 港元)。

31 December 2021 2021年12月31日

### **31. Share option reserve** (continued)

For the year ended 31 December 2021, GJIHL has recognised an equity-settled share-based compensation expense of HK\$1,462,000 for the share options under the Share Option Scheme in profit or loss (2020: HK\$6,239,000).

For the year ended 31 December 2021, 1,783,337 and 9,981,186 share options were lapsed or forfeited (2020: 1,216,668 and 8,048,630 share options were lapsed and forfeited, respectively) prior to the vesting date as a result of staff resignation.

### 31. 購股權儲備(續)

截至2021年12月31日止年度,國泰 君安國際控股已就購股權計劃項下 的購股權於損益確認以權益結算以 股份為基礎的薪酬開支1,462,000 港元(2020年:6,239,000港元)。

截至2021年12月31日止年度,由 於員工辭職,分別有1,783,337及 9,981,186份購股權於歸屬日期 前失效或沒收(2020年:分別有 1,216,668及8,048,630份購股權失 效及沒收)。

		2021		2020	
		2021	年	2020年	
		Weighted		Weighted	
		average		average	
		exercise price	Number of	exercise price	Number of
		HK\$ per share	options	HK\$ per share	options
		加權平均行使價		加權平均行使價	
		每股港元	購股權數目	每股港元	購股權數目
At 1 January	於1月1日	1.544	63,292,717	1.498	74,894,303
Granted during the year	年內授出	-	-	-	-
Forfeited during the year	年內沒收	1.593	(9,981,186)	1.326	(8,048,630)
Lapsed during the year	年內失效	1.506	(1,783,337)	1.520	(1,216,668)
Exercised during the year	年內行使	0.952	(1,766,063)	0.827	(2,336,288)
At 31 December	於12月31日	1.557	49,762,131	1.544	63,292,717

At 31 December 2021, the Company had 49,762,131 (2020: 63,292,717) share options outstanding under the Share Option Scheme, which represents approximately 0.52% (2020: 0.66%) of the Company's shares in issue as at 31 December 2021. The exercise in full of the remaining share options would, under the present capital structure of the Company, result in the issue of 49,762,131 additional ordinary shares of the Company and additional share capital of HK\$77,464,000 (before issuance expenses). The option periods of the share options are from 24 April 2012 to 9 June 2021, from 10 January 2014 to 9 January 2024, from 13 July 2017 to 12 July 2027, from 4 July 2018 to 3 July 2028 and from 11 September 2019 to 10 September 2029.

於2021年12月31日,本公司有 49,762,131份(2020年:63,292,717 份)購股權計劃項下尚未行使的購 股權,佔本公司於2021年12月31日 已發行股份的約0.52%(2020年: 0.66%)。根據本公司目前的資本 架構,若其餘購股權悉數行使,會 導致額外發行49,762,131股本公司 普通股,以及額外股本77,464,000 港元(未扣除發行開支)。購股權的 期權行使期間為2012年4月24日至 2021年6月9日、2014年1月10日至 2024年1月9日、2017年7月13日至 2027年7月12日、2018年7月4日至 2028年7月3日及2019年9月11日至 2029年9月10日。

31 December 2021 2021年12月31日

### 32. Share award reserve

On 27 October 2011, the Company adopted the share award scheme (the "Share Award Scheme") under which shares of the Company (the "Awarded Shares") may be awarded to selected employees (including directors) of any members of the Group (the "Selected Employees") pursuant to the terms of the scheme rules and trust deed of the Share Award Scheme. The share award scheme became effective on the adoption date and, unless otherwise terminated or amended, will remain in force for 10 years from that date, i.e., 26 October 2021.

The aggregate number of the Awarded Shares permitted to be awarded under the Share Award Scheme throughout the duration of the Share Award Scheme is limited to 10% of the issued share capital of the Company as at the adoption date (i.e. 164,000,000 shares). The maximum number of the Awarded Shares which may be awarded to a Selected Employee in any 12-month period up to and including the date of award shall not in aggregate exceed 1% of the issued share capital of the Company as at the adoption date (i.e. 16,400,000 shares).

When a Selected Employee has satisfied all vesting conditions, which might include service and/or performance conditions, specified by the board of directors of the Company at the time of making the award and become entitled to the shares of the Company forming the subject of the award, the trustee shall transfer the relevant Awarded Shares to that employee at no cost.

The voting rights and powers of any shares held under the Share Award Scheme shall be exercised by the independent trustee who shall abstain from voting.

### 32. 股份獎勵儲備

於2011年10月27日,本公司採納 股份獎勵計劃(「股份獎勵計劃」), 據此,本公司股份(「獎勵股份」)可 根據股份獎勵計劃的計劃規則及信 託契據條款授予本集團任何成員公 司的獲選僱員(包括董事)(「獲選僱 員」)。股份獎勵計劃於採納日期將 自該日期起十年(即至2021年10月 26日)有效。

於股份獎勵計劃期間於股份獎勵計 劃項下獲准授出的獎勵股份總數不 得超過本公司於採納日期已發行股 本的10%(即164,000,000股股份)。 向獲選僱員授出的獎勵股份最高數 目在截至授出股份之日(包含此日) 止任何十二個月期間合共不得超逾 本公司於採納日期已發行股本的1% (即16,400,000股股份)。

倘獲選僱員符合本公司董事會於作 出有關獎勵時列明的全部歸屬條件 (其中可能包括服務年期及/或表 現的條件),便可獲取有關獎勵的 本公司股份,受託人須無償向該名 僱員轉讓有關獎勵股份。

獨立受託人有權行使股份獎勵計劃 項下持有的任何股份的投票權及權 力,惟獨立受託人將放棄投票。

31 December 2021 2021年12月31日

### 32. Share award reserve (continued)

Details of the Awarded Shares granted and unvested as at 31 December 2021 are set out below:

### 32. 股份獎勵儲備(續)

於2021年12月31日授出及未歸屬的 獎勵股份的詳情載列如下:

		Number of				
	Average fair	Awarded	Number of	Number of	Number of	
Date of Awarded	value per	Shares	Awarded	Awarded	Awarded	Vesting
Shares granted	share	granted	Shares vested	Shares lapsed	Shares unvested	dates
		授出獎勵	已歸屬獎勵	已失效獎勵	未歸屬獎勵	
授出獎勵股份的日期	每股平均公平值	股份的數目	股份的數目	股份的數目	股份的數目	歸屬日期
16/4/2019	HK\$1.60	11,687,000	(11,168,000)	(519,000)	_	30/11/2019
	1.60港元	11,621,000	(10,123,000)	(1,498,000)	-	30/11/2020
		11,564,000	(9,484,000)	(2,080,000)	-	27/10/2021
22/10/2021	HK\$1.23	1,000,000	(1,000,000)	-	-	27/10/2021
	1.23港元					

The Group has recognised a share-based compensation expense of HK\$6,314,000 for the Awarded Shares under the Share Award Scheme in profit or loss (2020: HK\$19,223,000). 9,856,000 Awarded Shares have been either transferred to the grantees or sold in accordance with their instructions at no cost (2020: 18,402,000 Awarded Shares) for the year ended 31 December 2021.

578,000 Awarded Shares were lapsed prior to their vesting date as a result of staff resignation for the year ended 31 December 2021 (2020: 1,082,000 and 2,027,000 Awarded Shares were lapsed and cancelled).

本集團已就股份獎勵計劃項下的獎勵股份於損益確認以股份為基礎的薪酬開支6,314,000港元(2020年:19,223,000港元)。截至2021年12月31日止年度,9,856,000股獎勵股份已按零成本轉讓予承授人或根據彼等的指示出售(2020年:18,402,000股獎勵股份)。

截至2021年12月31日止年度,由 於員工辭職,有578,000股獎勵股 份於歸屬日期前失效(2020年: 1,082,000股及2,027,000股獎勵股 份失效及註銷)。

31 December 2021 2021年12月31日

# 33. Shares held under the Share Award Scheme

33. 股份獎勵計劃項下持有 的股份

Movements of shares held under the Share Award Scheme during the year are as follows:

股份獎勵計劃項下持有的股份於年 內的變動如下:

		202	1	202	20
		2021	年	2020	D年
			Number of		Number of
		HK\$'000	shares	HK\$'000	shares
		千港元	股份數目	千港元	股份數目
At 1 January	於1月1日	30,672	18,487,400	73,058	36,889,400
Vested and transferred out	於年內歸屬及轉出				
during the year		(16,879)	(9,856,000)	(42,386)	(18,402,000)
Disposed during the year	於年內出售	(13,793)	(8,631,400)	-	-
At 31 December	於12月31日	-	-	30,672	18,487,400

### 34. Other Reserve

The amounts of the Group's reserves and the movements therein are presented in the consolidated statement of changes in equity.

Other reserve of the Group as at 31 December 2021 and 2020 represents a merger reserve, being the difference between the issued share capital of HK\$31,980,000 of Guotai Junan (Hong Kong) Limited and the amount of share capital and share premium of HK\$1,268,440,000 of the Company transferred and issued to GJHL in exchange for the entire issued share capital of Guotai Junan (Hong Kong) Limited on 14 June 2010.

### 35. Capital commitments and other commitments

### **Capital commitments**

The Group had capital commitments for system upgrade and renovation of premises of approximately HK\$16,034,000 which were contracted but not provided for as at 31 December 2021 (2020: HK\$17,772,000).

#### Other commitments

The Group undertakes underwriting obligations on placing, IPO, takeover and merger activities and financial obligations to loan facilities granted to customers. As at 31 December 2021, the underwriting obligation was approximately HK\$145 million (2020: HK\$5 million).

# 34. 其他儲備

本集團的儲備金額及其變動於綜合 權益變動表內呈報。

於2021年及2020年12月31日,本集 團其他儲備為合併儲備,即於2010 年6月14日,國泰君安(香港)有限 公司的已發行股本31,980,000港元 與本公司向國泰君安控股轉讓及發 行股本及股份溢價的(以換取國泰 君安(香港)有限公司的全部已發行 股本)金額1,268,440,000港元之間 的差額。

### 35. 資本承擔及其他承擔

#### 資本承擔

本集團就升級系統及物業裝修作出 資本承擔約16,034,000港元·該款 項已訂約但並未於2021年12月31日 予以撥備(2020年:17,772,000港 元)。

#### 其他承擔

本集團為配售、首次公開發售、收 購及合併活動提供承銷承諾及為授 予客戶的貸款融資提供融資承諾。 於2021年12月31日,承銷承諾約為 145百萬港元(2020年:5百萬港元)。

31 December 2021 2021年12月31日

# 36. Directors', chairman's and chief executive's emoluments

(a) Directors', chairman's and chief executive's current emoluments

The current emoluments of every director of the Company paid/payable by the Group for the years ended 31 December 2021 and 2020 are set out below:

#### Year ended 31 December 2021

## 36. 董事、主席及最高行政 人員酬金

(a) 董事、主席及最高行政 人員現時酬金 本集團截至2021年及2020年 12月31日止年度已付/應付 本公司各董事現時的酬金載 列如下:

#### 截至2021年12月31日止年度

					Employer's	
					contribution	
		Directors'		Discretionary	to pension	
		fees	allowances	bonuses	scheme	Total
		** > A			主向退休金	14-21
		董事袍金	薪金及津貼	酌情花紅	計劃供款	總計
		HK\$'000	HK\$'000	HK\$'000	HK\$'000	HK\$'000
Name of director	董事姓名	千港元	千港元	千港元	千港元	千港元
Executive directors:	執行董事:					
YIM Fung (note (i))	閻峰(附註(i))	-	3,755	7,324	14	11,093
WONG Tung Ching (note (ii))	王冬青(附註(ii))	-	3,528	2,732	18	6,278
QI Haiying (note (v))	祁海英(附註(v))	-	3,482	5,956	14	9,452
LI Guangjie (note (ii))	李光杰(附註(ii))	-	3,420	2,788	18	6,226
Non-executive directors:	非執行董事:					
LIU Yiyong (note (iii))	劉益勇(附註(iii))	_	_	_	_	_
XIE Lebin (note (iii))	謝樂斌(附註(iii))	_	_	_	_	_
YU Jian (note (iv))	喻健(附註(iv))	_	_	_	_	_
HU Xupeng (note (iv))	胡旭鵬(附註(iv))	_	_	_	_	_
YU Xuping (note (iv))	虞旭平(附註(iv))	-	-	-	-	-
Independent non-executive directors:	獨立非執行董事:					
FU Tingmei	傅廷美	550	-	-	-	550
SONG Ming	宋敏	550	-	-	-	550
TSANG Yiu Keung	曾耀強	550	-	-	-	550
CHAN Ka Keung Ceajer	陳家強	550	-	-	-	550
		2,200	14,185	18,800	64	35,249

31 December 2021 2021年12月31日

36. Directors', chairman's and chief executive's emoluments (continued)

#### (a) Directors', chairman's and chief executive's current emoluments (continued) Year ended 31 December 2020

36. 董事、主席及最高行政 人員酬金(續)

> (a) 董事、主席及最高行政 人員現時酬金(續) 截至2020年12月31日止年度

> > 的安排。

附註(i):

附註(ii):

附註(iii):

附註(iv):

附註(v):

附註(vi):

閻峰博士為本公司執行

王冬青先生及李光杰

先生辭任執行董事,自

2021年12月14日起生效。

謝樂斌博士及劉益勇先

生辭任非執行董事,自

2021年12月14日起生效。

喻健先生、胡旭鵬博士

及虞旭平女士獲委任為

非執行董事,自2021年 12月14日起生效。

祁海英女士為本公司執

完成評估執行董事於

2021年的表現後,已重

行董事兼行政總裁。

列2020年的金額。

董事兼主席。

Name of director	董事姓名	Directors' fees 董事袍金 HK\$'000 千港元	Salaries and allowances 薪金及津貼 HK\$'000 千港元	Discretionary bonuses (note (vi)) 酌情花紅 (附註(vi)) HK\$'000 千港元	Employer's contribution to pension scheme 僱主向退休金 計劃供款 HK\$'000 千港元	Total 總計 HK\$'000 千港元
Executive directors:	執行董事:	17870	17870	17870	1,6,0	1/0/0
YIM Fung (note (i))	- 税1) <i>里 尹 ·</i> 閻峰(附註(i))	_	3,755	12,187	18	15,960
WONG Tung Ching (note (ii))	王冬青(附註(i))	_	3,528	6,181	18	9,727
QI Haiying (note (v))	祁海英(附註(v))	_	3,498	8,463	18	11,979
LI Guangjie (note (ii))	李光杰(附註(ii))	-	3,420	5,999	18	9,437
Non-executive directors:	非執行董事:					
LIU Yiyong (note (iii))	劉益勇(附註(iii))	-	-	-	-	-
XIE Lebin (note (iii))	謝樂斌(附註(iii))	-	-	-	-	-
Independent non-executive directors:	獨立非執行董事:					
FU Tingmei	傅廷美	550	-	-	-	550
SONG Ming	宋敏	550	-	-	_	550
TSANG Yiu Keung	曾耀強	550	-	-	-	550
CHAN Ka Keung Ceajer	陳家強	518	-	-	-	518
		2,168	14,201	32,830	72	49,271

executive waived or agreed to waive any remuneration during the year.

Note (i):	Dr. YIM Fung is the executive director and chairman of the Company.				
Note (ii):	Mr. WONG Tung Ching and Mr. LI Guangjie resigned as executive director with effective from 14 December 2021.				

Mr. XIE Lebin and Mr. LIU Yiyong resigned as non-executive Note (iii): director with effective from 14 December 2021.

- Mr. YU Jian, Dr. HU Xupeng and Ms. YU Xuping was appointed as Note (iv): non-executive director with effective from 14 December 2021.
- Note (v): Ms. QI Haiying is the executive director and chief executive of the Company.
- The amount in 2020 was restated upon completion of evaluation of Note (vi): the performance of the executive directors in 2021.

31 December 2021 2021年12月31日

# 36. Directors', chairman's and chief executive's emoluments (continued)

(b) Directors', chairman's and chief executive's deferred emoluments

During the year, certain directors were granted share options, in respect of their services to the Group, under the share option scheme of the Company, further details of which are set out in note 31 to the financial statements. The fair value of such options, which has been recognised in the statement of profit or loss and other comprehensive income over the vesting period, was determined as at the date of grant and the amount included in the financial statements for the current year is included in the following directors' and chief executive's remuneration disclosures.

Certain directors were granted share awards under the share award scheme of the Company, further details of which are set out in note 32 to the financial statements. The amount of share-based compensation expense illustrated in the below table represents amortisation to profit or loss of the fair value of these share options and awarded shares granted to the directors measured at the respective grant dates.

# 36. 董事、主席及最高行政 人員酬金(續)

(b) 董事、主席及最高行政人員遞延酬金 於年內,若干董事於本公司購股權計劃項下就其為本集團提供的服務而獲授購股權,進一步詳情載於財務報表附註31。有關購股權的公平值(已於歸屬期間的損益及其他全面收益表中確認)乃於授出日期釐定,而計入本年度財務報表的金額已列入下文董事及主要行政人員薪酬披露中。

> 若干董事於本公司股份獎勵 計劃項下獲授股份獎勵,進 一步詳情載於財務報表附註 32。下表所述以股份為基礎 的薪酬開支金額為授予董 朝股權及獎勵股份按有關 授出日期計量的公平值於損 益中的攤銷金額。

31 December 2021 2021年12月31日

36. Directors', chairman's and chief executive's emoluments (continued)

# **36. 董事、主席及最高行政** 人員酬金(續)

(b) Directors', chairman's and chief executive's deferred emoluments (continued) Year ended 31 December 2021 (b) 董事、主席及最高行政 人員遞延酬金(續) 截至2021年12月31日止年度

		Share optio		<sup>搓</sup> 薪酬儲備 Share awar	rd scheme	以現≦ Deferr	ased compensa 金為基礎薪酬儲 red cash bonus	備
		購股權	計劃 Share option	股份獎	關訂劃 Share award	9	遞延現金花紅	Deferred
		Date of grant 授出日期	expense (Note 31) 購股權開支 (附註31)	Date of grant 授出日期	expense (Note 32) 股份獎勵開支 (附註32)	Date of grant 授出日期	Vesting dates 歸屬日期	cash bonus expense 遞延現金 花紅開支
Name of director	董事姓名		HK\$'000 千港元		HK\$'000 千港元		247 mi 100	HK\$'000 千港元
Executive directors:	執行董事:							
YIM Fung (note (i))	閻峰(附註(i))	4/7/2018	19					-
		11/9/2019	117	16/4/2019	-			
WONG Tung Ching (note (ii))	王冬青(附註(ii))	4/7/2018	19					-
		11/9/2019	117	16/4/2019	152			
QI Haiying (note (v))	祁海英(附註(v))	4/7/2018	19					-
		11/9/2019	117	16/4/2019	267			
LI Guangjie (note (ii))	李光杰(附註(ii))	4/7/2018	19					-
		11/9/2019	117	16/4/2019	173			
Non-executive directors:	非執行董事:							
LIU Yiyong (note (iii))	劉益勇(附註(iii))		-		-			-
XIE Lebin (note (iii))	謝樂斌(附註(iii))				-			-
YU Jian (note (iv))	喻健(附註(iv)) 胡旭鵬(附註(iv))				-			-
HU Xupeng (note (iv)) YU Xuping (note (iv))	腐旭鹀(附註(W)) 虞旭平(附註(iv))		_					_
Independent new eventure								
Independent non-executive directors:	獨立非執行董事:							
FU Tingmei	傅廷美		-		-			-
SONG Ming	宋敏		-		-			-
TSANG Yiu Keung	曾耀強		-		-			-
CHAN Ka Keung Ceajer	陳家強		-		-			-
			544		592			-

31 December 2021 2021年12月31日

36. Directors', chairman's and chief executive's emoluments (continued)

#### (b) Directors', chairman's and chief executive's deferred emoluments (continued) Year ended 31 December 2020

**36. 董事、主席及最高行政** 人員酬金(續)

> (b) 董事、主席及最高行政 人員遞延酬金(續) 截至2020年12月31日止年度

		Sł	nare-based compe 以股份為基礎				based compensat 金為基礎薪酬儲住	
		Share option		Share awa	rd scheme		cash bonuses (no	
		購股權調	計劃	股份獎	勵計劃	遞延	現金花紅(附註(vi	))
			Share option		Share award			Deferred
		Date of	expense	Date of	expense	Date of	Vesting	cash bonus
		grant	(Note 31)	grant	(Note 32)	grant	dates	paid
		-	購股權開支	-	股份獎勵開支	-		已付遞延
		授出日期	(附註31)	授出日期	(附註32)	授出日期	歸屬日期	現金花紅
			HK\$'000		HK\$'000			HK\$'000
Name of director	董事姓名		千港元		千港元			千港元
Executive directors:	執行董事:							
YIM Fung (note (i))	閻峰(附註(i))	13/7/2017	53			3/4/2020	30/11/2020	851
	10 1 (11) AL(1)	4/7/2018	67	13/4/2018	_			
		11/9/2019	262	16/4/2019	_			
		11/0/2010	202	10/4/2010				
WONG Tung Ching (note (ii))	王冬青(附註(ii))	13/7/2017	53			3/4/2020	30/11/2020	80
		4/7/2018	67	13/4/2018	223			
		11/9/2019	262	16/4/2019	412			
QI Haiying (note (v))	祁海英(附註(v))	13/7/2017	53			3/4/2020	30/11/2020	1,008
,		4/7/2018	67	13/4/2018	404			
		11/9/2019	262	16/4/2019	725			
LI Guangjie (note (ii))	李光杰(附註(ii))	13/7/2017	53			3/4/2020	30/11/2020	71
	于70/m(111吨(ii))	4/7/2018	67	13/4/2018	180	0/4/2020	00/11/2020	11.
		11/9/2019	262	16/4/2019	469			
		11/9/2019	202	10/4/2019	403			
Non-executive directors:	非執行董事:							
LIU Yiyong (note (iii))	劉益勇(附註(iii))		-		-			
XIE Lebin (note (iii))	謝樂斌(附註(iii))		-		-			
Independent non-executive directors:	獨立非執行董事:							
FU Tingmei	傅廷美		-		-			
SONG Ming	宋敏		-		-			
TSANG Yiu Keung	曾耀強		_		_			
CHAN Ka Keung Ceajer	陳家強		-		-			
			1,528		2.413			3,37

36. Directors', chairman's and chief executive's

31 December 2021 2021年12月31日

en

(b)

1	IOIUMENTS (continued)						
		ors', chairman's and chief executive's ed emoluments (continued)					
	Note (i):	Dr. YIM Fung is the executive director and chairman of the Company.					
	Note (ii):	Mr. WONG Tung Ching and Mr. LI Guangjie resigned as executive director with effective from 14 December 2021.					
	Note (iii):	Mr. XIE Lebin and Mr. LIU Yiyong resigned as non-executive director with effective from 14 December 2021.					
	Note (iv):	Mr. YU Jian, Dr. HU Xupeng and Ms. YU Xuping was appointed as non-executive director with effective from 14 December 2021.					
	Note (v):	Ms. QI Haiying is the executive director and chief executive officer of the Company.					
	Note (vi):	The deferred cash bonus was paid after the completion of evaluation of the 2019 performance of the executive directors in 2020.					

The director remunerations included share-based compensation and share award expenses of approximately HK\$0.5 million (2020: HK\$1.5 million) attributable to share options granted and of HK\$0.6 million (2020: HK\$2.4 million) attributable to share awards granted by Company, part of which was in respect of their services to the Company.

**36. 董事、主席及最高行政** 人員酬金(續)

- (b) 董事、主席及最高行政 人員遞延酬金(續)
  - 附註(i): 閻峰博士為本公司執行 董事兼主席。

附註(ii): 王冬青先生及李光杰 先生辭任執行董事,自 2021年12月14日起生效。

- 附註(iii): 謝樂斌博士及劉益勇先 生辭任非執行董事,自 2021年12月14日起生效。
- 附註(iv): 喻健先生、胡旭鵬博士 及虞旭平女士獲委任為 非執行董事,自2021年 12月14日起生效。
- 附註(v): 祁海英女士為本公司執 行董事兼行政總裁。
- 附註(vi): 於2020年完成2019年執 行董事表現的評估後, 支付遞延現金花紅。

董事薪酬包括本公司授出的 購股權應佔以股份為基礎的 薪酬及股份獎勵開支約0.5百 萬港元(2020年:1.5百萬港 元)及授出的股份獎勵應佔0.6 百萬港元(2020年:2.4百萬 港元),其中部分乃就彼等向 本公司提供的服務而支付。

31 December 2021 2021年12月31日

# 37. Notes to the consolidated statement of 37. 綜合現金流量表附註 cash flows

(a) Cash flows from operating activities

(a) 經營活動產生的現金 流量

		2021 2021年	2020 2020年
		HK\$'000 千港元	HK\$'000 千港元
Cash flows from operating activities	經營活動產生的現金流量		
Profit before tax	除税前溢利	1,287,646	1,814,679
Adjustments for:	經調整:		
Depreciation	折舊	78,639	68,859
Share-based compensation expense	以股份為基礎的薪酬開支	7,776	25,462
Vesting of shares for the share award scheme	股份獎勵計劃歸屬股份	(6,004)	(2,797)
Unrealised loss/(gain) on financial instruments measured at fair value	按公平值計入損益計量的 金融工具未變現	(0,000.)	(2,101)
through profit and loss Unrealised (gain)/loss on debt	(虧損)/收益 已發行債務證券未變現	2,893,978	(913,791)
securities in issue Unrealised gain on derivative financial	(收益)/虧損 衍生金融工具未變現收益	(1,844,523)	1,739,592
instruments		(110,595)	(682,498)
Finance cost	融資成本	774,863	830,256
Interest income	利息收入	(1,372,054)	(1,822,643)
Dividend income	股息收入	(75,730)	(11,530)
Effect of loss allowance on loans and	給予客戶貸款及墊款虧損		
advances to customers, net	撥備影響淨額	198,296	352,484
Effect of loss allowance on accounts	應收款項虧損撥備影響		
receivable, net	淨額	17,462	(522)
Effect of loss allowance on client trust	客戶信託銀行結餘虧損		
bank balance, net	撥備影響淨額	(2,744)	11,098
Effect of loss allowance on other	其他應收款項虧損撥備影		
receivables, net	響淨額	326	(11)
Effect of loss allowance on receivable from reverse repurchase	反向回購協議應收款項 虧損撥備影響淨額		
agreements, net		(3,144)	(424)
Effect of loss allowance on cash and cash equivalents, net	現金及現金等價物虧損撥 備影響淨額	_	(742)
Effect of loss allowance on bank	銀行存款虧損撥		
deposits, net	備影響淨額	191	(18)
Effect of loss allowance on Financial assets at fair value through other	按公平值計入其他全面收 益的金融資產虧損撥備		
comprehensive income	影響	10,210	1,700
·····		1,854,593	1,409,154
		1,001,000	1,100,104

31 December 2021 2021年12月31日

### 37. Notes to the consolidated statement of 37. 综合現金流量表附註(續) cash flows (continued)

- (a) Cash flows from operating activities (continued)

(a) 經營活動產生的現金 流量(續)

		2021 2021年 HK\$'000 千港元	2020 2020年 HK\$'000 千港元
Increase in other assets	其他資產增加	(16,346)	(3,087)
Decrease/(Increase) in financial assets at	按公平值計入損益的金融		
fair value through profit or loss	資產減少/(增加)	13,551,271	(10,258,748)
Decrease in derivative financial	衍生金融工具減少		
instruments		423,251	289,374
Increase in loans and advances to	給予客戶的貸款及墊款增加		
customers	座니는 황고주 날짜 누미	(256,765)	(4,258,219)
Increase in accounts receivable	應收款項增加	(938,345)	(1,487,254)
Increase in receivable from reverse	反向回購協議應收款項 增加增加	(1 417 705)	(774 460)
repurchase agreements	<sup>」」」</sup> 回購協議的債項減少	(1,417,785)	(774,463)
Decrease in obligations under repurchase agreements	凹,两,100 i i i i i i i i i i i i i i i i i i	(8,140,440)	(803,063)
Decrease in prepayments, deposits and	預付款項、按金及其他應	(0,140,440)	(000,000)
other receivables	收款項減少	24,710	126,066
Increase/(decrease) in financial liabilities	按公平值計入損益的金融	24,710	120,000
at fair value through profit or loss	負債增加/(減少)	2,342,064	(909,126)
Decrease/(increase) in client trust bank	客戶信託銀行結餘減少/	2,012,001	(000) (20)
balances	(增加)	904,929	(7,536,142)
Decrease/(increase) in time deposits	定期存款減少/(增加)	127,565	(52,992)
Decrease in bank deposits	銀行存款減少		66,440
(Decrease)/increase in accounts payable	應付款項(減少)/增加	(2,196,066)	8,195,860
(Decrease)/increase in other payables	其他應付款項及應計負債		
and accrued liabilities	(減少)/增加	(203,309)	310,499
Decrease/(Increase) in financial assets at	按公平值計入其他全面		
fair value through other comprehensive	收益的金融資產		
income	減少/(增加)	92,143	(114,529)
Cash generated from/(used in)	經營業務所得/(動用)		
operations	現金	6,151,470	(15,800,230)
Hong Kong profits tax paid	已付香港利得税	(51,378)	(346,122)
Interest received	已收利息	571,580	1,855,014
Interest paid	已付利息	(868,746)	(792,727)
Dividend received	已收股息	76,126	11,530
Net cash flows from/(used in)	經營活動所得/(動用)		
operating activities	現金流量淨額	5,879,052	(15,072,535)

31 December 2021 2021年12月31日

### 37. Notes to the consolidated statement of 37. 綜合現金流量表附註(續) cash flows (continued)

(b) Changes in liabilities arising from financing activities

(b) 融資活動產生的負債變 動

Dobt

				Debt
		Bank	Lease	securities
		borrowings	liabilities	in issue
		銀行借款	租賃負債	已發行債務證券
		HK\$'000	HK\$'000	HK\$'000
		千港元	千港元	千港元
At January 2020	於2020年1月	11,201,110	48,771	33,499,582
Changes from financing	融資現金流量變動			
cash flows		(1,424,242)	(26,756)	12,627,953
Foreign exchange	外匯變動淨額			
movement, net		(61,032)	(27)	52,743
Interest expense	利息開支	287,113	1,353	280,078
Additions	添置	-	220	-
Interest paid classified	分類為經營現金流量			
as operating cash flows	的已付利息	(291,555)	-	(229,925)
Decrease/(increase) in interest	應付利息減少/			
payable	(增加)	4,442	-	(50,151)
Unrealised loss on debt	已發行債務證券			
securities in issue	未變現虧損	_	-	1,739,592
		9,715,836	23,561	47,919,872
At 31 December 2020 and	於2020年12月31日		,	
at 1 January 2021	及2021年1月1日	9,715,836	23,561	47,919,872
Changes from financing	融資現金流量變動	-,	,	,
cash flows		(4,414,153)	(31,656)	(811,322)
Foreign exchange movement,	外匯變動淨額	(.,,,	(0,000)	(0,0)
net		5,656	2,259	227,756
Interest expense	利息開支	109,649	1,292	355,507
Additions	添置	-	72,408	_
Interest paid classified as	分類為經營現金		,	
operating cash flows	流量的已付利息	(113,754)	_	(475,647)
Decrease in interest payable	應付利息減少	4,105	_	120,140
Unrealised gain on debt	已發行債務證券	.,		120,110
securities in issue	未變現收益	_	-	(1,844,523)
		5,307,339	67,864	45,491,783
		0,000,000	0.,001	,

31 December 2021 2021年12月31日

### 37. Notes to the consolidated statement of 37. 綜合現金流量表附許(續) cash flows (continued)

#### (c) Major non-cash transactions

During the year, the Group had non-cash additions to right of-use assets and lease liabilities of HK\$74,599,000 (2020: HK\$220,000) and HK\$72,408,000 (2020: HK\$220,000), respectively, in respect of lease arrangements for property, plant and equipment.

### 38. Unconsolidated structured entity

A structured entity is an entity in which voting rights are not the dominant factor in deciding control. Structured entity is generally created to achieve a narrow and well defined objective with restrictions around their ongoing activities.

Depending on the Group's power over the activities of the entity and its exposure to and the ability to influence its own returns, it may consolidate the entity. In other cases, it may sponsor or have an interest in such an entity but does not consolidate it. The Group sponsors an entity when:

- (i) It is the majority user of the entity;
- Its name appears in the name of the entity or on the products (ii) issued by the entity;
- It provides implicit or explicit guarantees of the entity's (iii) performance; and
- (iv) It led the formation of the entity.

The unconsolidated structured entities invest in a range of asset classes. The Group receives income from these unconsolidated structured entities through the receipt of arrangement fees and interest income from interest bearing notes issued by these entities. As of 31 December 2021, the Group held notes of HK\$ 2,519 million (2020: HK\$4,536 million), under financial assets held for trading and investments (note 20), issued by these entities.

(c) 主要非現金交易 於年內,本集團就物業、廠房 及設備租賃安排分別以非現 金添置使用權資產及租賃負 債74,599,000港元(2020年: 220,000港元)及72,408,000港 元(2020年:220.000港元)。

### 38. 未綜合結構性實體

結構性實體為投票權並非決定控制 權的主導因素的實體。結構性實體 通常為實現有限而明確的目標而 設,其持續經營活動受到限制。

視乎本集團對實體活動的權力及其 受實體回報的影響程度及其影響實 體回報的能力而定,其可能將實體 综合入賬。在其他情況下,其可能 資助實體或於實體中擁有權益,但 不將實體綜合入賬。下列情況屬本 集團贊助一間實體:

- 其為該實體的主要用戶; (i)
- 其名稱出現在該實體的名稱 (ii) 或該實體發行的產品上;
- (iii) 其為該實體的業績提供隱含 或明確的擔保;及
- (iv) 其牽頭成立該實體。

未綜合結構性實體投資於多種資產 類別。本集團透過自該等實體發行 的計息票據收取安排費用及利息收 入而自該等未綜合結構性實體收取 收入。截至2021年12月31日,本集 團在持作買賣及投資金融資產(附 註20)項下持有該等實體發行的票 據2,519百萬港元(2020年:4,536 百萬港元)。

31 December 2021 2021年12月31日

# 38. Unconsolidated structured entity (continued)

Income from the sponsored structured entities and assets transferred to the structured entities are as follow:

### 38. 未綜合結構性實體(續)

來自受贊助的結構性實體的收入及 轉讓予結構性實體的資產如下:

	2021				2020	
	2021年			2020年		
	Interest	Commission	Assets	Interest	Commission	Assets
	Income	and fees	transferred	Income	and fees	transferred
	利息收入	佣金及費用	已轉讓資產	利息收入	佣金及費用	已轉讓資產
	HK\$'000	HK\$'000	HK\$'000	HK\$'000	HK\$'000	HK\$'000
	千港元	千港元	千港元	千港元	千港元	千港元
Assets securitisations 資產證券化	290,768	42,439	-	375,575	74,781	540,607

# 39. Five highest paid individuals

Excluding amounts paid or payable by way of commission of sales generated by the individuals, the five highest paid employees during the year included two (2020: two) directors, details of whose remuneration are set out in note 36 above. Details of the remuneration of the remaining three (2020: three) non-director and highest paid employees for the year are as follows:

# 39. 五位最高薪酬人士

除以個別人士產生的銷售佣金的方 式支付或應付的款項外,年內五位 最高薪酬僱員包括兩名(2020年: 兩名)董事,其薪酬詳情載於上文 附註36。年內其餘三名(2020年: 三名)非董事及最高薪酬僱員的薪 酬詳情如下:

		2021 2021年 HK\$'000 千港元	2020 2020年 HK\$'000 千港元
Salaries and allowances	薪金及津貼	7,893	9,360
Discretionary bonuses	酌情花紅	12,249	27,000
Employer's contribution to pension scheme	僱主向退休金計劃供款	44	54
Sub-total	小計	20,186	36,414
Share-based compensation reserve	以股份為基礎薪酬儲備		
- Share option expense	一購股權開支	181	494
- Share award expense	-股份獎勵開支	927	4,058
Total	總計	21,294	40,966

31 December 2021 2021年12月31日

# 39. Five highest paid individuals (continued)

The number of non-director and highest paid employees of the Group whose emoluments fell within the following bands is as follows:

# 39. 五位最高薪酬人士(續)

非董事,而為本集團最高薪酬僱員 的人數及其酬金範圍如下:

		2021 2021年 Number of employees 僱員人數	2020 2020年 Number of employees 僱員人數
Emolument bands	酬金範圍		
- HK\$6,000,001 to HK\$6,500,000	-6,000,001港元至6,500,000港元	1	-
– HK\$6,500,001 to HK\$7,000,000	-6,500,001港元至7,000,000港元	1	-
- HK\$7,000,001 to HK\$7,500,000	-7,000,001港元至7,500,000港元	1	-
- HK\$11,000,001 to HK\$11,500,000	-11,000,001港元至11,500,000港元	-	1
- HK\$11,500,001 to HK\$12,000,000	-11,500,001港元至12,000,000港元	-	1
- HK\$13,000,001 to HK\$13,500,000	-13,000,001港元至13,500,000港元	-	1
		3	3

31 December 2021 2021年12月31日

# 40. Related party transactions

(a) In addition to the transactions and balances set out elsewhere in the financial statements, the Group had the following material transactions with related parties during the year.

# 40. 關聯方交易

(a) 除於財務報表另行載列的交易及結餘外,本集團於年內與關聯方進行以下重大交易。

		Nistas	2021 2021年	2020 2020年
		Notes 附註	HK\$'000 千港元	HK\$'000 千港元
Commission expenses to the ultimate holding company	支付予最終控股公司的 佣金開支	(i)	(1,570)	(1,059)
Professional and consultancy	支付予同系附屬公司的	(1)	(1,070)	(1,000)
fees paid to fellow subsidiaries	專業及諮詢費	(ii)	(64,599)	(38,027)
Management fee income and	本公司全資附屬公司			
performance fee income of a private fund managed by a	管理及同系附屬 公司投資的私募基金			
wholly-owned subsidiary of	的管理費收入及			
the Company and invested	表現費收入			
by a fellow subsidiary		(iii)	-	1,026
Commission income received	自上述私募基金收取的			
from the above private fund	佣金收入	(i∨)	-	300
Commission income of a public	同系附屬公司管理的 公募基金的佣金收入			
fund managed by a fellow subsidiary	公劵埜並的佣並收八	(v)	25	15
Commission income from an	自中介控股公司收取的	(*)	20	10
immediate holding company	佣金收入	(vi)	5	-
Commission income from the	自最終控股公司收取的			
ultimate holding company	佣金收入	(∨ii)	143	76
Underwriting fee and sponsor	自最終控股公司收取的			
fee income from the ultimate	包銷費及贊助費收入		700	
holding company		(∨iii)	793	-

31 December 2021 2021年12月31日

### 40. Related party transactions (continued)

(a) (continued)

40. 關聯方交易(續)

		Notes 附註	2021 2021年 HK\$'000 千港元	2020 2020年 HK\$'000 千港元
Commission income from fellow subsidiaries Commission income and handling	自同系附屬公司收取的 佣金收入 自另一同系附屬公司收取的	(ix)	1,661	2,669
income from another fellow subsidiary	佣金收入及手續費收入	(x)	570	757
Consultancy service fee and corporate finance service fee paid to the ultimate holding	支付予最終控股公司及 同系附屬公司的咨詢服務 費及企業融資服務費			
company and fellow subsidiary		(xi)	(44,678)	(29,497)
Advisory income of a public fund managed by a fellow subsidiary	同系附屬公司管理 公募基金顧問收入	(xii)	_	70
Commission income of private funds managed by a fellow	同系附屬公司管理 私募基金佣金收入	(*)		
subsidiary		(×iii)	721	1,386
Management fee income from a public fund managed by a	自本公司全資附屬公司 管理及中介控股公司			
wholly-owned subsidiary of the	投資的公募基金收取 的管理費收入			
Company and invested by an immediate holding company	的目埕負收八	(xiv)	2,540	_

- (i) The commission expenses to the ultimate holding company were calculated based on the percentage of the transaction value stated in the Cooperation Agreement signed with a wholly-owned subsidiary of the Company.
- The professional and consultancy fees paid to the fellow subsidiaries for the provision of capital market information were charged at HK\$64,599,000 for the year ended 31 December 2021 (2020: HK\$38,027,000).
- (iii) The management fee income and performance fee income received from a private fund managed by a wholly-owned subsidiary of the Company and invested by a fellow subsidiary were charged at 1.5% per annum of the net asset value at the last working day of each month and 20% of the positive increment in the net asset value for the year ended 31 December 2021 (2020: 20%).

- (i) 支付予最終控股公司的佣金 開支乃按與本公司的一家全 資附屬公司簽立的合作協議 列明的交易值百分比計算。
- (ii) 截至2021年12月31日止年度 就同系附屬公司提供資本市 場資料的專業及諮詢費支付 64,599,000港元(2020年: 38,027,000港元)。
- (iii) 自本公司全資附屬公司管理 及同系附屬公司投資的私募 基金收取的管理費收入及表 現費收入按截至2021年12月 31日止年度各月最後一個工 作日的資產淨值每年1.5%以 及資產淨值正增加額的20% (2020年:20%)收費。

31 December 2021 2021年12月31日

40. Re	late	d party transactions (continued)	4(
(a)	(con	tinued)	
	Notes	s: (continued)	
	(i∨)	The commission fees received from the private fund mentioned in note (iv) above included commission income which was based on 0.15% (2020: 0.15%) of the transaction value.	
	(v)	The commission income received from the public fund managed by the fellow subsidiary was based on the pricing stated in the signed brokerage agreement with the wholly-owned subsidiary of the Company.	
	(vi)	The commission income received from the immediate holding company was based on the pricing stated in the signed brokerage agreement with wholly-owned subsidiaries of the Company.	
	(vii)	The commission income received from the ultimate holding company was based on the pricing stated in the signed brokerage agreement with a wholly-owned subsidiary of the Company.	
	(viii)	The underwriting and sponsor fee income received from the ultimate holding company was based on the underwriting and sponsor agreement with the ultimate holding company.	
	(ix)	The commission income received from fellow subsidiaries were based on the pricing stated in the signed brokerage agreement with wholly-owned subsidiaries of the Company.	
	(x)	The commission income and handling income received from another fellow subsidiary were based on the pricing stated in the signed brokerage agreement with a wholly-owned subsidiary of the Company.	

### 40. 關聯方交易(續)

- (a) *(續)* 
  - 附註:*(續)*
  - (iv) 自上文附註(iv)所述私募基金 收取的佣金費用包括按交易 值的0.15%(2020年:0.15%) 計算的佣金收入。
  - (v) 自同系附屬公司管理的公募 基金收取的佣金收入按與本 公司一家全資附屬公司簽立 的經紀協議列明的定價收費。
  - (vi) 自直接控股公司收取的佣金 收入乃按與本公司全資附屬 公司簽立的經紀協議列明的 定價收費。
  - (vii) 自最終控股公司收取的佣金 收入乃按與本公司一家全資 附屬公司簽立的經紀協議列 明的定價收費。
  - (viii) 自最終控股公司收取的包銷 及贊助費按與最終控股公司 簽立的包銷及贊助協議收費。
  - (ix) 自同系附屬公司收取的佣金 收入乃按與本公司全資附屬 公司簽立的經紀協議列明的 定價收費。
  - (x) 自另一同系附屬公司收取的 佣金收入及手續費收入乃按 與本公司一家全資附屬公司 簽立的經紀協議列明的定價 收費。

31 December 2021 2021年12月31日

### 40. Related party transactions (continued)

### 40. 關聯方交易(續)

- (a) *(續)* 
  - 附註:*(續)*
  - (xi) 支付予最終控股公司的咨詢 服務費及企業融資服務費按 與本公司全資附屬公司的咨 詢服務及企業融資服務協議 所載定價收取。
  - (xii) 自同系附屬公司管理公募基 金收取的顧問費乃基於與本 公司全資附屬公司所訂立顧 問協議所載定價收取。
  - (xiii) 自私募基金收取的佣金費用 乃基於與本公司全資附屬公 司所訂立經紀協議所載定價 收取。
  - (xiv) 自本集團全資附屬公司管理 及中介控股公司投資的公募 基金收取的管理費收入乃基 於相關管理費協議所載百分 比收費。
  - (xv) 本集團的應付款項包括於 2021年12月31日買賣證券 產生的結欠最終控股公司應 付經紀款項8,013,000港元 (2020年:7,184,000港元)。 根據相關市場慣例,該結餘 為無抵押、免息及須於結算 日支付。
  - (xvi) 本集團的應收款項包括於 2021年12月31日買賣證券產 生的應收最終控股公司經紀 款項94,463,000港元(2020 年:89,937,000港元)。向最 終控股公司提供的信貸條款 與證券買賣行業的慣例一致。 根據相關市場慣例,該結餘 為無抵押、免息及須於結算 日收取。
  - (xvii) 本集團的預付款項、按金及 其他應收款項27,599,000港 元(2020年:38,370,000港 元)包括就附註(ii)所述專業及 諮詢費向同系附屬公司的墊 款還款。

#### (a) (continued)

Notes: (continued)

- (xi) The consultancy service fee and corporate finance service fee paid to the ultimate holding company were based on the pricing stated in consultancy services and corporate finance services agreements with wholly-owned subsidiaries of the Company.
- (xii) The advisory income received from a public fund managed by a fellow subsidiary was based on the pricing stated in the advisory agreement with wholly-owned subsidiaries of the Company.
- (xiii) The commission income received from private funds was based on the pricing stated in the signed brokerage agreement with wholly-owned subsidiaries of the Company.
- (xiv) The management fee income received from public fund managed by a wholly-owned subsidiary of the Group and invested by the immediate holding company were charged at percentage stated under respective management fee agreement.
- (xv) Included in the Group's accounts payable was a broker payable due to the ultimate holding company of HK\$8,013,000 (2020: HK\$7,184,000) arising from dealing in securities as at 31 December 2021. The balance was unsecured, interest-free and payable on the settlement day under the relevant market practices.
- (xvi) Included in the Group's accounts receivable was a broker receivable due from the ultimate holding company of HK\$94,463,000 (2020: HK\$89,937,000) arising from dealing in securities as at 31 December 2021. The credit terms provided to the ultimate holding company were consistent with the practice of the securities dealing industry. The balance was unsecured, interest-free and receivable on the settlement day under the relevant market practices.
- (xvii) Included in the Group's prepayment, deposits and other receivable of HK\$27,599,000 (2020:HK\$38,370,000) was an advance repayment to the fellow subsidiary for professional and consultancy fee mentioned in the note (ii).

31 December 2021 2021年12月31日

### 40. Related party transactions (continued)

#### (a) *(continued)*

Notes: (continued)

- (xviii) Included in the Group's accounts payable were amounts due to the ultimate holding company of HK\$169,000 (2020: HK\$160,000) and the fellow subsidiaries of HK\$201,853,000 (2020: HK\$12,526,000) and another fellow subsidiary of HK\$145,226,000 (2020: HK\$12,159,000) arising from dealing in securities, futures and foreign exchange as at 31 December 2021. The balances were unsecured, interest-free and payable on demand.
- (xix) Included in the Group's accounts payable were the accounts payable to the ultimate holding company mentioned in note (xi) for the consulting service fee and corporate finance service fee of HK\$28,646,000 (2020: HK\$14,644,000) as at 31 December 2021.
- (xx) Included in the Group's accounts payable was accounts payable to private funds of HK\$489,000 (2020: HK\$nil) arising from dealing in securities as at 31 December 2021. The balance was unsecured, interest-free and payable on the settlement day under the relevant market practices.
- (xxi) Included in the Group's accounts receivables were amounts due from a public fund managed by a fellow subsidiary mentioned in note (xii) of nil (2020: HK\$34,000) arising from advisory service provided as at 31 December 2021.

### 40. 關聯方交易(續)

(a) *(續)* 

附註:*(續)* 

(xviii) 於2021年12月31日,本集團 之應付款項包括因買賣證券、 期貨及外匯產生之應付最終 控股公司169,000港元(2020 年:160,000港元)、應付同 系附屬公司201,853,000港元 (2020年:12,526,000港元) 及應付另一間同系附屬公司 145,226,000港元(2020年: 12,159,000港元)。該結餘乃 無抵押、免息及須於要求時 支付。

(xix) 於2021年12月31日,本集團 的應付款項包括於上文附註 (xi)所述給予最終控股公司的 諮詢服務費及企業融資服務 費28,646,000港元(2020年: 14,644,000港元)。

- (xx) 於2021年12月31日,本集 團的應付款項包括因買賣證券產生應付私人基金款項 489,000港元(2020年:零港 元)。結餘為無抵押、免息及 根據相關市場慣例於結付日 支付。
- (xxi) 於2021年12月31日,本集團 的應收款項包括因提供顧問 服務產生的應收上文附註(xii) 同系附屬公司管理公募基金 的款項零(2020年:34,000港 元)。

31 December 2021 2021年12月31日

### 40. Related party transactions (continued)

#### (a) *(continued)*

The Group's ultimate holding company, Guotai Junan, is subject to the control of the PRC Government which also controls a significant portion of assets and entities in the PRC (collectively referred to as "state-owned enterprises"). Therefore, transactions with state-owned enterprises are regarded as related party transactions.

Majority of the bank borrowings and deposits of the Group were entered into with state-owned banks. In addition, the Group enters into transactions with state-owned enterprises that relate to the Group's normal business activities, including but not limited to brokerage services, corporate finance business, asset management business, loan and financing business and investment holding and market making business. These transactions are entered into in the ordinary course of business at an arm's length and under the normal commercial terms and conditions as to those that would have been entered into with non-state-owned enterprises, which were not considered as individually significant in accordance with HKAS 24.

The related party transactions in respect of items (i) to (ix) and (xi) to(xiii) also constitute continuing connected transactions to be disclosed in the annual report as defined in Chapter 14A of the Listing Rules.

(b) Details of the remuneration of the key management personnel of the Group are disclosed in note 36 to the financial statements.

### 40. 關聯方交易(續)

(a) *(續)* 

本集團的最終控股公司國泰 君安受中國政府控制,而中國 政府亦控制中國國內的大部 分資產及實體(統稱為「國有 企業」)。因此,與國有企業的 交易均被視為關聯方交易。

本集團大部分銀行借款及存 款均與國有銀行訂立。此外, 本集團國有企業進行與本集團 包括但不限於經紀服務、企業 務、資產管理業務、。 資產管理業務、。 資產管理業務、。 資產管理業務、。 資產管理業務、 。 該等交易乃於日常 、 。 該等交易乃於日常 、 。 業 條款及條件進行,並有 之 業 會計準則第24號沒有被 視為個別重大交易。

上文第(i)至(ix)及(xi)至(xiii)項的 關聯方交易亦構成須於年報 披露之持續關連交易(定義見 上市規則第十四A章)。

(b) 本集團主要管理人員薪酬詳 情於財務報表附註36披露。

31 December 2021 2021年12月31日

### 41. Financial risk management

The Group's activities mainly expose to such financial risks as credit risk, market risk and liquidity risk. The Group's overall risk management framework focuses on the analysis, evaluation, acceptance and monitoring of these risks which are an inevitable consequence of being in business. The Group's aim is therefore to achieve an appropriate balance between risk and return and minimise any potential adverse effect on the Group's financial performance.

The Group's risk management policies are approved by the board of directors and are designed to identify and analyse these risks, to set appropriate risk limits and controls and to monitor the risks and adherence to limits by means of reliable and up-to-date information. The board of directors provides written principles for overall risk management. The Group regularly reviews its risk management policies to reflect any change in the market and clients.

The main financial risks arising from the Group's financial instruments are credit risk, market risk and liquidity risk. The policies for managing each of these risks are summarised below:

### **Credit risk**

Credit exposures arise principally from loans and advances to customers, accounts receivable, debt securities, bank balances and client trust bank balances which are included in the Group's asset portfolio.

#### Credit risk limit control and mitigation policies

The board of directors delegates to the management committee, include credit committee and risk management committee the duties to monitor the credit risk of the Group. Members of the credit committee and risk management committee include, inter alia, the chief executive officer, the chief financial officer, the chief risk officer, responsible officers and the head of related control departments. The credit committee is mainly responsible for the development of margin financing business and approval of major credit exposure and the risk management committee to provide independent supervision of all credit risk metrics and limits.

### 41. 金融風險管理

本集團的業務主要面臨信貸風險、 市場風險及流動資金風險等金融 風險。本集團整體風險管理框架集 中於分析、評估、接受及監控該等 於業務過程中不可避免的風險。因 此,本集團的目標為適當地平衡風 險與回報,並將對本集團財務表現 潛在的任何不良影響減至最低。

本集團的風險管理政策由董事會批 准,旨在識別及分析上述風險,設 定適當的風險限額並控制及監控風 險及使用可靠及先進的資訊以嚴守 限額。董事會就整體風險管理制定 書面原則。本集團定期檢討其風險 管理政策,以反映市場及客戶的任 何變動。

本集團金融工具所產生的主要金融 風險為信貸風險、市場風險及流動 資金風險。管理各項風險的政策概 括如下:

#### 信貸風險

信貸風險主要源自本集團資產組合 中的給予客戶的貸款及墊款、應收 款項、債務證券、銀行結餘及客戶 信託銀行結餘。

31 December 2021 2021年12月31日

### 41. Financial risk management (continued)

#### Credit risk (continued)

Credit risk limit control and mitigation policies (continued)

The risk management department and business department are responsible for approval, monitoring and review of the Group's credit risk of financing clients. It is also responsible for making settlement calls when the trades of financing clients exceed their respective limits. Failure to meet margin calls may result in liquidation of the client's position. The credit limit and margin limit for each client and the lending ratio of securities acceptable as collateral prepared by business department and approved by risk management department, the significant transaction will be approved by the credit committee or other management committee.

Loans and advances to customers including IPO loans for subscription of new shares are normally settled within 1 week from the drawdown date. Forced liquidation action would be taken if the customers fail to settle their shortfall within a specific period of tolerance after the IPO allotment result is announced.

For debt securities, external rating such as Standard & Poor's and Moody's ratings or their equivalents are used by the risk management department for managing credit risk exposures as supplemented by the Group's own credit assessment.

The Group's bank balances are deposited in respectable and large commercial banks. For the client trust bank balances which are held in segregated accounts, they are deposited in authorised financial institutions in Hong Kong. The credit risk of bank balances and client trust bank balances is considered insignificant.

Accounts receivable from clients represent receivables from clients arising from dealing in securities, which normally had a delivery-against payment settlement term of 1 to 3 days. The Group allows credit up to the settlement dates of the respective securities transactions (normally from T+1 to T+3 days). All applications for credit limits must be reviewed by the credit manager and approved by risk management department or the credit committee. The risk management department and business department determines whether a forced liquidation action is to be taken against clients with overdue balances on a case-by-case basis. The credit committee regularly reviews the overdue balances.

## 41. 金融風險管理(續)

信貸風險(續)

*信用風險限額控制及緩釋政策 (續)* 

風險管理部及營業部負責批准、監 控及審閲本集團的融資客戶信貸 險。其亦須於融資客戶的交易超超 其各別限額時發出補倉通知。未能 補倉的客戶可能被斬倉。各客部 信貸限額及孖展限額以及營業部能 定及風險管理部批准可接納將由信 貸委員會或其他管理委員會批准。

給予客戶的貸款及墊款包括有關認 購新股的首次公開發售貸款,一般 於自提取日期起一周內結算。倘客 戶於首次公開發售配發結果公佈後 的指定寬限期內未能結算其差額, 則將會被斬倉。

就債務證券而言,風險管理部門採 用外部信貸評級(如標準普爾及穆 迪評級或其同行評級)進行信貸風 險管理,本集團進行補充性自行信 貸評估。

本集團銀行結餘乃存於聲譽良好的 大型商業銀行。就以獨立賬戶持有 的客戶信託銀行結餘而言,該等結 餘乃存於香港認可金融機構。銀行 結餘及客戶信託銀行結餘的信貸風 險乃視為不重大。

應收客戶款項指證券交易產生的應 收客戶款項,付款交收的結算期一 般為一至三天。本集團授予的信 期最多至各項證券交易的結算日(一 般為T+1至T+3日內)。所有信貸 個的申請均須經信貸委員會批准。 風險管理部及營業部產定是否就逾 結餘逐筆對個別客戶採取強制清盤 措施。信貸委員會定期檢討逾期結 餘。

31 December 2021 2021年12月31日

### 41. Financial risk management (continued)

#### Credit risk (continued)

Credit risk limit control and mitigation policies (continued)

The Group only accepts margin deposits in the form of cash for futures, options and leveraged foreign exchange dealing and broking. No unauthorised transaction is allowed to be executed if the current position of the customer exceeds its trading limit. The margin deposit placed and the aggregate of the required margin deposits of each futures, options and leveraged foreign exchange contract are timely monitored by both the dealers and the risk management department. Margin calls will be executed by the on-site duty staff for futures, options and leveraged foreign exchange brokerage business if there is a deficit with the margin deposit. Forced liquidation of the customer's position will be executed if the customer fails to meet the margin calls.

Management considers that the credit risk of the Group resulting from securities, futures, options and leveraged foreign exchange brokerage business as well as margin and other loan financing is properly managed within the defined internal control framework.

The Group established monitoring measures for loan business, including pre-lending limit approval, real-time post-lending monitoring, executing margin calls and forced liquidations, setting single client and single securities collateral loan limit, and conducting regular stress tests, etc. Should the borrowers fail to fulfil their obligations, the business line and control units will firmly carry out the loss recovery actions under the procedures of the Group.

Accounts receivable from brokers and dealers are placed with large financial institutions which are governed by regulators. The credit risk of accounts receivable from brokers and dealers is considered insignificant.

Ageing of accounts receivable from corporate clients and investment funds arising from corporate finance, asset management and investment holding and market making businesses is closely monitored. There were no significant defaults in the past.

The credit risk of accounts receivable from the Stock Exchange and other clearing houses is considered to be minimal.

# 41. 金融風險管理(續)

信貸風險(續)

信用風險限額控制及緩釋政策 (續)

管理層認為本集團因證券、期貨、 期權及槓桿外匯經紀業務以及孖展 及其他貸款融資所面臨的信貸風險 均在界定內部控制框架內妥當管理。

本集團設立貸款業務的監控措施, 包括貸前限額審批、貸後實時監 控、執行保證金追繳及強制平倉、 設定單一客戶及單一證券抵押品貸 款限額、定期進行壓力測試等。一 旦借款人不履行義務,業務綫及控 制單位將根據本集團的程序堅決執 行損失追償行動。

應收經紀及交易商的款項存放於監 管機構管治下的大型金融機構。應 收經紀及交易商的款項的信貸風險 乃視為不重大。

企業融資、資產管理及投資控股以 及做市業務所產生的應收企業客戶 及投資基金款項的賬齡在密切監控 內。過往概無重大違約。

應收聯交所及其他結算所的應收款 項的信貸風險甚微。

31 December 2021 2021年12月31日

### 41. Financial risk management (continued)

#### Credit risk (continued)

Loss allowance and provisioning policies

The Group's policy requires the review of individual outstanding amounts at least monthly or more regularly depending on individual circumstances or market condition.

The Group has adopted HKFRS 9, where the loss allowance requirements under HKFRS 9 are based on an expected credit loss model. The Group applies simplified approach to measure expected credit losses ("ECL") on accounts receivable from corporate clients, investment funds and others; and general approach to measure ECL on loans and advances to customers, time deposits and other financial assets accounted for at amortised cost and fair value through other comprehensive income as well as loan commitments. Under the simplified approach, the Group measures the loss allowance at an amount equal to lifetime ECL. Under the general approach, financial assets migrate through the following three stages based on the change in credit risk since initial recognition: Stage 1: 12-months ECL, Stage 2: Lifetime ECL — not credit-impaired and Stage 3: Lifetime ECL — credit-impaired.

#### Assessment of significant increase in credit risk

When determining whether the risk of default has increased significantly since initial recognition, the Group considers both quantitative and qualitative information and analysis based on the Group's historical experience and expert credit risk assessment, including forward-looking information. The loan and advances use the number of days past due ("DPD") and loan-to-collateral value ("LTV") to determine significant increase in credit risk. For non-standard financing, internally derived credit ratings have been identified as representing the best available determinant of credit risk. Credit risk is deemed to have increased significantly if the credit rating has significantly deteriorated at the reporting date relative to the credit rating at the date of initial recognition.

# 41. 金融風險管理(續)

**信貸風險**(續) 虧損撥備及撥備政策 本集團的政策要求至少每月或在特 定情況或因應市況下更為頻繁地對 個別未結清款項進行審閱。

本集團已採納香港財務報告準則第 9號,香港財務報告準則第9號下的 虧損撥備要求以預期信用損失模型 為依據。本集團應用簡易方法計量 企業客戶、投資基金及其他的應收 款項的預期信用損失(「預期信用 損失」),並應用一般方法計量給予 客戶的貸款及墊款、定期存款及其 他按攤銷成本及按公平值計入其他 全面收益入賬的金融資產以及貸款 承擔的預期信用損失。根據簡易方 法,本集團基於全期預期信用損失 計量虧損撥備。按照一般方法,金 融工具乃基於初步確認後的信貸風 險變動,透過下列三個階段予以轉 撥:第一階段:12個月的預期信用 損失、第二階段:全期預期信用損 失-並無信貸減值及第三階段:全 期預期信用損失--信貸減值。

#### 評估信貸風險大幅增加

31 December 2021 2021年12月31日

### 41. Financial risk management (continued)

#### Credit risk (continued)

Calculation of expected credit losses

The ECL are assessed by the Group on semi-annual basis. Based on DPD, LTV and internally derived credit ratings, loans and advances to customers are classified into 3 stages.

Under stage 1 is calculated on collective basis. The probabilities of price changes of various scenarios are calculated based on the observed historical price movements of the underlying collateral stocks. The ECL of each scenario is then calculated in accordance with the respective loan exposure. When the loans are classified under stage 2 and stage 3, the lifetime ECL is calculated.

As at 31 December 2021, the average loss rate for 12-month ECL and lifetime ECL was 0.01% (2020: 0.02%) and 94.04% (2020: 85.52%) respectively.

If there is material decrease in collateral value and the full recovery of the loan is in doubt, the retail and non-standard loan will be classified into stage 3. For the loans classified as stage 3, the Group may further calculate the ECL based on probability-weighted scenarios to measure the expected credit loss. Each scenario is associated with different exposure at default and probability.

#### Incorporation of forward-looking information

When estimating the ECL on loan and advances to customers, the Group has incorporated forward-looking economic information through the use of industry trend and experienced credit judgement to reflect the qualitative factors, and through the use of multiple probability-weighted scenarios by the stock market analysis.

### 41. 金融風險管理(續)

信貸風險(續) 預期信用損失的計算 本集團每半年評估預期信用損失。 根據逾期天數、貸款與抵押品價值 比及內部制定的信貸評級,給予客 戶的貸款及墊款分為三個階段。

第一階段下的預期信用損失集中進 行計算。各種情境下的價格可能變 動依據相關抵押股票的可觀察歷史 價格變動計算。隨後,根據相關貸 款敞口計算各情境下的預期信用損 失。倘貸款分類為第二階段及第三 階段,則計算全期預期信用損失。

於2021年12月31日,12個月預期 信用損失及全期預期信用損失的 平均虧損比率分別為0.01%(2020 年:0.02%)及94.04%(2020年: 85.52%)。

倘抵押品價值大幅下降且貸款能否 悉數收回存疑,則零售及非標準貸 款分類為第三階段。就分類為第三 階段的貸款而言,本集團可根據概 率加權情境計算預期信用損失,以 計量預期信用損失。不同的情境與 不同的違約敞口及概率相關。

#### 納入前瞻性資料

於估計給予客戶的貸款及墊款的預 期信用損失時,本集團已納入前瞻 性經濟資料,包括透過使用行業趨 勢及基於經驗的信用判斷以反映定 量因素,以及透過使用多種概率加 權情境進行股票市場分析。

31 December 2021 2021年12月31日

### 41. Financial risk management (continued)

#### Credit risk (continued)

Maximum exposure to credit risk before collateral held or other credit enhancements

The Group's maximum exposure to credit risk in the event that the counterparties fail to perform their obligations as at the end of the reporting period, in relation to each class of financial assets, is the carrying amount of those assets as indicated in the statement of financial position.

These amounts represent the worst case scenario of credit risk exposure to the Group at 31 December 2021 and 2020 without taking account of any collateral held or other credit enhancements attached.

Concentration of risks of financial assets with credit risk exposure

(a) Bank balances and client trust bank balances

The counterparties of all client trust bank balances and the majority of cash and bank balances are located in Hong Kong. As the Group's bank balances and client trust bank balances are deposited with a number of financially sound financial institutions, in the opinion of the directors, the concentration risk of the Group's bank balances and client trust bank balances is insignificant.

(b) Loans and advances to customers and accounts receivable from clients

The counterparties of the majority of loans and advances to customers (including margin loans, IPO loans and other loan financing) and accounts receivable from clients are individuals who are mainly located in China. The business department and risk management department daily prepares an analysis of key financing client and futures, options and leveraged foreign exchange client exposure for review to avoid excessive concentration of risk. The Group manages its concentration risk by diversified clients and collateral portfolio and various concentration limit.

# 41. 金融風險管理(續)

信貸風險(續)

除所持抵押品或其他信貸提升 前所面對的最高信貸風險 倘交易對手未能於報告期間結束時 履行其責任,則本集團所面對的與 各類金融資產相關的最高信貸風險 值為財務狀況表內所示該等資產的 賬面值。

該等金額為本集團於2021年及2020 年12月31日所面對的信貸風險的最 差情形,且未計及任何所持抵押品 或所附其他信貸提升情況。

*面臨信貸風險的金融資產的風* 險集中程度

- (a) 銀行結餘及客戶信託銀行 結餘 所有客戶信託銀行結餘及大 部分現金及銀行結餘的交易 對手均位於香港。由於本集團 的銀行結餘及客戶信託銀行 結餘乃存於多家財務穩健的 金融機構,故董事認為本集團 的銀行結餘及客戶信託銀行 結餘的集中風險不大。
- (b) 給予客戶的貸款及墊款以及應收客戶款項 大部分給予客戶的貸款及墊款(包括孖展貸款、首次公開發售貸款及其他貸款融資)以及應收客戶款項的交易對戰。為個人,主要居於中國。營業部及風險管理部門每日編貨及審閱主要融資客戶及期貨、期權及槓桿外匯客戶風險分析,以期避免過與各行各業和。成為一次人類,以期避免過與各行各業種、

31 December 2021 2021年12月31日

### 41. Financial risk management (continued)

#### Credit risk (continued)

Concentration of risks of financial assets with credit risk exposure (continued)

(c) Accounts receivable from brokers, dealers as well as clearing houses and others

The Group also has accounts receivable from clearing houses, brokers and dealers from its securities, futures, options and leveraged foreign exchange brokerage business as well as other receivables from asset management, corporate finance and investment holding and market making businesses. Responsible officers manage the concentration of risk by monitoring their respective exposures on a timely basis.

#### Securities borrowing and lending

In the normal course of brokerage business, the Group enters into securities borrowing and lending arrangements with customers and financial institutions. The Group is not subject to significant price risks under the securities borrowing and lending arrangement. The cash collateral received and cash collateral placed are included in the accounts payable and accounts receivable from brokers and dealers, respectively. The Group is principally liable for repaying the borrowed securities in case of any default by the customers.

As of 31 December 2021, the Group's outstanding securities borrowed/lent to customers and financial institutions and their corresponding cash collateral paid/received are as follows:

### 41. 金融風險管理(續)

信貸風險(續)

面臨信貸風險的金融資產的風 險集中程度(續)

(c) 應收經紀、交易商以及結算所及其他人士的款項本集團亦有應收結算所、經紀及交易商有關證券、期貨、期權及槓桿外匯經紀業務的款項以及來自資產管理、企業融資及投資控股以及做市業務的其他應收款項。負責人員透過定時監察彼等各自面臨的風險管理集中風險。

#### 證券借貸業務

在正常的經紀業務過程中,本集團 與客戶及金融機構訂立證券借貸安 排。在證券借貸安排下,本集團並 無面對重大價格風險。所收取的現 金抵押品以及所存放的現金抵押品 分別計入應付款項以及應收經紀及 交易商款項。倘客戶有任何違約行 為,本集團主要負責償還借入證券。

截至2021年12月31日,本集團向客 戶及金融機構借入/借出的未償還 證券及其相應的已付/已收現金抵 押品如下:

		2021 2021年 HK\$'000 千港元	2020 2020年 HK\$'000 千港元
Equity securities borrowed from financial institutions	自金融機構借入的 股權證券	407,779	688,738
Equity securities pledged by margin customers for stock lending	保證金客戶為借出股票 而抵押的股權證券	6,481	16,476
		414,260	705,214
Cash collateral placed with financial institutions	存放在金融機構的現金抵押品	419,506	720,545
Equity securities lent to customers	向客戶借出的股權證券	31,885	16,476
Cash collateral received from customers	自客戶收取的現金抵押品	37,289	17,299

31 December 2021 2021年12月31日

### 41. Financial risk management (continued)

#### **Market risk**

The Group takes on exposure to market risk, which is the risk that the fair value or future cash flows of a financial instrument will fluctuate because of changes in market prices. Market risks mainly arise from open positions in interest rate, currency and equity products, all of which are exposed to general and specific market movements and changes in the level of volatility of market rates or prices such as interest rates, foreign exchange rates and equity prices.

The financial instruments held by the Group mainly exposed it to interest rate risk and price risk. The market risk mainly includes cash flow interest rate risk and price risk. The Group has established policies and procedures for monitoring and controlling the market risk arising from these financial instruments.

#### Interest rate risk

The Group's exposure to the risk of changes in market interest rates relates primarily to the Group's loans and advances to customers, accounts receivable, financial assets and liabilities at fair value through profit or loss, financial assets at fair value through other comprehensive income, accounts payable to clients, bank borrowings, debt securities in issue, receivable from reverse repurchase agreements, obligations under repurchase agreements, client trust bank balances and cash and bank balances. Debt investments usually bear a fixed rate interest and they are managed through the strategy of trading them within a short period of time.

Interest on cash at banks will fluctuate at floating rates based on daily bank deposit rates. Bank borrowings and margin loans receivable at variable rates exposed the Group to cash flow interest rate risk. Other financial assets and liabilities which are mainly carried at amortised cost are either non-interest-bearing or fixed interest-bearing with short term maturities within one year, of which the interest rate risk is also considered to be minimal. The Group mitigates its interest rate risk by monitoring market interest rate movements and revising the interest rates offered to its customers on an ongoing basis in order to limit potential adverse effects of interest rate movements on net interest income. The Group regularly calculates the impact on profit or loss of a possible interest rate shift on its portfolio of bank borrowings, margin loans receivable, debt securities investment and interest-bearing bank deposits.

# 41. 金融風險管理(續)

#### 市場風險

本集團所面對的市場風險,乃指由 於市場價格變動而引致金融工具的 公平值或未來現金流量變動的風 險。市場風險乃主要因利率、貨幣 及股權產品等的未平倉而產生,並 受到一般及特定的市場變動及市場 利率或價格(如利率、匯率及股價) 波幅變動的風險所影響。

本集團所持有的金融工具主要面對 利率風險及價格風險。市場風險主 要包括現金流量利率風險及價格 風險。本集團已制定有關政策及程 序,以監測及控制該等金融工具所 產生的市場風險。

#### 利率風險

銀行存款利息按根據每日銀行存款 利率計算的浮動利率而波動。本集 團面對以浮息計息的銀行借款及應 收孖展貸款款項所產生的現金流量 利率風險。主要按攤銷成本列賬的 其他金融資產及負債乃不計息或按 固定利率計息,期限為一年以內, 故其利率風險亦被認為微乎其微。 本集團透過監控市場利率變動並持 續修訂給予客戶的利率,從而減輕 利率風險,藉此限制利率變動對利 息收入淨額的潛在不利影響。本集 團定期計算其銀行借款、應收孖展 貸款款項、債務證券投資及計息銀 行存款組合可能產生的利率變動對 損益的影響。

31 December 2021 2021年12月31日

### 41. Financial risk management (continued)

#### Market risk (continued)

Interest rate risk (continued)

The following table illustrates the potential impact, of a parallel upward or downward shift of 100 basis points in interest rate curves with all other variables held constant on the Group's net profit for the next twelve months from the reporting date, based on the Group's positions of interest-earning assets, interest-bearing liabilities and debt securities investments at year end.

Interest rate sensitivity analysis

### 41. 金融風險管理(續)

市場風險(續)

#### 利率風險(續)

根據本集團於年末的生息資產,計 息負債及債務證券投資的情況,下 表顯示利率曲線平移向上或向下 100個基點而其他所有變數維持不 變對本集團報告日期起計未來12個 月的淨利潤的潛在影響。

#### 利率敏感度分析

		Increase/(decrease) in profit before tax	
		· 除税前溢利增加/(減少)	
		2021	2020
		2021年	2020年
		HK\$'000	HK\$'000
Interest rate increase 100 basis points	利率上升100基點	千港元	千港元
Interest-earning assets and interest-bearing	生息資產及計息負債		
liabilities		73,123	3,596
Debt securities investment	債務證券投資	(62,978)	(360,764)
Net Amount	淨額	10,145	(357,168)

The estimated 1% increase in interest rate represents management's assessment of a reasonably possible change in interest rates over the period until the next annual reporting period. The sensitivity analysis is unrepresentative because the year-end exposure does not reflect the exposure during the year.

For the financial products and derivative financial instruments held by the Group are structured as debt securities in issue for sales to customers. They are not subject to significant risk as the risk has been transferred to customers accordingly.

For the value of private bonds and private equities held by the Group are not sensitive to the movement of interest rate or equity index, they are not subject to the sensitivity analysis.

估計利率1%的增加指管理層對下 個年度報告期間前期間的利率合理 變動的評估。該敏感度分析不具代 表性,原因是年末的風險不能反映 全年的風險。

本集團持有的金融產品及衍生金融 工具結構化為已發行債務證券來售 予客戶。由於風險已轉移予客戶, 因此彼等不承擔重大風險。

由於本集團持有的私人債券及私人 股票的價值對利率或股票指數的變 動不敏感,因此不需要進行敏感度 分析。

31 December 2021 2021年12月31日

### 41. Financial risk management (continued)

# Market risk (continued)

### Price risk

The Group is exposed to equity securities price risk from equity derivative instruments and fund investments held by the Group which are classified in the statement of financial position as financial assets and liabilities at fair value through profit or loss. Price risk is the risk of changes in fair value of financial instruments from fluctuations, whether such a change in price is caused by factors specific to the individual instrument or factors affecting all instruments traded in the markets. The Group mitigates its price risk by performing detailed due diligence analysis of investments and dedicated professionals are assigned to oversee and monitor the performance of investments.

The sensitivity analysis below has been determined based on the assumption that the price of all the investment of equity instruments and funds move according to the historical correlation with the Hong Kong Hang Seng Index and other relevant indices. The analysis is based on the assumption that the equity index had changed by 10% with all other variable held constant, it represents management's assessment of the reasonably possible change in equity index.

# 41. 金融風險管理(續)

#### 市場風險(續) 價格風險

本集團因持有權益類衍生工具及基 金投資(於財務狀況表分類為按公 平值計入損益的金融資產及負債) 而承受融工具公平值因波動會開金融工具公平值因波動的工具合正。 個別工具的因素所引致。 上所有透過對投資進行詳細的盡職分 析降低價格風險,並指派專業人士 監督及監控投資表現。

以下敏感度分析乃假設所有權益類 產品及基金投資的價格根據與香港 恆生指數及其他相關指數之過往 關係變動而釐定。分析乃以假設股 票指數變動10%而其他變數維持不 變,這代表管理層對股票指數合理 可能變動的評估。

		2021 2021年	2020 2020年
		HK\$'000	HK\$'000
Changes in relevant index	相關指數變動	千港元	千港元
Increase 10%	上升10%	187,748	181,220
Decrease 10%	下降10%	(187,748)	(181,220)

31 December 2021 2021年12月31日

### 41. Financial risk management (continued)

#### Market risk (continued)

Price risk (continued)

The sensitivity analysis is unrepresentative because the year-end exposure does not reflect the exposure during the year.

For the financial products and derivative financial instruments held by the Group are structured as equity derivative products in issue for sales to customers and for hedging purpose. They are not subject to significant risk as the risk has been either transferred to customers or properly hedged and mitigated accordingly.

For the value of private bonds and private equities held by the Group are not sensitive to the movement of interest rate or equity index, they are not subject to the sensitivity analysis.

Besides, the asset quality of the margin clients' margin collateral will deteriorate when the market comes down drastically, scenario analysis and stress testing are regularly performed on an individual client basis.

#### Foreign currency risk

Foreign currency risk refers to the risk that movements in foreign currency exchange rates will affect the Group's financial results and its cash flows.

The Group's foreign exchange risk principally arises from its leveraged foreign exchange dealing and broking business as well as the Group's transactions which are denominated in currencies other than the Hong Kong dollars.

For the leveraged foreign exchange brokerage business, the Group hedges the majority of the client positions through back-to-back transactions with external counterparties. The Group adopts stringent control over its positions to minimize its exposure to foreign exchange risk.

The Group's principal operations are transacted and recorded in Hong Kong dollars, United States dollars ("US\$") and Renminbi ("RMB"). The Group is not exposed to material foreign exchange risk because HK\$ is pegged with US\$. The Group also conducts appropriate hedging activities when it is exposed to material exchange risk in RMB. Other foreign currency exposure is relatively minimal to its total assets and liabilities. The foreign exchange risk is daily managed and monitored by the treasury and finance department.

### 41. 金融風險管理(續)

**市場風險**(續) 價格風險(續) 該敏感度分析不具代表性,原因是 年末的風險不能反映全年的風險。

本集團所持金融產品及衍生金融工 具列為向客戶銷售的已發行權益類 衍生產品及用於對沖目的。其並無 承受重大風險,因為有關風險已相 應轉移客戶或進行適當對沖或緩和。

由於本集團持有的私人債券及私人 股票的價值對利率或股票指數的變 動不敏感,因此不需要進行敏感度 分析。

此外, 孖展客戶的孖展抵押品的資 產質素會於市場嚴重下滑時惡化。 情景分析及壓力測試乃按個別客戶 基準定期進行。

外匯風險

外匯風險指影響本集團財務業績及 其現金流量的外幣匯率變動的風險。

本集團的外匯風險主要來自其槓桿 式外匯買賣及經紀業務以及本集團 以港元以外貨幣為單位的交易。

就槓桿外匯經紀業務而言,本集團 透過與外部對手方的背對背交易對 沖大多數客戶的倉位。本集團對其 倉位採納嚴格監控,以最小化其外 匯風險。

本集團的主要業務以港元、美元 (「美元」)及人民幣(「人民幣」)交易 及列賬。由於港元與美元掛鈎,故 本集團並無面臨重大外匯風險。本 集團亦於其面臨重大的人民幣外匯 風險時採取適當的對沖活動。其他 外幣風險相對於其總資產及負債所 承接者相對較低。外匯風險由庫務 及財務部每日管理及監督。

31 December 2021 2021年12月31日

### 41. Financial risk management (continued)

#### Liquidity risk

Prudent liquidity risk management includes maintaining sufficient cash, the availability of funding from an adequate amount of committed credit facilities and the ability to close out market positions. Due to the dynamic nature of the underlying business, the treasury department maintains flexibility in funding by maintaining available committed credit facilities from the banks.

Sources of liquidity are daily reviewed by treasury department to ensure the availability of sufficient liquid funds to meet all obligations.

Management monitors rolling forecasts of the Group's liquidity reserve (comprising undrawn borrowing facilities) and cash and cash equivalents on the basis of expected cash flows in strict compliance with statutory requirements. This is achieved by monitoring the liquidity position of the individual companies within the Group on a daily basis to ensure the availability of sufficient liquid funds to meet all obligations and compliance with the statutory requirements such as the Hong Kong Securities and Futures (Financial Resources) Rules.

# 41. 金融風險管理(續)

#### 流動資金風險

審慎的流動資金風險管理包括維持 充足的現金,透過已承諾信貸融資 的足夠額度備有資金,及有能力減 少市場持倉。由於相關業務的多變 性質,庫務部致力透過已承諾的可 用銀行信貸融資維持資金的靈活性。

庫務部每日審計流動資金來源,以 確保可獲得充足流動資金,履行所 有責任。

管理層根據預期現金流量監控本集 團的流動資金儲備(包括未提取借 款融資)及現金及現金等價物的滾 存預測,以嚴格遵守法定要求。為 達到此目的,本集團需要每日監控 旗下公司的流動資金狀況,以確保 能夠取得充足的流動資金履行所有 責任,並符合有關法定要求(如香 港證券及期貨(財政資源)規則)。

31 December 2021 2021年12月31日

### 41. Financial risk management (continued)

#### Liquidity risk (continued)

The following tables summarise the maturity profile of the Group's financial liabilities, based on the contractual and undiscounted cash flows:

#### As at 31 December 2021

## **41. 金融風險管理**(續)

**流動資金風險**(續) 根據合約及未貼現現金流量,下表 概述本集團金融負債的到期情況:

#### 於2021年12月31日

		Up to	1 to	3 to	1 to	
		1 month	3 months	12 months	5 years	Total
		一個月內	一至三個月	三至十二個月	一至五年	總計
		HK\$'000	HK\$'000	HK\$'000	HK\$'000	HK\$'000
		千港元	千港元	千港元	千港元	千港元
Liabilities						
Accounts payable	應付款項	20,587,166	-	-	-	20,587,166
Bank borrowings	銀行借款	3,530,516	-	1,785,416	-	5,315,932
Lease liabilities	租賃負債	1,455	2,911	13,111	23,455	40,932
Debt securities in issue	已發行債務證券	25,132,155	1,616,571	7,405,099	11,337,957	45,491,782
Financial liabilities at fair value	按公平值計入損益的					
through profit or loss	金融負債	8,772,805	-	-	-	8,772,805
Obligations under repurchase	回購協議的債項					
agreements		3,775,095	4,101,885	1,378,743	-	9,255,723
		61,799,192	5,721,367	10,582,369	11,361,412	89,464,340
Off-balance sheet items	資產負債表外項目					
Underwriting obligations	承銷承諾	144,900	-	-	-	144,900
Capital commitments	資本承擔	16,034	-	-	-	16,034
		160,934	-	-	-	160,934
Derivative cash flows	衍生現金流量					
Derivative financial instruments	按總額結算的衍生					
settled on a gross basis	金融工具					
Total inflows	總流入	996,330	675,478	8,459,008	589,905	10,720,721
Total outflows	總流出	(978,025)	(676,131)	(8,416,829)	(631,845)	(10,702,830)
		18,305	(653)	42,179	(41,940)	17,891

31 December 2021 2021年12月31日

## 41. Financial risk management (continued)

## **41. 金融風險管理**(續)

Liquidity risk (continued) As at 31 December 2020 流動資金風險(續) 於2020年12月31日

		Up to 1 month 一個月內 HK\$'000 千港元	1 to 3 months 一至三個月 HK\$'000 千港元	3 to 12 months 三至十二個月 HK\$'000 千港元	1 to 5 years 一至五年 HK\$'000 千港元	Total 總計 HK\$'000 千港元
Liabilities	負債					
Accounts payable	應付款項	22,783,232	-	-	-	22,783,232
Bank borrowings	銀行借款	7,677,534	300,649	1,764,305	-	9,742,488
Lease liabilities	租賃負債	2,233	4,466	12,452	7,404	26,555
Debt securities in issue	已發行債務證券	26,665,472	1,592,447	7,940,383	11,843,094	48,041,396
Financial liabilities at fair value through profit or loss	按公平值計入損益的 金融負債	6,666,260	_	_	_	6,666,260
Obligations under repurchase	回購協議的債項	0,000,200				0,000,200
agreements		12,873,451	4,109,181	413,531	-	17,396,163
		76,668,182	6,006,743	10,130,671	11,850,498	104,656,094
Off-balance sheet items	資產負債表外項目					
Underwriting obligations	承銷承諾	5,178	-	-	-	5,178
Capital commitments	資本承擔	17,772	-	-	-	17,772
		22,950	-	-	-	22,950
Derivative cash flows	衍生現金流量					
Derivative financial instruments	按總額結算的衍生					
settled on a gross basis	金融工具					
Total inflows	總流入	861,532	1,900,121	9,625,996	4,018,074	16,405,723
Total outflows	總流出	(805,173)	(1,827,880)	(9,015,513)	(4,091,667)	(15,740,233)
		56,359	72,241	610,483	(73,593)	665,490

31 December 2021 2021年12月31日

### 41. Financial risk management (continued)

#### **Fair values of financial assets and liabilities** *Financial instruments not measured at fair value*

At the end of the reporting period, the fair values of the Group's financial assets and liabilities not measured at fair value were not materially different from their carrying amount due to their short term nature.

#### *Financial instruments measured at fair value* Group's valuation process

The fair values of financial assets in Level 1 and Level 2 are measured by reference to quoted market prices and brokers' quotes, respectively. The Group engaged independent professional valuers to perform the valuation of financial instruments in Level 3 for financial reporting purposes. These valuation reports are sent to the finance department and the Audit Committee for discussion at least twice per annum, which is in line with the Group's reporting dates.

At each financial year end, the finance department reviews all significant unobservable inputs and valuation adjustments used to measure the fair values of financial instruments in Level 3. Changes in fair values of financial assets in Levels 2 and 3 are analysed at each reporting date.

### 41. 金融風險管理(續)

**金融資產及負債的公平值** 並非按公平值計量的金融工具 於報告期間結束時,本集團並非按 公平值計量的金融資產及負債的公 平值因該等資產及負債的短期性質 而與其賬面值無重大差異。

#### *按公平值計量的金融工具* 本集團的估值流程

第1級及第2級金融資產的公平值乃 分別參考市場報價及經紀報價計 量。本集團已委聘獨立專業估值師 對第3級金融工具進行估值,以作 財務申報目的。該等估值報告將每 年至少兩次(與本集團的報告日期 一致)呈送予財務部及審核委員會, 以供討論。

於各財政年度末,財務部審閲所有 用於計量第3級金融工具公平值的 重大無法觀察參數及估值調整。第 2級及第3級金融資產的公平值變動 於各報告日期進行分析。

31 December 2021 2021年12月31日

41. Financial risk management (continued)	41. 金融風險管理(續)
<b>Fair values of financial assets and liabilities</b> (continued) Financial instruments measured at fair value (continued) Fair value hierarchy The following tables illustrate the fair value measurement hierarchy of the Group's financial instruments:	<b>金 融 資 產 及 負 債 的 公 平 値</b> (續) 按公平值計量的金融工具(續) 公平值等級 下表闡明本集團金融工具的公平值 計量等級:

Assets measured at fair value:

#### As at 31 December 2021

#### 按公平值計量的資產:

#### 於2021年12月31日

#### Fair value measurement using 採用以下各項的公平值計量

		Quoted prices in active markets (Level 1) 活躍 市場報價 (第1級) HK\$'000 千港元	Significant observable inputs (Level 2) 重大可 觀察參數 (第2級) HK\$'000 千港元	Significant unobservable inputs (Level 3) 重大無法 觀察參數 (第3級) HK\$'000 千港元	Total 總計 HK\$ <sup>*</sup> 000 千港元
Non-current Financial assets held for trading and	<b>非流動</b> 持作買賣及投資金融資產				
investments – Unlisted fixed income securities – Unlisted convertible securities – Unlisted equity securities Financial assets at fair value through	<ul> <li>非上市固定收益證券</li> <li>非上市可換股證券</li> <li>非上市股本證券</li> <li>按公平值計入損益的</li> </ul>	Ē	4,106,706 _ _	_ 223,427 1,823,797	4,106,706 223,427 1,823,797
profit or loss – Financial products Derivative financial instruments	金融資產 一金融產品 衍生金融工具	728,229	6,111,341 12,325	4,375,319 -	11,214,889 12,325
Current Financial assets held for trading and investments	<b>流動</b> 持作買賣及投資的 金融資產	728,229	10,230,372	6,422,543	17,381,144
<ul> <li>Listed equity securities</li> <li>Listed fixed income securities</li> <li>Unlisted fixed income securities</li> </ul>	一上市股本證券 一上市固定收益證券 一非上市固定收益證券	1,166,283 - -	- 8,218,544 3,651,761	- - 1,586,506	1,166,283 8,218,544 5,238,267
Financial assets at fair value through profit or loss – Unlisted fund investments – Other financial instruments	按公平值計入損益的金融 資產 一非上市基金投資 一其他金融工具	-	1,979,986 94,880	390,098	2,370,084 94,880
<ul> <li>Financial products</li> <li>Financial assets at fair value through other comprehensive income</li> <li>Unlisted fixed income securities</li> </ul>	<ul> <li>一金融產品</li> <li>按公平值計入其他全面收</li> <li>益的金融資產</li> <li>一非上市債務證券</li> </ul>	1,786,320	16,906,167 11,529	1,691,933	20,384,420 11,529
	衍生金融工具	-	606,905	-	606,905
		2,952,603	31,469,772	3,668,537	38,090,912
		3,680,832	41,700,144	10,091,080	55,472,056

31 December 2021 2021年12月31日

### 41. Financial risk management (continued)

# **Fair values of financial assets and liabilities** *(continued)*

Financial instruments measured at fair value (continued) Fair value hierarchy (continued) Assets measured at fair value: (continued)

#### As at 31 December 2020

### 41. 金融風險管理(續)

金融資產及負債的公平值 (續) 按公平值計量的金融工具(續) 公平值等級(續) 按公平值計量的資產:(續)

#### 於2020年12月31日

Fair value measurement using 採用以下各項的公平值計量

		Quoted			
		prices in	Significant	Significant	
		active	observable	unobservable	
		markets	inputs	inputs	
		(Level 1)	(Level 2)	(Level 3)	Total
		活躍	重大可	重大無法	
		市場報價	觀察參數	觀察參數	
		(第1級)	(第2級)	(第3級)	總計
		HK\$'000	HK\$'000	HK\$'000	HK\$'000
		千港元	千港元	千港元	千港元
Non-current	非流動				
Financial assets held for trading	持作買賣及投資				
and investments	金融資產				
- Unlisted fixed income securities	一非上市固定收益證券	-	5,878,878	_	5,878,878
- Unlisted convertible securities	一非上市可換股證券	-	-	195,758	195,758
- Unlisted equity securities	一非上市股本證券	-	-	730,985	730,985
Financial assets at fair value	按公平值計入損益的				
through profit or loss	金融資產				
<ul> <li>Financial products</li> </ul>	一金融產品	309,887	4,149,699	5,711,354	10,170,940
Derivative financial instruments	衍生金融工具	-	108,172	-	108,172
		309,887	10,136,749	6,638,097	17,084,733
Current	流動				
Financial assets held for trading	持作買賣及投資的				
and investments	金融資產				
<ul> <li>Listed equity securities</li> </ul>	- 上市股本證券	1,439,070	-	-	1,439,070
<ul> <li>Listed fixed income securities</li> </ul>	一上市固定收益證券	-	15,683,053	-	15,683,053
- Unlisted fixed income securities	- 非上市固定收益證券	-	5,261,345	-	5,261,345
Financial assets at fair value	按公平值計入損益的				
through profit or loss	金融資產				
<ul> <li>Unlisted fund investments</li> </ul>	一非上市基金投資	-	1,986,769	-	1,986,769
<ul> <li>Other financial instruments</li> </ul>	一其他金融工具	-	225,618	-	225,618
<ul> <li>Financial products</li> </ul>	一金融產品	1,928,282	25,558,371	1,854,496	29,341,149
Financial assets at fair value	按公平值計入其他				
through profit or loss through	全面收益的金融				
other comprehensive income	資產				
<ul> <li>Unlisted debt securities</li> </ul>	一非上市債務證券	-	105,574	-	105,574
Derivative financial instruments	衍生金融工具	-	1,153,182	-	1,153,182
		3,367,352	49,973,912	1,854,496	55,195,760
		3,677,239	60,110,661	8,492,593	72,280,493

31 December 2021 2021年12月31日

### 41. Financial risk management (continued)

# **Fair values of financial assets and liabilities** *(continued)*

*Financial instruments measured at fair value (continued)* Fair value hierarchy *(continued)* Liabilities measured at fair value:

#### As at 31 December 2021

## 41. 金融風險管理(續)

金融資產及負債的公平值 (續) 按公平值計量的金融工具(續) 公平值等級(續) 按公平值計量的負債:

#### 於2021年12月31日

			Fair value meas 採用以下各項		
		Quoted prices	Significant	Significant	
		in active	observable	unobservable	
		markets	inputs	inputs	
		(Level 1)	(Level 2)	(Level 3)	Total
		活躍	重大可	重大無法	
		市場報價	觀察參數	觀察參數	
		(第1級)	(第2級)	(第3級)	總計
		HK\$'000	HK\$'000	HK\$'000	HK\$'000
		千港元	千港元	千港元	千港元
Non-current	非流動				
Debt securities in issue designated	指定按公平值計入				
at fair value through	損益的已發行				
profit and loss	債務證券	-	(3,823,294)	(4,375,319)	(8,198,613)
Derivative financial instruments	衍生金融工具	-	(106,409)	-	(106,409)
		-	(3,929,703)	(4,375,319)	(8,305,022)
Current	流動				
Debt securities in issue designated	指定按公平值計入				
at fair value through	損益的已發行				
profit and loss	債務證券	-	(13,882,070)	(1,973,204)	(15,855,274)
Financial liabilities held for trading	持作買賣金融資產				
- Listed equity securities	- 上市股本證券	(69,105)	-	-	(69,105)
- Listed debt securities	一上市債務證券	-	(4,760,009)	-	(4,760,009)
- Unlisted debt securities	- 非上市債務證券	-	(13,370)	-	(13,370)
Financial liabilities designated at	指定按公平值計入損益				
fair value through profit or loss	的金融負債				
<ul> <li>Financial products</li> </ul>	一金融產品	-	(3,120,012)	-	(3,120,012)
- Other financial instruments	一其他金融工具	-	(36,601)	-	(36,601)
<ul> <li>Third-party interest in</li> </ul>	一綜合投資基金的				
consolidated investment funds	第三方權益	-	(773,708)	-	(773,708)
Derivative financial instruments	衍生金融工具	-	(426,552)	-	(426,552)
		(69,105)	(23,012,322)	(1,973,204)	(25,054,631)
		(69,105)	(26,942,025)	(6,348,523)	(33,359,653)

31 December 2021 2021年12月31日

### 41. Financial risk management (continued)

# **Fair values of financial assets and liabilities** *(continued)*

Financial instruments measured at fair value (continued) Fair value hierarchy (continued) Liabilities measured at fair value: (continued)

#### As at 31 December 2020

## 41. 金融風險管理(續)

金融資產及負債的公平值 (續) 按公平值計量的金融工具(續) 公平值等級(續) 按公平值計量的負債:(續)

#### 於2020年12月31日

			Fair value meas 採用以下各項的		
		Quoted prices	Significant	Significant	
		in active	observable	unobservable	
		markets	inputs	inputs	
		(Level 1)	(Level 2)	(Level 3)	Total
		活躍	重大可	重大無法	
		市場報價	觀察參數	觀察參數	
		(第1級)	(第2級)	(第3級)	總計
		HK\$'000	HK\$'000	HK\$'000	HK\$'000
		千港元	千港元	千港元	千港元
Non-current	非流動				
Debt securities in issue designated	指定按公平值計入				
at fair value through	損益的已發行				
profit and loss	債務證券	-	(4,311,695)	(5,981,835)	(10,293,530)
Derivative financial instruments	衍生金融工具		(528,184)		(528,184)
		-	(4,839,879)	(5,981,835)	(10,821,714)
Current	流動				
Debt securities in issue designated	指定按公平值計入				
at fair value through	損益的已發行				
profit and loss	債務證券	-	(20,424,131)	(1,854,497)	(22,278,628)
Financial liabilities held for trading	持作買賣金融資產				
- Listed equity securities	一上市股本證券	(263,722)	-	-	(263,722)
<ul> <li>Listed debt securities</li> </ul>	一上市債務證券	-	(2,956,878)	-	(2,956,878)
Financial liabilities designated at	指定按公平值計入損益				
fair value through profit or loss	的金融負債				
- Financial products	一金融產品	-	(2,968,586)	-	(2,968,586)
- Third-party interest in	一綜合投資基金的				
consolidated	第三方權益				
investment funds		-	(477,074)	-	(477,074)
Derivative financial instruments	衍生金融工具	_	(334,245)	_	(334,245)
		(263,722)	(27,160,914)	(1,854,497)	(29,279,133)
		(263,722)	(32,000,793)	(7,836,332)	(40,100,847)

31 December 2021 2021年12月31日

### 41. Financial risk management (continued)

# Fair values of financial assets and liabilities (continued)

*Financial instruments measured at fair value (continued)* Fair value hierarchy *(continued)* 

(a) Financial instruments in Level 1

The fair values of financial instruments traded in active markets are based on quoted market prices at the end of the reporting period. A market is regarded as active if quoted prices are readily and regularly available from an exchange, dealer, or broker and those prices represent actual and regularly occurring market transactions on an arm's length basis. The quoted market prices used for financial assets and financial liabilities held by the Group are the current bid price and the current ask price.

(b) Financial instruments in Level 2

The fair values of financial instruments that are not traded in an active market (for example, over-the-counter) are determined by using valuation techniques. These valuation techniques maximise the use of observable market data where it is available and rely as little as possible on entity specific estimates. If all significant inputs used in the valuation for financial instruments are observable, the financial instruments are included in Level 2.

If one or more of the significant inputs are not based on observable market data, the financial instrument is included in Level 3.

### 41. 金融風險管理(續)

金融資產及負債的公平值 (續)

*按公平值計量的金融工具(續)* 公平值等級*(續)* 

#### (a) 第1級金融工具

於活躍市場買賣的金融工具 公平值根據報告期末的市場 報價計算。活躍的市場指可即 時及定期從交易所、交易商、 或經紀取得報價的市場,而該 等報價反映按公平基準進行 的實際及定期發生的市場交 易。本集團所持金融資產及金 融負債所用的市場報價為當 時的買盤價及賣盤價。

(b) 第2級金融工具

並非於活躍市場(例如場外市 場)買賣的金融工具公平值乃 使用估值技術釐定。該等估值 技術盡可能採用可觀察市場 數據(如有),盡量不依賴實 體的特定估計。如金融工具估 值所用的所有重大參數均為 可觀察參數,該金融工具列入 第2級。

倘有一個或多個重大參數並 非以可觀察市場數據為基準, 該金融工具列入第3級。

31 December 2021 2021年12月31日

### 41. Financial risk management (continued)

# **Fair values of financial assets and liabilities** *(continued)*

*Financial instruments measured at fair value (continued)* Fair value hierarchy *(continued)* 

(c) Financial instruments in Level 3

The following table presents the changes in Level 3 financial instruments for the years ended 31 December 2021 and 2020.

### Level 3 financial assets For the year ended 31 December 2021

### 41. 金融風險管理(續)

金融資產及負債的公平值 (續) 按公平值計量的金融工具(續)

公平值等級(續)

#### (c) 第3級金融工具

下表呈列截至2021年及2020 年12月31日止年度,第3級金 融工具的變動。

#### 第3級金融資產 截至2021年12月31日止年度

			Unlisted				
		Unlisted	fixed	Unlisted	Unlisted		
		equity	income	fund	convertible	Financial	
		securities	securities	investments	Securities	Product	
		(note 20)	(note 20)	(note 20)	(note 20)	(note 20)	Total
		非上市	非上市固定	非上市	非上市		
		股本證券	收入證券	基金投資	可換股證券	金融產品	
		(附註20)	(附註20)	(附註20)	(附註20)	(附註20)	總計
		HK\$'000	HK\$'000	HK\$'000	HK\$'000	HK\$'000	HK\$'000
		千港元	千港元	千港元	千港元	千港元	千港元
At 1 January 2021	於2021年1月1日	730,985	-	-	195,758	7,565,850	8,492,593
Purchases	購買	966,918	-	-	-	-	966,918
Disposal	出售	-	-	-	-	(1,749,666)	(1,749,666)
Transfer to level 1 (note1)	轉入第1級(附註1)	(193,820)	-	-	-	-	(193,820)
Transfer from level 2 (note 2)	從第2級轉入(附註2)	-	1,558,530	389,790	-	-	1,948,320
Net gain recognised in	於損益確認的收益淨額						
profit or loss		319,714	27,976	308	27,669	251,068	626,735
At 31 December 2021	於2021年12月31日	1,823,797	1,586,506	390,098	223,427	6,067,252	10,091,080

Note 1: The unlisted equity securities investment was related to an investment in a pre-IPO company. The shares of the investee company were linked to American Depositary Shares listed on the New York Stock Exchange during the year, thus the fair value of the investment was based on quoted market price.

Note 2: The valuations of unlisted fixed income securities and unlisted fund investments were previously determined by observable broker quotes or market price of the reference securities. As of 31 December 2021, the valuations were determined by unobservable inputs such as the credit assessment of the issuer and value of collateral held. 附註1: 非上市股本證券投資與 對一間首次公開發售前 公司的投資有關。被投 資公司股份乃與年內在 紐約證券交易所上市的 美國存託憑證有關,因 此該投資的公平值乃基 於所報市價。

附註2: 非上市固定收入證券及 非上市基金投資的估值 先前通過可觀察經紀報 價或參考證券的市價釐 定。截至2021年12月31 日,估值以發行人的信 貸評級及所持抵押品的 價值等不可觀察輸入數 據釐定。

31 December 2021 2021年12月31日

### 41. Financial risk management (continued)

# **Fair values of financial assets and liabilities** *(continued)*

Financial instruments measured at fair value (continued) Fair value hierarchy (continued)

(c) Financial instruments in Level 3 (continued)

### Level 3 financial assets

For the year ended 31 December 2020

### 41. 金融風險管理(續)

**金融資產及負債的公平值** (續) 按公平值計量的金融工具(續) 公平值等級(續)

(c) 第3級金融工具(續)

### 第3級金融資產 截至2020年12月31日止年度

			Unlisted			
		Unlisted	convertible	Unlisted		
		equity	promissory	convertible	Financial	
		securities	note	Securities	Product	
		(note 20)	(note 20)	(note 20)	(note 20)	Total
		非上市	非上市可換	非上市		
		股本證券	股承兑票據	可換股證券	金融產品	
		(附註20)	(附註20)	(附註20)	(附註20)	總計
		HK\$'000	HK\$'000	HK\$'000	HK\$'000	HK\$'000
		千港元	千港元	千港元	千港元	千港元
At 1 January 2020	於2020年1月1日	-	4,298	-	7,104,661	7,108,959
Purchases	購買	730,985	-	195,758	161,827	1,088,570
Disposal	出售	-	(4,298)	-	(91,854)	(96,152)
Transfer to level 1 (note)	轉入第1級(附註)	-	-	-	(695,734)	(695,734)
Net gain recognised in profit or loss	於損益確認的收益淨額	-	-	-	1,086,950	1,086,950
At 31 December 2020	於2020年12月31日	730,985	-	195,758	7,565,850	8,492,593

Note: The unlisted equity securities investment was related to an investment in a pre-IPO company. The shares of the investee company were linked to American Depositary Receipts listed on the New York Stock Exchange during the year, thus the fair value of the investment was based on quoted market price.

附註: 非上市股權證券投資有 關於一家首次公開發售 前公司的投資。被投資 公司的股份乃與年內在 紐約證券交易所上市的 美國存託憑證有關,因 此投資的公平值乃基於 所報市價。

31 December 2021 2021年12月31日

### 41. Financial risk management (continued)

# **Fair values of financial assets and liabilities** *(continued) Financial instruments measured at fair value (continued)*

Fair value hierarchy (continued)(c) Financial instruments in Level 3 (continued)

### Level 3 financial liabilities For the year ended 31 December 2021

41. 金融風險管理(續)

金融資產及負債的公平值 (續)
按公平值計量的金融工具(續)
公平值等級(續)
(c) 第3級金融工具(續)

#### 第3級金融負債 截至2021年12月31日止年度

		Debt
		securities
		in issue
		(note 27)
		已發行
		債務證券
		(附註27)
		HK\$'000
		千港元
At 1 January 2021	於2021年1月1日	7,836,332
Redemption on maturity	於到期時贖回	(1,749,666)
Net loss recognised in profit or loss	於損益確認的虧損淨額	261,857
At 31 December 2021	於2021年12月31日	6,348,523

31 December 2021 2021年12月31日

### 41. Financial risk management (continued)

### **Fair values of financial assets and liabilities** (continued) *Financial instruments measured at fair value* (continued)

Financial instruments measured at fair value (continued, Fair value hierarchy (continued) (c) Financial instruments in Level 3 (continued)

### Level 3 financial liabilities For the year ended 31 December 2020

### 41. 金融風險管理(續)

金融資產及負債的公平值 (續)
按公平值計量的金融工具(續)
公平值等級(續)
(c) 第3級金融工具(續)

#### 第3級金融負債 截至2020年12月31日止年度

		Debt
		securities
		in issue
		(note 27)
		已發行
		債務證券
		(附註27)
		HK\$'000
		千港元
At 1 January 2020	於2020年1月1日	7,436,208
Issuance	發行	57,271
Transfer to level 2 (note)	轉入第2級(附註)	(695,732)
Redemption on maturity	於到期時贖回	(48,760)
Net loss recognised in profit or loss	於損益確認的虧損淨額	1,087,345
At 31 December 2020	於2020年12月31日	7,836,332

Note: The structured note issued was related to an investment in a pre-IPO company. The shares of the investee company were linked to American Depositary Receipts listed in the New York Stock Exchange during the year, thus the fair value of the investment was based on quoted market price.

Below is a summary of significant unobservable inputs to the valuation of financial instruments as at 31 December 2021 and 2020: 附註:已發行結構性票據有關於一 家首次公開發售前公司的投 資。被投資公司股份乃與年 內在紐約證券交易所上市的 美國存託憑證有關,因此該 投資的公平值乃基於所報市 價。

> 下文為金融工具於2021 年及2020年12月31日估 值的重大無法觀察參數 概要:

31 December 2021 2021年12月31日

### 41. Financial risk management (continued)

# Fair values of financial assets and liabilities (continued)

*Financial instruments measured at fair value (continued)* Fair value hierarchy *(continued)* 

(c) Financial instruments in Level 3 (continued)

### 31 December 2021

### 41. 金融風險管理(續)

**金融資產及負債的公平值** (續) 按公平值計量的金融工具(續) 公平值等級(續)

(c) 第3級金融工具(續)

#### 2021年12月31日

	Valuation technique	Significant unobservable input	Average	Sensitivity of the fair value to the input 公平值對參數的
	估值技術	重大無法觀察參數	平均	敏感度
Unlisted convertible securities 非上市可換股證券	Market Approach 市場法	Pricing multiples of market comparable companies used to determine the estimated equity value of the Project Company: - Price to earnings multiple 用於釐定項目公司估計股權價值的 市場可資比較公司的定價倍數: - 市盈率	10.33 10.33	10% increase or decrease in the underlying stock price, the fair value would be increased by HK\$22 million or decreased by HK\$22 million, respectively. 相關股價上升或降低10%,公平值 將分別增加22百萬港元或減少 22百萬港元。
Unlisted fixed income securities	Income approach	Collateral value	N/A	N/A
非上市固定收入證券	收入法	抵押品價值	不適用	不適用
Unlisted fund investments 非上市基金投資	Net asset value 資產淨值	N/A 不適用	N/A 不適用	N/A 不適用
Unlisted equity securities 非上市股本證券	Recent transaction 最近交易	N/A 不適用	N/A 不適用	N/A 不適用
Financial products 金融產品	Net asset value 資產淨值	N/A 不適用	N/A 不適用	N/A 不適用
Debt securities in issue 已發行債務證券	Net asset value 資產淨值	N/A 不適用	N/A 不適用	N/A 不適用

31 December 2021 2021年12月31日

### 41. Financial risk management (continued)

# Fair values of financial assets and liabilities (continued)

*Financial instruments measured at fair value (continued)* Fair value hierarchy *(continued)* 

(c) Financial instruments in Level 3 (continued)

#### 31 December 2020

## 41. 金融風險管理(續)

**金融資產及負債的公平**值 (續) 按公平值計量的金融工具(續) 公平值等級(續) (c) 第3級金融工具(續)

#### 2020年12月31日

	Valuation technique	Significant unobservable input	Average	Sensitivity of the fair value to the input 公平值對參數的
	估值技術	重大無法觀察參數	平均	敏感度
Unlisted equity securities 非上市股本證券	Recent transaction 最近交易	N/A 不適用	N/A 不適用	N/A 不適用
Unlisted convertible securities	Recent transaction	N/A	N/A	N/A
非上市可換股證券	最近交易	不適用	不適用	不適用
Financial products 金融產品	Net asset value 資產淨值	N/A 不適用	N/A 不適用	N/A 不適用
Debt securities in issue 已發行債務證券	Net asset value 資產淨值	N/A 不適用	N/A 不適用	N/A 不適用

31 December 2021 2021年12月31日

### 41. Financial risk management (continued)

#### **Capital management**

The Group's objectives for managing capital, which represent a broader concept than the "equity" on the face of the statement of financial position, are:

- to comply with the capital requirements under the Hong Kong Securities and Futures (Financial Resources) Rules for its subsidiaries which are licensed corporations;
- to safeguard the Group's ability to continue as a going concern so that it can continue to provide returns for shareholders and benefits for other stakeholders;
- to support the Group's stability and growth; and
- to maintain a strong capital base to support the development of its business.

The liquid capital is monitored daily by each individual licensed subsidiary's management based on the Securities and Futures (Financial Resources) Rules. The required information is filed with the SFC on a timely basis. The SFC requires each licensed corporation to maintain a level of required liquid capital which is the higher of the floor requirement ranging from HK\$0.1 million to HK\$15 million and 5% of the aggregate of its adjusted liabilities and clients' margin. All licensed corporations within the Group complied with their required liquid capital during the years ended 31 December 2021 and 2020.

A subsidiary of the Company is a member of the Hong Kong Confederation of Insurance Brokers and is required to maintain a minimum net asset value of HK\$0.1 million at all times. Two subsidiaries of the Company are registered with the Monetary Authority of Singapore and are required to maintain a minimum base capital requirement of SG\$250,000 and SG\$1,000,000 at all times, respectively.

The capital of the Group mainly comprises its total equity.

### 41. 金融風險管理(續)

#### 資本管理

本集團資本管理的目標概念比財務 狀況表的「權益」更為廣闊,即:

- 就本身為持牌法團的附屬公司而言,符合香港證券及期貨 (財政資源)規則的資本規定;
- 保障本集團持續經營的能力, 以繼續為股東提供回報及為 其他持份者提供利益;
- 維持本集團的穩定及發展;及
- 維持穩固的資本基礎,以支持 其業務的發展。

各持牌附屬公司的管理層根據證券 及期貨(財政資源)規則每天監控流 動資金,並按時向證監會提呈所需 資料。證監會規定,各持牌法團須 保持所需流動資本水平為介乎0.1百 萬港元至15百萬港元的最低要求及 其經調整負債及客戶保證金總和的 5%兩者中的較高者。於截至2021 年及2020年12月31日止年度,本集 團旗下所有持牌法團均符合所需流 動資金水平規定。

本公司一家附屬公司是香港保險顧 問聯會成員及須在所有時候維持最 低資產淨值0.1百萬港元。本公司 兩家附屬公司在新加坡金融管理局 登記及須在所有時候分別維持最低 基本資本規定250,000新加坡元及 1,000,000新加坡元。

本集團的資本主要包括其權益總額。

31 December 2021 2021年12月31日

# 42. Offsetting financial assets and financial liabilities

The Group currently has a legally enforceable right to set off the Continuous Net Settlement (CNS) money obligations receivable and trade payables with HKSCC and it intends to settle on a net basis as accounts receivable from or accounts payable to the Stock Exchange. The net amount of CNS money obligations receivable or payable with HKSCC and the guarantee fund placed in HKSCC do not meet the criteria for offsetting in the financial statements and the Group does not intend to settle the balances on a net basis.

## **42.**抵銷金融資產與金融 負債

本集團目前擁有合法可執行權利抵 銷與香港結算的持續淨額交收(持續 淨額交收)應收賬與交易應付款項, 並擬按淨額基準作為應收或應付款項, 並擬按淨額基準作為應收或應付聯 交所賬款結算。與香港結算的持續 淨額交收應收賬或應付賬的淨額及 存放於香港結算的保證基金並不符 合於財務報表內抵銷的標準,本集 團不擬按淨額基準結算有關結餘。

Gross

			Gross			
			amount of			
			recognised	Net		
		Gross	financial	amounts	Related	
		amount of	(assets)/	of financial	amounts not	
		recognised	liabilities	liabilities	set off in the	
		financial	offset in the	reflected in	statement	
		assets/	financial	the financial	of financial	
		(liabilities)	statements 於財務報表	statements	position	Net
		已確認金融	抵銷已確認	於財務報表	尚未於財務	
		資產/(負債)	金融(資產)/	呈列的金融	狀況表抵銷的	
		總額	負債總額	負債淨額	有關金額	淨額
		HK\$'000	HK\$'000	HK\$'000	HK\$'000	HK\$'000
		千港元	千港元	千港元	千港元	千港元
As at 31 December 2021	於2021年12月31日					
Financial assets	金融資產					
Accounts receivable arising from brokerage – the Stock Exchange and other clearing	經紀業務應收款項 一聯交所及其他結算所					
houses		6,730,363	(3,536,053)	3,194,310	-	3,194,310
Loans and advances to customers	給予客戶的貸款及墊款	15,854,687	-	15,854,687	(15,788,103)	66,584
Financial liabilities	金融負債					
Accounts payable arising from brokerage	經紀業務應付款項					
- the Stock Exchange and other clearing	一聯交所及其他結算所					
houses		(5,748,812)	3,536,053	(2,212,759)	-	(2,212,759)
As at 31 December 2020	於2020年12月31日					
Financial assets	金融資產					
Accounts receivable arising from brokerage	經紀業務應收款項					
- the Stock Exchange and other clearing	一聯交所及其他結算所					
houses		6,385,553	(4,743,631)	1,641,922	-	1,641,922
Loans and advances to customers	給予客戶的貸款及墊款	15,604,244	-	15,604,244	(15,214,093)	390,151
Financial liabilities	金融負債					
Accounts payable arising from brokerage	經紀業務應付款項					
- the Stock Exchange and other clearing	一聯交所及其他結算所					
houses		(6,108,930)	4,743,631	(1,365,299)	-	(1,365,299)

31 December 2021 2021年12月31日

# 42. Offsetting financial assets and financial liabilities (continued)

The tables below reconcile the "net amount of financial assets/ (liabilities) presented in the statement of financial position", as set out above, to the amounts presented in the statement of financial position.

### **42. 抵銷金融資產與金融負** 債(續)

下表對上文所載的「於財務狀況表 呈報的金融資產/(負債)淨額」與 財務狀況表呈報的金額進行對賬。

	2021 2021年 HK\$'000 千港元	2020 2020年 HK\$'000 千港元
Net amount of accounts receivable arising 上文所述抵銷後經紀業務 from brokerage after offsetting as stated 應收款項淨額 above		
- the Stock Exchange and other clearing 一聯交所及其他結算所 houses	3,194,310	1,641,922
Accounts receivable other than the Stock       聯交所及其他結算所以外的         Exchange and other clearing houses       應收款項         Less: Impairment       減:減值	3,388,386 (23,015)	4,003,106 (6,231)
Accounts receivables in the statement of 财務狀況表內應收款項 financial position	6,559,681	5,638,797
Net amount of accounts payable arising from上文所述抵銷後經紀業務 brokerage after offsetting as stated above 應付款項淨額 - the Stock Exchange and other clearing 一聯交所及其他結算所		
houses Accounts payables other than the Stock 聯交所及其他結算所以外的 Exchange and other clearing houses 應付款項	2,212,759 18,374,407	1,365,299 21,417,933
Accounts payables in the statement of 财務狀況表內應付款項 financial position	20,587,166	22,783,232

The "net amounts of financial assets/(liabilities) reflected in the financial statements", as set out above, is included in "accounts receivable and accounts payable arising from brokerage – the Stock Exchange and other clearing houses" in notes 18 and 24 to the financial statements, respectively.

上文所載的「於財務報表反映的金 融資產/(負債)淨額」分別包括在 財務報表附註18及24的「經紀業務 應收款項及應付款項一聯交所及其 他結算所」。

31 December 2021 2021年12月31日

# 43. Statement of financial position of the 43. 本公司財務狀況表 Company

Information about the statement of financial position of the Company at the end of the reporting period is as follows:

有關本公司於報告期末的財務狀況 表的資料如下:

		2021 2021年 HK\$'000 千港元	2020 2020年 HK\$'000 千港元
Non-current assets	非流動資產		
Investments in subsidiaries	投資附屬公司	21,619,135	7,812,698
Fixed assets	固定資產	5,731	-
Deferred tax assets	遞延税項資產	1,290	1
		21,626,156	7,812,699
Current assets	流動資產		
Prepayments, deposits and	預付款項、按金及		
other receivables	其他應收款項	5,956	8,821
Amount due from subsidiaries	應收附屬公司款項	17,767,582	19,682,414
Cash and cash equivalents	現金及現金等價物	36,204	11,273
Total current assets	流動資產總額	17,809,742	19,702,508
Current liabilities	流動負債		
Lease liabilities	租賃負債	(5,982)	_
Accrued liabilities	應計負債	(1,412)	(121,551)
Debt securities in issue	已發行債務證券	(15,609,267)	(14,650,768)
<ul> <li>At amortised cost</li> </ul>	一按攤銷成本	(13,667,909)	(11,626,675)
- Designated at fair value through	- 指定按公平值計入損益		
profit or loss		(1,941,358)	(3,024,093)
Bank loans	銀行貸款	(4,078,058)	
Amount due to a subsidiary	應付一家附屬公司款項	(99,009)	_
Tax payable	應付税項	(264)	(1,311)
Total current liabilities	流動負債總額	(19,793,992)	(14,773,630)
Net current (liabilities)\assets	流動(負債)\資產淨值	(1,984,250)	4,928,878
Non-current liabilities	非流動負債		
Debt securities in issue	已發行債務證券	(3,318,121)	(1,744,655)
- At amortised cost	- 按攤銷成本	(3,139,345)	(1,549,564)
<ul> <li>Designated at fair value through</li> </ul>	-指定按公平值計入損益	(0,100,010)	(1,010,001)
profit or loss		(178,776)	(195,091)
		(3,318,121)	(1,744,655)
Net assets	 資產淨值	16,323,785	10,996,922

31 December 2021 2021年12月31日

# 43. Statement of financial position of the 43. 本公司財務狀況表(續)

**Company** (continued)

		2021 2021年 HK\$'000 千港元	2020 2020年 HK\$'000 千港元
Equity	權益		
Share capital	股本	10,902,195	10,899,780
Currency translation reserve	貨幣換算儲備	187	187
Share-based compensation reserve	以股份為基礎薪酬儲備	27,429	41,606
<ul> <li>Share option reserve (note)</li> </ul>	一購股權儲備(附註)	27,429	32,521
- Share award reserve (note)	一股份獎勵儲備(附註)	-	9,085
Shares held under the share award	股份獎勵計劃項下持有的股份		
scheme (note)	(附註)	-	(30,672)
Retained profits (note)	保留溢利(附註)	5,393,974	86,021
Total equity	權益總額	16,323,785	10,996,922

Dr.	YIM	Fung
間	퉬峰博	尊士
Ľ	Direc	tor
	董事	F F

Ms. QI Haiying 祁海英女士 Director 董事

31 December 2021 2021年12月31日

## 43. Statement of financial position of the 43. 本公司財務狀況表(續)

Com	pany	(continued)
-----	------	-------------

Note:			

A summary of the Company's reserves is as follows:

附註:

本公司儲備概要如下:

		Currency translation	Share option	Share award	Share held under the share award	Retained	
		reserve	reserve	reserve	scheme 股份獎勵	profits	Total
		貨幣換算 儲備 HK\$'000	購股權 儲備 HK\$'000	股份獎勵 儲備 HK\$'000	計劃項下 持有的股份 HK\$'000	保留溢利 HK\$'000	總計 HK\$'000
		千港元	千港元	千港元	千港元	千港元	千港元
At 1 January 2020 Total comprehensive income for the year	於2020年1月1日 年內全面收益總額	187	30,513	25,576	(73,058)	273,461 356,046	256,679 356,046
Shares repurchased (note 30) Recognition of equity-settled share-based payments	已購回股份(附註30) 確認以權益結算以股份為 基礎的付款(附註31及32)	-	-	-	-	(19,903)	(19,903)
(notes 31 and 32) Vesting of shares for the share award	股份獎勵計劃歸屬股份	-	6,239	19,223	-	-	25,462
scheme (notes 32 and 33) Shares issued upon exercise of share options under the share option	(附註32及33) 購股權計劃項下購股權獲行使 而發行的股份(附註31)	-	-	(35,714)	42,386	(9,469)	(2,797)
scheme (note 31) Transfer of share option reserve upon	購股權失效而轉讓購股權	-	(983)	-	-	-	(983)
the forfeiture of share options Final dividend paid for 2019	儲備 支付2019年末期股息	-	(3,248)	-	-	3,248	-
(note 10) Interim dividend paid for 2020	(附註10) 支付2020年中期股息	-	-	-	-	(191,628)	(191,628)
(note 10)	(附註10)	-	-		-	(325,734)	(325,734)
At 31 December 2020 and 1 January 2021 Total comprehensive income	於2020年12月31日及 2021年1月1日 年內全面收益總額	187	32,521	9,085	(30,672)	86,021	97,142
for the year Recognition of equity-settled	確認以權益結算以股份	-	-	-	-	6,279,355	6,279,355
share-based payments (notes 31 and 32)	為基礎的付款 (附註31及32) 股份獎勵計劃歸屬股份	-	1,462	6,314	-	-	7,776
Vesting of shares for the share award scheme (notes 32 and 33) Shares issued upon exercise of share	(附註32及33) 購股權計劃項下購股權獲行使	-	-	(15,399)	16,879	(7,484)	(6,004)
options under the share option scheme (note 31)	而發行的股份(附註31)	-	(733)	-	-	-	(733)
Transfer of share option reserve upon the forfeiture of share options	購股權失效而轉讓購股權 儲備	-	(5,821)	-	-	5,821	-
Disposal of shares held in share award scheme	出售購股權計劃所持股份 支付2020年末期股息	-	-	-	13,793	-	13,793
Final dividend paid for 2020 (note 10) Interim dividend paid for 2021	文刊2020年末期版息 (附註10) 支付2021中期股息	-	-	-	-	(489,670)	(489,670)
(note 10)	(附註10)	-	-	-	-	(480,069)	(480,069)
At 31 December 2021	於2021年12月31日	187	27,429	-	-	5,393,974	5,421,590

31 December 2021 2021年12月31日

### 44. Possible impact of amendments, new standards and interpretations issued but not yet effective for the year ended 31 December 2021

Up to the date of issue of these financial statements, the HKICPA has issued a number of amendments, and a new standard, HKFRS 17, Insurance contracts, which are not yet effective for the year ended 31 December 2021 and which have not been adopted in these financial statements. These developments include the following which may be relevant to the group.

### 44. 截至2021年12月31日止 年度已頒佈但尚未生效 的修訂、新準則及詮釋 可能產生之影響

截至該等財務報表刊發之日,香港 會計師公會已頒佈多項修訂及一項 新準則香港財務報告準則第17號 保險合約,有關修訂及準則於截至 2021年12月31日止年度尚未生效, 且並未於該等財務報表中採納。該 等發展包括以下可能與本集團有關 者。

	Effective for accounting periods beginning on or after		於以下日期或之 後開始的會計期 間生效
Amendments to HKFRS 3, Reference to the conceptual framework	1 January 2022	香港財務報告準則第3號 (修訂本) <i>概念框架參考</i>	2022年1月1日
Amendments to HKAS 16, Property, plant and equipment: Proceeds before intended use	1 January 2022	香港會計準則第16號 (修訂本)物業、廠房及 設備 — 擬定用途前的所 得款項	2022年1月1日
Amendments to HKAS 37, Onerous contracts – cost of fulfilling a contract	1 January 2022	香港會計準則第37號 (修訂本) <i>有償合約 — 履行合約之成本</i>	2022年1月1日
Annual improvements to HKFRSs 2018-2020 cycle	1 January 2022	香港財務報告準則2018年 至2020年週期的年度 改進	2022年1月1日
Amendments to HKAS 1, Classification of liabilities as current or non-current	1 January 2022	香港會計準則第1號 (修訂本) <i>將負債分類為</i> 流動或非流動	2022年1月1日
Amendments to HKAS 1 and HKFRS Practice Statement 2, Disclosure of accounting policies	1 January 2022	香港會計準則第1號及 香港財務報告準則實務 報告第2號(修訂本) 會計政策披露	2022年1月1日
Amendments to HKAS 8, Definition of accounting estimates	1 January 2022	香港會計準則第8號 (修訂本) <i>會計估計的 定義</i>	2022年1月1日
Amendments to HKAS 12, Deferred tax related to assets and liabilities arising from a single transaction	1 January 2022	香港會計準則第12號 (修訂本) <i>與單一交易產 生的資產及負債相關的 遞延税項</i>	2022年1月1日

The group is in the process of making an assessment of what the impact of these developments is expected to be in the period of initial application. So far it has concluded that the adoption of them is unlikely to have a significant impact on the consolidated financial statements

本集團正在評估該等發展於首次 應用期間預期造成的影響。迄今為 止,本集團的結論是,採納其不大 可能對綜合財務報表造成重大影響。

# Five Years Financial Summary 五年財務概要

A summary of the published results and assets and liabilities of the Group for the last five financial years is set out below:

### RESULTS

本集團過去五年刊發的業績及資產與負 債概要載列如下:

業績

			For the year ended 31 December 截至12月31日止年度					
		2021 2021年 HK\$'000	2020 2020年 HK\$'000	2019 2019年 HK\$'000	2018 2018年 HK\$'000	2017 2017年 HK\$'000		
		千港元	千港元	千港元	千港元	千港元		
Revenue and other income	收入及其他收益	3,971,694	4,878,400	4,250,171	3,029,822	3,134,792		
Profit before tax	除税前溢利	1,287,646	1,814,679	1,005,443	983,272	1,559,112		
Profit for the year	年內溢利	1,103,273	1,567,772	902,559	849,174	1,334,491		
Profit attributable to ordinary equity	本公司普通股股東							

### **ASSETS AND LIABILITIES**

## 資產與負債

		As at 31 December 於12月31日					
		2021 2021年 HK\$'000 千港元	2020 2020年 HK\$'000 千港元	2019 2019年 HK\$ <sup>2</sup> 000 千港元	2018 2018年 HK\$'000 千港元	2017 2017年 HK\$'000 千港元	
Loans and advances to customers	給予客戶的貸款及墊款	15,854,687	15,604,244	11,715,902	12,275,375	15,583,573	
Financial assets at fair value through profit or loss	按公平值計入損益的 金融資產	23,253,517	31,507,050	20,881,154	15,019,421	8,924,271	
Financial products	金融產品	31,599,309	39,512,089	38,110,044	32,842,048	28,246,491	
Receivable from reverse repurchase agreements	反向回購協議應收款項	4,443,729	3,022,800	2,247,913	3,109,006	1,513,177	
Derivative financial instruments	衍生金融工具	619,230	1,261,354	155,652	76,832	110,461	
Cash and cash equivalents	現金及現金等價物	5,277,874	5,508,779	7,150,847	4,105,672	2,212,502	
Client trust bank balances	客戶信託銀行結餘	17,804,841	18,707,026	11,181,982	14,319,985	12,348,012	
Other current assets	其他流動資產	6,711,577	5,936,096	4,421,056	5,675,775	4,475,149	
Other non-current assets	其他非流動資產	723,329	661,303	873,607	610,177	546,748	
Total assets	資產總額	106,288,093	121,720,741	96,738,157	88,034,291	73,960,384	
Bank borrowings	銀行借款	(5,375,203)	(9,739,397)	(11,249,881)	(9,441,083)	(13,781,721)	
Debt securities in issue	已發行債務證券	(45,491,783)	(47,919,872)	(33,499,582)	(25,999,272)	(16,363,891)	
Financial liabilities at fair value through profit or loss	按公平值計入損益的金融負債	(8,772,805)	(6,666,260)	(6,810,580)	(8,731,117)	(9,008,776)	
Obligations under repurchase agreements	回購協議的債項	(9,255,723)	(17,396,163)	(18,199,226)	(13,156,517)	(6,244,957)	
Derivative financial instruments	衍生金融工具	(532,961)	(862,429)	(149,851)	(23,620)	(27,722)	
Other liabilities	其他負債	(21,422,679)	(23,897,453)	(15,417,250)	(19,488,400)	(17,541,891)	
Non-controlling interests	非控股權益	(129,578)	(121,048)	(115,863)	(11,567)	(36,546)	
Shareholders' fund	股東資金	15,307,361	15,118,119	11,295,924	11,182,715	10,954,880	



www.gtjai.com



