


Stock code 股份代號 00173





Delivering Value with Distinctive Quality 建優創值力臻恆遠

OUR MISSION

It is our mission to focus on customer needs and pursue the spirit of excellence with quality products and services through our commitment to research, design and value creation. With vision, perseverance and teamwork, we strive to provide shareholders with the best return on their investment.



CORPORATE PROFILE

K. Wah International Holdings Limited ("KWIH" or "the Group", stock code: 00173) is the listed property arm of K. Wah Group. With a strong foothold established in Hong Kong, KWIH has grown and prospered into a leading integrated developer and investor of exquisite and niche projects, with a strategic focus on Hong Kong, the Yangtze River Delta and Pearl River Delta regions.

Committed to delivering premium projects built to an uncompromising standard of quality, our portfolio of large-scale residential communities and comprehensive development undertakings such as premium residential developments, Grade-A office towers, hotel, serviced apartments and retail premises are truly one-of-a-kind. Each of our properties boasts a perfect interplay of superb design, delicate craftsmanship, top-notch facilities and innovative features, thanks to a team of seasoned professionals. That is also why we are honoured with a host of international accolades, besides earning a reputed name for impeccable living.

Cresleigh Property, the property management arm of the Group, delivers exceptional hotel serviced property management services guided by advanced and international standards in general to premium residential buildings, commercial facilities, office towers and real estate complexes.

Sharing the common vision of excellence and sustainability, we go beyond both in the projects we develop and the communities we help grow and cultivate. We have always been a trend-setter pioneering unique and sophisticated lifestyle, embracing customers' needs and creating added value in the projects we undertake as a premier brand.

Taking pride in our track record and strong financial capability, guided by the spirit of prudence and excellence, we will continue to adopt a progressive strategy with a disciplined approach in land acquisition, in strive for setting ever higher standards of quality living spaces and delivering long term shareholder value.

企業使命

秉承以客為本及追求卓越之精神, 不斷透過研究、設計及創造價值,恪 守不屈不撓、群策群力及具遠見之 經營理念,為客戶提供優質產品及 服務,並為股東帶來理想投資回報。

公司簡介

嘉華國際集團有限公司(「嘉華國際」或「集 團」:股份代號:00173)為嘉華集團旗下之 房地產業務旗艦,創立並紮根於香港,至 今已發展成以香港、長三角及珠三角地區 為策略據點之綜合發展商及投資者,所開 發之項目均以品精質優見稱。

嘉華國際擅長於開發優質物業,由旗下專 業團隊所拓展之項目涵蓋大型住宅社區、 綜合城市發展項目,其中包括優質住宅、 甲級寫字樓、酒店、服務式公寓及特色商 鋪,物業皆匠心獨運,揉合特色設計、精 湛技術、頂尖設備及創新元素於一身,多 年來物業質素備受市場認同,建築及設計 屢獲國際殊榮。

集團旗下的嘉英物業以先進的管理理念和 國際高端精品酒店的營運模式,為物業提 供專業及優質的管理服務,其服務類型涵 蓋主流及高端住宅、商業設施、寫字樓和 房地產綜合體。

集團以締造理想和諧的生活國度為發展宗 旨,因地制宜,不僅用心傳承[嘉華]的優 質品牌內涵,更以臻善創新的意念打造別 樹一幟的物業,塑造現代生活新標準,切 合用家需要的同時,亦為物業注入長遠價 值。

憑藉資深經驗及雄厚財政實力,嘉華國際 將繼續以審慎進取的策略,物色具潛力的 土地,竭誠為客戶打造優質的生活空間, 為股東帶來長遠而持續的回報。




Company website

CONTENTS

- 2 Achievements
- 4 Financial Calendar
- 5 Corporate Information
- 6 Five Years Summary
- 8 Statement from the Chairman
- 11 Management Discussion and Analysis
- 33 Environmental, Social and Governance Policies
- 35 Investor Relations
- 37 Corporate Governance Report
- 49 Biographical Information of Directors

- 53 Report of the Directors
- 64 Independent Auditor's Report
- 69 Consolidated Profit and Loss Statement
- 70 Consolidated Statement of Comprehensive Income
- 71 Consolidated Balance Sheet
- 73 Consolidated Cash Flow Statement
- 74 Consolidated Statement of Changes in Equity
- 75 Notes to the Consolidated Financial Statements
- 139 Significant Properties



Achievements

K. Wah International Holdings Limited

- BCI Asia Hong Kong's Top 10 Developers 2021
- Best Real Estate Development of Guangdong-Hong Kong-Macao Greater Bay Area
- China Human Resources Pioneer Employer 2021
- Devoted Developer with Thoughtful Layout Design Award of Excellence
- HKIRA 7th Investor Relations Awards 2021: Certificate of Excellence
- Outstanding Corporate Social Responsibility
 Award
- Outstanding Corporate Strategy Awards 2021
- Quam IR Awards 2020

- 2020 annual report: Gold Award "Report: Annual Report" category
- 2020 annual report: "Top 100 Global Communications Materials"
- 2020 annual report: Bronze Award "Cover Photo/Design: Real Estate Development/SVC: Various & Multi-Use"

Cavendish, Nanjing

Nanjing Real Estate Temperature Award 2022
 Recommended Residential Project

Stanford Residences Serviced Apartment

- China Hotel Starlight Awards: Best Serviced Apartment Brand Of China
- Timeout: Serviced Apartment of the Year



EDGE, Shanghai

- MIPIM Asia Awards 2021: Best Mixed-Use
 Development Bronze
- Asia Pacific Property Awards 2020–2021: Office Architecture Shanghai Municipality, China

J City, Jiangmen

- Best of Property Winner: Outstanding Real
 Estate Project 2021
- Best of Property Winner: Outstanding Landscape Design 2021
- Best of Property Winner: Outstanding Interior
 Design 2021

Bayview, Dongguan

- Dongguan Most Iconic Residence 2021
- Dongguan Best Selling Property 2021
- Guangdong Property Brands Awards 2021: Dongguan's Best Value Property of the Year
- Pearl River Delta Property List 2021: Best Selling Property of the Year
- "Model Community (Dongguan)": Most Influential Property 2021
- 2021 China Zhang Gui Billboard (Dongguan): Best Living Residence



Financial Calendar

| DATES | EVENTS | | |
|--|---|--|--|
| 24 August 2021 | Announcement of Interim Results for the six months ended 30 June 2021 | | |
| 28 October 2021 | Payment of 2021 Interim Cash Dividend of 7 HK cents per share | | |
| 22 March 2022 | Announcement of Annual Results for the year ended 31 December 2021 | | |
| 2 June 2022 to 8 June 2022 (both dates inclusive) | Closure of Registers of Members for ascertaining shareholders' eligibility to attend and vote at the 202 Annual General Meeting | | |
| 8 June 2022 | 2022 Annual General Meeting | | |
| 17 June 2022 to 22 June 2022 (both dates inclusive) | Closure of Registers of Members for ascertaining shareholders' entitlement to the 2021 Final Dividend | | |
| 22 June 2022 | Record Date for 2021 Final Dividend | | |
| 22 July 2022 | Payment of 2021 Final Cash Dividend of 14 HK cents per share | | |

Corporate Information

CHAIRMAN & MANAGING DIRECTOR

Dr. Lui Che-woo, GBM, MBE, JP, LLD, DSSc, DBA

EXECUTIVE DIRECTORS

Mr. Francis Lui Yiu Tung Mrs. Paddy Tang Lui Wai Yu, *BBS, JP* Mr. Alexander Lui Yiu Wah

NON-EXECUTIVE DIRECTOR

Dr. Moses Cheng Mo Chi, GBM, GBS, OBE, JP

INDEPENDENT NON-EXECUTIVE DIRECTORS

Dr. William Yip Shue Lam, *LLD* Mr. Wong Kwai Lam Mr. Nip Yun Wing

AUDIT COMMITTEE

Dr. William Yip Shue Lam, *LLD (Chairman)* Dr. Moses Cheng Mo Chi, *GBM, GBS, OBE, JP* Mr. Nip Yun Wing

REMUNERATION COMMITTEE

Dr. William Yip Shue Lam, *LLD (Chairman)* Dr. Lui Che-woo, *GBM, MBE, JP, LLD, DSSc, DBA* Mr. Wong Kwai Lam

NOMINATION COMMITTEE

Dr. Lui Che-woo, *GBM, MBE, JP, LLD, DSSc, DBA (Chairman)* Dr. William Yip Shue Lam, *LLD* Mr. Wong Kwai Lam

COMPANY SECRETARY

Ms. Cecilia Lee Wai Kwan

INDEPENDENT AUDITOR

PricewaterhouseCoopers Certified Public Accountants and Registered Public Interest Entity Auditor

REGISTERED OFFICE

Victoria Place, 5th Floor 31 Victoria Street Hamilton HM 10 Bermuda

PRINCIPAL PLACE OF BUSINESS IN HONG KONG

29th Floor, K. Wah Centre 191 Java Road North Point, Hong Kong

PRINCIPAL BANKERS*

Bank of China Bank of Communications China Minsheng Bank DBS Bank Hang Seng Bank Hongkong and Shanghai Banking Corporation Industrial and Commercial Bank of China (Asia) Nanyang Commercial Bank Oversea-Chinese Banking Corporation

LEGAL ADVISORS*

Baker & McKenzie King & Wood Mallesons P.C. Woo & Co. Wilkinson & Grist

PRINCIPAL SHARE REGISTRAR AND TRANSFER OFFICE

MUFG Fund Services (Bermuda) Limited 4th floor North Cedar House 41 Cedar Avenue Hamilton HM 12 Bermuda

HONG KONG BRANCH SHARE REGISTRAR AND TRANSFER OFFICE

Computershare Hong Kong Investor Services Limited Shops 1712–1716 17th Floor, Hopewell Centre 183 Queen's Road East Wanchai, Hong Kong

WEBSITE ADDRESS

http://www.kwih.com

SHARE LISTING

The Stock Exchange of Hong Kong Limited ("HK Stock Exchange")

STOCK CODE

HK Stock Exchange : 00173 Bloomberg : 173 HK Reuters : 0173.HK

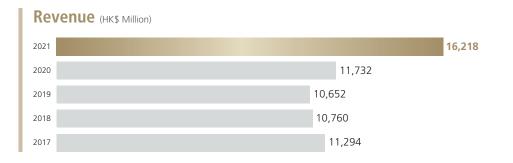
Five Years Summary

CONSOLIDATED PROFIT AND LOSS STATEMENT

| | 2017 | 2018 | 2019 | 2020 | 2021 |
|---------------------------------------|-------------|-------------|-------------|-------------|-------------|
| | HK\$'000 | HK\$'000 | HK\$'000 | HK\$'000 | HK\$'000 |
| | | | | | |
| Revenue | 11,293,887 | 10,759,792 | 10,651,931 | 11,732,483 | 16,217,700 |
| | | | | | |
| Profit before tax | 6,735,327 | 5,538,504 | 5,299,400 | 4,860,324 | 5,090,122 |
| Taxation charge | (2,218,052) | (1,361,800) | (2,063,286) | (1,564,805) | (1,650,829) |
| | | | | | |
| Profit for the year | 4,517,275 | 4,176,704 | 3,236,114 | 3,295,519 | 3,439,293 |
| Non-controlling interests | (611,093) | (130,314) | (86,376) | (27,080) | (84,416) |
| | | | | | |
| Profit attributable to equity holders | | | | | |
| of the Company | 3,906,182 | 4,046,390 | 3,149,738 | 3,268,439 | 3,354,877 |
| | | | | | |
| Earnings per share (HK cents) | 128.2 | 129.5 | 100.8 | 104.6 | 107.3 |
| Dividend per share (HK cents) | 18.0 | 20.0 | 20.0 | 21.0 | 21.0 |
| | | | | | |

CONSOLIDATED BALANCE SHEET

| | 2017 HK\$'000 | 2018 HK\$'000 | 2019 HK\$'000 | 2020 HK\$'000 | 2021 HK\$'000 |
|---|------------------|------------------|------------------|------------------|------------------|
| Non-current assets Associated companies and | 13,181,711 | 14,738,109 | 15,660,220 | 16,225,167 | 17,473,172 |
| joint ventures | 8,344,364 | 7,542,438 | 12,807,230 | 13,511,241 | 14,346,076 |
| Other non-current assets/ investments | 10,772,942 | 8,661,605 | 9,914,230 | 10,916,424 | 8,932,309 |
| Net current assets | 24,532,041 | 26,118,563 | 20,441,897 | 26,523,812 | 23,737,413 |
| Employment of capital | 56,831,058 | 57,060,715 | 58,823,577 | 67,176,644 | 64,488,970 |
| Financed by: | | | | | |
| Share capital | 305,546 | 312,485 | 312,517 | 312,697 | 313,023 |
| Reserves | 34,697,102 | 35,328,008 | 38,573,520 | 43,264,074 | 43,585,993 |
| | | | | | |
| Shareholders' funds | 35,002,648 | 35,640,493 | 38,886,037 | 43,576,771 | 43,899,016 |
| Non-controlling interests Long-term borrowings and | 2,014,039 | 1,361,232 | 1,231,899 | 1,248,191 | 1,316,418 |
| guaranteed notes | 17,667,263 | 17,609,943 | 16,171,810 | 19,525,695 | 16,385,011 |
| Other non-current liabilities | 2,147,108 | 2,449,047 | 2,533,831 | 2,825,987 | 2,888,525 |
| Capital employed | 56,831,058 | 57,060,715 | 58,823,577 | 67,176,644 | 64,488,970 |
| Net assets value per share (HK\$) | 11.46 | 11.41 | 12.44 | 13.94 | 14.02 |



Profit Attributable to Equity Holders of the Company (HK\$ Million)



Earnings Per Share (HK Cents)



Dividend Per Share (HK Cents)

| 2021 | 7 | 14 | 21 |
|------|---|------|--------------------|
| 2020 | 7 | 14 | 21 |
| 2019 | 6 | 14 | 20 |
| 2018 | 6 | 14 | 20 Final Dividend |
| 2017 | 5 | 13 1 | 8 Interim Dividend |

Net Assets Value Per Share (HK\$)



Statement from the Chairman



Dear Shareholders,

KWIH reported sound sales results in Hong Kong and Mainland China as it launched development projects at the right timings adhering to its prudent strategy. For the financial year ended 31 December 2021, the Group reported attributable contracted sales of approximately HK\$14.3 billion and attributable revenue of approximately HK\$17.2 billion. Profit attributable to equity holders amounted to HK\$3.4 billion, while underlying profit amounted to HK\$2.9 billion.

The Board has recommended a final dividend of 14 HK cents per share for the year ended 31 December 2021. Together with the interim

dividend of 7 HK cents per share, the dividend for the full year amounted to 21 HK cents per share, as we continued to provide shareholders with stable returns.

During the past year, the world continued to be overshadowed by the COVID-19 pandemic, as governments of various nations were engaged in proactive anti-epidemic efforts. As a number of major economies adopted monetary easing measures, global economy steered towards steady recovery. Nevertheless, political and economic conditions globally and in Hong Kong remained complicated and volatile. The tightening of the credit market in China in addition to the stronger government regulation over certain industries and the increasing risk of individual Mainland property enterprises defaulting on their debts, coupled with escalating geopolitical tensions, had brought uncertainties to the Hong Kong economy and sent the stock market plummeting, as investors largely remained on the sidelines.

Despite the fluctuations in Hong Kong's pandemic situation, the local property market remained active with the support of a low-interest environment and underlying demand. The total transaction volume of the primary market recorded a year-on-year increase as Hong Kong property developers stepped up with their launches of new development projects. In the Mainland market, the volume of residential property transactions in major cities generally declined with a notably narrowing growth rate for transaction prices while the policy of "housing for living in, not speculation" continued to dominate the property market and a more comprehensive property market regulation policy was adopted, forging a foundation for the healthy development of the property market. KWIH adopted a stable development strategy and managed to launch its premium projects at the right timings in Hong Kong, Yangtze River Delta and Pearl River Delta regions with satisfactory sales.

During the year under review, KWIH continued to participate in numerous land auctions based on its prudent land-bidding strategy and successfully acquired a new project in Shanghai. The residential portions of which was all pre-sold in early 2022. The Group will continue to replenish its landbank in Hong Kong and Mainland China in a systematic and disciplined manner in 2022 to provide a solid impetus for future development.

OUTLOOK

Amid the rise in global inflation, more interest rate hikes are expected in many countries. The ongoing pandemic continues to affect global supply chain. Sino-US relationship and geopolitical tensions will continue to make prediction of the global economic growth difficult. Coupled with ongoing outbreaks of COVID-19 variants across the globe, especially the fifth wave of COVID-19 outbreak in Hong Kong from early February 2022, some industries have been experiencing difficulties and the Hong Kong economy has been severely disrupted.

Despite the challenging business environment in 2022, demand for residential properties from potential buyers remains. Hence, KWIH continues to be cautiously optimistic on the stable and healthy development of the local and Mainland property markets in the medium to long term. This year also marks the 30th anniversary of the Group's entry into the Mainland property market. On the back of its extensive experience garnered over the years, KWIH will continue to launch premium new projects for sale according to the philosophies of "K. Wah Plus" and the persistence in delivering projects of impeccable quality. Meanwhile, the "Northern Metropolis Development Strategy" proposed in the Hong Kong 2021 policy address will be conducive to the integrated development of Hong Kong with Shenzhen as well as integration with other cities in the Guangdong-Hong Kong-Macao Greater Bay Area, thereby creating more opportunities. The Group will capitalize on its solid financial strengths and prudent land-bidding strategy to grasp various opportunities for development in Hong Kong, Yangtze River Delta and Pearl River Delta regions.

I would also like to take this opportunity to thank, on behalf of the Board, all our staff who have worked relentlessly to make contributions to the Group. I would also like to pay tribute to all government departments, officials, and all medical practitioners who have been working tirelessly to fulfil their duties. With the collaboration among the government, citizens and all sectors of society, I believe that we will surely overcome the current epidemic situation. I look forward to their continued collaboration with the Group to cope with various challenges and realise the Group's vision for long-term and sustained business growth.

Dr Lui Che-woo Chairman

22 March 2022



OPERATIONS REVIEW AND OUTLOOK

Operating Results

The revenue of the Group for the year ended 31 December 2021 was HK\$16,218 million, primarily derived from the property sales of K. Summit and Solaria in Hong Kong, Azure and Windermere in Shanghai, J City in Jiangmen, Mainland China and the rental income of Shanghai K. Wah Centre. The attributable revenue of the Group (comprising the revenue of the Group and attributable revenue from joint ventures and associated companies of HK\$974 million) was HK\$17,192 million for the year ended 31 December 2021.

Profit attributable to equity holders of the Company was HK\$3,355 million while the underlying profit of the Group was HK\$2,927 million before the net of tax fair value change of investment properties for the year ended 31 December 2021.

The total comprehensive income attributable to equity holders of the Company was HK\$964 million for the year ended 31 December 2021 after accounting for the fair value change on the non-current investment of an approximately 3.73% interest in Galaxy Entertainment Group Limited ("GEG") and exchange differences arising from translation of the Group's RMB denominated net assets at year-end. Attributable contracted sales of the Group (comprised of contracted sales of the Group and attributable contracted sales from joint ventures and associated companies) in 2021 amounted to approximately HK\$14.3 billion, mainly derived from K. Summit, Solaria and Grand Victoria in Hong Kong; Azure and Windermere in Shanghai, Bayview in Dongguan, and VETTA in Suzhou, Mainland China.

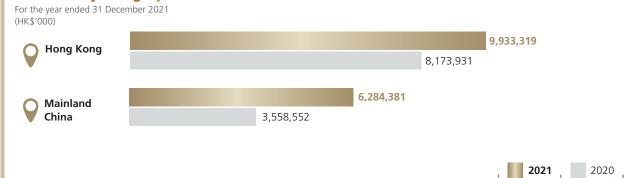
As of 31 December 2021, the Group had attributable contracted sales yet to be recognised amounted to approximately HK\$8.6 billion, expected to be accounted for in the year of 2022 and 2023.

| | Property development Mainland Hong Kong China HK\$'000 HK\$'000 | | Property investment | Others | Total |
|-----------------|--|------------|------------------------|------------|------------|
| | | | HK\$'000 | HK\$'000 | HK\$'000 |
| 2021 Revenue | 9,864,379 | 5,614,643 | 674,087 | 64,591 | 16,217,700 |
| Adjusted EBITDA | 3,246,448 | 1,434,818 | 528,836 | (275,089) | 4,935,013 |
| Total assets | 21,935,306 | 31,955,500 | 17,612,943 | 6,993,849 | 78,497,598 |
| 2020 | | | | | |
| Revenue | 8,109,785 | 2,992,105 | 560,227 | 70,366 | 11,732,483 |
| Adjusted EBITDA | 3,699,672 | 1,608,518 | 440,473 | (250,926) | 5,497,737 |
| Total assets | 26,823,564 | 28,489,223 | 16,211,050 | 10,230,228 | 81,754,065 |

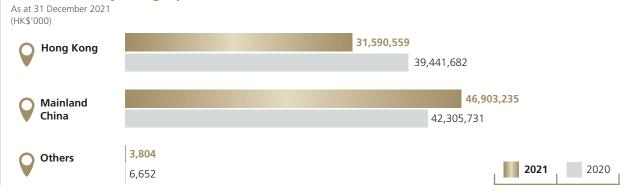




Revenue by Geographical Area



Total Assets by Geographical Area



Property Development

(A) Hong Kong

During the year, more units at K. Summit and Solaria were put up for sale with satisfactory results. Grand Victoria in South West Kowloon, a joint venture project, was first launched for sale in March and has been well received by the market. Handover of pre-sold units for K. Summit commenced in December after obtaining the certificate of compliance, with corresponding sales revenue recognised in the year.

The Group will launch for sale new joint venture projects, Kam Sheung Road Station Package One Property Development, Kai Tak Area 4A Site 1 and Site 2, and LOHAS Park Package Eleven Property Development in 2022 and continue to market its remaining units in various projects. Construction works of projects under development are in progress as scheduled and the handover of sold units for K. Summit continues in 2022.

Details of the Group's major development projects are as follows:

K. Summit, Kai Tak (100% owned)

This premium residential development is located in the Kai Tak Development Area near the Kai Tak Station on the MTR Tuen Ma Line. It has a total GFA of approximately 53,000 square metres offering 1,006 units. Pre-sales began in late 2019 with favourable market responses, achieving contracted sales of HK\$4.2 billion in the year and HK\$11.4 billion in total as of year-end, leaving only a small number of units available for sale. Occupation permit was obtained in May while the certificate of compliance was granted in November. Delivery of pre-sold units commenced in December, with corresponding sales revenue recognised in the year upon the handover of the majority of pre-sold units to buyers. Handover of the remaining sold units, with contracted sales yet to be recognised of HK\$3 billion as of year-end, continues in 2022.



Location shown on an approximate basis only and accuracy not assured.

- 2 Grampian Road Kam Sheung Road Station Package One Property Development New Kowloon Inland Lot No. 6577, Kai Tak 7 New Kowloon Inland Lot No. 6554, Kai Tak 8 LOHAS Park Package Eleven **Property Development**
- **Property Development**
- 13 Commercial Complex at

Solaria, Tai Po (100% owned)

This premium residential development is located in Pak Shek Kok, with a total GFA of approximately 61,600 square metres offering 1,122 units. The project is completed with 95% of the units sold as of year-end.

2 Grampian Road, Kowloon (100% owned)

This completed project has 5 premium house units and is situated in one of Kowloon's prime residential areas with a total GFA of approximately 2,000 square metres. The house units will be put on the market in the second quarter of 2022.

Grand Victoria, South West Kowloon (22.5% owned)

This project, with a total GFA of approximately 91,800 square metres, is situated in a coveted urban waterfront location with panoramic harbour views within walking distance to the MTR Nam Cheong Station. This is a project jointly developed with other property developers and is being developed into a premium-graded residential property comprising 1,437 units in three phases. Pre-sales of the Phase I units commenced in March, followed by Phase III and Phase II in April and August respectively. Nearly 70% of units launched were pre-sold as of year-end. Construction works are in progress as scheduled with targeted completion in 2023.

Lot No.1040 in D.D. No.103, Kam Sheung Road Station Package One Property

Development, Yuen Long (33½% owned) This project has a total GFA of approximately 114,800 square metres and is next to the West Rail Kam Sheung Road Station that connects to other parts of the city and offers convenient access to Mainland China. It is being developed into a premium residential project by a joint venture with other property developers. Construction works are well underway. The project is targeted to complete in 2024. Pre-sales are expected to be launched in the first half of 2022.



K. Summit, Hong Kong

New Kowloon Inland Lot No. 6577, Kai Tak Area 4A Site 1 (40% owned)

This site, with a total GFA of approximately 99,900 square metres, is located in the Kai Tak Development Area close to the Kai Tak Station on the MTR Tuen Ma Line. It sits on the former runway of the old Kai Tak Airport and is being developed into a premium residential project by a joint venture with other property developers. Construction works are well underway. The project is targeted to complete in 2024. Pre-sales are expected to be launched in the first half of 2022.

New Kowloon Inland Lot No. 6554, Kai Tak Area 4A Site 2 (10% owned)

This site, with a total GFA of approximately 111,900 square metres, is located in the Kai Tak Development Area opposite to the aforementioned Kai Tak Area 4A Site 1, with panoramic views of Victoria Harbour. The project is being developed into a premium residential project by a joint venture with other property developers. Construction works are well underway. The project is targeted to complete in 2024. Pre-sales are expected to be launched in the second half of 2022.

LOHAS Park Package Eleven Property Development, Tseung Kwan O (30% owned)

This site, with a total GFA of approximately 88,800 square metres, is situated on the seafront at Tseung Kwan O and connected to the MTR LOHAS Park Station. The site is being developed into a premium residential project by a joint venture with other property developers. Construction works are well underway. The project is targeted to complete in 2024. Pre-sales are expected to be launched in the second half of 2022.

LOHAS Park Package Thirteen Property Development, Tseung Kwan O (25% owned)

This site has a total GFA of approximately 144,000 square metres and is being developed into a premium residential project by a joint venture with other property developers. It is located northwest of the MTR LOHAS Park Station enjoying views of Junk Bay. Construction works are well underway with targeted completion in 2025/2026.



Grand Victoria, Hong Kong

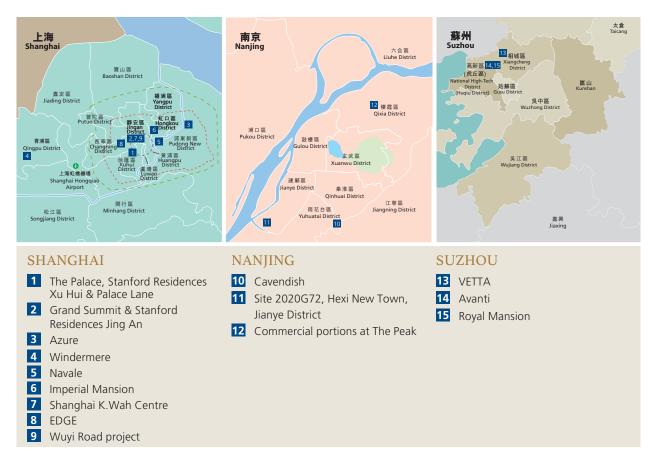




(B) Mainland China

During the year, the Group launched new batches of residential units at Bayview in Dongguan, J City and a joint venture project, Jiajun Garden, both in Jiangmen, to meet buyers' demand. The Group also launched three new wholly-owned projects, Azure in Shanghai, VETTA in Suzhou and Cosmo in Guangzhou, as well as a 30%-owned project in Jiangmen, Ziwei Gongguan.

Following the successful launches in the year, the Group will also continue to market its remaining units in launched projects. On the other hand, a new joint venture in Shanghai, Imperial Mansion and a new wholly-owned project in Nanjing, Cavendish, were launched for sale in January and February 2022 respectively, receiving very favourable responses. More new projects in the sales pipeline, in Shanghai, Nanjing and Suzhou, will be launched for sale in 2022, subject to market conditions. The overall development of the Group's projects under construction remained on schedule and a number of projects in Shanghai, Suzhou, Dongguan and Jiangmen are targeted for completion in 2022.



* Location shown on an approximate basis only and accuracy not assured.



Details of the Group's major development projects are as follows:

Shanghai, Nanjing and Suzhou

Azure, Pudong New District, Shanghai (100% owned)

This completed project is situated in a well-developed residential area with good transportation links to the Pudong CBD. It comprises 6 towers with a total GFA of approximately 29,000 square metres, of which 3 towers with a total GFA of approximately 13,000 square metres were held for serviced apartments under "Stanford Residences Jin Qiao". In view of the strong demand for quality housing in Shanghai's Jinqiao District, the Group decided to change its intention from operating Azure's serviced apartments for long term, to properties held for sale. A gain of approximately HK\$485 million before tax was recorded at the time of the transfer. All units at Azure, including both the serviced apartments and other residential units on hand, were taken up upon launch for sale in May 2021, resulting in sales amounted to approximately RMB2.4 billion. Nearly all sold units had been handed over to buyers smoothly, with corresponding revenue recognised in the year.

Windermere, Qingpu District, Shanghai (100% owned)

Located in Zhujiajiao Town in Qingpu District, the development comprises 256 house units with ancillary commercial facilities for a total GFA of approximately 71,000 square metres. The project is completed with the majority of the sold units handed over to buyers, leaving only a few units available for sale as of year-end.

Navale, Pudong New District, Shanghai (100% owned)

This project with residential buildings for a total GFA of approximately 14,200 square metres, is located by the Huangpu River in Pudong and is expected to be completed in 2022. It is situated in the prime location of the Lujiazui Financial Centre. Presale consent was obtained in February 2022 and is ready for launch in late March 2022.



Azure, Shanghai

Cavendish, Nanjing

Imperial Mansion, Hongkou District, Shanghai (49% owned)

This newly acquired project, with a total GFA of approximately 47,000 square metres, is located in Hongkou District and will provide 215 residential units with commercial facilities. Pre-sales of residential units were launched in January 2022 with overwhelming market responses. All of the residential units were pre-sold on the launch day for attributable sales of RMB2.1 billion. Execution of contracts is underway. Construction works are in progress with expected completion in 2024.

Cavendish, Jiangning District, Nanjing (100% owned)

This project is located in Jiangning District, close to several railway and transportation networks and within walking distance from Nanjing South Railway Station. It has a total GFA of approximately 49,700 square metres, offering 381 residential units, mainly of three and four-bedrooms and some special units, and ancillary commercial facilities. The development was completed in December 2021 with the commercial portions being held for long-term investment. The project was launched for sale in February 2022 with favourable market responses.

Site 2020G72, Hexi New Town, Jianye District, Nanjing (100% owned)

This project, located in a core urban district, is in close proximity to the central business district of Hexi and next to Wuhoujie Metro Station with a total GFA of approximately 477,000 square metres. It is a comprehensive development and is being developed in phases integrating residential, apartments, retails, offices and a hotel for sale and/or for long-term investment. The first phase of construction of residential buildings is underway and is expected to be launched for sale in 2022.



Site 2020G72, Hexi New Town, Jianye District, Nanjing



VETTA, Xiangcheng District, Suzhou (100% owned)

This project is located in Suzhou Xiangcheng District, next to the Suzhoubei Railway Station and the Suzhou Rail Transit Line 2. It has a total GFA of approximately 70,400 square metres and is being developed into residential buildings offering 588 units of three- and four-bedrooms. Pre-sales were launched from July 2021 with one-third of the launched units pre-sold as of year-end. Construction works are in progress with expected completion in 2022.

Avanti, National Hi-Tech District, Suzhou (100% owned)

This project is located in Suzhou National Hi-Tech District, next to the Suzhou Xinqu Railway Station, the Suzhou Rail Transit Line 3 and the Suzhou Rail Transit Line 6 under-construction. It has a total GFA of approximately 59,000 square metres and provides 514 units. The development was completed in August 2021. It is targeted to be launched for sale in 2022.

Royal Mansion, National Hi-Tech District, Suzhou (47% owned)

This project, located in Suzhou National Hi-Tech District, is close to the Suzhou Xinqu Railway Station, the Suzhou Rail Transit Line 3 and the Suzhou Rail Transit Line 6 under-construction. It has a total GFA of approximately 75,000 square metres, offering 654 units. The project is completed and over 90% of the units have been sold.

Other joint venture projects in Yangtze River Delta Area

Pre-sales of the joint venture property developments in Kunshan and Jiaxing, which commenced in late 2018, with all the residential units sold out as of year-end. Delivery of the sold units to buyers commenced in early 2021.



VETTA, Suzhou

Guangzhou, Dongguan and Jiangmen

Phases III&IV of K. Wah Plaza, Huadu District, Guangzhou (100% owned)

This completed project is close to Baiyun International Airport and has a total GFA of approximately 86,000 square metres, consisting of four buildings including apartments, offices and retail facilities. Nearly 70% of the apartments have been sold and the offices and retail portions are held for long term investment purposes.

Cosmo, Xinhuazhen West Site, Huadu District, Guangzhou (99.9% owned)

The project, with development in phases on the East and West Sites, is only steps away from Baiyun District and is poised to benefit from the enhanced transportation networks. Following the completion and successful marketing of units on the East Site, the West Site, Cosmo, has a GFA of approximately 579,000 square metres and is being developed in phases for residential units and commercial complexes. The first phase, with residential units for a GFA of approximately 187,000 square metres, will provide 1,474 units of two

to four-room types spread over 12 towers and a commercial complex of 23,000 square metres. Soft launch for presales of a residential tower commenced in 2021. Construction works are underway, while the development is expected to be completed in 2023.

Bayview, Songshan Lake District, Dongguan (100% owned)

This project, situated in a prominent location in Songshan Lake District, Dongguan, is close to the central living area of Chashan Town with panoramic river view and in close proximity to Chashan Station on Dongguan Rail Transit Line 2. It has a total GFA of approximately 159,000 square metres and will provide 1,196 units, mainly of three and four-bedrooms and some special units, and approximately 2,000 square metres of ancillary commercial facilities. Pre-sales began in November 2020 with good market responses, about 70% of the units launched were pre-sold as of year-end. The remaining units are expected to be launched in 2022, subject to market conditions. Construction works are in progress with expected completion in 2022.



Avanti, Suzhou



Silver Cove, Shilong Town, Dongguan (100% owned)

Located in Xihu Village of Shilong Town, this project enjoys an expansive river frontage and is within walking distance from Dongguan Railway Station. It has a total GFA of approximately 236,000 square metres offering 1,867 residential units for sale, and commercial portions with a GFA of approximately 11,600 square metres being held for rental. The development is completed and only a few units were available for sale as of year-end.

J City, Jianghai District, Jiangmen (100% owned)

This project, located in Jianghai District and next to the Jiangmendong Railway Station of the Guangzhou-Zhuhai Intercity Railway, comprises two adjacent land sites with a total GFA of approximately 278,600 square metres in aggregate, providing 2,261 residential units available for sale with ancillary commercial facilities. The development was completed in phases by 2021. Pre-sales began in April 2020, with about two-thirds of the launched units sold as of year-end.

Jiajun Garden, Xinhui District, Jiangmen (50% owned)

This site is located in the area of Jiangmen Avenue, at the heart of transportation networks, schools and commercial areas. It has a total GFA of approximately 100,000 square metres, providing 858 residential units available for sale. The development was completed in phases by January 2022. Pre-sales were launched in 2020 with about 75% of the launched units pre-sold as of year-end.

Ziwei Gongguan, Xinhui District, Jiangmen (30% owned)

This project, located in the area of Jiangmen Avenue, is close to various transportation networks, schools and commercial areas. It has a total GFA of approximately 74,100 square metres, providing 642 residential units available for sale with ancillary commercial facilities. Pre-sales began in April 2021 with about one-third of the launched units pre-sold as of year-end. Construction works are in progress with expected completion in 2022.



* Location shown on an approximate basis only and accuracy not assured.

Property Investment

The Group's investment properties maintained very satisfactory occupancy throughout the year. Rental income for the year recorded an increase, particularly those from Mainland China, and already exceeded pre-pandemic levels due to the improving leasing market. In addition, retail portions of K. Summit in Hong Kong and Cavendish in Nanjing were put up for leasing in the year and transferred to investment properties. The Group continues on its track to enlarge the portfolio for recurring income.

(A) Hong Kong

Details of the Group's major investment projects are as follows:

J SENSES at J Residence, Johnston Road, Wan Chai (100% owned)

With a total GFA of approximately 3,400 square metres, J SENSES is a premium dining and shopping arcade located in a prime location on Hong Kong Island that offers the neighborhood a high-end dining and leisure environment. It was fully leased as of year-end.

Commercial Complex at Twin Peaks, Tseung Kwan O (100% owned)

With a total GFA of approximately 3,500 square metres, the complex serves the residents of Twin Peaks and the neighborhood. It was fully leased as of year-end.

Chantilly, 6 Shiu Fai Terrace, Stubbs Road (100% owned)

Located in a desirable area of Hong Kong Island, Chantilly offers a total GFA of approximately 5,100 square metres and is held for long term investment. Approximately 70% of the available units were leased as of year-end.

Shops at K. Summit, Kai Tak (100% owned)

With a total GFA of approximately 1,200 square metres, this complex to serve the residents of K. Summit and the neighborhood was launched for leasing during the year. It was fully leased as of year-end.



Bayview, Dongguan



(B) Mainland China

Details of the Group's major investment projects are as follows:

Shanghai K. Wah Centre, Shanghai (69.6% effective interest)

This prime investment property is situated on Huaihai Zhong Road of Xuhui District, a central business district of Shanghai, with a total GFA of approximately 72,000 square metres. It remains one of the leading offices in the city and continues to attract tenants from multinational corporations. The property achieved an average occupancy rate of 99% for the year and provided satisfactory rental income for the Group.

Stanford Residences, Shanghai (100% owned)

The Group is dedicated to providing a privileged lifestyle residential environment for tenants in pursuit of high-end modern living. "Stanford Residences" including "Jing An" and "Xu Hui" with a total GFA of approximately 58,000 square metres, offer everything from five-star management services to sophisticated and contemporary interiors that feature stylish furniture and fittings. Throughout the year, they continued to enjoy high occupancy with an overall occupancy rate of about 90%, delivering a stable rental income to the Group.

Palace Lane, Shanghai (100% owned)

To serve its prestigious residents at The Palace and the high-end retail market in Xuhui, with a total GFA of approximately 8,000 square metres, Palace Lane offers consumers a variety of leisure, food and beverage experiences. It has been well received, with full occupancy as of year-end.



Cosmo, Guangzhou

EDGE, Shanghai (53.61% owned)

EDGE, located by Suzhou Creek in Jingan District, with a total GFA of approximately 21,000 square metres, is close to various public transportation networks and connected to Qufu Road Station, an interchange station for Line 8 and Line 12 of the Shanghai Metro. The concept of sustainability is integrated into its building design by incorporating green building features and the use of energy-efficient technologies and materials. The building became operational in 2020 and is fully let, following the lease executed in March 2021 of a total GFA of approximately 14,000 square metres to a world-renowned biopharmaceutical company.

Wuyi Road, Changning District, Shanghai (100% owned)

This site is situated in a historical and cultural heritage area in a well-developed community with good public transport networks. It has a total GFA of approximately 13,700 square metres and is positioned to be an oasis integrating commerce, dining, leisure and entertainment with modern and traditional architectural elements. To enhance the street-front and improve the project's vibrancy, an adjacent garden house enjoying a street-front location with a GFA of approximately 600 square metres was acquired in March 2021. More flexibility in layout and design is enjoyed. Construction works are in progress with expected completion in 2022/2023. Leasing activities are underway with favourable market responses.

Cove Gala, Dongguan (100% owned)

This commercial complex situated within Silver Cove has a total GFA of approximately 11,600 square metres. It provides daily needs for residents and is a popular destination for the neighbourhood by offering consumers a wide variety of entertainment, leisure and dining experiences. It has been well received, with nearly 75% leased as of year-end.



J City, Jiangmen



K. Wah Plaza, Guangzhou (100% owned) Situated at a prime location in Huadu District with convenient access to a number of public transportation networks, the retail space and offices held for rental have a total GFA of approximately 51,000 square metres, with an overall occupancy of 55% as of year-end.

Cavendish's commercial portions, Nanjing (100% owned)

The commercial portion, with a total GFA of approximately 7,300 square metres, has commenced its leasing activities upon completion in December 2021. It has received favourable market responses.

Land bank replenishment

During the year, the Group participated in a joint venture, in which it holds a 49% interest, to jointly develop a site for residential units and commercial facilities in Hongkou District, Shanghai with a total GFA of approximately 47,000 square metres. The Group also participated in a number of land bids and will continue to exercise discipline and sound judgment in evaluating land replenishment opportunities in Hong Kong and Mainland China, particularly in the Yangtze River Delta and the Greater Bay Area, taking into account prevailing market uncertainties.

Investment in GEG

The Group has an investment of 162 million shares, or approximately 3.73% interest, in GEG, measured at fair value and classified as non-current assets. It represented 8% of the Group's total assets as of 31 December 2021. The principal activities of GEG are gaming, the provision of hospitality and the sale, manufacture and distribution of construction materials.

As of 31 December 2021, the share price of GEG was down to HK\$40.4 from HK\$60.25 of last year-end. The decrease in fair value of HK\$3,225 million was received to reserves. During the year, no dividend was received from GEG. The audited consolidated profit attributable to equity holders of GEG for the year ended 31 December 2021 was HK\$1,326 million (2020: loss of HK\$3,973 million), while the audited consolidated net asset value attributable to equity holders of GEG as at 31 December 2021 was HK\$67,424 million).



Wuyi Road project, Shanghai

As stated in its 2021 annual results announcement, the reoccurrence of COVID-19 cases could affect GEG's financial results in the near future. However, in the medium to longer term, GEG continues to have great confidence and is well positioned for future growth with its Phases 3 & 4 developments. A special dividend of HK\$0.3 per share was also just declared.

The Board continues to view its investment in GEG as sound and for the long-term.

MARKET REVIEW AND OUTLOOK

Global, Mainland China and Hong Kong

During the year, global economy continued to be affected by the COVID-19 pandemic, particularly with the emergence of new variants Delta and Omicron, resulting in city lockdowns and disruption to the global supply chain.

In response to the pandemic, most developed countries implemented various relief measures and fiscal stimuli, and injected ample amount of funds into the markets. A "Zero or negative interest rate" policy was also adopted in order to boost the economy. Global business confidence gradually improved following the roll-out of vaccination campaigns in most developed countries, although Sino-United States (the "US") relationship remained tense. Major economies ended up with positive GDP growth in the year.

With COVID-19 largely under control in Mainland China, a GDP growth of 6% for the year was achieved. Nevertheless, the Central Government tightened its measures aiming for deleveraging the property sector, resulting in local developers' debt crisis, and also implemented measures to regulate platform economies, and technology, entertainment, digital games and private education sectors, etc. which hurt market sentiment in general.

Hong Kong benefiting from the vaccinations in progress, stimuli measures to boost local consumption, and also from the fast recovery of Mainland China's economy achieved a GDP growth of 6.4% in the year.



EDGE, Shanghai

Hong Kong property market

Although Hong Kong was adversely affected by the pandemic in the year, the economy gradually recovered through relief measures taken by the government and COVID-19 becoming more under control towards year-end. This was evidenced by the dramatic drop in unemployment rate from 6.8% in the first quarter to 3.9% in the last quarter. Abundant liquidity in the banking market, low interest rates and resilient buyers' demand ensured the stability of the residential property market through the year. On the other hand, retail, especially food and beverage, and travel sectors were hard hit. However, the Group was not particularly impacted by these factors as we are principally engaged in the residential market.

Mainland China property market

Mainland China property market remained strong early the year. The Central Government while reiterating the principle of "housing for living in, not for speculation" adopted more comprehensive restrictive measures to regulate land tenders, property transactions in both the primary and secondary markets as well as property related lending to developers and purchasers, etc. in order to maintain a healthy and sustainable development in the property market. Local developers with high financial leverage, particularly those subject to the "three red lines", were hard hit and unable to refinance their debts. Buyers preferred to stand on the sidelines and there were less transactions in the second half of the year though the prices remained stable. Nevertheless, projects in tier-1 or 2 cities, particularly those in good locations, still drew decent buyers' interest.

Conclusion

Though COVID-19 still prevails, with size of population getting vaccinated expanded globally and more developed countries are opening up their borders, impacts of the pandemic is expected to be brought under control in general. However, global economy is expected to be volatile and growth is less visible as there are more uncertainties resulting from the anticipated interest rate hikes led by the US along with its tightening of liquidity to curb its rising inflation. The relationship between Mainland China and the US remains tense. Escalating geopolitical tensions and the resulting oil price hikes, profound changes in the international landscape and signs of de-globalization also continue to cast uncertainties and volatilities in the global economy. Hong Kong is also severely hit at the moment by the fifth wave of COVID-19 outbreak.



Shanghai K. Wah Centre

(Top) Stanford Residences Jing An, Shanghai (Bottom) Stanford Residences Xu Hui, Shanghai

Despite this challenging business environment, the Group has a positive outlook for buyers' demand in both the resilient Hong Kong and Mainland China property markets. The Group will benefit from opportunities arising from co-operation among cities in the Greater Bay Area and Mainland China's sustainable development under the 14th "Five Year Plan". Meanwhile, the "Northern Metropolis Development Strategy" proposed in the Hong Kong 2021 policy address will be conducive to the integrated development of Hong Kong with Shenzhen as well as integration with other cities in the Guangdong-Hong Kong-Macau Greater Bay Area, thereby creating more opportunities. In addition, the proposed relaxation on mortgage caps under Hong Kong's 2022/23 financial budget will provide support to the Hong Kong property sector benefiting, in particular, property sales of units valued between HK\$8–12 million.

With a pragmatic mindset, backed by its extensive experience, the Group will continue to focus on developing distinctive premium projects in Hong Kong and tier-1 or 2 cities in Mainland China targeting upgraders according to the philosophies of "K. Wah Plus" and the persistence in delivering projects of impeccable quality. We are indeed well positioned to continue to deliver distinctive quality products and services with both functionality and floor plan design meeting buyers' needs and enhancing the value of the properties they acquire.

The Group will continue to launch our projects, subject to market conditions. The Group will also, with our solid financial resources, replenish our land bank and pursue any opportunities in the markets in a disciplined and selective manner in Hong Kong, the Yangtze River Delta and Pearl River Delta regions, taking advantage of softened markets while monitoring any policy changes in the land markets in Hong Kong and Mainland China.

REVIEW OF FINANCE

Financial Position

The financial position of the Group remained satisfactory throughout the year. As of 31 December 2021, total funds employed (being total equity and total borrowings and guaranteed notes) were HK\$64 billion (2020: HK\$70 billion). The number of issued shares of the Company increased to 3,130,234,615 as of 31 December 2021 (2020: 3,126,974,615) due to the exercise of share options during the year.



Palace Lane, Shanghai



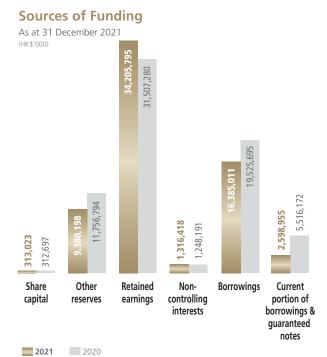
Group Liquidity, Financial Resources and Gearing Ratio

The Group monitors its liquidity requirements on a short-to-medium-term rolling basis and arranges refinancing of the Group's borrowings when appropriate. As of 31 December 2021, the Group's borrowings of bank loans were HK\$18,984 million (2020: HK\$25,042 million, including guaranteed notes) and 14% is repayable within one year. The maturity profile of the borrowings is spread over a period of up to five years except for an amount of HK\$215 million which is due after 5 years. The average interest rate for the Group during the year decreased from 2.1% of last year to 1.6%.

As of 31 December 2021, the Group had available undrawn banking facilities totaling HK\$18,132 million (2020: HK\$12,146 million) comprising HK\$12,686 million (2020: HK\$7,720 million) for working capital and HK\$5,446 million (2020: HK\$4,426 million) for project facility purposes.

As of 31 December 2021, cash and bank deposits stood at HK\$8,137 million (2020: HK\$7,673 million), and approximately 68% was held in Renminbi. The gearing ratio, defined as the ratio of total borrowings and guaranteed notes less cash and bank deposits to total equity, decreased from 39% as of 31 December 2020 to 24% as of 31 December 2021, resulting from a net cash inflow.

A 3-year revolving credit facility of HK\$500 million was executed in June 2021 at favourable cost. In addition, a 4/5-year revolving credit and term loan facility of HK\$8 billion was executed in October 2021 for refinancing the revolving credit and term loan maturing in January 2022 and enhancing the Group's funding capability. The guaranteed notes with face value of the total amount of HK\$1 billion were fully redeemed by September 2021.





K. Wah Plaza, Guangzhou and Crowne Plaza Guangzhou Huadu

Treasury Policies

In order to minimise risk, the Group continues to adopt a prudent approach regarding foreign exchange exposure. Forward foreign exchange contracts are utilised when considered appropriate and when attractive pricing opportunities arise to mitigate foreign exchange exposures. Interest rate swap contracts are also utilised as appropriate to avoid the impact of any undue interest rate fluctuations on the Group's operations in the medium and longer term. Accordingly, interest rate swap contracts for the total amount of HK\$2.9 billion were executed for 3 years or 5 years as of the year end.

Of the Group's bank loans of HK\$18,984 million as of 31 December 2021, approximately 83% was denominated in Hong Kong dollars, with the remainder in Renminbi. Approximately 85% of such borrowings were on a floating rate basis, with the remainder on fixed rate basis.

Charges on Group Assets

As of 31 December 2021, certain subsidiaries of the Group pledged assets (comprising investment properties, development properties, right-of-use assets, and buildings) with aggregate carrying values of HK\$20,374 million (2020: HK\$22,003 million) to banks in order to secure the Group's borrowing facilities.

Guarantees

As of 31 December 2021, the Group has executed guarantees in favour of banks in respect of facilities granted to certain joint ventures and associated companies amounting to HK\$13,717 million (2020: HK\$10,110 million), of which facilities totaling HK\$8,354 million (2020: HK\$6,614 million) have been utilised. In addition, the Group provided guarantees amounting to HK\$1,808 million (2020: HK\$627 million) in respect of mortgage facilities granted by banks relating to mortgage loans arranged for purchasers of the Group's properties.



Cove Gala, Dongguan



As of 31 December 2021, the Company has executed guarantees in favour of banks in respect of facilities granted to certain subsidiaries, and joint ventures and associated companies, amounting to HK\$29,943 million (2020: HK\$32,191 million) and HK\$11,069 million (2020: HK\$9,961 million) respectively. Of these, facilities totaling HK\$17,127 million (2020: HK\$22,712 million) and HK\$7,016 million (2020: HK\$6,589 million) respectively have been utilised.

EMPLOYEES AND REMUNERATION POLICY

As of 31 December 2021, the Group, excluding its associated companies and joint ventures, employs 1,010 employees in Hong Kong, Mainland China and Singapore. Employees cost, excluding Directors' emoluments, amounted to approximately HK\$498 million for the year under review. The Group believes its long-term growth and success depend upon the quality, performance and commitment of its employees. The Group's remuneration policy aims to offer competitive remuneration packages to attract, retain and motivate talents. With result-driven incentive programmes which are built upon our established performance management framework, the Group believes the remuneration packages of its employees are fair, reasonable and competitive in relation to comparable organisations with similar business interests.

The Group has put in place a share option scheme for its executives and employees since 1989 for the purposes of providing competitive remuneration package as well as retaining talents in the long term. The Group puts emphasis on employees' training and development opportunities which form an important component of the Group's human resources strategy. Training and development programmes are provided through internal and external resources in each year to address the needs of our employees for the sustainable development of our businesses.



J SENSES, Hong Kong

Environmental, Social and Governance Policies

This section highlights the Group's Environmental, Social and Governance ("ESG") related policies and performance for the financial year ended 31 December 2021. Further details of the Group's ESG management approach and performance are included in the standalone ESG Report 2021 which has been prepared in accordance with the requirements of the ESG Reporting Guide, Appendix 27 to the Rules Governing the Listing of Securities of The Stock Exchange of Hong Kong Limited ("HK Stock Exchange").

OUR SUSTAINABILITY VISION

Sustainable development is a core part of the business strategy of the Group. The unprecedented challenges posed by the COVID-19 pandemic have reinforced our belief to ensure sustainability considerations be integrated into our day-to-day operations, from project planning, design and construction to customer services. To prepare for the transition to a low-carbon economy, we focus our efforts on resource efficiency, green building, climate resilience, and overall managing our environmental footprint in a responsible manner. Co-chaired by two Executive Directors, the ESG Committee meets regularly to identify, assess and analyse sustainability and real estate-related risks through regular internal and external stakeholder engagements. The ESG Committee consolidates the findings and advises the Board, on risks of strategic and financial significance.

In 2021, the Group reached a new milestone in our sustainability journey by securing our first green loan, a RMB500 million facility with OCBC Wing Hang Bank (China) Limited. Looking forward, we will continue to leverage different sustainable financing measures to fund the development of our green building projects and to enhance climate resilience measures in existing projects.

Internally, the Group has established an Environmental Policy to guide our approach in managing environmental footprint. We have set medium-term targets of reducing greenhouse gas ("GHG") emissions intensity and energy intensity by 26% and 39%, respectively, by 2025 compared to 2016 baselines.

In 2021, KWIH's sustainability commitment and efforts were widely recognized by local and international institutions.

AN ACCOUNT OF KEY RELATIONSHIPS WITH EMPLOYEES, CUSTOMERS AND SUPPLIERS

We regularly engage our stakeholders to understand their concerns and expectations on our sustainability initiatives, performance and future strategies, with an aim to collect their views and feedback and to identify risks and opportunities, balance different interests and make informed decisions.

Empowering Our People

In line with our people-oriented approach, we place a strong emphasis on building an inclusive and supportive work environment that encourages participatory communication, facilitates personal development and safeguard the health and well-being of our employees.

We pay special attention to accommodating the needs of working families, such as providing lactation room for working mothers and introducing flexible working arrangements to allow employees to balance their work with personal commitments. Additionally, we continue to leverage our existing platforms, including K. Wah Social Club, K-Channel and KWIH Mobile App, to strengthen internal communication and staff engagement.

Apart from providing eligible employees with external training subsidies, we encourage our employees to enhance their professional knowledge and competency through our tailored training programmes.

Engaging our Customers and Value Chain

The Group takes pride in the delivery of high-quality products and services to the satisfaction of our customers. We implement stringent control measures to ensure a healthy and comfortable environment across our development projects. As part of our responsible marketing commitment, we make sure all our advertisements and other promotional materials are in full compliance with relevant local and national regulations. We have privacy guidelines and procedures in place which cover the use and management of data and information in accordance with the relevant regulatory requirements. A systematic complaint-handling mechanism has been established to ensure due response and proper follow-up actions.

The Group is dedicated to integrating environmentally and socially responsible practices along our supply chain. All of our contractors are



Environmental, Social and Governance Policies

required to adherence to our expectations on quality, environmental protection, health and safety requirements and regulatory compliance. Audits, site visits and quality assessments on our contractors are conducted when appropriate to ensure our stringent requirements are fully met.

Response to COVID-19

The ongoing COVID-19 pandemic continued to pose significant impacts on the community in 2021. As a caring company, we remain committed to protecting our employees and implementing a range of preventive measures to reduce the transmission risk on our premises. These included strengthening our disinfecting procedures and increasing the cleansing



(Left to right) Mr Kazaf Tam, 2021/2022 Chairman of TWGHs; Dr Lui Che-woo, Chairman of KWIH; Mr Alexander Lui Yiu Wah, Executive Director of KWIH



Mr Alexander Lui Yiu Wah (second from left) and Mrs Paddy Tang Lui Wai Yu (second from right), Executive Directors of KWIH present to Mr. Tan Tieniu, Deputy Director of the Central Government's Liaison Office in Hong Kong (middle), a HK\$5 million donation on behalf of KWIH to support the emergency response and relief efforts as well as post-flood reconstruction in Henan Province.

frequency, providing medical masks to all employees and encouraging them to receive vaccination by offering additional paid leave. KWIH was honoured to be named the "COVID-19 Caring Employer" in the Employer of Choice Award 2021 organized by JobMarket.

Externally, we launched the "K.Wah Cares" Vaccination Incentive Campaign from July to November 2021 to boost vaccination rates in the community. In addition, we further collaborated with Tung Wah Group of Hospitals ("TWGHs") to donate HK\$1 million for vulnerable members of the community alleviating their income insecurity and financial burden associated with potential vaccination costs such as pre-vaccination medical check-ups, transportation fees and other related expenses.

COMPLIANCE STATUS WITH RELEVANT LAWS AND REGULATIONS THAT HAVE A SIGNIFICANT IMPACT ON THE BUSINESS

During the reporting year, there were no reported cases of non-compliance with relevant laws and regulations in Hong Kong and Mainland China with regard to the environment, labour standards, occupational health and safety, anti-corruption or data privacy.



The career sharing session attracted more than 100 Hong Kong youngsters to join in-person and online



Team building activities were organized for employees to build trust and facilitate teamwork amongst each other

Investor Relations



KWIH strives to maintain close communication with its shareholders, investors and stakeholders through its professional team, and accurately discloses corporate information in a timely manner. KWIH is a constituent stock of the Hang Seng Composite SmallCap Index, MSCI Hong Kong Small Cap Index and Hang Seng Stock Connect Greater Bay Area Composite Index as well as an eligible stock under the Shenzhen-Hong Kong Stock Connect programme, KWIH adheres to the highest standard of integrity and accountability to maintain a highly transparent management to protect the interests of stakeholders.

Effective stakeholder engagement is one of the vital parts of KWIH's governance concept. The Group discloses corporate information in compliance with relevant laws and regulatory policies. The Group utilizes company website to disclose information such as press releases, financial reports and announcements. Shareholders and stakeholders can also make enquiries through emails and the forms on the website. Meanwhile, the Group has been dedicated to exploring diversified communication means to disclose its corporate information. "News



to Investors" on the Group's website and its social media allow investors from around the world can access company updates, developments and business strategies to deepen their understanding of the Group and to facilitate their investment decisions.

Senior management is proactive in attending regular briefing sessions on financial results for investors and analysts, project site tours, investor relations meetings and roadshows in Hong Kong and overseas. Feedbacks collected from market were exchanged with directors and relevant management in order to maximize the value of the company. During the reporting year, certain investor relations activities including large-scale conferences and overseas roadshows were cancelled in light of the pandemic. Analyst briefings were held by teleconferences to maintain two-way communication with investors and stakeholders.

During the reporting period, KWIH received an array of awards from international and local institutions, underpinning strong market recognition for the Group's positive relations with investors and the transparency and accuracy of information disclosure.







As at 22 March 2022

The Board presents this Corporate Governance Report in the Company's annual report for the year ended 31 December 2021.

The objective of the management structure within the Group — headed by our Board and led by the Chairman — is to deliver sustainable value to the shareholders of the Company ("Shareholders"). To this end, good corporate governance plays a significant role.

The Board has applied the code provisions ("CPs") in the Corporate Governance Code ("CG Code") as set out in Appendix 14 of the Rules Governing the Listing of Securities ("Listing Rules") on The Stock Exchange of Hong Kong Limited ("HK Stock Exchange") applicable to the Company during the year.

BOARD OF DIRECTORS

The Board Led by the Chairman, the Board as the highest governing body of the Company has the responsibility for leadership and control of the Group (including but not limited to business, operation as well as environment, social and governance ("ESG") risks and opportunities). The Board sets the strategy of the Group and approves the annual operating budget prepared and presented by the management for achieving the Group's strategic objectives.

Chairman and Managing Director Dr. Lui Che-woo currently takes the roles of both the Chairman and the Managing Director of the Company. He leads the Board and oversees the day-to-day management of the Group. The Chairman has encouraged all Directors, especially the non-executive Director ("NED") and the independent non-executive Directors ("INEDs") to express their opinion freely before proposing the resolutions for voting.

Board Composition The Board currently comprises 8 Board members: the Chairman and Managing Director, 3 other executive Directors ("EDs"), 1 NED and 3 INEDs; with one of the INEDs has accounting professional qualification. The number of INEDs represents one-third of the Board and complies with Rule 3.10A of the Listing Rules. The biographical details of the current Directors are set out on pages 49 to 52 of this annual report as well as on the website of the Company. The list of Directors with their roles and functions is also disclosed on the websites of the Company and Hong Kong Exchanges and Clearing Limited ("HKEx") respectively.

The EDs are employees of the Company who carry out executive functions in addition to their duties as Directors. They are collectively responsible for promoting the success of the Company by directing strategic objectives, developing strategic plans and overseeing the day-to-day management of the Group's business to ensure the efficient disposition of the Group's resources for the achievement of the strategic objectives set by the Board.

The NED and INEDs are not employees of the Company and do not participate in the daily management of the Group's business. Our NED and INEDs bring external perspectives, constructively challenge and help develop proposals on strategies, scrutinize the management in meeting agreed goals and monitor performance reporting. Through their wealth of experience across a number of industries and business sectors, our NED and INEDs contribute valuable views and proposals for the Board's deliberation and decisions.

As at 22 March 2022

Board Practices In 2021, the Board held 4 Board meetings at approximately quarterly intervals and the dates of which had been scheduled at the beginning of the year. Notice of at least 14 days in advance was given for convening a regular Board meeting. The Directors actively participated in person, by phone or through other means of electronic communication in accordance with the Bye-laws of the Company at each Board meeting to consider and, if appropriate, approve the annual budget, if applicable, and to review the business progress against the budget. Matters requiring Board consents were given by vote at the Board meeting where Board members acted collectively as a unit. The Chairman also encourages and allows all Directors to have sufficient time to raise questions on each agenda item during the meeting. Between scheduled Board meetings, routine/operational matters were considered and approved by the Board via the circulation of written resolutions with supporting materials, explanatory write-ups from the Company Secretary or briefings from the management as appropriate.

In addition to Board meetings, the Chairman also has regular gatherings with INEDs only without the presence of EDs and NED to consider issues concerning about the business and affairs of the Company in an informal setting. The INEDs are free to express their independent views to the Board.

The Company has a set of comprehensive induction materials for newly appointed Directors. The Company Secretary has regularly updated Directors on compliance developments. All Directors have access to the advice and services from the management and the Company Secretary with a view to ensuring that Board procedures, and applicable rules and regulations, are followed. There are also arrangements in place for providing continuous professional development training (including attendance at external forums or briefing sessions and delivering of speeches on the relevant topics) and relevant reading materials to Directors to help ensure that they are apprised of the latest changes in the commercial, legal and regulatory environment in which the Group conducts its businesses and to refresh their knowledge and skills on the roles, functions and duties of a listed company director. There is satisfactory attendance at Board meetings, Board Committee meetings and the meetings between the Chairman and the INEDs and the general meeting during the year 2021. The Company receives notification from each Director on an annual basis a list showing the nature of offices he/she holds in other public listed companies and organizations and other significant commitments and also indication of the respective estimated time involved.

The Company has arranged appropriate directors' and officers' liability insurance cover in respect of potential legal actions against their risks and exposure arising from the Group's business and activities.

Our NED and INEDs are either veteran professionals or businessmen who have brought not only a wide range of skills and experience to the Group but also independent judgment to bear on issues of strategy, performance, risk and people through their contributions at Board meetings and also at meetings of the audit committee ("Audit Committee"), the remuneration committee ("Remuneration Committee") and the nomination committee ("Nomination Committee") of the Company.

The Board has procedures in place to ensure that conflict of interest will be resolved in accordance with the spirit and requirement of CP A.1.7 of the CG Code of the Listing Rules. The Company assists the INEDs with professional advice (at the Company's expenses) and management briefings for them to arrive at their recommendations on matters involving conflict of interest.

Supply and Access to Information The Company Secretary circulates meeting agenda (with arrangements for Directors to include their own items if thought fit) and supporting papers to the Directors at least 3 days in advance of a Board meeting, and attends Board meetings to assist in the proceedings.

All Directors have access to and open contact with management for any information and are entitled to have access to board papers and related materials as they require to make informed decisions on matters placed before them. Assisted by the Company Secretary, the Chairman of the Board has ensured that the Directors have been properly briefed on issues arising at Board meetings and supplied with information and papers as promptly and fully as possible. The Directors have access to independent professional advice when it becomes necessary and also the services of the Company Secretary who has been regularly updating the Directors on governance and regulatory matters. The service of independent professional advice at the Company's expense is also available to the members of the Audit Committee, Remuneration Committee and Nomination Committee. The external auditor, PricewaterhouseCoopers ("PwC"), attended all the Audit Committee meetings as well as Board meetings convened for approving annual and interim results.

The Company Secretary has kept all the minutes of Board meetings, which together with any supporting board papers, are available for all Board members for inspection. These minutes recorded matters considered by the Board and views expressed by the Directors. Draft and final versions of these minutes are sent to all Directors for their comments and records respectively, in both cases, within a reasonable time after each meeting.

| Meetings attended/Eligible to attend | | | | |
|--------------------------------------|--------------------------------------|---|--|---|
| Board Meeting (4) | Audit Committee Meeting (2) | Remuneration Committee Meeting (1) | Nomination Committee Meeting (1) | Annual General Meeting (1) |
| | | | | |
| A/A | NZA | 1/1 | 1/1 | 1/1 |
| -/ | | | | |
| 4/4 | N/A | N/A | N/A | 1/1 |
| 4/4 | N/A | N/A | N/A | 1/1 |
| | | | | |
| 3/4 | 2/2 | N/A | N/A | _ |
| | | | | |
| 4/4 | 2/2 | 1/1 | 1/1 | 1/1 |
| 4/4 | N/A | 1/1 | 1/1 | 1/1 |
| 4/4 | 2/2 | N/A | N/A | 1/1 |
| 0.40/ | 1000/ | 1000/ | 1000/ | 75% |
| | Meeting (4) 4/4 | Audit Board Committee Meeting Meeting (4) (2) 4/4 N/A 4/4 N/A 4/4 N/A 4/4 N/A 4/4 N/A 4/4 N/A 3/4 2/2 4/4 N/A 4/4 2/2 4/4 N/A 4/4 2/2 4/4 2/2 4/4 2/2 | AuditRemunerationBoardCommitteeCommitteeMeetingMeetingMeeting(4)(2)(1)4/4N/A1/1N/AN/A4/4N/AN/A4/4N/AN/A3/42/2N/A4/42/21/14/4N/A1/1 | Audit Board MeetingAudit CommitteeRemuneration CommitteeNomination CommitteeMeeting (4)MeetingMeeting MeetingMeeting MeetingMeeting (1)(1)4/4N/A1/11/11/1-N/AN/AN/AN/A4/4N/AN/AN/AN/A4/4N/AN/AN/AN/A3/42/2N/AN/A4/42/21/11/14/42/2N/AN/A |

Directors' attendance at Board and other meetings in 2021 is as follows:

1. Dr. Lui Che-woo is the father of Mr. Francis Lui Yiu Tung, Mrs. Paddy Tang Lui Wai Yu and Mr. Alexander Lui Yiu Wah.

- 2. Mr. Francis Lui Yiu Tung is the son of Dr. Lui Che-woo, the younger brother of Mrs. Paddy Tang Lui Wai Yu and the elder brother of Mr. Alexander Lui Yiu Wah.
- 3. Mrs. Paddy Tang Lui Wai Yu is the daughter of Dr. Lui Che-woo, the elder sister of Mr. Francis Lui Yiu Tung and Mr. Alexander Lui Yiu Wah.
- 4. Mr. Alexander Lui Yiu Wah is the son of Dr. Lui Che-woo, the younger brother of Mr. Francis Lui Yiu Tung and Mrs. Paddy Tang Lui Wai Yu.

As at 22 March 2022

Appointment, Re-election and Removal All our NED and INEDs are appointed for a specified term of 3 years, subject to re-election by Shareholders at the annual general meeting of the Company.

In accordance with the Bye-laws of the Company, other than the Chairman and the Managing Director of the Company, one-third of the Board members for the time being (or the number nearest one-third) shall retire by rotation, but can stand for re-election, at each annual general meeting of the Company. At the forthcoming 2022 annual general meeting ("2022 AGM") of the Company, Mrs. Paddy Tang Lui Wai Yu and Mr. Alexander Lui Yiu Wah (both EDs) and Mr. Nip Yun Wing (INED) will retire by rotation and, being eligible, offer themselves for re-election.

Particulars of the said retiring Directors and the recommendation of the Board to the Shareholders to vote in favor of their re-election are set out in a circular accompanied with this annual report for being despatched to the Shareholders.

Confirmation of Independence The Board considers all of its INEDs independent in character and judgment as within the guidelines under Rule 3.13 of the Listing Rules. In reaching its determination, the Board has concluded that there are no relationships or circumstances that are likely to affect any INED's judgment. In accordance with Rule 3.13 of the Listing Rules, each of the 3 INEDs determined by the Board as independent has provided an annual written confirmation of his independence to the Company. The Company has identified its INEDs as such in all its corporate communications to the Shareholders.

Directors' Induction and Continuous Professional Development All Directors have participated in continuous professional development training (including attendance at external forums or briefing sessions, delivering of speeches and in-house seminars on the relevant topics) and have been provided with relevant reading materials to ensure they are apprised of the latest changes on the relevant laws, rules and regulations to further strengthen their knowledge and skills on their roles, functions and duties. The Company from time to time provides written training materials and organises seminars for the Directors on the latest development of the Listing Rules, applicable laws, rules and regulations relating to the Directors' duties and responsibilities.

During the year under review, the Company at its own expenses had provided Directors with written training materials for regulatory updates and arranged in-house seminar sessions conducted by qualified professionals for the Directors and the management of the Company to attend.

The Company has maintained records of training provided for each Director on the following subjects, summarized as follows:

- a. Law, rules and regulations/corporate governance
- b. Finance, economy, accounting or taxation

| Members of the Board | Training Subjects |
|--|-------------------|
| | |
| Executive Directors | |
| Lui Che-woo (Chairman & Managing Director) | a, b |
| Francis Lui Yiu Tung | a, b |
| Paddy Tang Lui Wai Yu | a, b |
| Alexander Lui Yiu Wah | a, b |
| Non-executive Director | |
| Moses Cheng Mo Chi | a, b |
| Independent Non-executive Directors | |
| William Yip Shue Lam | a, b |
| Wong Kwai Lam | a, b |
| Nip Yun Wing | a, b |

Model Code for Securities Transactions by Directors The Board has adopted a code for transactions in the Company's securities by Directors and their connected persons that complies with the Model Code for Securities Transactions by Directors of Listed Issuers ("Model Code") as set out in Appendix 10 of the Listing Rules. Having made specific enquiry of all Directors, each Director has confirmed that he or she has complied with the adopted code throughout the year ended 31 December 2021. The Company has also adopted written guidelines — on no less exacting terms than the Model Code — for transactions in the Company's securities by its certain employees.

Other than the continuing connected transactions disclosed in the Report of the Directors, none of the Directors had, at any time during the year and up to the date of this Report or at the balance sheet date, a material interest, directly or indirectly, in any significant transaction, arrangement and contract of significance with the Company or any of its subsidiaries.

Corporate Governance Functions A policy for the Corporate Governance Policy including all the required terms of reference stated in CP D.3.1 of the CG Code was adopted by the Board on 22 March 2012 and is subject to review annually. The Board is primarily responsible for determining the policy for the corporate governance of the Company and performing the following corporate governance duties as required under the CG Code:

- To develop and review the Company's policies and practices on corporate governance and make recommendations;
- To review and monitor the training and continuous professional development of Directors and senior management;

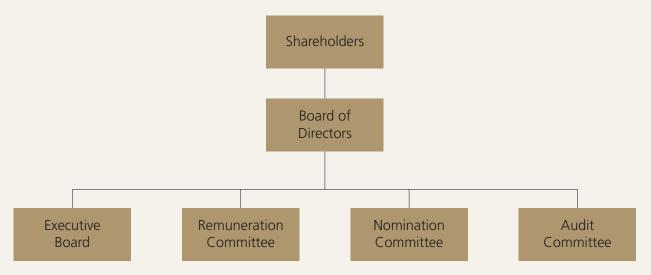
As at 22 March 2022

- To review and monitor the Group's policies and practices on compliance with all legal and regulatory requirements (where applicable);
- To develop, review and monitor the code of conduct and compliance manual (if any) applicable to employees and Directors of the Group; and
- To review the Group's compliance with the CG Code and disclosure requirements in the Corporate Governance Report.

During the year under review, the Board reviewed the Policy for Nomination of Directors ("Nomination Policy"), the Model Code, the Corporate Governance Policy, the Dividend Policy, the Shareholders Communication Policy and the amounts under the annual caps on continuing connected transactions of the Group, as well as the effectiveness and adequacy of the internal control and risk management systems (including ESG risks and opportunities) of the Company through the internal audit function and the Audit Committee. In August 2021, the Board has also reviewed the ESG governance and environmental targets of the Group in order to comply with the relevant provisions set out in the Environmental, Social and Governance Reporting Guide in Appendix 27 of the Listing Rules. The Company has also established an internal policy on handling of confidential and inside information, and securities transactions for all employees of the Group to comply with the requirements under Part XIVA of the Securities and Futures Ordinance when they are in possession of confidential and inside information in relation to the Group.

DELEGATION BY THE BOARD

The Board has set up 4 committees, namely, the Executive Board, the Remuneration Committee, the Nomination Committee and the Audit Committee, to assist it in carrying out its responsibilities. The structure of which is as follows:



Executive Board Within the clear guidelines which it sets, the Board has delegated to an executive board ("Executive Board") established by it, comprising all the EDs, authority to oversee the implementation of the Group's strategy set by the Board, monitor the Group's investment and trading performance as well as funding and finance requirements, and review management performance. The Board retains to itself authority on annual budgets and accounts, dividends, share capital, derivative transactions other than instruments incidental to its financing on normal and usual course of business, connected transactions and transactions requiring Shareholders' approval, and certain financing, acquisitions, disposals and operation issues above predetermined thresholds.

The Executive Board also meets regularly and operates as a general management committee under the direct authority of the Board. The Executive Board reports through the Chairman, who is also the Managing Director to the Board and circulates its resolutions and minutes of the Board or committees or general meetings to all Directors on a quarterly basis. The Executive Board sub-delegates day-to-day administration details to the management committees charged with specific operation tasks under the leadership of the Executive Board. Management, pursuant to the level of authority formally approved by the Executive Board, submit written proposals with detailed analysis on financial and commercial aspects and recommendations to the Executive Board for consideration and approval. When the matter exceeds the authority of the Executive Board or relates to any matters specifically reserved to the Board, it would be submitted to the Board for approval.

REMUNERATION OF DIRECTORS AND SENIOR MANAGEMENT

Remuneration Committee The Remuneration Committee currently comprises 3 members identified in the table on page 39 (Dr. William Yip Shue Lam, Dr. Lui Che-woo and Mr. Wong Kwai Lam) and is chaired by Dr. William Yip Shue Lam (INED). The Company Secretary acts as the secretary of the Remuneration Committee, who has kept full minutes of the Remuneration Committee meetings with drafts and final versions being circulated to members for their comments and records respectively within a reasonable time after the relevant meetings. The written terms of reference of the Remuneration Committee (in both English and Chinese versions) is available on the websites of the Company and HKEx respectively.

In accordance with its terms of reference, the Remuneration Committee:

- on 29 January 2021, reviewed and approved the 2020 year-end bonus paid to the EDs;
- on 16 March 2021, reviewed the level of Directors' fees for 2020 as well as remuneration packages of EDs (who also constituted senior management of the Company) for 2021;
- on 31 January 2022, reviewed and approved the 2021 year-end bonus paid to the EDs; and
- on 15 March 2022, reviewed the level of Directors' fees for 2021 as well as remuneration packages of EDs (who also constituted senior management of the Company) for 2022.

The Remuneration Committee's proposals on the EDs' remuneration packages and the Directors' fees for 2021 have been endorsed by the Board, and the proposed Directors' fees will be recommended for Shareholders' approval at the 2022 AGM. The Remuneration Committee submitted its written report and/or recommendations to the Board after its meeting.

No Director had participated in the determination of his or her own remuneration.

Details of Directors' emoluments and Five Highest Pay Individuals of the Group for the year ended 31 December 2021 are set out in notes 12(a) and 13 to the audited consolidated financial statements of the Group for the year ended 31 December 2021 ("2021 Financial Statements") respectively.

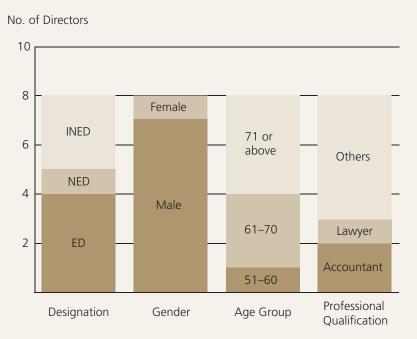
As at 22 March 2022

Nomination Committee The Nomination Committee currently comprises 3 members identified in the table on page 39 of whom 2 are INEDs (Dr. William Yip Shue Lam and Mr. Wong Kwai Lam) and is chaired by Dr. Lui Che-woo. The Company Secretary acts as the secretary of the Nomination Committee, who has kept full minutes of the Nomination Committee meetings with drafts and final versions being circulated to members for their comments and records respectively within a reasonable time after the relevant meetings.

The Nomination Committee is responsible for reviewing the structure, size and composition (including the skills, knowledge and experience) of the Board at least annually; making recommendations on any proposed changes to the Board to complement the Company's corporate strategy; identifying individuals suitably qualified to become members of the Board and selecting or making recommendations to the Board on the selection of individuals nominated for directorships; conducting assessment of the independence of each INED and the management of Board succession. In order to facilitate its functions for the nomination of procedures and the process and criteria to select and recommend candidates for directorship of the Company, the Nomination Policy had been adopted by the Board on 22 March 2012 and was revised in March 2013 and March 2019 to include the diversity of board members. The Company seeks to achieve board diversity through the consideration of a number of factors, including but not limited to gender, age, ethnicity, reputation for integrity, cultural and educational background, professional experience, skills, knowledge and other qualities relevant to duties of Directors. The Company will also take into consideration its own business model and specific needs from time to time in determining the optimum composition of the Board. The Nomination Committee will review the Nomination Policy, as appropriate, to ensure its continued effectiveness from time to time. The Nomination Committee is also responsible for assessing the independence of INEDs and reviewing their annual confirmation on their independence. The written terms of reference of the Nomination Committee (in both English and Chinese versions) is available on the websites of the Company and HKEx respectively.

In 2021, the Nomination Committee met once in March 2021 with all members attended. At its meeting held on 15 March 2022, the Nomination Committee reviewed the structure, size and composition of the Board (including the implementation and the effectiveness of the policy on board diversity); assessed the independence of all INEDs; and made recommendation to the Board on the retirement and re-appointment of Directors at the 2022 AGM. The Nomination Committee submitted its written report and/or recommendations to the Board after its meeting.

The diversity profile of the Board as at 22 March 2022 is as follows:



Audit Committee The Audit Committee is accountable to the Board and assists the Board to oversee the Company's financial reporting process and risk management (including ESG risks and opportunities) and internal control systems and to review the Group's interim and annual consolidated financial statements.

The Audit Committee currently comprises 1 NED (Dr. Moses Cheng Mo Chi) and 2 INEDs (Dr. William Yip Shue Lam and Mr. Nip Yun Wing), identified in the table on page 39 and is chaired by Dr. William Yip Shue Lam. The Company Secretary acts as the secretary of the Audit Committee, who has kept full minutes of the Audit Committee meetings with drafts and final versions being circulated to the members for their comment and records respectively within a reasonable time after the relevant meetings. Regular attendees at the Audit Committee meetings are the management of the Company responsible for the accounting and financial reporting function, head of the internal audit function, and the senior representatives of PwC as the external auditor.

In 2021, the Audit Committee met twice in March 2021 for reviewing the Group's 2020 annual results and financial statements and in August 2021 for reviewing the Group's 2021 interim results and financial statements. At its meeting on 15 March 2022, the Audit Committee reviewed the Group's annual results and financial statements for 2021, the effectiveness and adequacy of the risk management (including ESG risks) and internal control systems of the Group and the effectiveness of the Group's internal audit function. In each meeting, written reports and papers were received from PwC.

The written terms of reference of the Audit Committee was revised in December 2015 to include an ongoing responsibility to oversee the Company's risk management system. The revised written terms of reference of the Audit Committee (in both English and Chinese versions) is available on the websites of the Company and HKEx respectively.

The Audit Committee was satisfied with the independence of PwC during the year and has recommended the Board to propose for the re-appointment of PwC as the external auditor of the Company at the 2022 AGM. An analysis of the fees for 2021 paid to external auditor appears in note 10 to the 2021 Financial Statements.

Company Secretary The Company Secretary is a full time employee of the Company, who reports to the Chairman and assists the Board in ensuring effective information flow among Board members and that the Board policy and procedures including those on corporate governance matters are followed. The Company Secretary had complied with Rule 3.29 of the Listing Rules during the year under review.

AUDIT, INTERNAL CONTROL AND RISK MANAGEMENT

Financial Reporting The Board is accountable for the proper stewardship of the Group's affairs, and Directors acknowledge their responsibility for preparing the financial statements of the Company in accordance with generally accepted accounting standards in Hong Kong, the requirements of the Listing Rules and applicable laws as well as the integrity of the financial information so reported. Such responsibility is extended to cover not only the annual and interim reports but also announcements and other financial disclosures of the Company required under the Listing Rules. The external auditor has a primary responsibility for auditing and reporting on the financial statements and the Independent Auditor's Report to the Shareholders is set out on pages 64 to 68 of this annual report.

As at 22 March 2022

The management of individual businesses within the Group provides the Directors with such information and explanations necessary to enable them to make an informed assessment of the financial and other information put before the Board for approval. Starting from April 2012, the Company provided all Directors with monthly management key updates giving a balanced, clear and understandable assessment of the Company's performance, financial position and prospects to enable the Board as a whole and each Director to discharge their duties under Rule 3.08 and Chapter 13 of the Listing Rules.

The Group has adopted the going concern basis in preparing its financial statements.

Risk Management and Internal Control The Board acknowledges its responsibility for maintaining and reviewing the effectiveness of the Group's risk management and internal control systems on an ongoing basis.

The Group has a clear organizational structure with well-defined responsibilities, reporting lines and authority limits and budgetary controls for managers of operating divisions. Policies and procedures are in place to effect all material controls, including financial, operational and compliance controls.

Risk management strategies have been established to help individual operating divisions manage material risks facing by the Group (including but not limited to business, operation and ESG risks) and support the Board in discharging its corporate governance responsibilities. Risk assessment exercise is performed through questionnaires and interviews with the senior executives and function heads to identify and evaluate significant risks of the Group and the results of which are reported to the Board for considering any risk mitigation actions and controls through the Audit Committee. Appropriate risk mitigation actions are being taken to manage and control individual risks identified.

The Board, through the Audit Committee, has reviewed the Group's risk management system annually and internal control system semi-annually which are designed to manage rather to eliminate the risk of failure (including ESG risks) to achieve business objectives, and can only provide reasonable and not absolute assurance against material misstatement or loss. The Board's review also considered the adequacy of resources, staff qualifications and experience, training programs and budget of the Group's accounting, internal audit, financial reporting functions as well as those relating to the Group's ESG performance and reporting.

The Group's Internal Audit Department has been established to carry out the analysis and independent appraisal of the adequacy and effectiveness of the Group's risk management (including but not limited to business, operation and ESG risks) and internal control systems. Its audit work covers all material controls, including financial, operational and compliance controls.

The Chairman of the Audit Committee has open access to the head of Internal Audit Department. During the year 2021 and up to the date of the financial statements, there were no significant control failures or weaknesses, as the Internal Audit Department so reported to the Board through the Audit Committee.

COMMUNICATION WITH SHAREHOLDERS AND INVESTOR RELATIONS

The Board established a Shareholders Communication Policy in March 2012 setting out the principles of the Company in relation to its communication with the Shareholders, with the objective of ensuring the effective and timely dissemination of information to Shareholders at all times. In addition to sending annual reports, interim reports, circulars and notices to the Shareholders, the Company also makes sure these materials, which contain extensive information about the Group's activities, timely available for access by Shareholders on both the websites of the Company and HKEx. The Company's website at http://www.kwih.com is also an informative platform for investors and it contains a dedicated investor relations section offering timely and direct access to our financial reports, corporate announcements, press releases and other business information.

The Company has delegated its management specifically charged with investor relation functions. The Company responds to enquiries from Shareholders and investors on matters relating to the business of the Group in an informative and timely manner. Every year, upon announcing results, the Company holds a press conference/issue press release (where appropriate) and briefings with the investment community, and the EDs also have dialogues with institutional investors and financial analysts. In between times, the Company organizes site visits and meetings for reserved analysts in order to provide them with a comprehensive knowledge of our projects.

The Company received coverage and regular reports on its business and stock performance from leading financial commentators and analysts of local and international securities houses.

The Company encourages its Shareholders to attend annual general meetings and all its other shareholders' meetings to get informed of its progress and highlights. The Chairman of the Board and other Directors are available at these meetings to answer Shareholders' questions. Separate resolution is proposed at general meetings of the Company on each substantially separate issue, including the election of individual directors. All the resolutions proposed at the 2021 annual general meeting ("2021 AGM") were passed by way of poll in compliance with the Rule 13.39(4) of the Listing Rules. The Chairman of the 2021 AGM had at the meeting ensured that an explanation was provided for the detailed procedures for conducting a poll. The Company's branch share registrar and transfer office in Hong Kong had acted as the scrutineer for the vote-taking at the 2021 AGM, the voting results of which had been announced by the Company in accordance with Rule 2.07C of the Listing Rules on the websites of the Company and HKEx respectively. The Company had sent the notice of 2021 AGM to Shareholders more than 20 clear business days before the 2021 AGM. The Chairman of the 2022 AGM (and chairman of any other shareholders' meetings) will ensure that any vote of Shareholders at the 2022 AGM (and any other shareholders' meetings) will be taken by poll in compliance with the said Rule 13.39(4) of the Listing Rules.

SHAREHOLDERS' RIGHTS

Convening a special general meeting by shareholders Pursuant to the provisions of Section 74 of the Companies Act 1981 of Bermuda (as amended), a special general meeting may be convened by the Board of Directors upon requisition by any shareholder(s) holding not less than one-tenth of the paid up capital of the Company as at the date of the deposit carries the right of voting at general meetings of the Company. The requisition must state the purposes of the meeting, and must be signed by the relevant shareholder(s) and deposited at the principal place of business in Hong Kong of the Company. If the Board of Directors do not within twenty-one days from the date of the deposit of the requisition proceed duly to convene a meeting, the shareholder(s), or any of them representing more than one half of the total voting rights of all of them, may themselves convene a meeting, but any meeting so convened shall not be held after the expiration of three months from the said date.

As at 22 March 2022

Putting forward proposals at general meeting A shareholder shall make a written requisition to move a resolution at general meeting to the Board of Directors or the Company Secretary of the Company at the principal place of business in Hong Kong of the Company, specifying the shareholding information of the shareholder, his/her contact details and the proposal he/she intends to put forward at general meeting regarding any specified transaction/business and its supporting documents.

Proposal for election of Director If a shareholder intends to propose a person other than a retiring Director of the Company for election as Director, the procedures have been set out in the Company's website.

Enquiries to the Board Shareholders may put forward their enquiries about the Company to the Board of Directors at the Company's principal place of business in Hong Kong or by email through the Investor Relations of the Company.

CONSTITUTIONAL DOCUMENTS

The Company's Memorandum of Association and Bye-laws has been published on the websites of the Company and HKEx respectively. There have been no changes in the Company's Memorandum of Association and Bye-laws since the last alternation in June 2007.

COMPLIANCE WITH APPENDIX 14 OF THE LISTING RULES

The Board and the management of the Company are committed to the principles of observing good corporate governance consistent with prudent management and enhancement of shareholders' value. The full Board is entrusted with the overall responsibility of developing and ensuring adherence to the Corporate Governance Policy and the Shareholders Communication Policy. The Company is committed to maintaining high standards of corporate governance and enhancing corporate transparency and accountability.

Throughout the year ended 31 December 2021, the Company had complied with the applicable CPs of the CG Code as set out in Appendix 14 to the Listing Rules, apart from the following CPs:

CP A.2.1 — there was no separation of the roles of the Chairman and the Managing Director, both of the roles are currently undertaken by Dr. Lui Che-woo. The Board is of the view that the current management structure has been effective in facilitating the Company's operation and business development and that necessary checks and balances consistent with sound corporate governance practices are in place. The implementation of strategies and policies of the Board and the operations of each business unit are overseen and monitored by designated responsible EDs. The Board found that the current management had worked effectively in enabling it to discharge its responsibilities satisfactorily. In addition, all INEDs have contributed valuable views and proposals independently for the Board's deliberation and decisions.

CP A.4.2 — Given that the other Directors do retire by rotation in accordance with the Bye-laws of the Company and the Board considers that the Group is best served by not requiring the Chairman and the Managing Director to retire by rotation as his continuity in office is of considerable benefit to the Company and his leadership, vision and profound knowledge in the widespread geographical business of the Group is a valuable asset of the Company.

ENVIRONMENTAL AND SOCIAL MATTERS

The Company has complied with the relevant provisions set out in the Environmental, Social and Governance Reporting Guide in Appendix 27 of the Listing Rules for the financial year ended 31 December 2021 with details are set out in a separate Environmental, Social and Governance Report to be published on the websites of the Company at (http://www.kwih.com) and of HKEx at (http://www.hkexnews.hk) respectively in late April 2022.

Biographical Information of Directors

EXECUTIVE DIRECTORS

Dr. Lui Che-woo, GBM, MBE, JP, LLD, DSSc, DBA, aged 92, the founder of the Group, has been the Chairman since June 1989 and is presently the Chairman and the Managing Director, a member of the remuneration committee (ceased to act as the chairman on 22 March 2012 but remains as a member) as well as the chairman of the nomination committee (appointed on 22 March 2012) of the Company. Dr. Lui is also the chairman and an executive director of Galaxy Entertainment Group Limited. Save as disclosed herein, he has no previous directorships in other public listed companies in the last 3 years. He has over 50 years' experience in quarrying, construction materials and property development. He was the Founding Chairman of the Institute of Quarrying in the UK (Hong Kong Branch) and the Chairman of the Tung Wah Group of Hospitals (1981–1982). Dr. Lui is also the Founding Chairman of The Federation of Hong Kong Hotel Owners, the President of Tsim Sha Tsui East Property Developers Association, the Founding President of Hong Kong - Guangdong Economic Development Association and an Honorary President of the 8th Committee of Hong Kong – Shanghai Economic Development Association. Dr. Lui was appointed as a member of Steering Committee on MICE (Meetings, Incentives, Conventions and Exhibitions) from 2007 to 2019. Furthermore, Dr. Lui was a member of the 9th National Committee of the Chinese People's Political Consultative Conference, a member of the Selection Committee for the First Government of the HKSAR and a member of the Election Committee of the HKSAR in 1996. Dr. Lui has been elected as a member of the Election Committee of the HKSAR in 2001, 2006, 2011 and 2016. In 1995, an asteroid discovered by the Purple Mountain Observatory of the Chinese Academy of Sciences was named "Lui Che Woo Star". Dr. Lui was presented the Outstanding Contribution Award in Guangzhou in 1996. Dr. Lui was awarded the Gold Bauhinia Star by the Government of the HKSAR in July 2005. Dr. Lui was also awarded the Grand Bauhinia Medal by the Government of the HKSAR in June 2012. Dr. Lui was awarded Business Person of the Year 2007 by DHL/SCMP Hong Kong Business Awards and the Lifetime Achievement Award by American Academy of Hospitality Sciences of 2007 respectively. Dr. Lui was presented the Diamond Award by Macau Tatler and the Lifetime Achievement Award by All Leaders Publication Group Limited, both in 2011. Dr. Lui was awarded Asia Pacific Entrepreneurship Awards 2012 – Lifetime Achievement Award by Enterprise Asia in 2012 and Lifetime Achievement Award by Golden Horse Award of China Hotel in 2013. Dr. Lui was presented the Outstanding Contribution Award at the International Gaming Awards, as well as Entrepreneur of the Year at The Asian Awards in 2014. Dr. Lui was awarded the Lifetime Achievement Award and the Outstanding Leadership in Social Responsibility Award by the World Travel Awards in 2015 and 2018 respectively. In 2019, Dr. Lui was awarded as one of the 20 Persons in 20 Years: the Most Valuable Persons of Macao's Tourism and Leisure Industry from 1999 to 2019 by the Macau University of Science and Technology. He was recognized as one of Asia's Most Influential by Tatler Asia in 2021. Dr. Lui is also the Founder and Chairman of the Board of Governors cum Prize Council of the LUI Che Woo Prize - Prize for World Civilisation which established in Hong Kong in 2015 for promoting world civilization through sustainable development of the world, betterment of the welfare of mankind and promotion of positive life attitude and enhancement of positive energy. In addition, Dr. Lui is Honorary Trustee of Peking University, Founding Honorary Patron of The University of Hong Kong Foundation for Educational Development and Research, Member of the Board of Trustees of United College of the Chinese University of Hong Kong, Honorary Member of the Court of Hong Kong University of Science and Technology, Honorary Life Chairman of the Hong Kong Polytechnic University Foundation and Member of the Court of the Hong Kong Polytechnic University, Member of the Board of Directors of Fudan University and Life Honorary Chairman of Wuyi University Board of Trustees. Dr. Lui is the father of Mr. Francis Lui Yiu Tung, Mrs. Paddy Tang Lui Wai Yu and Mr. Alexander Lui Yiu Wah.

Mr. Francis Lui Yiu Tung, aged 66, joined K. Wah group in 1979. He has been an executive Director of the Company since June 1989. Mr. Lui is also the deputy chairman and a member of each of the executive board, nomination committee and remuneration committee as well as the chairman of corporate governance committee of Galaxy Entertainment Group Limited. Save as disclosed herein, he has no previous directorships in other public listed companies in the last 3 years. He holds a Bachelor of Science degree in civil engineering and a Master of Science degree in structural engineering from the University of California at Berkeley, USA. Mr. Lui is a member of the 13th National Committee of the Chinese People's Political Consultative Conference, a member of the Chief Executive Election Committee of the HKSAR and a member of the Chief Executive Election Committee, Tourism Development Committee and Cultural Consultative Committee of Macau SAR. He is also a Vice-Chair of the Council of the Macao Institute for Tourism Studies, a director of the 71st Term of Macao Chamber of Commerce, an Honorary Chairman of the 21st Term of Kiang Wu Hospital Charitable Association, a member of the 10th Standing Committee of the All-China Federation of Returned Overseas Chinese, an executive director of the Chamber of Tourism of the All-China Federation of Industry and Commerce, a Forever Honorary Chairman of the Association of Macau Travel Industry Professionals and Counsellor of Our Hong Kong Foundation. Mr. Lui was awarded the Medal of Merit - Tourism by Macau SAR in 2012 and Asia Pacific Entrepreneurship Awards 2014 - Entrepreneur of the Year by Enterprise Asia in 2014. In 2021, Mr. Lui received the insignia of Officer of the Order of Arts and Letters from the French Government and was named the most influential person in the Asian Gaming Power 50 list for the third consecutive year. Furthermore, Mr. Lui is the Honorary Citizen of each of Guangzhou City, Shenzhen City and Jiangmen City. Mr. Lui is the son of Dr. Lui Che-woo, the younger brother of Mrs. Paddy Tang Lui Wai Yu and the elder brother of Mr. Alexander Lui Yiu Wah.

Biographical Information of Directors

Mrs. Paddy Tang Lui Wai Yu, *BBS, JP*, aged 68, joined K. Wah group in 1980 and has been an executive Director of the Company since June 1989. She is also an executive director of Galaxy Entertainment Group Limited. Save as disclosed herein, she has no previous directorships in other public listed companies in the last 3 years. She holds a Bachelor of Commerce degree from McGill University, Canada and is a member of The Institute of Chartered Accountants in England and Wales. Ms. Lui has been elected as a member of the Shanghai Committee of the Chinese People's Political Consultative Conference in December 2012. She was appointed as a member of the Standing Committee on Company Law Reform, the Tourism Strategy Group, the Statistic Advisory Board, the Hong Kong Arts Development Council and the Board of Ocean Park Corporation and a non-executive director of the Mandatory Provident Fund Schemes Authority. Ms. Lui has been elected as a member of the Election Committee of the HKSAR since 1998. Ms. Lui is the daughter of Dr. Lui Che-woo and the elder sister of Mr. Francis Lui Yiu Tung and Mr. Alexander Lui Yiu Wah.

Mr. Alexander Lui Yiu Wah, aged 59, joined K. Wah group in 1984 and is presently the Managing Director of Hong Kong Properties of the Group. He has been an executive Director of the Company since April 2010. Mr. Lui is also a director of a number of affiliated companies of the Group. Save as disclosed herein, he has no previous directorships in other public listed companies in the last 3 years. He holds a Bachelor of Science degree in Industrial and Systems Engineering from the University of Southern California, USA. Mr. Lui was a committee member of Guangzhou Committee of the 11th Chinese People's Political Consultative Conference and has been again elected as a committee member of Guangzhou Committee of the 12th Chinese People's Political Consultative Conference in 2011. He was a committee member of Guangdong Provincial Committee of the 11th Chinese People's Political Consultative Conference on 14 January 2013 and has been again elected as a committee member of Guangdong Provincial Committee of the 12th Chinese People's Political Consultative Conference in January 2018. Mr. Lui was elected as a committee member of Jiangmen City Xinhui District Committee of the 13th Chinese People's Political Consultative Conference in 2006 and has been again elected as a committee member of Jiangmen City Xinhui District Committee of the 14th Chinese People's Political Consultative Conference in 2012. Mr. Lui was elected as the managing vice-chairman and director of the 5th Board of Directors of Guangzhou Municipal Committee Hong Kong Members Association in January 2013. Mr. Lui was re-appointed as the managing vice-chairman of the 6th Board of Directors of Guangzhou Overseas Friendship-Liaison Association on 26 March 2013. Mr. Lui has been appointed as the deputy chairman (vice president) of the Guangdong Federation of Industry and Commerce in PRC for the years from 2012 to 2017. Mr. Lui has been appointed as a member of Hong Kong CPPCC (Provincial) Members Association Limited on 17 April 2013. In August 2014, Mr. Lui was appointed as a director of the 3rd Board of Directors of the Association of The Hong Kong Members of Guangdong's Chinese People's Political Consultative Conference Committees. He was appointed as the executive vice-chairman of Hong Kong Guang Fo Zhao Fraternity Association (2014 - 2017). In December 2015, Mr. Lui was appointed as the managing director of the 7th Board of Directors of Guangdong Overseas Friendship Association. In December 2016, Mr. Lui was appointed as the managing vice-chairman of the 1st Board of Directors of Hong Kong Guangdong Youth Association. In October 2019, Mr. Lui has been re-appointed as the managing vice-chairman of the 2nd Board of Directors of Hong Kong Guangdong Youth Association. He is the honorary vice president of Hong Kong Guangdong Community Organisations and was appointed as the vice president on 1 July 2017. In October 2017, he was appointed as the honorary advisor of Guangdong - Hong Kong - Macau Greater Bay Area Youth Association. In December 2017, he was awarded the honorable president of the 1st Council of Pengjiang Overseas Youth Association. In March 2018, he was appointed as the managing vice-chairman and a managing director of the 2nd Executive Committee of Hong Kong Federation of Guangzhou Associations and the honorary advisor of China (Guangdong) Pilot Free Trade Zone – Henggin New Area of Zhuhai. He was also appointed as the honorary president of GMC Hong Kong Members Association on 15 November 2018. He has been appointed as the honorary chairman of the 3rd Members Association of Xinhui District Daze Town on 19 December 2019. He is the First Vice-President of The Hong Kong Real Property Federation. He has been a member of the board of directors of The Real Estate Developers Association of Hong Kong since 1999. Mr. Lui has been appointed as a director of Business & Professionals Federation of Hong Kong since 27 September 2002 and was re-elected as a member of the executive committee in September 2015. He was a member of The Appeal Panel on Housing, Hong Kong during the period from 1 July 2002 to 31 March 2008. He was a member of Estate Agents Authority (EAA) from 2008 to October 2014. Mr. Lui is the son of Dr. Lui Che-woo, the younger brother of Mr. Francis Lui Yiu Tung and Mrs. Paddy Tang Lui Wai Yu.

NON-EXECUTIVE DIRECTOR

Dr. Moses Cheng Mo Chi, GBM, GBS, OBE, JP, aged 72, has been a non-executive Director of the Company since August 2009. He has been appointed as a member of the audit committee of the Company with effect from 31 July 2015. Dr. Cheng is a practising solicitor and a consultant of P.C. Woo & Co., a Hong Kong firm of solicitors, after serving as its senior partner from 1994 to 2015. He was also the founding chairman of The Hong Kong Institute of Directors of which he is now the Honorary President and Chairman Emeritus. Dr. Cheng was a member of the Legislative Council of Hong Kong and the chairmen of the Insurance Authority, the Main Board Listing Committee and the Growth Enterprise Market Listing Committee of the HK Stock Exchange and a remuneration committee member of The Financial Reporting Council in Hong Kong. Dr. Cheng is currently an independent non-executive director in China Mobile Limited, China Resources Beer (Holdings) Company Limited, Guangdong Investment Limited, Liu Chong Hing Investment Limited, The Hong Kong and China Gas Company Limited and Towngas Smart Energy Company Limited (formerly known as Towngas China Company Limited), all being public listed companies on the Main Board of the HK Stock Exchange. He is also a non-executive director in Tian An China Investments Company Limited (a public listed company on the Main Board of the HK Stock Exchange). Dr. Cheng had retired as a non-executive director of Kader Holdings Company Limited (a public listed company on the Main Board of the HK Stock Exchange) with effect from 1 May 2019. He had ceased as an independent non-executive director of OTC Clearing Hong Kong Limited (a subsidiary of Hong Kong Exchanges and Clearing Limited) with effect from 1 July 2019. Save as disclosed herein, he has no previous directorships in other public listed companies in the last 3 years. Dr. Cheng was awarded the Grand Bauhinia Medal by the Government of the HKSAR in July 2016.

INDEPENDENT NON-EXECUTIVE DIRECTORS

Dr. William Yip Shue Lam, LLD, aged 84, has been an independent non-executive Director and the chairman of the audit committee since June 2008 as well as the chairman of the remuneration committee and a member of the nomination committee (both appointed on 22 March 2012) of the Company. He holds a Bachelor of Arts degree and an honorary Doctor of Laws degree from the Concordia University, Canada. He is the founder and the chairman of Canada Land Limited ("Canada Land") since 1972. Canada Land engaged in real estate development and tourist attraction business, listed in 1994 on the Australian Stock Exchange and was privatized in May 2013. He remains as the chairman of Canada Land. Dr. Yip is also an independent non-executive director of Galaxy Entertainment Group Limited. Save as disclosed herein, he has no previous directorships in other public listed companies in the last 3 years. Dr. Yip was also the chairman of Cantravel Limited, Guangzhou since 1996, became a director in October 2013 and elected the chairman in December 2019 again. Dr. Yip has been active in public services and has been appointed as an Honorary Standing Committee Member of The Chinese General Chamber of Commerce (November 2012 - October 2022) and the President of Concordia University Hong Kong Foundation Limited and chairman of Board of Governors, Canadian University Association in Hong Kong. He had been the President (1998 - 2000) and currently the member of the Board of Governors of The Canadian Chamber of Commerce in Hong Kong, and the Fellow Member of The Hong Kong Institute of Directors. In addition, Dr. Yip has been elected a Guangzhou Municipal Honorable Citizen.

Biographical Information of Directors

Mr. Wong Kwai Lam, aged 72, has been appointed as an independent non-executive Director and a member of the remuneration committee since August 2011 as well as a member of the nomination committee (appointed in March 2012) of the Company. Mr. Wong obtained a degree of Bachelor of Arts from The Chinese University of Hong Kong ("CUHK") in 1972 and a Ph. D from Leicester University, England in 1977. He has over 30 years of experience in the commercial and investment banking industry. He worked with Merrill Lynch (Asia Pacific) Limited ("Merrill Lynch") from May 1993 to August 2009 where he served as a managing director in the Asia investment banking division since January 1995. Mr. Wong was appointed as a senior client advisor to Merrill Lynch in September 2009 and served in that position for one year. In his 17 years of experience in various senior positions with Merrill Lynch, Mr. Wong's responsibilities included, among others, managing the overall business of its Asia investment banking division from March 2003 to May 2005. Prior to joining Merrill Lynch, Mr. Wong had been a director in the investment banking division of CS First Boston (Hong Kong) Limited and a director and the head of primary market in Standard Chartered Asia Limited. Mr. Wong is currently the chairman of IncitAdv Consultants Limited. Mr. Wong has been appointed as a member of the investment sub-committee and a vice chairman of the Board of Trustees of New Asia College of CUHK. He was appointed as a member of the Advisory Board of Continuing and Professional Studies of CUHK with effect from August 2017. Mr. Wong is an independent non-executive director and a member of the audit committee and designated (finance) committee of ARA Asset Management (Prosperity) Limited as the manager of Prosperity Real Estate Investment Trust (a publicly-listed company on the Main Board of the HK Stock Exchange). In April 2013, Mr. Wong was also appointed as an independent non-executive director of Langham Hospitality Investments and Langham Hospitality Investments Limited ("LHIL") (a publicly-listed company on the Main Board of the HK Stock Exchange) and LHIL Manager Limited ("LHIL Manager") which is the trustee-manager of Langham Hospitality Investments. Mr. Wong is the chairman of the audit committees of LHIL and LHIL Manager, and a member of the remuneration committee and nomination committee of LHIL. In December 2015, Mr. Wong has been appointed as an independent non-executive director of both Hutchison Port Holdings Trust ("HPH Trust") (a company listed in Singapore) and Hutchison Port Holdings Management Pte. Limited (as the trustee-manager of HPH Trust). In May 2020, he has been appointed as an independent non-executive director and a member of the audit committee and the remuneration committee of CK Hutchison Holdings Limited (a publicly-listed company on the Main Board of the HK Stock Exchange); and he served as a member of its nomination committee from May to November 2020. In addition, Mr. Wong has been appointed as a director of CUHK Medical Centre Limited effective in February 2016. Mr. Wong has also been appointed as the chairman and director of Hong Kong Grand Opera Company Limited in August 2019. Mr. Wong was appointed as the Chairman of the Chamber of Hong Kong Listed Companies from 4 June 2019 to 29 June 2021 and has been appointed as its advisor in September 2021. He was formerly a member of the Advisory Committee to the Securities and Futures Commission in Hong Kong, a member of the Real Estate Investment Trust (REIT) Committee of the Securities and Futures Commission in Hong Kong and a member of the China Committee to the Hong Kong Trade Development Council. Mr. Wong has ceased as an independent non-executive director and chairman of the remuneration and appraisal committee and a member of the audit committee of China Merchants Bank Co., Ltd. (a public listed company on the Main Board of the HK Stock Exchange and The Shanghai Stock Exchange) on 30 November 2018. He has ceased as a director and the chairman of Opera Hong Kong Limited on 14 March 2019. He has ceased as a member of the Hospital Governing Committee of The Prince of Wales Hospital, Hong Kong on 31 March 2021. Save as disclosed herein, he has no previous directorships in other publiclylisted companies in the last 3 years.

Mr. Nip Yun Wing, aged 68, has been appointed as an independent non-executive Director of the Company since July 2019. He has been appointed as a member of the audit committee of the Company with effect from 1 March 2020. Mr. Nip holds a Master of Business Administration degree from The Chinese University of Hong Kong and is a fellow of the Hong Kong Institute of Certified Public Accountants. Mr. Nip has extensive experience in corporate finance, investment and management. He was an executive director and chief financial officer of China Overseas Land & Investment Limited (Stock Code: 00688) from 17 August 2009 and retired on 3 April 2018. Mr. Nip ceased as an independent non-executive director, the chairman and a member of the audit committee and a member of the nomination committee of Shenzhen International Holdings Limited (Stock Code: 00152) with effect from 12 June 2020. Both companies are public listed companies on the Main Board of the HK Stock Exchange. Save as disclosed herein, he has no previous directorships in other public listed companies in the last 3 years.

SENIOR MANAGEMENT

Assisted by head of departments, the executive Directors are under the direct responsibilities for the business and operations of the Group and the executive Directors are therefore regarded as the senior management of the Company.

Report of the Directors

The Directors have pleasure in presenting to the shareholders of the Company ("Shareholders") their report together with the audited consolidated financial statements of the Company and its subsidiaries (collectively the "Group") for the year ended 31 December 2021 ("2021 Financial Statements").

PRINCIPAL ACTIVITIES AND BUSINESS REVIEW

The principal activity of the Company is investment holding. Our principal subsidiaries, joint ventures and associated companies are primarily engaged in property development and property investment in Hong Kong and Mainland China, and their activities are set out in note 44 to the 2021 Financial Statements.

Further discussion and analysis of these activities, including a fair review of the Group's business and a discussion of the principal risks and uncertainties facing by the Group, particulars of important events affecting the Group that have occurred since the end of the financial year ended 31 December 2021, and an indication of likely future development in the Group's business, can be founded in the sections headed "Five Years Summary", "Statement from the Chairman", "Management Discussion and Analysis", "Environmental, Social and Governance Policies", "Investor Relations" and "Corporate Governance Report" of this annual report as well as the Environmental, Social and Governance Report available on the websites of both Hong Kong Exchanges and Clearing Limited and the Company. The above sections form part of this Report of the Directors.

RESULTS AND APPROPRIATIONS

The 2021 Financial Statements on pages 69 to 138 of this annual report set out the results of the Group for the year ended 31 December 2021.

An interim cash dividend of HK\$0.07 per ordinary share of the Company ("Share") was paid during the year. The Board recommends the payment of a final cash dividend of HK\$0.14 per Share. Together with the interim dividend paid, the total dividends per Share for the year amount to HK\$0.21 (2020: HK\$0.21 per Share). Details of dividends are set out in note 16 to the 2021 Financial Statements.

DIVIDEND POLICY

The Board had adopted a dividend policy on 20 March 2019 that, in deciding whether to propose a dividend and the amount, if applicable, the Board shall take into account (i) the Group's actual and expected operating results; (ii) the Group's working capital requirements and future investment opportunities; (iii) the Group's financial and liquidity position; (iv) any statutory and contractual restrictions on payment of dividends; and (v) any other factors that the Board considers relevant.

SHARES ISSUED

Note 29 to the 2021 Financial Statements contains details of the shares issued by the Company during the year and the increase in issued share capital of the Company during the year was due to exercise of options.

DEALINGS IN LISTED SECURITIES

Neither the Company nor any of its subsidiaries has purchased, sold or redeemed any listed securities of the Company during the year.

EQUITY-LINKED AGREEMENTS

Save for the share option schemes described below, the Group has not entered into any equity-linked agreements during the year.

Report of the Directors

DISTRIBUTABLE RESERVES

The distributable reserves of the Company as at 31 December 2021, calculated under Companies Act 1981 of Bermuda, amounted to HK\$1,707,866,000 (2020: HK\$1,367,327,000).

DONATIONS

During the year, the Group made charitable donations amounting to HK\$8,769,000 (2020: HK\$7,550,000).

SIGNIFICANT PROPERTIES

Details of the significant properties held by the Group as at 31 December 2021 for investment and development purposes are set out on pages 139 to 140 of this annual report.

DIRECTORS

The Directors of the Company who served during the year and up to the date of this Report of the Directors were Dr. Lui Che-woo, Mr. Francis Lui Yiu Tung, Mrs. Paddy Tang Lui Wai Yu, Mr. Alexander Lui Yiu Wah, Dr. Moses Cheng Mo Chi, Dr. William Yip Shue Lam, Mr. Wong Kwai Lam and Mr. Nip Yun Wing.

Biographical details of the current Directors are set out on pages 49 to 52 of this annual report.

In accordance with bye-laws 109(A) and 189(viii) of the Bye-laws of the Company, Mrs. Paddy Tang Lui Wai Yu, Mr. Alexander Lui Yiu Wah and Mr. Nip Yun Wing will retire by rotation at the forthcoming 2022 annual general meeting of the Company ("2022 AGM") and, being eligible, offer themselves for re-election at the 2022 AGM.

None of the Directors proposed for re-election has a service contract with the Company or any of its subsidiaries which is not determinable within one year without payment of compensation (other than statutory compensation).

Subject to the approval of Shareholders at the 2022 AGM, the following fees in respect of the year ended 31 December 2021 will be paid to the Directors:

| | Chairman HK\$ | Member HK\$ |
|------------------------|------------------|----------------|
| Board | 232,000 | 200,000 |
| Audit Committee | 146,000 | 125,000 |
| Remuneration Committee | 60,000 | 50,000 |
| Nomination Committee | 60,000 | 50,000 |

DIRECTORS' EMOLUMENTS

The emoluments of the Directors of the Company (including executive Directors, non-executive Director and independent non-executive Directors) on a named basis are set out in note 12(a) to the 2021 Financial Statements.

PERMITTED INDEMNITY PROVISION

A permitted indemnity provision for the benefit of the Directors and officers is currently in force and was in force throughout the financial year. The Company has taken out and maintained appropriate directors' and officers' liability insurance cover in respect of potential legal actions against their risks and exposure arising from the Group's business and activities.

DIRECTORS' MATERIAL INTERESTS IN TRANSACTIONS, ARRANGEMENTS AND CONTRACTS

Save as disclosed in this Report of the Directors, no other significant transactions, arrangements and contracts of significance in relation to the Group's business, to which the Company or its subsidiaries was a party and in which a Director or his or her connected entity has or had a material beneficial interest, whether directly or indirectly, subsisted as at 31 December 2021 or at any time during the year.

DIRECTORS' INTERESTS IN SECURITIES AND UNDERLYING SHARES

As of 31 December 2021, the interests and short positions of each Director in the Shares, underlying Shares and debentures of the Company or any of its specified undertakings or its other associated corporations (within the meaning of Part XV of the Securities and Futures Ordinance ("SFO")), if any, and the details of any right to subscribe for Shares and of the exercise of such rights, as required to be notified to the Company and The Stock Exchange of Hong Kong Limited ("HK Stock Exchange") pursuant to Divisions 7 and 8 of Part XV of the SFO (including interests and short positions, if any, which they were taken or deemed to have under such provisions of the SFO) or as recorded in the register of the Company and the HK Stock Exchange pursuant to the Model Code for Securities Transactions by Directors of Listed Issuers as set out in Appendix 10 of the Rules Governing the Listing of Securities ("Listing Rules") on the HK Stock Exchange, were as follows:

| | Ν | Number of Shares (including Underlying Shares) Held | | | | |
|-----------------------|-----------------------|---|------------------------|------------------------------|---------------|---|
| Name of Directors | Personal Interests | Family Interests | Corporate Interests | Other Interests | Total | Approximate % of Issued Share Capital |
| Lui Che-woo | 31,005,941 | 8,317,120(1) | 334,612,213(2) | 1,668,941,769 ⁽³⁾ | 2,042,877,043 | 65.26 |
| Francis Lui Yiu Tung | 11,138,035 | - | - | 1,668,941,769 ⁽³⁾ | 1,680,079,804 | 53.67 |
| Paddy Tang Lui Wai Yu | 27,957,605 | - | 210,000(4) | 1,668,941,769 ⁽³⁾ | 1,697,109,374 | 54.22 |
| Alexander Lui Yiu Wah | 20,151,428 | - | 4,005,183(5) | 1,668,941,769 ⁽³⁾ | 1,693,098,380 | 54.09 |
| Moses Cheng Mo Chi | 849,175 | - | - | - | 849,175 | 0.03 |
| William Yip Shue Lam | 1,052,726 | - | - | - | 1,052,726 | 0.03 |
| Wong Kwai Lam | 1,040,000 | - | - | - | 1,040,000 | 0.03 |
| Nip Yun Wing | 160,000 | - | - | - | 160,000 | 0.01 |

(A) Ordinary Shares

Unless otherwise stated, all personal interests stated above were held by the respective Directors in the capacity of beneficial owners.

Notes:

- (1) Dr. Lui Che-woo is deemed to be interested in 8,317,120 Shares through the interests of his spouse.
- (2) Such Shares are held by companies which are controlled by Dr. Lui Che-woo.
- (3) Such interests in the Shares are indirectly held by a company which is the trustee of a discretionary family trust established by Dr. Lui Che-woo as settlor. Dr. Lui Che-woo, Mr. Francis Lui Yiu Tung, Mrs. Paddy Tang Lui Wai Yu and Mr. Alexander Lui Yiu Wah are deemed to be interested in those Shares by virtue of being the discretionary beneficiaries of the discretionary family trust.
- (4) Such Shares are held by a company controlled by Mrs. Paddy Tang Lui Wai Yu.
- (5) Such Shares are held by a company controlled by Mr. Alexander Lui Yiu Wah.

Report of the Directors

(B) Underlying Shares – Share Options

Details are set out in the SHARE OPTION SCHEMES section below.

All the interests stated above represent long positions.

Dr. Lui Che-woo, Mr. Francis Lui Yiu Tung, Mrs. Paddy Tang Lui Wai Yu and Mr. Alexander Lui Yiu Wah, by virtue of their deemed interests in the Shares as described in Note (3) above and as Directors of the Company, are deemed to be interested in the issued share capital of every subsidiary, joint venture and associated company of the Company held through the Company under the provision of the SFO.

Save as disclosed above, as of 31 December 2021, none of the Directors had any interests or short positions in the Shares, underlying Shares and debentures of the Company or any of its specified undertakings or its other associated corporations (within the meaning of Part XV of the SFO).

SUBSTANTIAL SHAREHOLDERS' INTERESTS

As of 31 December 2021, the interests of every person (not being a Director or chief executive of the Company) in the Shares and underlying Shares of the Company as recorded in the register required to be kept by the Company under section 336 of the SFO or as otherwise notified to the Company and the HK Stock Exchange were as follows:

| Name of Shareholders | Capacity | Number of Shares Held (Long Position) | Approximate % of Issued Share Capital |
|---|------------------------|---|---|
| | cupacity | (Long Fosicion) | Share capital |
| HSBC International Trustee Limited ⁽¹⁾ | Trustee | 1,670,183,737 | 53.35 |
| CWL Assets (PTC) Limited | Trustee | 1,668,941,769 | 53.32 |
| Super Focus Company Limited | Beneficial owner | 1,120,247,673 | 35.79 |
| Star II Limited | Interest of controlled | 264,752,460 | 8.46 |
| | corporation | | |
| Favor Right Investments Limited | Beneficial owner | 229,857,444 | 7.34 |
| Lui Che Woo Foundation Limited | Beneficial owner | 206,285,639 | 6.59 |
| Premium Capital Profits Limited | Beneficial owner | 184,229,079 | 5.89 |

Note:

(1) HSBC International Trustee Limited is the trustee of a trust established by Dr. Lui Che-woo as the settlor, was interested in 1,668,941,769 Shares of the Company.

There was duplication of interests of 1,668,941,769 Shares among Dr. Lui Che-woo, Mr. Francis Lui Yiu Tung, Mrs. Paddy Tang Lui Wai Yu, Mr. Alexander Lui Yiu Wah, HSBC International Trustee Limited and CWL Assets (PTC) Limited. Of these Shares, 1,120,247,673 Shares were interested by Super Focus Company Limited, 54,084,192 Shares were interested by Best Chance Investments Ltd., 229,857,444 Shares were interested by Favor Right Investments Limited, 184,229,079 Shares were interested between Premium Capital Profits Limited and Star II Limited and 80,523,381 Shares were interested between Mark Liaison Limited and Star II Limited.

Save as disclosed above, as of 31 December 2021 the Company had not been notified by any persons who had interests or short positions in the Shares or underlying Shares of the Company which would fall to be disclosed to the Company under Divisions 2 and 3 of Part XV of the SFO.

SHARE OPTION SCHEMES

A new share option scheme of the Company ("Share Option Scheme") was approved and adopted by the Shareholders at its annual general meeting held on 9 June 2021 in replacement of the existing share option scheme adopted on 20 June 2011 ("2011 Share Option Scheme") to the effect that no further options of the Company shall be offered or granted under the 2011 Share Option Scheme, but the options which had already been granted and remain outstanding shall continue to be valid and exercisable in accordance with their terms of issue.

A summary of the Share Option Scheme is set out below:

(1) Purposes

- (i) to attract and retain the best quality personnel for the development of the Company's businesses;
- (ii) to provide additional incentives to employees, consultants, agents, representatives, advisers, suppliers of goods or services, customers, contractors, business allies and joint venture partners; and
- (iii) to promote the long term financial success of the Company by aligning the interests of option holders to Shareholders.

(2) Participants

- (i) any person employed (on a full-time or part-time basis) by the Company or any affiliate and any person who is a senior executive or director (whether executive or non-executive) of the Company or any affiliate; or
- (ii) any consultants, agents, representatives or advisers of the Company or any affiliate; or
- (iii) any persons who provide goods or services to the Company or any affiliate; or
- (iv) any customers or contractors of the Company or any affiliate; or
- (v) any business allies or joint venture partners of the Company or any affiliate; or
- (vi) any trustee of any trust established for the benefit of employees; or
- (vii) in relation to any of the above qualifying grantee who is an individual, a trust solely for the benefit of the qualifying grantee or his immediate family members, and companies controlled solely by the qualifying grantee or his immediate family members.

"Affiliate" means any company which is (a) a holding company of the Company; or (b) a subsidiary of a holding company of the Company; or (c) a subsidiary of the Company; or (d) a controlling shareholder of the Company; or (e) a company controlled by a controlling shareholder of the Company; or (f) a company controlled by the Company; or (g) an associated company of a holding company of the Company; or (h) an associated company of the Company.

(3) Total number of Shares available for issue

Mandate Limit – Subject to the paragraph below, the total number of Shares which may be issued upon exercise of all options to be granted under the Share Option Scheme and any other schemes of the Company must not in aggregate exceed 10% of the Shares in issue as of 9 June 2021, being 312,697,461 Shares.

Report of the Directors

Overriding Limit – The Company may by ordinary resolutions of the Shareholders refresh the Mandate Limit as referred to in the above paragraph provided that the Company shall issue a circular in accordance with and containing such information as required under the Listing Rules to the Shareholders before such approval is sought. The overriding limit on the number of Shares which may be issued upon exercise of all outstanding options granted and yet to be exercised under the Share Option Scheme and any other schemes of the Company must not exceed 30% of the Shares in issue from time to time.

As of the date of this annual report, no option was granted under the Share Option Scheme, the total number of Shares available for issue under the Share Option Scheme was 312,697,461, which represented approximately 9.98% of the issued share capital of the Company on that date.

(4) Maximum entitlement of each participant

The total number of Shares issued and to be issued upon exercise of options (including both exercised and outstanding options) in any 12-month period granted to each participant must not exceed 1% of the Shares in issue. However, subject to separate approval by the Shareholders in general meeting with the relevant participant and his close associates (as defined in the Listing Rules) abstaining from voting and provided that the Company shall issue a circular in accordance with and containing such information as required under the Listing Rules to Shareholders before such approval is sought, the Company may grant a participant options which would exceed the aforesaid limit.

(5) Option period

The period during which an option may be exercised as determined by the Board in its absolute discretion at the time of grant, save that such period must not exceed 10 years from the date of grant of the relevant option.

(6) Minimum period for which an option must be held before it is vested

The minimum period, if any, for which an option must be held before it is vested shall be determined by the Board in its absolute discretion. The Share Option Scheme itself does not specify any minimum holding period.

(7) Payment on acceptance of the option

HK\$1.00 is payable by the grantee to the Company on acceptance of the option offer. An offer must be accepted within 14 days from the date of offer (or such longer period as the Board may specify in writing).

(8) Basis of determining the subscription price

The subscription price shall be determined by the Board in its absolute discretion at the time of grant of the relevant option but shall not be less than the highest of:

- (i) the closing price of the Shares as stated in the HK Stock Exchange's daily quotation sheet on the date of grant;
- (ii) the average closing price of the Shares as stated in the HK Stock Exchange's daily quotation sheet for the five (5) business days immediately preceding the date of grant; and
- (iii) the nominal value of a Share.

(9) Effects of re-organisation of capital structure

In the event of any alteration in the capital structure of the Company whilst any option remains exercisable, whether by way of a capitalization of profits or reserves (other than pursuant to a scrip dividend scheme), rights issue, consolidation or subdivision of shares or reduction of capital, such corresponding alterations (if any) shall be made to: (a) the number and/or nominal amount of Shares subject to the option so far as unexercised; and/or (b) the subscription price; and/or (c) the maximum number of Shares subject to the Share Option Scheme, as the auditors for the time being the Company shall certify in writing to the Board to be in their opinion fair and reasonable (except in the case of a capitalization issue where no such certification shall be required), provided that: (i) any such alterations shall be made on the basis that the aggregate subscription price payable by an option holder on the full exercise of any option shall remain as nearly as possible the same (but shall not be greater than) it was before such event; (ii) no such alterations shall be made the effect of which would be to enable a Share to be issued at less than its nominal value; and (iii) no such alterations shall be made the effect of which would be to increase the proportion of the issued share capital of the Company for which any option holder is entitled to subscribe pursuant to the options held by him.

(10) The remaining life of the Share Option Scheme

The life span of the Share Option Scheme is 10 years commencing from 9 June 2021 and will expire on 8 June 2031.

Except for the number of the options that may be granted and the expiry date of the Share Option Scheme, the terms of the Share Option Scheme and the 2011 Share Option Scheme are the same in all material aspects. A summary of those terms applicable to the outstanding share options of 2011 Share Option Scheme has been disclosed in the Company's 2020 Annual Report.

No option was granted under the Share Option Scheme since its adoption on 9 June 2021. Accordingly, as at 31 December 2021, there was no option outstanding under the Share Option Scheme.

Particulars of the movement of the options held by each of the Directors, the employees and consultants of the Company and its affiliates and other qualifying grantees in aggregate under the 2011 Share Option Scheme during the year ended 31 December 2021, were as follows:

| | Number of options | | | | | | | |
|--------------------------|-------------------|------------------------------|---------------------------------|------------------------------|---|--------------------------------|--|-------------------------|
| Holders | Date of grant | Held at 1 January 2021 | Exercised during the year | Lapsed during the year | Re- categorized during the year ^(a) | Held at 31 December 2021 | Exercise price per Share (HK\$) | Exercise period |
| Lui Che-woo | 21 Jan 2016 | 2,800,000 | (2,800,000) ^(b) | _ | _ | - | 2.796 | 21 Jan 2017–20 Jan 2022 |
| | 17 Jul 2017 | 2,900,000 | - | - | - | 2,900,000 | 4.760 | 17 Jul 2018–16 Jul 2023 |
| | 18 Jul 2018 | 3,000,000 | - | - | - | 3,000,000 | 4.520 | 18 Jul 2019–17 Jul 2024 |
| | 15 Jul 2020 | 3,100,000 | - | - | - | 3,100,000 | 3.462 | 15 Jul 2021–14 Jul 2026 |
| Francis Lui Yiu Tung | 21 Jan 2016 | 1,300,000 | _ | _ | _ | 1,300,000 | 2.796 | 21 Jan 2017–20 Jan 2022 |
| 5 | 17 Jul 2017 | 1,300,000 | - | - | - | 1,300,000 | 4.760 | 17 Jul 2018–16 Jul 2023 |
| | 18 Jul 2018 | 1,300,000 | - | - | - | 1,300,000 | 4.520 | 18 Jul 2019–17 Jul 2024 |
| | 15 Jul 2020 | 1,300,000 | - | - | - | 1,300,000 | 3.462 | 15 Jul 2021–14 Jul 2026 |
| Paddy Tang Lui Wai Yu | 21 Jan 2016 | 1,000,000 | - | _ | - | 1,000,000 | 2.796 | 21 Jan 2017–20 Jan 2022 |
| , , | 17 Jul 2017 | 2,900,000 | - | - | - | 2,900,000 | 4.760 | 17 Jul 2018–16 Jul 2023 |
| | 18 Jul 2018 | 3,000,000 | - | - | - | 3,000,000 | 4.520 | 18 Jul 2019–17 Jul 2024 |
| | 15 Jul 2020 | 3,100,000 | - | - | - | 3,100,000 | 3.462 | 15 Jul 2021–14 Jul 2026 |
| Alexander Lui Yiu Wah | 21 Jan 2016 | 2,800,000 | - | _ | - | 2,800,000 | 2.796 | 21 Jan 2017–20 Jan 2022 |
| | 17 Jul 2017 | 2,900,000 | - | - | - | 2,900,000 | 4.760 | 17 Jul 2018–16 Jul 2023 |
| | 18 Jul 2018 | 3,000,000 | - | - | - | 3,000,000 | 4.520 | 18 Jul 2019–17 Jul 2024 |
| | 15 Jul 2020 | 3,100,000 | - | - | - | 3,100,000 | 3.462 | 15 Jul 2021-14 Jul 2026 |
| Moses Cheng Mo Chi | 21 Jan 2016 | 160,000 | (160,000) ^(b) | _ | - | - | 2.796 | 21 Jan 2017–20 Jan 2022 |
| | 17 Jul 2017 | 160,000 | - | - | - | 160,000 | 4.760 | 17 Jul 2018–16 Jul 2023 |
| | 18 Jul 2018 | 160,000 | - | - | - | 160,000 | 4.520 | 18 Jul 2019–17 Jul 2024 |
| | 15 Jul 2020 | 160,000 | - | - | - | 160,000 | 3.462 | 15 Jul 2021–14 Jul 2026 |
| William Yip Shue Lam | 17 Jul 2017 | 160,000 | - | - | - | 160,000 | 4.760 | 17 Jul 2018–16 Jul 2023 |
| | 18 Jul 2018 | 160,000 | - | - | - | 160,000 | 4.520 | 18 Jul 2019–17 Jul 2024 |
| | 15 Jul 2020 | 160,000 | - | - | - | 160,000 | 3.462 | 15 Jul 2021–14 Jul 2026 |
| Wong Kwai Lam | 21 Jan 2016 | 160,000 | - | - | - | 160,000 | 2.796 | 21 Jan 2017–20 Jan 2022 |
| | 17 Jul 2017 | 160,000 | - | - | - | 160,000 | 4.760 | 17 Jul 2018–16 Jul 2023 |
| | 18 Jul 2018 | 160,000 | - | - | - | 160,000 | 4.520 | 18 Jul 2019–17 Jul 2024 |
| | 15 Jul 2020 | 160,000 | - | - | - | 160,000 | 3.462 | 15 Jul 2021–14 Jul 2026 |
| Nip Yun Wing | 15 Jul 2020 | 160,000 | - | - | - | 160,000 | 3.462 | 15 Jul 2021–14 Jul 2026 |
| Employees ^(c) | 21 Jan 2016 | 1,070,000 | (300,000) ^(d) | - | - | 770,000 | 2.796 | 21 Jan 2017–20 Jan 2022 |
| (in aggregate) | 17 Jul 2017 | 5,650,000 | - | (80,000) | 150,000 | 5,720,000 | 4.760 | 17 Jul 2018–16 Jul 2023 |
| | 18 Jul 2018 | 7,408,000 | - | (170,000) | 200,000 | 7,438,000 | 4.520 | 18 Jul 2019–17 Jul 2024 |
| | 15 Jul 2020 | 13,930,000 | - | (250,000) | - | 13,680,000 | 3.462 | 15 Jul 2021-14 Jul 2026 |
| Consultants | 17 Jul 2017 | 430,000 | - | - | (150,000) | 280,000 | 4.760 | 17 Jul 2018-16 Jul 2023 |
| (in aggregate) | 18 Jul 2018 | 550,000 | - | | (200,000) | 350,000 | 4.520 | 18 Jul 2019–17 Jul 2024 |

Report of the Directors

Notes:

- (a) Options were re-categorized from "Consultants" to "Employees" during the year.
- (b) The weighted average closing price of the Shares immediately before the date on which the options were exercised during the year was HK\$3.210 per share.
- (c) Employees include an associate of Directors and the movement in the options held by the associate of Directors during the year shown above were as follows:

| Name | Date of grant | Held at 1 January 2021 and at 31 December 2021 | Exercise price per Share (HK\$) | Exercise period |
|---------------------------------|---|---|--|---|
| Tang Eugene Justin Yue Chung | 17 Jul 2017 18 Jul 2018 15 Jul 2020 | 120,000 130,000 300,000 | 4.760 4.520 3.462 | 17 Jul 2018–16 Jul 2023 18 Jul 2019–17 Jul 2024 15 Jul 2021–14 Jul 2026 |

(d) The weighted average closing price of the Shares immediately before the date on which the options were exercised during the year was HK\$3.230 per share.

No option was granted or cancelled under the 2011 Share Option Scheme during the year.

Save for the share option schemes described above, at no time during the year was the Company or its subsidiaries a party to any arrangements to enable the Directors or their spouses or children under 18 years of age to acquire benefits by means of the acquisition of Shares in or debentures of the Company or any other body corporate.

CONTINUING CONNECTED TRANSACTION

During the year ended 31 December 2021, the Company had the following continuing connected transaction, details of which are set out below:

On 23 August 2017, the Company and Polymate Co., Ltd. ("Polymate") (a wholly-owned subsidiary of a substantial shareholder of the Company which is the trustee of a discretionary family trust established by Dr. Lui Che-woo and of which members of Lui's family, including Dr. Lui Che-woo, Mr. Francis Lui Yiu Tung, Mrs. Paddy Tang Lui Wai Yu and Mr. Alexander Lui Yiu Wah, are the discretionary beneficiaries) had entered into the master lease agreement ("2017 Master Lease Agreement"), pursuant to which the Group (as lessee or licensee) may renew or enter into new leases with the respective subsidiaries of Polymate ("Lessor Group") (as lessor or licensor) in respect of the leasing and/or licensing of certain properties and car-parking spaces beneficially owned by the Lessor Group ("Lessor Properties") for a term of 3-year period from 1 November 2017 to 31 October 2020 (both days inclusive). Based on the continuing administrative, operational, marketing, promotional and sales needs of the Group, and considering that the Group might have to renew some of the existing leases under the 2017 Master Lease Agreement to satisfy the future business needs of the Group from time to time, following the expiry of the 2017 Master Lease Agreement, the Company and Polymate had entered into another master lease agreement on 20 August 2020 ("2020 Master Lease Agreement") whereas the Group as lessee or licensee and the Lessor Group as lessor or licensor in respect of the Lessor Properties for a term of 3-year period from 1 November 2020 to 31 October 2023 (both days inclusive). Pursuant to the 2017 Master Lease Agreement and 2020 Master Lease Agreement, the amount of annual rent payable by the Group to the Lessor Group is subject to the annual caps ("Annual Caps") fixed for each corresponding financial year as disclosed in the announcements of the Company dated 23 August 2017 and 20 August 2020 ("Announcements") respectively. For the year ended 31 December 2021, the aggregate annual rent of HK\$11,388,000 was paid and payable by the Group under the 2017 Master Lease Agreement and 2020 Master Lease Agreement, which is within the Annual Caps.

The entering into of the 2017 Master Lease Agreement and 2020 Master Lease Agreement constituted as continuing connected transactions of the Company, with applicable percentage ratios more than 0.1% but less than 5%, was exempt from the independent shareholders' approval requirement under Chapter 14A of the Listing Rules. Details of the continuing connected transactions have been disclosed in the Announcements.

The Board of Directors of the Company (including the independent non-executive Directors) had noted and approved the abovementioned continuing connected transactions. These continuing connected transactions have also been reviewed by the independent non-executive Directors of the Company who are not interested in any continuing connected transaction with the Company and they confirmed that these transactions have been entered into in the ordinary and usual course of business of the Group and on normal commercial terms; and in accordance with the relevant agreements governing the respective transactions, on terms that are fair and reasonable and in the interests of the Company and the Shareholders as a whole.

The Company's independent auditor was engaged to report on the Group's continuing connected transactions in accordance with Hong Kong Standard on Assurance Engagements 3000 (Revised) "Assurance Engagements other than Audits or Reviews of Historical Financial Information" and with reference to Practice Note 740 (Revised) "Auditor's Letter on Continuing Connected Transactions under the Hong Kong Listing Rules" issued by the Hong Kong Institute of Certified Public Accountants. The auditor has issued its unqualified letter containing its findings and conclusions in respect of the continuing connected transactions disclosed above in accordance with Rule 14A.56 of the Listing Rules. A copy of the auditor's letter has been provided by the Company to the HK Stock Exchange.

Save as disclosed above, none of the related party transactions (as defined in HKAS 24 — Related Party Disclosures) entered into by the Group during the year ended 31 December 2021 disclosed in note 41 to the 2021 Financial Statements falls under the scope of connected transaction or continuing connected transaction as defined in Chapter 14A of the Listing Rules which is subject to the reporting, announcement or independent shareholders' approval requirements under Chapter 14A of the Listing Rules.

PRE-EMPTIVE RIGHTS

There are no shareholders pre-emptive rights as a matter of Bermuda law, either under statute or at common law.

DIRECTORS' INTERESTS IN COMPETING BUSINESS

Dr. Lui Che-woo, Mr. Francis Lui Yiu Tung, Mrs. Paddy Tang Lui Wai Yu and Mr. Alexander Lui Yiu Wah (collectively, the "Relevant Directors"), as either directly or indirectly through a discretionary family trust and other privately-owned companies, are deemed to be interested in several independently managed companies, which are also engaging in property investment, trading, and development. The business of these companies ("Competing Business") may compete, directly or indirectly, with the business of the Group. The Relevant Directors are also directors of certain holding companies of the Competing Business.

Report of the Directors

Notwithstanding the interests of the Relevant Directors in the Competing Business disclosed above, the Group is able to carry on its business independent of, and at arm's length from, the Competing Business, given that the Company has a strong and independent Board with half of the Directors being non-executive/independent non-executive Directors as at the date of this Report of the Directors. These non-executive/independent non-executive Directors are professionals (audit/accounting and legal) or prominent businessmen. The Company has established corporate governance procedures, which ensure investment opportunities and business performance are independently assessed and reviewed. The Relevant Directors are fully aware of their fiduciary duty to the Company, and will abstain from voting on any matter where there is, or there may be, a conflict of interest. The Directors therefore consider that the Group's interests are adequately safeguarded.

Save as disclosed above, there is no other competing business interest between the Directors and his/her respective close associates and the Group.

SUFFICIENCY OF PUBLIC FLOAT

Based on the information that is publicly available to the Company and within the knowledge of the Directors as at the date of this annual report, the Company has maintained the prescribed public float under the Listing Rules.

DISCLOSURE UNDER RULE 13.22 OF THE LISTING RULES

As of 31 December 2021, the Group had given financial assistance and guarantees to financial institutions for the benefit of its affiliated companies. In compliance with the requirements of Rule 13.22 of the Listing Rules, the combined balance sheet of the affiliated companies as at the balance sheet date is disclosed as follows:

| | Combined Balance Sheet HK\$'000 | Group's Attributable Interest HK\$'000 |
|-----------------------------|---------------------------------------|---|
| Non-current assets | 2,511,044 | 716,709 |
| Current assets | 96,875,386 | 26,606,721 |
| Current liabilities | (15,120,095) | (4,728,546) |
| | 04 266 225 | |
| | 84,266,335 | 22,594,884 |
| Share capital | 3,616,111 | 1,466,169 |
| Reserves | 3,191,877 | 806,819 |
| Amounts due to shareholders | 48,056,704 | 12,202,091 |
| Non-current liabilities | 29,401,643 | 8,119,805 |
| | | |
| | 84,266,335 | 22,594,884 |

FINANCIAL SUMMARY

A summary of the results and of the assets and liabilities of the Group for the last five financial years, as extracted from the 2021 Financial Statements, is shown on pages 6 to 7 of this annual report.

MAJOR CUSTOMERS AND SUPPLIERS

For the year ended 31 December 2021:

- (1) the aggregate amount of turnover attributable to the Group's five largest customers represented less than 30% of the Group's total turnover; and
- (2) the aggregate amount of purchases (not including the purchases of items which were of a capital nature) attributable to the Group's major suppliers of the Group's total of such purchases is as follow:

| The largest supplier | 41% |
|------------------------|-----|
| Five largest suppliers | 55% |

None of the Directors, their close associates or any Shareholder (which to the knowledge of the Directors owns more than 5% of the Company's issued share capital) had any interest in the five largest customers or suppliers (suppliers of items which were not of a capital nature).

MANAGEMENT CONTRACTS

No substantial contracts concerning the management and administration of the Company were entered into or existed during the year.

AUDITOR

The 2021 Financial Statements have been audited by PricewaterhouseCoopers, who will retire and, being eligible, offer themselves for re-appointment at the 2022 AGM.

On behalf of the Board

Lui Che-woo Chairman and Managing Director

Hong Kong, 22 March 2022

Independent Auditor's Report



羅兵咸永道

To the Shareholders of K. Wah International Holdings Limited

(incorporated in Bermuda with limited liability)

OPINION

What we have audited

The consolidated financial statements of K. Wah International Holdings Limited (the "Company") and its subsidiaries (the "Group"), which are set out on pages 69 to 138, comprise:

- the consolidated balance sheet as at 31 December 2021;
- the consolidated profit and loss statement for the year then ended;
- the consolidated statement of comprehensive income for the year then ended;
- the consolidated statement of changes in equity for the year then ended;
- the consolidated cash flow statement for the year then ended; and
- the notes to the consolidated financial statements, which include significant accounting policies and other explanatory information.

Our opinion

In our opinion, the consolidated financial statements give a true and fair view of the consolidated financial position of the Group as at 31 December 2021, and of its consolidated financial performance and its consolidated cash flows for the year then ended in accordance with Hong Kong Financial Reporting Standards ("HKFRSs") issued by the Hong Kong Institute of Certified Public Accountants ("HKICPA") and have been properly prepared in compliance with the disclosure requirements of the Hong Kong Companies Ordinance.

BASIS FOR OPINION

We conducted our audit in accordance with Hong Kong Standards on Auditing ("HKSAs") issued by the HKICPA. Our responsibilities under those standards are further described in the Auditor's Responsibilities for the Audit of the Consolidated Financial Statements section of our report.

We believe that the audit evidence we have obtained is sufficient and appropriate to provide a basis for our opinion.

Independence

We are independent of the Group in accordance with the HKICPA's Code of Ethics for Professional Accountants ("the Code"), and we have fulfilled our other ethical responsibilities in accordance with the Code.

PricewaterhouseCoopers, 22/F, Prince's Building, Central, Hong Kong T: +852 2289 8888, F: +852 2810 9888, www.pwchk.com

KEY AUDIT MATTERS

Key audit matters are those matters that, in our professional judgment, were of most significance in our audit of the consolidated financial statements of the current period. These matters were addressed in the context of our audit of the consolidated financial statements as a whole, and in forming our opinion thereon, and we do not provide a separate opinion on these matters.

Key audit matters identified in our audit are summarised as follows:

- Valuation of investment properties
- Realisation of development properties held by the Group

Key Audit Matter

Valuation of investment properties

Refer to notes 3.5 (Summary of significant accounting policies), 5(a) (Critical accounting estimates and judgments), 8 and 18 (Notes to the consolidated financial statements)

The Group had investment properties of HK\$16,946,902,000 as at 31 December 2021 of which fair value changes were recognised and presented as "change in fair value of investment properties", "fair value gain on transfer of development properties to investment properties" and "fair value gain on transfer of investment properties to development properties" respectively in the consolidated profit and loss statement. The Group's investment properties and properties and properties under development in Hong Kong and Mainland China.

Independent valuers were engaged by the Group to determine the valuation of the Group's investment properties. The valuation of completed investment properties was arrived at using the income capitalisation method by considering the capitalised income derived from existing tenancies and the reversionary potential, including capitalisation rates and prevailing market rents, of the properties, and whenever appropriate, the direct comparison approach by reference to market evidence of recent market transaction prices of comparable properties. For investment properties under development, the valuation was arrived at using residual method by considering the estimated development costs and developer's profit.

There is inherent estimation uncertainty in determining a property's valuation, as the valuers make assumptions, judgements and estimates in the key areas. Significant judgment and estimates are applied in the valuation of investment properties.

How our audit addressed the Key Audit Matter

We understood management's controls and processes for determining the valuation of investment properties and assessed the inherent risk of material misstatement by considering the degree of estimation uncertainty and the judgements involved in determining assumptions to be applied.

We evaluated the independent valuers' competence, capabilities and objectivities, obtained the valuation reports and met with the independent valuers to discuss the valuation methodologies applied.

We checked the accuracy of the input data, on a sample basis, used by the independent valuers in the valuation of properties including rental rates from existing tenancies, occupancy rates, estimated development costs and developer's profit by agreeing them to the underlying agreements with the tenants, the Group's record, construction cost schedules and approved budgets respectively. We also compared the recent market transaction prices of comparable properties used by the independent valuers, on a sample basis, to the published market transaction prices of these properties, where appropriate.

We assessed the methodologies used by the valuers and the appropriateness of the key assumptions used in the valuation of properties by comparing published market yields for capitalisation rates, leasing transactions of comparable properties and recent market transaction prices of properties with comparable conditions and locations for prevailing market rents and approved budgets for estimated development costs and developer's profit, where appropriate. We also involved our in-house valuation experts in the assessment of the valuation of selected investment properties.

We evaluated the appropriateness on related disclosures made in the consolidated financial statement.

Based on the audit procedures performed, we found the valuation of investment properties were supportable in light of available evidence. Independent Auditor's Report

KEY AUDIT MATTERS (cont'd)

Key Audit Matter

Realisation of development properties held by the Group

Refer to notes 3.10 (Summary of significant accounting policies), 5(b) (Critical accounting estimates and judgments) and 24 (Notes to the consolidated financial statements)

Development properties is the key component of the net assets value attributable to the equity holders. The carrying value of development properties as at 31 December 2021 was HK\$26,835,315,000. The Group's development properties portfolio comprises completed properties and properties under development in Hong Kong and Mainland China, which required management to apply significant judgment in their realisation assessment.

Management assessed the realisation of the Group's development properties based on the net realisable value of the underlying properties.

There is inherent estimation uncertainty in determining the net realisable value, as management makes assumptions, judgements and estimates in the key areas. Significant judgment is applied in the estimation of the net realisable value, which takes into account the estimated future sales price based on current market price of properties of comparable locations and conditions, less applicable variable selling expenses and anticipated costs to completion.

How our audit addressed the Key Audit Matter

We understood management's controls and processes for determining the net realisable value of the development properties and assessed the inherent risk of material misstatement by considering the degree of estimation uncertainty and the judgement involved in determining assumptions to be applied.

We tested the key controls in relation to the development properties with particular focus on controls over cost budgeting and periodic review of the budgets.

We understood management's assessment of the net realisable value of the underlying properties and assessed the reasonableness of key estimates adopted by management. For the estimated future sales price, we checked, on a sample basis, to contracted sales price of the underlying properties and recent market transaction prices of properties with comparable nature and locations, where appropriate. For anticipated costs to completion, we assessed the reasonableness of the latest budgets of total construction costs and tested, on a sample basis, the construction costs to construction contracts and other documentation.

We evaluated the appropriateness on related disclosures made in the consolidated financial statement.

Based on the audit procedures performed, we found that the estimates used in the calculation of the net realisable value were supportable in light of available evidence.

OTHER INFORMATION

The directors of the Company are responsible for the other information. The other information comprises all of the information included in the annual report other than the consolidated financial statements and our auditor's report thereon.

Our opinion on the consolidated financial statements does not cover the other information and we do not express any form of assurance conclusion thereon.

In connection with our audit of the consolidated financial statements, our responsibility is to read the other information and, in doing so, consider whether the other information is materially inconsistent with the consolidated financial statements or our knowledge obtained in the audit or otherwise appears to be materially misstated.

If, based on the work we have performed, we conclude that there is a material misstatement of this other information, we are required to report that fact. We have nothing to report in this regard.

RESPONSIBILITIES OF DIRECTORS AND THE AUDIT COMMITTEE FOR THE CONSOLIDATED FINANCIAL STATEMENTS

The directors of the Company are responsible for the preparation of the consolidated financial statements that give a true and fair view in accordance with HKFRSs issued by the HKICPA and the disclosure requirements of the Hong Kong Companies Ordinance, and for such internal control as the directors determine is necessary to enable the preparation of consolidated financial statements that are free from material misstatement, whether due to fraud or error.

In preparing the consolidated financial statements, the directors are responsible for assessing the Group's ability to continue as a going concern, disclosing, as applicable, matters related to going concern and using the going concern basis of accounting unless the directors either intend to liquidate the Group or to cease operations, or have no realistic alternative but to do so.

The Audit Committee is responsible for overseeing the Group's financial reporting process.

AUDITOR'S RESPONSIBILITIES FOR THE AUDIT OF THE CONSOLIDATED FINANCIAL STATEMENTS

Our objectives are to obtain reasonable assurance about whether the consolidated financial statements as a whole are free from material misstatement, whether due to fraud or error, and to issue an auditor's report that includes our opinion. We report our opinion solely to you, as a body, in accordance with Section 90 of the Companies Act 1981 of Bermuda and for no other purpose. We do not assume responsibility towards or accept liability to any other person for the contents of this report. Reasonable assurance is a high level of assurance, but is not a guarantee that an audit conducted in accordance with HKSAs will always detect a material misstatement when it exists. Misstatements can arise from fraud or error and are considered material if, individually or in the aggregate, they could reasonably be expected to influence the economic decisions of users taken on the basis of these consolidated financial statements.

As part of an audit in accordance with HKSAs, we exercise professional judgment and maintain professional scepticism throughout the audit. We also:

- Identify and assess the risks of material misstatement of the consolidated financial statements, whether due to fraud or error, design and perform audit procedures responsive to those risks, and obtain audit evidence that is sufficient and appropriate to provide a basis for our opinion. The risk of not detecting a material misstatement resulting from fraud is higher than for one resulting from error, as fraud may involve collusion, forgery, intentional omissions, misrepresentations, or the override of internal control.
- Obtain an understanding of internal control relevant to the audit in order to design audit procedures that are appropriate in the circumstances, but not for the purpose of expressing an opinion on the effectiveness of the Group's internal control.
- Evaluate the appropriateness of accounting policies used and the reasonableness of accounting estimates and related disclosures made by the directors.



Independent Auditor's Report

AUDITOR'S RESPONSIBILITIES FOR THE AUDIT OF THE CONSOLIDATED FINANCIAL STATEMENTS (cont'd)

- Conclude on the appropriateness of the directors' use of the going concern basis of accounting and, based on the audit evidence obtained, whether a material uncertainty exists related to events or conditions that may cast significant doubt on the Group's ability to continue as a going concern. If we conclude that a material uncertainty exists, we are required to draw attention in our auditor's report to the related disclosures in the consolidated financial statements or, if such disclosures are inadequate, to modify our opinion. Our conclusions are based on the audit evidence obtained up to the date of our auditor's report. However, future events or conditions may cause the Group to cease to continue as a going concern.
- Evaluate the overall presentation, structure and content of the consolidated financial statements, including the disclosures, and whether the consolidated financial statements represent the underlying transactions and events in a manner that achieves fair presentation.
- Obtain sufficient appropriate audit evidence regarding the financial information of the entities or business activities within the Group to express an opinion on the consolidated financial statements. We are responsible for the direction, supervision and performance of the group audit. We remain solely responsible for our audit opinion.

We communicate with the Audit Committee regarding, among other matters, the planned scope and timing of the audit and significant audit findings, including any significant deficiencies in internal control that we identify during our audit.

We also provide the Audit Committee with a statement that we have complied with relevant ethical requirements regarding independence, and to communicate with them all relationships and other matters that may reasonably be thought to bear on our independence, and where applicable, actions taken to eliminate threats or safeguards applied.

From the matters communicated with the Audit Committee, we determine those matters that were of most significance in the audit of the consolidated financial statements of the current period and are therefore the key audit matters. We describe these matters in our auditor's report unless law or regulation precludes public disclosure about the matter or when, in extremely rare circumstances, we determine that a matter should not be communicated in our report because the adverse consequences of doing so would reasonably be expected to outweigh the public interest benefits of such communication.

The engagement partner on the audit resulting in this independent auditor's report is Mr. Cho Kin Lun.

PricewaterhouseCoopers *Certified Public Accountants*

Hong Kong, 22 March 2022

Consolidated Profit and Loss Statement

For the year ended 31 December 2021

| | Note | 2021 HK\$'000 | 2020 HK\$'000 |
|--|------|------------------|----------------------|
| Revenue | 7 | 16,217,700 | 11,732,483 |
| Cost of sales | / | (10,656,596) | (5,739,266) |
| Gross profit | | 5,561,104 | E 002 217 |
| Other operating income | | 330,804 | 5,993,217 337,824 |
| Other net gains/(losses) | | 37,826 | (35,051) |
| Change in fair value of investment properties | | 116,793 | (310,009) |
| Fair value gain on transfer of development properties to | | 110,755 | (310,003) |
| investment properties | 8 | 102,571 | |
| Fair value gain on transfer of investment properties to | 0 | 102,071 | |
| development properties | 8 | 484,571 | _ |
| Other operating expenses | - | (858,898) | (628,984) |
| Administrative expenses | | (658,563) | (525,717) |
| Finance costs | 9 | (36,122) | (31,583) |
| Share of (losses)/profits of joint ventures | | (5,979) | 67,634 |
| Share of profits/(losses) of associated companies | | 16,015 | (7,007) |
| | | | |
| Profit before taxation | 10 | 5,090,122 | 4,860,324 |
| Taxation charge | 14 | (1,650,829) | (1,564,805) |
| | | | ()) |
| Profit for the year | | 3,439,293 | 3,295,519 |
| | | | |
| Attributable to: | | | |
| Equity holders of the Company | | 3,354,877 | 3,268,439 |
| Non-controlling interests | | 84,416 | 27,080 |
| | | | |
| | | 3,439,293 | 3,295,519 |
| | | | |
| | | HK cents | HK cents |
| Earnings per share | 15 | | |
| Basic | | 107.26 | 104.55 |
| Diluted | | 107.17 | 104.50 |

Consolidated Statement of Comprehensive Income

For the year ended 31 December 2021

| | 2021 HK\$′000 | 2020 HK\$'000 |
|--|------------------|------------------|
| Profit for the year | 3,439,293 | 3,295,519 |
| | | |
| Other comprehensive (loss)/income: | | |
| Item that will not be reclassified to profit and loss: | | |
| Change in fair value of financial assets at fair value through other | | |
| comprehensive income | (3,225,309) | 463,080 |
| Item that may be reclassified to profit and loss: | | |
| Exchange differences arising from translation | 875,168 | 1,682,583 |
| | | |
| Other comprehensive (loss)/income for the year | (2,350,141) | 2,145,663 |
| | | |
| Total comprehensive income for the year | 1,089,152 | 5,441,182 |
| Total comprehensive income attributable to: | | |
| Equity holders of the Company | 964,144 | 5,336,562 |
| Non-controlling interests | 125,008 | 104,620 |
| | | |
| | 1,089,152 | 5,441,182 |

Consolidated Balance Sheet

As at 31 December 2021

| | Note | 2021 HK\$'000 | 2020 HK\$'000 |
|---|------|------------------|------------------|
| | | | |
| ASSETS | | | |
| Non-current assets | | | |
| Property, plant and equipment | 17 | 356,821 | 372,123 |
| Investment properties | 18 | 16,946,902 | 15,654,409 |
| Right-of-use assets | 19 | 23,226 | 19,989 |
| Joint ventures | 20 | 11,225,144 | 10,412,941 |
| Associated companies | 21 | 3,120,932 | 3,098,300 |
| Financial assets at fair value through other | | | |
| comprehensive income | 22 | 6,564,355 | 9,789,664 |
| Deferred taxation assets | 35 | 146,223 | 178,646 |
| Other non-current assets | 23 | 2,367,954 | 1,126,760 |
| | | | |
| | | 40,751,557 | 40,652,832 |
| | | | |
| Current assets | | | |
| Development properties | 24 | 26,835,315 | 26,758,389 |
| Inventories | | 1,362 | 2,201 |
| Amount due from a joint venture | 20 | 129,003 | 123,752 |
| Debtors and prepayments | 25 | 587,710 | 601,721 |
| Land and tender deposits | 26 | 100,000 | 3,459,007 |
| Derivative financial instruments | 34 | _ | 3,971 |
| Financial assets at fair value through profit or loss | 27 | 1,166,702 | 1,971,876 |
| Taxes recoverable | | 789,386 | 506,839 |
| Cash and cash equivalents | 28 | 8,136,563 | 7,673,477 |
| | | 27 746 044 | 41 101 222 |
| | | 37,746,041 | 41,101,233 |
| Total assets | | 78,497,598 | 81,754,065 |
| | | | |
| EQUITY | | | |
| Share capital | 29 | 313,023 | 312,697 |
| Reserves | 31 | 43,585,993 | 43,264,074 |
| Shareholders' funds | | 43,899,016 | 43,576,771 |
| Non-controlling interests | | 1,316,418 | 1,248,191 |
| | | | . , |
| Total equity | | 45,215,434 | 44,824,962 |

Consolidated Balance Sheet

As at 31 December 2021

| | | 2021 | 2020 |
|---|------|------------|------------|
| | Note | HK\$'000 | HK\$'000 |
| | | | |
| LIABILITIES Non-current liabilities | | | |
| | 22 | 16 205 011 | |
| Borrowings | 32 | 16,385,011 | 19,525,695 |
| Derivative financial instruments | 34 | 22,743 | 97,837 |
| Lease liabilities | 19 | 5,455 | 3,912 |
| Deferred taxation liabilities | 35 | 2,860,327 | 2,724,238 |
| | | 19,273,536 | 22,351,682 |
| Current liabilities | | | |
| Amounts due to joint ventures | 20 | 773,232 | 650,102 |
| Amounts due to associated companies | 20 | 142,289 | 143,715 |
| Creditors, accruals and other liabilities | 36 | 2,429,360 | 1,558,864 |
| Pre-sales deposits | 37 | 3,891,367 | 3,756,539 |
| Current portion of borrowings | 32 | 2,598,955 | 4,513,818 |
| Guaranteed notes | 33 | 2,550,555 | 1,002,354 |
| Derivative financial instruments | 34 | 3,338 | |
| Taxes payable | 5- | 4,170,087 | 2,952,029 |
| | | | |
| | | 14,008,628 | 14,577,421 |
| Total liabilities | | 33,282,164 | 36,929,103 |
| Total equity and liabilities | | 78,497,598 | 81,754,065 |
| | | 70,437,330 | 01,754,005 |
| Net current assets | | 23,737,413 | 26,523,812 |
| Total assets less current liabilities | | 64,488,970 | 67,176,644 |

Lui Che-woo Chairman and Managing Director Paddy Tang Lui Wai Yu Executive Director

Consolidated Cash Flow Statement

For the year ended 31 December 2021

| | Note | 2021 HK\$'000 | 2020 HK\$'000 |
|--|-------|------------------------|--------------------------|
| | | | |
| Cash flows from operating activities | 20(z) | 0 444 600 | 1 010 022 |
| Cash generated from operations | 38(a) | 8,441,682 | 1,818,822 |
| Tax paid | | (687,198) (344,035) | (1,704,909) (301,119) |
| Interest paid | | (344,035) | (301,119) |
| Net cash generated from/(used in) operating activities | | 7,410,449 | (187,206) |
| Cash flows from investing activities | | | |
| Purchases of property, plant and equipment | | (6,353) | (6,645) |
| Purchases of investment properties | | (1,048,285) | (35,445) |
| Increase in investments in joint ventures and advances to | | | |
| joint ventures | | (338,295) | (1,267,824) |
| Repayments from joint ventures | | 213,860 | 161,445 |
| Increase in investment in an associated company and | | | |
| advances to associated companies | | (53,837) | (1,517,000) |
| Repayments from associated companies | | 25,603 | 682,976 |
| Decrease/(increase) in financial assets at fair value | | | |
| through profit or loss | | 873,915 | (512,692) |
| Net settlement losses on derivative financial instruments | | (36,861) | (14,103) |
| Decrease in bank deposits | | - | 62,934 |
| Proceeds from disposal of investment properties | | 14,218 148 | 344 |
| Proceeds from disposal of property, plant and equipment Interest received | | 70,857 | 96,839 |
| Dividends received from joint ventures | | 67,400 | 829,681 |
| Dividend received from an associated company | | 20,000 | 029,001 |
| Dividend income from financial assets at fair value | | 20,000 | |
| through other comprehensive income | | — | 73,118 |
| Net cool in incoding other | | (407 620) | (1 446 272) |
| Net cash used in investing activities | | (197,630) | (1,446,372) |
| Cash flows from financing activities | | | |
| Issue of new shares | | 9,114 | 5,033 |
| Proceeds from borrowings | 38(b) | 11,808,599 | 13,381,164 |
| Repayments of borrowings | 38(b) | (17,997,891) | (8,976,283) |
| Principal elements of lease liabilities | | (5,598) | (3,727) |
| Repayment of capital to non-controlling interests | | (16,620) | (47,280) |
| Dividends paid to non-controlling interests | | (40,161) | (41,048) |
| Dividends paid to shareholders | | (656,665) | (656,524) |
| Net cash (used in)/from financing activities | | (6,899,222) | 3,661,335 |
| Net increase in cash and cash equivalents | | 313,597 | 2,027,757 |
| Cash and cash equivalents at beginning of year | | 7,673,477 | 5,380,609 |
| Changes in exchange rates | | 149,489 | 265,111 |
| | | | |
| Cash and cash equivalents at end of year | | 8,136,563 | 7,673,477 |

Consolidated Statement of Changes in Equity For the year ended 31 December 2021

| | | | | | Non- | |
|---|----------|----------------|-----------------------------|----------------|----------------------|-------------|
| | Share | Other | Retained | Shareholders' | controlling | |
| | capital | reserves | earnings | funds | interests | Total |
| | HK\$'000 | HK\$'000 | HK\$'000 | HK\$'000 | HK\$'000 | HK\$'000 |
| At 1 January 2021 | 312,697 | 11,756,794 | 31,507,280 | 43,576,771 | 1,248,191 | 44,824,962 |
| Comprehensive income | | | | | | |
| Profit for the year | - | _ | 3,354,877 | 3,354,877 | 84,416 | 3,439,293 |
| Other comprehensive loss | | | | | | |
| Other comprehensive (loss)/income for the year | - | (2,390,733) | — | (2,390,733) | 40,592 | (2,350,141) |
| Transactions with equity holders | | | | | | |
| Fair value of share options | _ | 5,652 | _ | 5,652 | _ | 5,652 |
| Issue of shares upon exercise of share options | 326 | 8,788 | _ | 9,114 | _ | 9,114 |
| Lapse of share options | _ | (303) | 303 | _ | _ | _ |
| Repayment of capital to non-controlling interests | _ | _ | _ | _ | (16,620) | (16,620) |
| Dividends | _ | _ | (656,665) | (656,665) | (40,161) | (696,826) |
| At 31 December 2021 | 313,023 | 9,380,198 | 34,205,795 | 43,899,016 | 1,316,418 | 45,215,434 |
| At 1 January 2020 | 312,517 | 9,694,346 | 28,879,174 | 38,886,037 | 1,231,899 | 40,117,936 |
| Comprehensive income | | | | | | |
| - | _ | _ | 2 260 120 | 2 260 120 | 27 000 | 2 205 510 |
| Profit for the year | — | — | 3,268,439 | 3,268,439 | 27,080 | 3,295,519 |
| Other comprehensive income | | | | | | |
| Other comprehensive income for the year | _ | 2,068,123 | _ | 2,068,123 | 77,540 | 2,145,663 |
| | | | | | | |
| Transactions with equity holders | | | | | | |
| Transactions with equity holders Fair value of share options | _ | 5,663 | _ | 5,663 | _ | 5,663 |
| | — 180 | 5,663 4,853 | | 5,663 5,033 | | |
| Fair value of share options | | | — — 16,191 | | | |
| Fair value of share options Issue of shares upon exercise of share options | 180 | 4,853 | 16,191 | | | 5,033 — |
| Fair value of share options Issue of shares upon exercise of share options Lapse of share options | 180 | 4,853 | 16,191 (656,524) | | (47,280) (41,048) | |

1 GENERAL INFORMATION

K. Wah International Holdings Limited (the "Company") is a limited liability company incorporated in Bermuda and has its primary listing on the Main Board of The Stock Exchange of Hong Kong Limited. The address of its registered office is Victoria Place, 5th Floor, 31 Victoria Street, Hamilton HM 10, Bermuda and its principal place of business in Hong Kong is 29th Floor, K. Wah Centre, 191 Java Road, North Point, Hong Kong.

The principal activities of the Company and its subsidiaries (together the "Group") are property development and investment in Hong Kong and Mainland China.

These consolidated financial statements are presented in Hong Kong dollars, unless otherwise stated and have been approved for issue by the Board of Directors (the "Board") on 22 March 2022.

2 BASIS OF PREPARATION

The consolidated financial statements have been prepared in accordance with Hong Kong Financial Reporting Standards ("HKFRSs") issued by the Hong Kong Institute of Certified Public Accountants under the historical cost convention as modified by the revaluation of investment properties, certain financial assets and financial instruments, which are carried at fair values.

The preparation of consolidated financial statements in conformity with HKFRSs requires the use of certain critical accounting estimates. It also requires management to exercise its judgment in the process of applying the Group's accounting policies. The areas involving a higher degree of judgment or complexity, or areas where assumptions and estimates are significant to the consolidated financial statements are disclosed in note 5.

The accounting policies and methods of computation used in the preparation of the consolidated financial statements are consistent with those used in the consolidated financial statements for the year ended 31 December 2020, except as stated below.

The adoption of amendments to standards

In 2021, the Group adopted the following amendments to standards, which are relevant to its operations.

HKFRS 16 (Amendment)COVID-19-Related Rent ConcessionsHKFRS 9, HKAS 39, HKFRS 7,Interest Rate Benchmark Reform — Phase 2HKFRS 4 and HKFRS 16 (Amendments)

The above amendments to standards did not have significant impact on the Group's accounting policies and did not require retrospective adjustments.



2 BASIS OF PREPARATION (cont'd)

New standard, amendments and improvements to standards, practice statement, revised accounting guideline and interpretation that are not yet effective

| | | Effective for accounting periods beginning on or after |
|--|--|---|
| | Defense to the Concentral Formania | 1 1 |
| HKFRS 3 (Amendment) HKFRS 17 and HKFRS 17 (Amendments) | Reference to the Conceptual Framework Insurance Contracts | 1 January 2022 1 January 2023 |
| HKAS 16 (Amendment) | Property, Plant and Equipment: Proceeds before Intended Use | 1 January 2022 |
| HKAS 37 (Amendment) | Onerous Contracts — Cost of Fulfilling a Contract | 1 January 2022 |
| HKAS 1 (Amendment) | Classification of Liabilities as Current or Non-current | 1 January 2023 |
| HKAS 1 (Amendment) and HKFRS Practice Statement 2 | Disclosure of Accounting Policies | 1 January 2023 |
| HKAS 8 (Amendment) | Definition of Accounting Estimates | 1 January 2023 |
| HKAS 12 (Amendment) | Deferred Tax related to Assets and Liabilities Arising from a Single Transaction | 1 January 2023 |
| HKFRS 10 and HKAS 28 (Amendments) | Sale or Contribution of Assets between an Investor and its Associate or Joint Venture | To be determined |
| Accounting Guideline 5 (Revised) | Merger Accounting for Common Control Combinations | 1 January 2022 |
| Hong Kong Interpretation 5 (2020) | Presentation of Financial Statements — Classification by the Borrower of a Term Loan that Contains a Repayment on Demand Clause | 1 January 2023 |
| Annual Improvements to Hk | KFRSs 2018–2020 Cycle | 1 January 2022 |

The Group will adopt the above new standard, amendments and improvements to standards, practice statement, revised accounting guideline and interpretation as and when they become effective. The Group has performed a preliminary assessment of the likely impact and anticipates that the application of these new standard, amendments and improvements to standards, practice statement, revised accounting guideline and interpretation will have no material impact on the results and the financial position of the Group. The Group will continue to assess the impact in more details.

The principal accounting policies applied in the preparation of these consolidated financial statements, which have been consistently applied to all the years presented, unless otherwise stated, are set out below.

3.1 Consolidation

(a) Subsidiaries

Subsidiaries are entities (including structured entities) over which the Group has control. The Group controls entities when the Group is exposed to, or has rights to, variable returns from its involvement with the entities and has the ability to affect those returns through its power over the entities. Subsidiaries are consolidated from the date on which control is transferred to the Group. They are de-consolidated from the date that control ceases.

Inter-group transactions, balances, unrealised gains on transactions between group companies are eliminated. Unrealised losses are also eliminated unless the transaction provides evidence of an impairment of the transferred asset. Accounting policies of subsidiaries have been changed where necessary to ensure consistency with the policies adopted by the Group.

(i) Business combinations

The Group applies the acquisition method to account for business combinations. The consideration transferred for the acquisition of a subsidiary is the fair values of the assets transferred, the liabilities incurred to the former owners of the acquiree and the equity interests issued by the Group. The consideration transferred includes the fair value of any asset or liability resulting from a contingent consideration arrangement. Identifiable assets acquired and liabilities and contingent liabilities assumed in a business combination are measured initially at their fair values at the acquisition date. The Group recognises any non-controlling interest in the acquiree on an acquisition-by-acquisition basis. Non-controlling interests in the acquiree that are present ownership interests and entitle their holders to a proportionate share of the entity's net assets in the event of liquidation are measured at either fair value or the present ownership interests' proportionate share in the recognised amounts of the acquiree's identifiable net assets. All other components of non-controlling interests are measured at their acquisition date fair value, unless another measurement basis is required by HKFRSs. Acquisition related costs are expensed as incurred. If the business combination is achieved in stages, the acquirer's previously held equity interest in the acquiree is remeasured to fair value at the acquisition date through profit or loss.

Any contingent consideration to be transferred by the Group is recognised at fair value at the acquisition date. Subsequent changes to the fair value of the contingent consideration that is deemed to be an asset or liability is recognised in accordance with HKFRS 9 in profit or loss. Contingent consideration that is classified as equity is not remeasured, and its subsequent settlement is accounted for within equity.



3 SUMMARY OF SIGNIFICANT ACCOUNTING POLICIES (cont'd)

3.1 Consolidation (cont'd)

(a) Subsidiaries (cont'd)

(i) Business combinations (cont'd)

The excess of the consideration transferred, the amount of any non-controlling interest in the acquiree and the acquisition-date fair value of any previous equity interest in the acquiree over the fair value of the identifiable net assets acquired is recorded as goodwill. If the total of consideration transferred, non-controlling interest recognised and previously held interest measured is less than the fair value of the net assets of the subsidiary acquired in the case of a bargain purchase, the difference is recognised directly in profit or loss.

(ii) Changes in ownership interests in subsidiaries without change of control

Transactions with non-controlling interests that do not result in a loss of control are accounted for as equity transactions — that is, as transactions with the owners of the subsidiary in their capacity as owners. The difference between fair value of any consideration paid and the relevant share acquired of the carrying value of net assets of the subsidiary is recorded in equity. Gains or losses on disposals to non-controlling interests are also recorded in equity.

(iii) Disposal of subsidiaries

When the Group ceases to have control, any retained interest in the entity is remeasured to its fair value at the date when control is lost, with the change in carrying amount recognised in profit or loss. The fair value is the initial carrying amount for the purposes of subsequently accounting for the retained interest as an associated company, joint venture or financial asset. In addition, any amounts previously recognised in other comprehensive income in respect of that entity are accounted for as if the Group had directly disposed of the related assets or liabilities. It means that the amounts previously recognised in other comprehensive income are reclassified to profit or loss or transferred to another category of equity as specified/ permitted by applicable HKFRSs.

(iv) Separate financial statements

Investments in subsidiaries are accounted for at cost less impairment. Cost includes direct attributable costs of investment. The results of subsidiaries are accounted for by the Company on the basis of dividend received and receivable.

Impairment testing of the investments in subsidiaries is required upon receiving dividends from these investments if the dividend exceeds the total comprehensive income of the subsidiary in the period the dividend is declared or if the carrying amount of the investment in the separate financial statements exceeds the carrying amounts in the consolidated financial statements of the investee's net assets including goodwill.

3.1 Consolidation (cont'd)

(b) Associated companies

Associated companies are entities over which the Group has significant influence but not control. Investments in associated companies are accounted for using the equity method of accounting and are initially recognised at cost, and the carrying amount is increased or decreased to recognise the investor's share of the profit or loss of the investee after the date of acquisition.

The Group's investment in associated companies includes goodwill identified on acquisition, net of any accumulated impairment loss. Upon the acquisition of the ownership interest in an associated company, any difference between the cost of the associated company and the Group's share of the net fair value of the associated company's identifiable assets and liabilities is accounted for as goodwill.

The Group's share of its associated companies post-acquisition profits or losses is recognised in the consolidated profit and loss statement, and its share of post-acquisition movements in other comprehensive income is recognised in other comprehensive income. The cumulative post-acquisition movements are adjusted against the carrying amount of the investment. When the Group's share of losses in an associated company equals or exceeds its interest in the associated company, including any other unsecured receivables, the Group does not recognise further losses, unless it has incurred legal or constructive obligations or made payments on behalf of the associated company.

The Group determines at each reporting date whether there is any objective evidence that the investment in the associated company is impaired. If this is the case, the Group calculates the amount of impairment as the difference between the recoverable amount of the associated company and its carrying value and recognises the amount in the consolidated profit and loss statement.

Profits and losses resulting from upstream and downstream transactions between the Group and its associated companies are eliminated to the extent of the Group's interest in the associated companies. Unrealised losses are also eliminated unless the transaction provides evidence of an impairment of the asset transferred. Accounting policies of associated companies have been changed where necessary to ensure consistency with the policies adopted by the Group.

Dilution gains and losses arising in investments in associated companies are recognised in the consolidated profit and loss statement.

If the ownership interest in an associated company is reduced but significant influence is retained, only a proportionate share of the amounts previously recognised in other comprehensive income are reclassified to profit or loss where appropriate.



3 SUMMARY OF SIGNIFICANT ACCOUNTING POLICIES (cont'd)

3.1 Consolidation (cont'd)

(c) Joint arrangements

Investments in joint arrangements are classified as either joint operations or joint ventures depending on the contractual rights and obligations each investor. The Group has assessed the nature of its joint arrangements and determined them to be joint ventures. Joint ventures are accounted for using the equity method.

Under the equity method of accounting, interests in joint ventures are initially recognised at cost and adjusted thereafter to recognise the Group's share of the post-acquisition profits or losses and movements in other comprehensive income. The Group's investments in joint ventures include goodwill identified on acquisition. Upon the acquisition of the ownership interest in a joint venture, any difference between the cost of the joint venture and the Group's share of the net fair value of the joint venture's identifiable assets and liabilities is accounted for as goodwill. When the Group's share of losses in a joint venture equals or exceeds its interests in the joint ventures, including any other unsecured long- term receivables, the Group does not recognise further losses, unless it has incurred obligations or made payments on behalf of the joint ventures.

Unrealised gains on transactions between the Group and its joint ventures are eliminated to the extent of the interest in the joint ventures held by the Group. Unrealised losses are also eliminated unless the transaction provides evidence of an impairment of the asset transferred. Accounting policies of the joint ventures have been changed where necessary to ensure consistency with the policies adopted by the Group.

3.2 Segment reporting

Operating segments are reported in a manner consistent with the internal reporting provided to the chief operating decision-maker. The chief operating decision-maker, who is responsible for allocating resources and assessing performance of the operating segments, has been identified as the Board that makes strategic decisions.

3.3 Goodwill

Goodwill arises on the acquisition of subsidiaries represents the excess of the consideration transferred, the amount of any non-controlling interest in the acquiree and the acquisition-date fair value of any previous equity interest in the acquiree over the fair value of the identified net assets acquired.

For the purpose of impairment testing, goodwill acquired in a business combination is allocated to each of the cash-generating units ("CGUs"), or groups of CGUs, that is expected to benefit from the synergies of the combination. Each unit or group of units to which the goodwill is allocated represents the lowest level within the entity at which the goodwill is monitored for internal management purposes. Goodwill is monitored at the operating segment level.

Goodwill impairment reviews are undertaken annually or more frequently if events or changes in circumstances indicate a potential impairment. The carrying value of CGU containing the goodwill is compared to the recoverable amount, which is the higher of value in use and the fair value less costs to sell. Any impairment is recognised immediately as an expense and is not subsequently reversed.

3.4 Property, plant and equipment

Land and buildings comprise mainly offices and hotel building. Leasehold land classified as finance leases and all other property, plant and equipment are stated at historical cost less accumulated depreciation and impairment. Historical cost includes expenditure that is directly attributable to the acquisition of the items. Subsequent costs are included in the asset's carrying amount or recognised as a separate asset, as appropriate, only when it is probable that future economic benefits associated with the asset will flow to the Group and the cost of the asset can be measured reliably.

The carrying amount of the replaced asset is derecognised. All other repairs and maintenance costs are charged to the profit and loss statement during the financial period in which they are incurred.

All direct and indirect costs relating to the construction of property, plant and equipment, including borrowing costs during the construction period are capitalised as the costs of the assets.

Leasehold land classified as finance lease commences amortisation from the time when the land interest becomes available for its intended use. Buildings (including hotel buildings) on leasehold land are depreciated over their shorter useful life or respective lease periods using the straight-line method. No depreciation is provided on assets under construction. Depreciation of other property, plant and equipment is calculated using the straight-line method to allocate their cost to their residual values over their estimated useful lives as follows:

| Hotel buildings | 20 years |
|---------------------|--|
| Land and buildings | Shorter of remaining lease term or useful life |
| Plant and machinery | 10 years |
| Other assets | 3 to 10 years |

The assets' residual values and useful lives are reviewed and adjusted if appropriate, at each balance sheet date. An asset's carrying amount is written down immediately to its estimated recoverable amount if the asset's carrying amount is greater than its recoverable amount. Gains or losses on disposals are determined by comparing the proceeds with the carrying amount and are recognised in the profit and loss statement.

3.5 Investment properties

Property that is held for long-term rental yields or for capital appreciation or both, and that is not occupied by the Group, is classified as investment property. Investment property also includes property under construction or development for intended use as investment property upon completion. All leases that meet the definition of investment property are classified as investment property and measured at fair value.

Investment property is measured initially at its cost, including related transaction costs and where applicable borrowing costs. Investment property that is obtained through a lease is measured initially at the lease liability amount adjusted for any lease payments made at or before the commencement date (less any lease incentives received), and any initial direct costs incurred by the Group.



3 SUMMARY OF SIGNIFICANT ACCOUNTING POLICIES (cont'd)

3.5 Investment properties (cont'd)

After initial recognition, investment property is carried at fair value, representing open market value determined at each balance sheet date by external valuers. Fair value is based on valuations carried out by professional valuers. Where fair value of investment property under construction is not reliably determinable, such investment property under construction is measured at cost until either its fair value becomes reliably determinable or construction is completed (whichever is earlier).

The fair value of investment property reflects, among other things, rental income from current leases and assumptions about rental income from future leases in the light of current market conditions. The fair value also reflects, on a similar basis, any cash outflows that could be expected in respect of the property. The fair value of investment property also reflects the market values of comparable properties which have been recently transacted, adjusted for any qualitative differences that may affect the price such as location, floor area, quality and the finishes of the building and other related factors.

It may sometimes be difficult to determine reliably the fair value of the investment property under construction. In order to evaluate whether the fair value of an investment property under construction can be determined reliably, management considers the following factors, among others:

- Estimated construction costs
- The stage of completion
- Types of properties
- The level of reliability of cash inflow after completion
- The development risk specific to the property
- Past experience with similar constructions

Subsequent expenditure is charged to the carrying amount of the property only when it is probable that future economic benefits associated with the asset will flow to the Group and the cost of the asset can be measured reliably. All other repairs and maintenance costs are expensed in the profit and loss statement during the financial period in which they are incurred.

Changes in fair values of investment property (completed or under construction) are recognised in the profit and loss statement. Investment properties are derecognised either when they have been disposed of or when the investment property is permanently withdrawn from use and no future economic benefit is expected from its disposal.

When an investment property undergoes a change in use, evidenced by commencement of development with a view to sale, the property is transferred to completed properties held for sale at its fair value at the date of change in use.

If an investment property becomes owner-occupied or under development with the view changed to owner-occupation, it is reclassified as property, plant and equipment. Its fair value at the date of reclassification becomes its cost for subsequent accounting purposes.

3.5 Investment properties (cont'd)

If an owner-occupied property becomes an investment property because its use has changed, any difference resulting between the carrying amount and the fair value of this property at the date of transfer is recognised in other comprehensive income as revaluation reserves of property, plant and equipment. However, if the fair value gives rise to a reversal of a previous impairment, this write-back is recognised in the profit and loss statement. This revaluation reserve shall remain and be transferred to retained earnings upon disposal of this property.

If a development property becomes an investment property when there is a change in use, any difference resulting between the fair value of the property at that date and its previous carrying amount is recognised in the profit and loss statement. A change in use would involve an assessment of whether a property meets the definition of investment property and supporting evidence that a change in use has occurred. A change in intention, in isolation, is not enough to support a transfer.

3.6 Impairment of non-financial assets

Non-financial assets that have an indefinite useful life or have not yet been available for use are not subject to amortisation, but are tested at least annually for impairment. Assets that are subject to amortisation are reviewed for impairment whenever events or changes in circumstances indicate that the carrying amount may not be recoverable.

An impairment loss is recognised for the amount by which the asset's carrying amount exceeds its recoverable amount. The recoverable amount is the higher of the asset's fair value less costs to sell and value in use. For the purposes of assessing impairment, assets are grouped at the lowest levels for which there are separately identifiable cash flows (cash-generating units). Nonfinancial assets other than goodwill that suffered an impairment are reviewed for possible reversal of the impairment at each balance sheet date.

3.7 Financial assets

(i) Classification

The Group classifies its financial assets in the categories of those to be measured subsequently at fair value (either through other comprehensive income or through profit or loss) and those to be measured at amortised costs. The classification depends on the Group's business model for managing the financial assets and the contractual terms of the cash flows.

For assets measured at fair value, gains and losses will either be recorded in profit or loss or other comprehensive income. For investments in equity instruments that are not held for trading, this will depend on whether the Group has made an irrevocable election at the time of initial recognition to account for the equity investment at fair value through other comprehensive income ("FVOCI").

The Group reclassifies debt investments when and only when its business model for managing those assets changes.



3 SUMMARY OF SIGNIFICANT ACCOUNTING POLICIES (cont'd)

3.7 Financial assets (cont'd)

(ii) Recognition and derecognition

Regular way purchases and sales of financial assets are recognised on trade-date, the date on which the Group commits to purchase or sell the asset. Financial assets are derecognised when the rights to receive cash flows from the financial assets have expired or have been transferred and the Group has transferred substantially all the risks and rewards of ownership.

(iii) Measurement

At initial recognition, the Group measures a financial asset at its fair value plus, in the case of a financial asset not at fair value through profit or loss ("FVPL"), transaction costs that are directly attributable to the acquisition of the financial asset. Transaction costs of financial assets carried at FVPL are expensed in profit or loss.

Financial assets with embedded derivatives are considered in their entirety when determining whether their cash flows are solely payment of principal and interest.

Debt instruments

Subsequent measurement of debt instruments depends on the Group's business model for managing the asset and the cash flow characteristics of the asset. There are three measurement categories into which the Group classifies its debt instruments:

- Amortised cost: Assets that are held for collection of contractual cash flows where those cash flows represent solely payments of principal and interest are measured at amortised cost. Interest income from these financial assets is included in finance income using the effective interest method. Any gain or loss arising on derecognition is recognised directly in profit or loss and presented in other net gains/losses together with foreign exchange gains and losses. Impairment losses are presented as separate line item in the profit and loss statement.
- FVOCI: Assets that are held for collection of contractual cash flows and for selling the financial assets, where the assets' cash flows represent solely payments of principal and interest, are measured at FVOCI. Movements in the carrying amount are taken through other comprehensive income ("OCI"), except for the recognition of impairment gains or losses, interest income and foreign exchange gains and losses which are recognised in profit or loss. When the financial asset is derecognised, the cumulative gain or loss previously recognised in OCI is reclassified from equity to profit or loss and recognised in other net gains/losses. Interest income from these financial assets is included in finance income using the effective interest method. Foreign exchange gains and losses are presented in other net gains/losses and impairment expenses are presented as separate line item in the profit and loss statement.
- FVPL: Assets that do not meet the criteria for amortised cost or FVOCI are measured at FVPL. A gain or loss on a debt investment that is subsequently measured at FVPL is recognised in profit or loss and presented net within other net gains/losses in the period in which it arises.

3.7 Financial assets (cont'd)

(iii) Measurement (cont'd)

Equity instruments

The Group measures all equity investments at fair value. Where the Group's management has elected to present fair value gains and losses on equity investments in OCI, there is no subsequent reclassification of fair value gains and losses to profit or loss following the derecognition of the investment. Dividends from such investments continue to be recognised in profit or loss as other operating income when the Group's right to receive payments is established.

Changes in the fair value of financial assets at fair value through profit or loss are recognised in other net gains/losses in the profit and loss statement as applicable. Impairment losses (and reversal of impairment losses) on equity investments measured at FVOCI are not reported separately from other changes in fair value.

(iv) Impairment

The Group assesses on a forward looking basis the expected credit losses associated with its debt instruments carried at amortised cost and FVOCI. The impairment methodology applied depends on whether there has been a significant increase in credit risk.

For trade receivables, the Group applies the simplified approach permitted by HKFRS 9, which requires expected lifetime losses to be recognised from initial recognition of the receivables.

3.8 Offsetting financial instruments

Financial assets and liabilities are offset and the net amount reported in the balance sheet when there is a legally enforceable right to offset the recognised amounts and there is an intention to settle on a net basis or realise the asset and settle the liability simultaneously. The legally enforceable right must not be contingent on future events and must be enforceable in the normal course of business and in the event of default, insolvency or bankruptcy of the Company or the counterparty.

3.9 Derivative financial instruments

Derivatives are initially recognised at fair value on the date a derivative contract is entered into and are subsequently re-measured at their fair value at the end of each reporting period. The derivative is classified as a non- current asset or liability when the remaining maturity is more than twelve months, and as a current asset or liability when the remaining maturity of the contract is less than twelve months. Changes in fair value of derivatives are recognised in the profit and loss statement.



3 SUMMARY OF SIGNIFICANT ACCOUNTING POLICIES (cont'd)

3.10 Development properties

Development properties comprise leasehold land and land use rights, construction costs, an appropriate proportion of overhead expenditure and borrowing costs incurred during the construction period, less provisions for impairment. Development properties are carried at the lower of cost and net realisable value. Net realisable value takes into account the price ultimately expected to be realised, less applicable variable selling expenses and anticipated costs to completion.

Development properties are classified as current assets unless the construction period of the relevant property development project is expected to complete beyond normal operating cycle.

3.11 Inventories

Inventories comprise primarily operating supplies, food and beverages, engineering spare parts and guest supplies. Operating supplies, food and beverages are stated at the lower of cost and net realisable value. Engineering spare parts and guest supplies are stated at lower of cost and net realisable value and expensed when consumed. Costs are assigned to individual items on the first-in, first-out method. Net realisable value is the estimated selling price in the ordinary course of business, less applicable variable selling expenses.

3.12 Trade debtors

Trade debtors are recognised initially at the amount of consideration that is unconditional and subsequently measured at amortised cost using the effective interest method, less provision for impairment, as the Group holds the trade debtors with the objective to collect the contractual cash flows and those cash flows represent solely payments of principal and interest. The Group's impairment policies are set out in note 3.7(iv). The carrying amount of trade debtors is reduced through the use of an allowance account and the amount of the provision is recognised in the profit and loss statement within other operating expenses. When a debtor is uncollectible, it is written off against the allowance account for trade debtors. Subsequent recoveries of amounts previously written off are credited against other operating income in the profit and loss statement.

If the collection of trade debtors is expected in one year or less (or in the normal operating cycle of the business if longer), they are classified as current assets. If not, they are presented as non-current assets.

3.13 Mortgage loans receivable

First mortgage loans receivable is initially recognised at and are subsequently remeasured to their fair value at the end of each reporting period. Second mortgage loans receivable is classified as loans and receivable and is recognised initially at fair value and subsequently measured at amortised cost using the effective interest method, less provision for impairment.

Mortgage loans receivable is classified as current assets if expected to be settled within twelve months from the balance sheet date; otherwise, is classified as non-current.

3.14 Cash and cash equivalents

In the consolidated cash flow statement, cash and cash equivalents include cash in hand, deposits held at call with banks, other short-term highly liquid investments with original maturities of three months or less, and bank overdrafts. In the consolidated balance sheet, bank overdrafts are shown within borrowings in current liabilities.

3.15 Share capital

Ordinary shares are classified as equity. Incremental costs directly attributable to the issue of new shares or options are shown in equity as a deduction, net of tax, from the proceeds.

3.16 Borrowings and guaranteed notes

Borrowings and guaranteed notes are recognised initially at fair value, net of transaction costs incurred. Transaction costs are incremental costs that are directly attributable to the acquisition, issue or disposal of a financial asset or financial liability including fees and commissions to agents, advisers, levies by regulatory agencies and securities exchange, and transfer taxes and duties. Borrowings and guaranteed notes are subsequently stated at amortised cost; any difference between the proceeds, net of transaction costs, and the redemption value is recognised in the profit and loss statement over the period of the borrowings using the effective interest method. Fees paid on the establishment of loan facilities are recognised as transaction costs of the loan to the extent that it is probable that some or all of the facility will be drawn down. In this case, the fee is deferred until the draw-down occurs. To the extent there is no evidence that it is probable that some or all of the facility will be drawn down, the fee is capitalised as a pre-payment for liquidity services and amortised over the period of the facility to which it relates. Borrowings and guaranteed notes are classified as current liabilities unless the Group has an unconditional right to defer settlement of the liability for at least twelve months after the balance sheet date.

3.17 Trade creditors

Trade creditors are recognised initially at fair value and subsequently measured at amortised cost using the effective interest method. Trade creditors are classified as current liabilities if payment is due within one year or less (or in normal operating cycle of the business if longer). If not, they are presented as non-current liabilities.

3.18 Leases

Leases are recognised as a right-of-use asset and a corresponding liability at the date at which the leased asset is available for use by the Group.

Assets and liabilities arising from a lease are initially measured on a present value basis. Lease liabilities include the net present value of fixed payments (including in-substance fixed payments), less any lease incentives receivable.

The lease payments are discounted using the Group's incremental borrowing rate.

Lease payments are allocated between principal and finance cost. The finance cost is charged to the profit and loss statement over the lease period so as to produce a constant periodic rate of interest on the remaining balance of the liability for each period.

Right-of-use assets are measured at cost comprising the following:

- the amount of the initial measurement of lease liability, and
- any lease payments made at or before the commencement date less any lease incentives received



3 SUMMARY OF SIGNIFICANT ACCOUNTING POLICIES (cont'd)

3.18 Leases (cont'd)

Right-of-use assets are generally depreciated over the shorter of the assets useful life and the lease term on a straight-line basis.

Payments associated with short-term leases are recognised on a straight-line basis as an expense in the profit and loss statement. Short-term leases are leases with a lease term of 12 months or less.

Rental income from operating leases where the Group is a lessor is recognised as income on a straight-line basis over the lease term (note 3.23). Initial direct costs incurred in obtaining an operating lease are added to the carrying amount of the underlying asset and recognised as expense over the lease term on the same basis as rental income. The respective leased assets are included in the balance sheet based on their nature. The Group did not need to make any adjustments to the accounting for assets held as lessor as a result of adopting the new leasing standard.

3.19 Provisions

Provisions are recognised when there is a present legal or constructive obligation as a result of past events, and it is probable that an outflow of resources will be required to settle the obligation, and the amount has been reliably estimated. Where a provision is expected to be reimbursed, the reimbursement is recognised as a separate asset but only when the reimbursement is virtually certain.

When there are a number of similar obligations, the likelihood that an outflow will be required in settlement is determined by considering the class of obligations as a whole. A provision is recognised even if the likelihood of an outflow with respect to any one item included in the same class of obligations may be small.

Provisions are measured at the present value of the expenditures expected to be required to settle the obligation using a pre-tax rate that reflects current market assessments of the time value of money and the risk specific to the obligation. The increase in the provision due to passage of time is recognised as interest expense.

3.20 Current and deferred taxation

The tax expense for the period comprises current and deferred tax. Tax is recognised in the profit and loss statement, except to the extent that it relates to items recognised directly in other comprehensive income or directly in equity. In this case, the tax is also recognised in other comprehensive income or directly in equity respectively.

The current taxation charge is calculated on the basis of the tax laws enacted or substantively enacted at the balance sheet date in the countries where the subsidiaries, joint ventures and associated companies operate and generate taxable income. Management periodically evaluates positions taken in tax returns with respect to situations in which applicable tax regulation is subject to interpretation. It establishes provisions where appropriate on the basis of amounts expected to be paid to the tax authorities.

3.20 Current and deferred taxation (cont'd)

Deferred taxation is recognised, using the liability method, on temporary differences arising between the tax bases of assets and liabilities and their carrying amounts in the financial statements. However, deferred taxation liabilities are not recognised if they arise from the initial recognition of goodwill, the deferred taxation is not accounted for if it arises from initial recognition of an asset or liability in a transaction other than a business combination that at the time of the transaction affects neither accounting nor taxable profit or loss. Deferred taxation is determined using tax rates and laws that have been enacted or substantively enacted by the balance sheet date and are expected to apply when the related deferred taxation asset is realised or the deferred taxation liability is settled.

Deferred taxation assets are recognised only to the extent that it is probable that future taxable profit will be available against which the temporary differences can be utilised.

Deferred taxation liability are provided on taxable temporary differences arising from investments in subsidiaries, associated companies and joint arrangements, except for deferred taxation liabilities where the timing of the reversal of the temporary difference is controlled by the Group and it is probable that the temporary difference will not reverse in the foreseeable future. Generally the Group is unable to control the reversal of the temporary difference for associated companies. Only when there is an agreement in place that gives the Group the ability to control the reversal of the temporary difference in the foreseeable future, deferred taxation liability in relation to taxable temporary differences arising from the associated company's undistributed profits is not recognised.

Deferred taxation assets are recognised on deductible temporary differences arising from investments in subsidiaries, associated companies and joint arrangements only to the extent that it is probable the temporary difference will reverse in the future and there is sufficient taxable profit available against which the temporary difference can be utilised.

Deferred taxation assets and liabilities are offset when there is a legally enforceable right to offset current tax assets against current tax liabilities and when the deferred taxation assets and liabilities relate to income taxes levied by the same taxation authority on either the taxable entity or different taxable entities where there is an intention to settle the balances on a net basis.

3.21 Employee benefits

(a) Employee entitlements, benefits and bonuses

Contributions to publicly or privately administered defined contribution retirement or pension plans on a mandatory, contractual or voluntary basis are recognised as employee benefit expense in the financial period when they are due. The Group has no further payment obligations once the contributions have been paid. Prepaid contributions are recognised as an asset to the extent that a cash refund or a reduction in the future payments is available.

Employee entitlements to annual leave and long service leave are recognised when they accrue to employees. A provision is made for the estimated liability for annual leave and long-service leave as a result of services rendered by employees up to the balance sheet date. Employee entitlements to sick leave and maternity leave are not recognised until the time of leave.



3 SUMMARY OF SIGNIFICANT ACCOUNTING POLICIES (cont'd)

3.21 Employee benefits (cont'd)

(a) Employee entitlements, benefits and bonuses (cont'd)

Provisions for bonus plans due wholly within twelve months after balance sheet date are recognised when the Group has a present legal or constructive obligation as a result of services rendered by employees and a reliable estimate of the obligation can be made.

(b) Share-based compensation

The Group operates a number of equity-settled, share-based compensation plans, under which the entity receives services from employees as consideration for equity instruments (options) of the Group.

The fair value of the employee services received in exchange for the grant of the options is recognised as an expense. The total amount to be expensed is determined by reference to the fair value of the options granted:

- including any market performance conditions;
- excluding the impact of any service and non-market performance vesting conditions (for example, profitability, sales growth targets and retaining an employee of the entity over a specified time period); and
- including the impact of any non-vesting conditions (for example, the requirement for employees to save).

Non-market vesting conditions are included in assumptions about the number of options that are expected to vest. The total expense is recognised over the vesting period, which is the period over which all of the specified vesting conditions are to be satisfied. At the end of each balance sheet date, the entity revises its estimates of the number of options that are expected to vest based on the non-marketing vesting conditions. It recognises the impact of the revision to original estimates, if any, in the profit and loss statement, with a corresponding adjustment to equity.

When the options are exercised, the Company issues new shares. The proceeds received net of any directly attributable transaction costs are credited to share capital and share premium.

The grant by the Company of options over its equity instruments to the employees of subsidiary undertakings in the Group is treated as a capital contribution. The fair value of employee services received, measured by reference to the grant date fair value, is recognised over the vesting period as an increase to investment in subsidiary undertakings, with a corresponding credit to equity in the parent entity accounts.

3.22 Borrowing costs

General and specific borrowing costs directly attributable to the acquisition, construction or production of a qualifying asset that necessarily takes a substantial period of time to complete and prepare for its intended use or sale are capitalised as part of the cost of that asset until such time as the assets are substantially ready for their intended use or sales. All other borrowing costs are charged to the profit and loss statement in the financial period in which they are incurred.

Investment income earned on the temporary investment of specific borrowings pending their expenditure on qualifying assets is deducted from the borrowing costs eligible for capitalisation.

3.23 Revenue recognition

Revenue comprises the fair value of the consideration received or receivable and is shown, net of value-added tax, returns, rebates and discounts, allowances for credit and other revenue reducing factors.

Revenue is recognised when it is probable that future economic benefits will flow to the Group and specific criteria for each of the activities of the Group have been met. Estimates are based on historical results, taking into consideration the type of customers, the type of transactions and the specifics of each arrangement.

(a) Sales of properties

Revenue is recognised when or as the control of the asset is transferred to the customer. Depending on the terms of the contract and the laws that apply to the contract, control of the asset may be transferred over time or at a point in time. If properties have no alternative use to the Group contractually and the Group has an enforceable right to payment from the customers for performance completed to date, the Group satisfies the performance obligation over time and therefore, recognises revenue over time in accordance with the input method for measuring progress. Otherwise, revenue is recognised at a point in time when the customer obtains control of the completed property.

For property development and sales contract for which the control of the property is transferred over-time, the performance obligation is measured based on the Group's efforts or inputs to the satisfaction of the performance obligation, by reference to the contract costs incurred up to the end of reporting period as a percentage of total estimated costs for each contract.

For property development and sales contract for which the control of the property is transferred at a point in time, revenue is recognised when the customer obtains the physical possession or the legal title of the completed property and the Group has present right to payment and the collection of the consideration is probable.

Whether there is an enforceable right to payment and hence the related contract revenue should be recognised over time, depends on the terms of each contract and the relevant laws that apply to that contract. To assess the enforceability of right to payment, the Group has reviewed the terms of its contracts and the relevant local laws, considered the local regulators' views and practices and obtained legal advice, where necessary.



3 SUMMARY OF SIGNIFICANT ACCOUNTING POLICIES (cont'd)

3.23 Revenue recognition (cont'd)

(a) Sales of properties (cont'd)

In determining the transaction price, the Group adjusts the promised amount of consideration for the effect of a financing component if it is significant.

Contract acquisition costs incurred to obtain contracts are capitalised and amortised when the related revenue are recognised.

(b) Rental income

Rental income net of any incentives given to the lessees is recognised over the periods of the respective leases on a straight-line basis.

(c) Hotel operation income

Hotel operation income is recognised when the services are rendered.

(d) Interest income

Interest income from financial assets at FVPL is included in the net fair value gains/losses on these assets. Interest income on financial assets at amortised cost is recognised in the profit and loss statement as other operating income.

Interest income is calculated by applying the effective interest rate to the gross carrying amount of a financial asset except for financial assets that subsequently become credit-impaired. For credit impaired financial assets, the effective interest rate is applied to the net carrying amount of the financial asset (after deduction of the loss allowance).

(e) Dividend income

Dividend is received from financial assets measured at FVOCI and is recognised as other operating income in profit or loss when the right to receive payment is established.

3.24 Foreign currencies

(a) Functional and presentation currency

Items included in the financial statements of each of the Group's entities are measured using the currency of the primary economic environment in which the entity operates (the "functional currency"). The consolidated financial statements are presented in Hong Kong dollar, which is the Company's functional currency and the Group's presentation currency.

(b) Transactions and balances

Foreign currency transactions are translated into the functional currency using the exchange rates prevailing at the dates of the transactions or valuation where items are re-measured. Foreign exchange gains and losses resulting from the settlement of such transactions and from the translation at year-end exchange rates of monetary assets and liabilities denominated in foreign currencies are recognised in the profit and loss statement, except when deferred in other comprehensive income as qualifying cash flow hedges or qualifying net investment hedges.

Foreign exchange gains and losses are presented in the profit and loss statement as other net gains/losses. Exchange differences arising from translation of inter-company loan balances between Group entities are recognised in other comprehensive income and accumulated under the heading of exchange reserve when such loans form part of the Group's net investment in a foreign entity.

3.24 Foreign currencies (cont'd)

(b) Transactions and balances (cont'd)

Translation differences on non-monetary financial assets held at FVPL are recognised in profit or loss as part of the fair value gain or loss. Translation differences on non-monetary financial assets held at FVOCI are included in the fair value through other comprehensive income reserve in other comprehensive income.

(c) Group companies

The results and financial position of all the entities in the Group that have a functional currency different from the presentation currency are translated into the presentation currency as follows:

- (i) assets and liabilities for each balance sheet presented are translated at the closing rates at the date of that balance sheet;
- (ii) income and expenses for each profit and loss statement are translated at average exchange rates; and
- (iii) all resulting exchange differences are recognised in other comprehensive income.

Goodwill and fair value adjustments arising on the acquisition of a foreign entity are treated as assets and liabilities of the foreign entity and translated at the closing rates at the balance sheet date. Exchange differences arising are recognised in other comprehensive income.

(d) Disposal of foreign operation and partial disposal

On the disposal of a foreign operation (that is, a disposal of the Group's entire interest in a foreign operation, or a disposal involving loss of control over a subsidiary that includes a foreign operation, a disposal involving loss of joint control over a joint venture that includes a foreign operation, or a disposal involving loss of significant influence over an associated company that includes a foreign operation), all of the exchange differences accumulated in equity in respect of that operation attributable to the equity holders of the Company are reclassified to profit or loss.

In the case of a partial disposal that does not result in the Group losing control over a subsidiary that includes a foreign operation, the proportionate share of accumulated exchange differences are re-attributed to non-controlling interests and are not recognised in profit or loss. For all other partial disposals (that is, reductions in the Group's ownership interest in associated companies or joint ventures that do not result in the Group losing significant influence or joint control) the proportionate share of the accumulated exchange difference is reclassified to profit or loss.

3.25 Government grants

Grants from the government are recognised at their fair value where there is a reasonable assurance that the grant will be received and the Group will comply with all attached conditions. Government grants relating to costs are deferred and recognised in the profit and loss statement over the period necessary to match them with the costs that they are intended to compensate.



3 SUMMARY OF SIGNIFICANT ACCOUNTING POLICIES (cont'd)

3.26 Financial guarantees

Financial guarantees are recognised as a financial liability at the time the guarantee is issued. The liability is initially measured at fair value and subsequently at the higher of (1) the amount determined in accordance with the expected credit loss model under HKFRS 9; and (2) the amount initially recognised less, where appropriate, the cumulative amount of income recognised in accordance with the principles of HKFRS 15.

The fair value of financial guarantees is determined based on the present value of the difference in cash flows between the contractual payments required under the debt instrument and the payments that would be required without the guarantee, or the estimated amount that would be payable to a third party for assuming the obligations.

Where guarantees in relation to loans or other payables of associated companies or joint ventures are provided for no compensation, the fair values are accounted for as contributions and recognised as part of the cost of the investment.

3.27 Dividend distribution

Dividend distribution to the Company's shareholders is recognised as a liability in the Group's financial statements in the period in which the dividends are approved by the Company's shareholders or directors, where appropriate.

4 FINANCIAL RISK MANAGEMENT

The Group's activities expose it to a variety of financial risks: market risk (including foreign exchange risk, interest rate risk and price risk), credit risk and liquidity risk. Management manages and monitors these exposures to ensure appropriate measures are implemented on a timely and effective manner. The property industry is sensitive to the economic environment in Hong Kong and Mainland China, which will affect the volumes and selling prices of property transactions. The Group mainly relies on sales of properties, renewal of bank borrowings and issuance of guaranteed notes to fund its operations.

Risk management is carried out by the management of the Group under the supervision of the Board. The management of the Group identifies, evaluates and manages significant financial risks in the individual operating units of the Group. The Board provides guidance for overall risk management.

4.1 Financial risk factor

(a) Market risk

(i) Foreign exchange risk

The Group operates in Hong Kong and Mainland China and is exposed to foreign exchange risk arising from various currency exposures, primarily with respect to Renminbi ("RMB").

Foreign exchange risk mainly arises from future commercial transactions, recognised assets and liabilities, which are denominated in a currency that is not the functional currency of the entities in the Group.

The Group's borrowings are mainly denominated in the functional currency of the entities to minimise the foreign currency risk.

4 FINANCIAL RISK MANAGEMENT (cont'd)

4.1 Financial risk factor (cont'd)

(a) Market risk (cont'd)

(i) Foreign exchange risk (cont'd)

The Group would also consider entering into forward foreign exchange contracts to reduce foreign exchange risk exposure where necessary. The Group does not hedge any net investments in foreign operations.

At 31 December 2021 if Hong Kong dollar had strengthened or weakened by 3% (2020: 3%) against RMB, with all other variables held constant, profit before taxation for the year would have been lower or higher by approximately HK\$0.2 million (2020: HK\$0.4 million) mainly as a result of foreign exchange losses/gains arising from cash at banks.

(ii) Interest rate risk

The Group is exposed to cash flow interest rate risk due to the fluctuation of the prevailing market interest rate on bank deposits, amounts due from joint ventures/ associated companies, mortgage loans receivable and bank loans.

The interest rate risk arises primarily from borrowings. Borrowings with variable rates expose the Group to cash flow interest rate risk. Borrowings with fixed rates expose the Group to fair value interest rate risk.

With regard to cash flow interest rate risk of borrowings, when opportunities arise, the Group considers the use of interest rate swaps to fix the interest costs for long term. In case of funding requirement, other than bank borrowings, the Group may issue fixed-rate instruments, such as bonds, to avoid fluctuation of interest costs over the period of the instruments.

The Group has followed a policy of developing long-term banking facilities to match its long-term investments in Hong Kong and Mainland China. The policy also involves close monitoring of interest rate movements and replacing and entering into new banking facilities when favourable pricing opportunities arise. At 31 December 2021, if interest rates had been increased or decreased by 1% (2020: 1%) with all other variables held constant, the profit before taxation for the year (before capitalisation) would increase or decrease by approximately HK\$25 million (2020: decrease or increase by approximately HK\$59 million) mainly as a result of lower or higher interest expenses.

(iii) Price risk

The Group is exposed to equity securities price risk through investments held by the Group classified as financial assets at fair value through other comprehensive income which are publicly traded and financial assets at fair value through profit or loss.

At 31 December 2021, if the share price of the financial assets at fair value through other comprehensive income had been increased or decreased by 10% (2020: 10%) with all other variables held constant, the equity would increase or decrease by approximately HK\$656 million (2020: HK\$979 million).



4 FINANCIAL RISK MANAGEMENT (cont'd)

- 4.1 Financial risk factor (cont'd)
 - (a) Market risk (cont'd)
 - (iii) Price risk (cont'd)

At 31 December 2021, if the trade price of the financial assets at fair value through profit or loss had been increased or decreased by 10% (2020: 10%) with all other variables held constant, the profit before taxation for the year would increase or decrease by approximately HK\$117 million (2020: HK\$197 million).

(b) Credit risk

The Group's credit risk is primarily attributable to trade and other debtors, mortgage loans receivable, bank deposits, amounts due from joint ventures and associated companies.

The Group has policies in place to ensure that sales of properties, goods and services are made to customers with an appropriate credit history. The Group reviews the recoverable amount of the debtors and loans receivable on a regular basis and an allowance for doubtful debts is made where there is an expected credit loss.

To measure the expected credit losses, debtors and loans receivable are grouped based on shared credit risk characteristics and the days past due. The expected loss rates are based on the historical payment profiles and the corresponding historical credit losses. The historical loss rates are adjusted to reflect current and forward-looking information on macroeconomic factors and industry trends affecting the ability of the debtors to settle the outstanding balances.

In respect of credit exposures to customers for sales of properties, the Group normally receives deposits or progress payments from individual customers prior to the completion of sales transactions. For mortgage loans receivable, credit assessments are carried out before approving loans to the customers. Regular review with stringent monitoring procedures are conducted for overdue debts. With regard to credit exposure to customers for rental of properties, the Group also receives rental payments in advance with sufficient initial rental deposits to cover potential default in future rental payments. The Group monitors the credibility of joint ventures and associated companies continuously.

The credit risk on liquid funds is limited because around 76% (2020: 77%) of the funds are placed in banks with high credit rankings, ranging from Aa to A, and the remaining 24% (2020: 23%) in local banks in different countries with close monitoring by the management and there is no concentration in any particular bank. Management does not expect any losses from non-performance of these banks.

(c) Liquidity risk

Liquidity risk is the risk that the Group is unable to meet its current obligations when they fall due.

The Group measures and monitors its liquidity through the maintenance of prudent ratios regarding the liquidity structure of the overall assets, liabilities, loans and commitments of the Group. It prepares cash flow forecasts to assess funding needs on a regular and rolling basis and, if necessary, obtains financing to meet the funding requirement.

4 FINANCIAL RISK MANAGEMENT (cont'd)

4.1 Financial risk factor (cont'd)

(c) Liquidity risk (cont'd)

The Group also maintains a level of liquid assets that ensures the availability of sufficient cash flows to meet any unexpected and material cash requirements in the course of ordinary business. In addition, standby credit facilities are obtained from banks to provide contingent liquidity support. As at 31 December 2021, the Group's total undrawn facilities amounted to approximately HK\$18.1 billion (2020: HK\$12.1 billion).

The Group has a number of alternative plans to mitigate the potential impacts on anticipated cash flows should there be significant adverse changes in economic environment. These include adjusting the construction progress of development properties, implementing cost control measures and accelerating sales with more flexible pricing. The Group will, base on its assessment of the relevant future costs and benefits, pursue such options as are appropriate.

The contractual maturity of the Group for its financial liabilities, drawn up based on the undiscounted cash flows of financial liabilities based on the earliest date on which the Group is required to pay, including both interest and principal, is set out below.

| | Within 1 year HK\$'000 | Between 1 and 2 years HK\$'000 | Between 2 and 5 years HK\$'000 | Over 5 years HK\$'000 | Total HK\$'000 |
|--|------------------------------|---|---|---|--------------------------|
| | | | | | |
| At 31 December 2021 Borrowings | 2,876,000 | 7,993,742 | 8,560,767 | 260,225 | 19,690,734 |
| Lease liabilities | 2,878,000 | 5,455 | 8,500,707 | 200,225 | 19,090,734 |
| Trade creditors | 1,739,999 | | _ | _ | 1,739,999 |
| Other creditors and accruals | 428,968 | _ | _ | _ | 428,968 |
| Amounts due to joint ventures | 773,232 | _ | _ | _ | 773,232 |
| Amounts due to associated companies | 142,289 | _ | _ | _ | 142,289 |
| | | | | | |
| Total | 5,966,182 | 7,999,197 | 8,560,767 | 260,225 | 22,786,371 |
| | | | | | |
| At 31 December 2020 | | | | | |
| Borrowings | 5,815,914 | 6,015,054 | 13,466,254 | 514,913 | 25,812,135 |
| Guaranteed notes | 1,023,102 | — | — | — | 1,023,102 |
| Lease liabilities | 3,574 | 3,912 | _ | — | 7,486 |
| Trade creditors | 959,393 | — | _ | — | 959,393 |
| Other creditors and accruals | 348,495 | — | _ | — | 348,495 |
| Amounts due to joint ventures | 650,102 | — | _ | _ | 650,102 |
| Amounts due to associated companies | 143,715 | — | _ | _ | 143,715 |
| Amounts due to non-controlling interests | 19,713 | — | — | — | 19,713 |
| | | | | | |
| Total | 8,964,008 | 6,018,966 | 13,466,254 | 514,913 | 28,964,141 |

Note:

The table above excludes guarantees executed by the Group that management considers the likely realisation of the guarantees to be minimal.

Interest on borrowings and guaranteed notes are calculated on balances held as at 31 December 2021 and 2020. Floating-rate interest is estimated using the current interest rate as at 31 December 2021 and 2020 respectively.



4 FINANCIAL RISK MANAGEMENT (cont'd)

4.2 Capital risk management

The Group manages its capital to ensure that the Group will be able to continue as a going concern while maximising the return to shareholders through the optimisation of borrowings and equity.

The Directors of the Company review the capital structure periodically. As a part of this review, the Directors of the Company assess the annual budget prepared by its finance team which reviews, inter alia, the planned construction projects proposed by its project team and takes into account the timing of funding so required. Based on the proposed annual budget, the Directors of the Company consider the cost of capital and the risks associated with capital. The Directors of the Company also balance its overall capital structure through the payment of dividends, new share issues, if applicable, as well as the issue of new debt or the redemption of existing debt.

Consistent with others in the industry, the Group monitors capital on the basis of the gearing ratio, which is calculated as net borrowings to total equity. Net borrowings is calculated as total borrowings, including current, non-current borrowings and guaranteed notes, less cash and bank deposits.

The gearing ratio is calculated as follows:

| | 2021 HK\$'000 | 2020 HK\$'000 |
|------------------------------|------------------|------------------|
| | | |
| Total borrowings | 18,983,966 | 25,041,867 |
| Less: Cash and bank deposits | (8,136,563) | (7,673,477) |
| | | |
| Net borrowings | 10,847,403 | 17,368,390 |
| | | |
| Total equity | 45,215,434 | 44,824,962 |
| Gearing ratio | 24% | 39% |

4.3 Fair value estimation

The disclosure of fair value measurements of financial instruments carried at fair value by level in the following fair value measurement hierarchy:

- Quoted prices (unadjusted) in active markets for identical assets or liabilities (Level 1).
- Inputs other than quoted prices included within level 1 that are observable for the asset or liability, either directly (that is, as prices) or indirectly (that is, derived from prices) (Level 2).
- Inputs for the asset or liability that are not based on observable market data (that is, unobservable inputs) (Level 3).

4 FINANCIAL RISK MANAGEMENT (cont'd)

4.3 Fair value estimation (cont'd)

(a) Financial instruments in Level 1

The fair value of financial instruments traded in active markets is based on quoted market prices at the balance sheet date. A market is regarded as active if quoted prices are readily and regularly available from an exchange, dealer, broker, industry group, pricing service, or regulatory agency, and those prices represent actual and regularly occurring market transactions on an arm's length basis. The quoted market price used for financial assets held by the Group is the current bid price. These instruments are included in Level 1. Instruments included in Level 1 comprise primarily Hong Kong listed equity investments classified as financial assets at fair value through other comprehensive income (note 22).

(b) Financial instruments in Level 2

The fair value of financial instruments that are not traded in an active market (for example, over- the-counter derivatives) is determined by using valuation techniques. These valuation techniques maximise the use of observable market data where it is available and rely as little as possible on entity specific estimates. If all significant inputs required to fair value an instrument are observable, the instrument is included in Level 2.

If one or more of the significant inputs is not based on observable market data, the instrument is included in Level 3.

Specific valuation techniques used to value financial instruments include:

- Quoted market prices or dealer quotes for similar instruments.
- The fair value of interest rate swaps is calculated as the present value of the estimated future cash flows based on observable yield curves.
- The fair value of forward foreign exchange contracts is determined using forward exchange rates at the balance sheet date, with the resulting value discounted back to present value.
- Other techniques, such as discounted cash flow analysis, are used to determine fair value for the remaining financial instruments.

Note that all the resulting fair value estimates are included in Level 2.

Instruments included in Level 2 comprise financial assets at fair value through profit or loss (note 27) and derivative financial instruments (note 34).

There was no transfer of financial assets between Level 1 and Level 2 fair value hierarchy classifications.

The fair values of long-term borrowings are estimated using the expected future contractual payments discounted at current market interest rates.



4 FINANCIAL RISK MANAGEMENT (cont'd)

4.3 Fair value estimation (cont'd)

The fair values of financial instruments that are not traded in an active market, which include unlisted pooled fund are determined with reference to quoted market price provided by the bank which may use established valuation techniques to ascertain the price.

The face values less any estimated credit adjustments for financial assets and liabilities with a maturity of less than one year, balances with joint ventures and associated companies, debtors, tender deposits, bank balances, creditors and current borrowings are assumed to approximate their fair values.

See note 18 for disclosures of the investment properties that are measured within level 3 of the fair value hierarchy.

The fair value of first mortgage loans receivable (note 23) is determined using discounted cash flow valuation techniques with reference to the lending rates from financial institution and is measured within level 3 of the fair value hierarchy.

5 CRITICAL ACCOUNTING ESTIMATES AND JUDGMENTS

Estimates and judgments used in preparing the consolidated financial statements are continually evaluated and are based on historical experience and other factors, including expectations of future events that are believed to be reasonable under the circumstances. The Group makes estimates and assumptions concerning the future. The resulting accounting estimates will, by definition, seldom equal the related actual results.

The estimates and assumptions that have a significant risk of causing a material adjustment to the carrying amounts of assets and liabilities are addressed below:

(a) Fair values of investment properties

The fair values of investment properties are determined by independent valuers on an open market for existing use basis. In making the judgment, the Group considers information from a variety of sources including:

- (i) current prices in an active market for properties of different nature, condition or location (or subject to different lease or other contracts), adjusted to reflect those differences;
- (ii) recent prices of similar properties in less active markets, with adjustments to reflect any changes in economic conditions since the date of the transactions that occurred at those prices;
- (iii) discounted cash flow projections based on reliable estimates of future cash flows, derived from the terms of any existing lease and other contracts, and (where possible) from external evidence such as current market rents for similar properties in the same location and condition, and using discount rates that reflect current market assessments of the uncertainty in the amount and timing of the cash flows; and
- (iv) estimated development costs and developer's profit.

5 CRITICAL ACCOUNTING ESTIMATES AND JUDGMENTS (cont'd)

(a) Fair values of investment properties (cont'd)

If information on current or recent prices of investment properties is not available, the fair values of investment properties are determined using valuation techniques as disclosed in note 18. The Group uses assumptions that are mainly based on market conditions existing at each balance sheet date.

The principal assumptions underlying management's estimation of fair value are those related to: the receipt of contractual rentals; expected future market rentals; maintenance requirements; and appropriate discount rates. These valuations are regularly compared to actual market yield data, actual transactions by the Group and those reported by the market and actual or estimated development costs. The valuations are reviewed annually by external valuers.

(b) Provision for development properties

The Group assesses the carrying amounts of properties under development and completed properties for sale according to their net realisable value based on the realisability of these properties, taking into account estimated costs to completion based on past experience and estimated net sales value based on prevailing market conditions. Provision is made when events or changes in circumstances indicate that the carrying amounts may not be realised. The assessment requires the use of judgment and estimates.

(c) Current and deferred taxation and land appreciation tax

Significant judgment is required in determining the provision for taxation. There are many transactions and calculations for which the ultimate determination is uncertain during the ordinary course of business. Where the final taxation outcome of these matters is different from the amounts that were initially recorded, such difference will impact the provision for current and deferred taxation in the financial period in which such determination is made.

The Group is subject to land appreciation tax in Mainland China. However, the actual implementation of this tax is uncertain and varies amongst local tax authorities. Accordingly, significant judgment is required in determining the amount of the land appreciation tax and its related tax provision. The Group recognises land appreciation tax based on best estimates according to the understanding of the tax rules. The final taxation outcome could be different from the amounts that were initially recorded, and these differences will impact the provision for taxation in the financial period in which such determination is made.

Deferred taxation assets relating to certain temporary differences and tax losses are recognised when management considers to be probable that future taxable profit will be available against which the temporary differences or tax losses can be utilised. The outcome of their actual utilisation may be different.

(d) Share-based payments

The fair value of option granted is estimated by an independent professional valuer based on the various assumptions on volatility, life of options, dividend paid out rate and annual risk-free interest rate, excluding the impact of any non-market vesting conditions, which generally represent the best estimate of the fair value of the options at the date of granting the options.



5 CRITICAL ACCOUNTING ESTIMATES AND JUDGMENTS (cont'd)

(e) Impairment of non-financial assets

The Group tests at each balance sheet date whether assets that have indefinite useful lives have suffered any impairment. Other assets are reviewed for impairment whenever events or changes in circumstances indicate that the carrying amount of the asset exceeds its recoverable amount.

The recoverable amount of an asset or a cash-generating unit is determined based on value-inuse calculations. These calculations require the use of estimates, such as discount rates, future profitability and growth rates.

(f) Recoverability of other non-current assets and debtors

The Group assess whether there is objective evidence that other non-current assets and debtors are impaired. It recognises impairment based on assumptions about risk of default and expected loss rates. The Group use judgement in making these assumptions and selecting the inputs to the impairment calculation, based on the Group's past history, existing market conditions as well as forward looking estimates at the end of each reporting year. The final outcome of the recoverability and cash flows of these non-current assets and debtors will impact the amount of impairment required.

(g) Fair value of certain financial assets and derivative financial instruments

The fair value of financial assets and derivative financial instruments that are not traded in an active market is determined by using valuation techniques. The Group uses its judgement to select a variety of methods and make assumptions that are mainly based on market conditions existing at the end of each reporting period. Significant management judgement and assumption was needed in the assessment of the fair value of the investments as detailed in note 4.3.

6 SEGMENT INFORMATION

The Group is principally engaged in property development and investment in Hong Kong and Mainland China. In accordance with the internal financial reporting of the Group provided to the chief operating decision-maker for the purposes of allocating resources, assessing performance of the operating segments and making strategic decisions, the reportable operating segments are property development and property investment. The Group regards the Board as the chief operating decision-maker.

The results of the operating segments represent the adjusted earnings before interest, tax, depreciation, amortisation and certain items (the "Adjusted EBITDA"). Certain items include other operating income/expenses, other net gains/losses, change in fair value of investment properties and fair value gain on transfer of development properties/investment properties. The adjusted EBITDA excludes the share of results of joint ventures and associated companies. There are no sales or trading transactions between the operating segments. Others represent corporate level activities including central treasury management, hotel operation and administrative function.

6 SEGMENT INFORMATION (cont'd)

Segment assets represent total assets excluding joint ventures and associated companies and other assets. Other assets mainly include financial assets at fair value through other comprehensive income, hotel building, inventories and other non-operating assets held by the corporate office.

| | | | Durat | | |
|---|------------------------|--------------------|------------------------|------------|-------------------------|
| | Property d | evelopment | Property investment | Others | Total |
| | Troperty u | Mainland | investment | others | Total |
| | Hong Kong | China | | | |
| | Hong Kong HK\$'000 | HK\$'000 | HK\$'000 | HK\$'000 | HK\$'000 |
| | 111(\$ 000 | 1113 000 | 111(3 000 | 111(\$ 000 | 111(3 000 |
| Year ended 31 December 2021 | | | | | |
| Revenue from contracts with customers: | | | | | |
| Recognised at a point in time | 9,864,379 | 5,614,643 | _ | _ | 15,479,022 |
| Recognised over time | | | _ | 64,591 | 64,591 |
| Revenue from other sources: | | | | | |
| — Rental income | _ | _ | 674,087 | _ | 674,087 |
| | | | • | | |
| Revenue | 9,864,379 | 5,614,643 | 674,087 | 64,591 | 16,217,700 |
| Adjusted EBITDA | 3,246,448 | 1,434,818 | 528,836 | (275,089) | 4,935,013 |
| | 5,240,440 | 1,154,010 | 520,050 | (275,005) | 4,555,615 |
| Other income and expenses/gains, net | | | | | (490,268) |
| Depreciation and amortisation | | | | | (430,200) (32,472) |
| Change in fair value of investment properties | | | 116,793 | | 116,793 |
| Fair value gain on transfer of development properties | | | , | | , |
| to investment properties | | | 102,571 | | 102,571 |
| Fair value gain on transfer of investment properties | | | | | |
| to development properties | | | 484,571 | | 484,571 |
| Finance costs | | | · | | (36,122) |
| Share of (losses)/profits of joint ventures | (29,819) | 23,840 | | | (5,979) |
| Share of profits of associated companies | 1,165 | 14,850 | | | 16,015 |
| | | | | | |
| Profit before taxation | | | | | 5,090,122 |
| Taxation charge | | | | | (1,650,829) |
| | | | | | |
| Profit for the year | | | | | 3,439,293 |
| Ac. ct. 24 December 2024 | | | | | |
| As at 31 December 2021 | 0.242.700 | 20.072.020 | 47 642 042 | | E7 030 C70 |
| Segment assets | 9,342,789 | 30,072,938 | 17,612,943 | 6 002 940 | 57,028,670 |
| Other assets Joint ventures | 0 470 467 | 1 974 690 | _ | 6,993,849 | 6,993,849 |
| Associated companies | 9,479,467 3,113,050 | 1,874,680 7,882 | _ | _ | 11,354,147 3,120,932 |
| | 5,115,050 | 1,002 | | | 3,120,932 |
| Total assets | 21,935,306 | 31,955,500 | 17,612,943 | 6,993,849 | 78,497,598 |
| | ,, | ,, | ,, | | .,, |
| | | | | | |



6 SEGMENT INFORMATION (cont'd)

| | | | Property | | |
|---|------------|------------|------------|------------|-------------|
| | Property d | evelopment | investment | Others | Total |
| | | Mainland | | | |
| | Hong Kong | China | LIV¢/000 | LIK¢/000 | |
| | HK\$'000 | HK\$'000 | HK\$'000 | HK\$'000 | HK\$'000 |
| Year ended 31 December 2020 | | | | | |
| Revenue from contracts with customers: | | | | | |
| - Recognised at a point in time | 8,109,785 | 2,992,105 | _ | _ | 11,101,890 |
| — Recognised over time | — | — | — | 70,366 | 70,366 |
| Revenue from other sources: | | | | | |
| — Rental income | | _ | 560,227 | | 560,227 |
| Revenue | 8,109,785 | 2,992,105 | 560,227 | 70,366 | 11,732,483 |
| Adjusted EBITDA | 3,699,672 | 1,608,518 | 440,473 | (250,926) | 5,497,737 |
| , | | | , | | |
| Other income and expenses/losses, net | | | | | (326,211 |
| Depreciation and amortisation | | | | | (30,237 |
| Change in fair value of investment properties | | | (310,009) | | (310,009 |
| Finance costs | | | | | (31,583 |
| Share of profits of joint ventures | 34,582 | 33,052 | | | 67,634 |
| Share of losses of associated companies | (3,091) | (3,916) | | | (7,007) |
| Profit before taxation | | | | | 4,860,324 |
| Taxation charge | | | | | (1,564,805) |
| Profit for the year | | | | | 3,295,519 |
| As at 31 December 2020 | | | | | |
| Segment assets | 14,256,743 | 27,421,051 | 16,211,050 | _ | 57,888,844 |
| Other assets | — | — | — | 10,230,228 | 10,230,228 |
| Joint ventures | 9,468,521 | 1,068,172 | — | _ | 10,536,693 |
| Associated companies | 3,098,300 | | | | 3,098,300 |
| Total assets | 26,823,564 | 28,489,223 | 16,211,050 | 10,230,228 | 81,754,065 |
| Total liabilities | 16,389,529 | 16,998,310 | 3,391,612 | 149,652 | 36,929,103 |
| | | | | | |
| Year ended 31 December 2021 | 746 | 43 440 | 4 224 004 | 4 205 | 1 240 024 |
| Additions to non-current assets | 716 | 12,149 | 1,334,881 | 1,285 | 1,349,031 |
| Year ended 31 December 2020 | | | | | |
| Additions to non-current assets | 1,813 | 3,533 | 35,456 | 1,288 | 42,090 |

6 SEGMENT INFORMATION (cont'd)

7

Rental income

Hotel operations

Geographical segment information

The Group operates in two (2020: two) main geographical areas: Hong Kong and Mainland China. The revenue for the years ended 31 December 2021 and 2020 and total non-current assets (other than joint ventures, associated companies, financial assets at fair value through other comprehensive income, deferred taxation assets, derivative financial instruments and other non-current assets) as at 31 December 2021 and 2020 by geographical area are as follows:

| | 2021 | 2020 |
|--------------------|------------|------------|
| | HK\$'000 | HK\$'000 |
| | | |
| Revenue | | |
| Hong Kong | 9,933,319 | 8,173,931 |
| Mainland China | 6,284,381 | 3,558,552 |
| | | |
| | 16,217,700 | 11,732,483 |
| | | |
| | 2021 | 2020 |
| | HK\$'000 | HK\$'000 |
| | | |
| Non-current assets | | |
| Hong Kong | 2,978,471 | 2,719,619 |
| Mainland China | 14,348,478 | 13,326,717 |
| Other | _ | 185 |
| | | |
| | 17,326,949 | 16,046,521 |
| | | |
| REVENUE | | |
| | | |
| | 2021 | 2020 |
| | HK\$'000 | HK\$'000 |
| | | |
| Sale of properties | 15,479,022 | 11,101,890 |

16,217,700 11,732,483 8 FAIR VALUE GAINS ON TRANSFER BETWEEN DEVELOPMENT PROPERTIES AND INVESTMENT PROPERTIES

The fair value gains on transfer were mainly attributed to any fair value change on the date of change in use, either, from investment properties (with intention for long-term rental yields or/and for capital appreciation) to development properties (commencement of development with a view to sale) during the year, or vice versa.

560,227

70,366

674,087

64,591



9 FINANCE COSTS

| | 2021 HK\$'000 | 2020 HK\$'000 |
|---|------------------|------------------|
| | | |
| Interest expenses | 206.002 | 244 400 |
| Bank loans, guaranteed notes, overdrafts and others | 386,993 | 344,409 |
| Lease liabilities | 729 | 502 |
| | | |
| | 387,722 | 344,911 |
| Capitalised as cost of properties under development | (351,600) | (313,328) |
| | | |
| | 36,122 | 31,583 |

The capitalisation rates used to determine the amounts of borrowing costs eligible for the development of properties are from 1% to 5% per annum (2020: 1% to 5% per annum).

10 PROFIT BEFORE TAXATION

| | 2021 HK\$'000 | 2020 HK\$'000 |
|--|---|--|
| Profit before taxation is stated after crediting: | | |
| Interest income from banks | 73,328 | 89,483 |
| Interest income from mortgage loans and others | 113,990 | 23,477 |
| Dividend income from financial assets at fair value through | | 72,110 |
| other comprehensive income Gain on disposal of investment properties | 4,575 | 73,118 |
| Net fair value gains on derivative financial instruments | 4,373 67,785 | _ |
| Net fair value gains on financial assets at fair value through | 07,785 | |
| profit or loss | 23,342 | 31,179 |
| Net exchange gains | 17,771 | 46,189 |
| Cost of properties sold Cost of inventories consumed/sold Selling and marketing expenses Depreciation for property, plant and equipment (net of amount capitalised under properties under development of HK\$607,000 (2020: HK\$542,000)) | 10,526,532 13,075 740,391 26,954 | 5,625,283 12,201 491,775 26,503 |
| Depreciation for right-of-use assets Auditors' remuneration to the auditor of the Company | 5,518 | 3,734 |
| Audit services | 5,300 | 5,100 |
| Non-audit services | 695 | 1,049 |
| Loss on disposal of property, plant and equipment | 1,558 | 116 |
| Lease expenses | 7,935 | 6,047 |
| Outgoings in respect of investment properties | | |
| Direct operating expense of investment properties that generate rental income | 46,057 | 42,740 |
| Direct operating expense of investment properties that | 40,057 | 42,740 |
| did not generate rental income | 6,543 | 6,502 |
| Net losses on settlement of derivative financial instruments | 36,861 | 14,103 |
| Net fair value losses on derivative financial instruments | _ | 98,200 |

11 EMPLOYEE BENEFIT EXPENSES

| | 2021 | 2020 |
|---|----------|----------|
| | HK\$'000 | HK\$'000 |
| | | |
| Staff costs including directors' emoluments | 514,134 | 439,974 |
| Pension costs — defined contribution plans | 31,635 | 14,380 |
| Share options granted to directors and employees | 5,652 | 5,663 |
| | | |
| | 551,421 | 460,017 |
| Capitalised as cost of properties under development | (67,351) | (79,543) |
| | | |
| | 484,070 | 380,474 |

The Group operates two defined contribution schemes in Hong Kong which comply with all the respective requirements under the Occupational Retirement Schemes Ordinance ("ORSO") and Mandatory Provident Fund ("MPF") Schemes Ordinance. All the assets under the schemes are held separately from the Group under independently administered funds. Contributions to the MPF Scheme follow the MPF Schemes Ordinance while contributions to the ORSO Scheme are based on a percentage ranging from 5% to 10% (depending upon the length of employment) of the basic salary of the employee, minus the mandatory contributions to the MPF Scheme. The contributions to the ORSO Scheme may be reduced by contributions forfeited in respect of those employees who leave the scheme prior to the full vesting of the contributions of the Group on the employee.

Employees in Mainland China participate in various social security funds organised by the relevant municipal and provincial governments under which the Group is required to make monthly defined contributions to those plans at rates ranging from 14% to 16% of the basic salaries of the employees, depending upon the applicable local regulations. The Group has no other obligations for the payment of other post-retirement benefits of employees other than the above payments.

During the year, contributions forfeited of HK\$844,000 (2020: HK\$775,000) were utilised, leaving HK\$101,000 (2020: HK\$271,000) available at the balance sheet date to reduce future contributions.



12 BENEFITS AND INTERESTS OF DIRECTORS

(a) Directors' emoluments

| | (no | ote i) | | (note | e ii) | | |
|----------------------------|-------------------------------|---|--|--------------------------------------|--|---|------------------------|
| Name | Directors' fee HK\$'000 | Estimated money value of other benefits (note iii) HK\$'000 | Salaries, allowances and benefits in kind HK\$'000 | Discretionary bonuses HK\$'000 | Retirement benefit scheme contributions HK\$'000 | Estimated money value of other benefits (note iii) HK\$'000 | Tota HK\$'00 |
| 2024 | | | | | | | |
| 2021 Lui Che-woo | 342 | _ | 14,412 | 4,050 | 1,499 | 698 | 21,00 |
| Francis Lui Yiu Tung | 200 | _ | 1,776 | 498 | 178 | 292 | 2,94 |
| Paddy Tang Lui Wai Yu | 200 | _ | 7,860 | 2,470 | 786 | 698 | 12,01 |
| Alexander Lui Yiu Wah | 200 | _ | 10,680 | 3,355 | 1,068 | 698 | 16,00 |
| William Yip Shue Lam | 456 | 36 | _ | _ | _ | _ | 49 |
| Moses Cheng Mo Chi | 325 | 36 | _ | _ | _ | _ | 36 |
| Wong Kwai Lam | 300 | 36 | - | - | - | — | 33 |
| Nip Yun Wing | 304 | 36 | _ | _ | _ | _ | 34 |
| Au Man Chu | 210 | - | _ | _ | _ | _ | 21 |
| | 2,537 | 144 | 34,728 | 10,373 | 3,531 | 2,386 | 53,69 |
| 2020 | | | | | | | |
| Lui Che-woo | 342 | _ | 14,100 | 3,948 | 1,468 | 698 | 20,55 |
| Francis Lui Yiu Tung | 200 | _ | 1,740 | 488 | 1,400 | 293 | 20,33 |
| Paddy Tang Lui Wai Yu | 200 | _ | 7,686 | 2,415 | 768 | 698 | 11,76 |
| Alexander Lui Yiu Wah | 200 | _ | 10,452 | 4,282 | 1,045 | 698 | 16,67 |
| William Yip Shue Lam | 456 | 36 | _ | _ | | _ | 49 |
| Moses Cheng Mo Chi | 325 | 36 | _ | _ | _ | _ | 36 |
| Wong Kwai Lam | 300 | 36 | _ | _ | - | _ | 33 |
| Nip Yun Wing (iv) | 95 | 36 | - | _ | _ | _ | 13 |
| Au Man Chu (v) | 325 | 36 | - | _ | - | _ | 36 |
| Robin Chan Yau Hing (vi) | 85 | _ | - | - | _ | - | 8 |
| | 2,528 | 180 | 33,978 | 11,133 | 3,455 | 2,387 | 53,66 |

- (i) The amounts represented emoluments paid or receivable in respect of a person's services as a director of the Company or its subsidiary undertakings.
- (ii) The amounts represented emoluments paid or receivable in respect of a person's other services in connection with the management of the affairs of the Company or its subsidiary undertakings. The discretionary bonuses paid in 2021 were in relation to performance and services for 2020.
- (iii) Other benefits represented share options granted to the Directors under the share option scheme of the Company. The value represented the fair value of these options charged to the profit and loss statement for the year in accordance with the accounting policies of the Group.
- (iv) Appointed as an independent non-executive Director and a member of the Audit Committee of the Company with effect from 12 July 2019 and 1 March 2020 respectively.
- (v) Retired as an independent non-executive Director and ceased as a member of the Audit Committee of the Company on 25 August 2020.
- (vi) Retired as an independent non-executive Director of the Company on 5 June 2019.

There was no arrangement under which a Director waived or agreed to waive any emoluments during the current and prior years.

12 BENEFITS AND INTERESTS OF DIRECTORS (cont'd)

(b) Directors' material interests in transactions, arrangements or contracts

Pursuant to the master lease agreements dated 23 August 2017 and 20 August 2020, both made between the Company and Polymate Co., Ltd. ("Polymate"), an aggregated annual rent of HK\$11,388,000 for the year ended 31 December 2021 (2020: HK\$14,689,000) was paid to Polymate, which is a wholly-owned subsidiary of a substantial shareholder of the Company which in turn is the trustee of a discretionary family trust established by Dr. Lui Che-woo and of which members of Lui's family, including Dr. Lui Che-woo, Mr. Francis Lui Yiu Tung, Mrs. Paddy Tang Lui Wai Yu and Mr. Alexander Lui Yiu Wah, are the discretionary beneficiaries.

Save for the aforementioned contract and arrangement, no other significant transactions, arrangements and contracts in relation to the Group's business to which the Company was a party and which a director of the Company had a material interest, whether directly or indirectly, subsisted at the end of the year or at any time during the year (2020: nil).

13 FIVE HIGHEST PAY INDIVIDUALS

The five individuals whose emoluments were the highest in the Group for the year include three (2020: three) Directors. The emoluments of the five individuals are as follows:

| | 2021 HK\$'000 | 2020 HK\$'000 |
|---|------------------|------------------|
| | | |
| Salaries and other emoluments | 40,522 | 39,687 |
| Pension cost — defined contribution plans | 3,894 | 3,771 |
| Discretionary bonuses | 16,993 | 18,645 |
| Share options granted | 2,452 | 2,452 |
| | | |
| | 63,861 | 64,555 |

The emoluments of the individuals fell within the following bands:

| | Number of employees | |
|---------------------------------|---------------------|------|
| | 2021 | 2020 |
| | | |
| HK\$5,500,001 — HK\$6,000,000 | 1 | — |
| HK\$7,000,001 — HK\$7,500,000 | - | 1 |
| HK\$8,000,001 — HK\$8,500,000 | - | 1 |
| HK\$9,000,001 — HK\$9,500,000 | 1 | — |
| HK\$11,500,001 — HK\$12,000,000 | - | 1 |
| HK\$12,000,001 — HK\$12,500,000 | 1 | — |
| HK\$16,000,001 — HK\$16,500,000 | 1 | — |
| HK\$16,500,001 — HK\$17,000,000 | - | 1 |
| HK\$20,500,001 — HK\$21,000,000 | - | 1 |
| HK\$21,000,001 — HK\$21,500,000 | 1 | — |
| | | |
| | 5 | 5 |



14 TAXATION CHARGE

| | 2021 HK\$'000 | 2020 HK\$'000 |
|--|------------------|------------------|
| | | |
| Current | | |
| Hong Kong profits tax | 382,352 | 499,254 |
| Mainland China | | |
| — Income tax | 461,731 | 434,992 |
| — Land appreciation tax | 705,093 | 629,109 |
| Under/(over)-provision in previous years | 65 | (303) |
| Deferred (note 35) | 101,588 | 1,753 |
| | | |
| | 1,650,829 | 1,564,805 |

Hong Kong profits tax has been provided at the rate of 16.5% (2020: 16.5%) on the estimated assessable profits for the year after setting off available tax losses brought forward. Taxation assessable on profits generated for the year in Mainland China has been provided at the rate of 25% (2020: 25%). There is no income tax provided on other comprehensive income.

Land appreciation tax in Mainland China is normally provided at statutory progressive rates ranging from 30% to 60% on the appreciation of land value, being the proceeds of sales of properties less deductible expenditures including lease charges of land use rights and all property development expenditures, and is included in the profit and loss statement as taxation charge.

The taxation charge on the profit before taxation differs from the theoretical amount that would arise using the applicable taxation rate being the weighted average of rates prevailing in the countries in which the Group operates, as follows:

| | 2021 HK\$'000 | 2020 HK\$'000 |
|---|--|---|
| Profit before taxation Share of losses/(profits) of joint ventures Share of (profits)/losses of associated companies | 5,090,122 5,979 (16,015) | 4,860,324 (67,634) 7,007 |
| | 5,080,086 | 4,799,697 |
| Tax calculated at applicable tax rates Income not subject to taxation Expenses not deductible for taxation purposes Recognition and utilisation of previously unrecognised tax losses Tax loss not recognised Land appreciation tax deductible for calculation of income tax Under/(over)-provision in previous years | 1,030,664 (16,130) 28,808 (35,860) 76,027 (176,273) 65 | 959,865 (35,312) 105,922 (7,484) 30,004 (157,277) (303) |
| Withholding tax Land appreciation tax Taxation charge | 907,301 38,435 705,093 1,650,829 | 895,415 40,281 629,109 1,564,805 |

15 EARNINGS PER SHARE

16

The calculation of basic and diluted earnings per share for the year is based on the following:

| | 2021 HK\$'000 | 2020 HK\$'000 |
|---|----------------------------|----------------------------|
| Profit attributable to equity holders of the Company | 3,354,877 | 3,268,439 |
| | Number o | |
| | 2021 | 2020 |
| Weighted average number of shares for calculating basic earnings per share Effect of dilutive potential ordinary shares — Share options | 3,127,814,615 2,651,500 | 3,126,191,282 1,465,333 |
| Weighted average number of shares for calculating diluted earnings per share | 3,130,466,115 | 3,127,656,615 |
| DIVIDENDS | | |
| DIVIDENDS | 2021 HK\$'000 | 2020 HK\$'000 |
| | | |
| Interim cash dividend of 7 HK cents (2020: 7 HK cents) per share | 218,888 | 218,888 |
| Proposed final cash dividend of 14 HK cents (2020: 14 HK cents) per share | 438,605 | 437,777 |
| | 657,493 | 656,665 |

The Board recommended the payment of a final cash dividend in respect of 2021 of 14 HK cents (2020: 14 HK cents) per share. This dividend will be accounted for as an appropriation of retained earnings in the year ending 31 December 2022.



17 PROPERTY, PLANT AND EQUIPMENT

| | Hotel buildings HK\$'000 | Land and buildings HK\$'000 | Plant and machinery HK\$'000 | Other assets HK\$'000 | Total HK\$'000 |
|---|----------------------------------|-----------------------------------|------------------------------------|---------------------------------------|--|
| Cost | | | | | |
| At 1 January 2020 | 388,930 | 172,462 | 28,465 | 136,184 | 726,041 |
| Exchange differences | 25,047 | 3,781 | 1,833 | 843 | 31,504 |
| Additions | | 5,761 | | 6,645 | 6,645 |
| Disposals | | | | (24,253) | (24,253 |
| At 21 December 2020 | 412 077 | 170 242 | 20.200 | 110 410 | 720.027 |
| At 31 December 2020 | 413,977 | 176,243 | 30,298 | 119,419 | 739,937 |
| Exchange differences | 12,153 | 1,835 | 889 | 1,633 | 16,510 |
| Additions | | | | 6,353 | 6,353 |
| Disposals | | | | (6,702) | (6,702 |
| At 31 December 2021 | 426,130 | 178,078 | 31,187 | 120,703 | 756,098 |
| Accumulated depreciation At 1 January 2020 Exchange differences Charge for the year Disposals | 152,592 10,803 17,259 — | 52,479 1,082 3,032 — | 25,062 1,635 363 — | 118,627 2,282 6,391 (23,793) | 348,760 15,802 27,045 (23,793 |
| At 31 December 2020 | 180,654 | 56,593 | 27,060 | 103,507 | 367,814 |
| Exchange differences | , 5,574 | 556 | 796 | 1,972 | , 8,898 |
| Charge for the year | 18,453 | 3,146 | 210 | 5,752 | 27,561 |
| Disposals | | · | | (4,996) | (4,996 |
| At 31 December 2021 | 204,681 | 60,295 | 28,066 | 106,235 | 399,277 |
| Net book value | | | | | |
| At 31 December 2021 | 221,449 | 117,783 | 3,121 | 14,468 | 356,821 |
| At 31 December 2020 | 233,323 | 119,650 | 3,238 | 15,912 | 372,123 |
| | | | | | |

Land and buildings with carrying values of HK\$43,985,000 (2020: HK\$44,412,000) were pledged to secure the banking facilities of the Group. Other assets comprise cruiser, furniture and equipment, leasehold improvements and motor vehicles.

18 INVESTMENT PROPERTIES

| | | | Under | |
|--|-----------|------------|-------------|------------|
| | Comp | eted | development | Total |
| | | Mainland | Mainland | |
| | Hong Kong | China | China | |
| | HK\$'000 | HK\$'000 | HK\$'000 | HK\$'000 |
| | | | | |
| At 1 January 2020 | 2,836,500 | 12,012,012 | 292,476 | 15,140,988 |
| Exchange differences | — | 768,449 | 19,536 | 787,985 |
| Additions | — | _ | 35,445 | 35,445 |
| Change in fair value | (196,100) | (90,834) | (23,075) | (310,009) |
| | | | | |
| At 31 December 2020 | 2,640,400 | 12,689,627 | 324,382 | 15,654,409 |
| Exchange differences | — | 384,937 | 10,164 | 395,101 |
| Additions | — | 267,599 | 780,686 | 1,048,285 |
| Disposal | | (9,643) | | (9,643) |
| Transfer from/(to) development properties | 134,691 | (979,876) | | (845,185) |
| Change in fair value | 25,000 | 80,557 | 11,236 | 116,793 |
| Fair value gain on transfer of development | | | | |
| properties to investment properties | 100,309 | 2,262 | — | 102,571 |
| Fair value gain on transfer of investment | | | | |
| properties to development properties | | 484,571 | | 484,571 |
| | | | | |
| At 31 December 2021 | 2,900,400 | 12,920,034 | 1,126,468 | 16,946,902 |

- (a) Investment properties were valued at 31 December 2021 on an open market value basis by Cushman & Wakefield Limited, Savills Valuation and Professional Services Limited, Knight Frank Petty Limited and Vincorn Consulting and Appraisal Limited, independent professional valuers.
- (b) Investment properties with carrying values of HK\$8,727,397,000 (2020: HK\$7,714,104,000) were pledged to secure the banking facilities of the Group.
- (c) The investment properties are leased to tenants under operating leases with rentals payable monthly.

(d) Valuation processes of the Group

The Group's investment properties were valued at 31 December 2021 by independent professional valuers who hold recognised relevant professional qualifications and have recent experience in the locations and segments of the investment properties valued. For all investment properties, their current use equates to the highest and best use.

The Group's finance department reviews the valuations performed by the valuers and reports directly to senior management of the Group. Discussions of valuation processes and results are held between the management and valuers at least once every six months, in line with the Group's interim and annual reporting dates. At each financial year end the finance department:

- Verifies major inputs to the independent valuation report;
- Assesses property valuations movements when compared to the prior year valuation report;
- Holds discussions with the independent valuer.



18 INVESTMENT PROPERTIES (cont'd)

(e) Valuation technique

Fair value measurements using significant unobservable inputs

Fair values of completed properties are generally derived using the income capitalisation method or, where appropriate, by reference to direct comparison approach. Income capitalisation method is based on the capitalisation of the net income and reversionary income potential by adopting appropriate capitalisation rates, which are derived from analysis of sale transactions and valuers' interpretation of prevailing investor requirements or expectations. The prevailing market rents adopted in the valuation have reference to recent lettings, within the subject properties and other comparable properties. Direct comparison approach is based on sales prices of comparable properties in close proximity and adjusted for differences in key attributes such as property location and quality.

Information about the significant unobservable inputs used for the fair value measurements of completed residential and commercial properties valued under the income capitalisation method is as follows:

| | Residential | Residential Properties | | l Properties |
|-------------------------------|--------------|-------------------------------|--------------|--------------|
| | | Mainland | | Mainland |
| | Hong Kong | China | Hong Kong | China |
| | | | | |
| 2021 | | | | |
| Rental value (HK\$/sqm/month) | 410 to 510 | 261 to 433 | 266 to 1,001 | 46 to 804 |
| Capitalisation rate (%) | 1.85 to 2.00 | 3.50 | 3.13 to 6.00 | 4.50 to 8.00 |
| | | | | |
| 2020 | | | | |
| Rental value (HK\$/sqm/month) | 405 to 540 | 280 to 328 | 266 to 758 | 30 to 770 |
| Capitalisation rate (%) | 1.85 to 2.00 | 3.50 to 5.00 | 3.13 to 6.00 | 4.50 to 8.00 |

Prevailing market rents are estimated based on valuers' view of recent lettings, within the subject properties and other comparable properties. The lower the rents, the lower the fair value. Capitalisation and discount rates are estimated by valuers based on the risk profile of the properties being valued. The higher the rates, the lower the fair value.

Fair value of properties under development in Mainland China is derived using the residual method. Residual method is essentially a mean of valuing the properties by reference to its development potential by deducting all known or anticipated development costs to completion together with the developer's profit and the risks associated with the completion from the estimated capital value of the development assuming completed as at the date of valuation.

Estimated costs to completion and developer's profit are estimated by valuers based on market conditions for investment properties under development in Mainland China. The estimates are largely consistent with the budgets developed internally by the Group based on management's experience and knowledge of market conditions. The higher the costs, the lower the fair value.

18 INVESTMENT PROPERTIES (cont'd)

(e) Valuation technique (cont'd)

Fair value measurements using significant unobservable inputs (cont'd)

Other than the property transferred out during the year which the valuation technique changed from income capitalisation method to direct comparison approach, there were no changes to the valuation techniques during the year.

The Group's policy is to recognise transfers into and transfers out of fair value hierarchy levels as of the date of the event or change in circumstances that caused the transfer.

19 RIGHT-OF-USE ASSETS AND LEASE LIABILITIES

| | 2021 | 2020 |
|------------------------------------|----------|----------|
| | HK\$'000 | HK\$'000 |
| | | |
| Right-of-use assets | | |
| Leasehold land and land use rights | 12,911 | 12,986 |
| Office premises | 10,315 | 7,003 |
| | | |
| | 23,226 | 19,989 |
| Lease liabilities | | |
| Current | 5,694 | 3,574 |
| Non-current | 5,455 | 3,912 |
| | | |
| | 11,149 | 7,486 |

The depreciation of right-of-use assets for leasehold land and land use rights and office premises are HK\$450,000 (2020: HK\$420,000) and HK\$5,068,000 (2020: HK\$3,314,000) respectively.

The Group leases various land and office premises. Rental contracts are typically made for fixed periods within 1 to 50 years. Lease terms are negotiated on an individual basis.

Right-of-use assets with carrying values of HK\$3,179,000 (2020: HK\$3,212,000) were pledged to secure the banking facilities of the Group.



20 JOINT VENTURES

| | 2021 | 2020 |
|---------------------------------|------------|------------|
| | HK\$'000 | HK\$'000 |
| | | |
| Share of net assets | 1,735,034 | 1,098,175 |
| Amounts due from joint ventures | 9,490,110 | 9,314,766 |
| | | |
| | 11,225,144 | 10,412,941 |

The share of the aggregate amounts of the assets, liabilities and results of the joint ventures, all of which are unlisted, attributable to the Group is as follows:

| | 2021 HK\$'000 | 2020 HK\$'000 |
|--|------------------|------------------|
| | | |
| Assets | 22,505,595 | 18,653,344 |
| Liabilities | (20,770,561) | (17,555,169) |
| | | |
| Net assets | 1,735,034 | 1,098,175 |
| | | |
| Revenue | 698,188 | 701,691 |
| | | |
| (Loss)/profit after taxation | (5,979) | 67,634 |
| Other comprehensive income | 9,404 | 19,674 |
| | | |
| Total comprehensive income | 3,425 | 87,308 |
| | | |
| Dividends received from joint ventures | 67,400 | 829,681 |

Amounts due from joint ventures classified as non-current assets are unsecured, will not be repayable within next 12 months and non-interest bearing (except for an amount of HK\$5,820,917,000 (2020: HK\$5,769,414,000) which carries interest at prevailing market rate). Amounts due from/to joint ventures classified as current assets/liabilities are unsecured, non-interest bearing and repayable on demand. There is no single joint venture material to the Group.

Details of principal joint ventures of the Group are given in note 44(b). There are no contingent liabilities relating to the Group's interest in the joint ventures as at 31 December 2021 and 31 December 2020.

All the joint ventures are private companies and there are no quoted market price available for their shares.

21 ASSOCIATED COMPANIES

| | 2021 | 2020 |
|---------------------------------------|-----------|-----------|
| | HK\$'000 | HK\$'000 |
| | | |
| Share of net assets | 537,954 | 541,925 |
| Amounts due from associated companies | 2,582,978 | 2,556,375 |
| | | |
| | 3,120,932 | 3,098,300 |

The share of the aggregate amounts of the assets, liabilities and results of the associated companies, all of which are unlisted, attributable to the Group is as follows:

| | 2021 | 2020 |
|--|-------------|-------------|
| | HK\$'000 | HK\$'000 |
| | | |
| Assets | 4,817,835 | 4,079,649 |
| Liabilities | (4,279,881) | (3,537,724) |
| | | |
| Net assets | 537,954 | 541,925 |
| | | |
| Revenue | 276,042 | 19,752 |
| | | |
| Profit/(loss) after taxation | 16,015 | (7,007) |
| Other comprehensive loss | (452) | (1,352) |
| | | |
| Total comprehensive income/(loss) | 15,563 | (8,359) |
| | | |
| Dividend received from an associated company | 20,000 | |

Amounts due from associated companies classified as non-current assets are unsecured, will not be repayable within next 12 months and non-interest bearing (except for an amount of HK\$2,512,811,000 (2020: HK\$969,865,000) which carries interest at prevailing market rate). Amounts due from/to associated companies classified as current assets/liabilities are unsecured, non-interest bearing and repayable on demand. There is no single associated company material to the Group.

Details of principal associated companies of the Group are given in note 44(c). There are no contingent liabilities relating to the Group's interest in the associated companies as at 31 December 2021 and 31 December 2020.

All the associated companies are private companies and there are no quoted market price available for their shares.



22 FINANCIAL ASSETS AT FAIR VALUE THROUGH OTHER COMPREHENSIVE INCOME

| | 2021 | 2020 |
|---|-----------|-----------|
| | HK\$'000 | HK\$'000 |
| | | |
| Listed equity securities, at fair value | 6,564,355 | 9,789,664 |

The listed securities represent the Group's 3.73% (2020: 3.74%) equity interest in Galaxy Entertainment Group Limited ("GEG"), which is incorporated and listed in Hong Kong. The principal activities of GEG are gaming, provision of hospitality, sale, manufacture and distribution of construction materials.

23 OTHER NON-CURRENT ASSETS

| | 2021 HK\$'000 | 2020 HK\$'000 |
|---|----------------------|--------------------|
| Mortgage loans receivables Development deposit | 2,098,384 269,570 | 782,178 344,582 |
| | 2,367,954 | 1,126,760 |

Mortgage loans are advances to purchasers of development properties of the Group and are secured by first or second mortgages on the related properties. The current portion of the mortgage loans amounting to HK\$30,580,000 (2020: HK\$22,430,000) is included under other debtors. Mortgage loans receivables include first mortgage loans of HK\$1,247,008,000 (2020: HK\$108,441,000). The Group has not provided any impairment loss for its mortgage loans during the year (2020: nil).

24 DEVELOPMENT PROPERTIES

| | Completed | Under development | 2021 | Completed | Under development | 2020 |
|--|------------------------|-------------------------|-------------------------|------------------------|-------------------------|-------------------------|
| | HK\$'000 | HK\$'000 | HK\$'000 | HK\$'000 | HK\$'000 | HK\$'000 |
| Leasehold land and land use rights Development costs | 7,633,834 5,761,776 | 10,055,653 3,384,052 | 17,689,487 9,145,828 | 2,517,696 3,374,518 | 15,562,366 5,303,809 | 18,080,062 8,678,327 |
| | 13,395,610 | 13,439,705 | 26,835,315 | 5,892,214 | 20,866,175 | 26,758,389 |

Development properties with carrying values of HK\$11,599,917,000 (2020: HK\$14,241,124,000) were pledged to secure the banking facilities of the Group.

As at 31 December 2021, development properties under development amounting to HK\$7,445,937,000 (2020: HK\$2,420,857,000) were not scheduled for completion within 12 months.

25 DEBTORS AND PREPAYMENTS

| | 2021 | 2020 |
|--------------------------------|----------|----------|
| | HK\$'000 | HK\$'000 |
| | | |
| Trade debtors | 4,916 | 9,079 |
| Other debtors | 222,314 | 229,132 |
| Prepayments and other deposits | 45,264 | 101,935 |
| Sales commissions | 34,999 | 69,195 |
| Sales taxes | 280,217 | 192,380 |
| | | |
| | 587,710 | 601,721 |

The debtors and prepayments are denominated in the following currencies:

| | 2021 HK\$'000 | 2020 HK\$′000 |
|------------------|------------------|------------------|
| | | |
| Hong Kong dollar | 97,618 | 145,567 |
| RMB | 490,032 | 455,878 |
| Others | 60 | 276 |
| | | |
| | 587,710 | 601,721 |

Trade debtors mainly comprise rental receivables. Rental from tenants is due and payable in advance.

The aging analysis of the trade debtors of the Group based on the date of invoices and net of provision for bad and doubtful debts is as follows:

| | 2021 HK\$'000 | 2020 HK\$'000 |
|---------------------|------------------|------------------|
| | | |
| Within one month | 2,336 | 4,011 |
| Two to three months | 505 | 3,784 |
| Four to six months | 26 | 1,284 |
| Over six months | 2,049 | — |
| | | |
| | 4,916 | 9,079 |



25 DEBTORS AND PREPAYMENTS (cont'd)

The Group measures expected credit losses which use a lifetime expected loss allowance for all trade debtors. Trade debtors are grouped based on shared credit risk characteristics and the days past due as follows:

| | 2021 HK\$'000 | 2020 HK\$′000 |
|------------------------------|------------------|------------------|
| | | |
| Current | 2,336 | 4,011 |
| Within three months past due | 505 | 3,784 |
| Over three months past due | 2,075 | 1,284 |
| | | |
| | 4,916 | 9,079 |

No provision for impairment for trade debtors was made as at 31 December 2021 (2020: nil).

As at 31 December 2021, other debtors included a loan receivable of HK\$68,444,000 (2020: HK\$87,880,000) which is unsecured, interest-free, denominated in RMB and matured within a year. The loan was fully performing. The Group does not hold any collateral as security. As at 31 December 2021, no other debtors was impaired (2020: nil).

Sales commissions represent contract acquisition costs incurred to obtain property sale contracts. The Group has capitalised the amounts and amortised when the related revenue is recognised. For the year ended 31 December 2021, the prepaid amount recognised to profit or loss was HK\$65,917,000 (2020: HK\$152,099,000) and there was no impairment loss (2020: nil) in relation to the costs capitalised.

The carrying amounts of the debtors and prepayments approximate to their fair value. There is no concentration of credit risk with respect to trade debtors as the Group has a large number of customers. The maximum exposure to credit risk at the reporting date is the fair value of each class of receivable mentioned above.

26 LAND AND TENDER DEPOSITS

Balance comprises tender deposits of HK\$100,000,000 (2020: a land bidding security deposit of HK\$2,800,000,000 and tender deposits of HK\$659,007,000, which the land bidding security deposit was fully refunded in January 2021).

27 FINANCIAL ASSETS AT FAIR VALUE THROUGH PROFIT OR LOSS

The amount represents unlisted pool funds in Mainland China denominated in RMB.

28 CASH AND CASH EQUIVALENTS

| | 2021 | 2020 |
|------------------------------------|-----------|-----------|
| | HK\$'000 | HK\$'000 |
| | | |
| Cash at bank and in hand | 5,755,119 | 5,491,537 |
| Short-term and other bank deposits | 2,381,444 | 2,181,940 |
| | | |
| Cash and cash equivalents | 8,136,563 | 7,673,477 |

The cash and bank deposits include HK\$2,571,067,000 (2020: HK\$2,580,495,000) which have been pledged or assigned for specific purposes under certain conditions.

The effective interest rate on bank deposits is 1.43% (2020: 0.16%) per annum and these deposits have an average of 33 days (2020: 29 days).

The cash and bank deposits are denominated in the following currencies:

| | 2021 HK\$'000 | 2020 HK\$′000 |
|-----------------------------------|---------------------------------|---------------------------------|
| Hong Kong dollar RMB Others | 2,573,188 5,557,717 5,658 | 2,879,793 4,785,580 8,104 |
| | 8,136,563 | 7,673,477 |

The credit quality of cash and bank deposits by reference to Moody's credit ratings is as follows:

| | 2021 HK\$'000 | 2020 HK\$'000 |
|----------------|------------------|------------------|
| | | |
| Credit rating: | | |
| Aa | 2,152,067 | 2,832,492 |
| A | 4,064,783 | 3,095,679 |
| Ваа | 1,694,205 | 17,846 |
| Others | 225,508 | 1,727,460 |
| | | |
| | 8,136,563 | 7,673,477 |

29 SHARE CAPITAL

| | 2021 | | 2020 | | | |
|------------------------------|---------------|-------------|----------------|-----------|--|--|
| | Shares of HK | \$0.10 each | Shares of HK\$ | 0.10 each | | |
| | Number of | | Number of | | | |
| | shares | HK\$'000 | shares | HK\$'000 | | |
| | | | | | | |
| Authorised: | | | | | | |
| At beginning and end of year | 5,000,000,000 | 500,000 | 5,000,000,000 | 500,000 | | |
| | | | | | | |
| Issued and fully paid: | | | | | | |
| At beginning of year | 3,126,974,615 | 312,697 | 3,125,174,615 | 312,517 | | |
| Share options exercised | 3,260,000 | 326 | 1,800,000 | 180 | | |
| | | | | | | |
| At end of year | 3,130,234,615 | 313,023 | 3,126,974,615 | 312,697 | | |

During the year, share options to subscribe for 3,260,000 (2020: 1,800,000) shares were exercised, of which HK\$326,000 (2020: HK\$180,000) and HK\$10,353,000 (2020: HK\$5,717,000) were credited to share capital and share premium respectively and HK\$1,565,000 (2020: HK\$864,000) was debited to share option reserve.

30 SHARE OPTION SCHEME

The Company operates a share option scheme under which options to subscribe for shares in the Company may be granted to employees, senior executives or Directors or consultants of the Company or its affiliates, and other qualifying grantees. Options are exercisable at a price of the higher of the closing price of the shares on the date of grant or the average closing prices of the shares for the five business days immediately preceding the date of grant and subject to a one year vesting period. Consideration to be paid on each grant of option is HK\$1.00. The period within which the shares must be taken up under an option is determined by the Board from time to time, except that such period shall not expire more than ten years from the date of grant of the option.

Movements of share options and their related weighted average exercise prices per share during the year are as follows:

| | 2021 | | 20 | 20 |
|-----------------------|----------------|---------------|----------------|---------------|
| | Average | Number of | Average | Number of |
| | exercise price | share options | exercise price | share options |
| | HK\$ | | HK\$ | |
| | | | | |
| At beginning of year | 3.9660 | 69,758,000 | 4.2706 | 61,046,000 |
| Granted | n/a | — | 3.4620 | 25,410,000 |
| Exercised | 2.7960 | (3,260,000) | 2.7960 | (1,800,000) |
| Lapsed | 4.0290 | (500,000) | 4.4980 | (14,898,000) |
| | | | | |
| At end of year | 4.0230 | 65,998,000 | 3.9660 | 69,758,000 |
| | | | | |
| Vested at end of year | 4.0230 | 65,998,000 | 4.2500 | 44,588,000 |

30 SHARE OPTION SCHEME (cont'd)

The weighted average share price at the date of exercise for share options exercised during the year was HK\$3.21 (2020: HK\$3.22) per share.

The options outstanding as at 31 December 2021 have exercise prices ranging from HK\$2.796 to HK\$4.76 (2020: HK\$2.796 to HK\$4.76) per share with weighted average remaining contractual life of 2.9 years (2020: 3.7 years).

Share options outstanding at the end of the year have the following exercise periods and exercise prices per share:

| | Number of share options | | | |
|------------------------------------|-------------------------|------------|------------|--|
| Exercise period | Exercise price | 2021 | 2020 | |
| | HK\$ | | | |
| | | | | |
| Directors | | | | |
| 21 January 2017 to 20 January 2022 | 2.796 | 5,260,000 | 8,220,000 | |
| 17 July 2018 to 16 July 2023 | 4.760 | 10,480,000 | 10,480,000 | |
| 18 July 2019 to 17 July 2024 | 4.520 | 10,780,000 | 10,780,000 | |
| 15 July 2021 to 14 July 2026 | 3.462 | 11,240,000 | 11,240,000 | |
| | | | | |
| Employees and others | | | | |
| 21 January 2017 to 20 January 2022 | 2.796 | 770,000 | 1,070,000 | |
| 17 July 2018 to 16 July 2023 | 4.760 | 6,000,000 | 6,080,000 | |
| 18 July 2019 to 17 July 2024 | 4.520 | 7,788,000 | 7,958,000 | |
| 15 July 2021 to 14 July 2026 | 3.462 | 13,680,000 | 13,930,000 | |
| | | | | |
| | | 65,998,000 | 69,758,000 | |

The fair value of options granted in last year, as determined by using the Black-Scholes valuation model, was HK\$0.45 per option. The significant inputs into the model were share price of HK\$3.38 at the grant date, exercise price at the date of granting the options, expected volatility of 30%, expected life of options of 3.5 years, dividend yield of 4.6% and annual risk-free interest rate of 0.098%. The volatility is measured based on the historical share price movement of the Company in the relevant period matching expected time to exercise before the option grant date.

31 **RESERVES**

| | Share premium HK\$'000 | Share option reserve HK\$'000 | Contributed surplus HK\$'000 | Capital redemption/ Capital reserve HK\$'000 | | Fair value through other comprehensive income reserve HK\$'000 | Exchange reserve HK\$'000 | Retained earnings HK\$'000 | Total HK\$'000 |
|--|------------------------------|--|------------------------------------|--|-----|--|---------------------------------|----------------------------------|--------------------------|
| At 1 January 2021 | 1,782,428 | 39,433 | 99,089 | 872 | 700 | 9,617,431 | 216,841 | 31,507,280 | 43,264,074 |
| Comprehensive income Profit for the year | - | _ | _ | _ | _ | - | - | 3,354,877 | 3,354,877 |
| Other comprehensive (loss)/income | | | | | | | | | |
| Exchange differences arising from translation Translation differences for joint ventures and an | - | - | _ | _ | 21 | - | 825,603 | _ | 825,624 |
| associated company | - | - | - | - | - | - | 8,952 | - | 8,952 |
| Change in fair value of financial assets at fair value through other comprehensive income | - | _ | _ | _ | _ | (3,225,309) | _ | _ | (3,225,309) |
| Transactions with equity holders | | | | | | | | | |
| Fair value of share options | _ | 5,652 | _ | _ | _ | _ | _ | _ | 5,652 |
| Exercise of share options | 10,353 | (1,565) | - | - | - | _ | _ | _ | 8,788 |
| Lapse of share options | _ | (303) | - | _ | - | _ | _ | 303 | - |
| 2020 final dividend | _ | _ | - | _ | _ | _ | _ | (437,777) | (437,777) |
| 2021 interim dividend | - | - | - | - | - | - | - | (218,888) | (218,888) |
| At 31 December 2021 | 1,792,781 | 43,217 | 99,089 | 872 | 721 | 6,392,122 | 1,051,396 | 34,205,795 | 43,585,993 |
| At 1 January 2020 | 1,776,711 | 50,825 | 99,089 | 872 | 617 | 9,154,351 | (1,388,119) | 28,879,174 | 38,573,520 |
| Comprehensive income | | | | | | | | | |
| Profit for the year | - | - | - | _ | - | - | - | 3,268,439 | 3,268,439 |
| Other comprehensive income | | | | | | | | | |
| Exchange differences arising from translation | _ | _ | - | - | 83 | _ | 1,586,638 | _ | 1,586,721 |
| Translation differences for joint ventures and an associated company | _ | _ | _ | _ | _ | _ | 18,322 | _ | 18,322 |
| Change in fair value of financial assets at fair | | | | | | | 10/022 | | 10/022 |
| value through other comprehensive income | - | - | _ | - | - | 463,080 | - | - | 463,080 |
| Transactions with equity holders | | | | | | | | | |
| Fair value of share options | - | 5,663 | - | _ | - | - | - | - | 5,663 |
| Exercise of share options | 5,717 | (864) | - | - | - | - | - | - | 4,853 |
| Lapse of share options | - | (16,191) | - | - | - | - | - | 16,191 | - |
| 2019 final dividend | _ | _ | _ | _ | - | _ | _ | (437,636) | (437,636) |
| | | | | | | | | | |
| 2020 interim dividend | _ | _ | _ | - | - | _ | _ | (218,888) | (218,888) |

32 BORROWINGS

| | 2021 | 2020 |
|---|-------------|-------------|
| | HK\$'000 | HK\$'000 |
| | | |
| Long-term bank loans | | |
| Secured | 3,297,349 | 4,719,536 |
| Unsecured | 14,786,617 | 18,419,977 |
| | | |
| | 18,083,966 | 23,139,513 |
| Unsecured short-term bank loans | 900,000 | 900,000 |
| | | |
| | 18,983,966 | 24,039,513 |
| Current portion included in current liabilities | (2,598,955) | (4,513,818) |
| | | |
| | 16,385,011 | 19,525,695 |

The bank loans are repayable within the following periods:

| | 2021 HK\$'000 | 2020 HK\$′000 |
|---------------------------|------------------|------------------|
| | | |
| Within one year | 2,598,955 | 4,513,818 |
| Between one to two years | 7,840,595 | 5,789,388 |
| Between two to five years | 8,329,617 | 13,282,073 |
| After five years | 214,799 | 454,234 |
| | | |
| | 18,983,966 | 24,039,513 |

The carrying amounts of the long-term and short-term bank loans approximate to their fair value based on prevailing market interest rate. The effective interest rate is approximately 1.6% (2020: 2.1%). Borrowings are within Level 2 of the fair value hierarchy.

The borrowings are denominated in the following currencies:

| | 2021 HK\$'000 | 2020 HK\$'000 |
|-------------------------|-------------------------|-------------------------|
| Hong Kong dollar RMB | 15,686,617 3,297,349 | 21,664,466 2,375,047 |
| | 18,983,966 | 24,039,513 |

Secured bank borrowings are pledged by land and buildings, investment properties, right-of-use assets and development properties (Notes 17, 18, 19 and 24).



33 GUARANTEED NOTES

K. Wah International Financial Services Limited, a wholly-owned subsidiary of the Company, issued guaranteed notes of HK\$1 billion at 100% of face value through private placement in 2014. The notes were guaranteed by the Company and carried a coupon rate of 4.25% to 4.73% per annum. The notes with face value of HK\$1 billion were fully redeemed during the year. The fair value of these guaranteed notes as at 31 December 2020 was HK\$1,011 million.

The fair values of guaranteed notes were within Level 2 of the fair value hierarchy.

34 DERIVATIVE FINANCIAL INSTRUMENTS

| | 2021 | 2020 |
|--|----------|----------|
| | HK\$'000 | HK\$'000 |
| | | |
| Current assets — Forward foreign exchange contract | _ | 3,971 |
| | | |
| Non-current liabilities — Interest rate swaps | 22,743 | 97,837 |
| | | |
| Current liabilities — Interest rate swaps | 3,338 | |

The notional principal amount of the outstanding forward foreign exchange contract as at 31 December 2020 was RMB400 million.

The notional principal amounts of the outstanding interest rate swaps as at 31 December 2021 were HK\$2,900 million (2020: HK\$2,900 million).

35 DEFERRED TAXATION

| | 2021 | 2020 |
|-------------------------------|-------------|-------------|
| | HK\$'000 | HK\$'000 |
| | | |
| Deferred taxation assets | 146,223 | 178,646 |
| Deferred taxation liabilities | (2,860,327) | (2,724,238) |
| | | |
| | (2,714,104) | (2,545,592) |

Deferred taxation assets and liabilities are offset when there is a legally enforceable right to offset taxation assets against taxation liabilities and when the deferred taxes relate to the same fiscal authority. The above assets/liabilities are determined after appropriate offsetting of the relevant amounts.

35 DEFERRED TAXATION (cont'd)

| | Accelerated depreciation | Fair value | Undistributed profits of | Other temporary | |
|---------------------------------------|--------------------------|-------------|-----------------------------|--------------------|-------------|
| | allowance | gains | subsidiaries | differences | Total |
| | HK\$'000 | HK\$'000 | HK\$'000 | HK\$'000 | HK\$'000 |
| | | | | | |
| At 1 January 2020 | (222,999) | (1,792,881) | (371,994) | (19,459) | (2,407,333) |
| Exchange differences | (15,229) | (106,369) | (22,170) | 7,262 | (136,506) |
| (Charged)/credited to profit and loss | | | | | |
| statement | (15,334) | 20,917 | (26,029) | 18,693 | (1,753) |
| At 31 December 2020 | (253,562) | (1,878,333) | (420,193) | 6,496 | (2,545,592) |
| Exchange differences | (7,685) | (51,802) | (11,122) | 3,685 | (66,924) |
| Charged to profit and loss statement | (16,436) | (35,023) | (31,397) | (18,732) | (101,588) |
| At 31 December 2021 | (277,683) | (1,965,158) | (462,712) | (8,551) | (2,714,104) |

Except for certain tax losses, all the other deferred taxation assets and liabilities are expected to be recovered or settled after twelve months.

Deferred taxation assets of HK\$177,364,000 (2020: HK\$106,927,000) arising from unused tax losses of HK\$896,146,000 (2020: HK\$558,408,000) have not been recognised in the financial statements. Unused tax losses of HK\$549,398,000 (2020: HK\$384,584,000) have no expiry date and the remaining balances have various expiry dates up to and including 2026 (2020: 2025).

Deferred taxation liabilities of HK\$36,380,000 (2020: HK\$29,708,000) arising from temporary differences associated with investments in subsidiaries have not been recognised in the financial statements, as the Group considers that the timing of reversal of the related temporary differences can be controlled and the temporary differences will not be reversed in the foreseeable future.

36 CREDITORS, ACCRUALS AND OTHER LIABILITIES

| | 2021 | 2020 |
|---|-----------|-----------|
| | HK\$'000 | HK\$'000 |
| | | |
| Trade creditors | 1,739,999 | 959,393 |
| Other creditors | 103,901 | 98,119 |
| Amounts due to non-controlling interests | — | 19,713 |
| Accrued operating expenses | 325,067 | 250,376 |
| Rental and other deposits received | 254,699 | 227,689 |
| Lease liabilities — current portion (note 19) | 5,694 | 3,574 |
| | | |
| | 2,429,360 | 1,558,864 |



36 CREDITORS, ACCRUALS AND OTHER LIABILITIES (cont'd)

The creditors, accruals and other liabilities are denominated in the following currencies:

| | 2021 HK\$'000 | 2020 HK\$′000 |
|-----------------------------------|----------------------------|-----------------------------|
| Hong Kong dollar RMB Others | 553,020 1,876,298 42 | 531,306 1,027,146 412 |
| | 2,429,360 | 1,558,864 |

Trade creditors mainly comprise construction cost payables. The carrying amounts of the creditors, accruals and other liabilities approximate to their fair value.

The aging analysis of the trade creditors of the Group based on the date of the invoices is as follows:

| | 2021 HK\$'000 | 2020 HK\$'000 |
|---------------------|------------------|------------------|
| | | |
| Within one month | 1,732,094 | 954,411 |
| Two to three months | 3,025 | 2,153 |
| Four to six months | 1,718 | 30 |
| Over six months | 3,162 | 2,799 |
| | | |
| | 1,739,999 | 959,393 |

37 PRE-SALES DEPOSITS

The Group receives payments from customers based on billing schedule as established in contracts. Payments are usually received in advance of the performance under the contracts.

Pre-sales deposits of HK\$3,136,583,000 (2020: HK\$5,687,361,000) held as at beginning of the year were recognised as sales of properties for the year ended.

The following table shows the amount of unsatisfied performance obligations resulting from property sales for contracts with an original expected duration of one year or more:

| | 2021 HK\$'000 | 2020 HK\$'000 |
|---|----------------------|----------------------|
| Expected to be recognised within one year Expected to be recognised after one year | 5,507,000 630,000 | 8,961,000 682,000 |
| | 6,137,000 | 9,643,000 |

38 NOTES TO THE CONSOLIDATED CASH FLOW STATEMENT

(a) Reconciliation of profit before taxation to cash generated from operations

| | 2021 | 2020 |
|--|-------------|-------------|
| | HK\$'000 | HK\$'000 |
| | | |
| Profit before taxation | 5,090,122 | 4,860,324 |
| Share of losses/(profits) of joint ventures | 5,979 | (67,634) |
| Share of (profits)/losses of associated companies | (16,015) | 7,007 |
| Finance costs | 36,122 | 31,583 |
| Change in fair value of investment properties | (116,793) | 310,009 |
| Fair value gain on transfer of development properties to | | |
| investment properties | (102,571) | _ |
| Fair value gain on transfer of investment properties to | | |
| development properties | (484,571) | _ |
| Depreciation of property, plant and equipment | 26,954 | 26,503 |
| Depreciation for right-of-use assets | 5,518 | 3,734 |
| Interest income | (73,328) | (89,483) |
| Loss on disposal of property, plant and equipment | 1,558 | 116 |
| Gain on disposal of investment properties | (4,575) | — |
| Fair value of share options granted | 5,652 | 5,663 |
| Dividend income | - | (73,118) |
| Net losses on settlement of derivative financial | | |
| instruments | 36,861 | 14,103 |
| Net fair value (gains)/losses on derivative financial | | |
| instruments | (67,785) | 98,200 |
| Net fair value gains on financial assets at fair value | | |
| through profit or loss | (23,342) | (31,179) |
| | | |
| Operating profit before working capital changes | 4,319,786 | 5,095,828 |
| Decrease in development properties | 1,664,632 | 2,769,758 |
| Decrease/(increase) in land and tender deposits | 2,750,000 | (3,426,406) |
| Decrease in debtors and prepayments | 38,650 | 67,053 |
| Decrease/(increase) in inventories | 839 | (543) |
| Increase in other non-current assets | (1,240,460) | (530,455) |
| Increase/(decrease) in pre-sales deposits | 80,959 | (2,251,343) |
| Increase in creditors, accruals and other liabilities | 827,276 | 94,930 |
| | | |
| Cash generated from operations | 8,441,682 | 1,818,822 |
| | - | |

38 NOTES TO THE CONSOLIDATED CASH FLOW STATEMENT (cont'd)

(b) The movement of liabilities from financing activities and the repayment periods

| | Borro | wings | Guaranteed notes | | Guaranteed notes | | Guaranteed notes | | |
|--------------------------|---------------|--------------|------------------|--------------|------------------|--|------------------|--|--|
| | within 1 year | after 1 year | within 1 year | after 1 year | Total | | | | |
| | HK\$'000 | HK\$'000 | HK\$'000 | HK\$'000 | HK\$'000 | | | | |
| | | | | | | | | | |
| At 1 January 2020 | 4,269,151 | 15,170,602 | — | 1,001,208 | 20,440,961 | | | | |
| Exchange differences | (1,500) | 144,141 | — | — | 142,641 | | | | |
| Drawdowns | 900,000 | 12,481,164 | — | — | 13,381,164 | | | | |
| Repayments | (3,514,138) | (5,462,145) | — | — | (8,976,283) | | | | |
| Reclassifications | 2,856,296 | (2,856,296) | 1,001,736 | (1,001,736) | — | | | | |
| Other non-cash movements | 4,009 | 48,229 | 618 | 528 | 53,384 | | | | |
| | | | | | | | | | |
| At 31 December 2020 | 4,513,818 | 19,525,695 | 1,002,354 | — | 25,041,867 | | | | |
| Exchange differences | 13,478 | 74,422 | _ | _ | 87,900 | | | | |
| Drawdowns | 692,804 | 11,115,795 | _ | _ | 11,808,599 | | | | |
| Repayments | (3,249,969) | (13,747,922) | (1,000,000) | — | (17,997,891) | | | | |
| Reclassifications | 623,243 | (623,243) | _ | _ | — | | | | |
| Other non-cash movements | 5,581 | 40,264 | (2,354) | _ | 43,491 | | | | |
| | 2 500 655 | | | | 40.000.000 | | | | |
| At 31 December 2021 | 2,598,955 | 16,385,011 | | | 18,983,966 | | | | |

39 COMMITMENTS

(a) Contracted but not provided for

| | 2021 | 2020 |
|---|-----------|-----------|
| | HK\$'000 | HK\$'000 |
| | | |
| Commitments in respect of | | |
| Property investment | 304,513 | 93,684 |
| Property development | | |
| — subsidiaries | 1,831,228 | 6,428,611 |
| — joint ventures and associated companies | 1,864,685 | 2,152,296 |
| | | |
| | 4,000,426 | 8,674,591 |

39 COMMITMENTS (cont'd)

(b) Operating lease rental receivables

The future aggregate minimum lease rental income in respect of land and buildings under noncancellable operating leases is receivable in the following periods:

| | 2021 | 2020 |
|--------------------|-----------|-----------|
| | HK\$'000 | HK\$'000 |
| | | |
| Within one year | 627,009 | 518,883 |
| In the second year | 439,841 | 334,246 |
| In the third year | 312,141 | 243,284 |
| In the forth year | 191,181 | 120,387 |
| In the fifth year | 115,627 | 81,834 |
| After five years | 141,387 | 172,384 |
| | | |
| | 1,827,186 | 1,471,018 |

40 GUARANTEES

As at 31 December 2021, the Group has executed the following guarantees in respect of loan facilities granted by banks and financial institutions:

| | 2021 | | 202 | .0 |
|-------------------------------|-------------|------------|-------------|-----------|
| | Outstanding | Utilised | Outstanding | Utilised |
| | HK\$'000 | HK\$'000 | HK\$'000 | HK\$'000 |
| | | | | |
| Joint ventures and associated | | | | |
| companies | 13,716,762 | 8,353,933 | 10,110,392 | 6,614,062 |
| Properties buyers (note) | 1,807,975 | 1,807,975 | 626,949 | 626,949 |
| | | | | |
| | 15,524,737 | 10,161,908 | 10,737,341 | 7,241,011 |

Note: The Group has provided guarantees in respect of mortgage facilities granted by certain banks relating to the mortgage loans arranged for certain purchasers of the Group's properties in Mainland China. Pursuant to the terms of the guarantees, upon default in mortgage payments by these purchasers, the Group is responsible for repaying the outstanding mortgage principals together with accrued interest and penalty owed by the defaulted purchasers to the banks and the Group is entitled to take over the legal title and possession of the related properties. Such guarantees shall terminate upon issuance of the relevant property ownership certificates.

The Group monitors the net realisable values of the relevant properties which are subject to the fluctuation of the property market. As at 31 December 2021, no provision on the above guarantees was made (2020: nil).

As of 31 December 2021, the Company has executed guarantees in favour of banks, in respect of loan facilities granted to certain subsidiaries, and joint ventures and associated companies, amounting to HK\$29,943 million (2020: HK\$32,191 million) and HK\$11,069 million (2020: HK\$9,961 million) respectively. Of these, facilities totaling HK\$17,127 million (2020: HK\$22,712 million) and HK\$7,016 million (2020: HK\$6,589 million) respectively have been utilised.



41 RELATED PARTY TRANSACTIONS

The following is a summary of significant transactions between the Group and related parties, in addition to those disclosed elsewhere in the consolidated financial statements which in the opinion of the Directors, were carried out in the normal course of business during the year:

(a) Key management personnel comprise Executive Directors of the Company and their emoluments are set out as follows:

| | 2021 HK\$'000 | 2020 HK\$'000 |
|--|------------------|------------------|
| | | |
| Fees | 942 | 942 |
| Salaries and other emoluments | 34,728 | 33,978 |
| Discretionary bonuses | 10,373 | 11,133 |
| Pension costs — defined contribution plans | 3,531 | 3,455 |
| Share option | 2,386 | 2,387 |
| | | |
| | 51,960 | 51,895 |

(b) Rental income from an investee company amounted to HK\$1,544,000 (2020: HK\$1,445,000) based on the terms of rental agreement between the parties.

(c) Rental expense to related companies amounted to HK\$11,388,000 (2020: HK\$14,689,000) based on the terms of master lease agreement between the parties.

42 POST BALANCE SHEET EVENT

As at the announcement date, the Group was not aware of any material adverse effects from COVID-19 and its variants and global geopolitical tension on the Group's consolidated financial statements for the year ended 31 December 2021. The Group will remain alert and cautious on the ongoing development of such that may cause further volatility and uncertainty in the global financial market and economy, and will take necessary measures and assessments to address the potential financial impact to the Group's consolidated financial statements.

43 BALANCE SHEET AND RESERVE MOVEMENT OF THE COMPANY

Balance sheet of the Company

As at 31 December 2021

| | 2021 HK\$'000 | 2020 HK\$'000 |
|-------------------------------------|------------------|------------------|
| | | |
| ASSETS | | |
| Non-current asset | | |
| Subsidiaries | 259,561 | 259,561 |
| Current assets | | |
| Amounts due from subsidiaries | 3,576,188 | 3,232,094 |
| Cash and bank deposits | 25,083 | 14,193 |
| | 2 (04 274 | 2 246 207 |
| | 3,601,271 | 3,246,287 |
| Total assets | 3,860,832 | 3,505,848 |
| | | |
| EQUITY | | |
| Share capital | 313,023 | 312,697 |
| Reserves (note a) | 3,543,877 | 3,189,201 |
| Shareholders' funds | 3,856,900 | 3,501,898 |
| LIABILITY | | |
| Current liability | | |
| Creditors and accruals | 3,932 | 3,950 |
| Total equity and liability | 3,860,832 | 3,505,848 |
| Net current assets | 3,597,339 | 3,242,337 |
| | | . , |
| Total assets less current liability | 3,856,900 | 3,501,898 |

Lui Che-woo Chairman and Managing Director Paddy Tang Lui Wai Yu Executive Director



43 BALANCE SHEET AND RESERVE MOVEMENT OF THE COMPANY (cont'd)

(a) Reserve movement of the Company

| | Share premium | Share option reserve | Contributed surplus | Capital redemption reserve | Retained earnings | Total |
|----------------------------------|------------------|----------------------------|------------------------|----------------------------------|----------------------|-----------|
| | HK\$'000 | HK\$'000 | HK\$'000 | HK\$'000 | HK\$'000 | HK\$'000 |
| At 1 January 2021 | 1,782,428 | 39,433 | 213,560 | 13 | 1,153,767 | 3,189,201 |
| Comprehensive income | | | | | | |
| Profit for the year | - | _ | - | _ | 996,901 | 996,901 |
| Transactions with equity holders | | | | | | |
| Fair value of share options | - | 5,652 | - | - | - | 5,652 |
| Exercise of share options | 10,353 | (1,565) | - | - | _ | 8,788 |
| Lapse of share options | - | (303) | - | - | 303 | - |
| 2020 final dividend | - | _ | _ | - | (437,777) | (437,777 |
| 2021 interim dividend | - | _ | _ | — | (218,888) | (218,888 |
| At 31 December 2021 | 1,792,781 | 43,217 | 213,560 | 13 | 1,494,306 | 3,543,877 |
| | | | | | | |
| At 1 January 2020 | 1,776,711 | 50,825 | 213,560 | 13 | 799,631 | 2,840,740 |
| Comprehensive income | | | | | | |
| Profit for the year | _ | _ | _ | _ | 994,469 | 994,469 |
| Transactions with equity holders | | | | | | |
| Fair value of share options | _ | 5,663 | _ | _ | _ | 5,663 |
| Exercise of share options | 5,717 | (864) | _ | _ | _ | 4,853 |
| Lapse of share options | _ | (16,191) | _ | _ | 16,191 | _ |
| 2019 final dividend | _ | _ | _ | _ | (437,636) | (437,636 |
| 2020 interim dividend | _ | _ | _ | | (218,888) | (218,888 |
| At 31 December 2020 | 1,782,428 | 39,433 | 213,560 | 13 | 1,153,767 | 3,189,201 |

44 PRINCIPAL SUBSIDIARIES, JOINT VENTURES AND ASSOCIATED COMPANIES

(a) Subsidiaries

| | lequed chara capital | | Issued share capital | | Effective percentage of | | |
|--|---------------------------------|------------------|----------------------|-----------------------------|--|--|--|
| Name of company | Principal place of operation | Number of shares | Amount per share | equity held by the Group | Principal activities | | |
| Directly held by the Company | | | | | | | |
| ncorporated in the British Virgin Islands | | | | | | | |
| Sutimar Enterprises Limited | Hong Kong | 100 | US\$1 | 100 | Investment holding | | |
| Indirectly held by the Company | | | | | | | |
| Incorporated in Hong Kong | | | | | | | |
| Century Basis Limited | Hong Kong | 1 | N/A | 100 | Property development | | |
| Chely Well Limited | Hong Kong | 1,000 | N/A | 72 | Investment holding | | |
| Colour Day International Limited | Hong Kong | 2 | N/A | 100 | Investment holding | | |
| Dragon Star Pacific Limited | Hong Kong | 1 | N/A | 60 | Provision of financial service | | |
| Enjoy International Limited | Hong Kong | 1 | N/A | 100 | Investment holding | | |
| Faithfulink Limited | Hong Kong | 1 | N/A | 100 | Investment holding | | |
| Grand Place Limited | Hong Kong | 1 | N/A | 100 | Investment holding | | |
| Grand Spark Limited | Hong Kong | 1 | N/A | 100 | Property investment | | |
| Greenwell Investments Limited | Hong Kong | 2 | N/A | 100 | Investment holding | | |
| Goldstar Power Limited | Hong Kong | 1 | N/A | 100 | Investment holding | | |
| Goodsave International Limited | Hong Kong | 1 | N/A | 100 | Investment holding | | |
| Infinity Profit Limited | Hong Kong | 1 | N/A | 100 | Investment holding | | |
| Innate Power Development Limited | Hong Kong | 1 | N/A | 100 | Investment holding | | |
| K. Wah Financial Services Limited | Hong Kong | 2 | N/A | 100 | Provision of financial servic | | |
| K. Wah International Development Limited K. Wah Management Services Limited | Hong Kong Hong Kong | 1 100 | N/A N/A | 100 100 | Provision of financial servic Provision of management | | |
| K. Wah Project Management Service Limited | Hong Kong | 2 | N/A | 100 | services Provision of management services | | |
| K. Wah Properties Investment Limited | Hong Kong | 1,000 | N/A | 100 | Investment holding | | |
| K. Wah Stones (Holdings) Limited | Hong Kong | 439,463,724 | N/A | 100 | Investment holding | | |
| King Rays Limited | Hong Kong | 2 | N/A | 100 | Property development | | |
| Lucky Way Investment Limited | Hong Kong | 2 | N/A | 100 | Property investment | | |
| Manful Global Development Limited | Hong Kong | 1 | N/A | 100 | Property development | | |
| Max Orient Holdings Limited | Hong Kong | 1,000 | N/A | 100 | Investment holding | | |
| Mazy Asia Limited | Hong Kong | 1 | N/A | 100 | Investment holding | | |
| Minter Limited | Hong Kong | 2 | N/A | 100 | Investment holding | | |
| New Fine Limited | Hong Kong | 1 | N/A | 100 | Property development | | |
| New Regent Asia Limited | Hong Kong | 1 | N/A | 100 | Property investment | | |
| Oriental Control Limited | Hong Kong | 1 | N/A | 100 | Investment holding | | |
| Polynice Limited | Hong Kong | 2 | N/A | 100 | Provision of financial servic | | |
| Powerful Wave Limited | Hong Kong | 1 | N/A | 100 | Investment holding | | |
| Pure United Limited | Hong Kong | 1 | N/A | 100 | Investment holding | | |
| Raise Corporation Limited | Hong Kong | 1 | N/A | 100 | Investment holding | | |
| Raise Union Limited | Hong Kong | 1 | N/A | 100 | Investment holding | | |
| Royal Mark Investments Limited | Hong Kong | 1 | N/A | 100 | Property development | | |
| Silver Capital Overseas Limited | Hong Kong | 1 | N/A | 100 | Property investment | | |
| Sky Notion Limited | Hong Kong | 1 | N/A | 100 | Investment holding | | |
| Skyport Fareast Limited | Hong Kong | 1 | N/A | 100 | Investment holding | | |
| Tin Wah International Limited | Hong Kong | 1 | N/A | 100 | Investment holding | | |
| Turnwell Limited | Hong Kong | 1 | N/A | 100 | Investment holding | | |
| Union Profits Limited | Hong Kong | 2 | N/A | 100 | Property investment | | |
| United Best Hong Kong Limited | Hong Kong | 1 | N/A | 60 | Property development | | |
| Victory Way Limited | Hong Kong | 9,901,000 | N/A | 99.99 | Investment holding | | |
| Wealthy Vision Limited | Hong Kong | 1 | N/A | 100 | Investment holding | | |
| Well Plant Limited | Hong Kong | 1 | N/A | 100 | Investment holding | | |
| Well Sense Limited | Hong Kong | 1 | N/A | 100 | Investment holding | | |
| Winway Global Development Limited | Hong Kong | 1 | N/A | 100 | Investment holding | | |
| Worldtop China Limited | Hong Kong | 1 | N/A | 100 | Investment holding | | |



44 PRINCIPAL SUBSIDIARIES, JOINT VENTURES AND ASSOCIATED COMPANIES (cont'd) (a) Subsidiaries (cont'd)

| | | Issued share capital | | | | | |
|--|------------------------|----------------------|---------------------------------|------------------------------|--------------------|--------------------------------------|--|
| | Principal place | | • | percentage of equity held by | | | |
| Name of company | of operation | shares | share | the Group | Prir | cipal activities | |
| Indirectly held by the Company | | | | | | | |
| Incorporated in the British Virgin Islands | | | | | | | |
| Amazing Enterprises Limited | Hong Kong | 10 | US\$ 1 | 100 | Invo | stmont holding | |
| Bestfull Profits Limited | Hong Kong Hong Kong | 10 | 1 | 100 | | estment holding estment holding | |
| Choice Treasure Limited | Hong Kong | 10 | 1 | 60 | | stment holding | |
| Greatest Smart Limited | Hong Kong | 10 | 1 | 100 | Investment holding | | |
| K. Wah International Financial Services Limited | Hong Kong | 10 | 1 | 100 | | Provision of financial servi | |
| Leharne Properties Limited | Hong Kong | 10 | 1 | 100 | Inve | stment holding | |
| Million Link Group Limited | Hong Kong | 1 | 1 | 100 | Inve | stment holding | |
| Ragon Properties Limited | Hong Kong | 10 | 1 | 100 | Inve | stment holding | |
| Select Vantage Profits Limited | Hong Kong | 10 | 1 | 100 | Inve | stment holding | |
| Strategic Pioneer Limited | Hong Kong | 10 | 1 | 100 | Inve | stment holding | |
| | | | | Effe | ctive | | |
| | Principal | nlaco | | percentag equity hel | | | |
| Name of company | of opera | | Registered cap | | | Principal activities | |
| Indirectly held by the Company | | | | | | | |
| Incorporated in Mainland China | | | | | | | |
| Wholly-owned foreign enterprise | | | | | | | |
| 嘉華(中國)投資有限公司 (K. Wah (China) Inves | tment Shanghai | | US\$118,000,0 | 000 | 100 | Investment holding | |
| Co., Ltd.) 上海嘉港城房地產開發經營有限公司 (Shangha Gang Cheng Real Estate Development Co., L | 9 | | US\$13,000,0 | 000 | 100 | Property investment | |
| 上海嘉申房地產開發經營有限公司 (Shanghai Ji. Real Estate Development Co., Ltd.) | | | US\$126,000,0 | 000 | 100 | Property development a investment | |
| 上海嘉兆房地產開發經營有限公司 (Shanghai Ji Real Estate Development Co., Ltd.) | a Zhao Shanghai | | US\$119,500,0 | 000 | 100 | Property development a investment | |
| 上海嘉敏房地產開發經營有限公司 (Shanghai Ji Real Estate Development Co., Ltd.) | 5 | | US\$30,000,0 | 000 | 100 | Property development a investment | |
| 上海嘉澤房地產開發經營有限公司 (Shanghai Ji Real Estate Development Co., Ltd.) | 5 | | RMB800,000,0 | 000 | 100 | Property development | |
| 上海嘉爵房地產開發經營有限公司 (Shanghai Ji Real Estate Development Co., Ltd.) | a Jue Shanghai | | RMB600,000,0 | 000 | 100 | Property development | |
| 上海嘉悦房地產開發經營有限公司 (Shanghai Ji Real Estate Development Co., Ltd.) | 5 | | RMB700,000,0 | 000 | 100 | Property development | |
| 上海嘉瑤置業有限公司 (Shanghai Jia Yao Real Development Co., Ltd.) | | (Paid | RMB280,000,0 up: RMB10,000,0 | | 100 | Property investment | |
| 上海嘉熙房地產開發經營有限公司 (Shanghai Jia Estate Development Co., Ltd.) | | | RMB258,000,0 | | 100 | Property development a investment | |
| 上海嘉裕駿商務管理有限公司 (Shanghai Jiayuju Business Management Co., Ltd.) | - | | RMB1,000,0 (Paid up: | nil) | 100 | Property investment | |
| 上海嘉琛裝飾設計有限公司 (Shanghai Jia Cher Decoration & Design Co., Ltd.) | | (Paid | RMB50,000,0 up: RMB35,000,0 | 00) | 100 | Provision of decorati services | |
| 上海嘉英物業管理有限公司 (Cresleigh Property Management (Shanghai) Co., Ltd.) | 5 | | RMB5,000,0 | | 100 | Property management | |
| 上海曦臻煦商務管理有限公司 (Shanghai Xi Zhé Business Management Co., Ltd.) 上海藤書調査務管理有限公司 (Shanghai Xiuuk) | | | RMB20,000,0 (Paid up: | nil) | 100 | Investment holding | |
| 上海曦聿凱商務管理有限公司 (Shanghai Xiyuka Business Management Co., Ltd.) 南京真總反地 泰閣發有限公司 (Napiling Jia Xao | 5 | | RMB20,000,0 (Paid up: | nil) | 100 | Investment holding | |
| 南京嘉耀房地產開發有限公司 (Nanjing Jia Yao Estate Development Co., Ltd.) 南京真恋反地 泰賜發友限公司 (Napiling Jia Cho | | | RMB300,000,0 | | 100 | Property development a investment | |
| 南京嘉琛房地產開發有限公司 (Nanjing Jia Che Estate Development Co., Ltd.) | n Real Nanjing | | RMB1,360,000,0 | 000 | 100 | Property development a investment | |

44 PRINCIPAL SUBSIDIARIES, JOINT VENTURES AND ASSOCIATED COMPANIES (cont'd)

(a) Subsidiaries (cont'd)

| subsidiaries (cont d) | | | Effective percentage of | |
|---|-----------------|---|----------------------------|--|
| | Principal place | | equity held by | |
| Name of company | of operation | Registered capital | the Group | Principal activities |
| Indirectly held by the Company | | | | |
| Incorporated in Mainland China | | | | |
| Wholly-owned foreign enterprise | | | | |
| 南京嘉兆房地產開發有限公司 (Nanjing Jia Zhao Real Estate Development Co., Ltd.) | Nanjing | RMB2,500,000,000 | 100 | Property development and investment |
| 蘇州嘉兆房地產開發經營有限公司 (Suzhou Jia Zhao Real Estate Development Co., Ltd.) | Suzhou | RMB500,000,000 | 100 | Property development |
| 蘇州嘉煦房地產開發有限公司 (Suzhou Jia Xu Real Estate Development Co., Ltd.) | Suzhou | RMB100,000,000 | 100 | Property development |
| 廣州市嘉華花都置業有限公司 (Guangzhou Jiahua Huadu Property Development Co., Ltd.) | Guangzhou | HK\$5,000,000,000 (Paid up: HK\$488,000,000) | 100 | Property development and investment |
| 廣州市泰榮商業經營管理有限公司 (Guangzhou Tairong Business Management Co., Ltd.) | Guangzhou | RMB60,000,000 | 100 | Property investment |
| 廣州嘉揚房地產開發有限公司 (Guangzhou Jia Yang Real Estate Development Co., Ltd.) | Guangzhou | HK\$130,000,000 | 100 | Property development |
| 東莞廣裕房地產開發有限公司 (Dongguan Guang Yu Real Estate Development Co., Ltd.) | Dongguan | HK\$500,000,000 | 100 | Property development and investment |
| 東莞嘉裕房地產開發有限公司 (Dongguan Jia Yu Real Estate Development Co., Ltd.) | Dongguan | RMB500,000,000 | 100 | Property development |
| 江門市嘉豐房地產開發有限公司 (Jiangmen Jia Feng Real Estate Development Co., Ltd.) | Jiangmen | HK\$18,300,000 | 100 | Property development |
| 江門市嘉瀚房地產開發有限公司 (Jiangmen Jia Han Real Estate Development Co., Ltd.) | Jiangmen | HK\$2,600,000,000 (Paid up: HK\$2,480,000,000) | 100 | Property development |
| Cooperative joint venture | | | | |
| 廣州匯城房地產開發有限公司 (Guangzhou Hui Cheng Real Estate Development Co., Ltd.) | Guangzhou | HK\$600,000,000 | 99.99 | Property development |
| Equity joint venture | | | | |
| 上海嘉匯達房地產開發經營有限公司 (Shanghai Jia Hui Da Real Estate Development Co., Ltd.) | Shanghai | US\$20,000,000 | 69.6 | Property investment |
| 上海凱通文安建設開發有限公司 (Shanghai Kaitong Wenan Construction Development Co., Ltd.) | Shanghai | RMB234,000,000 | 53.61 | Property investment |



44 PRINCIPAL SUBSIDIARIES, JOINT VENTURES AND ASSOCIATED COMPANIES (cont'd) (b) Joint Ventures

| | | Issued sh | nare capital | Effective percentage of | |
|---|-----------------|-----------|------------------|--------------------------------|----------------------|
| | Principal place | Number of | Amount per | equity held by | |
| Name of company | of operation | shares | share | the Group | Principal activities |
| Indirectly held by the Company | | | | | |
| Incorporated in Hong Kong | | | | | |
| Ample Excellent Limited | Hong Kong | 2 | N/A | 50 | Property development |
| Asia Bright Development Limited | Hong Kong | 10,000 | N/A | 22.5 | Investment holding |
| Sky Asia Properties Limited | Hong Kong | 1 | N/A | 22.5 | Property development |
| Top Regent Holdings Limited | Hong Kong | 90 | N/A | 33 ¹ / ₃ | Investment holding |
| Grand Ample Limited | Hong Kong | 1 | N/A | 33 ¹ / ₃ | Property development |
| Gainable Development Limited | Hong Kong | 10 | N/A | 40 | Investment holding |
| Dragon Star H.K. Investments Limited | Hong Kong | 1 | N/A | 40 | Property development |
| Joy Origin Holdings Limited | Hong Kong | 10 | N/A | 30 | Investment holding |
| Sky Castle Limited | Hong Kong | 1 | N/A | 30 | Property development |
| Incorporated in Mainland China | | Re | gistered capital | | |
| 上海翰豐置業有限公司 (Shanghai Hanfeng Real Estate Co., Ltd.) | Shanghai | RM | MB163,599,961 | 49 | Property development |
| 南京弘威盛房地產開發有限公司 (Nanjing Hongwei Sheng Real Estate Development Co., Ltd.) | Nanjing | RN | /IB765,000,000 | 33 | Property development |
| 蘇州禹鴻遠盈置業有限公司 (Suzhou Yuhongyuanyin Property Development Co., Ltd.) | Suzhou | F | RMB20,000,000 | 47 | Property development |
| 嘉興榮聿置業有限公司 (Jiaxing Rongyu Property Development Co., Ltd.) | Jiaxing | F | RMB50,000,000 | 17 | Property development |
| 江門市新會區駿景灣譽峰房地產有限公司 (Jiangmen Xinhui Junjingwan Yufeng Real Estate Co., Ltd.) | Jiangmen | RN | /IB700,000,000 | 50 | Property development |
| 江門市新會銀湖置業有限公司 (Jiangmen Xinhui Yinhu Property Development Co., Ltd.) | Jiangmen | RN | /IB490,000,000 | 30 | Property development |

(c) Associated Companies (note)

| | | Issued sha | are capital | Effective percentage of | |
|---|---------------------------------|---------------------|---------------------|-----------------------------|----------------------|
| Name of company | Principal place of operation | Number of shares | Amount per share | equity held by the Group | Principal activities |
| | | Silares | per share | | |
| Indirectly held by the Company | | | | | |
| Incorporated in Hong Kong | | | | | |
| Ultra Keen Holdings Limited | Hong Kong | 1 | N/A | 10 | Property development |
| Cheer Smart Investment Limited | Hong Kong | 4 | N/A | 25 | Investment holding |
| Dynamic Wish Limited | Hong Kong | 1 | N/A | 25 | Property development |
| Incorporated in the British Virgin Islands | | | | | |
| Clear Elegant Limited | Hong Kong | 2,000 | US\$1 | 10 | Investment holding |
| Incorporated in Mainland China | | Regi | stered capital | | |
| 崑山卓彌房地產開發有限公司 (Kunshan Zhoumi Real Estate Co., Ltd.) | Kunshan | RM | 1880,000,000 | 16.66 | Property development |

Note: Despite less than 20% equity interest in certain companies, significant influence is exercised in the management and thus the companies have been accounted for as associated companies of the Group through the participation in their boards.

Significant Properties As at 31 December 2021

| | Type of Property | Gross Floor Area sq. metres (Approximately) | Group's Interest % | Lease Term | Stage of Completion | Estimated Completion Date |
|---|-----------------------------|---|--------------------------|---------------|------------------------|---------------------------------|
| INVESTMENT AND OTHER PROPERTIES Hong Kong | | | | | | |
| K. Wah Centre 28th, 29th and 30th Floors, 191 Java Road, North Point, Hong Kong | Office | 2,926 | 100 | 2106 | Completed | Existing |
| J SENSES 60, 60A-66 Johnston Road, Wanchai, Hong Kong | Commercial | 3,400 | 100 | 2054 | Completed | Existing |
| Chantilly No. 6 Shiu Fai Terrace, Hong Kong | Residential | 5,100 | 100 | 2070 | Completed | Existing |
| Twin Peaks 9 Chi Shin Street, Tseung Kwan O, New Territories | Commercial | 3,500 | 100 | 2062 | Completed | Existing |
| K. Summit 9 Muk Tai Street, Kowloon | Commercial | 1,200 | 100 | 2067 | Completed | Existing |
| Mainland China | | | | | | |
| Shanghai K. Wah Centre No. 1010 Huaihai Zhong Road, Xuhui District, Shanghai | Office | 72,000 | 69.6 | 2047 | Completed | Existing |
| Stanford Residences Jing An Lane 1999, Xinzha Road, Jingan District, Shanghai | Residential | 32,000 | 100 | 2072 | Completed | Existing |
| Stanford Residences Xu Hui 236 Jianguoxi Road, Xuhui District, Shanghai | Residential | 26,000 | 100 | 2065 | Completed | Existing |
| Palace Lane 236 Jianguoxi Road, Xuhui District, Shanghai | Commercial | 8,000 | 100 | 2065 | Completed | Existing |
| EDGE 88 Xizang North Road, Jingan District, Shanghai | Office | 21,000 | 53.61 | 2056 | Completed | Existing |
| The Peak 19 Xingxian Road, Nanjing | Commercial | 8,000 | 100 | 2054 | Completed | Existing |
| Cavendish Jiangning District, Nanjing | Commercial | 7,300 | 100 | 2057 | Completed | Existing |
| K. Wah Plaza Yingbin Road, Xinhuazhen, Huadu District, Guangzhou | Hotel/Office/ Commercial | 83,000 | 100 | 2039 | Completed | Existing |
| Cove Gala 111 Jiangnan Zhong Road, Shilong Town, Dongguan | Commercial | 11,600 | 100 | 2052 to 2054 | Completed | Existing |
| Wuyi Road, Changning District, Shanghai | Office/ Commercial | 13,700 | 100 | 2069 | Construction | 2022/2023 |
| Site 2020G72, Hexi New Town, Jianye District, Nanjing | Commercial/ Office/Hotel | 208,000 | 100 | 2061 | Planning | 2025 or beyond |

Significant Properties

As at 31 December 2021

| | Type of Property | Gross Floor Area sq. metres (Approximately) | Group's Interest % | Lease Term | Stage of Completion | Estimated Completion Date |
|---|--------------------------------------|---|--------------------------------|---------------|--|--|
| DEVELOPMENT PROPERTIES Hong Kong | | | | | | |
| K. Summit 9 Muk Tai Street, Kowloon | Residential | 13,800 | 100 | 2067 | Completed | Existing |
| 2 Grampian Road, Kowloon | Residential | 2,000 | 100 | 2047 | Completed | Existing |
| Grand Victoria 6 & 8 Lai Ying Street, South West Kowloon | Residential | 91,800 | 22.5 | 2067 | Construction | 2023 |
| Lot No.1040 in D.D. No.103, Kam Sheung Road Station Package One Property Development, Yuen Long | Residential | 114,800 | 33 ¹ / ₃ | 2067 | Construction | 2024 |
| New Kowloon Inland Lot No. 6577, Kai Tak Area 4A Site 1 | Residential | 99,900 | 40 | 2069 | Construction | 2024 |
| New Kowloon Inland Lot No. 6554, Kai Tak Area 4A Site 2 | Residential | 111,900 | 10 | 2069 | Construction | 2024 |
| LOHAS Park Package Eleven Property Development, Tseung Kwan O | Residential | 88,800 | 30 | 2052 | Construction | 2024 |
| LOHAS Park Package Thirteen Property Development, Tseung Kwan O | Residential | 144,000 | 25 | 2052 | Construction | 2025/2026 |
| No. 30 Po Shan Road, Mid-levels, Hong Kong | Residential | 3,700 | 50 | 2090 | Construction | 2024 or beyond |
| Mainland China | | | | | | |
| Navale 27 Zhangjiabang Road, Pudong New District, Shanghai | Residential | 14,200 | 100 | 2084 | Construction | 2022 |
| Imperial Mansion Lane 372, Siping Road, Hongkou District, Shanghai | Residential/ Commercial | 47,000 | 49 | 2068 to 2088 | Construction | 2024 |
| Cavendish 68 Nonghua Road, Jiangning District, Nanjing | Residential | 42,400 | 100 | 2087 | Completed | Existing |
| Site 2020G72, Hexi New Town, Jianye District, Nanjing | Residential/ Apartment/ Office | 269,000 | 100 | 2061 to 2091 | Construction | 2024 or beyond |
| Avanti National Hi-Tech District, Suzhou | Residential | 59,000 | 100 | 2088 | Completed | Existing |
| VETTA 42 Qinglonggang Road, Xiangcheng District, Suzhou | Residential | 70,400 | 100 | 2089 | Construction | 2022 |
| Royal Mansion National Hi-Tech District, Suzhou | Residential | 12,700 | 47 | 2088 | Completed | Existing |
| Phases Ill&IV of K. Wah Plaza 185 Yingbin Avenue, Huadu District, Guangzhou | Apartment | 13,900 | 100 | 2039 | Completed | Existing |
| Cosmo Xinhuazhen West Site, Huadu District, Guangzhou | Residential/ Commercial | 579,000 | 99.99 | 2034 to 2068 | Phase I: Construction Others: Planning | Phase I: 2023 Others: 2025 or beyond |
| Bayview Songshan Lake District, Dongguan | Residential/ Commercial | 159,000 | 100 | 2058 to 2088 | Construction | 2022 |
| J City 33 Xinyuan Road/38 Zhanqianyi Road, Jianghai District, Jiangmen | Residential/ Commercial | 190,300 | 100 | 2057 to 2088 | Completed | Existing |
| Jiajun Garden 21 Wende Road, Huicheng, Xinhui District, Jiangmen | Residential | 62,100 | 50 | 2088 | Partially completed | 2022 |
| Ziwei Gongguan 9 Jinhua Road, Huicheng, Xinhui District, Jiangmen | Residential/ Commercial | 74,100 | 30 | 2058 to 2088 | Construction | 2022 |

Note: For certain properties, the floor area represents Saleable Floor Area.

The information, drawings (including design concept drawings) and/or photos of the developments in Hong Kong (inclusive of the developments under construction) as provided in this Annual Report are for the purpose of the Annual Report of K. Wah International Holdings Limited ("KWIH") (please refer to the sales brochures for details of the respective developments) and are not and do not form part of any advertisement purporting to promote the sale of any residential property, and do not constitute and shall not be construed as constituting any offer, representation, warranty, covenant or contractual term whether expressed or implied (whether related to the development, the residential properties in the development, views, surrounding environment and the facilities of the clubhouse or not). No publishing or transfer to any third party is allowed without the prior written consent of KWIH and the respective vendors as stated in the sales brochures of the respective developments (each a "Vendor"). For some of such developments or projects, permission for promotional activities and/or pre-sale consent is/are not yet applied for and/or issued and the time of issue of such permissions and pre-sale consents are not certain. All time schedule of sales launch set out herein are of the tentative sale schemes and are for reference only. KWIH and the respective Vendors do not represent or warrant the time of issue of such permissions and/or consents. KWIH and the respective Vendors shall not be liable for any reliance of these information, drawings and/or photos by any party for his/her decision on purchase of any residential property in the respective developments or otherwise.

All photos, images, drawings or sketches in this Annual Report represent artists' impressions of the respective developments or the part of the respective developments concerned only. They are not drawn to scale and/or may have been edited and processed with computerized imaging techniques. In respect of any design concept drawings of the respective residential developments contained in this Annual Report, they are products of computer renderings. Pipes, conduits, air-conditioners, grilles etc. which might exist on the external walls, flat roofs or roofs, etc. of the respective developments, and the surrounding environment and buildings of the respective developments have been omitted. The respective renderings do not simulate or reflect the actual appearance and the surrounding environment of the respective developments. The respective design concept drawings do not simulate or reflect the view from any part of the respective developments and the present or future condition of the surrounding environment and buildings of the respective developments. The layout, partition, specifications, dimensions, colour, materials, fittings, finishes, appliances, equipment, furniture, household accessories, display, decorations, signs, clubhouse facilities, sculptures, models, artwork, plant, trees, landscape design, lighting features and lightings, etc. shown in the respective design concept drawings might be different from those, if any, to be actually provided in the respective developments and that they might not appear in the part of the developments concerned. The respective Vendors reserve the right to alter, increase and reduce the above items and clubhouse and recreational facilities, which are subject to the agreements for sale and purchase. The respective Vendors reserve the right to alter the building plans and other plans from time to time, which are subject to the final approvals of the relevant Government authorities. The provision of clubhouses and recreational facilities are subject to the terms and conditions of the agreements of sale and purchase and the final approvals of the relevant Government authorities. The opening time and use of different clubhouses and recreational facilities are subject to the relevant laws, land grant conditions, terms of the deed of mutual covenant and the actual conditions of the facilities. The use and operations of some parts of the facilities and/or services may be subject to the consents or permits to be issued by the relevant Government authorities. The respective Vendors reserve the right to amend the use of the facilities and/or services which are shown or not shown or specified in the design concept drawings. Such facilities (including clubhouse and ancillary recreational facilities, etc.) may not be in operation when the respective developments can be occupied. The respective Vendors reserve the rights to alter the clubhouse facilities and the partition, design, layout and use thereof. Fees may be separately charged on the use of the clubhouse(s) and different recreational facilities. The existing, future or tentative buildings and facilities as mentioned in this Annual Report are subject to changes from time to time, and may not be completed or ready for operation when the relevant developments can be occupied, and their physical state after completion may be different from those as stated in this Annual Report, and are for reference only.

本年報中關於香港的發展項目(包括在建中的發展項目)的資訊、繪圖(包括設計概念圖)及/或相片乃嘉華國際集團有限公司(「嘉華國際」)為 其年報而提供的(各該等發展項目的詳情請參閱各該等發展項目的售樓説明書),其本意並非促銷任何住宅物業的廣告或組成廣告的部分,也 不構成亦不得詮釋作構成任何不論明示或隱含之要約、陳述、保證、承諾或合約條款(不論與發展項目、發展項目內的住宅物業、景觀、周邊 地區環境及會所的設施是否有關)。未得嘉華國際及該等發展項目的售樓書中所列明的賣方(「賣方」)的書面同意不可向第三方發布或轉發。部 分的該等發展或該等發展項目未申請及/或未獲批出推廣許可書及/或預售樓花同意書,而該等許可書及/或同意書的發出時間尚未能確定。 所載的所有銷售時間表只是銷售計劃的意向,僅供參考。嘉華國際及各相關賣方對該等許可書及/或同意書的發出時間不作陳述或保証。嘉華 國際及各相關賣方對任何人士依賴本資訊、繪圖及/或相片而作出購買各該等發展項目中的任何住宅物業或其他的決定不承擔任何責任。

本年報中所有相片、圖像、繪圖及素描純屬畫家對各該等發展項目或各該等發展項目相關部分之想像。有關相片、圖像、繪圖或素描並非按照 比例繪畫及/或可能經過電腦修飾處理。本年報所載的各該等住宅物業發展項目設計概念圖乃電腦模擬效果。各該等發展項目外牆、平台、天 台等上可能存在之喉管、管線、冷氣機、格柵等及各該等發展項目周邊地區環境及建築物並無顯示。各電腦模擬效果並非模擬亦不反映各該等 發展項目內任何部分之實際外觀或各該等發展項目周邊地區環境。各設計概念圖非模擬亦不反映各該等發展項目內任何部分的景觀及現在及將 來的周邊地區環境及建築物等的狀況。各設計概念圖所示之布局、間隔、規格、尺寸、顏色、用料、裝置、裝修物料、設備、器材、家具、家居 用品、擺設、裝飾、招牌、會所設施、塑像、模型、美術作品、植物、樹木、園林設計、燈飾及照明裝置等可能會與各該等發展項目所實際提 供者(如有)不同,亦不一定在各該等發展項目的相關部分出現,各相關賣方保留權利改動及增減任何上述項件及會所及康樂設施,一切以買賣 合約作準。各相關賣方保留權利改動建築圖則及其他圖則。建築圖則及其他圖則以有關政府部門最後批准者作準。各會所及康樂設施之提供以 買賣合約條款及條件及有關政府部門最後批准者作準。不同會所及康樂設施之開放時間及使用受相關法律、批地文件及公契條款及現場環境狀 況限制。部分設施及/或服務的使用或操作可能受制於政府有關部門發出之同意書或許可證。各相關賣方保留修改設計概念圖所顯示的及一切 未顯示或列舉的設施及/或服務的用途之權利。各該等設施(包括會所、附屬康樂設施等)於各該等發展項目入伙時未必能即時使用。各相關賣 方保留權利更改會所設施及其間隔、設計、佈局及用途。會所及不同康樂設施可能需要另行收費。本年報所顯示之現有、未來或擬建建築物及 設施等可能不時更改,於有關發展項目入伙時亦可能尚未落成或啟用,其完成後之狀況與本年報所述者可能不同,僅供參考。



29/F, K. Wah Centre, 191 Java Road, North Point, Hong Kong 香港北角渣華道191號嘉華國際中心29樓 Tel電話:(852) 2880 0178 Fax傳真:(852) 2880 5610

www.kwih.com

