

# **Contents**

| Corporate information   | 2   |
|---|-----|
| Financial Highlights  | 3   |
| Chairman's Statement  | 4   |
| Biographies of Directors and Senior Management                          | 5   |
| Management Discussion and Analysis                                      | 10  |
| Directors' Report   | 14  |
| Corporate Governance Report   | 31  |
| Environmental, Social and Governance Report                             | 47  |
| Independent Auditor's Report  | 78  |
| Consolidated Statement of Profit or Loss and Other Comprehensive Income | 83  |
| Consolidated Statement of Financial Position                            | 84  |
| Consolidated Statement of Changes in Equity                             | 86  |
| Consolidated Statement of Cash Flows                                    | 87  |
| Notes to Financial Statements   | 89  |
| Particulars of Investment Properties                                    | 163 |
| Five-Year Financial Summary   | 164 |

# **Corporate Information**

### **EXECUTIVE DIRECTORS**

Mr. Yeung Shu Kin (Chairman)

Mr. Yeung Shu Kai

Mr. Yeung Wang Tony

#### **NON-EXECUTIVE DIRECTORS**

Mr. Chau Chi Ming

Mr. Liao Yuang-Whang

# INDEPENDENT NON-EXECUTIVE DIRECTORS

Mr. Chiu Che Chung Alan

Mr. Ko Siu Tak

Mr. Yip Kwok Cheung

#### **AUDIT COMMITTEE**

Mr. Ko Siu Tak (Committee Chairman)

Mr. Chiu Che Chung Alan

Mr. Yip Kwok Cheung

#### NOMINATION COMMITTEE

Mr. Yip Kwok Cheung (Committee Chairman)

Mr. Chiu Che Chung Alan

Mr. Yeung Shu Kin

#### REMUNERATION COMMITTEE

Mr. Chiu Che Chung Alan (Committee Chairman)

Mr. Ko Siu Tak

Mr. Yeung Shu Kin

### **CHIEF EXECUTIVE OFFICER**

Mr. Yeung Shu Hung

### **COMPANY SECRETARY**

Ms. Zhang Xiao

#### **AUTHORISED REPRESENTATIVES**

Mr. Yeung Wang Tony

Ms. Zhang Xiao

### **AUDITOR**

Ernst & Young

Certified Public Accountants and

Registered Public Interest Entity Auditor

#### REGISTERED OFFICE

Cricket Square, Hutchins Drive

P.O. Box 2681

Grand Cayman, KY1-1111

Cayman Islands

# HEADQUARTER AND PRINCIPAL PLACE OF BUSINESS IN HONG KONG

Unit 1-2, 1/F, Join-In Hang Sing Centre

71-75 Container Port Road

Kwai Chung, New Territories

Hong Kong

#### **COMPANY'S WEBSITE**

www.pihl.hk

### PRINCIPAL SHARE REGISTRAR

Conyers Trust Company (Cayman) Limited

### HONG KONG BRANCH SHARE REGISTRAR

Tricor Investor Services Limited

#### PRINCIPAL BANKER

Shanghai Commercial Bank Limited

### STOCK CODE

1731

# **Financial Highlights**

|   | 2022    | 2021    |
|---|---------|---------|
| Key financial information                       |         |         |
| Revenue (US\$'000)                              | 218,188 | 146,673 |
| Gross profit (US\$'000)                         | 40,592  | 31,267  |
| Profit for the year (US\$'000)                  | 10,345  | 3,902   |
| Basic and diluted earnings per share (US cents) | 0.92    | 0.35    |
| Total assets (US\$'000)                         | 189,831 | 190,781 |
| Total equity (US\$'000)                         | 141,618 | 139,544 |
|   |         |         |
| Key financial ratios                            |         |         |
| Gross profit margin (%)                         | 18.6    | 21.3    |
| Current ratio <sup>(1)</sup>                    | 3.3     | 3.1     |
| Quick ratio <sup>(2)</sup>                      | 2.3     | 2.2     |
| Gearing ratio (%)(3)                            | -       | _       |

# Notes:

- 1. Current ratio was calculated as total current assets divided by total current liabilities.
- 2. Quick ratio was calculated as total current assets less inventories, and divided by total current liabilities.
- 3. Gearing ratio was calculated as total debt, excluding lease liabilities, divided by total equity.

# Chairman's Statement

Dear Valued Shareholders,

On behalf of the board of directors (the "Board") of Prosperous Industrial (Holdings) Limited (the "Company", together with its subsidiaries, the "Group"), I am pleased to present the annual report of the Company for the year ended 31 December 2022 (the "Year").

Following the continued relaxation on 2019 Novel Coronavirus ("COVID-19") related pandemic controls, which includes the easing of travel restrictions and the increasing availability of vaccines, many countries around the globe are starting to see a return to normalcy in terms of economic and business activities. In 2022, we experienced a strong rebound in customer orders, and recorded a revenue of over US\$218 million, representing an increase of 49% from the previous year. We also maintained a healthy profit margin, which reflects the resilience and strength of our business model despite the rising costs in labour, raw material and shipping.

As we look ahead, we are confident in our ability to continue to grow and succeed in the coming years. We will continue to focus on our core strengths while exploring new opportunities for growth and expansion.

#### **ACKNOWLEDGEMENTS**

On behalf of the Board, I would like to express our sincere appreciation to all our management team and employees for their dedication and commitment. I would also like to offer our heartfelt gratitude to all our Shareholders, customers, suppliers, business partners and other stakeholders for their continued support to the Group. We remain committed to develop our business diligently, to enhance customers' satisfaction with quality products and services, and to deliver sustainable growth for our company.

### Yeung Shu Kin

Chairman

Hong Kong 29 March 2023

### **EXECUTIVE DIRECTORS**

Mr. YEUNG Shu Kin ("Mr. Herman Yeung"), aged 74, was first appointed as a Director on 12 May 2004. He was appointed as the chairman of the Board on 15 December 2017 and was re-designated as an executive Director on 29 March 2018. Mr. Herman Yeung is also a director and supervisor of certain subsidiaries of the Group. Mr. Herman Yeung is mainly responsible for providing overall management and strategic development of the Group and has over 37 years of experience in the manufacturing industry.

Mr. Herman Yeung graduated from Moral Training English College in Hong Kong in November 1969. He joined the Group as a managing director between April 1985 and June 2004, mainly responsible for providing overall management and strategic development. In July 2004, he was redesignated as the chief operation officer for the Hong Kong region and mainly responsible for providing overall management and strategic development.

Mr. Herman Yeung is the brother of Mrs. Yeung Wor Foon Stella ("Mrs. Yeung"), a substantial shareholder of the Company, Mr. Yeung Shu Hung, the Chief Executive Officer, and Mr. Yeung Shu Kai, an executive Director, the brother-in-law of Mr. Yeung Ming Sum Richard ("Mr. Yeung"), a substantial shareholder of the Company, and the uncle of Mr. Yeung Wang Tony, an executive Director, and Mr. Yeung Theodore Tat, the senior management of the Company.

**Mr. YEUNG Shu Kai** ("**Mr. Philip Yeung**"), aged 63, was appointed as a Director on 1 August 2017 and was re-designated as an executive Director on 29 March 2018. Mr. Philip Yeung is also a director of certain subsidiaries of the Group. Mr. Philip Yeung is responsible for overseeing the quality control function of the factories in the PRC and has over 39 years of experience in the manufacturing industry.

He worked as an export assistant at Milagros (Far East) Limited between January 1983 and March 1985. Between April 1985 and June 2004, Mr. Philip Yeung was employed by a subsidiary of the Group as a senior director and was mainly responsible for setting quality assurance policies and procedures for products manufactured. From July 2004, he was employed by another subsidiary of the Group as a senior director for the quality assurance department and was mainly responsible for setting quality assurance policies and procedures for products manufactured.

Mr. Philip Yeung received a diploma in business administration and an advanced diploma in business administration from The Society of Business Practitioners in October 2000 and February 2002, respectively.

Mr. Philip Yeung is the brother of Mrs. Yeung, a substantial shareholder of the Company, Mr. Yeung Shu Kin, the Chairman and an executive Director, and Mr. Yeung Shu Hung, the Chief Executive Officer, the brother-in-law of Mr. Yeung, a substantial shareholder of the Company, and the uncle of Mr. Yeung Wang Tony, an executive Director, and Mr. Yeung Theodore Tat, the senior management of the Company.

### **EXECUTIVE DIRECTORS** (continued)

Mr. YEUNG Wang Tony ("Mr. Tony Yeung"), aged 49, joined the Group in January 2000 and appointed as an executive Director on 31 March 2020. He is also a director of certain subsidiaries of the Group. He has been a project director of the Company since 1 September 2017 and is responsible for overseeing the retail business and projects of the Group.

Mr. Tony Yeung obtained his bachelor's degree in science from the Babson College in the United States in May 1995. Mr. Tony Yeung is the son of Mr. Yeung and Mrs. Yeung, both are the substantial shareholders of the Company, the brother of Mr. Yeung Theodore Tat, the senior management of the Company and the nephew of Mr. Herman Yeung, the Chairman and an executive Director, Mr. Philip Yeung, an executive Director and Mr. Edmond Yeung, the Chief Executive Officer.

#### **NON-EXECUTIVE DIRECTORS**

Mr. CHAU Chi Ming ("Mr. Chau"), aged 59, was appointed as non-executive Director on 31 March 2020. He is a senior director of Finance & Treasury Department of Yue Yuen Industrial (Holdings) Limited ("Yue Yuen") a company listed on The Stock Exchange of Hong Kong Limited (the "Stock Exchange") (stock code: 551), responsible for daily financial management and treasury functions. He is also a director of certain subsidiaries of Yue Yuen. He was the company secretary of Yue Yuen from 12 January 2014 to 23 March 2016 and has been reappointed as the company secretary of Yue Yuen since 31 July 2019. Mr. Chau had worked in an international bank and gained corporate banking experience before joining Yue Yuen in 1993.

Mr. Chau graduated from The Chinese University of Hong Kong with a Bachelor of Business Administration Degree, majoring in Finance. He is a member of The Hong Kong Institute of Certified Public Accountants and a fellow of The Association of Chartered Certified Accountants of the United Kingdom.

Mr. LIAO Yuang-Whang ("Mr. Liao"), aged 53, was appointed as the non-executive Director of the Company on 29 December 2022.

Mr. Liao is a senior director of Pou Chen Corporation ("Pou Chen"), a company listed on Taiwan Stock Exchange (stock code: 9904 TSE), responsible for overseeing the global supply chain management function. Mr. Liao is also an executive director of Pou Sheng International (Holdings) Limited, a company listed on the Stock Exchange (stock code: 3813), a director of San Fang Chemical Industry Co., Ltd, (stock code: 1307 TSE) and Nan Pao Resins Chemical Co., Ltd (stock code: 4766 TSE). Before joining Pou Chen, Mr. Liao held executive/management positions, including chief financial officer, senior vice president of finance and chief executive officer, as well as executive director and non-executive director of board of directors in several listed companies in Hong Kong. Mr. Liao has more than 29 years of experience in banking, finance, corporate governance and business operation.

Mr. Liao has entered into a letter of appointment with the Company with a specific term commencing from 29 December 2022 to 28 December 2023, subject to the retirement by rotation at the annual general meeting of the Company in accordance with the articles of association of the Company. Mr. Liao is not entitled to receive any director's fee.

### INDEPENDENT NON-EXECUTIVE DIRECTORS

Mr. CHIU Che Chung Alan ("Mr. Chiu"), aged 42, was appointed as the independent non-executive Director, the members of the audit committee and the nomination committee and the chairman of the remuneration committee of the Company on 19 June 2018.

Between November 2008 and October 2010. Mr. Chiu served as a financial planning manager at Centaline Financial Services Limited. Since November 2010, Mr. Chiu has been served as a senior investment manager in Springland (Hong Kong) Limited, an investment holding company, responsible for private fund operation and internal financial analysis.

Mr. Chiu graduated from York University in Canada with a bachelor of arts, majoring in Economics.

Mr. KO Siu Tak ("Mr. Ko"), aged 59, was appointed as the independent non-executive Director, member of the remuneration committee and the chairman of the audit committee of the Company on 19 June 2018. Mr. Ko obtained a master of arts from Macquarie University, Australia in October 1995. He is the sole proprietor of SQC CPA Limited and a fellow member of the Hong Kong Institute of Certified Public Accountants and a member of Society of Chinese Accountants and Auditors.

Mr. Ko has over 34 years of experience in business and risk management advisory areas. In January 1986, Mr. Ko joined Dun & Bradstreet (H.K.) Ltd. (a company mainly engaged in risk management business) as an assistant collection consultant in receivable management operations division and in 1993, was promoted as divisional manager responsible for running domestic operations divisions of collectors. From 1996 to July 1997, Mr. Ko served as director of operations in Dun & Bradstreet (H.K.) Ltd. responsible for overseeing the receivable management division. From December 1997 to October 2000, Mr. Ko served as a credit manager of Sing Tao Limited where he was responsible for billing, leasing, Insurance, credit risk management and government project management.

Subsequent to Sing Tao Limited, since January 2006, Mr. Ko became a director of Sino Credit Management (HK) Limited which primarily engages in the provision of credit risk solutions, and Mr. Ko is primarily responsible for its overall management and day-to-day operations. Mr. Ko has also incorporated Sino QC Investment Consultant Limited in June 2006 for the provision of business consultancy services and SQC CPA Limited in January 2007 for the provision of accounting and auditing services. Mr. Ko incorporated GAMAHK Management Consulting Company Limited in March 2018, a company principally engages in business consultancy services. Mr. Ko is the sole shareholder and sole director for Sino QC Investment Consultant Limited, SQC CPA Limited and GAMAHK Management Consulting Company Limited, and responsible for the overall management and day-to-day operations of these companies.

# **INDEPENDENT NON-EXECUTIVE DIRECTORS** (continued)

Mr. YIP Kwok Cheung ("Mr. Yip"), aged 59, was appointed as the independent non-executive Director, member of the audit committee and the chairman of the nomination committee of the Company on 19 June 2018. Mr. Yip graduated from The Australian National University in Australia with a bachelor of economics in 1986.

Mr. Yip has over 26 years of management experience. From 1994 to 1997, he served as the managing director in Teschner Pty Limited, a restaurant and catering company, in Canberra, Australia where he was responsible for directing company activities, managing budgets and providing guidance for staff. From November 1996 to June 2007, Mr. Yip served as an executive director in Merdeka Financial Services Group Limited (萬德金融服務集團有限公司\*) and Merdeka Resources Holdings Limited (萬德資源集團有限公司\*), a company listed on GEM of the Stock Exchange (stock code: 8163) where he was responsible for the management of the group and directing overall business and development strategies. From October 2008 to August 2014, Mr. Yip served as the managing director of Hong Kong in Global Market Group (Asia) Limited (環球市場集團 (亞洲) 有限公司) ("Global Market Group") (an investment holding company) where he was mainly responsible for overseeing the operations of the company, handling business development projects. Since his resignation as a managing director, Mr. Yip remained in Global Market Group as a consultant up till September 2018.

#### SENIOR MANAGEMENT

**Mr. YEUNG Shu Hung** ("**Mr. Edmond Yeung**"), aged 60, joined the Group in February 1997. He has been appointed as the Chief Executive Officer since 1 September 2017 and is mainly responsible for overseeing all aspects of the operations and strategic planning, formulation of corporate policies and new business initiatives and has over 35 years experience in the manufacturing industry.

Mr. Edmond Yeung obtained his bachelor's degree in science from The University of Alberta in Canada in July 1986. Mr. Edmond Yeung did not hold any directorship in any listed companies during the last three years. Mr. Edmond Yeung is the brother of Mrs. Yeung, a substantial shareholder of the Company, Mr. Herman Yeung, the Chairman and an executive Director and Mr. Philip Yeung, an executive Director, the brother-in-law of Mr. Yeung, a substantial shareholder of the Company and the uncle of Mr. Tony Yeung, an executive Director, and Mr. Yeung Theodore Tat, the senior management of the Company.

<sup>\*</sup> For identification purpose only

### **SENIOR MANAGEMENT** (continued)

Ms. SHANG KUAN Fei Feng ("Ms. Iris Shang Kuan"), aged 51, joined the Group in December 2018 as a Project Director of a subsidiary of the Company. She has been appointed as the Chief Operating Officer of the Company since 1 January 2020 and is mainly responsible for overseeing all operations and business activities to ensure the desired results and consistent with the overall strategy and mission.

Ms. Iris Shang Kuan graduated from the Tamkang University in Taiwan with the degree of Executive Master of Business Administration in June 2004 and she is a certified University Lecturer in Taiwan. She has been specialized in developing business and organizing strategy for over 20 years. Ms. Iris Shang Kuan did not hold any directorship in any listed companies during the last three years.

Mr. YEUNG Theodore Tat ("Mr. Theodore Yeung"), aged 42, joined the Group as a quality controller in February 2004. He has been the chief operating officer of the Company from 1 September 2017 to 31 December 2019 and redesignated as the Vice President of Operation from 1 January 2020. He is responsible for overseeing the operational activities of the Group.

Mr. Theodore Yeung graduated from the Bentley University (formerly known as Bentley College) in the United States with the degree of bachelor of science in accountancy in May 2003. Mr. Theodore Yeung did not hold any directorship in any listed companies during the last three years. Mr. Theodore Yeung is the son of Mr. Yeung and Mrs. Yeung, both are the substantial shareholders of the Company, the brother of Mr. Tony Yeung, the executive Director, the nephew of Mr. Herman Yeung, the Chairman and an executive Director, Mr. Philip Yeung, the executive Director and Mr. Edmond Yeung, the Chief Executive Officer.

Mr. TANG Wing Yui ("Mr. Tang"), aged 39, is the financial controller of the Company and he joined the Group since April 2017. Mr. Tang holds a bachelor degree of business administration in accountancy from The Chinese University of Hong Kong since December 2007 and he is a certified public accountant of the Hong Kong Institute of Certified Public Accountants since January 2011. He has over 15 years of experience in auditing, accounting and finance. Prior to joining the Group, he worked in a reputable international accounting firm and a Hong Kong listed company. Mr. Tang was the financial controller of a subsidiary of the Company from 10 April 2017 to 31 August 2017 and re-designated to financial controller of the Company from 1 September 2017. Mr. Tang did not hold any directorship in any listed companies during the last three years.

#### GENERAL OVERVIEW AND BUSINESS REVIEW

The Group is a leading manufacturer that designs, develops and manufactures recreational bags and packs, mainly backpacks, it also provides quality supply chain management services for renowned multinational sports and lifestyle brands. The Group has established a multi-regional manufacturing platform which consists three production facilities located in the PRC, Vietnam and Cambodia. The multi-regional manufacturing platform has enabled the Group to navigate through preferential import tariffs and international trading policy benefits, and provide its customers with more comprehensive shipping options.

During the year ended 31 December 2022 (the "Year"), the Group saw a strong rebound in customer orders following the strong recovery in end consumer markets in the United States and Europe. With the operation of the Group's Vietnam production base fully resumed after a short disruption in the third quarter of 2021, the Group was able to cope with the surge of customer orders and also secured orders from several new customers. As a result, the revenue for the year increased significantly as compared to 2021. While the Group's production capacity recorded its highest utilisation rate since the outbreak of COVID-19, the Group continued to reallocate its production capacity from the PRC to Vietnam and Cambodia for catering the customer orders from overseas. For the Year, the Group's Vietnam and Cambodia production bases accounted for almost 90% of the Group's total production capacity.

#### **OUTLOOK AND PROSPECTS**

Looking ahead, the Group remains cautiously optimistic about the global economic recovery in the post-COVID-19 pandemic era. However, rising inflation and interest hikes, along with high inventory levels in our brand customers would hinder the Group's performance in the near future. Since the second half of the Year, customers have turned more conservative in providing their order estimates. The Group will continue to monitor the situation and work closely with its partners and leverage through its multi-regional manufacturing platform to achieve a sustainable business growth.

The Group successfully secured several new customers during the Year, and will continue to attract renowned brand owners to expand its customer base. In order to maintain competitiveness amidst the ever-changing industry, the Group is devoted to making the best use of the existing capacity, streamlining the production process, optimizing the supply chain management with the aim to achieve optimal efficiency, and hence improving the profitability.

### **FINANCIAL REVIEW**

During the Year, the Group's revenue was generated from sales of bags and packs manufactured for brand owner customers. With the strong rebound in customer orders, total revenue for the Year surged to approximately US\$218.2 million, representing an increase of approximately US\$71.5 million or 48.8% from approximately US\$146.7 million for 2021. Total sales quantity increased from approximately 16.9 million pieces for 2021 to approximately 20.8 million pieces for the Year, representing an increase of approximately 3.9 million pieces or 23.1%. For the sales mix of different categories, all our product categories recorded a robust double-digit growth in revenue during the Year, with revenue attributed to fashion and casual category nearly doubled as compared to 2021. Outdoor and sporting category remained as our core category which contributed more than 72.0% of our total revenue. The average selling price per piece also improved from US\$8.7 to US\$10.5, as a result of stronger demand from two of our major customers with higher-value orders. The breakdown of the revenue, sales quantity and average selling price by product category are set out as below:

|                              |          | 202  | 2        |               |          | 2021 |          |               |
|------------------------------|----------|------|----------|---------------|----------|------|----------|---------------|
|                              |          |      | Sales    | Average       |          |      | Sales    | Average       |
|                              | Revenue  |      | quantity | selling price | Revenue  |      | quantity | selling price |
|                              | US\$'000 | %    | Pc'000   | US\$/pc       | US\$'000 | %    | Pc'000   | US\$/pc       |
|                              |          |      |          |               |          |      |          |               |
| Product category or services |          |      |          |               |          |      |          |               |
| Outdoor & sporting           | 157,176  | 72.0 | 14,719   | 10.7          | 115,361  | 78.6 | 12,615   | 9.1           |
| Functional                   | 14,017   | 6.4  | 828      | 16.9          | 8,813    | 6.0  | 557      | 15.8          |
| Fashion & casual             | 41,215   | 18.9 | 4,772    | 8.6           | 21,506   | 14.7 | 3,625    | 5.9           |
| Others                       | 5,780    | 2.7  | 479      | 12.1          | 993      | 0.7  | 101      | 9.8           |
|                              |          |      |          |               |          |      |          | -             |
| Total                        | 218,188  | 100  | 20,798   | 10.5          | 146,673  | 100  | 16,898   | 8.7           |

The Group's cost of sales for the Year amounted to approximately US\$177.6 million, representing an increase of approximately US\$62.2 million or 53.9% from approximately US\$115.4 million for 2021. The increase in cost of sales was primarily due to the increase in sales quantity for the Year. Gross profit for the Year amounted to approximately US\$40.6 million, up to approximately US\$31.3 million for 2021, while the gross profit margin for the Year declined to 18.6% from 21.3% for 2021 mainly because of the change in sales mix and the rising raw materials prices and labour costs which were not fully offset by the increase in our products' selling prices.

The Group's administrative expenses for the Year amounted to approximately US\$16.5 million, decreased by approximately US\$0.6 million or 3.5% from approximately US\$17.1 million for 2021 as a result of the more stringent cost control measures.

Selling and distribution expenses for the Year amounted to approximately US\$12.2 million, increased by approximately US\$1.0 million or 8.8%. This is mainly due to the increase in quantity of shipments during the Year.

Other expenses for the Year increased significantly as compared to 2021, largely due to the decrease in fair value of approximately US\$2.6 millions on certain of the Group's investment in corporate bonds which are carried at fair value through profit and loss.

Profit attributable to shareholders of the Company was increased by approximately US\$6.4 million or 165.1% to approximately US\$10.3 million for the Year comparing with approximately US\$3.9 million for 2021. Earnings per share also increased by 0.57 US cents to 0.92 US cents as compared to 0.35 cents for 2021.

### LIQUIDITY, FINANCIAL RESOURCES AND CAPITAL EXPENDITURE

The Group's financial position remained solid throughout the Year. As at 31 December 2022 the Group had cash and cash equivalents of approximately US\$44.0 million and no external borrowings. As a result, the gearing ratio of the Group was zero (31 December 2021: zero) as at 31 December 2022, calculated as total debt, excluding lease liabilities, divided by total equity. During the year ended 31 December 2022, the Group incurred capital expenditure of US\$2.5 million, mainly attributable to the acquisition of property, plant and equipment.

#### **CONTINGENT LIABILITIES**

As at 31 December 2022, the Group did not have any significant contingent liabilities (31 December 2021: Nil).

# MATERIAL ACQUISITIONS AND DISPOSALS OF SUBSIDIARIES AND AFFILIATED COMPANIES

The Group had no material acquisition or disposals of subsidiaries or associates during the year ended 31 December 2022.

### **EMPLOYEE INFORMATION AND REMUNERATION POLICY**

As at 31 December 2022, the Group had approximately 7,500 employees (2021: approximately 7,300 employees). Salaries and benefits of the Group's employees were kept at a market level and employees were rewarded on a performance-related basis. Remuneration is reviewed annually. Staff benefits include contribution to mandatory contribution fund, discretionary bonus and share options. During the year ended 31 December 2022, no share options were granted to employees of the Group.

### SIGNIFICANT INVESTMENTS HELD

As at 31 December 2022, there were no significant investments held by the Group (31 December 2021: Nil).

# **CHARGE ON THE GROUP'S ASSETS**

As at 31 December 2022, the Group did not have charges on its assets (31 December 2021: Nil).

### FOREIGN CURRENCY EXPOSURE

The Group's purchases and operating costs are mainly denominated in Renminbi, Vietnamese Dong and US\$, while most of the Group's sales proceeds are received in US\$. As such, the Group is exposed to foreign currency risk. Any appreciation of Renminbi or Vietnamese Dong against US\$ may adversely affect the profitability. The Group currently does not have a foreign currency hedging policy. The Group will continue to monitor its foreign currency exposure closely and consider hedging significant foreign currency exposure should the need arises.

The Directors are pleased to present their report (the "Directors' Report") and the audited consolidated financial statements of the Group for the year ended 31 December 2022.

### PRINCIPAL ACTIVITIES

The Company was incorporated in the Cayman Islands as an exempted company with limited liability on 18 February 2004 under the Companies Law of the Cayman Islands. The Company acts as an investment holding company. The activities of its principal subsidiaries are set out in note 1 to financial statements.

#### **RESULTS AND DIVIDENDS**

The Group's results for the year ended 31 December 2022 and the Group's financial position are set out in the financial statements on pages 83 to 162.

The directors have resolved to recommend the payment of a final dividend of HK4.2 cents per share (the "Final Dividend") to the Shareholders whose names appear on the register of members of the Company (the "Register of Members") on Thursday, 29 June 2023.

The proposed Final Dividend is subject to the approval by the Shareholders at the annual general meeting to be held on Monday, 19 June 2023 (the "2023 AGM"). It is expected that the Final Dividend would be paid to the Shareholders on Friday, 21 July 2023.

#### **ANNUAL GENERAL MEETING**

The 2023 AGM is scheduled to be held on Monday, 19 June 2023. A notice convening the 2023 AGM will be issued and sent to the Shareholders in due course.

# **CLOSURE OF REGISTER OF MEMBERS**

To determine the eligibility of the Shareholders to attend the 2023 AGM, the Register of Members will be closed from Wednesday, 14 June 2023 to Monday, 19 June 2023, both days inclusive, during which no transfer of shares will be effected. In order to be entitled to attend and vote at the 2023 AGM, all completed transfer forms accompanied with the relevant share certificates must be lodged with the Company's Hong Kong branch share registrar, Tricor Investor Services Limited at 17/F, Far East Finance Centre, 16 Harcourt Road, Hong Kong, for registration not later than 4:30 p.m. on Tuesday, 13 June 2023.

For the purpose of ascertaining Shareholder's entitlement for the Final Dividend, the Register of Members will be closed from Tuesday, 27 June 2023 to Thursday, 29 June 2023, both days inclusive. To qualify for the Final Dividend, all completed transfer forms accompanied with the relevant share certificates must be lodged with the Company's Hong Kong branch share register, Tricor Investor Services Limited at 17/F, Far East Finance Centre, 16 Harcourt Road, Hong Kong, for registration not later than 4:30 p.m. on Monday, 26 June 2023.

#### **BUSINESS REVIEW**

The business review for the year ended 31 December 2022, a discussion of the principal risks and uncertainties facing the Group, analysis using key financial performance indicators, important events affecting the Company and future development in the Group's business are set out in the section headed "Management Discussion and Analysis" on pages 10 to 13 of this annual report. These discussions form part of this Directors' Report.

#### **ENVIRONMENTAL POLICIES AND PERFORMANCE**

The environmental policies and performance, compliance with relevant laws and regulations that have a significant impact on the Company and relationships with employees, customers and suppliers and others that have a significant impact on the Company, and on which the Company's success depends, are also discussed under section headed "Environmental, Social and Governance Report" on pages 47 to 77.

#### **USE OF PROCEEDS FROM LISTING**

The Company raised approximately HK\$202.2 million from the listing in July 2018. On 20 December 2019, the Directors resolved to change the use and allocation of the net proceeds as disclosed in the section headed "Future Plans and Use of Proceeds" of the prospectus dated 29 June 2018 (the "Prospectus") (the "First Revised Use of Net Proceeds") in order to reallocate the Group's production capacity by scaling down the operation in the PRC production bases and expanding its Vietnam and Cambodia production bases. On 22 May 2020, the Directors further resolved to change the use and allocation of the net proceeds (the "Second Revised Use of Net Proceeds") in order to strengthen its working capital position and liquidity by deferring its further expansion plan in Cambodia and retail business in MAISON PROMAX and instead apply the unutilised amount to general working capital. The Directors considered the aforementioned changes were in the best interest of the Company and the Shareholders as a whole. The changes would allow the Company to deploy its financial resources more effectively. For details, please refer to the announcements of the Company dated 20 December 2019 and 22 May 2020, respectively.

As at 31 December 2022, the amount of the net proceeds was fully utilised in accordance with the intended purpose.

Set out below are details of the use of proceeds up to 31 December 2022:

|  | Original<br>allocation of<br>net proceeds<br>HK\$ million | First<br>Revised<br>Use of<br>Net Proceeds<br>HK\$ million | Second<br>Revised<br>Use of<br>Net Proceeds<br>HK\$ million | Utilised<br>amount up to<br>31 December<br>2022<br>HK\$ million | Unutilised<br>amount up to<br>31 December<br>2022<br>HK\$ million |
|--|---|--|---|---|---|
| Further enhancement of manufacturing capacity and flexibility by expanding manufacturing platforms in Cambodia   | 135.5   | 135.5  | 77.2  | 77.2  | _   |
| Enhancement of production efficiency and capabilities and enhancement of quality control by replacing and upgrading existing production machinery and acquisition of additional machinery, and setting up a research and development centre and additional testing |   |  |   |   |   |
| laboratories Enhancing brand recognition for MAISON PROMAX and   | 30.8  | 14.5   | 14.5  | 14.5  | -   |
| expansion of retail business   | 12.5  | 12.5   | 5.8   | 5.8   | _   |
| Enhancing IT infrastructure  | 23.4  | 8.7  | 8.7   | 8.7   | _   |
| Reallocation of production   |   |  |   |   |   |
| capacity   | _   | 31.0   | 31.0  | 31.0  | _   |
| General working capital  |   |  | 65.0  | 65.0  |   |
| Total  | 202.2   | 202.2  | 202.2   | 202.2   | -   |

### **DONATIONS**

The Group did not make any charitable donations during the Year.

# PROPERTY, PLANT AND EQUIPMENT AND INVESTMENT PROPERTIES

Details of movements in property, plant and equipment and investment properties of the Group are set out in notes 14 and 15 to financial statements, respectively.

### **SHARE CAPITAL**

As of 31 December 2022, the total amount of the issued share capital of the Company was HK\$11,200,000, divided into 1,120,000,000 shares of HK\$0.01 per share. There were no movements in the Company's share capital during the Year.

### **DISTRIBUTABLE RESERVES**

At 31 December 2022, the Company's reserves available for distribution amounted to US\$68.7 million, of which US\$6.1 million has been proposed to be distributed as Final Dividend for the Year.

#### **DIVIDEND POLICY**

The Company has adopted a dividend policy that aims to enhance the Shareholders' value. The following parameters/factors shall be considered by the Board for declaration of dividend:

- Circumstances under which the Shareholders may or may not expect dividend;
- Financial parameters/factors that shall be considered for declaration of dividend;
- Internal and external factors that shall be considered for declaration of dividend;
- Utilisation of retained earnings; and
- Multiple classes of Shares.

The payment of dividend is also subject to any restrictions under the applicable laws, the Company's Memorandum and Articles of Associations.

The policy shall be reviewed periodically and submitted to the Board for approval if amendments are required.

#### MAJOR CUSTOMERS AND SUPPLIERS

The percentage of purchases and sales for the Year attributable to the Group's major suppliers and customers are as follows:

### **Purchases**

- the largest supplier: 6.1%
- five largest suppliers combined: 23.5%

#### Sales

- the largest customer: 35.1%
- five largest customers combined: 83.6%

None of the Directors, their associates or any Shareholders (which to the knowledge of the Directors owns more than 5% of the Company's share capital) had an interest in the major customers and suppliers.

### **DIRECTORS**

During the Year and up to the date of this Directors' Report, the Directors comprised:

#### **Executive Directors**

Mr. Yeung Shu Kin (Chairman)

Mr. Yeung Shu Kai

Mr. Yeung Wang Tony

#### **Non-executive Directors**

Mr. Chau Chi Ming

Mr. Tsai Nai-Yung (retired on 17 June 2022)

Mr. Sun Chien-Teng (appointed on 17 June 2022, and resigned on 29 December 2022)

Mr. Liao Yuang-Whang (appointed on 29 December 2022)

#### **Independent Non-executive Directors**

Mr. Chiu Che Chung Alan

Mr. Ko Siu Tak

Mr. Yip Kwok Cheung

# **DIRECTORS' BIOGRAPHIES**

Biographies of the Directors are set out on pages 5 to 9 of this annual report.

#### CHANGES TO DIRECTORS AND CHIEF EXECUTIVE'S INFORMATION

Save as disclosed in this annual report and below, the Directors confirm that in relation to their profile, no information is required to be disclosed pursuant to Rules 13.51B(1) of the Rules Governing the Listing of Securities on the Stock Exchange (the "Listing Rules"):

- 1. The basic salary of Mr. Yeung Shu Kin, the chairman of the Board and an executive Director, was adjusted to HK\$189,500 per month with effect from 1 January 2023.
- 2. The basic salary of Mr. Yeung Shu Kai, an executive Director, was adjusted to HK\$137,500 per month with effect from 1 January 2023.
- 3. The basic salary of Mr. Yeung Wang Tony, an executive Director, was adjusted to HK\$148,500 per month with effect from 1 January 2023.
- 4. The basic salary of Mr. Yeung Shu Hung, the chief executive officer of the Company, was adjusted to HK\$175,000 per month with effect from 1 January 2023.

#### **DIRECTORS' SERVICE CONTRACTS**

Each of Mr. Yeung Shu Kin and Mr. Yeung Shu Kai, all are executive Directors, entered into a service contract with the Company for a term of three years commencing from 13 July 2018. Mr. Yeung Wang Tony, an executive Director, entered into a service contract with the Company for a term of three years commencing from 31 March 2020. The above service contracts may be terminated by not less than three months' notice in writing served by either party on the other and are renewable for successive terms of three years.

Mr. Chau Chi Ming, a non-executive Director, entered into a letter of appointment with the Company for a term of one year commencing from 31 March 2020. Mr. Liao Yuang-Whang, a non-executive Director, entered into a letter of appointment with the Company for a term of one year commencing from 29 December 2022. The above letters of appointment may be terminated by not less than one months' notice in writing served by either party on the other and are renewable for successive terms of one year.

Each of the independent non-executive Directors entered into a letter of appointment with the Company for a term of one year commencing from 19 June 2018 renewable for successive terms of one year until terminated by not less than one month's notice in writing served by either party on the other.

No Director has service contract with the Company which is not determinable by the Company within one year without payment of compensation other than statutory compensation.

### DIRECTORS' INTERESTS IN TRANSACTIONS, ARRANGEMENTS OR CONTRACTS

Save as disclosed in note 33 to financial statements, no transactions, arrangements and contracts in relation to the Group's business to which the Company or any of its subsidiaries was a party and in which a Director or his connected entity had a material interest, whether directly or indirectly, subsisted at the end of the Year or at any time during the Year. No contracts concerning the management and administration of the whole or any substantial part of the business of the Group were entered into or existed during the Year.

#### MANAGEMENT CONTRACTS

No contract concerning the management and administration of the whole or any substantial part of the Group's business were entered into or existed for the Year.

### **CONTRACTS OF SIGNIFICANCE**

Save as disclosed in this annual report and in the financial statements, no controlling shareholder or any of its subsidiaries has any contracts of significance with the Company or its subsidiaries during the Year.

# DIRECTORS' AND CHIEF EXECUTIVE'S INTERESTS AND SHORT POSITIONS IN SHARES, UNDERLYING SHARES AND DEBENTURES OF THE COMPANY OR ANY ASSOCIATED CORPORATION

As at 31 December 2022, the interests and short positions of the Directors and chief executive of the Company in the shares, underlying shares and debentures of the Company or any associated corporation (within the meaning of Part XV of the Securities and Futures Ordinance, Chapter 571 of the Laws of Hong Kong (the "SFO")) as recorded in the register required to be kept under Section 352 of the SFO or otherwise notified to the Company and the Stock Exchange pursuant to the Model Code for Securities Transactions by Directors of Listed Issuers (the "Model Code") set out in Appendix 10 to the Listing Rules, were as follows:

#### Long positions in the shares and underlying shares of associated corporation of the Company

| Name of Director and<br>Chief Executive | Name of associated corporation of the Company                   | Nature of interest | Number of<br>ordinary<br>shares held | Approximate % of total issued shares <sup>1</sup> |
|---|---|--------------------|--------------------------------------|---|
| Mr. Yeung Shu Kin                       | Prosperous Holdings<br>(Overseas) Limited<br>("Prosperous BVI") | Personal interest  | 12                                   | 12%   |
| Mr. Yeung Shu Kai                       | Prosperous BVI  | Personal interest  | 6                                    | 6%  |
| Mr. Yeung Shu Hung                      | Prosperous BVI  | Personal interest  | 6                                    | 6%  |
|   |   |                    |                                      |   |

Note:

Save as disclosed above, as at 31 December 2022, none of the Directors or chief executives of the Company had or was deemed to have any interests or short positions in the shares, underlying shares or debentures of the Company and its associated corporations (within the meaning of Part XV of the SFO) which were required to be recorded in the registered of interests required to be kept under Section 352 of the SFO or were otherwise notified to the Company and the Stock Exchange pursuant to the Model Code.

<sup>1.</sup> As at 31 December 2022, the total number of issued shares of Prosperous BVI was 100.

# SUBSTANTIAL SHAREHOLDERS' INTERESTS AND SHORT POSITIONS IN SHARES AND UNDERLYING SHARES

So far as known to the Directors or chief executive of the Company, as at 31 December 2022, the following corporates and persons (other than the Directors or chief executive of the Company) had interests or short positions in the shares of the Company and underlying shares of the Company which would fall to be disclosed to the Company under provisions of Divisions 2 and 3 of Part XV of the SFO, or which were recorded in the register required to be kept by the Company under Section 336 of the SFO were as follows:

### Long Positions in Shares

| Name  | Capacity/Nature of interest          | Number of shares | Percentage of<br>shareholding<br>in the<br>Company |
|---|--------------------------------------|------------------|--|
| Prosperous BVI  | Beneficial Owner                     | 588,000,000      | 52.5%  |
| Mr. Yeung Ming Sum Richard ("Mr. Yeung") <sup>(1)</sup>     | Interest in a controlled corporation | 588,000,000      | 52.5%  |
| Mrs. Yeung Wor Foon Stella ("Mrs. Yeung")(1)                | Interest in a controlled corporation | 588,000,000      | 52.5%  |
| Great Pacific Investments Limited ("Great Pacific")(2)      | Beneficial Owner                     | 252,000,000      | 22.5%  |
| Pou Hing Industrial Co. Limited ("Pou Hing") <sup>(2)</sup> | Interest in a controlled corporation | 252,000,000      | 22.5%  |
| Yue Yuen Industrial (Holdings) Limited ("Yue Yuen")(2)      | Interest in a controlled corporation | 252,000,000      | 22.5%  |
| Wealthplus Holdings Limited <sup>(3)</sup>                  | Interest in a controlled corporation | 252,000,000      | 22.5%  |
| Pou Chen Corporation <sup>(3)</sup>                         | Interest in a controlled corporation | 252,000,000      | 22.5%  |

#### Notes:

- (1) Prosperous BVI is owned as to 29% by Mr. Yeung, 29% by Mrs. Yeung, 12% by Mr. Yeung Shu Kin, 12% by Mr. Yeung Theodore Tat, 6% by Mr. Yeung Shu Hung, 6% by Mr. Yeung Shu Kai and 6% by Mr. Yeung Chak Fung. Prosperous BVI is the beneficial owner of 588,000,000 shares of the Company and Mr. Yeung is the spouse of Mrs. Yeung. By virtue of the SFO, Mr. Yeung and Mrs. Yeung together are deemed to be interested in all of the shares of the Company held by Prosperous BVI.
- (2) Great Pacific is a wholly-owned subsidiary of Yue Yuen and the beneficial owner of 252,000,000 shares of the Company. By virtue of the SFO, Yue Yuen is deemed to be interested in all of the shares of the Company held by Great Pacific as Great Pacific is a wholly-owned subsidiary of Pou Hing and Pou Hing is a wholly-owned subsidiary of Yue Yuen. Yue Yuen is a company incorporated in Bermuda with limited liability and whose shares are listed on the Stock Exchange.
- (3) Pou Chen Corporation is a shareholder of Yue Yuen and, is interested as to 51.11% of Yue Yuen through its two wholly-owned subsidiaries, Wealthplus Holdings Limited (interested as to 47.95% of Yue Yuen) and Win Fortune Investments Limited (interested as to 3.16% of Yue Yuen). By virtue of the SFO and with reference to note (2), Pou Chen Corporation is deemed to be interested in the shares of the Company held by Great Pacific. Pou Chen Corporation is incorporated in Taiwan and is listed on the Taiwan Stock Exchange of the Taiwan Stock Exchange Corporation (stock code: 9904 TSE).

Save as disclosed above, as at 31 December 2022, the Directors were not aware of any persons (other than the Directors and chief executive of the Company) who had any interests or short positions in the shares of the Company or underlying shares of the Company which would fall to be disclosed under Divisions 2 and 3 of Part XV of the SFO, or which were recorded in the register required to be kept by the Company under Section 336 of the SFO.

#### **DIRECTORS' INTERESTS IN COMPETING BUSINESS**

During the year ended 31 December 2022, none of the Directors was considered to have interests in any business apart from the Group's business, which competes or is likely to compete, either directly or indirectly, with the business of the Group pursuant to the Listing Rules.

#### SHARE OPTION SCHEME

The Company has conditionally adopted the share option scheme (the "Scheme") on 19 June 2018 which is valid and effective for a period of 10 years from 13 July 2018. Accordingly, the Scheme will expire on 12 July 2028 and the remaining life of the scheme is approximately 5.3 years.

The purpose of the Scheme is to give the eligible persons an opportunity to have a personal stake in the Company and help motivate eligible persons to optimise their future contributions to the Group and/or to reward them for their past contributions, to attract and retain or otherwise maintain on-going relationships with such eligible persons who are significant to and/or whose contributions are or will be beneficial to the performance, growth or success of the Group, and additionally in the case of executive, to enable the Group to attract and retain individuals with experience and ability and/or to reward them for their past contributions.

Eligible persons include (a) an executive or an employee; (b) a director or proposed director (including an independent non-executive director) of any member of the Group; (c) a direct or indirect shareholder of any member of the Group; (d) a supplier of goods or services to any member of the Group; (e) a customer, consultant, business or joint venture partner, franchisee, contractor, agent or representative of any member of the Group; (f) a person or entity that provides design, research, development or other support or any advisory, consultancy, professional or other services to any member of the Group; (g) an associate of any of the foregoing persons; and (h) any person involved in the business affairs of the Company whom the Board determines to be appropriate to participate in the Scheme.

The maximum number of Shares which may be issued upon exercise of all share options to be granted under the Scheme and any other schemes of the Group shall not in aggregate exceed 10 per cent. of the Shares in issue as at the date of listing of the Shares on the Main Board of the Stock Exchange (the "Scheme Mandate Limit") provided that the Company may at any time as the Board may think fit seek approval from its shareholders to refresh the Scheme Mandate Limit, save that the maximum number of Shares which may be issued upon exercise of all share options to be granted under the Scheme and any other schemes of the Company shall not exceed 10 per cent. of the Shares in issue as at the date of approval by the shareholders of the Company in general meeting where the Scheme Mandate Limit is refreshed. Share options previously granted under the Scheme and any other schemes of the Company (including those outstanding, cancelled, lapsed or exercised in accordance with the terms of the Scheme or any other schemes of the Company) shall not be counted for the purpose of calculating the Scheme Mandate Limit as refreshed.

Notwithstanding the foregoing, the maximum number of shares which may be issued upon the exercise of all outstanding options granted and yet to be exercised under the Scheme and any other share option scheme of the Group must not in aggregate exceed 30% of the shares in issue of the Company from time to time.

The maximum number of Shares issued and to be issued upon exercise of the share options granted to any one eligible person (including exercised and outstanding share options) in any 12-month period shall not exceed 1 per cent. of the Shares in issue from time to time. Where any further grant of share options to such an eligible person would result in the Shares issued and to be issued upon exercise of all share options granted and to be granted to such eligible person (including exercised, cancelled and outstanding share options) in the 12-month period up to and including the date of such further grant representing in aggregate over 1 per cent. of the Shares in issue, such further grant shall be separately approved by the shareholders of the Company in general meeting with such eligible person and his close associates (or his associates if such eligible person is a connected person) abstaining from voting.

An option may be exercised in accordance with the terms of the Scheme at any time during a period to be determined and notified by the Directors to each grantee, which period may commence on the date upon which the offer for the grant of options is made but shall end in any event not later than ten years from the date of grant of the option subject to the provisions for early termination thereof. Unless otherwise determined by the Directors and stated in the offer of the grant of options to a grantee, there is no minimum period required under the Scheme for the holding of an option before it can be exercised.

There is no minimum period for which a share option must be held before it can be exercised and there is no performance target which need to be achieved by the grantee before the share option can be exercised.

A consideration of HK\$1 is payable on acceptance of the grant of an option. An option may be exercised in whole or in part by the grantee within the option period as determined and notified by the Board to the grantee.

The subscription price in respect of any particular share option shall be such price as the Board may in its absolute discretion determine at the time of grant of the relevant share option but the subscription price shall not be less than whichever is the highest of (a) the nominal value of a Share; (b) the closing price of a Share as stated in the Stock Exchange's daily quotations sheet on the offer date; and (c) the average closing price of a Share as stated in the Stock Exchange's daily quotation sheets for the five Business Days immediately preceding the offer date.

Since the date of adoption of the Scheme, no Share Option was granted.

Accordingly, the total number of Shares available under the Scheme is 112,000,000 Shares, representing 10% of the Company's issued share and as at the date of this Directors' report.

#### ARRANGEMENTS TO PURCHASE SHARES OR DEBENTURES

Save as disclosed under the paragraphs headed "Share Option Scheme" and "Directors' and Chief Executives' Interests and Short Positions in Shares, Underlying Shares and Debentures of the Company or Associated Corporation" above, at no time during the Year did there subsist any arrangements to which the Company or the Company's subsidiary or holding company or a subsidiary of the Company's holding company is a party, being arrangements whose objects are, or one of whose objects is, to enable Directors to acquire benefits by means of acquisition of shares in, or debentures of, the Company or any other body corporate.

### PERMITTED INDEMNITY PROVISION

The Company has arranged for appropriate insurance cover for Directors' and officers' liabilities in respect of legal actions against its Directors and senior management arising out of corporate activities. The permitted indemnity provision is in force for the benefit of the Directors as required by section 470 of the Hong Kong Companies Ordinance (Chapter 622, Laws of Hong Kong) (the "Companies Ordinance") when the Report of the Board of the Directors prepared by the Directors is approved in accordance with section 391(1)(a) of the Companies Ordinance.

The Company has taken out and maintained Directors' and officers' liability insurance, which provides appropriate cover for certain legal actions brought against its Directors and officers.

### **EQUITY-LINKED AGREEMENT**

During the Year, other than the Share Option Scheme as set out in the paragraph headed "Share Option Scheme" of this Directors' Report, the Company did not enter into any other equity-linked agreement, nor did any other equity-linked agreement exist during the Year.

### PURCHASE, REDEMPTION OR SALE OF THE LISTED SECURITIES OF THE COMPANY

During the Year, neither the Company nor any of its subsidiaries had purchased, sold or redeemed any of the Company's listed securities.

#### CONNECTED TRANSACTIONS AND RELATED PARTY TRANSACTIONS

Related party transactions entered into by the Group during the Year, are disclosed in note 33 to financial statements. Certain related party transactions set out in note 33 to financial statements constitute de minimis continuing connected transactions and are fully exempt from the connected transaction requirements of Chapter 14A of the Listing Rules.

During the Year, the Group had the following non-exempt continuing connected transactions, certain details of which are disclosed in compliance with the requirements of Chapter 14A of the Listing Rules.

### Lease of factory premises from Pou Sung Vietnam Co., Ltd ("Pou Sung Vietnam")

Pou Sung Vietnam is a wholly-owned subsidiary of Yue Yuen, a substantial shareholder of the Company. Pou Sung Vietnam is therefore an associate of Yue Yuen and accordingly, a connected person of the Company.

Starite International Vietnam Limited ("Starite Vietnam"), a wholly-owned subsidiary of the Company, as lessee, leased certain buildings which are primarily used as factories, office premises and warehouse for the Vietnam Production Base from Pou Sung Vietnam. The terms of the lease agreements ("Vietnam Lease Agreements") are summarised in the table below:

| D. I.   | Duration of the                           | Description of the property leased (the "Vietnam  | Annual annual a   |                    |
|---|---|---|---|--------------------|
| Date  | lease                                     | Leased Premises")   | Amounts payable   |                    |
| 1 May 2011 (as amended by the supplemental agreement dated 15 January 2018)     | From 1 May 2011<br>to 11 January 2055     | Factory in Section C of Bau Xeo<br>Industrial Zone, Trang Bom<br>District, Dong Nai Province,<br>Vietnam with a total area of<br>35,852 square metres | (i) Rental: Total rent of VDN66,759,151 (equivalent to US\$3,188,040) for the confidence of the lease paid in two tranches before June 2012, which has been fully paid. | duration<br>ore 30 |
|   |   |   | (ii) <b>Maintenance</b> : maintenance fees for p facilities of up to VND93,690,000 (equ to US\$3,747.60) per month.   |                    |
|   |   |   | (iii) Utilities and other charges: Utilities other ancillary charges will be charged on actual consumption.   |                    |
| 1 October 2012 (as amended by the supplemental agreement dated 15 January 2018) | From 1 October 2012<br>to 11 January 2055 | Factory in Section C of Bau Xeo<br>Industrial Zone, Trang Bom<br>District, Dong Nai Province,<br>Vietnam with a total area of<br>10,628 square metres | (i) Rental: Total rent of VDN33,057,193, (equivalent to US\$1,581,720) for the confidence of the lease paid in two tranches before December 2012, which has been fully  | duration<br>ore 31 |
|   |   |   | (ii) <b>Maintenance</b> : maintenance fees for p facilities of up to VND72,000,000 (equ to US\$2,880) per month.  |                    |
|   |   |   | (iii) Utilities and other charges: Utilities of other ancillary charges will be charged on actual consumption.  |                    |
| 1 May 2014 (as amended by the supplemental agreement dated 15 January 2018)     | From 1 May 2014<br>to 11 January 2055     | Factory in Section C of Bau Xeo<br>Industrial Zone, Trang Bom<br>District, Dong Nai Province,<br>Vietnam with a total area of<br>21,170 square metres | (i) <b>Rental</b> : Total rent of VDN55,648,380 (equivalent to US\$2,637,639) for the confidence of the lease which has been fully paid the date of the agreement.      | duration           |
|   |   |   | (ii) <b>Maintenance</b> : maintenance fees for public facilities of up to VND112,950, (equivalent to US\$4,518) per month.  | 000                |
|   |   |   |   |                    |

(iii) **Utilities and other charges**: Utilities and other ancillary charges will be charged based

on actual consumption.

| Date   | Duration of the lease                  | Description of the property<br>leased (the "Vietnam<br>Leased Premises")   | Am    | nounts payable  |
|--|--|--|-------|---|
| 1 July 2015 (as amended by the supplemental agreement dated 15 January 2018) | From 1 July 2015 to<br>11 January 2055 | Factory in Section E of Bau Xeo<br>Industrial Zone, Trang Bom<br>District, Dong Nai Province,<br>Vietnam with a total area of<br>3,600 square metres | (i)   | Rental: Total rent of VDN6,727,698,864 (equivalent to US\$319,150.95) for the duration of the lease which has been fully paid as of the date of the agreement.            |
|  |  | o,ooo oquaa moa oo   | (ii)  | <b>Maintenance</b> : maintenance fees for public facilities of up to VND30,000,000 (equivalent to US\$1,200) per month.   |
|  |  |  | (iii) | <b>Utilities and other charges</b> : Utilities and other ancillary charges will be charged based on actual consumption.   |
| 1 July 2016  | From 1 July 2016 to<br>11 January 2055 | Factory in Section C of Bau Xeo<br>Industrial Zone, Trang Bom<br>District, Dong Nai Province,<br>Vietnam with a total area of<br>9,216 square metres | (i)   | <b>Rental</b> : Total rent of VDN82,702,821,817 (equivalent to US\$3,723,132.39) for the duration of the lease which has been fully paid as of the date of the agreement. |
|  |  |  | (ii)  | <b>Maintenance</b> : maintenance fees for public facilities of US\$768 per month.   |
|  |  |  | (iii) | <b>Utilities and other charges</b> : Utilities and other ancillary charges will be charged based on actual consumption.   |

Each of the Vietnam Lease Agreements has a term commencing from the date of signing to 11 January 2055 with rental to be paid at the beginning of the respective agreement for the entire term. Starite Vietnam would also pay maintenance fees for public facilities, utilities and other ancillary charges to Pou Sung Vietnam on a monthly basis under the Vietnam Lease Agreements. The rental payable and maintenance fees for public facilities under each of the Vietnam Lease Agreements was decided by reference to the market rate at the prevailing time. Utilities and other ancillary charges will be charged based on actual consumption. Starite Vietnam may terminate the Vietnam Lease Agreements by providing Pou Sung Vietnam nine months' prior written notice. However, Pou Sung Vietnam will not return any lease payment to Starite Vietnam if Starite Vietnam will terminate any of the Vietnam Lease Agreements before the end of the term but Starite Vietnam will not be liable to pay any of the maintenance, and utilities and other charges.

During the year ended 31 December 2022, the maintenance fee and utilities and other ancillary charges paid to Pou Sung Vietnam amounted to US\$156,000 and US\$530,000, respectively which did not exceed the annual cap of US\$160,000 and US\$550,000, respectively, as set out in the Company's announcement dated 17 May 2021.

#### **Property Management Agreement**

On 17 May 2021, Starite Vietnam and Pou Sung Vietnam entered into a master property management agreement for a term from 1 January 2021 to 31 December 2022 (the "2021 Property Management Agreement"), pursuant to which, Pou Sung Vietnam as the service provided property management services to Starite Vietnam as the customer for the Vietnam Leased Properties at a fixed rate per worker at the Vietnam Leased Premises per month.

During the year ended 31 December 2022, property management fees paid to Pou Sung Vietnam amounted to US\$233,000, which did not exceed the annual cap of US\$310,000 as set out in the Company's announcement dated 17 May 2021.

#### Annual review by the independent non-executive Directors and auditor on the continuing connected transaction

Pursuant to Rule 14A.55 of the Listing Rules, the independent non-executive Directors of the Company have reviewed the continuing connected transactions set out above and have confirmed that these continuing connected transactions were entered into (i) in the ordinary and usual course of business of the Group; (ii) on normal commercial terms or better; and (iii) according to the agreements governing them on terms that are fair and reasonable and in the interests of the shareholders of the Company as a whole.

Ernst & Young, being the Company's independent auditor, were engaged to report on the Group's continuing connected transactions in accordance with Hong Kong Standard on Assurance Engagements 3000 (Revised) "Assurance Engagements Other Than Audits or Reviews of Historical Financial Information" and with reference to Practice Note 740 (Revised) "Auditor's Letter on Continuing Connected Transactions under the Hone Kong Listing Rules" issued by the Hong Kong Institute of Certified Public Accountants. Ernst & Young have issued their unqualified letter containing their findings and conclusions in respect of the continuing connected transactions related to maintenance fee, utilities and other ancillary charges, and property management fees to Pou Sung Vietnam disclosed above to the Board in accordance with Rule 14A.56 of the Listing Rules.

The Company confirms that it has complied with the disclosure requirements in accordance with chapter 14A of the Listing Rules.

### PERFORMANCE ON THE NON-COMPETITION UNDERTAKING

Each of Prosperous BVI, Mr. Yeung, Mrs. Yeung, Mr. Herman Yeung, Mr. Yeung Chak Fung, Mr. Philip Yeung, Mr. Edmond Yeung, Mr. Tony Yeung and Mr. Theodore Yeung (together, the "Controlling Shareholders") has entered into a deed of non-competition ("Deed of Non-competition") dated 26 June 2018 with the Company to the effect that each of them will not directly or indirectly participate in, or hold any right or interest, or otherwise be involved in any business which may be in competition with the business of the Group from time to time.

Each of the Controlling Shareholders has provided a written confirmation (the "Confirmation") to the Company confirming that he/she/it has fully complied with the Deed of Non-competition for the Year. Based on the Confirmation, the independent non-executive Directors have reviewed on behalf of the Company the compliance with the Deed of Non-competition and are satisfied that the Controlling Shareholders have fully complied with the terms for the year ended 31 December 2022 and no new competing business was reported by the Controlling Shareholders throughout the Year.

The Company is not aware of any other matters regarding the compliance of the undertakings in the Deed of Non-competition and there has not been any change in the terms of the Deed of Non-Competition during the Year.

#### SUFFICIENCY OF PUBLIC FLOAT

Based on the information that is publicly available to the Company and within knowledge of the Directors, the Company has maintained a sufficient public float throughout the Year and as at the date of this Directors' report.

### FINANCIAL SUMMARY

A summary of the results and of the assets and liabilities of the Group for the last five financial years is set out on page 164. This summary does not form part of the financial statements.

#### **PRE-EMPTIVE RIGHTS**

There is no provision for pre-emptive rights under the Company's Memorandum and Articles of Association and there is no restriction against such rights under the laws of the Cayman Islands.

### TAX RELIEF AND EXEMPTION

The Directors are not aware of any tax relief and exemption available to the Shareholders by reason of their holding of the Company's securities.

# **AUDIT COMMITTEE**

The Audit Committee has discussed with the management and the external auditor of the Group and reviewed the annual results of the Group for the Year, including the accounting principles and practices adopted by the Group, and financial related matters.

#### **AUDITOR**

Ernst & Young will retire at the conclusion of the 2023 AGM and, being eligible, will offer themselves for re-appointment. A resolution for their re-appointment as auditor of the Company will be proposed at the 2023 AGM.

On behalf of the Board

### Yeung Shu Kin

Chairman

Hong Kong 29 March 2023

#### COMPLIANCE WITH CODE ON CORPORATE GOVERNANCE PRACTICES

The Company has complied with the code provisions set out in the Corporate Governance Code as stated in Appendix 14 to the Listing Rules for the year ended 31 December 2022. The Board and the management of the Group consider that maintaining a well-established corporate governance practices and procedures is the key to success, and firmly believe that the principles of transparency, accountability and independence are essential for upholding the interests of the stakeholders and maximizing Shareholders' value.

The Board is committed to excellence in corporate governance. It is responsible for developing and reviewing the Company's policies and practices on corporate governance as well as compliance with legal and regulatory requirements.

#### **CORPORATE CULTURE**

As a leading manufacturer with multinational production facilities, the Group strictly adheres to its codes of conduct to ensure its workplaces are environmentally friendly and safe.

The Group conducts business with honesty and integrity; strives to build long-term relationships with its customers through mutual growth; and believes that continued devotion of the people is the key to the success of anything. In high spirits, the Group is gearing up for the next phase of growth and make its vision of becoming the leading player in fulfilling people's bag-carrying needs come true.

### **BOARD OF DIRECTORS**

#### **Board Composition**

The composition of the Board reflects the necessary balance of skills and experience desirable for effective leadership of the Company and independence in decision making, which assumes the responsibility for leadership and control of the Company and oversees the Group's businesses, strategic decisions and performances. The Board currently comprises the following Directors:

#### **Executive Directors**

Mr. Yeung Shu Kin (Chairman)(1)

Mr. Yeung Shu Kai<sup>(1)</sup>

Mr. Yeung Wang Tony(1)

### **Non-executive Directors**

Mr. Chau Chi Ming Mr. Liao Yuang-Whang

### **Independent Non-executive Directors**

Mr. Chiu Che Chung Alan

Mr. Ko Siu Tak

Mr. Yip Kwok Cheung

#### Note:

(1) Mr. Yeung Shu Kin, Mr. Yeung Shu Kai and Mr. Yeung Shu Hung, the chief executive officer of the Company, are brothers. They are also the uncle of Mr. Yeung Wang Tony.

The biographical details of all Directors are set out on pages 5 to 9 of this annual report. To the best knowledge of the Company, save as disclosed under the section headed "Biographies of Directors and Senior Management", there is no financial, business, family or other material or relevant relationships among members of the Board.

As at the date of this report, the Chairman is Mr. Yeung Shu Kin, whilst the chief executive officer of the Company (the "Chief Executive Officer") is Mr. Yeung Shu Hung. The Company has complied with code provision C.2.1 of the Corporate Governance Code (the "CG Code") as set out in Appendix 14 to the Listing Rules, which stipulates that the chairman and chief executive should be separate and should not be performed by the same individual. The Chairman is responsible for providing overall management and strategic development of the Group. The Chief Executive Officer is responsible for overseeing all aspects of the operations and strategic planning, formulation of corporate policies and new business initiatives.

#### **Independent Non-executive Directors**

During the year ended 31 December 2022, the Board at all times met the requirements of the Listing Rules relating to the appointment of at least three independent non-executive Directors representing one-third of the Board with Mr. Ko Siu Tak, one of whom possessing appropriate professional qualifications or accounting or related financial management expertise.

The role of independent non-executive Directors is to provide independent and unbiased opinions to the Board, giving adequate control and balances for the Group to protect the overall interests of the shareholders and the Group. Independent non-executive Directors serve actively on the Board and the Committees of the Board to provide their independent, constructive and informed comments.

The Company has received written annual confirmation from each of the independent non-executive Directors in respect of his independence in accordance with the independence guidelines set out in Rule 3.13 of the Listing Rules. The Company is of the view that all independent non-executive Directors are independent.

#### **Board Independence Mechanism**

The Company recognises that Board independence is pivotal in good corporate governance and Board effectiveness.

The Board has established mechanisms to ensure independent views and input from any Director of the Company are conveyed to the Board for enhancing an objective and effective decision making.

The governance framework and the following mechanisms are reviewed annually by the Board, to ensure their effectiveness:

- 1. Three out of eight Directors are independent non-executive Directors, which meets the requirements of the Listing Rules that the Board must have at least three independent non-executive Directors and must appoint independent non-executive Directors representing at least one-third of the Board.
- 2. The Nomination Committee will assess the independence of a candidate who is nominated to be a new independent non-executive Director and the contribution to the diversity of the Board according to the board diversity policy adopted by the Company from time to time before appointment and also the continued independence of existing independent non-executive Directors and their time commitments annually. On an annual basis, all independent non-executive Directors are required to confirm in writing their compliance of independence requirements pursuant to Rule 3.13 of the Listing Rules, and to disclose the number and nature of offices held by them in public companies or organisations and other significant commitments.
- 3. External independent professional advice is available as and when required by individual Directors.
- 4. All Directors are encouraged to express freely their independent views and constructive challenges during the Board/Board Committee meetings.
- No equity-based remuneration with performance-related elements will be granted to independent non-executive Directors.
- 6. A Director (including independent non-executive Director) who has a material interest in a contract, arrangement or other proposal shall not vote or be counted in the quorum on any Board resolution approving the same.
- 7. The chairperson of the Board meets with independent non-executive Directors annually without the presence of the executive Director and non-executive Directors.

#### **Board Diversity Policy**

The Board has adopted a board diversity policy which sets out the approach to achieve diversity on the Board. Accordingly, selection of candidates to the Board is based on a range of diversity perspectives, including but not limited to gender, age, length of services, cultural and educational background, or professional experience, having due regard to the Company's own business model and specific needs from time to time.

The Company considers that the Board possesses a balance of skills and experience which are appropriate for the requirements of the business of the Group. A balanced composition of executive, non-executive and independent non-executive Directors also generates a strong independent element on the Board, which allows independent and objective decision making process for the best interest of the Group. The composition of the Board is reviewed by the Company from time to time to ensure the Board has a balance of skills and experience appropriate for the requirements of the business of the Company.

The Board comprises eight members, including three executive Directors, two non-executive Directors and three independent non-executive Directors. The Directors have a balanced mix of experiences, including overall management and strategic development, quality assurance and control, business and risk management, and finance and accounting experiences in addition to manufacturing experiences. Furthermore, the Board has a wide range of age, ranging from 42 years old to 74 years old. However, the Board currently has no female representation on the Board. The Company shall use its best endeavours to appoint at least a female director no later than 31 December 2024 and to achieve gender diversity. Except for gender diversity, the Nomination Committee considers that the Board satisfies the board diversity policy.

The Group's gender diversity is also reflected in the workforce throughout the Group for the year ended 31 December 2022. As of the date of this annual report, 72% of the Group's total workforce (including senior management) are female. The Company targets to maintain a high level of female representation in the Group's workforce.

#### Appointment and Re-election of Directors

All the non-executive/independent non-executive Directors are appointed for a specific term of one year, subject to renewal after the expiry of the then current term.

The Company's Articles of Association provides that all Directors appointed to fill a casual vacancy shall be subject to election by Shareholders at the first general meeting after appointment.

Under the Articles of Association of the Company, at each annual general meeting, one-third of the Directors for the time being (or, if their number is not a multiple of three, the number nearest to but not less than one-third) shall retire from office by rotation provided that every Director shall be subject to retirement by rotation at least once every three years. The retiring Directors shall be eligible for re-election.

#### Responsibilities of the Directors

The Board is primarily responsible for overseeing and managing the Company's affairs, including the responsibilities for the adoption of long-term strategies and appointing and supervising senior management to ensure that the operation of the Group is conducted in accordance with the objective of the Group.

The Board is also responsible for determining the Company's corporate governance policies which include:

- (a) To develop and review the Company's policies and practices on corporate governance;
- (b) To review and monitor the training and continuous professional development of Directors and senior management;
- (c) To review and monitor the Company's policies and practices to ensure compliance with legal and regulatory requirements;
- (d) To develop, review and monitor the code of conduct and compliance manual (if any) applicable to employees and Directors; and
- (e) To review the Company's compliance with the code provisions set out in the Corporate Governance Code contained in Appendix 14 of the Listing Rules and its disclosure requirements in the Corporate Governance Report.

During the year ended 31 December 2022, the Board had performed the above-mentioned corporate governance functions by reviewing the Company's policies and practices on corporate governance and compliance with legal and regulatory requirements.

The day-to-day management, administration and operation of the Company are delegated to the executive Directors and the senior management, who fulfill their duties within their scope of authority and responsibility. Divisional heads are responsible for different aspects of the businesses. Major functions delegated to management include preparation of annual and interim results; execution of business strategies and initiatives adopted by the Board; implementation of adequate risk management and internal control systems; and compliance with the relevant statutory requirements. The functions and power that are so delegated are reviewed periodically by the Company to ensure that they remain appropriate.

#### **Financial Reporting**

The Directors acknowledge their responsibility for preparing, with support from the accounting department, the consolidated financial statements of the Group. In preparing the consolidated financial statements for the Year, the accounting principles generally accepted in Hong Kong have been adopted and the requirements of the Hong Kong Financial Reporting Standards (which also include Hong Kong Accounting Standards and Interpretations) issued by the Hong Kong Institute of Certified Public Accountants and the applicable disclosure requirements of the Listing Rules and the Hong Kong Companies Ordinance were complied with. The financial statements were prepared on a going concern basis. The reporting responsibilities of the Company's external auditor, Ernst & Young, are set out in the Independent Auditor's Report on pages 78 to 82.

#### **Continuous Professional Development of Directors**

Every newly appointed Director will receive an information package from the Company Secretary on the first occasion of his appointment. This information package is a comprehensive, formal and tailored induction on the responsibilities and on-going obligations to be observed by a Director pursuant to the Companies Ordinance, the Listing Rules and the SFO. In addition, this information package includes material which briefly describes the operations and business of the Company. Directors will be continuously updated on major development of the Listing Rules and other applicable regulatory requirements to ensure compliance and upkeep of good corporate governance practices.

The Company provides regular updates and presentations on changes and developments relating to the Group's business and the legislative and regulatory environments to the Directors at regular Board meetings.

The Directors are committed to complying with code provision A.6.5 of the CG Code and all Directors have participated in continuous professional development to develop and refresh their knowledge and skills and provided a record of training they received for the year ended 31 December 2022 to the Company.

Type of

The individual training record of each Director received for the Year is summarised as follows:

continuous professional development **Directors** programmes Mr. Yeung Shu Kin В В Mr. Yeung Shu Kai Mr. Yeung Wang Tony В Mr. Chau Chi Ming Α Mr. Liao Yuang-Whang Α A/B Mr. Chiu Che Chung Alan Mr. Ko Siu Tak В Mr. Yip Kwok Cheung В

### Notes:

A: attending seminars/forums/workshops/conferences/training course relevant to the business or directors' duties.

B: reading regulatory updates.

#### **Board Meetings**

Pursuant to code provisions of the CG Code, meetings of the Board should be held at least four times a year at approximately quarterly intervals and notice of at least 14 days should be given of a regular board meeting. Agendas and accompanying papers shall be sent not less than 3 days before the date of Board meeting to ensure that the Directors are given sufficient time to review the documents.

The Board is responsible for the approval and monitoring of the Company's overall strategies and policies, approval of business plans, evaluating the performance of the Group and oversight of management. It is also responsible for promoting the success of the Company and its businesses by directing and supervising the Company's affairs.

Notice of the Board meeting, agenda and Board papers were sent to the Directors in a timely manner before the meeting.

Appropriate insurance cover has been arranged by the Company in respect of relevant actions against its Directors.

#### **BOARD COMMITTEES**

The Board has established three committees, namely, the Audit Committee, Remuneration Committee and Nomination Committee, for overseeing particular aspects of the Company's affairs. All Board committees of the Company are established with specific written terms of reference which deal clearly with their authority and duties. The terms of reference of the Audit Committee, Remuneration Committee and Nomination Committee are posted on the Company's website and the Stock Exchange's website and are available to Shareholders upon request.

### **Audit Committee**

The Audit Committee consists of three independent non-executive Directors namely Mr. Ko Siu Tak, Mr. Chiu Che Chung Alan and Mr. Yip Kwok Cheung. The chairman of the Audit Committee, Mr. Ko Siu Tak, possesses appropriate professional qualifications in finance and accounting and meets the requirements of Rule 3.21 of the Listing Rules.

The duties of the Audit Committee are:

- (a) to be primarily responsible for making recommendation to the Board on the appointment, re-appointment and removal of the external auditor, and to approve the remuneration and terms of engagement of the external auditor, and any questions of resignation or dismissal of that auditor;
- (b) to monitor integrity of financial statements of the Company and the Company's annual report and accounts, halfyear report and quarterly reports, and to review significant financial reporting judgments contained in them;
- (c) to review the Company's financial controls, risk management and internal control systems; and
- (d) to discuss the risk management and internal control system with management to ensure that management has performed its duty to have effective systems.

During the year ended 31 December 2022, the Audit Committee passed several written resolutions and held 3 meetings with the external auditor and without the presence of the executive Directors. There is no disagreement between the Board and the Audit Committee regarding the re-appointment of external auditor.

The major works performed during the Year are as follows:

- reviewing and recommending for the Board's approval the financial results and reports for the year ended 31 December 2021;
- reviewing and recommending for the Board's approval the interim report for the six months ended 30 June 2022;
- recommending to the Board of the re-appointment of external auditor for the year ended 31 December 2022;
- reviewing the Company's performance in achieving agreed corporate goals and objectives;
- reviewing certain aspects of the internal control systems and recommending for the Board's approval of the Group; and
- assisting the Board in meeting its responsibilities for evaluating, establishing and maintaining effective risk management and internal control systems of the Group.

The Group's annual results for the year ended 31 December 2022 have been reviewed by the Audit Committee.

### **Remuneration Committee**

The Remuneration Committee consists of one executive Director, being Mr. Yeung Shu Kin, and two independent non-executive Directors, being Mr. Chiu Che Chung Alan (Committee Chairman) and Mr. Ko Siu Tak.

The duties of the Remuneration Committee are:

- (a) to make recommendations to the Board on the Company's policy and structure for all remuneration of Directors and senior management and on the establishment of a formal and transparent procedure for development of such policy;
- (b) to review and approve performance-based remuneration by reference to corporate goals and objectives resolved by the Board from time to time;
- (c) to determine the remuneration packages of individual executive Directors and senior management, which should include benefits in kind, pension rights and compensation payments, including any compensation payable for loss or termination of their office or appointment;
- (d) to determine the remuneration of non-executive Directors; and
- (e) the remuneration packages are determined with reference to the time commitment and responsibilities of each individual, the Company's performance and the prevailing market conditions.

Regular reviews are conducted on Directors' remuneration package with reference to companies with comparable business or scale and appropriate adjustments are proposed.

During the year ended 31 December 2022, the Remuneration Committee passed two written resolutions and held one meeting to consider and approving the following:

- reviewing and determining the 2021 performance/discretionary bonus to the senior management; and
- reviewing and determining the increment of remuneration packages for the executive Directors, senior
  management and other employees of the Group for the year commencing from 1 January 2022 with reference to
  the time and efforts involved in discharging their duties and the prevailing market conditions.

The remuneration of the Directors and the members of senior management for the Year by band is set out below:

Number of Individuals

7

5

Nil – HK\$2,000,000 HK\$2,000,001 – HK\$4,000,000

Further particulars in relation to Directors' remuneration and the five highest paid employees as required to be disclosed pursuant to Appendix 16 to the Listing Rules are set out in notes 9 and 10 respectively to the financial statements.

#### **Nomination Committee**

The Nomination Committee consists of one executive Director, being Mr. Yeung Shu Kin, and two independent non-executive Directors, being Mr. Yip Kwok Cheung (Committee Chairman) and Mr. Chiu Che Chung Alan.

The duties of the Nomination Committee are:

- (a) to review the structure, size and composition (including the skills, knowledge and experience) of the Board on a regular basis (at least annually) and make recommendations on any proposed changes to the Board to complement the Company's corporate strategy;
- (b) to identify individuals suitably qualified to become Board members and select or make recommendations to the Board on the selection of individuals nominated for directorships;
- (c) to assess the independence of independent non-executive Directors; and
- (d) to make recommendations to the Board on relevant matters relating to the appointment or re-appointment of Directors and succession planning for Directors in particular the Chairman and the Chief Executive Officer.

The Company seeks to achieve Board diversity through the consideration of a number of factors, including but not limited to gender, age, length of service, cultural and educational background, or professional experience. All Board appointments will be based on meritocracy, and candidates will be considered against objective criteria, having due regard for the benefits of diversity on the Board.

Selection of candidates will be based on a range of diversity perspectives as stated in the above. The ultimate decision will be based on merit and contribution that the selected candidates will bring to the Board.

During the year ended 31 December 2022, the Nomination Committee held one meeting to consider and approving the following:

- reviewing the structure, size and composition of the Board;
- assessing the independence of the independent non-executive Directors of the Company; and
- reviewing and making recommendations to the Board on the re-election of Directors who are subject to retirement from office by rotation at the forthcoming annual general meeting of the Company.

### **DIRECTOR APPOINTMENT POLICY**

Director Appointment Policy of the Group (the "Director Appointment Policy") is in place and was adopted in writing by the Board on 1 March 2018. The Director Appointment Policy sets out the procedures, process and criteria for identifying and recommending candidates for election to the Board.

### ATTENDANCE RECORD OF DIRECTORS AND COMMITTEE MEMBERS

The attendance record of each of the Directors at the Board meetings, and meetings of the committees for the year ended 31 December 2022 is set out as follows:

|                                     | Attended/Eligible to attend |           |              |            |         |
|-------------------------------------|-----------------------------|-----------|--------------|------------|---------|
|                                     |                             | Audit     | Remuneration | Nomination | Annual  |
|                                     | Board                       | Committee | Committee    | Committee  | General |
| Name of Directors                   | Meeting                     | Meeting   | Meeting      | Meeting    | Meeting |
| Number of meetings held             | 4                           | 3         | 3            | 3          | 1       |
| Executive Directors                 |                             |           |              |            |         |
| Mr. Yeung Shu Kin                   | 4/4                         | N/A       | 3/3          | 3/3        | 1/1     |
| Mr. Yeung Shu Kai                   | 4/4                         | N/A       | N/A          | N/A        | 1/1     |
| Mr. Yeung Wang Tony                 | 4/4                         | N/A       | N/A          | N/A        | 1/1     |
| Non-executive Directors             |                             |           |              |            |         |
| Mr. Chau Chi Ming                   | 4/4                         | N/A       | N/A          | N/A        | 1/1     |
| Mr. Tsai Nai-Yung                   | 1/1                         | N/A       | N/A          | N/A        | 1/1     |
| Mr. Sun Chien-Teng                  | 2/2                         | N/A       | N/A          | N/A        | N/A     |
| Mr. Liao Yuang-Whang                | N/A                         | N/A       | N/A          | N/A        | N/A     |
| Independent Non-executive Directors |                             |           |              |            |         |
| Mr. Chiu Che Chung Alan             | 4/4                         | 3/3       | 3/3          | 3/3        | 1/1     |
| Mr. Ko Siu Tak                      | 3/4                         | 2/3       | 2/3          | N/A        | 1/1     |
| Mr. Yip Kwok Cheung                 | 4/4                         | 3/3       | N/A          | 3/3        | 1/1     |

In addition, the Chairman held meeting with the non-executive Directors and the independent non-executive Directors, without the presence of executive Directors, in March 2021.

### Risk Management and Internal Control Systems

The Board acknowledges its responsibility for evaluating and determining the nature and extent of the risks it is willing to take in achieving the Group's strategic objectives, and maintaining sound and effective risk management and internal control systems to safeguard the interests of shareholders and the Group's assets. The Board also acknowledges its responsibility for overseeing the Group's risk management, financing reporting, and internal control systems on an ongoing basis and reviewing their effectiveness at least annually through the Audit Committee. The Audit Committee assists the Board in fulfilling its oversight and corporate governance roles in the Group's financial, operational, compliance, risk management and internal controls, and the resourcing of the finance and internal audit functions.

To this end, appropriate policies and controls have been designed and established to ensure that assets are safeguarded against improper use or disposal, relevant rules and regulations are adhered to and complied with, reliable financial and accounting records are maintained in accordance with relevant accounting standards and regulatory reporting requirements, and key risks that may impact on the Group's performance are appropriately identified and managed. Besides, management continues to allocate resources for the risk management and internal control systems to provide reasonable, though not absolute, assurance against material misstatement or loss and to manage rather than eliminate the risk of failure to achieve business objectives.

The Board, through the Audit Committee, has delegated the internal audit function to an independent external assurance provider, who has conducted a review on the adequacy and effectiveness of the Group's risk management and internal control systems for the year 2022. The Audit Committee reviewed the effectiveness of the Group's risk management and internal control systems by reviewing the reports issued by the Group's internal audit function, and internal control self-assessment from management.

The Audit Committee reviewed and concurred with the management's confirmation that for the year ended 31 December 2022: (i) the Group's risk management and internal control systems were effective; and (ii) the Group had complied satisfactorily with the requirements of the Corporate Governance Code in respect of risk management and internal control systems.

The Board, through the Audit Committee, leads and provides direction to management by laying down strategies and overseeing their implementation by management, monitors the Group's operational and financial performance, and ensures that sound risk management and internal control systems are in place.

The Board reviewed and was satisfied with the adequacy of the resources, staff qualifications and experience, training programmes, on the Group's accounting, financial reporting and internal audit functions.

The Board, through delegation of its authority to an environmental, social and governance working group, is also responsible for reviewing the Company's corporate social responsibility strategies, principles and policies; setting guidelines, direction and overseeing practices and procedures; and monitoring progress on the Company's corporate social responsibility and related activities.

The following highlights the key risk management measures under the Group's "Three Lines of Defence" model and enhancements made by the Group for the year 2022.

#### 1st line of defence - Risk management

- Management conducted an annual Internal Control Self-Assessment for the year 2022. Management confirmed that appropriate internal control policies and procedures have been established and complied with.
- Various policies, procedures and guidelines are in place with defined authority for effective segregation of duties, controls and risk management, and they are subject to regular review.
- The Group's anti-bribery and anti-corruption guidelines are in place to set out minimum standards in recognizing circumstances which may lead to or give the appearance of involving corruption or unethical business conduct, to help avoid conduct which is clearly prohibited, and to encourage everyone in the Group to seek appropriate guidance promptly when needed.
- The Group's whistleblowing policy is in place to facilitate internal reporting of any malpractice and unethical conduct within the Group without fear of reprisal and victimization.

#### 2nd line of defence - Risk oversight

- The Group's Enterprise Risk Management ("**ERM**") Policy is developed to outline the principles, governance, roles and responsibilities, and approach within a coherent risk management framework that addresses and prioritizes risks that are material and relevant to the Group's corporate goals.
- The Group's ERM Framework aims to help management assess and manage risks arising from and associated
  with new business activities and environments, including emerging risks. An integrated risk assessment approach
  was adopted to address risks across various subsidiaries of the Group, to assess those risks on an integrated
  group-wide basis.

### 3rd line of defence - Independent assurance

• The external assurance provider takes up the internal audit function, who is responsible for conducting independent reviews of the adequacy and effectiveness of the Group's internal control systems and reporting the review results regularly to the Board through the Audit Committee.

For internal audit, a risk-based approach is adopted. The three years' work plan of external assurance provider for internal audit, is subject to review annually, covers major activities and processes of the Group's operations, businesses and service units. The results of these audit activities are communicated to the Audit Committee and key members of senior management of the Group. Audit issues are tracked, followed up for proper implementation, and their progress are reported to the Audit Committee and senior management of the Group (as the case may be) periodically. The external assurance provider for internal audit provides independent assurance to the Board, the Audit Committee and the senior management of the Group on the adequacy and effectiveness of internal controls for the Group.

The Group's ERM Policy is established by the Board as an effective and adequate approach to be applied across the Group to manage the risks associated with its business and operations. This policy is designed to enhance enterprise risk management of the Group through a holistic and integrated framework so that all material risks faced by the Group are identified and appropriately managed to:

- i. promote consistent risk identification, measurement, reporting and mitigation;
- ii. set a common risk language to avoid any conflicting terminology or confusion in risk reporting;
- iii. develop and communicate policies on enterprise risk management and controls aligned with the business strategy; and
- iv. enhance reporting to provide transparency of risks across the Group.

The Company has adopted policies and procedures for assessing and, where prudent, improving the effectiveness of its risk management and internal control systems, including requiring the management of the Group at least annually to assess whether the risk management and internal control systems are functioning effectively in the belief that this will enhance the corporate governance of the Company and its business practices in the future. The Company regulates the handling and dissemination of inside information as set out in the Code of Conduct to ensure inside information remains confidential until the disclosure of such information is appropriately approved, and the dissemination of such information is efficiently and consistently made.

### **GOING CONCERN**

The Directors, having made appropriate enquiries, are of the view that the Group has adequate resources to continue in operational existence for the foreseeable future and that, for this reason, it is appropriate for the Group to adopt the going concern basis in preparing the financial statements.

### MODEL CODE OF CONDUCT OF DIRECTORS' SECURITIES TRANSACTIONS

The Company has adopted the Model Code set out in Appendix 10 to the Listing Rules as its code of conduct regarding Directors' transactions in securities of the Company. After specific enquiry made by the Company, all of the Directors confirmed that they have complied with the required standard set out in the Model Code throughout the year ended 31 December 2022.

### **AUDITOR'S REMUNERATION**

The remuneration paid to the external auditor of the Company, Ernst & Young, in respect of audit and non-audit services provided to the Group during the year ended 31 December 2022 was analysed below:

| Services Category  | Fees paid/<br>payable<br>US\$'000 |
|--|-----------------------------------|
| Audit services   |                                   |
| – Annual Audit   | 283                               |
| Non-audit services                                       |                                   |
| - Agree-upon procedures on interim financial information | 60                                |
| - Other non-assurance services                           | 10                                |
| - Tax compliance   | 16                                |
|  |                                   |
|  | 369                               |

### **COMPANY SECRETARY**

Ms. Zhang Xiao ("Ms. Zhang") has been appointed as the Company Secretary since 29 June 2020. Ms. Zhang has taken no less than 15 hours of relevant professional training for the Year in compliance with Rule 3.29 of the Listing Rules. Ms. Zhang is delegated by an external service provider and the primary corporate contact person in the Company is Mr. Tang Wing Yui, the financial controller of the Company.

### SHAREHOLDERS' RIGHTS

The general meetings of the Company provide an opportunity for communication between the shareholders and the Board. An annual general meeting of the Company shall be held in each year and at the place as may be determined by the Board. Each general meeting, other than an annual general meeting, shall be called an extraordinary general meeting.

To safeguard shareholder interests and rights, separate resolution should be proposed for each substantially separate issue at general meetings, including the election of individual Director. All resolutions put forward at general meetings will be voted on by poll pursuant to the Listing Rules and poll results will be posted on the websites of the Company and of the Stock Exchange after each general meeting.

### Convening an Extraordinary General Meeting and Putting Forward Proposals at General Meetings

Extraordinary general meetings may be convened by Directors on requisition of one or more shareholders holding, at the date of deposit of the requisition not less than one-tenth of the paid up capital of the Company carrying the right of voting at general meetings of the Company. Such requisition shall be made in writing to the Board or the Company Secretary by mail to Unit 1–2, 1/F, Join-In Hang Sing Centre, 71–75 Container Port Road, Kwai Chung, New Territories, Hong Kong, to require an extraordinary general meeting to be called by the Directors for the transaction of any business specified in such requisition. Such meeting shall be held within two months after the deposit of such requisition. If within twenty-one days of such deposit the Board fails to proceed to convene such meeting, the requisitionist(s) himself/herself (themselves) may do so in the same manner, and all reasonable expenses incurred by the requisitionist(s) as a result of the failure of the Board shall be reimbursed to the requisitionist(s) by the Company.

Shareholders who propose new resolutions at the general meetings can also follow the above procedures.

### **Putting Forward Enquiries to the Board**

For putting forward any enquiries to the Board of the Company, shareholders may send written enquiries to the Company. The Company will not normally deal with verbal or anonymous enquiries.

#### **Contact Details**

Shareholders may send their enquiries or requests as mentioned above to the following:

Address: Unit 1–2, 1/F, Join-In Hang Sing Centre, 71–75 Container Port Road, Kwai Chung, New Territories,

Hong Kong (marked for the attention of the Board of Directors or the Company Secretary)

Email: pihl@pihl.hk

For the avoidance of doubt, shareholder(s) must deposit and send the original duly signed written requisition, notice or statement, or enquiry (as the case may be) to the above address and provide their full name, contact details and identification in order to give effect thereto. Shareholders' information may be disclosed as required by law.

#### COMMUNICATION WITH SHAREHOLDERS AND INVESTORS

The Company has adopted a shareholders' communication policy which aims to set out the provisions with the objective of ensuring that the Company's Shareholders, both individual and institutional, and, in appropriate circumstances, the investment community at large, are provided with ready, equal and timely access to balanced and understandable information about the Company (including its financial performance, strategic goals and plans, material developments, governance and risk profile), in order to enable Shareholders to exercise their rights in an informed manner, and to allow Shareholders and the investment community to engage actively with the Company.

The Board of Directors shall maintain an on-going dialogue with Shareholders and the investment community, and will regularly review this Policy to ensure its effectiveness.

Information shall be communicated to Shareholders and the investment community mainly through the Company's financial reports (interim and annual reports), annual general meeting and other general meetings that may be convened, as well as by making available all the disclosures submitted to the Stock Exchange and its corporate communications and other corporate publications on the Company website.

Effective and timely dissemination of information to Shareholders and the investment community shall be ensured at all times. Any question regarding this Policy shall be directed to the Company Secretary.

Having considered and reviewed the various existing channels of communication and the feedbacks from the Shareholders, investors and analysts, the Board considers that the Shareholders' communication policy has been properly implemented and effective during the year ended 31 December 2022.

Pursuant to written resolutions of the Shareholders passed on 19 June 2018, the existing Memorandum and Articles of Association of the Company were adopted.

During the year ended 31 December 2022, the Company has not made any changes to its Articles of Association. An up to date version of the Company's Articles of Association is also available on the website of the Company at www.pihl.hk and the website of the Stock Exchange at www.hkex.com.hk.

### 1. INTRODUCTION

### 1.1 Scope of this Report

This report is prepared in accordance with the Environmental, Social and Governance ("ESG") Reporting Guide as set out in Appendix 27 of the Rules Governing the Listing of Securities on The Stock Exchange of Hong Kong Limited (the "ESG Reporting Guide").

The aim of the report is to fairly display the efforts made by Company and its subsidiaries (the "**Group**") on its corporate social responsibility in the marketplace, workplace, community and environment and cover the Group's operations in the production and sales of bags and packs for the period from 1 January to 31 December 2022 (the "**Reporting Year**"). There are no significant changes in the scope of this report from that of ESG report for the year ended 31 December 2021.

#### 1.2 Governance of ESG matters

To demonstrate our commitment to transparency and accountability, the Group verified the efficacy of ESG risk management and internal control systems and has established an ESG working group, which has clear terms of reference that set out the powers delegated to it by the Board. The Board assumes full responsibility for the Group's ESG matters, and is responsible for reviewing ESG-related matters on a regular basis, identifying and assessing related risks, and ensuring that the Group has established appropriate and effective ESG risk management and internal control systems. In addition, the Board of Directors regularly reviews the performance of the Group against ESG-related targets and reviews and approves the disclosures in ESG reports.

The ESG working group is responsible for formulating relevant ESG policies and management procedures in line with the framework and objectives set out by the Board and implementing daily ESG work across our business operation, including evaluating the stakeholders' needs and expectations with timely response, identifying ESG-related risks and opportunities pertaining to the business operations, monitoring the environmental and social performance in our departmental units and reporting status of the Group's ESG related matters to the Board on a regular basis.

#### Board

The Board is responsible for the overall decision-making process and overseeing the formulation, administration, and assessment of the ESG system.

### **ESG Working Group**

The ESG Working Group is responsible for assisting the Board in managing and monitoring the ESG matters on a daily basis.

### **Functional Departments**

Functional departments are responsible for the execution of measures to achieve the preset ESG-related strategies and targets.

### 1.3 Reporting Principles

This report follows the ESG Reporting Guide and applies the following principles:

| Reporting principles | Application in this report  |
|----------------------|---|
| Materiality          | The Group's stakeholders are engaged in the identification of ESG issues that matter most from their perspectives. The Group assessed the materiality of those ESG issues based on the corresponding risks posed on the sustainability on the Group's businesses. Material ESG issues were identified and prioritized and are disclosed in this report. |
| Quantitative         | Information on the standards, methodologies, assumptions and/or calculation tools used, and source of conversion factors used, for the reporting of emissions/energy consumption, where applicable, are disclosed in the respective sections in this report.  |
| Balance              | The ESG report is prepared on a fair and unbiased basis. The Group fully disclosed the material key performance indicators regardless of whether performance has improved or declined in line with the principle.   |
| Consistency          | Unless stated otherwise, the Group applies consistent methodology in compiling the ESG data reported to ensure meaningful comparison of ESG performance over time and between entities. Any change in methods or KPIs used is explained.  |

### 1.4 Corporate Social Responsibility Vision, Policy and Strategy

The Group views corporate social responsibility ("CSR") as a business philosophy that creates sustainable value for shareholders by embracing opportunities and managing risks deriving from economic, environmental and social developments. The Group also believes that the ability to identify, assess and manage ESG considerations in its business activities is vital to creating intrinsic value for the Group in the long run. Hence, ESG considerations are an integral part of its CSR objectives and the Group has adopted CSR Policy in respect of the environmental, social and governance dimensions that aim to integrate CSR seamlessly into the Group's business strategies and management approach.

The Group's CSR Policy describes its long-term approach to specific issues in the four cornerstones: Marketplace, Workplace, Community and Environment, which is instrumental in enabling its business to operate in a sustainable manner. Within each of the cornerstones, core principles and pragmatic objectives provide guidance on practising CSR in our daily operations.

### 1.5 Environmental and Social Subject Areas

### Strategies

Environmental and social responsibilities are viewed as the Group's core commitment to environment, internal workplace, and external community, and an integral part of the Group's practice to create value for stakeholders. Our strategy is to fulfil the Group's environmental and social responsibilities by achieving environmental and social objectives during daily operations.

### **Objectives**

We integrate environmental and social considerations into the Group's business objectives to achieve:

#### Environmental objectives

- Add environmentally friendly elements to our daily service and operational activities;
- Reduce greenhouse gas emissions;
- Use energy and resources efficiently; and
- Continuously improve waste management

### Social objectives

- Respect employees' rights and promote an equal opportunity workplace;
- Commit to occupational safety and health, and provide a safe and healthy workplace;
- Commit to ethical business practices, and build integrity within the workplace; and
- Promote community participation

#### Approach

Monitored by the Board, the Group is executing its environmental and social strategy and achieving its related objectives through a series of actions and commitments:

- Embed environmental and social objectives into business processes including the decision-making process;
- Establish and document environmental and social policies for management and staff members to follow;
- Comply with environmental and social laws and regulations;
- Report our performance on a balanced picture;
- Disclose KPIs as a measurement of actual results;
- Ensure appropriate and effective ESG risk management and internal control systems are in place;
- Practise corporate citizenship in things we do

Environmental and social management system comprises:

- The direction from the Board to fulfil the ESG responsibilities;
- Daily execution of environmental and social strategy and achieving its objectives by management;
- Performance and achievements are done by employees in accordance with the Group's environmental and social policies;
- Compliance with environmental and social laws and regulations;
- · Review and monitoring of ESG risks management and internal control systems by the Board; and
- Reporting and disclosure of our performance and KPIs

Measures for the achievement of environmental and social objectives are:

- Environmental policies;
- Social policies;
- Checklists for compliance with applicable environmental and social laws and regulations;
- Requiring documentation for the performance and accomplishment of environmental and social related activities or matters; and
- Data collection, calculation, and disclosure of KPIs

The implementation of environmental and social strategies, management of environmental activities, and measurement of achieving environmental and social objectives are monitored by dedicated managerial staff members and finally by the Board for its overall ESG responsibility.

### 1.6 Sustainability

The Group excels in the fabrication of designs and crafting of bags and packs. The Group is also known to cater significant support in terms of quality supply chain management services to renowned global brands. In between the immense industry threats, the competitiveness of the Group is retained, among others, through extensive and extensible manufacturing capacity with high product and service quality. This is further brought about through the multi-regional manufacturing platform in the People's Republic of China (the "PRC"), Vietnam and Cambodia.

The Group's multi-regional manufacturing platform comprises three manufacturing facilities that account for a factory gross floor area of approximately 160,000 m<sup>2</sup>, 178 production lines producing a volume of approximately 21,400,000 units in 2022.

The Group will closely monitor the macroeconomic and geopolitical situations, in order to adjust to market changes from time to time, with a view to achieving sustainable business growth and returns for the shareholders of the Company.

### 1.7 Stakeholders Engagement and Materiality

In order to create sustainable growth and long-term value for its stakeholders, who comprise the Group's employees, investors, customers and the wider community, the Group endeavors to address their expectations and concerns through regular communication. The Group continues to involve stakeholders on an ongoing basis to understand their views and collect their expectations and concerns regarding significant ESG related matters of the Group's businesses, which are evaluated, prioritized and incorporated into its ESG strategy, including the setting of practicable ESG targets. Our communication channels with our stakeholders include the company website, annual general meeting, business meetings and staff meetings. The Group is actively looking for every opportunity to understand and engage the stakeholders to ensure that improvement of the products and services can be implemented. The Group strongly believes that the stakeholders play a crucial role in sustaining the success of the business.

| Stakeholders                                | Areas of concern   | Communication and responses  |
|---|--|--|
| Stock Exchange                              | Compliance with Listing Rules, and timely and accurate disclosures.  | Meetings, training, website updates and announcements.   |
| Government<br>and regulatory<br>authorities | Compliance with laws and regulations, and prevention of tax evasion.   | Interaction and visits, government inspections, tax returns and other information.                               |
| Suppliers                                   | Payment schedule and stable demand.  | Meetings, site visits.   |
| Investors                                   | Corporate governance, business strategies and performance, and investment returns.   | Interviews, Shareholders' meetings, financial reports and operational reports for investors, media and analysts. |
| Media and Public                            | Corporate governance, environmental protection and human rights.   | Company's announcements, quarterly, interim and annual reports.  |
| Customers                                   | Product and service quality, delivery schedule, reasonable prices, service value and personal data protection.                                 |  |
| Employees                                   | Rights and benefits, employees' compensation, training and development, working hours, working environment, labour protection and work safety. | staff meetings.  |
| Community                                   | Community environment, employment and community development, and social welfare.   |  |

#### 1.8 Materiality Assessment

The Group has identified ESG issues that have potential or actual impact on its sustainable development from various sources, such as issues identified in previous ESG reports, internal policies, industry trends and the Sustainability Accounting Standards Board's Materiality Map¹. The ESG issues have been analysed with reference to an array of factors, including the Group's overall strategy, development, and goals and targets. The Group has conducted a materiality assessment to rate the identified ESG issues that are pertinent to its business and stakeholders, and their respective levels of impact.

The table below summarises the results of the materiality assessment on the identified ESG issues:

### **Identified ESG issues**



**Environmental Compliance** 

Greenhouse Gas Emissions



**Employment** 

Supply Chain Management

**Product Quality** 

Occupational Health and Safety

Labour Standards

Training and Development

Sustainability Accounting Standards Board's Materiality Map, https://materiality.sasb.org/

#### **ENVIRONMENTAL** 2.

The Group is eminently devoted towards promoting a sustainable working and living environment through continuous emissions reduction and effective use of resources. This is achieved by clinging to the laws and regulations adopted by the local authorities that primarily aim to diminish the emissions of greenhouse gases and promotion of environmental awareness and optimize resource utilization throughout the Group.

Our manufacturing operations are subject to extensive environmental regulations. In order to ensure compliance is achieved, a separate set of individuals has been set up by the Group, who are given the duty of handling issues related to environmental compliance in the jurisdictions in which we operate.

The Group strictly complies with the laws and regulations in relation to environmental protection, including the Environmental Protection Law of the PRC, the Appraising of Environment Impacts Law of the PRC, the Management Regulations of Environmental Protection of Construction Project, the Interim Regulations on Environmental Protection Acceptance of Construction Projects, Environment Protection Law in Vietnam and the Law on Environmental Protection and Natural Resource Management in Cambodia, with a view to controlling emissions and conserving resources. During the Reporting Year, the Group complied with all relevant environmental laws and regulations that have significant impacts.

The Group believes to have sufficient protection measures that abide by all applicable current and national or local laws and regulations in the PRC, Vietnam and Cambodia.

#### 2.1 **Air Emissions**

During the Reporting Year, the Group's operation involves the usage of gaseous fuel combustion, which are natural gas and liquefied petroleum gas ("LPG") for cooking stoves in the canteens. Apart from that, some mobile combustion sources were also involved in our business operations during the Reporting Year. The material air pollutants emitted were mainly composed of Nitrogen Oxides ("NO,"), Sulphur Oxides ("SO,") and particulate matter ("PM").

| Year ended 31 December           | <b>2022</b> <sup>2</sup> |
|----------------------------------|--------------------------|
| NO <sub>x</sub> emission (in kg) | 253.53                   |
| SO <sub>x</sub> emission (in kg) | 0.94                     |
| PM emission (in kg)              | 22.75                    |

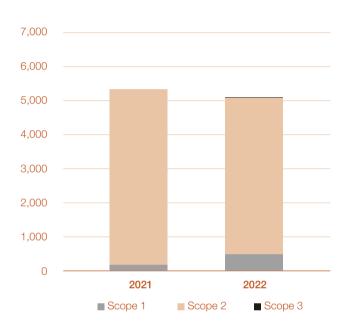
To uphold the principles of sustainable development, the Group is committed to maintaining the air emissions at a similar level to the baseline year ended 31 December 2022 in the next reporting year. These measures include, but are not limited to, requiring employees to turn off idle equipment and use energyefficient appliances. For fleet management, regular maintenance checks are performed for all the vehicles to enhance fuel consumption efficiency, ensure road safety and to keep carbon dioxide emissions at their minimum.

Air emissions data are disclosed in the Report Year for a more comprehensive disclosure of the report.

### 2.2 Greenhouse Gas ("GHG") Emissions

The Group persistently strives to operate its business in an environmental-friendly manner, making every effort to achieve environmental conservation. The primary source of GHG emissions from the Group's operating activities is Carbon Dioxide (CO<sub>2</sub>). An overview of the carbon footprint of the Group is summarized as follows:

### GHG Emissions (tCO<sub>2</sub>)



|  | 2021<br>tCO <sub>2</sub> | 2022<br>tCO <sub>2</sub> | Variance<br>Increase/<br>(decrease) |
|--|--------------------------|--------------------------|-------------------------------------|
| GHG emissions  |                          |                          |                                     |
| Scope 1: Direct emissions                            | 161                      | 466                      | 190%                                |
| Scope 2: Indirect emissions                          | 5,078                    | 4,534                    | (11%)                               |
| Total GHG emissions from energy consumed             |                          |                          |                                     |
| (Scope 1+2)  | 5,239                    | 5,000                    | (5%)                                |
| Scope 3: Other Indirect emissions                    | 1                        | 17                       | 1,595%                              |
| Total GHG emissions (Scope 1+2+3)                    | 5,240                    | 5,017                    | (4%)                                |
| GHG emissions intensity (Scope 1+2+3)                |                          |                          |                                     |
| Per piece produced (kgCO <sub>2</sub> ) <sup>3</sup> | 0.30                     | 0.23                     | (22%)                               |
| Per employee (tCO <sub>2</sub> ) <sup>4</sup>        | 0.72                     | 0.67                     | (7%)                                |

The production volume for 2021 and 2022 is approximately 17.5 million pieces and 21.4 million pieces respectively.

The number of employees for 2021 and 2022 is approximately 7,300 and 7,500 respectively.

Energy consumption accounts for approximately 99.66% (2021: 99.98%) of the Group's total GHG emissions, which is mainly derived from the Group's use of electricity in operating machineries and other equipment during the manufacturing process, natural gas and LPG used for cooking stove, refrigerant used for cooling and consumption of fuels for motor vehicles. During the Reporting Year, the business operation of the Group increased as the pandemic situation relieved. It led to higher usage of vehicles and cooking stoves for operation, as well as more frequent business air travel. Hence, the emissions generated from the source mentioned above rise significantly. However, during the Reporting Year, the Group's GHG emission intensity per (i) production volume, decreased by 22% compared with last reporting year and (ii) employee, decreased by 7% compared with last reporting year. To uphold the principles of sustainable development, the Group is committed to reducing or maintaining both total GHG emission intensity per piece produced and per employee in between 80% to 120% of the level of baseline year ended 31 December 2022 in the next reporting year.

### 2.3 Waste Management

The Group has introduced a lean manufacturing model focusing on productivity improvement at its Vietnam manufacturing plant as a pilot testing point before overall implementation in all of its production bases. This streamlined production process enables us to discover and resolve issues relating to production at the early stage, thereby allowing us to achieve "Do It Right The First Time", lowering defect rate and avoiding unnecessary waste during the manufacturing processes.

The Group's operating activities generate both hazardous and non-hazardous waste. In general, the Group's hazardous wastes mainly comprise used motor oil and soiled rags produced by sewing machines and used fluorescent lamps. These hazardous solid wastes are collected by qualified companies and are handled in compliance with the stipulated laws and regulations of the respective countries. Non-hazardous wastes produced by the Group mainly represent general industrial waste and domestic garbage. The Group has engaged third-party waste management companies to collect and dispose of its non-hazardous wastes in an appropriate manner.

Hazardous and non-hazardous wastes produced by the Group are analyzed below:

|        |                                  | Variance<br>Increase/                                   |
|--------|----------------------------------|---|
| 2021   | 2022                             | (decrease)  |
| 79     | 10                               | (87%)   |
|        |                                  |   |
| 0.0045 | 0.0005                           | (89%)   |
| 10.82  | 1.39                             | (87%)   |
|        |                                  |   |
| 1,250  | 1,337                            | 7%  |
|        |                                  |   |
| 0.07   | 0.06                             | (11%)   |
| 0.17   | 0.18                             | 5%  |
|        | 0.0045<br>10.82<br>1,250<br>0.07 | 79 10  0.0045 0.0005 10.82 1.39  1,250 1,337  0.07 0.06 |

During the Reporting Year, the Group produced 10 tonnes of hazardous waste in comparison to 79 tonnes in 2021 and the Group produced 1,337 tonnes of non-hazardous waste in comparison to 1,250 tonnes in 2021. During the Reporting Year, with the effective management of the hazardous waste, the Group reduced hazardous waste generated significantly.

The Group is continuously making effort in reducing hazardous and non-hazardous waste, including providing relevant trainings for employees in handling hazardous waste, and guidance in the manufacturing process, which is conducive to reducing unnecessary wastage. Paper consumption is one of the major non-hazardous wastes and the Group is cultivating a paperless working environment among its employees. For more details on the relevant measures, please refer to the "Use of Resources" section.

To uphold the principles of sustainable development, the Group is committed to reducing or maintaining both the total hazardous waste intensity and non-hazardous waste intensity between 80% to 120% of the level of baseline year ended 31 December 2022 in the next reporting year.

#### 2.4 Use of Resources

The Group encourages its employees to use their best endeavours to reduce waste and emissions, with a view to contributing to the community and the environment. Policies relating to the reduction of waste and emissions, and efficient use of resources include:

- encourage employees to use their best endeavours to take public transport during the business trip;
- encourage employees to reduce unnecessary overseas business trips, thus reducing indirect carbon emissions;
- consider energy efficient products when procuring and replacing equipment, e.g. replacing incandescent lighting with LED lighting;
- turn off electrical appliances or switch them to standby mode when they are not in use, thus reducing the amount of electricity used;
- use duplex printing, recycle papers and use electronic means to reduce paper usage;
- reuse office stationaries (e.g. envelopes and folders);
- turn off all unnecessary lighting, air conditioning and electrical appliances before leaving the office;
   and
- encourage employees to recycle paper, plastic bottles and tin cans.

### **Energy Consumption**

The Group's energy consumption by fuel types are analyzed below:

|                                 | 2021<br>kWh | 2022<br>kWh | Variance<br>Increase/<br>(decrease) |
|---------------------------------|-------------|-------------|-------------------------------------|
| Energy Consumption⁵             |             |             |                                     |
| Electricity                     | 7,718,193   | 8,531,416   | 11%                                 |
| Diesel                          | 220,147     | 245,535     | 12%                                 |
| Petrol                          | 316,681     | 361,966     | 14%                                 |
| LPG                             | _           | 45,601      | _                                   |
| Natural Gas                     | _           | 236,700     | _                                   |
| Total energy consumption        | 8,255,021   | 9,421,218   | 14%                                 |
| Energy consumption intensity    |             |             |                                     |
| Per piece produced <sup>3</sup> | 0.47        | 0.44        | (7%)                                |
| Per employee <sup>4</sup>       | 1,130.82    | 1,257.67    | 11%                                 |

The energy consumption data of LPG and natural gas are disclosed in the Reporting Year for a more comprehensive disclosure of the Report.

Electricity is the dominant energy source of the Group's production process. The Group's electricity consumption increased by 11% from 7,718,193 kWh in 2021 to 8,531,416 kWh in 2022, which was mainly caused by the improved and increased use of ventilation system at the production bases in response to the Coronavirus disease ("COVID-19") pandemic in order to provide a safe and healthy working environment to our staff.

Considering the usage of resources, the Group is eminently devoted towards using natural resources efficiently while emphasizing their conservation. Actions in this regard include monitoring electricity usage at the workplace and encouraging employees to share rides, where possible. Moreover, the potentiality of several other alternative ways such as improvements of air-conditioning, electrical equipment, instalment of sensors and timers that aim to help the Group accomplish its environmental agenda was assessed and implemented where feasible. As a result of the Group's effort in energy conservation, there is no significant change in the Group's overall energy consumption between 2021 and 2022.

The Group's energy consumption intensity per employee, increased by 11% compared with the last reporting year, which was mainly a result of the improved and increased use of ventilation systems at the production bases in response to the COVID-19 pandemic in order to provide a safe and healthy working environment to its staff. However, the energy consumption intensity per piece produced by the Group during the Reporting Year dropped by 7%. It was because of the proportion of the increase in business was larger than the proportion of the rise in energy consumption. To uphold the principles of sustainable development, the Group is committed to reducing or maintaining both the total energy consumption intensity per piece produced and per employee in between 80% to 120% of the level of baseline year ended 31 December 2022 in the next reporting year.

Relying on the observed results to date, the Group is acting to craft stable plans to accomplish environmental conservation. Primarily, the spotlight is given to energy consumption and waste as they are regarded as the most crucial segments that require a dedicated amount of attention.

#### Water management

The Group recognizes that water management is one of the material aspects of preserving the natural environment, in view of this, the Group collects sewage water through wastewater treatment plants in its factories to ensure that the discharge water quality meets the emission standards of industrial wastewater in respective countries in which they are discharged.

|                                 | 2021<br>m³ | 2022<br>m³ | Variance<br>Increase/<br>(decrease) |
|---------------------------------|------------|------------|-------------------------------------|
| Water consumption               | 225,000    | 225,700    | 0%                                  |
| Water consumption intensity     |            |            |                                     |
| Per piece produced <sup>3</sup> | 0.01       | 0.01       | 0%                                  |
| Per employee <sup>4</sup>       | 30.82      | 30.13      | (2%)                                |

Water is mainly consumed in the office premises for drinking and general cleaning and in factory premises for staff canteens, dormitories and toilets. Hence, the Group does not have any concern in sourcing water that is fit for such purpose. During the Reporting Year, the Group's overall water consumption recorded 225,700m³, which maintains the same level as in the last reporting year. To uphold the principles of sustainable development, the Group is committed to reducing or maintaining both the water consumption intensity per piece produced and per employee in between 80% to 120% of the level of baseline year ended 31 December 2022 in the next reporting year.

### Packaging materials

Packaging materials used for finished goods mainly comprise corrugated paper and paper, which correlates to the production of those goods in the Group's manufacturing plant.

|  | 2021<br>tonne | 2022<br>tonne | Variance<br>Increase/<br>(decrease) |
|--|---------------|---------------|-------------------------------------|
| Packaging materials                        | 3,289         | 2,360         | (28%)                               |
| Packaging materials intensity <sup>6</sup> |               |               |                                     |
| Per piece produced (kg)                    | 0.19          | 0.11          | (42%)                               |

<sup>&</sup>lt;sup>6</sup> Packaging materials intensity is calculated by dividing total packaging material by the production volume.

Total packaging materials used for finished goods of the Group deceased by 28% from 3,289 tonnes in 2021 to 2,360 tonnes in 2022. While the Group makes sincere efforts in terms of reducing packaging materials, our productions are made to the specifications of our customers. The Group will continue to encourage our customers to use lighter packaging, where possible.

#### 2.5 The Environmental and Natural Resources

The Group values environmental sustainability and strives to incorporate it into every aspect of its business. As aforementioned, we have adopted a variety of environmental-friendly practices in our business. There is no significant consumption of natural resources and therefore the Group's activities do not have any significant impact on the environment.

### 2.6 Climate Change

The Group reviews and identifies the climate-related risk annually while conducting the risk assessment. We have considered the potential climate-related risks in respect of the recommendations of the Task Force on Climate-related Financial Disclosure, and identified the potential climate-related risks which are the physical risks such as acute extreme weather conditions, chronic sustained high temperature, and transition risks such as regulatory change on the environmental matter:

| Risk Type Risks           |   | ential<br>ncial Impact   | Short<br>(current<br>Reporting<br>Year) | Medium<br>(one to three<br>years) | Long<br>(four to ten<br>years) | Mitig | ation Strategy  |
|---------------------------|---|--|---|-----------------------------------|--------------------------------|-------|---|
| coi<br>as<br>typ          | treme weather • nditions such flooding and shoon                  | Reduced revenue<br>from business<br>due to business<br>and supply chain<br>disruptions   | <b>v</b>                                | <b>v</b>                          |                                | •     | Establish adverse weather condition policy  Maintain diverse supplier base to avoid supply chain disruption   |
|                           | • stained elevated • nperature                                    | Increased in business operating costs  |   |                                   | <b>V</b>                       | 1     | Adopt energy conservation measures to avoid overconsumption of natural resources  |
| env                       | anges in vironmental- ated regulations                            | Higher operating costs to comply with new requirements/ adopt new practices or technologies                                    |   | •                                 | •                              | • (   | Adopt energy conservation measures to reduce emissions  Continue to monitor the regulatory environment to ensure that the Group complied with the environmental-related law and regulation      |
| pre<br>to :<br>inc<br>env | • eference suppliers corporating more vironmentally-endly concept | Reduced demand<br>for manufactured<br>products,<br>decreased<br>competitiveness<br>and create<br>adverse impact<br>on revenues |   |                                   | <b>V</b>                       | • ;   | Adhere to the Group's sustainable development concept, strictly control the production process and commit to produce high-quality products to meet the expectations of consumers and the market |

Upon evaluation, the Group considers the risks relatively low, however, the Group will continue to monitor potential risks of climate change and its impacts on the Group's operations and customers, and devise and implement preventive and emergency measures accordingly.

#### 2.7 Regulation and Compliance

The Group is not aware of any incidents of non-compliance with laws and regulations that have a significant impact on the Group relating to air and GHG emissions, discharges into water and land and generation of hazardous and non-hazardous wastes.

### 3. SOCIAL

### 3.1 Employment and Labour Practices

It is essential to acclaim the efficiency, quality and commitment of the workforce towards the organization that has resulted in the significant development and success of the Group in the marketplace. With the aim to institute a favorable work environment the organization took several steps which included creating a cross-cultural workforce, developing the competencies of employees, recognizing, motivating and rewarding talent, and ensuring the well-being and safety of all individuals. The Group also accolades the individuals continuously working to ensure enhanced skill and diversity. Moreover, the fundamental basis of the work culture that is publicized and boosted by the Group includes the maintenance of safety measures and the prosperity of the working members. The Group also established a Code of Conduct, which is in line with the Anti-Corruption Policy published by the Hong Kong Independent Commission Against Corruption, the Anti-Fraud and Whistle Blowing Policy.

To ensure that the Group's key policies are clearly and consistently communicated to the employees, the Group has established an "Employees' Handbook", which details the rights of the employees, such as working hours, leave entitlements and other benefits and welfare. "Employees' Handbook" is available to all employees upon request.

### 3.2 Employment

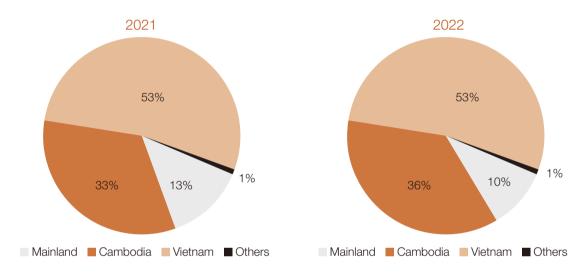
The Group has several non-discriminatory policies and practices well in place, to ensure equal opportunities across all sex, ethnicity, race, age, and religion. This opens avenues for every individual to be rendered with equal opportunities. Employing of individuals and promotions of existing employees is thus solely based on the qualifications, experience, and merits of the applicants and staff.

The enrollment of new employees is thus guided by policy that allows proficient aspirants who possess the appropriate outlook toward the job profile and are also endowed with the required qualifications, experience and merits. The Group strictly follows a non-discriminatory policy which prioritises only talent as the sole driver of the probability of getting recruited. Contractual papers for the labours are prepared on time and a steady affair is retained and promoted with the labourers to comply with the law. Although, the process of recruitment helps to identify talented individuals, simultaneously holding on to the same set of individuals is also indispensable to ensure enhanced growth rate and success. Considering this fact, the Group bestows the potential employees with bonuses, incentives and rewards, so as to keep them associated and motivated.

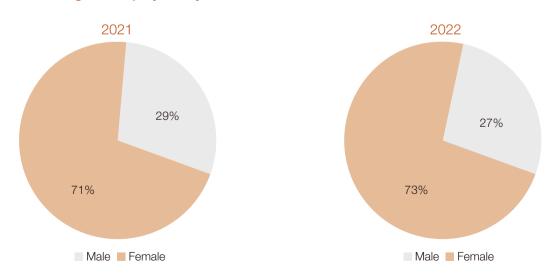
As per the records till 31 December 2022, the number of employees in the Group includes 7,491 employees, of which 27% are male and 73% are female. The distribution of employee nation wise includes 10% of employees in the PRC, 53% are located in Vietnam, 36% are located in Cambodia and the rest in other locations.

The Group offers salaries above the local minimum wage regulation. No non-compliance with the laws and regulations relating to labour and employment that have resulted or may result in a significant impact on the Company was identified during the year.

### Percentage of Employees by Region



### Percentage of Employees by Gender



As of 31 December 2022, the Group had 7,491 full-time employees in total and the overall employee turnover rate was about 56% in 2022. The breakdown of the number of employees and the breakdown of the employee turnover rate are shown below.

| Number of employees        | 2021  | 2022  |
|----------------------------|-------|-------|
| By Gender                  |       |       |
| Male                       | 2,117 | 2,046 |
| Female                     | 5,226 | 5,445 |
| By Employment Type         |       |       |
| Full-time                  | 7,342 | 7,488 |
| Part-time                  | 1     | 3     |
| By Age Group               |       |       |
| 30 or below                | 3,786 | 3,998 |
| Between 31–40              | 2,380 | 2,372 |
| Between 41–50              | 935   | 896   |
| Above 50                   | 242   | 225   |
| By Region                  |       |       |
| Cambodia                   | 2,465 | 2,694 |
| The PRC                    | 924   | 759   |
| Vietnam                    | 3,897 | 3,967 |
| Others                     | 57    | 71    |
| Employee turnover rate (%) | 2021  | 2022  |
| By Gender                  |       |       |
| Male                       | 46    | 59    |
| Female                     | 51    | 55    |
| By Age Group               |       |       |
| 30 or below                | 65    | 72    |
| Between 31-40              | 37    | 42    |
| Between 41–50              | 26    | 27    |
| Above 50                   | 24    | 24    |
| By Region                  |       |       |
| Cambodia                   | 76    | 78    |
| The PRC                    | 36    | 31    |
| Vietnam                    | 37    | 45    |
| Others                     | 25    | 54    |

#### 3.3 Health and Safety

The Group intends to provide its employees with a healthy and secure workplace environment, which in turn ensures a sustainable corporate culture. Moreover, staying fit also makes the employees more apt to work efficiently thereby raising the all-round performance standards. In this regard, the employees are provided access to daylight and high levels technology solutions.

The permanent employees are insured, to comply with the Employees' Compensation Ordinance. On the contrary, the general staff are served accident and medical insurance. Also, liability insurance is provided to the officers and the directors. The Group is also in compliance with the Mandatory Provident Fund Schemes Ordinance in Hong Kong, the Social Insurance Law of the PRC, the Law on Social Insurance, the Law on Occupational Safety and Hygiene in Vietnam, and the Law on Social Security Schemes for Persons Defined by the Provisions of the Labour Law of Cambodia.

The Administrative System of the Group's Office Area and the Safety and Security Management System are established to keep the employees secure and safe. Such systems comprise several daily basis actions such as office cleanliness in a consistent and timely manner, regular inspection of electricity, fire safety, water cleanliness and security etc. The steps adopted by the Group include:

- 1. In response to the COVID-19 pandemic, the Group has strengthened daily prevention and control and strengthened emergency response capabilities;
- In order to tackle incidences of fire outbreaks, appropriate fire extinguishers and other related equipment are administered along with measures to ensure the uninterrupted flow of fire channels. Moreover, the employees are also provided with the basic training to deal with fire eruptions;
- 3. Water safety is ensured through the acquisition of pure and safe water for the purpose of drinking;
- 4. To ensure the health of the staff members, physical checkups are conducted annually to avert the occurrence of infectious and occupational diseases;

The table below shows the number of reported work-related fatalities and injury cases:

| Occupational Health and Safety  | 2020  | 2021  | 2022 |
|---|-------|-------|------|
| Number of work-related fatalities in the past three year (including the Reporting Year) | -     | -     | -    |
| Number of work-related injury cases   | 48    | 67    | 64   |
| Lost days due to work injury  | 1,010 | 623.5 | 449  |

During the Reporting Year, no non-compliance with the laws and regulations relating to occupational safety that has resulted or may result in a significant impact on the Group was identified.

#### 3.4 Development and Training

The growth of business in terms of profit and reputation is positively influenced by the skilled and talented employees who are regarded as the precious belonging of any company. Moreover, the skilled employees of the Group are further embellished, not only to achieve growth and advancement in terms of business but also for their own growth. Regular training provides the employees with opportunities to share and gain knowledge. Appropriate assessment methods are employed to record the growth and progress of the employees. The benefits of comprehensive performance analysis include the acquisition of data on the productivity and work efficiency of the working members. Moreover, it also helps to ascertain the power and shortcomings of an individual. A pellucid review method is employed on daily basis to keep a track record of the employees' performance, attitude and abilities. The ones who are identified as the best performers are also guerdoned with bonus incentives.

The Group searched for multiple facets of employee development and training activities. Moreover, the Group also incorporated a wide variety of activities that deal with human resource development and training systems, performance evaluations, and responsibilities. In addition to providing the training during the work period, the employees are trained based on the prerequisites of the staff members before enrolling for the job. Such training schedules mainly comprises of internal lectures or field trips that again facilitate the employees to imbibe technical knowledge distribution, workplace ethics, customer relationship management and risk management. Managerial skill training on the other hand help to make the employees dealing with management, more apt for their work. Team based activities are the best suitable platform for the employees to share knowledge of their skills and thereby help to maintain unity in the workplace.

Development and training data by various categories are shown below:

|   | 2021<br>Hours | 2022<br>Hours |
|---|---------------|---------------|
| Total number of hours of training received by employees                   | 11,475        | 3,877         |
| Average training hours completed per employee                             | 1.6           | 0.5           |
| Average training hours completed per employee by gender<br>Male<br>Female | 1.7<br>1.5    | 0.6<br>0.5    |
| Average training hours completed per employee by employee category        |               |               |
| Senior management   | 0.8           | 0.2           |
| Middle management   | 2.4           | 1.1           |
| General staff   | 1.5           | 0.5           |

|   | 2021 | 2022 |
|---|------|------|
| Total number of employees trained (%)                   | 100  | 87   |
| Percentage of employees received training (%) By gender |      |      |
| Male  | 37   | 24   |
| Female  | 63   | 76   |
| By employee category                                    |      |      |
| Senior management                                       | _    | 0.1  |
| Middle management                                       | 14   | 2.3  |
| General staff   | 86   | 97.6 |

#### 3.5 Labour Standards

The employees are boosted further by the allocation of competitive remuneration and welfare packages. A strong and strict system of remunerations and associated benefits is maintained to execute promotion opportunities, salary adjustments, rewards and recognition. Such a system primarily intends to value the talent of potential workers and thereby make them cling to the Group.

The Group strictly adheres the Labour Law of the People's Republic of China (中華人民共和國勞動法), the Labour Code of Vietnam, the Labour Law of Cambodia, and laws and regulations of Hong Kong in respect of the Employment Ordinance, the Minimum Wage Ordinance, and other ordinances relating to occupational safety, as well as disability, sex, family status, and race discrimination. All the statements on the part of the Group such as the non-discrimination statement, the statement on work hours and the abolition of child and forced labour are included in the Employee Handbook, which depicts that the Group complies with all human rights.

The Group prohibits any employment which would constitute child labour and forced labour. The Group's implemented employment policies are in strict adherence to the local employment laws and regulations. Prior to any confirmation of employment of the Group, our human resources department will require job applicants to provide valid identity documents to verify that the applicants are lawfully employable and ensure full compliance with relevant laws and regulations that prohibit child and forced labour. If any violations were to be detected, the Group would immediately cease any labour activities. Any false documents would be considered fraudulent and the Group would have the right to terminate the labour contract immediately. The Group will regularly review the employees' information to ensure there is no violation of any regulations and policies.

During the Reporting Year, the Group was unaware of any material breaches of employment labour laws and regulations related to child and forced labour in its operations, and other benefits and welfare concerning its employees.

### 4. OPERATING PRACTICES

### 4.1 Supply Chain Management

Several renowned brands are catered with quality supply chain management services rendered by the Group. Such practices have made the Group aware of the significant contribution of the suppliers in influencing the sustainability of business operations. It is worthwhile mentioning that the suppliers apart from impacting the overall performance, also act to uphold the stature of the Group among the societies who are served by the organization. The business relies on several factors such as behavior, equality and sensitivity towards the dynamic needs of stakeholders. Actions in this regard include employing a fair and just attitude while conducting business activities with the supply chain partners.

The Procurement Team, Quality Assurance Team and Operation Team executed meticulous on site evaluations to set up an alliance in the expert skill or knowledge. Evaluation is a critical instrument utilized by the team in order to implement acceptance and also search for measures that could be implemented by the suppliers to boost their performance. The adopted materials and methods used by the Group for supplier assessment are kept pellucid.

The Group expects the suppliers to implement good employment measures by dealing with their employees fairly and reasonably, respecting employees' rights and providing employees with an environment free from discrimination, child labour and forced labour. The suppliers also need to adhere to transparent business processes and high standards of conduct which they have to avoid conflicts of interest and prohibit corruption and bribery. Before making any procurement decisions, the Group will conduct due diligence and assessments on suppliers to avoid environmental and social risks along the supply chain. Our supply chain management policies and procedures include assessment, selection, approval, procurement and performance evaluation. We regularly evaluate our key suppliers' performance to determine whether to extend our partnership with them. Performance evaluation is based on capacity, delivery accuracy and punctuality, service, environmental protection and social responsibilities.

As of 31 December 2022, we had 633 suppliers mainly located in the following regions.

| Posion    | Number of         |
|-----------|-------------------|
| Region    | Suppliers in 2022 |
| Cambodia  | 16                |
| Hong Kong | 48                |
| Korea     | 1                 |
| Taiwan    | 74                |
| The PRC   | 313               |
| Vietnam   | 154               |
| Others    | 27                |
|           |                   |
| Total     | 633               |

### 4.2 Product Responsibility

The Group strictly complies with the relevant laws and regulations relating to product responsibility that have significant impacts, including but not limited to the Product Quality Law of the People's Republic of China (《中華人民共和國產品質量法》), Law of the People's Republic of China on the Protection of Customer Rights and Interests (《中華人民共和國消費者權益保護法》), Civil Law of the People's Republic of China (《中華人民共和國民法典》) and Law on Protection of Consumer Rights in Vietnam.

The business primarily relies on keeping the customers elated. This is accomplished through continuous efforts made by the Group to modify the products and services so as to ensure customer satisfaction. The uncompromising and trustworthy production process acts as the pillar of the business. Moreover, the employees endeavor to serve vigilant service to the customers.

The pledge to ensure customer contentment is achieved through catering environmental friendly products of supreme quality. The infrastructure, systems and policies are continuously scrutinized to uphold the standards, quality and texture of the products and services.

The quality control department facilitates preserving strict quality standards and traceability. Moreover, with the aim to preserve traceability and safety, the various production processes and operations from the inspection of raw materials to finished goods are kept in a close check. The outcome is secured quality and reduced chances of associated risks. The products are also investigated regularly for product assessment and ascertaining the efficacy of the procedures. Further, the Group have obtained and maintained the ISO 9001:2008 certification for the design, development, manufacture, and sales and service of bags and packs in its PRC factories since 2009.

### Labelling

The Group requires that labelling is accurate, legitimate, clear, and not misleading, and intellectual property rights, if applicable, are protected. We ensure that the information and marketing materials we provided do not contain any misleading content to protect customers' interests.

#### Methods of Redress

The Group considers that product recall procedures are not applicable to its operation, as products are tested by customers before acceptance for shipment. Should products be rejected for shipment or complaints are received, the Group would communicate with the customer in concern, understand and investigate into the matter then formulate a solution for resolution of the matter which may involve modification of the product or re-production of the product depending on the actual situation.

### Privacy Matters

The Group is committed to protecting customer data and privacy information, and keeping business information confidential. Its employees are obligated to retain in confidence all information obtained during the course of their employment, including, but not limited to, trade secrets, know-how, customer information and personal data, supplier information and other confidential information. Training in this regard and proper information system security is provided to employees.

The Group has established internal policies that cover intellectual property and privacy protection. An internal policy which governs the collection, handling, and disclosure of clients' data has been developed and communicated to its staff. The Group has prohibited the use of any personal information of customers by other parties for direct marketing purposes if unlawful or without explicit and implicit consent of customers. To protect confidential information, IT systems are protected with password and periodically changed, and different access levels are also granted to employees based on their position to prevent any unauthorised access.

During the year, the Group was unaware of any material instances of non-compliance with relevant laws and regulations regarding advertising, health and safety, labeling and privacy matters. There are no current or pending regulatory actions or other litigation that is anticipated to have a significant impact on the Group.

#### **Customer Handling**

The Group values the feedback from its customers and ensures that customers feedbacks and complaints are addressed efficiently. Customers may lodge a formal complaint and the responsible department would respond accordingly, conduct internal investigations, propose suitable solutions to customers, and take corrective actions to settle the issue within a proposed timeframe. Our management would monitor the status of the complaint handling process to ensure that all complaints are handled promptly.

During the Reporting Year, the Group has received 22 (2021: 14) products and service related complaints, all complaints have been timely solved. There were no products sold or shipped (2021: Nil) subject to recalls for safety and health reasons during the Reporting Year.

### 4.3 Anti-Corruption

During the Reporting Year, the Group complied with all relevant laws and regulations relating to the prevention of bribery, extortion, fraud and money laundering, including but not limited to, the Prevention of Bribery Ordinance (Cap. 201 of the Laws of Hong Kong), and Criminal Law of the People's Republic of China (《中華人民共和國刑法》) and Anti-Money Laundering Law of the People's Republic of China (《中華人民共和國反洗錢法》), Anti-corruption Laws of Cambodia and Vietnam.

Anti-corruption measures and laws are enforced within the business area of the Group. The Group endeavors to maintain high moral standard and integrity, and forbids any forms of corruptions by setting out guidance in the Group's Code of Conducts. Whistleblowing policy is a good example of an anti-corruption, anti-fraud, and anti-malpractice policy followed by the Group which encourages reporting of any inappropriate behavior. The Group has a whistle-blowing policy in place to encourage employees to report any suspicious fraudulent activities. The Group intends to protect the whistle-blower from common concerns such as confidentiality and potential retaliation. Therefore, the employee(s) reporting in good faith under this procedure shall be assured of the protection against unfair termination or victimization, even if the reports are subsequently proved to be unsubstantiated. A full investigation will then be conducted by the management in confidential, disciplinary action will be applied to the employee involved upon confirmation of the occurrence, and further legal action may be taken depending on the nature and particular circumstances of each case.

The Group established anti-corruption policies to prohibit employees from receiving any advantages offered by customers, suppliers, colleagues, or other parties, while they are performing employee duties, and prohibit any activities involving conflicts of interest, bribery, extortion, fraud, and money laundering. In addition, we provide publications on anti-corruption practices to our directors and senior management personnel regularly. The Group closely monitors the regulatory development and will arrange relevant trainings for the Directors and its staff, where necessary. Also, fraud risk assessment is conducted annually and any internal control deficiencies identified are communicated to the Board and senior management. Financial control activities are documented and at a minimum cover control around cash disbursement, accounts receivable, accounts payable, and inventory management.

The Group is not aware of any complaints of corruption against the Group or any of the staff and there are no concluded legal cases regarding corrupt practices brought against the Group or its employees during the year ended 31 December 2022.

### 5. COMMUNITY

### 5.1 Community Investment

The ideology and outlook of the Group are to render the community with a good corporate citizen. The Group aims to identify the areas that require attention and hence act to engage with customers, employees, beneficiaries and the community at large, so that positive and long lasting results can be obtained. Moreover, the community is an integral part of the long lasting success of the Group. This necessitates the Group to be identified as a responsible corporate citizen. To portray that the Group acts in the sense of shared value, they inspire their employees to render support to the charitable organizations and also encourage them to participate in the charitable activities of the Group itself. It is notable to mention that the Group has also succeeded in imbibing a sense of responsibility among the staff members and their families towards society, the needy and particularly the physically disabled. Harmony, equality, and fairness are considered to lay the basis of such an attitude. This acts as an indicator of the active enthusiasm of the employees and their allegiance towards the organization. To mention an example is the case in Cambodia, wherein the employees were observed to participate in volunteering activities and donate bags to local students. Moreover, the Group endeavor to advocate support and care in the local community by encouraging employees to participate in various voluntary activities such as visiting the elderly and children with disabilities during festive occasions and holidays, supporting charitable hiking and walking events, and voluntary blood donation campaign for local blood centre to support life-saving initiatives in the PRC.

During the Reporting Year, the Group was involved in a number of social activities and community events in various aspects and donated approximately 1,700 bags (2021: 200 bags) in this regard. During the serious pandemic situation in Guangzhou in November 2022, the Group donated anti-epidemic materials to the front-line staff. Moreover, the Group has donated approximately USD5,200 to the community during the Reporting Year.

## **HKEX ESG REPORTING GUIDE CONTENT INDEX**

| Aspect                                      | Description   | Section(s)   | Remarks |
|---|---|--|---------|
| Environment A1 Emissions General Disclosure | Information on:   | Environment  |         |
|   | (a) the policies; and   |  |         |
|   | (a) the policios, and   |  |         |
|   | (b) compliance with relevant laws and regulations that have a significant impact on the issuer relating to air and greenhouse gas emissions, discharges into water and land, and generation of hazardous and non-hazardous waste. |  |         |
| KPI A1.1                                    | The types of emissions and respective emissions data.   | Air Emissions  |         |
| KPI A1.2                                    | Direct (Scope 1) and energy indirect (Scope 2) greenhouse gas emissions (in tonnes) and, where appropriate, intensity (e.g. per unit of production volume, per facility).   | GHG Emissions and<br>Energy Consumption              |         |
| KPI A1.3                                    | Total hazardous waste produced (in tonnes) and, where appropriate, intensity (e.g. per unit of production volume, per facility).  | Waste Management                                     |         |
| KPI A1.4                                    | Total non-hazardous waste produced (in tonnes) and, where appropriate, intensity (e.g. per unit of production volume, per facility).  | Waste Management                                     |         |
| KPI A1.5                                    | Description of emissions target(s) set and steps taken to achieve them.   | Air Emissions;<br>GHG Emissions;<br>Use of Resources |         |
| KPI A1.6                                    | Description of how hazardous and non-hazardous wastes are handled, and a description of reduction target(s) set and steps taken to achieve them.  | Waste management                                     |         |

| Aspect             | Description  | Section(s)   | Remarks |
|--------------------|--|--|---------|
| A2 Use of Resource | S  |  |         |
| General Disclosure | Policies on the efficient use of resources, including energy, water and other raw materials.   | Use of Resources   |         |
| KPI A2.1           | Direct and/or indirect energy consumption by type (e.g. electricity, gas or oil) in total (kWh in '000s) and intensity (e.g. per unit of production volume, per facility). | Use of Resources   |         |
| KPI A2.2           | Water consumption in total and intensity (e.g. per unit of production volume, per facility).   | Use of Resources   |         |
| KPI A2.3           | Description of energy use efficiency target(s) set and steps taken to achieve them.  | Use of Resources   |         |
| KPI A2.4           | Description of whether there is any issue in sourcing water that is fit for purpose, water efficiency initiatives and results achieved.                                    | Use of Resources   |         |
| KPI A2.5           | Total packaging material used for finished products (in tonnes) and, if applicable, with reference to per unit produced.   | Use of Resources   |         |
| A3 The Environment | and Natural Resources  |  |         |
| General Disclosure | Policies on minimizing the issuer's significant impact on the environment and natural resources.   | GHG Emissions; Use of resources; The Environmental and Natural Resources |         |
| KPI A3.1           | Description of the significant impacts of activities on the environment and natural resources and the actions taken to manage them.  | GHG Emissions; Use of resources; The Environmental and Natural Resources |         |
| A4 Climate Change  |  |  |         |
| General Disclosure | Policies on identification and mitigation of significant climate-related issues which have impacted, and those which may impact, the issuer.                               | Climate Change   |         |
| KPI A4.1           | Description of the significant climate-related issues which have impacted, and those which may impact the issuer, and the actions taken to manage them.                    | Climate Change   |         |

| Aspect                     | Description   | Section(s)                             | Remarks |
|----------------------------|---|--|---------|
| B. Social<br>B1 Employment |   |  |         |
| General Disclosure         | Information on:   | Labour Practices;<br>Employment        |         |
|                            | (a) the policies; and   |  |         |
|                            | (b) compliance with relevant laws and regulations that have a significant impact on the issuer relating to compensation and dismissal, recruitment and promotion, working hours, rest periods, equal opportunity, diversity, anti-discrimination, and other benefits and welfare. |  |         |
| KPI B1.1                   | Total workforce by gender, employment type (for example, full- or part-time), age group and geographical region.  | Labour Practices;<br>Employment        |         |
| KPI B1.2                   | Employee turnover rate by gender, age group and geographical region.  | Labour Practices;<br>Employment        |         |
| B2 Health and Safet        | у   |  |         |
| General Disclosure         | Information on:   | Health and Safety                      |         |
|                            | (a) the policies; and   |  |         |
|                            | (b) compliance with relevant laws and regulations that have a significant impact on the issuer relating to providing a safe working environment and protecting employees from occupational hazards.   |  |         |
| KPI B2.1                   | Number and rate of work-related fatalities occurred in each of the past three years including the Reporting Year.   | Health and Safety                      |         |
| KPI B2.2<br>KPI B2.3       | Lost days due to work injury.  Description of occupational health and safety measures adopted, how they are implemented and monitored.  | Health and Safety<br>Health and Safety |         |

| Aspect              | Desc            | ription  | Section(s)               | Remarks |
|---------------------|-----------------|--|--------------------------|---------|
| B3 Development and  | l Traini        | ng   |                          |         |
| General Disclosure  |                 | es on improving employees' knowledge and for discharging duties at work.   | Development and Training |         |
| KPI B3.1            | and e           | percentage of employees trained by gender employee category (e.g. senior management, e management).  | Development and Training |         |
| KPI B3.2            |                 | verage training hours completed per employee nder and employee category.   | Development and Training |         |
| B4 Labour Standards | 3               |  |                          |         |
| General Disclosure  | Inform          | nation on:   | Labour Standards         |         |
|                     | (a)             | the policies; and  |                          |         |
|                     | (b)             | compliance with relevant laws and regulations that have a significant impact on the issuer relating to preventing child and forced labour.       |                          |         |
| KPI B4.1            |                 | ription of measures to review employment ces to avoid child and forced labour.   | Labour Standards         |         |
| KPI B4.2            |                 | ription of steps taken to eliminate such ces when discovered.  | Labour Standards         |         |
| B5 Supply Chain Mar | nagem           | ent  |                          |         |
| General Disclosure  |                 | es on managing environmental and social risks supply chain.  | Supply Chain Management  |         |
| KPI B5.1            | Numb            | per of suppliers by geographical region.   | Supply Chain Management  |         |
| KPI B5.2            | suppl<br>are be | ription of practices relating to engaging ters, number of suppliers where the practices being implemented, how they are implemented nonitored.   | Supply Chain Management  |         |
| KPI B5.3            | enviro          | pription of practices used to identify commental and social risks along the supply and how they are implemented and ored.                        | Supply Chain Management  |         |
| KPI B5.4            | enviro<br>when  | pription of practices used to promote commentally preferable products and services a selecting suppliers, and how they are mented and monitored. | Supply Chain Management  |         |

| Aspect                                       | Description   | Section(s)             | Remarks |
|--|---|------------------------|---------|
| B6 Product Respons<br>General Disclosure     | Information on:  (a) the policies; and  | Product Responsibility |         |
|  | (b) compliance with relevant laws and regulations that have a significant impact on the issuer relating to health and safety, advertising, labelling and privacy matters relating to products and services provided and methods of redress. |                        |         |
| KPI B6.1                                     | Percentage of total products sold or shipped subject to recalls for safety and health reasons.  | Product Responsibility |         |
| KPI B6.2                                     | Number of products and service related complaints received and how they are dealt with.   | Product Responsibility |         |
| KPI B6.3                                     | Description of practices relating to observing and protecting intellectual property rights.   | Product Responsibility |         |
| KPI B6.4                                     | Description of quality assurance process and recall procedures.   | Product Responsibility |         |
| KPI B6.5                                     | Description of consumer data protection and privacy policies, how they are implemented and monitored.   | Product Responsibility |         |
| <b>B7 Anti-corruption</b> General Disclosure | Information on:   | Anti-corruption        |         |
|  | (a) the policies; and   |                        |         |
|  | (b) compliance with relevant laws and<br>regulations that have a significant impact on<br>the issuer relating to bribery, extortion, fraud<br>and money laundering.   |                        |         |
| KPI B7.1                                     | Number of concluded legal cases regarding corrupt practices brought against the issuer or its employees during the Reporting Year and the outcomes of the cases.  | Anti-corruption        |         |
| KPI B7.2                                     | Description of preventive measures, how they are implemented and monitored.   | Anti-corruption        |         |
| KPI B7.3                                     | Description of anti-corruption training provided to directors and staff.  | Anti-corruption        |         |

| Aspect             | Description   | Section(s)           | Remarks |
|--------------------|---|----------------------|---------|
| B8 Community Inves | etment  |                      |         |
| General Disclosure | Policies on community engagement to understand<br>the needs of the communities where the issuer<br>operates and to ensure its activities take into<br>consideration the communities' interests. | Community Investment |         |
| KPI B8.1           | Focus areas of contribution (e.g. education, environmental concerns, labour needs, health, culture, sport).   | Community Investment |         |
| KPI B8.2           | Resources contributed (e.g. money or time) to the   | Community Investment |         |



### To the shareholders of Prosperous Industrial (Holdings) Limited

(Incorporated in the Cayman Islands with limited liability)

### **OPINION**

We have audited the consolidated financial statements of Prosperous Industrial (Holdings) Limited (the "Company") and its subsidiaries (the "Group") set out on pages 83 to 162, which comprise the consolidated statement of financial position as at 31 December 2022, and the consolidated statement of profit or loss and other comprehensive income, the consolidated statement of changes in equity and the consolidated statement of cash flows for the year then ended, and notes to the consolidated financial statements, including a summary of significant accounting policies.

In our opinion, the consolidated financial statements give a true and fair view of the consolidated financial position of the Group as at 31 December 2022, and of its consolidated financial performance and its consolidated cash flows for the year then ended in accordance with Hong Kong Financial Reporting Standards ("HKFRSs") issued by the Hong Kong Institute of Certified Public Accountants ("HKICPA") and have been properly prepared in compliance with the disclosure requirements of the Hong Kong Companies Ordinance.

### **BASIS FOR OPINION**

We conducted our audit in accordance with Hong Kong Standards on Auditing ("HKSAs") issued by the HKICPA. Our responsibilities under those standards are further described in the *Auditor's responsibilities for the audit of the consolidated financial statements* section of our report. We are independent of the Group in accordance with the HKICPA's *Code of Ethics for Professional Accountants* (the "Code"), and we have fulfilled our other ethical responsibilities in accordance with the Code. We believe that the audit evidence we have obtained is sufficient and appropriate to provide a basis for our opinion.

## **KEY AUDIT MATTERS**

Key audit matters are those matters that, in our professional judgement, were of most significance in our audit of the consolidated financial statements of the current period. These matters were addressed in the context of our audit of the consolidated financial statements as a whole, and in forming our opinion thereon, and we do not provide a separate opinion on these matters. For each matter below, our description of how our audit addressed the matter is provided in that context.

We have fulfilled the responsibilities described in the *Auditor's responsibilities for the audit of the consolidated financial statements* section of our report, including in relation to these matters. Accordingly, our audit included the performance of procedures designed to respond to our assessment of the risks of material misstatement of the consolidated financial statements. The results of our audit procedures, including the procedures performed to address the matters below, provide the basis for our audit opinion on the accompanying consolidated financial statements.

## **KEY AUDIT MATTERS** (continued)

### Key audit matter

#### Income tax estimation

The Group operates in a number of countries or jurisdictions where income tax regulations and practices are different. In addition, the Group may be subject to enquiries or tax audits from time to time by tax authorities on a range of tax matters during the normal course of business. These result in complexities of the Group's income tax provision estimation.

The estimation of income tax provision was complex and involved significant management judgement to determine whether the Group's income was subject to tax and the applicable tax rates for these transactions, taking into consideration the relevant tax regulations, interpretations and practices prevailing in the jurisdictions in which the Group operates.

Given the complexity and judgemental nature of the income tax provision, we considered this a key audit matter.

Related disclosures are included in notes 2.4, 3, 11 and 21 to the consolidated financial statements.

### How our audit addressed the key audit matter

As part of our audit procedures, we obtained an understanding of and evaluated the assumptions used by management in the estimation of the Group's income tax provision, with the assistance of our internal tax specialists. We also checked the latest correspondence with the related tax authorities and assessed the adequacy of the related disclosures in the notes to the consolidated financial statements.

### OTHER INFORMATION INCLUDED IN THE ANNUAL REPORT

The directors of the Company are responsible for the other information. The other information comprises the information included in the Annual Report, other than the consolidated financial statements and our auditor's report thereon.

Our opinion on the consolidated financial statements does not cover the other information and we do not express any form of assurance conclusion thereon.

In connection with our audit of the consolidated financial statements, our responsibility is to read the other information and, in doing so, consider whether the other information is materially inconsistent with the consolidated financial statements or our knowledge obtained in the audit or otherwise appears to be materially misstated. If, based on the work we have performed, we conclude that there is a material misstatement of this other information, we are required to report that fact. We have nothing to report in this regard.

# RESPONSIBILITIES OF THE DIRECTORS FOR THE CONSOLIDATED FINANCIAL STATEMENTS

The directors of the Company are responsible for the preparation of the consolidated financial statements that give a true and fair view in accordance with HKFRSs issued by the HKICPA and the disclosure requirements of the Hong Kong Companies Ordinance, and for such internal control as the directors determine is necessary to enable the preparation of consolidated financial statements that are free from material misstatement, whether due to fraud or error.

In preparing the consolidated financial statements, the directors of the Company are responsible for assessing the Group's ability to continue as a going concern, disclosing, as applicable, matters related to going concern and using the going concern basis of accounting unless the directors of the Company either intend to liquidate the Group or to cease operations or have no realistic alternative but to do so.

The directors of the Company are assisted by the Audit Committee in discharging their responsibilities for overseeing the Group's financial reporting process.

# AUDITOR'S RESPONSIBILITIES FOR THE AUDIT OF THE CONSOLIDATED FINANCIAL STATEMENTS

Our objectives are to obtain reasonable assurance about whether the consolidated financial statements as a whole are free from material misstatement, whether due to fraud or error, and to issue an auditor's report that includes our opinion. Our report is made solely to you, as a body, and for no other purpose. We do not assume responsibility towards or accept liability to any other person for the contents of this report.

Reasonable assurance is a high level of assurance, but is not a guarantee that an audit conducted in accordance with HKSAs will always detect a material misstatement when it exists. Misstatements can arise from fraud or error and are considered material if, individually or in the aggregate, they could reasonably be expected to influence the economic decisions of users taken on the basis of these consolidated financial statements.

As part of an audit in accordance with HKSAs, we exercise professional judgement and maintain professional scepticism throughout the audit. We also:

- Identify and assess the risks of material misstatement of the consolidated financial statements, whether due to fraud or error, design and perform audit procedures responsive to those risks, and obtain audit evidence that is sufficient and appropriate to provide a basis for our opinion. The risk of not detecting a material misstatement resulting from fraud is higher than for one resulting from error, as fraud may involve collusion, forgery, intentional omissions, misrepresentations, or the override of internal control.
- Obtain an understanding of internal control relevant to the audit in order to design audit procedures that are appropriate in the circumstances, but not for the purpose of expressing an opinion on the effectiveness of the Group's internal control.
- Evaluate the appropriateness of accounting policies used and the reasonableness of accounting estimates and related disclosures made by the directors.
- Conclude on the appropriateness of the directors' use of the going concern basis of accounting and, based on the audit evidence obtained, whether a material uncertainty exists related to events or conditions that may cast significant doubt on the Group's ability to continue as a going concern. If we conclude that a material uncertainty exists, we are required to draw attention in our auditor's report to the related disclosures in the consolidated financial statements or, if such disclosures are inadequate, to modify our opinion. Our conclusions are based on the audit evidence obtained up to the date of our auditor's report. However, future events or conditions may cause the Group to cease to continue as a going concern.
- Evaluate the overall presentation, structure and content of the consolidated financial statements, including the
  disclosures, and whether the consolidated financial statements represent the underlying transactions and events
  in a manner that achieves fair presentation.

# AUDITOR'S RESPONSIBILITIES FOR THE AUDIT OF THE CONSOLIDATED FINANCIAL STATEMENTS (continued)

• Obtain sufficient appropriate audit evidence regarding the financial information of the entities or business activities within the Group to express an opinion on the consolidated financial statements. We are responsible for the direction, supervision and performance of the group audit. We remain solely responsible for our audit opinion.

We communicate with the Audit Committee regarding, among other matters, the planned scope and timing of the audit and significant audit findings, including any significant deficiencies in internal control that we identify during our audit.

We also provide the Audit Committee with a statement that we have complied with relevant ethical requirements regarding independence and to communicate with them all relationships and other matters that may reasonably be thought to bear on our independence, and where applicable, actions taken to eliminate threats or safeguards applied.

From the matters communicated with the Audit Committee, we determine those matters that were of most significance in the audit of the consolidated financial statements of the current period and are therefore the key audit matters. We describe these matters in our auditor's report unless law or regulation precludes public disclosure about the matter or when, in extremely rare circumstances, we determine that a matter should not be communicated in our report because the adverse consequences of doing so would reasonably be expected to outweigh the public interest benefits of such communication.

The engagement partner on the audit resulting in this independent auditor's report is Chung Yuk Man.

## **Ernst & Young**

Certified Public Accountants 27/F, One Taikoo Place 979 King's Road Quarry Bay Hong Kong

29 March 2023

# Consolidated Statement of Profit or Loss and Other Comprehensive Income

|  | Notes       | 2022<br>US\$'000  | 2021<br>US\$'000  |
|--|-------------|---|---|
| REVENUE Cost of sales  | 5           | 218,188<br>(177,596)  | 146,673<br>(115,406)  |
| Gross profit Other income and gains, net Selling and distribution expenses Administrative expenses Other expenses, net Finance costs                             | 6           | 40,592<br>3,831<br>(12,240)<br>(16,530)<br>(3,321)<br>(464) | 31,267<br>1,765<br>(11,247)<br>(17,125)<br>(2,954)<br>(561) |
| PROFIT BEFORE TAX Income tax credit/(expense)  | 8<br>11     | 11,868<br>(1,523)   | 1,145<br>2,757  |
| PROFIT FOR THE YEAR ATTRIBUTABLE TO SHAREHOLDERS OF THE COMPANY  |             | 10,345  | 3,902   |
| OTHER COMPREHENSIVE INCOME/(LOSS)  |             |   |   |
| Other comprehensive income/(loss) that may be reclassified to profit or loss in subsequent periods:  - Exchange differences on translation of foreign operations |             | (3,356)   | 872_  |
| Other comprehensive income that will not be reclassified to profit or loss in subsequent periods:  Defined benefit plan  |             |   |   |
| <ul><li>Actuarial gain</li><li>Income tax effect</li></ul>   | 27(a)<br>26 | 99<br>(17)  | 76<br>(13)  |
|  |             | 82  | 63  |
| Net other comprehensive income that will not be reclassified to profit or loss in subsequent periods   |             | 82  | 63  |
| OTHER COMPREHENSIVE INCOME/(LOSS) FOR THE YEAR, NET OF INCOME TAX  |             | (3,274)   | 935   |
| TOTAL COMPREHENSIVE INCOME FOR THE YEAR ATTRIBUTABLE TO SHAREHOLDERS OF THE COMPANY  |             | 7,071   | 4,837   |
| EARNINGS PER SHARE ATTRIBUTABLE TO SHAREHOLDERS OF THE COMPANY   | 13          |   |   |
| Basic and diluted (US cent)  |             | 0.92  | 0.35  |

# Consolidated Statement of Financial Position

31 December 2022

|   | Notes    | 2022<br>US\$'000 | 2021<br>US\$'000 |
|---|----------|------------------|------------------|
| NON CURRENT ACCETS  |          |                  |                  |
| NON-CURRENT ASSETS  | 4.4      | 10 470           | 17.010           |
| Property, plant and equipment Investment properties                 | 14<br>15 | 16,478<br>9,649  | 17,910<br>10,399 |
| Right-of-use assets   | 16(a)    | 16,400           | 19,560           |
| Intangible assets   | 17       | 178              | 216              |
| Equity investments at fair value through other comprehensive income | 18       | 2,102            | 2                |
| Prepayments, deposits and other receivables                         | 21       | 1,649            | 1,338            |
| Financial assets at fair value through profit or loss               | 22       | _                | 4,344            |
| Deferred tax assets   | 26       | 202              | 467              |
|   |          |                  |                  |
| Total non-current assets  |          | 46,658           | 54,236           |
|   |          | ,                |                  |
| CURRENT ASSETS  |          |                  |                  |
| Inventories   | 19       | 43,744           | 38,827           |
| Trade receivables   | 20       | 41,883           | 35,338           |
| Prepayments, deposits and other receivables                         | 21       | 8,880            | 8,623            |
| Financial assets at fair value through profit or loss               | 22       | 4,592            | 3,073            |
| Income tax recoverable  |          | 32               | 71               |
| Cash and bank balances  | 23       | 44,042           | 50,613           |
|   |          |                  |                  |
| Total current assets  |          | 143,173          | 136,545          |
|   |          | ,                | <u> </u>         |
| CURRENT LIABILITIES   |          |                  |                  |
| Trade and bills payables  | 24       | 20,502           | 20,315           |
| Other payables and accruals   | 25       | 12,399           | 13,433           |
| Lease liabilities   | 16(b)    | 1,514            | 2,254            |
| Income tax payables   |          | 8,425            | 7,970            |
|   |          |                  |                  |
| Total current liabilities   |          | 42,840           | 43,972           |
|   |          |                  | · · ·            |
| NET CURRENT ASSETS  |          | 100,333          | 92,573           |
|   |          |                  | 32,0.3           |
| TOTAL ASSETS LESS CURRENT LIABILITIES                               |          | 146,991          | 146,809          |
|   |          | ,                |                  |

# Consolidated Statement of Financial Position

31 December 2022

|                               | Notes | 2022<br>US\$'000 | 2021<br>US\$'000 |
|-------------------------------|-------|------------------|------------------|
| NON-CURRENT LIABILITIES       |       |                  |                  |
| Other payables and accruals   | 25    | 132              | 186              |
| Defined benefit obligations   | 27(a) | 248              | 510              |
| Lease liabilities             | 16(b) | 3,615            | 5,284            |
| Deferred tax liabilities      | 26    | 1,378            | 1,285            |
|                               |       |                  |                  |
| Total non-current liabilities |       | 5,373            | 7,265            |
|                               |       |                  |                  |
| Net assets                    |       | 141,618          | 139,544          |
|                               |       |                  |                  |
| EQUITY                        |       |                  |                  |
| Share capital                 | 28    | 1,436            | 1,436            |
| Reserves                      | 30(a) | 140,182          | 138,108          |
|                               |       |                  |                  |
| Total equity                  |       | 141,618          | 139,544          |

Yeung Shu Kin
Director

Yeung Shu Kai
Director

# Consolidated Statement of Changes in Equity

|  |          |                              |   | Attr                     | ibutable to                                       | shareholders           | of the Comp                        | oany  |                                      |                                  |
|--|----------|------------------------------|---|--------------------------|---|------------------------|------------------------------------|---|--------------------------------------|----------------------------------|
|  | Note     | Share<br>capital<br>US\$'000 | Share<br>premium<br>account<br>US\$'000 | Capital reserve US\$'000 | Defined<br>benefit<br>plan<br>reserve<br>US\$'000 | Exchange               | Asset revaluation reserve US\$'000 | Statutory<br>reserves<br>US\$'000<br>(note 30(c)) | Retained profits US\$'000            | Total<br>equity<br>US\$'000      |
| Year ended 31 December 2022  |          |                              |   |                          |   |                        |                                    |   |                                      |                                  |
| At 1 January 2022 Profit for the year Other comprehensive income/(loss) for the year: Exchange differences on translation                      |          | 1,436<br>-                   | 28,633*                                 | 19,052*<br>-             | 500*<br>-   | 3,778*<br>-            | 3,910*<br>-                        | 309*<br>-   | 81,926*<br>10,345                    | 139,544<br>10,345                |
| of foreign operations  Actuarial gain of a defined benefit   |          | -                            | -                                       | -                        | -   | (3,356)                | -                                  | -   | -                                    | (3,356)                          |
| plan, net of income tax  |          | -                            |   | -                        | 82  | -                      | -                                  | -   |                                      | 82                               |
| Total comprehensive income/(loss) for the year Transfer from retained profits Final 2021 dividend Special 2021 dividend                        | 12<br>12 | -<br>-<br>-                  | -<br>-<br>-                             | -<br>-<br>-              | 82<br>-<br>-                                      | (3,356)<br>-<br>-<br>- | -<br>-<br>-                        | -<br>22<br>-                                      | 10,345<br>(22)<br>(1,428)<br>(3,569) | 7,071<br>-<br>(1,428)<br>(3,569) |
|  |          |                              |   |                          |   |                        |                                    |   |                                      |                                  |
| At 31 December 2022  |          | 1,436                        | 28,633*                                 | 19,052*                  | 582*  | 422*                   | 3,910*                             | 331*  | 87,252*                              | 141,618                          |
| Year ended 31 December 2021 At 1 January 2021 Profit for the year Other comprehensive income for the year: Exchange differences on translation |          | 1,436                        | 28,633<br>-                             | 19,052<br>-              | 437<br>-  | 2,906                  | 3,910<br>-                         | 301<br>-  | 88,130<br>3,902                      | 144,805<br>3,902                 |
| of foreign operations  Actuarial gain of a defined benefit   |          | -                            | -                                       | _                        | -   | 872                    | -                                  | -   | -                                    | 872                              |
| plan, net of income tax  |          | -                            | -                                       | -                        | 63  | -                      | -                                  | -   | _                                    | 63                               |
| Total comprehensive income<br>for the year<br>Transfer from retained profits<br>Final 2020 dividend<br>Special 2020 dividend                   | 12<br>12 | -<br>-<br>-<br>-             | -<br>-<br>-<br>-                        | -<br>-<br>-<br>-         | 63<br>-<br>-                                      | 872<br>-<br>-          | -<br>-<br>-                        | -<br>8<br>-                                       | 3,902<br>(8)<br>(1,443)<br>(8,655)   | 4,837<br>-<br>(1,443)<br>(8,655) |
| At 31 December 2021  |          | 1,436                        | 28,633*                                 | 19,052*                  | 500*  | 3,778*                 | 3,910*                             | 309*  | 81,926*                              | 139,544                          |

<sup>\*</sup> These reserve accounts comprise the consolidated reserves of US\$140,182,000 (2021: US\$138,108,000) in the consolidated statement of financial position as at 31 December 2022.

# **Consolidated Statement of Cash Flows**

|   | Notes | 2022<br>US\$'000 | 2021<br>US\$'000 |
|---|-------|------------------|------------------|
| CASH FLOWS FROM OPERATING ACTIVITIES  |       |                  |                  |
| Profit before tax   |       | 11,868           | 1,145            |
| Adjustments for:  |       | ,                | •                |
| Interest income   | 6     | (418)            | (410)            |
| Finance costs   |       | 464              | 561              |
| Depreciation of property, plant and equipment   | 8     | 3,072            | 3,651            |
| Depreciation of right-of-use assets   | 8     | 2,641            | 2,783            |
| Amortisation of intangible assets   | 8     | 151              | 189              |
| Loss on disposal/write-off of items of property,  | 8     |                  |                  |
| plant and equipment, net  |       | 14               | 18               |
| Gain on termination of leases   | 8     | (115)            | _                |
| Impairment/(write-back of impairment) of trade receivables                                  | 8     | 144              | (30)             |
| Write-off of intangible assets  | 8     |                  | 86               |
| Change in fair value of investment properties   | 8     | (129)            | (93)             |
| Change in fair value of financial assets at fair value through                              | 8     | 0.550            | 0.000            |
| profit or loss  | 0     | 2,570            | 2,300            |
| Impairment/(write-back of impairment) of obsolete inventories                               | 8     | 932              | (812)            |
|   |       |                  |                  |
|   |       | 21,194           | 9,388            |
| Increase in inventories   |       | (5,857)          | (14,744)         |
| Increase in trade receivables   |       | (6,696)          | (8,896)          |
| Increase in prepayments, deposits and other receivables                                     |       | (602)            | (1,644)          |
| Increase in trade and bills payables  |       | 195              | 6,048            |
| Increase/(decrease) in other payables and accruals  Decrease in defined benefit obligations |       | (1,061)          | 1,380            |
| Decrease in defined benefit obligations   |       | (113)            | (42)             |
|   |       | 7.000            | (0.510)          |
| Cash generated from/(used in) operations  |       | 7,060            | (8,510)          |
| Income tax paid   |       | (665)            | (615)            |
|   |       |                  | (0.10=)          |
| Net cash flows from/(used in) operating activities  |       | 6,395            | (9,125)          |
|   |       |                  |                  |
| CASH FLOWS FROM INVESTING ACTIVITIES  |       |                  |                  |
| Purchases of items of property, plant and equipment   |       | (2,527)          | (887)            |
| Proceeds from disposal of items of property, plant and equipment                            |       | 93               | 233              |
| Additions to intangible assets  |       | (124)            | (391)            |
| Decrease in time deposits with maturity of more than  |       | 0.010            | 00.000           |
| three months when acquired  |       | 2,618            | 32,368           |
| Increase in financial assets at fair value through other comprehensiv                       | е     | (2.100)          |                  |
| income  Decrease/(increase) in financial assets at fair value through profit or l           | 000   | (2,100)<br>255   | (9,717)          |
| Interest received   | 000   | 418              | (9,717)          |
| Intorest received   |       | 410              | 410              |
| Not each flows from/(wood in) investing activities  |       | (4.067)          | 00.016           |
| Net cash flows from/(used in) investing activities  |       | (1,367)          | 22,016           |

# **Consolidated Statement of Cash Flows**

|  | Note     | 2022<br>US\$'000             | 2021<br>US\$'000             |
|--|----------|------------------------------|------------------------------|
| CASH FLOWS FROM FINANCING ACTIVITIES Finance costs paid Principal portion of lease payments Dividends paid   |          | (464)<br>(1,971)<br>(4,997)  | (561)<br>(2,131)<br>(10,098) |
| Total cash flows used in financing activities  |          | (7,432)                      | (12,790)                     |
| NET INCREASE/(DECREASE) IN CASH AND CASH EQUIVALENTS Cash and cash equivalents at beginning of year Effect of foreign exchange rate changes, net                         |          | (2,404)<br>40,683<br>(1,549) | 101<br>40,225<br>357         |
| CASH AND CASH EQUIVALENTS AT END OF YEAR   |          | 36,730                       | 40,683                       |
| ANALYSIS OF BALANCES OF CASH AND CASH EQUIVALENTS Cash and bank balances other than time deposits Time deposits  | 23<br>23 | 25,381<br>18,661             | 40,683<br>9,930              |
| Cash and bank balances as stated in the consolidated statement of financial position  Less: Time deposits with original maturity of more than three months when acquired |          | 44,042<br>(7,312)            | 50,613                       |
| Cash and cash equivalents as stated in the consolidated statement of cash flows  |          | 36,730                       | 40,683                       |

31 December 2022

## 1. CORPORATE AND GROUP INFORMATION

Prosperous Industrial (Holdings) Limited (the "**Company**") is a limited liability company incorporated in the Cayman Islands. The registered office address of the Company is Cricket Square, Hutchins Drive, P.O. Box 2681, Grand Cayman, KY1-1111, Cayman Islands, and the principal place of business of the Company is located at Unit 1–2, 1/F, Join-In Hang Sing Centre, 71–75 Container Port Road, Kwai Chung, New Territories, Hong Kong.

The Company is an investment holding company. During the year, the Company and its subsidiaries (collectively, the "**Group**") were principally involved in the manufacturing and sale of sport bags, handbags and luggage bags.

In the opinion of the directors of the Company, the immediate holding company and the ultimate holding company of the Company is Prosperous Holdings (Overseas) Limited, which was incorporated in the British Virgin Islands (the "BVI").

#### Information about principal subsidiaries

Particulars of the Company's principal subsidiaries as at 31 December 2022 are as follows:

|  | Place of incorporation/ registration and                 | Nominal value<br>of issued and<br>paid-up/<br>registered | Percentage of equity attributable to the Company |          |   |
|--|--|--|--|----------|---|
| Company name                                       | operations   | capital  | Direct   | Indirect | Principal activities  |
| Glorieux International (H.K.) Limited              | Hong Kong  | HK\$1  | 100  | -        | Provision of raw material<br>sourcing services and trading<br>of sport bags, handbags and<br>luggage bags     |
| 廣州澤榮旅行用品有限公司^                                      | People's Republic<br>of China ("PRC")/<br>Mainland China | HK\$92,000,000   | -  | 100      | Bag product development<br>and design and property<br>investment  |
| Starite International Vietnam Limited              | Vietnam  | US\$2,500,000  | -  | 100      | Manufacturing and sale of sport bags, handbags and luggage bags   |
| 東莞澤榮箱包有限公司^  | PRC/Mainland<br>China                                    | HK\$27,000,000   | -  | 100      | Manufacturing and sale of sport<br>bags, handbags and luggage<br>bags   |
| Starite (Cambodia) Co., Ltd                        | Cambodia   | US\$10,000,000   | -  | 100      | Manufacturing and sale of sport bags, handbags and luggage bags   |
| Prosperous Enterprises (Taiwan)<br>Limited ("PEL") | Taiwan   | NTD30,000,000  | 100  | -        | Provision of raw material<br>sourcing services and retail<br>sale of sport bags, handbags<br>and luggage bags |

<sup>^</sup> Registered as wholly-foreign-owned enterprises under PRC Law

The above table lists the subsidiaries of the Company which, in the opinion of the directors of the Company, principally affected the results for the year or formed a substantial portion of the net assets of the Group. To give details of other subsidiaries would, in the opinion of the directors of the Company, result in particulars of excessive length.

31 December 2022

### 2.1 BASIS OF PREPARATION

These financial statements have been prepared in accordance with Hong Kong Financial Reporting Standards ("HKFRSs") (which include all Hong Kong Financial Reporting Standards, Hong Kong Accounting Standards ("HKASs") and Interpretations) issued by the Hong Kong Institute of Certified Public Accountants ("HKICPA"), accounting principles generally accepted in Hong Kong and the disclosure requirements of the Hong Kong Companies Ordinance. They have been prepared under the historical cost convention, except for (i) equity investments at fair value through other comprehensive income; (ii) defined benefit obligations; (iii) investment properties; and (iv) financial assets at fair value through profit or loss which have been measured at fair value. These financial statements are presented in United States dollar ("US\$") and all values are rounded to the nearest thousand except when otherwise indicated.

#### Basis of consolidation

The consolidated financial statements include the financial statements of the Group for the year ended 31 December 2022. A subsidiary is an entity (including a structured entity), directly or indirectly, controlled by the Company. Control is achieved when the Group is exposed, or has rights, to variable returns from its involvement with the investee and has the ability to affect those returns through its power over the investee (i.e., existing rights that give the Group the current ability to direct the relevant activities of the investee).

Generally, there is a presumption that a majority of voting rights results in control. When the Company has, directly or indirectly, less than a majority of the voting or similar rights of an investee, the Group considers all relevant facts and circumstances in assessing whether it has power over an investee, including:

- (a) the contractual arrangement with the other vote holders of the investee;
- (b) rights arising from other contractual arrangements; and
- (c) the Group's voting rights and potential voting rights.

The financial statements of the subsidiaries are prepared for the same reporting period as the Company, using consistent accounting policies. The results of subsidiaries are consolidated from the date on which the Group obtains control, and continue to be consolidated until the date that such control ceases.

Profit or loss and each component of other comprehensive income are attributed to the shareholders of the Company. All intra-group assets and liabilities, equity, income, expenses and cash flows relating to transactions between members of the Group are eliminated in full on consolidation.

The Group reassesses whether or not it controls an investee if facts and circumstances indicate that there are changes to one or more of the three elements of control described above. A change in the ownership interest of a subsidiary, without a loss of control, is accounted for as an equity transaction.

31 December 2022

## 2.1 BASIS OF PREPARATION (continued)

### Basis of consolidation (continued)

If the Group loses control over a subsidiary, it derecognises (i) the assets (including goodwill) and liabilities of the subsidiary, (ii) the carrying amount of any non-controlling interest and (iii) the cumulative translation differences recorded in equity; and recognises (i) the fair value of the consideration received, (ii) the fair value of any investment retained and (iii) any resulting surplus or deficit in profit or loss. The Group's share of components previously recognised in other comprehensive income is reclassified to profit or loss or retained profits, as appropriate, on the same basis as would be required if the Group had directly disposed of the related assets or liabilities.

#### 2.2 CHANGES IN ACCOUNTING POLICIES AND DISCLOSURES

The Group has adopted the following revised HKFRSs for the first time for the current year's financial statements.

Amendments to HKFRS 3 Reference to the Conceptual Framework

Amendments to HKAS 16 Property, Plant and Equipment: Proceeds before Intended

Use

Amendments to HKAS 37 Onerous Contracts – Cost of Fulfilling a Contract

Annual Improvements to HKFRSs 2018–2020 Amendments to HKFRS 1, HKFRS 9, Illustrative Examples

accompanying HKFRS 16, and HKAS 41

The nature and the impact of amendments to HKFRSs that are applicable to the Group are described below:

(a) Amendments to HKFRS 3 replace a reference to the previous Framework for the Preparation and Presentation of Financial Statements with a reference to the Conceptual Framework for Financial Reporting (the "Conceptual Framework") issued in June 2018 without significantly changing its requirements. The amendments also add to HKFRS 3 an exception to its recognition principle for an entity to refer to the Conceptual Framework to determine what constitutes an asset or a liability. The exception specifies that, for liabilities and contingent liabilities that would be within the scope of HKAS 37 or HK(IFRIC)-Int 21 if they were incurred separately rather than assumed in a business combination, an entity applying HKFRS 3 should refer to HKAS 37 or HK(IFRIC)-Int 21 respectively instead of the Conceptual Framework. Furthermore, the amendments clarify that contingent assets do not qualify for recognition at the acquisition date. The Group has applied the amendments prospectively to business combinations that occurred on or after 1 January 2022. As there were no business combination during the year, the amendments did not have any impact on the financial position and performance of the Group.

31 December 2022

## 2.2 CHANGES IN ACCOUNTING POLICIES AND DISCLOSURES (continued)

- (b) Amendments to HKAS 16 prohibit an entity from deducting from the cost of an item of property, plant and equipment any proceeds from selling items produced while bringing that asset to the location and condition necessary for it to be capable of operating in the manner intended by management. Instead, an entity recognises the proceeds from selling any such items, and the cost of those items as determined by HKAS 2 *Inventories*, in profit or loss. The Group has applied the amendments retrospectively to items of property, plant and equipment made available for use on or after 1 January 2021. Since there was no sale of items produced prior to the property, plant and equipment being available for use, the amendments did not have any impact on the financial position or performance of the Group.
- (c) Amendments to HKAS 37 clarify that for the purpose of assessing whether a contract is onerous under HKAS 37, the cost of fulfilling the contract comprises the costs that relate directly to the contract. Costs that relate directly to a contract include both the incremental costs of fulfilling that contract (e.g., direct labour and materials) and an allocation of other costs that relate directly to fulfilling that contract (e.g., an allocation of the depreciation charge for an item of property, plant and equipment used in fulfilling the contract as well as contract management and supervision costs). General and administrative costs do not relate directly to a contract and are excluded unless they are explicitly chargeable to the counterparty under the contract. The Group has applied the amendments prospectively to contracts for which it has not yet fulfilled all its obligations at 1 January 2022 and no onerous contracts were identified. Therefore, the amendments did not have any impact on the financial position or performance of the Group.
- (d) Annual Improvements to HKFRSs 2018–2020 sets out amendments to HKFRS 1, HKFRS 9, Illustrative Examples accompanying HKFRS 16, and HKAS 41. Details of the amendment that is applicable to the Group are as follows:
  - HKFRS 9 Financial Instruments: clarifies the fees that an entity includes when assessing whether the terms of a new or modified financial liability are substantially different from the terms of the original financial liability. These fees include only those paid or received between the borrower and the lender, including fees paid or received by either the borrower or lender on the other's behalf. The Group has applied the amendment prospectively from 1 January 2022. As there was no modification or exchange of the Group's financial liabilities during the year, the amendment did not have any impact on the financial position or performance of the Group.

31 December 2022

#### ISSUED BUT NOT YET EFFECTIVE HONG KONG FINANCIAL REPORTING 2.3 **STANDARDS**

The Group has not applied the following new and revised HKFRSs, that have been issued but are not yet effective, in these financial statements.

Amendments to HKFRS 10 and HKAS 28 (2011)

Sale or Contribution of Assets between an Investor and its

Associate or Joint Venture3

Amendments to HKFRS 16

Lease Liability in a Sale and Leaseback<sup>2</sup>

HKFRS 17

Insurance Contracts1 Insurance Contracts<sup>1, 5</sup>

Amendments to HKFRS 17 Amendment to HKFRS 17

Initial Application of HKFRS 17 and HKFRS 9 -

Amendments to HKAS 1

Comparative Information<sup>6</sup>

Classification of Liabilities as Current or Non-current

(the "2020 Amendments")2,4

Amendments to HKAS 1

Classification of Liabilities as Current or Non-current

(the "2022 Amendments")2,4

Amendments to HKAS 1 and HKFRS Practice

Statement 2

Disclosure of Accounting policies<sup>1</sup>

Amendments to HKAS 8 Amendments to HKAS 12 Definition of Accounting Estimates1

Deferred Tax related to Assets and Liabilities arising from a Single Transaction<sup>1</sup>

- Effective for annual periods beginning on or after 1 January 2023
- Effective for annual periods beginning on or after 1 January 2024
- No mandatory effective date yet determined but available for adoption
- As a consequence of the 2022 Amendments, the effective date of the 2020 Amendments was deferred to annual periods beginning on or after 1 January 2024. In addition, as a consequence of the 2020 Amendments and 2022 Amendments, Hong Kong Interpretation 5 Presentation of Financial Statements - Classification by the Borrower of a Term Loan that Contains a Repayment on Demand Clause was revised to align the corresponding wording with no change in conclusion
- As a consequence of the amendments to HKFRS 17 issued in October 2020, HKFRS 4 was amended to extend the temporary exemption that permits insurers to apply HKAS 39 rather than HKFRS 9 for annual periods beginning before 1 January 2023
- An entity that chooses to apply the transition option relating to the classification overlay set out in this amendment shall apply it on initial application of HKFRS 17

Further information about those HKFRSs that are expected to be applicable to the Group is described below.

Amendments to HKFRS 10 and HKAS 28 (2011) address an inconsistency between the requirements in HKFRS 10 and in HKAS 28 (2011) in dealing with the sale or contribution of assets between an investor and its associate or joint venture. The amendments require a full recognition of a gain or loss resulting from a downstream transaction when the sale or contribution of assets between an investor and its associate or joint venture constitutes a business. For a transaction involving assets that do not constitute a business, a gain or loss resulting from the transaction is recognised in the investor's profit or loss only to the extent of the unrelated investor's interest in that associate or joint venture. The amendments are to be applied prospectively. The previous mandatory effective date of amendments to HKFRS 10 and HKAS 28 (2011) was removed by the HKICPA in January 2016 and a new mandatory effective date will be determined after the completion of a broader review of accounting for associates and joint ventures. However, the amendments are available for adoption now.

31 December 2022

# 2.3 ISSUED BUT NOT YET EFFECTIVE HONG KONG FINANCIAL REPORTING STANDARDS (continued)

Amendments to HKFRS 16 specify the requirements that a seller-lessee uses in measuring the lease liability arising in a sale and leaseback transaction to ensure the seller-lessee does not recognise any amount of the gain or loss that relates to the right of use it retains. The amendments are effective for annual periods beginning on or after 1 January 2024 and shall be applied retrospectively to sale and leaseback transactions entered into after the date of initial application of HKFRS 16 (i.e., 1 January 2019). Earlier application is permitted. The amendments are not expected to have any significant impact on the Group's financial statements.

Amendments to HKAS 1 Classification of Liabilities as Current or Non-current clarify the requirements for classifying liabilities as current or non-current, in particular the determination over whether an entity has a right to defer settlement of the liabilities for at least 12 months after the reporting period. Classification of a liability is unaffected by the likelihood that the entity will exercise its right to defer settlement of the liability. In 2022, the HKICPA issued the 2022 Amendments to further clarify that, among covenants of a liability arising from a loan arrangement, only those with which an entity must comply on or before the reporting date affect the classification of that liability as current or non-current. In addition, the 2022 Amendments require additional disclosures by an entity that classifies liabilities arising from loan arrangements as non-current when it has a right to defer settlement of those liabilities that are subject to the entity complying with future covenants within 12 months after the reporting period. The amendments are effective for annual periods beginning on or after 1 January 2024 and shall be applied retrospectively. Earlier application is permitted. An entity that applies the 2020 Amendments early is required to apply simultaneously the 2022 Amendments, and vice versa. The Group is currently assessing the impact of the amendments and whether existing loan agreements may require revision. Based on a preliminary assessment, the amendments are not expected to have any significant impact on the Group's financial statements.

Amendments to HKAS 1 *Disclosure of Accounting Policies* require entities to disclose their material accounting policy information rather than their significant accounting policies. Accounting policy information is material if, when considered together with other information included in an entity's financial statements, it can reasonably be expected to influence decisions that the primary users of general purpose financial statements make on the basis of those financial statements. Amendments to HKFRS Practice Statement 2 provide non-mandatory guidance on how to apply the concept of materiality to accounting policy disclosures. Amendments to HKAS 1 are effective for annual periods beginning on or after 1 January 2023 and earlier application is permitted. Since the guidance provided in the amendments to HKFRS Practice Statement 2 is non-mandatory, an effective date for these amendments is not necessary. The Group is currently revisiting the accounting policy disclosures to ensure consistency with the amendments.

31 December 2022

# 2.3 ISSUED BUT NOT YET EFFECTIVE HONG KONG FINANCIAL REPORTING STANDARDS (continued)

Amendments to HKAS 8 clarify the distinction between changes in accounting estimates and changes in accounting policies. Accounting estimates are defined as monetary amounts in financial statements that are subject to measurement uncertainty. The amendments also clarify how entities use measurement techniques and inputs to develop accounting estimates. The amendments are effective for annual reporting periods beginning on or after 1 January 2023 and apply to changes in accounting policies and changes in accounting estimates that occur on or after the start of that period. Earlier application is permitted. The amendments are not expected to have any significant impact on the Group's financial statements.

Amendments to HKAS 12 narrow the scope of the initial recognition exception in HKAS 12 so that it no longer applies to transactions that give rise to equal taxable and deductible temporary differences, such as leases and decommissioning obligations. Therefore, entities are required to recognise a deferred tax asset (provided that sufficient taxable profit is available) and a deferred tax liability for temporary differences arising from these transactions. The amendments are effective for annual reporting periods beginning on or after 1 January 2023 and shall be applied to transactions related to leases and decommissioning obligations at the beginning of the earliest comparative period presented, with any cumulative effect recognised as an adjustment to the opening balance of retained profits or other component of equity as appropriate at that date. In addition, the amendments shall be applied prospectively to transactions other than leases and decommissioning obligations. Earlier application is permitted. The amendments are not expected to have any significant impact on the Group's financial statements.

31 December 2022

## 2.4 SUMMARY OF SIGNIFICANT ACCOUNTING POLICIES

### Related parties

A party is considered to be related to the Group if:

- (a) the party is a person or a close member of that person's family and that person
  - (i) has control or joint control over the Group;
  - (ii) has significant influence over the Group; or
  - (iii) is a member of the key management personnel of the Group or of a parent of the Group;

or

- (b) the party is an entity where any of the following conditions applies:
  - (i) the entity and the Group are members of the same group;
  - (ii) one entity is an associate or joint venture of the other entity (or of a parent, subsidiary or fellow subsidiary of the other entity);
  - (iii) the entity and the Group are joint ventures of the same third party;
  - (iv) one entity is a joint venture of a third entity and the other entity is an associate of the third entity;
  - (v) the entity is a post-employment benefit plan for the benefit of employees of either the Group or an entity related to the Group;
  - (vi) the entity is controlled or jointly controlled by a person identified in (a);
  - (vii) a person identified in (a)(i) has significant influence over the entity or is a member of the key management personnel of the entity (or of a parent of the entity); and
  - (viii) the entity, or any member of a group of which it is a part, provides key management personnel services to the Group or to the parent of the Group.

31 December 2022

## 2.4 SUMMARY OF SIGNIFICANT ACCOUNTING POLICIES (continued)

#### Fair value measurement

The Group measures its defined benefit obligations, investment properties, equity investment at fair value through other comprehensive income and financial assets at fair value through profit or loss at fair value at the end of each reporting period. Fair value is the price that would be received to sell an asset or paid to transfer a liability in an orderly transaction between market participants at the measurement date. The fair value measurement is based on the presumption that the transaction to sell the asset or transfer the liability takes place either in the principal market for the asset or liability, or in the absence of a principal market, in the most advantageous market for the asset or liability. The principal or the most advantageous market must be accessible by the Group. The fair value of an asset or a liability is measured using the assumptions that market participants would use when pricing the asset or liability, assuming that market participants act in their economic best interest.

A fair value measurement of a non-financial asset takes into account a market participant's ability to generate economic benefits by using the asset in its highest and best use or by selling it to another market participant that would use the asset in its highest and best use.

The Group uses valuation techniques that are appropriate in the circumstances and for which sufficient data are available to measure fair value, maximising the use of relevant observable inputs and minimising the use of unobservable inputs.

All assets and liabilities for which fair value is measured or disclosed in the financial statements are categorised within the fair value hierarchy, described as follows, based on the lowest level input that is significant to the fair value measurement as a whole:

Level 1 - based on quoted prices (unadjusted) in active markets for identical assets or liabilities

Level 2 - based on valuation techniques for which the lowest level input that is significant to the fair value measurement is observable, either directly or indirectly

Level 3 - based on valuation techniques for which the lowest level input that is significant to the fair value measurement is unobservable

For assets and liabilities that are recognised in the financial statements on a recurring basis, the Group determines whether transfers have occurred between levels in the hierarchy by reassessing categorisation (based on the lowest level input that is significant to the fair value measurement as a whole) at the end of each reporting period.

31 December 2022

## 2.4 SUMMARY OF SIGNIFICANT ACCOUNTING POLICIES (continued)

### Impairment of non-financial assets

Where an indication of impairment exists, or when annual impairment testing for an asset is required (other than deferred tax assets, financial assets and inventories), the asset's recoverable amount is estimated. An asset's recoverable amount is the higher of the asset's or cash-generating unit's value in use and its fair value less costs of disposal, and is determined for an individual asset, unless the asset does not generate cash inflows that are largely independent of those from other assets or groups of assets, in which case the recoverable amount is determined for the cash-generating unit to which the asset belongs. In testing a cash-generating unit for impairment, a portion of the carrying amount of a corporate asset (e.g., a headquarters building) is allocated to an individual cash-generating unit if it can be allocated on a reasonable and consistent basis or, otherwise, to the smallest group of cash-generating units.

An impairment loss is recognised only if the carrying amount of an asset exceeds its recoverable amount. In assessing value in use, the estimated future cash flows are discounted to their present value using a pre-tax discount rate that reflects current market assessments of the time value of money and the risks specific to the asset. An impairment loss is charged to profit or loss in the period in which it arises in those expense categories consistent with the function of the impaired asset.

An assessment is made at the end of each reporting period as to whether there is an indication that previously recognised impairment losses may no longer exist or may have decreased. If such an indication exists, the recoverable amount is estimated. A previously recognised impairment loss of an asset other than goodwill is reversed only if there has been a change in the estimates used to determine the recoverable amount of that asset, but not to an amount higher than the carrying amount that would have been determined (net of any depreciation/amortisation) had no impairment loss been recognised for the asset in prior years. A reversal of such an impairment loss is credited to profit or loss in the period in which it arises.

## Property, plant and equipment and depreciation

Property, plant and equipment, other than construction in progress, are stated at cost less accumulated depreciation and any impairment losses. The cost of an item of property, plant and equipment comprises its purchase price and any directly attributable costs of bringing the asset to its working condition and location for its intended use.

Expenditure incurred after items of property, plant and equipment have been put into operation, such as repairs and maintenance, is normally charged to profit or loss in the period in which it is incurred. In situations where the recognition criteria are satisfied, the expenditure for a major inspection is capitalised in the carrying amount of the asset as a replacement. Where significant parts of property, plant and equipment are required to be replaced at intervals, the Group recognises such parts as individual assets with specific useful lives and depreciates them accordingly.

31 December 2022

## 2.4 SUMMARY OF SIGNIFICANT ACCOUNTING POLICIES (continued)

### Property, plant and equipment and depreciation (continued)

Depreciation is calculated on the straight-line basis to write off the cost of each item of property, plant and equipment to its residual value over its estimated useful life. The estimated useful lives of different categories of property, plant and equipment are as follows:

Freehold land Not depreciated

Buildings Over the shorter of lease terms of the relevant land and 20 to 42 years

Leasehold improvements Over the shorter of lease terms and 4 to 10 years

Machinery and equipment 4 to 10 years
Furniture and fixtures 4 to 10 years
Motor vehicles 4 to 10 years

Where parts of an item of property, plant and equipment have different useful lives, the cost of that item is allocated on a reasonable basis among the parts and each part is depreciated separately. Residual values, useful lives and the depreciation method are reviewed, and adjusted if appropriate, at least at each financial year end.

An item of property, plant and equipment including any significant part initially recognised is derecognised upon disposal or when no future economic benefits are expected from its use or disposal. Any gain or loss on disposal or retirement recognised in profit or loss in the year the asset is derecognised is the difference between the net sales proceeds and the carrying amount of the relevant asset.

Construction in progress represents buildings and other property, plant and equipment under construction, which is stated at cost less any accumulated impairment losses, and is not depreciated. Cost comprises direct costs of construction. Construction in progress is reclassified to the appropriate category of property, plant and equipment when completed and ready for use.

### Investment properties

Investment properties are interests in land and buildings (including the leasehold property held as a right-of-use asset which would otherwise meet the definition of an investment property) held to earn rental income and/or for capital appreciation, rather than for use in the production or supply of goods or services or for administrative purposes; or for sale in the ordinary course of business. Such properties are measured initially at cost, including transaction costs. Subsequent to initial recognition, investment properties are stated at fair value, which reflects market conditions at the end of the reporting period.

Gains or losses arising from changes in the fair values of investment properties are included in profit or loss in the year in which they arise.

31 December 2022

# 2.4 SUMMARY OF SIGNIFICANT ACCOUNTING POLICIES (continued)

### **Investment properties** (continued)

Any gains or losses on the retirement or disposal of an investment property are recognised in profit or loss in the year of the retirement or disposal.

If a property occupied by the Group as an owner-occupied property becomes an investment property, the Group accounts for such property in accordance with the accounting policy under "Property, plant and equipment and depreciation" for owned property and/or accounts for such property in accordance with policy stated under "Right-of-use assets" for property held as a right-of-use asset up to the date of change in use, and any difference at that date between the carrying amount and the fair value of the property is dealt with as movements in the asset revaluation reserve.

### Intangible assets

Intangible assets acquired separately are measured on initial recognition at cost. The useful lives of intangible assets are assessed to be either finite or indefinite.

Intangible assets with finite lives include computer software and a licence, and are subsequently amortised over the useful economic life and assessed for impairment whenever there is an indication that the intangible asset may be impaired. The amortisation period and the amortisation method for an intangible asset with a finite useful life are reviewed at least at each financial year end. The estimated useful lives of intangible assets with finite lives for the purpose of amortisation are as follows:

Computer software

3 to 8 years

An intangible asset with an indefinite useful life includes a club membership and is tested for impairment annually either individually or at the cash-generating unit level. Such intangible asset is not amortised. The useful life of an intangible asset with an indefinite life is reviewed annually to determine whether the indefinite life assessment continues to be supportable. If not, the change in the useful life assessment from indefinite to finite is accounted for on a prospective basis.

An intangible asset is derecognised on disposal or no future economic benefits are expected from its use or disposal. Any gain or loss on disposal or retirement recognised in profit or loss in the period the intangible asset is derecognised is the difference between the net sales proceeds and the carrying amount of the relevant intangible asset.

#### Leases

The Group assesses at contract inception whether a contract is, or contains, a lease. A contract is, or contains, a lease if the contract conveys the right to control the use of an identified asset for a period of time in exchange for consideration.

31 December 2022

## 2.4 SUMMARY OF SIGNIFICANT ACCOUNTING POLICIES (continued)

### Leases (continued)

#### Group as a lessee

The Group applies a single recognition and measurement approach for all leases, except for short-term leases and leases of low-value assets. The Group recognises lease liabilities to make lease payments and right-of-use assets representing the right to use the underlying assets.

### (a) Right-of-use assets

Right-of-use assets are recognised at the commencement date of the lease (that is the date the underlying asset is available for use). Right-of-use assets are measured at cost, less any accumulated depreciation and any impairment losses, and adjusted for any remeasurement of lease liabilities. The cost of right-of-use assets includes the amount of lease liabilities recognised, initial direct costs incurred, and lease payments made at or before the commencement date less any lease incentives received. Right-of-use assets are depreciated on a straight-line basis over the shorter of the lease terms and the estimated useful lives of the assets as follows:

Prepaid land lease payments 50 years Leasehold land and buildings 3 to 44 years

If ownership of the leased asset transfers to the Group by the end of the lease term or the cost reflects the exercise of a purchase option, depreciation is calculated using the estimated useful life of the asset.

#### (b) Lease liabilities

Lease liabilities are recognised at the commencement date of the lease at the present value of lease payments to be made over the lease term. The lease payments include fixed payments (including insubstance fixed payments) less any lease incentives receivable, variable lease payments that depend on an index or a rate, and amounts expected to be paid under residual value guarantees. The lease payments also include the exercise price of a purchase option reasonably certain to be exercised by the Group and payments of penalties for termination of a lease, if the lease term reflects the Group exercising the option to terminate the lease. The variable lease payments that do not depend on an index or a rate are recognised as an expense in the period in which the event or condition that triggers the payment occurs.

In calculating the present value of lease payments, the Group uses its incremental borrowing rate at the lease commencement date because the interest rate implicit in the lease is not readily determinable. After the commencement date, the amount of lease liabilities is increased to reflect the accretion of interest and reduced for the lease payments made. In addition, the carrying amount of lease liabilities is remeasured if there is a modification, a change in the lease term, a change in lease payments (e.g., a change to future lease payments resulting from a change in an index or rate) or a change in assessment of an option to purchase the underlying asset.

31 December 2022

## 2.4 SUMMARY OF SIGNIFICANT ACCOUNTING POLICIES (continued)

### Leases (continued)

#### Group as a lessee (continued)

(c) Short-term leases and leases of low-value assets

The Group applies the short-term lease recognition exemption to its short-term leases of machinery and equipment (that is those leases that have a lease term of 12 months or less from the commencement date and do not contain a purchase option). It also applies the recognition exemption for leases of low-value assets to leases of motor vehicles, staff quarters and warehouses that are considered to be of low value.

Lease payments on short-term leases are recognised as an expense on a straight-line basis over the lease term.

### Group as a lessor

When the Group acts as a lessor, it classifies at lease inception (or when there is a lease modification) each of its leases as either an operating lease or a finance lease.

Leases in which the Group does not transfer substantially all the risks and rewards incidental to ownership of an asset are classified as operating leases. When a contract contains lease and non-lease components, the Group allocates the consideration in the contract to each component on a relative stand-alone selling price basis. Rental income is accounted for on a straight-line basis over the lease terms and is included in revenue in the statement of profit or loss due to its operating nature. Initial direct costs incurred in negotiating and arranging an operating lease are added to the carrying amount of the leased asset and recognised over the lease term on the same basis as rental income. Contingent rents are recognised as revenue in the period in which they are earned.

Leases that transfer substantially all the risks and rewards incidental to ownership of an underlying asset to the lessee are accounted for as finance leases.

#### Investments and other financial assets

### Initial recognition and measurement

Financial assets are classified, at initial recognition, as subsequently measured at amortised cost, fair value through other comprehensive income and fair value through profit or loss.

31 December 2022

## 2.4 SUMMARY OF SIGNIFICANT ACCOUNTING POLICIES (continued)

Investments and other financial assets (continued)

#### Initial recognition and measurement (continued)

The classification of financial assets at initial recognition depends on the financial asset's contractual cash flow characteristics and the Group's business model for managing them. With the exception of trade receivables that do not contain a significant financing component or for which the Group has applied the practical expedient of not adjusting the effect of a significant financing component, the Group initially measures a financial asset at its fair value plus in the case of a financial asset not at fair value through profit or loss, transaction costs. Trade receivables that do not contain a significant financing component or for which the Group has applied the practical expedient are measured at the transaction price determined under HKFRS 15 in accordance with the policies set out for "Revenue recognition" below.

In order for a financial asset to be classified and measured at amortised cost or fair value through other comprehensive income, it needs to give rise to cash flows that are solely payments of principal and interest ("SPPI") on the principal amount outstanding. Financial assets with cash flows that are not SPPI are classified and measured at fair value through profit or loss, irrespective of the business model.

The Group's business model for managing financial assets refers to how it manages its financial assets in order to generate cash flows. The business model determines whether cash flows will result from collecting contractual cash flows, selling the financial assets, or both. Financial assets classified and measured at amortised cost are held within a business model with the objective to hold financial assets in order to collect contractual cash flows, while financial assets classified and measured at fair value through other comprehensive income are held within a business model with the objective of both holding to collect contractual cash flows and selling. Financial assets which are not held within the aforementioned business models are classified and measured at fair value through profit or loss.

All regular way purchases and sales of financial assets are recognised on the trade date, that is, the date that the Group commits to purchase or sell the asset. Regular way purchases or sales are purchases or sales of financial assets that require delivery of assets within the period generally established by regulation or convention in the marketplace.

#### Subsequent measurement

The subsequent measurement of financial assets depends on their classification as follows:

Financial assets at amortised cost (debt instruments)

Financial assets at amortised cost are subsequently measured using the effective interest method and are subject to impairment. Gains and losses are recognised in profit or loss when the asset is derecognised, modified or impaired.

31 December 2022

## 2.4 SUMMARY OF SIGNIFICANT ACCOUNTING POLICIES (continued)

Investments and other financial assets (continued)

Subsequent measurement (continued)

Financial assets at fair value through other comprehensive income (debt instruments)

For debt investments at fair value through other comprehensive income, interest income, foreign exchange revaluation and impairment losses or reversals are recognised in the statement of profit or loss and computed in the same manner as for financial assets measured at amortised cost. The remaining fair value changes are recognised in other comprehensive income. Upon derecognition, the cumulative fair value change recognised in other comprehensive income is recycled to the statement of profit or loss.

Financial assets designated at fair value through other comprehensive income (equity investments)

Upon initial recognition, the Group can elect to classify irrevocably its equity investment as an equity investment at fair value through other comprehensive income when it meets the definition of equity under HKAS 32 *Financial Instruments: Presentation* and is not held for trading. The classification is determined on an instrument-by-instrument basis.

Gains and losses on this financial assets are never recycled to profit or loss. Dividends are recognised as other income in profit or loss when the right of payment has been established, it is probable that the economic benefits associated with the dividend will flow to the Group and the amount of the dividend can be measured reliably, except when the Group benefits from such proceeds as a recovery of part of the cost of the financial asset, in which case, such gains are recorded in other comprehensive income. Equity investments designated at fair value through other comprehensive income are not subject to impairment assessment.

Financial assets at fair value through profit or loss

Financial assets at fair value through profit or loss are carried in the statement of financial position at fair value with net changes in fair value recognised in profit or loss.

This category includes derivative instruments and equity investments which the Group had not irrevocably elected to classify at fair value through other comprehensive income. Dividends on equity investments classified as financial assets at fair value through profit or loss are also recognised as other income in profit or loss when the right of payment has been established, it is probable that the economic benefits associated with the dividend will flow to the Group and the amount of the dividend can be measured reliably.

31 December 2022

## 2.4 SUMMARY OF SIGNIFICANT ACCOUNTING POLICIES (continued)

### Derecognition of financial assets

A financial asset (or, where applicable, a part of a financial asset or part of a group of similar financial assets) is primarily derecognised (i.e., removed from the Group's consolidated statement of financial position) when:

- the rights to receive cash flows from the asset have expired; or
- the Group has transferred its rights to receive cash flows from the asset or has assumed an obligation to pay the received cash flows in full without material delay to a third party under a "pass-through" arrangement; and either (a) the Group has transferred substantially all the risks and rewards of the asset, or (b) the Group has neither transferred nor retained substantially all the risks and rewards of the asset, but has transferred control of the asset.

When the Group has transferred its rights to receive cash flows from an asset or has entered into a pass-through arrangement, it evaluates if, and to what extent, it has retained the risk and rewards of ownership of the asset. When it has neither transferred nor retained substantially all the risks and rewards of the asset nor transferred control of the asset, the Group continues to recognise the transferred asset to the extent of the Group's continuing involvement. In that case, the Group also recognises an associated liability. The transferred asset and the associated liability are measured on a basis that reflects the rights and obligations that the Group has retained.

Continuing involvement that takes the form of a guarantee over the transferred asset is measured at the lower of the original carrying amount of the asset and the maximum amount of consideration that the Group could be required to repay.

### Impairment of financial assets

The Group recognises an allowance for expected credit loss ("ECL") for all debt instruments not held at fair value through profit or loss. ECLs are based on the difference between the contractual cash flows due in accordance with the contract and all the cash flows that the Group expects to receive, discounted at an approximation of the original effective interest rate. The expected cash flows will include cash flows from the sale of collateral held or other credit enhancements that are integral to the contractual terms.

31 December 2022

## 2.4 SUMMARY OF SIGNIFICANT ACCOUNTING POLICIES (continued)

### Impairment of financial assets (continued)

#### General approach

ECLs are recognised in two stages. For credit exposures for which there has not been a significant increase in credit risk since initial recognition, ECLs are provided for credit losses that result from default events that are possible within the next 12 months (a 12-month ECL). For those credit exposures for which there has been a significant increase in credit risk since initial recognition, a loss allowance is required for credit losses expected over the remaining life of the exposure, irrespective of the timing of the default (a lifetime ECL).

At each reporting date, the Group assesses whether the credit risk on a financial instrument has increased significantly since initial recognition. When making the assessment, the Group compares the risk of a default occurring on the financial instrument as at the reporting date with the risk of a default occurring on the financial instrument as at the date of initial recognition and considers reasonable and supportable information that is available without undue cost or effort, including historical and forward-looking information. The Group considers that there has been a significant increase in credit risk when contractual payments are more than 30 days past due.

The Group considers a financial asset in default when contractual payments are 90 days past due. However, in certain cases, the Group may also consider a financial asset to be in default when internal or external information indicates that the Group is unlikely to receive the outstanding contractual amounts in full before taking into account any credit enhancements held by the Group. A financial asset is written off when there is no reasonable expectation of recovering the contractual cash flows.

Debt investments at fair value through other comprehensive income and financial assets at amortised cost are subject to impairment under the general approach and they are classified within the following stages for measurement of ECLs except for trade receivables and contract assets which apply the simplified approach as detailed below.

- Stage 1 Financial instruments for which credit risk has not increased significantly since initial recognition and for which the loss allowance is measured at an amount equal to 12-month ECLs
- Stage 2 Financial instruments for which credit risk has increased significantly since initial recognition but that are not credit-impaired financial assets and for which the loss allowance is measured at an amount equal to lifetime ECLs
- Stage 3 Financial assets that are credit-impaired at the reporting date (but that are not purchased or originated credit-impaired) and for which the loss allowance is measured at an amount equal to lifetime ECLs

31 December 2022

## 2.4 SUMMARY OF SIGNIFICANT ACCOUNTING POLICIES (continued)

### Impairment of financial assets (continued)

#### Simplified approach

For trade receivables that do not contain a significant financing component or when the Group applies the practical expedient of not adjusting the effect of a significant financing component, the Group applies the simplified approach in calculating ECLs. Under the simplified approach, the Group does not track changes in credit risk, but instead recognises a loss allowance based on lifetime ECLs at each reporting date. The Group has established a provision matrix that is based on its historical credit loss experience, adjusted for forward-looking factors specific to the debtors and the economic environment.

#### Financial liabilities

### Initial recognition and measurement

Financial liabilities are classified, at initial recognition, as financial liabilities at amortised cost. All financial liabilities are recognised initially at fair value and net of directly attributable transaction costs.

The Group's financial liabilities include trade and bills payables, other payables and accruals, and lease liabilities.

#### Subsequent measurement

After initial recognition, financial liabilities at amortised cost are subsequently measured at amortised cost, using the effective interest method unless the effect of discounting would be immaterial, in which case they are stated at cost. Gains and losses are recognised in profit or loss when the liabilities are derecognised as well as through the effective interest rate amortisation process.

Amortised cost is calculated by taking into account any discount or premium on acquisition and fees or costs that are an integral part of the effective interest rate. The effective interest rate amortisation is included in finance costs in profit or loss.

#### Derecognition of financial liabilities

A financial liability is derecognised when the obligation under the liability is discharged or cancelled, or expires.

When an existing financial liability is replaced by another from the same lender on substantially different terms, or the terms of an existing liability are substantially modified, such an exchange or modification is treated as a derecognition of the original liability and a recognition of a new liability, and the difference between the respective carrying amounts is recognised in profit or loss.

31 December 2022

## 2.4 SUMMARY OF SIGNIFICANT ACCOUNTING POLICIES (continued)

#### Offsetting of financial instruments

Financial assets and financial liabilities are offset and the net amount is reported in the statement of financial position if there is a currently enforceable legal right to offset the recognised amounts and there is an intention to settle on a net basis, or to realise the assets and settle the liabilities simultaneously.

#### Inventories

Inventories are stated at the lower of cost and net realisable value. Cost is determined on the weighted average basis and, in the case of work in progress and finished goods, comprises direct materials, direct labour and an appropriate proportion of overheads. Net realisable value is based on estimated selling prices less any estimated costs to be incurred to completion and disposal.

#### Cash and cash equivalents

For the purpose of the consolidated statement of cash flows, cash and cash equivalents comprise cash on hand and demand deposits, and short term highly liquid investments that are readily convertible into known amounts of cash, are subject to an insignificant risk of changes in value, and have a short maturity of generally within three months when acquired.

For the purpose of the consolidated statement of financial position, cash and cash equivalents comprise cash on hand and at banks, including term deposits, and assets similar in nature to cash, which are not restricted as to use.

#### **Provisions**

A provision is recognised when a present obligation (legal or constructive) has arisen as a result of a past event and it is probable that a future outflow of resources will be required to settle the obligation, provided that a reliable estimate can be made of the amount of the obligation.

When the effect of discounting is material, the amount recognised for a provision is the present value at the end of the reporting period of the future expenditures expected to be required to settle the obligation. The increase in the discounted present value amount arising from the passage of time is included as finance costs in profit or loss.

31 December 2022

## 2.4 SUMMARY OF SIGNIFICANT ACCOUNTING POLICIES (continued)

#### Income tax

Income tax comprises current and deferred tax. Income tax relating to items recognised outside profit or loss is recognised outside profit or loss, either in other comprehensive income or directly in equity.

Current tax assets and liabilities are measured at the amount expected to be recovered from or paid to the taxation authorities, based on tax rates (and tax laws) that have been enacted or substantively enacted by the end of the reporting period, taking into consideration interpretations and practices prevailing in the countries in which the Group operates.

Deferred tax is provided, using the liability method, on all temporary differences at the end of the reporting period between the tax bases of assets and liabilities and their carrying amounts for financial reporting purposes.

Deferred tax liabilities are recognised for all taxable temporary differences, except:

- when the deferred tax liability arises from the initial recognition of goodwill or an asset or liability in a
  transaction that is not a business combination and, at the time of the transaction, affects neither the
  accounting profit nor taxable profit or loss; and
- in respect of taxable temporary differences associated with investments in subsidiaries, when the timing
  of the reversal of the temporary differences can be controlled and it is probable that the temporary
  differences will not reverse in the foreseeable future.

Deferred tax assets are recognised for all deductible temporary differences, and the carryforward of unused tax credits and any unused tax losses. Deferred tax assets are recognised to the extent that it is probable that taxable profit will be available against which the deductible temporary differences, and the carryforward of unused tax credits and unused tax losses can be utilised, except:

- when the deferred tax asset relating to the deductible temporary differences arises from the initial recognition of an asset or liability in a transaction that is not a business combination and, at the time of the transaction, affects neither the accounting profit nor taxable profit or loss; and
- in respect of deductible temporary differences associated with investments in subsidiaries, deferred tax
  assets are only recognised to the extent that it is probable that the temporary differences will reverse in
  the foreseeable future and taxable profit will be available against which the temporary differences can be
  utilised.

31 December 2022

## 2.4 SUMMARY OF SIGNIFICANT ACCOUNTING POLICIES (continued)

#### Income tax (continued)

The carrying amount of deferred tax assets is reviewed at the end of each reporting period and reduced to the extent that it is no longer probable that sufficient taxable profit will be available to allow all or part of the deferred tax asset to be utilised. Unrecognised deferred tax assets are reassessed at the end of each reporting period and are recognised to the extent that it has become probable that sufficient taxable profit will be available to allow all or part of the deferred tax asset to be recovered.

Deferred tax assets and liabilities are measured at the tax rates that are expected to apply to the period when the asset is realised or the liability is settled, based on tax rates (and tax laws) that have been enacted or substantively enacted by the end of the reporting period.

Deferred tax assets and deferred tax liabilities are offset if and only if the Group has a legally enforceable right to set off current tax assets and current tax liabilities and the deferred tax assets and deferred tax liabilities relate to income taxes levied by the same taxation authority on either the same taxable entity or different taxable entities which intend either to settle current tax liabilities and assets on a net basis, or to realise the assets and settle the liabilities simultaneously, in each future period in which significant amounts of deferred tax liabilities or assets are expected to be settled or recovered.

#### **Government grants**

Government grants are recognised at their fair value where there is reasonable assurance that the grant will be received and all attaching conditions will be complied with. When the grant relates to an expense item, it is recognised as income on a systematic basis over the periods that the costs, for which it is intended to compensate, are expensed. Where the grant relates to an asset, the fair value is credited to a deferred income account and is released to profit or loss over the expected useful life of the relevant asset by equal annual instalments or deducted from the carrying amount of the asset and released to by way of a reduced depreciation charge.

31 December 2022

## 2.4 SUMMARY OF SIGNIFICANT ACCOUNTING POLICIES (continued)

#### Revenue recognition

#### Revenue from contracts with customers

Revenue from contracts with customers is recognised when control of goods or services is transferred to the customers at an amount that reflects the consideration to which the Group expects to be entitled in exchange for those goods or services.

When the consideration in a contract includes a variable amount, the amount of consideration is estimated to which the Group will be entitled in exchange for transferring the goods or services to the customer. The variable consideration is estimated at contract inception and constrained until it is highly probable that a significant revenue reversal in the amount of cumulative revenue recognised will not occur when the associated uncertainty with the variable consideration is subsequently resolved.

When the contract contains a financing component which provides the customer with a significant benefit of financing the transfer of goods or services to the customer for more than one year, revenue is measured at the present value of the amount receivable, discounted using the discount rate that would be reflected in a separate financing transaction between the Group and the customer at contract inception. When the contract contains a financing component which provides the Group with a significant financial benefit for more than one year, revenue recognised under the contract includes the interest expense accreted on the contract liability under the effective interest method. For a contract where the period between the payment by the customer and the transfer of the promised goods or services is one year or less, the transaction price is not adjusted for the effects of a significant financing component, using the practical expedient in HKFRS 15.

## Sale of sport bags, handbags and luggage bags

Revenue from the sale of sport bags, handbags and luggage bags is recognised at the point in time when control of the asset is transferred to the customer, generally on delivery of the sport bags, handbags and luggage bags.

31 December 2022

## 2.4 SUMMARY OF SIGNIFICANT ACCOUNTING POLICIES (continued)

#### Revenue recognition (continued)

#### Interest income

Interest income is recognised on an accrual basis using the effective interest method by applying the rate that exactly discounts the estimated future cash receipts over the expected life of the financial instrument or a shorter period, when appropriate, to the net carrying amount of the financial asset.

#### Dividend income

Dividend income is recognised when the shareholders' right to receive payment has been established, it is probable that the economic benefits associated with the dividend will flow to the Group and the amount of the dividend can be measured reliably.

#### Rental income

Rental income is recognised on a time proportion basis over the lease terms.

#### Contract liabilities

A contract liability is recognised when a payment is received or a payment is due (whichever is earlier) from a customer before the Group transfers the related goods or services. Contract liabilities are recognised as revenue when the Group performs under the contract (i.e. transfers control of the related goods or services to the customer).

## **Employee benefits**

#### Defined contribution plans

The Group operates a defined contribution Mandatory Provident Fund retirement benefit scheme (the "MPF Scheme") under the Hong Kong Mandatory Provident Fund Schemes Ordinance for those employees who are eligible to participate in the MPF Scheme. Contributions are made based on a percentage of the employees' basic salaries and are charged to profit or loss as they become payable in accordance with the rules of the MPF Scheme. The assets of the MPF Scheme are held separately from those of the Group in an independently administered fund. The Group's employer contributions vest fully with the employees when contributed into the MPF Scheme.

The employees of the Group's subsidiaries which operate in Mainland China, Vietnam and Cambodia are required to participate in central pension schemes or social security schemes operated by local governments, the assets of which are held separately from those of the Group. Contributions are made by the subsidiaries based on a percentage of the participating employees' salaries and are charged to profit or loss as they become payable in accordance with the rules of the central pension schemes and social security schemes. The employer contributions vest fully once made.

31 December 2022

## 2.4 SUMMARY OF SIGNIFICANT ACCOUNTING POLICIES (continued)

#### Employee benefits (continued)

#### **Defined contribution plans** (continued)

The Group also operates a defined contribution retirement benefit scheme under the Labour Pension Act of Taiwan for its employees recruited on and subsequent to 1 July 2005 by the Group's subsidiary in Taiwan. Based on the Labour Pension Act of Taiwan, the Group's monthly contribution to individual pension accounts of employees covered by the defined contribution plan is at 6% of monthly salaries and wages. The funds are deposited in individual labour pension accounts at the Bureau of Labour Insurance of Taiwan.

#### Defined benefits plans

The Group operates a defined benefit pension plan for certain employees of a subsidiary of the Company established in Taiwan. The plan requires contributions to be made to a separately administered fund and the benefits are unfunded. The cost of providing benefits under the defined benefit plan is determined using the projected unit credit actuarial valuation method.

Remeasurements arising from the defined benefit pension plan, comprising actuarial gains and losses, the effect of the asset ceiling (excluding amounts included in net interest on the net defined benefit liability) and the return on plan assets (excluding amounts included in net interest on the net defined benefit liability), are recognised immediately in the consolidated statement of financial position with a corresponding debit or credit to retained profits through other comprehensive income in the period in which they occur. Remeasurements are not reclassified to profit or loss in subsequent periods.

Past service costs are recognised in profit or loss at the earlier of:

- the date of the plan amendment or curtailment; and
- the date that the Group recognises restructuring-related costs.

Net interest is calculated by applying the discount rate to the net defined benefit liability or asset. The Group recognises the following changes in the net defined benefit obligation under "cost of sales" and "administrative expenses" in profit or loss by function:

- service costs comprising current service costs, past-service costs, gains and losses on curtailments and non-routine settlements; and
- net interest expense or income.

31 December 2022

## 2.4 SUMMARY OF SIGNIFICANT ACCOUNTING POLICIES (continued)

#### **Borrowing costs**

Borrowing costs consist of interest and other costs that the Group incurs in connection with the borrowing of funds. All borrowing costs are expensed in profit or loss in the period in which they are incurred.

#### **Dividends**

Final dividends are recognised as a liability when they are approved by the shareholders in a general meeting. Proposed final dividends are disclosed in the notes to the financial statements.

Interim dividends are simultaneously proposed and declared, because the Company's Articles of Association grant the directors the authority to declare interim dividends. Consequently, interim dividends are recognised immediately as a liability when they are proposed and declared.

#### Foreign currencies

These financial statements are presented in the US dollar, which is the Company's functional currency. Each entity in the Group determines its own functional currency and items included in the financial statements of each entity are measured using that functional currency. Foreign currency transactions recorded by the entities in the Group are initially recorded using their respective functional currency rates prevailing at the dates of the transactions. Monetary assets and liabilities denominated in foreign currencies are translated at the functional currency rates of exchange ruling at the end of the reporting period. Differences arising on settlement or translation of monetary items are recognised in profit or loss.

Non-monetary items that are measured in terms of historical cost in a foreign currency are translated using the exchange rates at the dates of the initial transactions. Non-monetary items measured at fair value in a foreign currency are translated using the exchange rates at the date when the fair value was measured. The gain or loss arising on translation of a non-monetary item measured at fair value is treated in line with the recognition of the gain or loss on change in fair value of the item (i.e., translation difference on the item whose fair value gain or loss is recognised in other comprehensive income or profit or loss, respectively).

In determining the exchange rate on initial recognition of the related asset, expense or income on the derecognition of a non-monetary asset or non-monetary liability relating to an advance consideration, the date of initial transaction is the date on which the Group initially recognises the non-monetary asset or non-monetary liability arising from the advance consideration. If there are multiple payments or receipts in advance, the Group determines the transaction date for each payment or receipt of the advance consideration.

31 December 2022

## 2.4 SUMMARY OF SIGNIFICANT ACCOUNTING POLICIES (continued)

#### Foreign currencies (continued)

The functional currencies of certain subsidiaries are currencies other than the US\$. As at the end of each reporting period, the assets and liabilities of these entities are translated into the US\$ at the exchange rates prevailing at the end of the reporting period and their statements of profit or loss and other comprehensive income are translated into the US\$ at the exchange rates that approximate to those prevailing at the dates of the transactions. The resulting exchange differences are recognised in other comprehensive income and accumulated in the exchange fluctuation reserve. On disposal of a foreign operation, the component of the exchange fluctuation reserve relating to that particular foreign operation is recognised in profit or loss.

For the purpose of the consolidated statement of cash flows, the cash flows of overseas subsidiaries are translated into the US\$ at the exchange rates ruling at the dates of the cash flows. Frequently recurring cash flows of overseas subsidiaries which arise throughout the year are translated into the US\$ at the weighted average exchange rates for the year.

#### 3. SIGNIFICANT ACCOUNTING JUDGEMENTS AND ESTIMATES

The preparation of the Group's financial statements requires management to make judgements, estimates and assumptions that affect the reported amounts of revenues, expenses, assets and liabilities, and their accompanying disclosures, and the disclosure of contingent liabilities. Uncertainty about these assumptions and estimates could result in outcomes that could require a material adjustment to the carrying amounts of the assets or liabilities affected in the future.

The major judgements, estimates and assumptions that have the most significant effect on the amounts recognised in the financial statements and have a significant risk of causing a material adjustment to the carrying amounts of assets and liabilities within the next financial year are set out below:

## Useful lives and residual values of property, plant and equipment

The Group's management determines the useful lives, residual values and related depreciation charges for the Group's property, plant and equipment. This estimate is based on the historical experience of the actual useful lives and residual values of property, plant and equipment of similar nature and functions. It could change significantly as a result of technical innovations and competitor actions in response to severe industry cycles. Management will increase the depreciation charge when useful lives and residual values are less than previously estimated, or it will write off or write down technically obsolete or non-strategic assets that have been abandoned or sold. Actual economic lives may differ from estimated useful lives. Periodic review could result in a change in depreciable lives and, therefore, depreciation in the future periods.

31 December 2022

# 3. SIGNIFICANT ACCOUNTING JUDGEMENTS AND ESTIMATES (continued)

#### Impairment of non-financial assets

The Group assesses whether there are any indicators of impairment for all non-financial assets at the end of each reporting period. Indefinite life intangible assets are tested for impairment annually and at other times when such an indicator exists. Other non-financial assets are tested for impairment when there are indicators that the carrying amounts may not be recoverable. An impairment exists when the carrying value of an asset or a cash-generating unit exceeds its recoverable amount, which is the higher of its fair value less costs of disposal and its value in use. The calculation of the fair value less costs of disposal is based on available data from binding sales transactions in an arm's length transaction of similar assets or observable market prices less incremental costs for disposing of the asset. When value in use calculations are undertaken, management must estimate the expected future cash flows from the asset or cash-generating unit and choose a suitable discount rate in order to calculate the present value of those cash flows.

#### Income tax

The Group is subject to income taxes in Hong Kong, Mainland China, Vietnam and overseas. The Group carefully evaluates tax implications of its transactions in accordance with prevailing tax regulations and makes tax provision accordingly. However, judgement is required in determining the Group's provision for income taxes as there are many transactions and calculations, of which the ultimate tax determination is uncertain during the ordinary course of business. When the final tax outcome of these matters is different from the amounts that were initially recorded, such differences will impact on the income tax and deferred tax provision in the periods in which such determination is made. The carrying amount of current tax payables carried as liabilities in the consolidated statement of financial position as at 31 December 2022 was US\$8,425,000 (2021: US\$7,970,000).

31 December 2022

# 4. OPERATING SEGMENT INFORMATION

## Operating segment information

No operating segment information is presented as the Group only operates in one single operating segment, i.e., the manufacturing and sale of sport bags, handbags and luggage bags.

# Geographical information

## (a) Revenue from external customers

|  | 2022     | 2021     |
|--|----------|----------|
|  | US\$'000 | US\$'000 |
|  |          |          |
| The United States of America (the "USA") | 92,566   | 50,846   |
| Mainland China                           | 22,667   | 23,843   |
| Belgium                                  | 21,777   | 14,766   |
| Japan                                    | 18,415   | 11,146   |
| Netherlands                              | 12,702   | 10,775   |
| Hong Kong                                | 1,582    | 1,037    |
| Others                                   | 48,479   | 34,260   |
|  |          |          |
|  | 218,188  | 146,673  |

The revenue information above is based on the destination of goods delivered, irrespective of the origin of the goods.

31 December 2022

# 4. OPERATING SEGMENT INFORMATION (continued)

## Geographical information (continued)

#### (b) Non-current assets

|                | 2022     | 2021     |
|----------------|----------|----------|
|                | US\$'000 | US\$'000 |
|                |          |          |
| Mainland China | 19,658   | 20,166   |
| Vietnam        | 10,320   | 11,593   |
| Cambodia       | 8,617    | 11,096   |
| Taiwan         | 3,803    | 3,773    |
| Others         | 727      | 1,550    |
|                |          |          |
|                | 43,125   | 48,178   |
|                |          |          |

The non-current asset information above is based on the locations of the assets and excludes financial instruments and deferred tax assets.

## Information about major customers

During the year, the Group had transactions with three (2021: three) external customers, the sales to which individually contributed over 10% of the Group's total revenue. The revenue generated from sales to each of these customers is set out below:

|            | 2022     | 2021     |
|------------|----------|----------|
|            | US\$'000 | US\$'000 |
|            |          |          |
| Customer A | 76,507   | 40,422   |
| Customer B | 50,725   | 37,825   |
| Customer C | 30,886   | 39,427   |

31 December 2022

## 5. REVENUE

Revenue represents sales of sport bags, handbags and luggage bags and subcontracting service income.

## (a) Disaggregation of revenue

|   | 2022<br>US\$'000 | 2021<br>US\$'000 |
|---|------------------|------------------|
| By geographical markets                     |                  |                  |
| The USA                                     | 92,566           | 50,846           |
| Mainland China                              | 22,667           | 23,843           |
| Belgium                                     | 21,777           | 14,766           |
| Japan                                       | 18,415           | 11,146           |
| Netherlands                                 | 12,702           | 10,775           |
| Hong Kong                                   | 1,582            | 1,037            |
| Others*                                     | 48,479           | 34,260           |
|   |                  |                  |
| Total revenue from contracts with customers | 218,188          | 146,673          |

<sup>\*</sup> Including countries with sales less than 5% of total balance for the year, e.g. Germany, Italy, Singapore, etc.

|   | 2022     | 2021     |
|---|----------|----------|
|   | US\$'000 | US\$'000 |
|   |          |          |
| By product category or services             |          |          |
| Sales of outdoor and sporting bags          | 157,176  | 115,361  |
| Sales of functional bags                    | 14,017   | 8,813    |
| Sales of fashion and casual bags            | 41,215   | 21,506   |
| Sales of other products                     | 5,780    | 993      |
|   |          |          |
| Total revenue from contracts with customers | 218,188  | 146,673  |
|   |          |          |
| By timing of revenue recognition            |          |          |
| Goods transferred at a point of time        | 218,188  | 146,673  |

The revenue recognised during the year ended 31 December 2022 that was included in contract liabilities as at 1 January 2022 amounted to US\$168,000 (2021: US\$41,000). No revenue recognised during the years ended 31 December 2022 and 2021 related to performance obligations satisfied or partially satisfied in previous years.

31 December 2022

# **5. REVENUE** (continued)

## (b) Performance obligation

## Sale of sport bags, handbags and luggage bags

The performance obligation is satisfied upon delivery of the sport bags, handbags and luggage bags and payment is generally due within 15 to 105 days from delivery.

# 6. OTHER INCOME AND GAINS, NET

An analysis of the Group's other income and gains, net is as follows:

|  | 2022     | 2021     |
|--|----------|----------|
|  | US\$'000 | US\$'000 |
|  |          |          |
| Other income   |          |          |
| Bank interest income   | 418      | 410      |
| Government grants*   | 133      | 103      |
| Charges levied on customers  | 877      | 628      |
| Gross rental income from investment property operating leases, fixed |          |          |
| payment  | 807      | 914      |
| Others   | 397      | 157      |
|  |          |          |
|  | 2,632    | 2,212    |
|  |          |          |
| Gains/(losses), net  |          |          |
| Foreign exchange gains/(losses), net                                 | 696      | (751)    |
| Gain on sale of scrap materials                                      | 503      | 304      |
|  |          |          |
|  | 1,199    | (447)    |
|  |          |          |
| Total other income and gains, net                                    | 3,831    | 1,765    |

<sup>\*</sup> There are no unfulfilled conditions or contingencies relating to these grants.

31 December 2022

# 7. FINANCE COSTS

| Factoring fee on certain designated trade receivables (note 20(d)) Interest on lease liabilities |  |
|--|--|
| Others   |  |

| 2022     | 2021     |
|----------|----------|
| US\$'000 | US\$'000 |
|          |          |
| 86       | 19       |
| 378      | 527      |
| -        | 15       |
|          |          |
| 464      | 561      |

## 8. PROFIT BEFORE TAX

The Group's profit before tax is arrived at after charging/(crediting):

|  | Notes | 2022<br>US\$'000   | 2021<br>US\$'000   |
|--|-------|--------------------|--------------------|
| Cost of inventories sold   |       | 172,796            | 112,496            |
| Depreciation of property, plant and equipment<br>Less: Amount included in cost of sales  | 14    | 3,072<br>(1,951)   | 3,651<br>(1,963)   |
|  |       | 1,121              | 1,688              |
| Depreciation of right-of-use of assets Less: Amount included in cost of sales  | 16(a) | 2,641<br>(1,913)   | 2,783<br>(1,756)   |
|  |       | 728                | 1,027              |
| Amortisation of intangible assets* Less: Amount included in cost of sales  | 17    | 151<br>(4)         | 189                |
|  |       | 147                | 186                |
| Lease payments not included in the measurement of lease liabilities  | 16(c) | 129                | 310                |
| Gain on termination of leases<br>Auditor's remuneration  | 16(c) | (115)<br>293       | 284                |
| Employee benefit expense (including directors' remuneration):<br>Salaries, allowances and benefits in kind<br>Defined contribution scheme contributions# |       | 50,288<br>2,032    | 47,179<br>2,815    |
| Net benefit expense of a defined benefit plan  | 27(a) | 3                  | 9                  |
| Less: Amount included in cost of sales   |       | 52,323<br>(38,297) | 50,003<br>(34,417) |
|  |       | 14,026             | 15,586             |

31 December 2022

# 8. PROFIT BEFORE TAX (continued)

The Group's profit before tax is arrived at after charging/(crediting): (continued)

|   | Notes | 2022     | 2021     |
|---|-------|----------|----------|
|   |       | US\$'000 | US\$'000 |
|   |       |          |          |
| Changes in fair value of investment properties                  | 15    | (129)    | (93)     |
| Research and development costs                                  |       | 2,357    | 2,674    |
| Impairment/(reversal of impairment) of obsolete inventories***  |       | 932      | (812)    |
| Write-off of intangible assets**                                | 17    | -        | 86       |
| Impairment/(write-back of impairment) of trade receivables**    | 20(c) | 144      | (30)     |
| Loss on disposal/write-off of items of property, plant and      |       |          |          |
| equipment, net**  |       | 14       | 18       |
| Changes in fair value of financial assets at fair value through |       |          |          |
| profit or loss**  |       | 2,570    | 2,300    |

\* The amortisation of intangible assets are included in the following line items on the face of the consolidated statement of profit or loss and other comprehensive income:

|                                   | 2022     | 2021     |
|-----------------------------------|----------|----------|
|                                   | US\$'000 | US\$'000 |
|                                   |          |          |
| Cost of sales                     | 4        | 3        |
| Selling and distribution expenses | 4        | 5        |
| Administrative expenses           | 143      | 181      |
|                                   |          |          |
|                                   | 151      | 189      |

These amounts are included in "Other expenses, net" on the face of the consolidated statement of profit or loss and other comprehensive income.

<sup>\*\*\*</sup> This amount is included in "Cost of sales" on the face of the consolidated statement of profit or loss and other comprehensive income.

There are no forfeited contributions that may be used by the Group as the employer to reduce the existing level of contributions.

31 December 2022

## 9. DIRECTORS' AND CHIEF EXECUTIVE'S REMUNERATION

Directors' and chief executive's remuneration for the year, disclosed pursuant to The Rules Governing the Listing of Securities on the Stock Exchange (the "Listing Rules"), section 383(1)(a), (b), (c) and (f) of the Hong Kong Companies Ordinance and Part 2 of the Companies (Disclosure of information about Benefits of Directors) Regulation, is as follows:

| Fees  |
|---|
| Other emoluments: Salaries, allowances and benefits in kind Discretionary bonus Defined contribution scheme contributions |

| 2022<br>US\$'000 | 2021<br>US\$'000 |
|------------------|------------------|
| 81               | 69               |
|                  |                  |
| 917              | 917              |
| 534              | 534              |
| 21               | 15               |
|                  |                  |
| 1,472            | 1,466            |
|                  |                  |
| 1,553            | 1,535            |
|                  |                  |

An analysis of the directors' and chief executive's remuneration, on a named basis, is as follows:

## Year ended 31 December 2022

|                                     | Fees<br>US\$'000 | Salaries,<br>allowances<br>and benefits<br>in kind<br>US\$'000 | Discretionary<br>bonus<br>US\$'000 | Defined<br>contribution<br>scheme<br>contributions<br>US\$'000 | Total<br>US\$'000 |
|-------------------------------------|------------------|--|------------------------------------|--|-------------------|
| Executive directors                 |                  |  |                                    |  |                   |
| Mr. Yeung Shu Kin                   | -                | 262  | 116                                | -  | 378               |
| Mr. Yeung Shu Kai                   | -                | 181  | 109                                | 2  | 292               |
| Mr. Yueng Wang Tony                 | -                | 215  | 129                                | 17   | 361               |
| Non-executive directors             |                  |  |                                    |  |                   |
| Mr. Tsai Nai Yung^                  | _                | _  | _                                  | _  | _                 |
| Mr. Chau Chi Ming                   | _                | _  | _                                  | _  | _                 |
| Mr. Sun Chien Teng*                 | _                | _  | _                                  | _  | _                 |
| Mr. Liao Yuang-Whang**              | -                | -  | -                                  | -  | -                 |
| Independent non-executive directors |                  |  |                                    |  |                   |
| Mr. Chiu Che Chung Alan             | 27               | _  | _                                  | _  | 27                |
| Mr. Ko Siu Tak                      | 27               | _  | _                                  | _  | 27                |
| Mr. Yip Kwok Cheung                 | 27               | _  | _                                  | _  | 27                |
| Wil. Tip revok choding              | 2.               |  |                                    |  | 2.                |
| Chief executive                     |                  |  |                                    |  |                   |
| Mr. Yeung Shu Hung                  | -                | 259  | 180                                | 2  | 441               |
|                                     |                  |  |                                    |  |                   |
|                                     | 81               | 917  | 534                                | 21   | 1,553             |

31 December 2022

# 9. DIRECTORS' AND CHIEF EXECUTIVE'S REMUNERATION (continued)

An analysis of the directors' and chief executive's remuneration, on a named basis, is as follows: (continued)

Year ended 31 December 2021

|                                     |          | Salaries,    |               | Defined       |          |
|-------------------------------------|----------|--------------|---------------|---------------|----------|
|                                     |          | allowances   |               | contribution  |          |
|                                     |          | and benefits | Discretionary | scheme        |          |
|                                     | Fees     | in kind      | bonus         | contributions | Total    |
|                                     | US\$'000 | US\$'000     | US\$'000      | US\$'000      | US\$'000 |
| Executive directors                 |          |              |               |               |          |
| Mr. Yeung Shu Kin                   | _        | 262          | 116           | _             | 378      |
| Mr. Yeung Shu Kai                   | _        | 181          | 109           | 2             | 292      |
| Mr. Yueng Wang Tony                 | -        | 215          | 129           | 11            | 355      |
| Non-executive directors             |          |              |               |               |          |
| Mr. Tsai Nai Yung                   | _        | _            | _             | _             | _        |
| Mr. Chau Chi Ming                   | -        | -            | -             | -             | _        |
| Independent non-executive directors |          |              |               |               |          |
| Mr. Chiu Che Chung Alan             | 23       | _            | _             | _             | 23       |
| Mr. Ko Siu Tak                      | 23       | _            | _             | _             | 23       |
| Mr. Yip Kwok Cheung                 | 23       | _            | -             | -             | 23       |
| Chief executive                     |          |              |               |               |          |
| Mr. Yeung Shu Hung                  |          | 259          | 180           | 2             | 441      |
|                                     | 00       | 047          | F0.4          | 4.5           | 1 505    |
|                                     | 69       | 917          | 534           | 15            | 1,535    |

<sup>^</sup> Resigned as non-executive director on 17 June 2022

## Notes:

- (a) The remuneration of the directors disclosed above only included their remuneration during the year when they are holding the office as directors of the Company.
- (b) There was no arrangement under which a director or the chief executive waived or agreed to waive any remuneration during the year (2021: Nii).

<sup>\*</sup> Appointed as non-executive director on 17 June 2022 and resigned as non-executive director on 29 December 2022

<sup>\*\*</sup> Appointed as non-executive director on 29 December 2022

31 December 2022

## 10. FIVE HIGHEST PAID EMPLOYEES

The five highest paid employees during the year ended 31 December 2022 included three directors and chief executive (2021: three directors and chief executive) of the Company, details of whose remuneration are set out in note 9 above. Details of the remuneration of the remaining one (2021: one) non-director highest paid employee for the year are as follows:

| Salaries, allowances and benefits in kind |
|---|
| Discretionary bonus                       |
| Defined contribution scheme contributions |

| 2022     | 2021     |
|----------|----------|
| US\$'000 | US\$'000 |
| 215      | 215      |
| 155      | 155      |
| 2        | 3        |
| 372      | 373      |

The number of the non-director highest paid employee whose remuneration fell within the following bands is as follows:

|                                | 2022 | 2021 |
|--------------------------------|------|------|
| HK\$2,500,001 to HK\$3,000,000 | 1    | 1    |

## 11. INCOME TAX

An analysis of the Group's income tax is as follows:

|   | Notes | 2022<br>US\$'000 | 2021<br>US\$'000 |
|---|-------|------------------|------------------|
| Current:                                |       |                  |                  |
| Charge for the year                     |       | 2,559            | 442              |
| Overprovision in prior years            | (C)   | (1,400)          | (3,388)          |
|   |       |                  |                  |
|   |       | 1,159            | (2,946)          |
| Deferred tax                            | 26    | 364              | 189              |
|   |       |                  |                  |
| Total tax expense/(credit) for the year |       | 1,523            | (2,757)          |

31 December 2022

# 11. INCOME TAX (continued)

#### Notes:

(a) Applicable income tax rates

A summary of applicable income tax rates of the jurisdictions in which the Group had operations during the year is as follows:

|                | 2022 | 2021 |
|----------------|------|------|
|                | %    | %    |
|                |      |      |
| Hong Kong      | 16.5 | 16.5 |
| Vietnam        | 20   | 20   |
| Mainland China | 25   | 25   |
| Cambodia*      | 20   | 20   |

<sup>\*</sup> In accordance with the relevant tax rules and regulations in Cambodia, the Group's subsidiary in Cambodia enjoys an income tax exemption during the years.

(b) A reconciliation of the tax expense applicable to profit before tax at the statutory tax rates for the jurisdictions in which the Company and the majority of its subsidiaries are domiciled to the tax expense/(credit) at the effective tax rate is as follows:

|  | 2022<br>US\$'000 | 2021<br>US\$'000 |
|--|------------------|------------------|
| Profit before tax  | 11,868           | 1,145            |
|  |                  |                  |
| Tax expense at the statutory tax rates                             | 2,055            | 300              |
| Lower tax rate for specific province or enacted by local authority | (149)            | _                |
| Adjustments in respect of current tax of previous periods          | (1,400)          | (3,388)          |
| Income not subject to tax  | (779)            | (352)            |
| Expenses not deductible for tax                                    | 1,456            | 656              |
| Tax effect of unrecognised temporary differences                   | 387              | 242              |
| Tax losses not recognised as deferred tax assets, net              | 266              | 5                |
| Unrecognised tax losses from previous periods utilised             | (313)            | (220)            |
|  |                  |                  |
| Tax expense/(credit) at the Group's effective tax rate             | 1,523            | (2,757)          |

<sup>(</sup>c) Balance for the year ended 31 December 2021 included an overprovision of US\$3,270,000 of Hong Kong profits tax as detailed in note 21 to the financial statements.

31 December 2022

## 12. DIVIDENDS

|  | 2022<br>US\$'000 | 2021<br>US\$'000 |
|--|------------------|------------------|
| Dividends paid during the year:  |                  |                  |
| Final dividend for 2021 – HK1 cents (equivalent to approximately US0.13 cents) (2020: HK1 cent (equivalent to approximately      |                  |                  |
| US0.13 cents)) per ordinary share  | 1,428            | 1,443            |
| Special dividend for 2021 – HK2.5 cents (equivalent to approximately US0.32 cents) (2020: HK6 cents (equivalent to approximately |                  |                  |
| US0.77 cents)) per ordinary share  | 3,569            | 8,655            |
|  |                  |                  |
|  | 4,997            | 10,098           |
| Proposed final dividend – HK4.2 cents (equivalent to approximately US0.54 cents) (2021: HK1 cent (equivalent to approximately    |                  |                  |
| US0.13 cents)) per ordinary share  | 6,070            | 1,436            |
| Proposed special dividend – Nil (2021: HK2.5 cents (equivalent to approximately US0.32 cents)) per ordinary share                | -                | 3,591            |
|  |                  |                  |
|  | 6,070            | 5,027            |

The proposed final dividend for the year is subject to the approval of the Company's shareholders at the forthcoming annual general meeting.

## 13. EARNINGS PER SHARE ATTRIBUTABLE TO SHAREHOLDERS OF THE COMPANY

The calculation of the basic earnings per share amounts is based on the profit for the year attributable to shareholders of the Company of US\$10,345,000 (2021: US\$3,902,000), and the number of ordinary shares in issue of 1,120,000,000 (2021: 1,120,000,000) during the year.

No adjustment has been made to the basic earnings per share amounts presented for the years ended 31 December 2022 and 2021 in respect of a dilution as the Company had no potentially dilutive ordinary shares in issue during each of these years.

31 December 2022

# 14. PROPERTY, PLANT AND EQUIPMENT

## 31 December 2022

|  | Freehold<br>land<br>US\$'000           | Buildings<br>US\$'000                  | Leasehold improvements US\$'000             | Machinery<br>and<br>equipment<br>US\$'000      | Furniture<br>and<br>fixtures<br>US\$'000  | Motor<br>vehicles<br>US\$'000        | Construction in progress US\$'000 | Total<br>US\$'000                                 |
|--|--|--|---|--|---|--------------------------------------|-----------------------------------|---|
| At 1 January 2022:<br>Cost<br>Accumulated depreciation   | 2,600                                  | 7,992<br>(2,818)                       | 15,588<br>(11,704)                          | 20,709<br>(15,849)                             | 7,922<br>(6,959)                          | 1,251<br>(943)                       | 121<br>-                          | 56,183<br>(38,273)                                |
| Net carrying amount  | 2,600                                  | 5,174                                  | 3,884                                       | 4,860  | 963                                       | 308                                  | 121                               | 17,910  |
| At 1 January 2022, net of accumulated depreciation Additions Depreciation provided during the year Disposals/write-off Transfer Exchange realignment | 2,600<br>-<br>-<br>-<br>-<br>-<br>(54) | 5,174<br>-<br>(402)<br>-<br>-<br>(458) | 3,884<br>1,391<br>(790)<br>-<br>209<br>(35) | 4,860<br>438<br>(1,360)<br>(101)<br>-<br>(149) | 963<br>159<br>(458)<br>(6)<br>243<br>(64) | 308<br>208<br>(62)<br>-<br>-<br>(20) | 121<br>331<br>-<br>-<br>(452)     | 17,910<br>2,527<br>(3,072)<br>(107)<br>–<br>(780) |
| At 31 December 2022,<br>net of accumulated<br>depreciation   | 2,546                                  | 4,314                                  | 4,659                                       | 3,688  | 837                                       | 434                                  | -                                 | 16,478  |
| At 31 December 2022:<br>Cost<br>Accumulated depreciation   | 2,546                                  | 7,200<br>(2,886)                       | 16,511<br>(11,852)                          | 20,578<br>(16,890)                             | 8,138<br>(7,301)                          | 1,390<br>(956)                       | -<br>-                            | 56,363<br>(39,885)                                |
| Net carrying amount  | 2,546                                  | 4,314                                  | 4,659                                       | 3,688  | 837                                       | 434                                  | -                                 | 16,478  |

31 December 2022

# 14. PROPERTY, PLANT AND EQUIPMENT (continued)

## 31 December 2021

|                              |          |           |              | Machinery | Furniture |          |              |          |
|------------------------------|----------|-----------|--------------|-----------|-----------|----------|--------------|----------|
|                              | Freehold |           | Leasehold    | and       | and       | Motor    | Construction |          |
|                              | land     | Buildings | improvements | equipment | fixtures  | vehicles | in progress  | Total    |
|                              | US\$'000 | US\$'000  | US\$'000     | US\$'000  | US\$'000  | US\$'000 | US\$'000     | US\$'000 |
|                              |          |           | ,            | ,         | ,         | ,        |              |          |
| At 1 January 2021:           |          |           |              |           |           |          |              |          |
| Cost                         | 2,410    | 7,855     | 15,553       | 20,309    | 7,918     | 1,190    | -            | 55,235   |
| Accumulated depreciation     | _        | (2,385)   | (10,552)     | (14,262)  | (6,548)   | (875)    | -            | (34,622) |
|                              |          |           |              |           |           |          |              |          |
| Net carrying amount          | 2,410    | 5,470     | 5,001        | 6,047     | 1,370     | 315      | _            | 20,613   |
|                              |          |           |              | I         | I         |          | 1            |          |
| At 1 January 2021, net of    |          |           |              |           |           |          |              |          |
| accumulated depreciation     | 2,410    | 5,470     | 5,001        | 6,047     | 1,370     | 315      | _            | 20,613   |
| Additions                    | _        | _         | 26           | 399       | 279       | 62       | 121          | 887      |
| Depreciation provided during |          |           |              |           |           |          |              |          |
| the year                     | _        | (435)     | (1,152)      | (1,587)   | (411)     | (66)     | -            | (3,651)  |
| Disposals/write-off          | _        | -         | (6)          | (3)       | (242)     | -        | -            | (251)    |
| Exchange realignment         | 190      | 139       | 15           | 4         | (33)      | (3)      | -            | 312      |
|                              |          |           |              |           |           |          |              |          |
| At 31 December 2021,         |          |           |              |           |           |          |              |          |
| net of accumulated           |          |           |              |           |           |          |              |          |
| depreciation                 | 2,600    | 5,174     | 3,884        | 4,860     | 963       | 308      | 121          | 17,910   |
| '                            |          |           |              |           |           |          | l            |          |
| At 31 December 2021:         |          |           |              |           |           |          |              |          |
| Cost                         | 2,600    | 7,992     | 15,588       | 20,709    | 7,922     | 1,251    | 121          | 56,183   |
| Accumulated depreciation     | -        | (2,818)   | (11,704)     | (15,849)  | (6,959)   | (943)    | -            | (38,273) |
| •                            |          |           |              |           |           |          |              |          |
| Net carrying amount          | 2,600    | 5,174     | 3,884        | 4,860     | 963       | 308      | 121          | 17,910   |

31 December 2022

## 15. INVESTMENT PROPERTIES

|                                | Note | 2022     | 2021     |
|--------------------------------|------|----------|----------|
|                                |      | US\$'000 | US\$'000 |
| Carrying amount at 1 January   |      | 10,399   | 10,069   |
| Changes in fair value          | 8    | 129      | 93       |
| Exchange realignment           |      | (879)    | 237      |
|                                |      |          |          |
| Carrying amount at 31 December |      | 9,649    | 10,399   |

The Group's investment properties consist of two industrial properties and one residential complex in the PRC. The directors of the Company have determined that the investment properties consist of two classes of asset, i.e., industrial and residential, based on the nature, characteristics and risks of each property. The Group's investment properties were revalued on 31 December 2022 based on valuations performed by Asset Appraisal Limited, independent professionally qualified valuers, at US\$9,649,000 (2021: US\$10,399,000).

#### Valuation process

Each year, the Group's management decides to appoint which external valuer to be responsible for the external valuations of the Group's properties. Selection criteria include market knowledge, reputation, independence and whether professional standards are maintained. The Group's management has discussions with the valuer on the valuation assumptions and valuation results twice a year when the valuations are performed for interim and annual financial reporting.

31 December 2022

# **15. INVESTMENT PROPERTIES** (continued)

## Fair value hierarchy

The following table illustrates the fair value measurement hierarchy of the Group's investment properties:

| Fair val      | ue measuremen   | t as at      |          |
|---------------|-----------------|--------------|----------|
| 31 De         | ecember 2022 us | sing         |          |
| Quoted prices | Significant     | Significant  |          |
| in active     | observable      | unobservable |          |
| markets       | inputs          | inputs       |          |
| (Level 1)     | (Level 2)       | (Level 3)    | Total    |
| US\$'000      | US\$'000        | US\$'000     | US\$'000 |
|               |                 |              |          |
|               |                 |              |          |
| -             | -               | 8,988        | 8,988    |
| -             | -               | 661          | 661      |
|               |                 |              |          |
| _             | _               | 9,649        | 9,649    |

Recurring fair value measurement for: Industrial properties Residential complex

| Fair value measurement as at |
|------------------------------|
| 31 December 2021 using       |

|                                       | 3100          | 31 December 2021 using |              |          |
|---------------------------------------|---------------|------------------------|--------------|----------|
|                                       | Quoted prices | Significant            | Significant  |          |
|                                       | in active     | observable             | unobservable |          |
|                                       | markets       | inputs                 | inputs       |          |
|                                       | (Level 1)     | (Level 2)              | (Level 3)    | Total    |
|                                       | US\$'000      | US\$'000               | US\$'000     | US\$'000 |
| Recurring fair value measurement for: |               |                        |              |          |
| Industrial properties                 | _             | _                      | 9,725        | 9,725    |
| Residential complex                   |               | _                      | 674          | 674      |
|                                       |               |                        |              |          |
|                                       | _             | _                      | 10,399       | 10,399   |
|                                       |               |                        |              |          |

During the year, there were no transfers of fair value measurements between Level 1 and Level 2 and no transfers into or out of Level 3.

31 December 2022

# 15. INVESTMENT PROPERTIES (continued)

## Fair value hierarchy (continued)

Reconciliation of fair value measurements categorised within Level 3 of the fair value hierarchy:

|   | Industrial<br>properties<br>US\$'000 | Residential<br>complex<br>US\$'000 |
|---|--------------------------------------|------------------------------------|
| Carrying amount at 1 January 2021                         | 9,441                                | 628                                |
| Net gain from a fair value adjustment recognised in       |                                      |                                    |
| other expenses in profit or loss                          | 62                                   | 31                                 |
| Exchange realignment                                      | 222                                  | 15                                 |
| Carrying amount at 31 December 2021 and at 1 January 2022 | 9,725                                | 674                                |
| Net gain from a fair value adjustment recognised in       |                                      |                                    |
| other expense in profit or loss                           | 86                                   | 43                                 |
| Exchange realignment                                      | (823)                                | (56)                               |
| Carrying amount at 31 December 2022                       | 8,988                                | 661                                |

#### Fair value measurement using significant unobservable inputs (Level 3)

Valuations are based on the income approach. The income approach is based on capitalisation of the net income and the reversionary income potential by adopting appropriate capitalisation rates, which are derived from analysis of sale transactions and valuers' interpretation of prevailing investor requirements or expectations. The prevailing market rents adopted in the valuation have made reference to valuers' view of recent lettings, within the subject properties and other comparable properties.

31 December 2022

# **15. INVESTMENT PROPERTIES** (continued)

## Fair value measurement using significant unobservable inputs (Level 3) (continued)

Set out below is a summary of the valuation technique used and the key inputs to the valuation of investment properties:

| Description           | Valuation<br>technique | Significant<br>unobservable<br>inputs        | Range of unobservable inputs                | Relationship of<br>unobservable inputs<br>to fair value |
|-----------------------|------------------------|--|---|---|
| Industrial properties | Income approach        | Average monthly market rent per square metre | RMB19 to RMB30<br>(2021: RMB19 to<br>RMB31) | The higher the market rent, the higher the fair value   |
|                       |                        | Term yield                                   | 6% (2021: 6%)                               | The higher the term yield, the lower the fair value     |
| Residential complex   | Income approach        | Average monthly market rent per square metre | RMB13 to RMB16<br>(2021: RMB13 to<br>RMB16) | The higher the market rent, the higher the fair value   |
|                       |                        | Term yield                                   | 6% (2021: 6%)                               | The higher the term yield, the lower the fair value     |

The investment properties are leased to third parties under operating leases, further summary details of which are included in note 16 to the financial statements.

## 16. LEASES

## The Group as a lessee

The Group has lease contracts for various items of land and buildings, motor vehicles and other equipment used in its operations. Lump sum payments were made upfront to acquire the leased land from the owners with a lease period of 50 years, and no ongoing payments will be made under the terms of these land leases. Leases of other land and buildings generally have lease terms between 3 and 44 years, while motor vehicles, staff quarters, warehouses and other equipment generally have lease terms of 12 months or less and/or is individually of low value. Generally, the Group is restricted from assigning and subleasing the leased assets outside the Group.

31 December 2022

# 16. LEASES (continued)

The Group as a lessee (continued)

#### (a) Right-of-use assets

The carrying amounts of the Group's right-of-use assets and the movements during the year are as follows:

|   | Prepaid<br>land lease | Leasehold land and |          |
|---|-----------------------|--------------------|----------|
|   | payments              | buildings          | Total    |
|   | US\$'000              | US\$'000           | US\$'000 |
|   |                       | (note (i))         |          |
| As at 1 January 2021                      | 2,922                 | 16,473             | 19,395   |
| Additions                                 | _                     | 2,806              | 2,806    |
| Depreciation charge                       | (100)                 | (2,683)            | (2,783)  |
| Exchange realignment                      | 67                    | 75                 | 142      |
| As at 31 December 2021 and 1 January 2022 | 2,889                 | 16,671             | 19,560   |
| Additions                                 | _                     | 2,072              | 2,072    |
| Depreciation charge                       | (93)                  | (2,548)            | (2,641)  |
| Termination of leases                     | _                     | (2,115)            | (2,115)  |
| Exchange realignment                      | (245)                 | (231)              | (476)    |
| As at 31 December 2022                    | 2,551                 | 13,849             | 16,400   |

#### Note:

(i) The Group leased certain factory buildings and related leasehold land from a shareholder of the Company for production of the Group's products in Vietnam. In accordance with the lease agreements entered into between the two parties, the Group is subject to the payment of rentals, which have been settled in full by the Group in prior years, and certain ancillary service fees (including public facility maintenance, utility and building management expenses), which shall be charged by the subsidiary of that shareholder on a monthly basis.

The lease period of these factory buildings and related leasehold land shall expire on 11 January 2055, which represents the end of the lease period of the leasehold land use rights owned by the fellow subsidiary of that shareholder.

The carrying amount of these right-of-use assets as at 31 December 2022 was US\$8,279,000 (2021: US\$8,538,000).

31 December 2022

# **16.** LEASES (continued)

The Group as a lessee (continued)

## (b) Lease liabilities

The carrying amount of lease liabilities and the movements during the year are as follows:

|  | 2022     | 2021     |
|--|----------|----------|
|  | US\$'000 | US\$'000 |
|  |          |          |
| Carrying amount at 1 January                     | 7,538    | 7,903    |
| New leases                                       | 2,039    | 1,689    |
| Termination of leases                            | (2,230)  | _        |
| Accretion of interest recognised during the year | 378      | 527      |
| Payments   | (2,349)  | (2,658)  |
| Exchange realignment                             | (247)    | 77       |
|  |          |          |
| Carrying amount at 31 December                   | 5,129    | 7,538    |
| Analysed into:                                   |          |          |
| Within one year                                  | 1,514    | 2,254    |
| In the second year                               | 1,426    | 2,400    |
| In the third to fifth years, inclusive           | 1,732    | 2,010    |
| Beyond five years                                | 457      | 874      |
|  |          |          |
|  | 5,129    | 7,538    |
| Less: Current portion                            | (1,514)  | (2,254)  |
|  |          |          |
| Non-current portion                              | 3,615    | 5,284    |

The maturity analysis of lease liabilities is disclosed in note 36 to the financial statements.

31 December 2022

## 16. LEASES (continued)

## The Group as a lessee (continued)

(c) The expenses/(gain) recognised in profit or loss in relation to leases are as follows:

|   | 2022     | 2021     |
|---|----------|----------|
|   | US\$'000 | US\$'000 |
|   |          |          |
| Interest on lease liabilities                                       | 378      | 527      |
| Depreciation charge of right-of-use assets                          | 2,641    | 2,783    |
| Gain on termination of leases                                       | (115)    | _        |
| Expense relating to short-term leases (included in cost of sales)   | 30       | 62       |
| Expense relating to leases of low-value assets (included in         |          |          |
| administrative expenses)  | 94       | 229      |
| Expense relating to leases of low-value assets (included in selling |          |          |
| expenses)   | 5        | 19       |
|   |          |          |
| Total amount recognised in profit or loss                           | 3,033    | 3,620    |

#### The Group as a lessor

The Group leases its investment properties (note 15) consisting of two industrial properties and one residential complex in Guangzhou, the PRC under operating lease arrangements. The terms of the leases generally require the tenants to pay security deposits and provide for periodic rental adjustments according to the then prevailing market conditions. Rental income recognised by the Group during the year was US\$807,000 (2021: US\$914,000), details of which are included in note 6 to the financial statements.

At 31 December 2022, the undiscounted lease payments receivables by the Group in future periods under non-cancellable operating leases with its tenants are as follows:

|   | 2022<br>US\$'000           | 2021<br>US\$'000                    |
|---|----------------------------|-------------------------------------|
| Within one year  After one year but within two years  After two years but within three years  After three years but within four years | 1,016<br>559<br>485<br>210 | 1,110<br>610<br>529<br>230<br>2,479 |

31 December 2022

# 17. INTANGIBLE ASSETS

|  | Computer<br>software<br>US\$'000        | Club<br>membership<br>US\$'000 | <b>Total</b><br>US\$'000                 |
|--|---|--------------------------------|--|
| 31 December 2022   |   |                                |  |
| At 1 January 2022:<br>Cost<br>Accumulated amortisation   | 1,687<br>(1,545)                        | 74<br>-                        | 1,761<br>(1,545)                         |
| Net carrying amount  | 142                                     | 74                             | 216                                      |
| Net carrying amount: At 1 January 2022 Additions Amortisation provided during the year Exchange realignment                    | 142<br>124<br>(151)<br>(11)             | 74<br>-<br>-<br>-              | 216<br>124<br>(151)<br>(11)              |
| At 31 December 2022  | 104                                     | 74                             | 178                                      |
| At 31 December 2022: Cost Accumulated amortisation   | 1,719<br>(1,615)                        | 74<br>-                        | 1,793<br>(1,615)                         |
| Net carrying amount  | 104                                     | 74                             | 178                                      |
| 31 December 2021   |   |                                |  |
| At 1 January 2021:  Cost  Accumulated amortisation   | 1,153<br>(1,119)                        | 74<br>-                        | 1,227<br>(1,119)                         |
| Net carrying amount  | 34                                      | 74                             | 108                                      |
| Net carrying amount: At 1 January 2021 Additions Disposal Amortisation provided during the year Write-off Exchange realignment | 34<br>391<br>(10)<br>(189)<br>(86)<br>2 | 74<br>-<br>-<br>-<br>-<br>-    | 108<br>391<br>(10)<br>(189)<br>(86)<br>2 |
| At 31 December 2021  | 142                                     | 74                             | 216                                      |
| At 31 December 2021: Cost Accumulated amortisation   | 1,687<br>(1,545)                        | 74<br>-                        | 1,761<br>(1,545)                         |
| Net carrying amount  | 142                                     | 74                             | 216                                      |
|  |   |                                |  |

31 December 2022

# 18. EQUITY INVESTMENTS AT FAIR VALUE THROUGH OTHER COMPREHENSIVE INCOME

|   | 2022     | 2021     |
|---|----------|----------|
|   | US\$'000 | US\$'000 |
|   |          |          |
| Hallata da ancida da canta da |          |          |
| Unlisted equity investments, at fair value:   |          |          |
| 友勁投資股份有限公司  | 2        | 2        |
| Venturous Holdings Limited  | 2,100    | _        |
|   |          |          |
|   | 2,102    | 2        |

The above equity investments were irrevocably designated at fair value through other comprehensive income as the Group considers the investments to be strategic in nature.

## 19. INVENTORIES

|                  | 2022     | 2021     |
|------------------|----------|----------|
|                  | US\$'000 | US\$'000 |
|                  |          |          |
| Raw materials    | 13,364   | 17,194   |
| Work in progress | 10,296   | 10,955   |
| Finished goods   | 20,084   | 10,678   |
|                  |          |          |
|                  | 43,744   | 38,827   |

## 20. TRADE RECEIVABLES

|                                 | Notes      | 2022<br>US\$'000 | 2021<br>US\$'000 |
|---------------------------------|------------|------------------|------------------|
| Trade receivables<br>Impairment | (a)<br>(c) | 42,239<br>(356)  | 35,762<br>(424)  |
|                                 |            | 41,883           | 35,338           |

## Notes:

(a) The Group's trading terms with its customers for sale of goods are mainly on credit. The credit period is generally 15 to 105 days. Each customer has a maximum credit limit. The Group seeks to maintain strict control over its outstanding receivables to minimise the credit risk. Overdue balances are reviewed regularly by senior management. In view of the aforementioned and the fact that the Group's trade receivables relate to certain customers with good reputation, in the opinion of the directors of the Company, there is no significant credit risk. Trade receivables are non-interest-bearing.

31 December 2022

# 20. TRADE RECEIVABLES (continued)

Notes: (continued)

(b) An ageing analysis of the trade receivables as at the end of the reporting period, based on the invoice date and net of loss allowance, is as follows:

|                | 2022     | 2021     |
|----------------|----------|----------|
|                | US\$'000 | US\$'000 |
|                |          |          |
| Within 1 month | 16,714   | 32,494   |
| 1 to 2 months  | 15,983   | 2,799    |
| 2 to 3 months  | 8,171    | 19       |
| Over 3 months  | 1,015    | 26       |
|                |          |          |
|                | 41,883   | 35,338   |

(c) The movements in the loss allowance for impairment of trade receivables are as follows:

|  | 2022     | 2021     |
|--|----------|----------|
|  | US\$'000 | US\$'000 |
|  |          |          |
| At beginning of year   | 424      | 1,072    |
| Impairment losses/(write-back of impairment losses) (note 8) | 144      | (30)     |
| Write-off  | (212)    | (618)    |
|  |          |          |
| At end of year   | 356      | 424      |

An impairment analysis is performed at each reporting date using a provision matrix to measure expected credit losses. The provision rates are based on the average of historical incurred credit loss experience on each ageing group of trade receivables. Customers with credit deterioration (i.e., overdue by more than 6 months) will be assessed on an individual basis for the provision of expected credit losses. Generally, trade receivables are written off if they are not considered recoverable by the Group and are not subject to enforcement activity.

Set out below is the information about the credit risk exposure on the Group's trade receivables using a provision matrix:

#### At 31 December 2022

|   | Current and past due less than 1 month US\$'000 | Past<br>1 to 3<br>months<br>US\$'000 | Over<br>3 months<br>US\$'000 | Total<br>US\$'000 |
|---|---|--------------------------------------|------------------------------|-------------------|
| Category: (i) Customers with good credit (ii) Customers with credit deterioration | 41,444<br>-                                     | 21<br>-                              | -<br>774                     | 41,465<br>774     |
| Gross trade receivables Less: Expected credit losses                              | 41,444<br>-                                     | 21<br>-                              | 774<br>(356)                 | 42,239<br>(356)   |
| Net trade receivables   | 41,444  | 21                                   | 418                          | 41,883            |
| ECL rates   | 0%  | 0%                                   | 46.0%                        | 0.8%              |

31 December 2022

# 20. TRADE RECEIVABLES (continued)

Notes: (continued)

(c) (continued)

At 31 December 2021

|  | Current and past due | Past d   | ue       |          |
|--|----------------------|----------|----------|----------|
|  | less than            | 1 to 3   | Over     |          |
|  | 1 month              | months   | 3 months | Total    |
|  | US\$'000             | US\$'000 | US\$'000 | US\$'000 |
| Category:                                |                      |          |          |          |
| (i) Customers with good credit           | 35,269               | 44       | 25       | 35,338   |
| (ii) Customers with credit deterioration | _                    | _        | 424      | 424      |
| Gross trade receivables                  | 35,269               | 44       | 449      | 35,762   |
| Less: Expected credit losses             |                      | _        | (424)    | (424)    |
| Net trade receivables                    | 35,269               | 44       | 25       | 35,338   |
| ECL rates                                | 0%                   | 0%       | 94.4%    | 1.2%     |

(d) The Group entered into a trade receivable factoring arrangement (the "Arrangement") and transferred certain trade receivables from a designated customer to a bank. Under the Arrangement, the Group would not be required to reimburse the bank for loss of interest if the trade debtor had late or default payments. Since the trade receivables factored to the bank were non-recourse, the Group had transferred the significant risks and rewards relating to these receivables, and the factored trade receivables met the criteria of derecognition. Therefore, the Group derecognised the full carrying amount of the trade receivable amounting to US\$24,935,000 (2021: US\$19,132,000) in these financial statements as at 31 December 2022. In the opinion of the directors, the fair value of the associated liabilities arising from the risk of late payment from trade receivables is not considered to be significant.

31 December 2022

## 21. PREPAYMENTS, DEPOSITS AND OTHER RECEIVABLES

|  | 2022<br>US\$'000    | 2021<br>US\$'000      |
|--|---------------------|-----------------------|
| Prepayments Deposits and other receivables Tax reserve certificates (note) | 1,281<br>9,248<br>– | 785<br>6,029<br>3,147 |
| Less: Portion classified as current assets                                 | 10,529<br>(8,880)   | 9,961<br>(8,623)      |
| Non-current portion  | 1,649               | 1,338                 |

lote: Tax

Tax reserve certificates of the Group as at 31 December 2021 amounting to HK\$24,550,000 (equivalent to approximately US\$3,147,000) were tax reserve certificates purchased from the Inland Revenue Department of Hong Kong (the "IRD"). During the year ended 31 December 2018, the IRD issued notices of assessment to the Group for the years of assessment 2015/2016 and 2016/2017 following queries in connection with the offshore claim position of a subsidiary. The Group had lodged an objection against these tax assessments and had applied to hold over the tax demanded. The IRD had agreed to the holdover of the additional tax demanded, subject to the purchase of tax reserve certificates. The latest response to IRD queries were made during the year ended 31 December 2021. In March 2022, IRD has issued revised tax assessments of the subsidiary for the years of assessment 2015/16 and 2016/17 which stated that the subsidiary had no assessable profits in Hong Kong, and accordingly, income tax provision of US\$3,270,000 was written back in 2021 and the tax reserve certificates have been refunded.

#### 22. FINANCIAL ASSETS AT FAIR VALUE THROUGH PROFIT OR LOSS

|  | 2022     | 2021     |
|--|----------|----------|
|  | US\$'000 | US\$'000 |
|  |          |          |
| Corporate bonds' listed                    | 4,592    | 7,417    |
| Less: Portion classified as current assets | (4,592)  | (3,073)  |
|  |          |          |
| Non-current portion                        | -        | 4,344    |

The above bond investments were classified as financial assets at fair value through profit or loss as the contractual cash flows were not SPPI.

31 December 2022

## 23. CASH AND BANK BALANCES

|   | 2022     | 2021     |
|---|----------|----------|
|   | US\$'000 | US\$'000 |
|   |          |          |
| Cash and bank balances other than time deposits | 25,381   | 40,683   |
| Time deposits                                   | 18,661   | 9,930    |
|   |          |          |
| Cash and bank balances                          | 44,042   | 50,613   |

#### Notes:

- Cash at banks earns interest at floating rates based on daily bank deposit rates. Time deposits are made for varying periods (a) of between 3 months and 13 months depending on the immediate cash requirements of the Group, and earn interest at the respective short term time deposit rates. The bank balances are deposited with creditworthy banks with no recent history of default.
- At 31 December 2022, cash and bank balances of the Group denominated in Renminbi ("RMB") amounted to US\$17,013,000 (2021: US\$6,739,000), of which US\$12,579,000 (2021: US\$959,000) were kept or deposited in banks in Mainland China. The RMB is not freely convertible into other currencies in Mainland China. However, under the PRC's Foreign Exchange Control Regulations and Administration of Settlement, Sale and Payment of Foreign Exchange Regulations, the Group is permitted to exchange RMB for other currencies through banks authorised to conduct foreign exchange business.

#### TRADE AND BILLS PAYABLES 24.

Trade and bills payables are unsecured, interest-free, and are normally settled on terms of 45 to 60 days.

An ageing analysis of the trade and bills payables as at the end of the reporting period, based on the invoice date, is as follows:

| 2022<br>US\$'000 | 2021<br>US\$'000 |
|------------------|------------------|
| 13,487           | 14,809           |
| 6,932            | 5,253            |
| 33               | 221              |
| 50               | 32               |
|                  |                  |
| 20,502           | 20,315           |
|                  |                  |

2022

31 December 2022

## 25. OTHER PAYABLES AND ACCRUALS

|   | Notes | 2022<br>US\$'000   | 2021<br>US\$'000 |
|---|-------|--------------------|------------------|
| Accruals Other payables                         | (a)   | 8,350<br>4,154     | 8,472<br>4,979   |
| Contract liabilities                            | (b)   | 27                 | 168              |
| Less: Portion classified as current liabilities |       | 12,531<br>(12,399) | 13,619 (13,433)  |
| Non-current portion                             |       | 132                | 186              |

#### Notes:

- (a) Other payables are non-interest-bearing and have an average term of two months.
- (b) Contract liabilities represented customers' deposits received to deliver sport bags, handbags and luggage bags. Balance amounted to US\$41,000 at 1 January 2021. The increase and decrease in contract liabilities in 2021 and 2022, respectively, were mainly due to the increase and decrease in advance received from customers in relation to sale of sport bags, handbags and luggage bags.

## 26. DEFERRED TAX

#### Deferred tax assets

|  | Arising from                                  |                                    |  |                   |
|--|---|------------------------------------|--|-------------------|
|  | Defined<br>benefit<br>obligations<br>US\$'000 | Accruals<br>and others<br>US\$'000 | Losses<br>available for<br>offsetting<br>against future<br>taxable profits<br>US\$'000 | Total<br>US\$'000 |
| At 1 January 2021 Deferred tax credited/(charged) to the profit or loss                      | 96  | 150                                | 541  | 787               |
| during the year (note 11)  | 7   | (14)                               | (158)  | (165)             |
| Deferred tax charged to other comprehensive income   | (13)  | -                                  | _  | (13)              |
| Exchange realignment   |   | 4                                  | (100)  | (96)              |
| At 31 December 2021 and 1 January 2022 Deferred tax credited/(charged) to the profit or loss | 90  | 140                                | 283  | 513               |
| during the year (note 11)  | 20  | _                                  | (317)  | (297)             |
| Deferred tax charged to other comprehensive income   | (17)  | _                                  | _  | (17)              |
| Exchange realignment   |   | (31)                               | 34   | 3                 |
| At 31 December 2022  | 93  | 109                                | _  | 202               |

31 December 2022

### 26. DEFERRED TAX (continued)

#### Deferred tax liabilities

|   | Arising  |  |                          |
|---|--|--|--------------------------|
|   | Depreciation<br>allowance<br>in excess<br>of related<br>depreciation<br>US\$'000 | Revaluation<br>of properties<br>US\$'000 | <b>Total</b><br>US\$'000 |
|   | 234 333  | υ υ υ υ υ υ υ υ υ υ υ υ υ υ υ υ υ υ υ    | 224 233                  |
| At 1 January 2021   | (45)   | (1,261)                                  | (1,306)                  |
| Deferred tax charged to the profit or loss during the year (note 11)              | (1)  | (23)                                     | (24)                     |
| Exchange realignment  |  | (1)                                      | (1)                      |
| At 31 December 2021 and 1 January 2022 Deferred tax charged to the profit or loss | (46)   | (1,285)                                  | (1,331)                  |
| during the year (note 11)   | (35)   | (32)                                     | (67)                     |
| Exchange realignment  | 20   | _  | 20                       |
| At 31 December 2022   | (61)   | (1,317)                                  | (1,378)                  |

For presentation purposes, certain deferred tax assets and liabilities have been offset in the statement of financial position. The following is an analysis of the deferred tax balances of the Group for financial reporting purposes:

|  | 2022<br>US\$'000 | 2021<br>US\$'000 |
|--|------------------|------------------|
| Deferred tax assets recognised in the consolidated statement of financial position  Deferred tax liabilities recognised in the consolidated statement of | 202              | 467              |
| financial position   | (1,378)          | (1,285)          |
| Net deferred tax liabilities   | (1,176)          | (818)            |

#### Notes:

- (a) Pursuant to the PRC Corporate Income Tax Law, a 10% withholding tax is levied on dividends declared to foreign investors from the foreign investment enterprises established in Mainland China. The requirement is effective from 1 January 2008 and applies to earnings after 31 December 2007. A lower withholding tax rate may be applied if there is a tax treaty between Mainland China and the jurisdiction of the foreign investors. The Group is therefore liable for withholding taxes on dividends distributed by those subsidiaries established in Mainland China in respect of earnings generated from 1 January 2008.
  - At 31 December 2022, no deferred tax has been recognised for withholding taxes that would be payable on the unremitted earnings that are subject to withholding taxes of the Group's subsidiaries established in Mainland China. In the opinion of the directors, it is not probable that these subsidiaries will distribute such earnings in the foreseeable future. The aggregate temporary differences associated with investments in subsidiaries in Mainland China for which deferred tax liabilities have not been recognised amounted to approximately US\$13,739,000 (2021: US\$14,014,000) as at 31 December 2022.
- (b) There are no income tax consequences attaching to the payment of dividends by the Company to its shareholders.

31 December 2022

### 27. DEFINED BENEFIT OBLIGATIONS

PEL, a subsidiary incorporated in Taiwan, has adopted a defined benefit pension plan (the "**Plan**"), covering substantially all employees recruited by PEL before the implementation of the Labour Pension Act of Taiwan on 1 July 2005. The defined benefit pension plan requires contributions to be made to separately administered funds.

(a) The movements in the defined benefit obligations and the fair value of plan assets during the year are as follows:

|  |   | 2022  |   |   | 2021  |   |
|--|---|---|---|---|---|---|
|  | Defined<br>benefit<br>obligations<br>US\$'000 | Fair value<br>of plan<br>assets<br>US\$'000 | Net<br>benefit<br>liability<br>US\$'000 | Defined<br>benefit<br>obligations<br>US\$'000 | Fair value<br>of plan<br>assets<br>US\$'000 | Net<br>benefit<br>liability<br>US\$'000 |
| At 1 January Pension cost charged/ (credited) to profit or loss:   | 684   | (174)                                       | 510                                     | 985   | (379)                                       | 606                                     |
| Current service cost   | -   | -   | _                                       | 7   | _   | 7                                       |
| Interest cost  | 4   | (1)   | 3                                       | 3   | (1)   | 2                                       |
|  | 4   | (1)   | 3                                       | 10  | (1)   | 9                                       |
| Remeasurement gains in other comprehensive income: Return on plan assets (excluding amounts included in net interest |   |   |   |   |   |   |
| expense) Actuarial gains arising from changes in financial   | -   | (19)  | (19)                                    | _   | (6)   | (6)                                     |
| assumptions Actuarial gains arising from   | (22)  | -   | (22)                                    | (25)  | _   | (25)                                    |
| experience adjustments   | (58)  | _   | (58)                                    | (45)  | _   | (45)                                    |
|  | (80)  | (19)  | (99)                                    | (70)  | (6)   | (76)                                    |
| Benefits paid Contributions from the   | (75)  | 75  | -                                       | (265)   | 265   | _                                       |
| employer   | _   | (116)                                       | (116)                                   | _   | (51)  | (51)                                    |
| Exchange realignment   | (66)  | 16  | (50)                                    | 24  | (2)   | 22                                      |
| At 31 December   | 467   | (219)                                       | 248                                     | 684   | (174)                                       | 510                                     |

31 December 2022

### 27. DEFINED BENEFIT OBLIGATIONS (continued)

(b) An analysis of the fair value of each category of the plan assets at the end of the reporting period is as follows:

|                           | 2022     | 2021     |
|---------------------------|----------|----------|
|                           | US\$'000 | US\$'000 |
|                           |          |          |
| Equity investments        | 138      | 104      |
| Debt instruments          | 35       | 33       |
| Cash and cash equivalents | 24       | 20       |
| Others                    | 22       | 17       |
|                           |          |          |
|                           | 219      | 174      |

### (c) Principal assumptions

The most recent actuarial valuation of the present value of the defined benefit obligations was carried out at the end of the reporting period by ClientView Management Consulting Co., Ltd, an independent professionally qualified actuary, using the projected unit credit method. The material actuarial assumptions used in determining the defined benefit obligations for the Group's defined benefit plan are as follows:

|                                  | 2022  | 2021  |
|----------------------------------|-------|-------|
|                                  |       |       |
| Discount rate                    | 1.25% | 0.70% |
| Expected rate of salary increase | 3.00% | 3.00% |

A quantitative sensitivity analysis for the effect of changes in the discount rate and the expected rate of salary increase on the net defined benefit obligations as at the end of the reporting period is as follows:

|                                  |          | Increase/     | Increas       |             |  |
|----------------------------------|----------|---------------|---------------|-------------|--|
|                                  |          | (decrease) in | (decrease) in |             |  |
|                                  |          | net defined   |               | net defined |  |
|                                  | Increase | benefit       | Decrease      | benefit     |  |
|                                  | in rate  | obligations   | in rate       | obligations |  |
|                                  | %        | US\$'000      | %             | US\$'000    |  |
| At 31 December 2022              |          |               |               |             |  |
| Discount rate                    | 0.25     | (10)          | 0.25          | 10          |  |
| Expected rate of salary increase | 0.25     | 10            | 0.25          | (10)        |  |
|                                  |          |               |               |             |  |
| At 31 December 2021              |          |               |               |             |  |
| Discount rate                    | 0.25     | (15)          | 0.25          | 15          |  |
| Expected rate of salary increase | 0.25     | 15            | 0.25          | (15)        |  |

31 December 2022

### 27. DEFINED BENEFIT OBLIGATIONS (continued)

### (c) Principal assumptions (continued)

The sensitivity analysis above has been determined based on a method that extrapolates the impact on net defined benefit obligations as a result of reasonable changes in key assumptions occurring at the end of the reporting period.

At 31 December 2022, the expected contribution to be made within the next 12 months out of the defined benefit obligations was US\$9,200 (2021: US\$12,000).

#### 28. SHARE CAPITAL

|   | 2022              | 2021              |
|---|-------------------|-------------------|
| Shares  |                   |                   |
| Authorised: 100,000,000,000 ordinary shares of HK\$0.01 each          | HK\$1,000,000,000 | HK\$1,000,000,000 |
|   |                   |                   |
|   | 2022              | 2021              |
|   | US\$'000          | US\$'000          |
|   |                   |                   |
| Issued and fully paid: 1,120,000,000 ordinary shares of HK\$0.01 each | 1,436             | 1,436             |
| 1,120,000,000 ordinary snares of HK\$0.01 each                        | 1,436             | 1,436             |

### 29. SHARE OPTION SCHEME

The Company's share option scheme (the "Share Option Scheme") was adopted pursuant to a resolution passed on 19 June 2018. The purpose of the Share Option Scheme is to give the eligible persons an opportunity to have a personal stake in the Company and help motivate eligible persons to optimise their future contributions to the Group and/or to reward them for their past contributions, to attract and retain or otherwise maintain ongoing relationships with such eligible persons who are significant to and/or whose contributions are or will be beneficial to the performance, growth or success of the Group, and additionally in the case of executives, to enable the Group to attract and retain individuals with experience and ability and/or to reward them for their past contributions. The Share Option Scheme remains in force for a period of ten years commencing on 13 July 2018 (the date of listing of the shares of the Company on the Main Board of the Stock Exchange) and shall expire on 12 July 2028. The board of directors of the Company may grant options to eligible persons to subscribe for shares in the Company subject to the terms of the Share Option Scheme.

31 December 2022

### 29. SHARE OPTION SCHEME (continued)

The total number of shares in respect of which options may be granted at any time under the Share Option Scheme is not permitted to exceed 10% of the shares of the Company in issue as at 13 July 2018, without prior approval from the Company's shareholders. Further, the maximum number of shares which may be issued upon exercise of all outstanding share options granted and yet to be exercised under the Share Option Scheme and any other schemes of the Company shall not exceed 30% of the issued share capital of the Company from time to time. The maximum number of shares issuable under share options to each eligible person in the Share Option Scheme within any 12-month period is limited to 1% of the ordinary shares of the Company in issue at any time. Any further grant of share options in excess of this limit is subject to shareholders' approval in a general meeting.

Options granted to a substantial shareholder or an independent non-executive director, or to any of their respective associates, in excess of 0.1% of the shares of the Company in issue at any time and with an aggregate value (based on the closing price of the Company's shares as stated in the daily quotation sheets issued by the Stock Exchange at the date of the grant) in excess of HK\$5 million, within any 12-month period up to and including the date of grant, are subject to shareholders' approval in advance in a general meeting.

Options granted must be taken up no later than 28 days after the day on which the offer was made, upon payment of HK\$1 by the grantee. Options may be exercised at any time during a period to be determined by the directors which shall not be later than ten years from the date of grant of the option subject to the provisions for early termination thereof.

The exercise price of the share options shall be a price determined by the board of directors of the Company and notified to an eligible person and shall be at least the highest of (i) the nominal value of a share of the Company; (ii) the closing price of the Company's shares as stated in the daily quotations sheet of the Stock Exchange on the offer date; and (iii) the average of the closing prices of the Company's shares as stated in the daily quotations sheets of the Stock Exchange for the five trading days immediately preceding the offer date.

No share options were granted during 2022 and 2021, and hence, there was no outstanding option under the Share Option Scheme as at 31 December 2022 and 2021.

### 30. RESERVES

- (a) The amounts of the Group's reserves and the movements therein for the current and prior years are presented in the consolidated statement of changes in equity.
- (b) The capital reserve represents shareholders' additional contributions in prior years.
- (c) The statutory reserves are reserves set aside in accordance with the Taiwan Companies Ordinance applicable to the Group's subsidiary established in Taiwan. None of the Group's statutory reserves was distributable in the form of cash dividend.

31 December 2022

### 31. NOTES TO THE CONSOLIDATED STATEMENT OF CASH FLOWS

### (a) Major non-cash transactions

During the year ended 31 December 2022, the Group had non-cash additions to right-of-use assets and lease liabilities of US\$2,072,000 (2021: US\$2,806,000) and US\$2,039,000 (2021: US\$1,689,000), respectively, in respect of lease arrangements for leasehold land and buildings.

### (b) Changes in liabilities arising from financing activities

### 2022

|                                   | Lease       |
|-----------------------------------|-------------|
|                                   | liabilities |
|                                   | US\$'000    |
|                                   |             |
| At 1 January 2022                 | 7,538       |
| Changes from financing cash flows | (2,349)     |
| New leases                        | 2,039       |
| Termination of leases             | (2,230)     |
| Interest expense                  | 378         |
| Exchange realignment              | (247)       |
|                                   |             |
| At 31 December 2022               | 5,129       |
|                                   |             |
| 2021                              |             |
|                                   |             |
|                                   | Lease       |
|                                   | liabilities |
|                                   | US\$'000    |
|                                   |             |
| At 1 January 2021                 | 7,903       |
| Changes from financing cash flows | (2,658)     |
| New leases                        | 1,689       |
| Interest expense                  | 527         |
| Exchange realignment              | 77          |
|                                   |             |
| At 31 December 2021               | 7,538       |

31 December 2022

### 31. NOTES TO THE CONSOLIDATED STATEMENT OF CASH FLOWS (continued)

### (c) Total cash outflow for leases

The total cash outflow for leases included in the statement of cash flows is as follows:

| Within operating activities |  |
|-----------------------------|--|
| Within financing activities |  |

| 2022     | 2021     |
|----------|----------|
| US\$'000 | US\$'000 |
| 129      | 310      |
| 2,349    | 2,658    |
| 2,478    | 2,968    |

### 32. COMMITMENTS

#### (a) Capital commitments

The Group had the following capital commitments as at the end of the reporting period:

|   | 2022     | 2021     |
|---|----------|----------|
|   | US\$'000 | US\$'000 |
|   |          |          |
| Contracted, but not provided for in respect of:       |          |          |
| Acquisition of items of property, plant and equipment | -        | 170      |
| Acquisition of items of intangible assets             | 662      | _        |

### (b) Operating lease commitments

The Group has various lease contracts that have not yet commenced as at 31 December 2022. The future lease payments for these non-cancellable lease contracts are US\$49,000 (2021: US\$44,000) due within one year, US\$233,000 (2021: US\$229,000) due in the second to fifth years, inclusive, and nil (2021: US\$48,000) due after five years.

31 December 2022

### 33. RELATED PARTY DISCLOSURES

(a) In addition to the transactions detailed elsewhere in these financial statements, the Group entered into the following material transactions with related parties during the year:

|  | Notes | 2022     | 2021     |
|--|-------|----------|----------|
|  |       | US\$'000 | US\$'000 |
|  |       |          |          |
| A company beneficially owned by certain directors of |       |          |          |
| the Company  |       |          |          |
| Lease payments*                                      | (i)   | 248      | 248      |
|  |       |          |          |
| Subsidiaries of a company with significant influence |       |          |          |
| over the Company                                     |       |          |          |
| Public facility maintenance expenses*                | (iii) | 156      | 158      |
| Utility expenses and other charges*                  | (iii) | 530      | 395      |
| Shuttle bus service expenses*                        | (i)   | 322      | 168      |
| Building management expenses*                        | (ii)  | 233      | 229      |

#### Notes:

- (i) These transactions were determined with reference to prevailing market rates.
- (ii) These transactions were carried out at mutually agreed prices.
- (iii) The public facility maintenance expenses and utility expenses and other charges were reimbursed to the related party on the actual cost basis.
- \* These transactions also constitute continuing connected transactions as defined in Chapter 14A of the Listing Rules. Upon adoption of HKFRS 16, the lease of the office premises from the related company was recognised as a right-of-use asset of US\$292,000 (2021: US\$529,000) and a lease liability of US\$301,000 (2021: US\$536,000) as at 31 December 2022 and a lease payment of US\$248,000 was paid during the year ended 31 December 2022 (2021: US\$248,000).
- (b) The compensation of the key management personnel of the Group is summarised as follows:

|   | 2022     | 2021     |
|---|----------|----------|
|   | US\$'000 | US\$'000 |
|   |          |          |
| Short term employee benefits                          | 1,132    | 1,132    |
| Discretionary bonuses                                 | 688      | 689      |
| Defined contribution schemes contributions            | 23       | 17       |
|   |          |          |
| Total compensation paid and payable to key management |          |          |
| personnel   | 1,843    | 1,838    |

31 December 2022

### 34. FINANCIAL INSTRUMENTS BY CATEGORY

2022

| Equity investments at fair value through other comprehensive |
|--|
| income   |
| Trade receivables  |
| Financial assets included in prepayments, deposits and other |
| receivables  |
| Financial assets at fair value through profit or loss        |
| Cash and bank balances                                       |

Trade and bills payables Financial liabilities included in other payables and accruals Lease liabilities

| Financial Financial assets at fair assets at fair value through value profit or loss, Financial through other mandatorily assets at comprehensive designated amortised income as such cost Tota US\$'000 US\$'000 US\$'000 US\$'000  2,102 2,10 928 - 40,955 41,88  9,248 9,24 - 4,592 - 4,59 - 44,042 44,04 | 00             |
|--|----------------|
| 928 - 40,955 41,88<br>9,248 9,24<br>- 4,592 - 4,59   |                |
| 928 - 40,955 41,88<br>9,248 9,24<br>- 4,592 - 4,59   |                |
| 9,248 9,24<br>- 4,592 - 4,59   |                |
| - 4,592 - 4,59   | 33             |
| - 4,592 - 4,59   | 48             |
|  |                |
| 44,042 44,04   |                |
|  | 12             |
| 3,030 4,592 94,245 101,86  | 67             |
| Financia<br>liabilities a<br>amortise<br>cos<br>US\$'00  | at<br>ed<br>st |
| 20,50  | )2             |
| 2,12   |                |
| 5,12   |                |
|  | -9             |
| 27,75  |                |

31 December 2022

### 34. FINANCIAL INSTRUMENTS BY CATEGORY (continued)

2021

|  |                | Financial       |           |                |
|--|----------------|-----------------|-----------|----------------|
|  | Financial      | assets at fair  |           |                |
|  | assets at fair | value through   |           |                |
|  | value          | profit or loss, | Financial |                |
|  | through other  | mandatorily     | assets at |                |
|  | comprehensive  | designated      | amortised |                |
|  | income         | as such         | cost      | Total          |
|  | US\$'000       | US\$'000        | US\$'000  | US\$'000       |
| Equity investment at fair value through other comprehensive income | 2              | _               | _         | 2              |
| Trade receivables  | 4,748          | _               | 31,014    | 35,762         |
| Financial assets included in prepayments, deposits and other       |                |                 |           |                |
| receivables  | -              | -               | 6,029     | 6,029          |
| Financial assets at fair value through profit or loss              | -              | 7,417           | -         | 7,417          |
| Cash and bank balances   | _              | _               | 50,613    | 50,613         |
|  |                |                 |           |                |
|  | 4,750          | 7,417           | 87,656    | 99,823         |
|  |                |                 |           |                |
|  |                |                 |           | Financial      |
|  |                |                 |           | liabilities at |
|  |                |                 |           | amortised      |
|  |                |                 |           | cost           |
|  |                |                 |           | US\$'000       |
| Trade and bills payables   |                |                 |           | 20,315         |
| Financial liabilities included in other payables and accruals      |                |                 |           | 3,234          |
| Lease liabilities  |                |                 |           | 7,538          |
|  |                |                 |           |                |
|  |                |                 |           | 31,087         |

31 December 2022

### 35. FAIR VALUE AND FAIR VALUE HIERARCHY OF FINANCIAL INSTRUMENTS

Management has assessed that the fair values of cash and bank balances, trade receivables, trade and bills payables, financial assets included in prepayments, deposits and other receivables, and financial liabilities included in other payables and accruals approximate to their carrying amounts largely due to the short term maturities of these instruments.

The Group's finance department headed by the finance controller is responsible for determining the policies and procedures for the fair value measurement of financial instruments. The finance controller reports directly to the audit committee. At each reporting date, the finance department analyses the movements in the values of financial instruments and determines the major inputs applied in the valuation. The valuation is reviewed and approved by the management. The valuation process and results are discussed with the audit committee twice a year for interim and annual financial reporting.

The fair values of the financial assets and liabilities are included at the amount at which the instrument could be exchanged in a current transaction between willing parties, other than in a forced or liquidation sale. The following method and assumption was used to estimate the fair values:

The fair values of financial instruments traded in active markets are based on quoted market prices at the reporting date. The quoted market price used for financial assets held by the Group is the current price within the bid-ask spread which is the most representative of the fair value in the given circumstances. The fair values of other financial assets and financial liabilities are determined in accordance with the generally accepted pricing models based on discounted cash flow analysis.

The fair values of unlisted equity investments designated at fair value through other comprehensive income have been estimated using a comparable valuation technique, namely comparable transactions approach. The valuation requires the directors to determine market information of recent transactions (such as recent fund raising transactions undertake by the investees). The directors believe that the estimated fair values resulting from the valuation technique, which are recorded in the consolidated statement of financial position, and the related changes in fair values recorded in other comprehensive income, are reasonable, and that they were the most appropriate values at the end of the reporting period.

31 December 2022

### 35. FAIR VALUE AND FAIR VALUE HIERARCHY OF FINANCIAL INSTRUMENTS (continued)

### Fair value hierarchy

The following tables illustrate the fair value measurement hierarchy of the Group's financial instruments that are carried at fair value in the consolidated statement of financial position:

| Fair va                                   | Fair value measured using                                    |   |  |
|---|--|---|--|
| Quoted prices in active markets (Level 1) | Significant<br>observable<br>inputs<br>(Level 2)<br>US\$'000 | Significant<br>unobservable<br>inputs<br>(Level 3)<br>US\$'000                  | <b>Total</b><br>US\$'000   |
|   |  |   |  |
| _   | _  | 2,102   | 2,102  |
| _   | 928  | -   | 928  |
| 4,592                                     | _  | _   | 4,592  |
| 4,592                                     | 928  | 2,102   | 7,622  |
|   |  |   |  |
| _   | _  | 2   | 2  |
| _   | 4.748  | _   | 4,748  |
| 7,417                                     | _  | _   | 7,417  |
| 7,417                                     | 4,748  | 2   | 12,167   |
|   | Quoted prices in active markets (Level 1) US\$'000           | Quoted prices in active observable inputs (Level 1) (Level 2) US\$'000 US\$'000 | Quoted prices in active markets         Significant observable unobservable inputs inputs (Level 1) (Level 2) (Level 3) US\$'000         Clevel 3) US\$'000         US\$'000           -         -         2,102           -         928         -           -         -         -           4,592         928         2,102 |

During the year, there were no transfers of fair value measurements between Level 1 and Level 2 for both financial assets and financial liabilities (2021: Nil).

31 December 2022

### 36. FINANCIAL RISK MANAGEMENT OBJECTIVES AND POLICIES

The Group's principal financial instruments, other than an equity investment at fair value through other comprehensive income and financial assets at fair value through profit or loss, comprise cash and cash equivalents. The main purpose of these financial instruments is to raise finance for the Group's operations. The Group has various other financial instruments such as trade receivables and trade and bills payables, which arise directly from its operations.

The main risks arising from the Group's financial instruments are (a) interest rate risks, (b) foreign currency risk, (c) credit risk and (d) liquidity risk. The Group does not have any written risk management policies and guidelines. However, the board of directors meets periodically to analyse and formulate measures to manage the Group's exposure to these risks. Generally, the Group introduces conservative strategies on its risk management. As the Group's exposure to these risks is kept to a minimum, the Group has minimal use of derivatives and other instruments for trading purposes. The board of directors review and agree policies for managing each of these risks and they are summarised as follows:

### (a) Interest rate risk

The Group's exposure to the risk of changes in market interest rates relates primarily to the Group's cash at banks with floating interest rates.

If interest rates had been 100 basis points higher (lower) and all other variables were held constant, the Group's profit before tax for the year ended 31 December 2022 would have increased by US\$254,000 (2021: US\$407,000).

#### (b) Foreign currency risk

Foreign currency risk is the risk that the value of a financial instrument will fluctuate because of changes in foreign exchange rates. As a result of its significant investment operations in Mainland China and Vietnam, the Group's consolidated statement of financial position can be affected significantly by movements in the RMB/US\$ and Vietnamese Dong ("VND")/US\$ exchange rates.

The following table demonstrates the sensitivity at the end of the reporting period to reasonably possible changes in the RMB/US\$ and VND/US\$ exchange rates, with all other variables held constant, of the Group's profit before tax.

# Increase/(decrease) in profit before tax

| 2022     | 2021     |
|----------|----------|
| US\$'000 | US\$'000 |
|          |          |
| 483      | (57)     |
| (483)    | 57       |
| (379)    | 255      |
| 379      | (255)    |

If RMB weakens against US\$ by 5%
If RMB strengthens against US\$ by 5%
If VND weakens against US\$ by 5%
If VND strengthens against US\$ by 5%

31 December 2022

### 36. FINANCIAL RISK MANAGEMENT OBJECTIVES AND POLICIES (continued)

### (c) Credit risk

At the end of the reporting period, trade receivables from six (2021: six) customers of the Group accounted for approximately 75% (2021: 76%) of the Group's trade receivables.

The Group trades only with recognised and creditworthy third parties. It is the Group's policy that all customers who wish to trade on credit terms are subject to credit verification procedures. In addition, as receivable balances are monitored on an ongoing basis and the counterparty has a good history of repayment, the Group's exposure to bad debts is not significant.

#### Maximum exposure and year-end staging

The tables below show the credit quality and the maximum exposure to credit risk based on the Group's credit policy, which is mainly based on past due information unless other information is available without undue cost or effort, and year-end staging classification as at 31 December. The amounts presented are gross carrying amounts for financial assets.

#### As at 31 December 2022

Trade receivables\*
Financial assets included in prepayments,
deposits and other receivables – Normal\*\*
Cash and bank balances – Not yet past due

| 12-month | Lifetime   |          |
|----------|------------|----------|
| ECLs     | ECLs       |          |
|          | Simplified |          |
| Stage 1  | approach   | Total    |
| US\$'000 | US\$'000   | US\$'000 |
|          |            |          |
| -        | 42,239     | 42,239   |
|          |            |          |
| 9,248    | -          | 9,248    |
| 44,042   | -          | 44,042   |
|          |            |          |
| 53,290   | 42,239     | 95,529   |

31 December 2022

### 36. FINANCIAL RISK MANAGEMENT OBJECTIVES AND POLICIES (continued)

### (c) Credit risk (continued)

#### Maximum exposure and year-end staging (continued)

As at 31 December 2021

| 12-month | Lifetime                                    |   |
|----------|---|---|
| ECLs     | ECLs  |   |
|          | Simplified                                  |   |
| Stage 1  | approach                                    | Total   |
| US\$'000 | US\$'000                                    | US\$'000  |
| _        | 35,762                                      | 35,762  |
|          |   |   |
| 6,029    | _   | 6,029   |
| 50,613   | _   | 50,613  |
|          |   |   |
| 56,642   | 35,762                                      | 92,404  |
|          | Stage 1<br>US\$'000<br>-<br>6,029<br>50,613 | ECLs ECLs  Simplified  Stage 1 approach US\$'000 US\$'000  - 35,762  6,029 - 50,613 - |

<sup>\*</sup> For trade receivables to which the Group applies the simplified approach for impairment, information based on the provision matrix is disclosed in note 20 to the financial statements.

#### (d) Liquidity risk

The Group's objective is to maintain a balance between maintaining an adequate level of cash and cash equivalents to finance the Group's operations and investing surplus cash for higher return.

The credit quality of the financial assets included in prepayments, deposits and other receivables is considered to be "normal" when they are not past due and there is no information indicating that the financial assets had a significant increase in credit risk since initial recognition. Otherwise, the credit quality of the financial assets is considered to be "doubtful".

31 December 2022

### 36. FINANCIAL RISK MANAGEMENT OBJECTIVES AND POLICIES (continued)

### (d) Liquidity risk (continued)

The maturity profile of the Group's financial liabilities as at the end of the reporting period, based on the contractual undiscounted payments, is as follows:

### Group

|  |                 |                 | 2022     |          |                 |
|--|-----------------|-----------------|----------|----------|-----------------|
|  | Less than       | 3 to 12         | 1 to 5   | Over 5   |                 |
|  | 3 months        | months          | years    | years    | Total           |
|  | US\$'000        | US\$'000        | US\$'000 | US\$'000 | US\$'000        |
|  | 039 000         | 03\$ 000        | 03\$ 000 | 039 000  | 03\$ 000        |
|  | 400             | 4 =00           | 4 400    |          | = ===           |
| Lease liabilities                                    | 486             | 1,769           | 4,409    | 875      | 7,539           |
| Trade and bills payables                             | 20,452          | 50              | -        | -        | 20,502          |
| Other payables and accruals                          | 2,124           | -               | -        | -        | 2,124           |
|  |                 |                 |          |          |                 |
|  | 23,062          | 1,819           | 4,409    | 875      | 30,165          |
|  |                 |                 |          |          |                 |
|  |                 |                 | 2021     |          |                 |
|  | Less than       | 3 to 12         | 1 to 5   | Over 5   |                 |
|  | 3 months        | months          | years    | years    | Total           |
|  | US\$'000        | US\$'000        | US\$'000 | US\$'000 | US\$'000        |
|  |                 |                 |          |          |                 |
| Lease liabilities                                    | 734             | 1,922           | 5,022    | 941      | 8,619           |
|  |                 |                 |          |          |                 |
| Trade and bills pavables                             | 20.283          | 32              | _        | _        | 20.315          |
| Trade and bills payables Other payables and accruals | 20,283<br>3,234 | 32              | _        | _        | 20,315          |
| Trade and bills payables Other payables and accruals | 20,283          | 32              | -        | -        | 20,315<br>3,234 |
|  |                 | 32<br><br>1,954 | 5,022    | 941      |                 |

31 December 2022

### 36. FINANCIAL RISK MANAGEMENT OBJECTIVES AND POLICIES (continued)

### (e) Price risk

The Group is exposed to securities price risk because investments held by the Group are classified as financial assets at fair value through profit or loss. Unrealised gains and losses arising from the change in the fair value of financial assets at fair value through profit or loss are recognised in the profit or loss. To manage its price risk arising from investments in financial assets at fair value through profit or loss, the Group diversifies its portfolio. Diversification of the portfolio is determined in accordance with the limits set by the Group.

As at 31 March 2022, if market price of the Group's publicly-traded investments increased/decreased by 5% with all other variables held constant, the profit before tax of the Group would have increased/decreased by approximately US\$230,000 (2021: US\$371,000).

#### (f) Capital management

The primary objectives of the Group's capital management are to safeguard the Group's ability to continue as a going concern and to maintain healthy capital ratios in order to support its business and maximise the shareholders' value.

The Group manages its capital structure and makes adjustments to it in light of changes in economic conditions and the risk characteristics of the underlying assets. To maintain or adjust the capital structure, the Company may adjust the dividend payment to its shareholders or issue new shares to increase capital. No changes were made in the objectives, policies or processes for managing capital during the years ended 31 December 2022 and 2021.

31 December 2022

### 37. STATEMENT OF FINANCIAL POSITION OF THE COMPANY

Information about the statement of financial position of the Company as at the end of the reporting period is as follows:

|   | 2022<br>US\$'000 | 2021<br>US\$'000 |
|---|------------------|------------------|
| NON-CURRENT ASSETS                            |                  |                  |
| Investments in subsidiaries                   | 12,811           | 12,891           |
|   |                  |                  |
| CURRENT ASSETS                                |                  |                  |
| Prepayments, deposits and other receivables   | 27               | 36               |
| Due from subsidiaries  Cash and bank balances | 91,380<br>11,150 | 74,922           |
| Cash and dank dalances                        | 11,150           | 21,251           |
| Total current assets                          | 102,557          | 96,209           |
|   |                  |                  |
| CURRENT LIABILITIES                           |                  |                  |
| Other payables and accruals                   | 229              | 176              |
| Due to subsidiaries                           | 44,965           | 38,753           |
|   |                  |                  |
| Total current liabilities                     | 45,194           | 38,929           |
|   |                  |                  |
| Net current assets                            | 57,363           | 57,280           |
|   |                  |                  |
| Net assets                                    | 70,174           | 70,171           |
|   |                  |                  |
| EQUITY  |                  |                  |
| Issued capital                                | 1,436            | 1,436            |
| Reserves (note)                               | 68,738           | 68,735           |
|   |                  |                  |
| Total equity                                  | 70,174           | 70,171           |

31 December 2022

### 37. STATEMENT OF FINANCIAL POSITION OF THE COMPANY (continued)

Note:

A summary of the Company's reserves is as follows:

|   | Share    |          |          |
|---|----------|----------|----------|
|   | premium  | Retained |          |
|   | account  | profits  | Total    |
|   | US\$'000 | US\$'000 | US\$'000 |
| At 1 January 2021   | 28,633   | 54,610   | 83,243   |
| Loss for the year and total comprehensive loss for the year | -        | (4,410)  | (4,410)  |
| Final 2020 dividend   | -        | (1,443)  | (1,443)  |
| Special 2020 dividend                                       |          | (8,655)  | (8,655)  |
| At 31 December 2021 and 1 January 2022                      | 28,633   | 40,102   | 68,735   |
| Profit for the year and total comprehensive income for      |          |          |          |
| the year  | _        | 5,000    | 5,000    |
| Final 2021 dividend   | _        | (1,428)  | (1,428)  |
| Special 2021 dividend                                       |          | (3,569)  | (3,569)  |
| At 31 December 2022   | 28,633   | 40,105   | 68,738   |
|   |          |          |          |

### 38. APPROVAL OF THE FINANCIAL STATEMENTS

The financial statements were approved and authorised for issue by the board of directors on 29 March 2023.

# **Particulars of Investment Properties**

### **INVESTMENT PROPERTIES**

| Location   | Use         | Tenure            | Attributable interest of the Group |
|--|-------------|-------------------|------------------------------------|
| Factory Block 5 No. 31 Qijie First Road Nancun Town Panyu Guangzhou People's Republic of China   | Industrial  | Medium term lease | 100%                               |
| Plant Room No. 31 Qijie First Road Nancun Town Panyu Guangzhou People's Republic of China        | Industrial  | Medium term lease | 100%                               |
| Dormitory Block 1 No. 31 Qijie First Road Nancun Town Panyu Guangzhou People's Republic of China | Residential | Medium term lease | 100%                               |

# Five-Year Financial Summary

A summary of the consolidated results and of the assets, liabilities and equity of the Group for the last five financial years is as follows:

### **RESULTS**

|                            | Year ended 31 December |          |          |          |          |  |  |
|----------------------------|------------------------|----------|----------|----------|----------|--|--|
|                            | 2022                   | 2021     | 2020     | 2019     | 2018     |  |  |
|                            | US\$'000               | US\$'000 | US\$'000 | US\$'000 | US\$'000 |  |  |
|                            |                        |          |          |          |          |  |  |
| Revenue                    | 218,188                | 146,673  | 156,022  | 223,161  | 221,849  |  |  |
|                            |                        |          |          |          |          |  |  |
| Profit before tax          | 11,868                 | 1,145    | 3,752    | 2,467    | 9,067    |  |  |
| Income tax                 | (1,523)                | 2,757    | (763)    | (3,033)  | (1,697)  |  |  |
|                            |                        |          |          |          |          |  |  |
| Profit/(loss) for the year | 10,345                 | 3,902    | 2,989    | (566)    | 7,370    |  |  |

### **ASSETS, LIABILITIES AND EQUITY**

|                   | At 31 December |          |          |          |          |  |  |
|-------------------|----------------|----------|----------|----------|----------|--|--|
|                   | 2022           | 2021     | 2020     | 2019     | 2018     |  |  |
|                   | US\$'000       | US\$'000 | US\$'000 | US\$'000 | US\$'000 |  |  |
|                   |                |          |          |          |          |  |  |
| TOTAL ASSETS      | 189,831        | 190,781  | 192,610  | 188,562  | 190,072  |  |  |
| TOTAL LIABILITIES | (48,213)       | (51,237) | (47,805) | (54,117) | (47,471) |  |  |
|                   |                |          |          |          |          |  |  |
| NET ASSETS        | 141,618        | 139,544  | 144,805  | 134,445  | 142,601  |  |  |
|                   |                |          |          |          |          |  |  |
| TOTAL EQUITY      | 141,618        | 139,544  | 144,805  | 134,445  | 142,601  |  |  |