



(Stock Code : 2357)

2023 INTERIM REPORT

CONTENTS

2	Highlights of Interim Results
3	Management Discussion and Analysis
13	Disclosure of Interests and Other Information
18	Consolidated Balance Sheet
22	Balance Sheet of the Company
25	Consolidated Income Statement
28	Income Statement of the Company
30	Consolidated Cash Flow Statement
33	Cash Flow Statement of the Company
35	Consolidated Statement of Changes in Shareholders' Equit
37	Statement of Changes in Shareholders' Equity of the Comp
39	Notes to the Financial Statements

- y
- bany
- 103 Corporate Information

HIGHLIGHTS OF INTERIM RESULTS

The board of directors (the "**Board**") of AviChina Industry & Technology Company Limited (the "**Company**") hereby announces the unaudited interim results of the Company and its subsidiaries (collectively, the "**Group**") for the six months ended 30 June 2023 prepared according to the China Accounting Standards for Business Enterprises.

Revenue	RMB40,873 million
Net profit attributable to the owners of the parent company	RMB1,543 million
Earnings per share – Basic and diluted	RMB0.199
Shareholders' equity attributable to parent company	RMB30,885 million

INTERIM DIVIDEND

The Board proposed that no interim dividend would be declared and paid for the six months ended 30 June 2023.

BUSINESS REVIEW

In the first half of 2023, the global economy continued to experience a downward trend, and the economic recovery faced numerous uncertainties. China's economic encountered new difficulties and challenges, but remained positive overall rebound and long-term prospects with sustained recovery. Confronted with the complex and severe internal and external environment, Aviation Industry Corporation of China, Ltd.* (中國航空工業集團有限公司) ("AVIC") persevered through difficulties, maintaining a favorable operational momentum. It consistently intensified efforts in independent technological innovation, achieved tangible results across various tasks, and pushed forward with high-quality development. AVIC has been listed in the Fortune Global 500 for 15 consecutive years, ranking the 150th. Meanwhile, AVIC ranked the second on the Global 500 of Aerospace and Defense Industry.

In the first half of 2023, the Group was committed to building a world-class aviation high-tech industrial group, practicing pragmatism, striving hard and being united, steadily developing its businesses and actively playing the roles of scientific and technological innovation, industry control and safety support. The Company was listed in the Fortune 500 listed companies in China, ranking 212nd.

In the first half of 2023, the Group continued to promote the restructuring and integration of business. AVICOPTER PLC* (中航直升機股份有限公司) ("AVICOPTER") purchased the equity interests in Changhe Aircraft Industries (Group) Co., Ltd.* (昌河飛機工業(集團)有限責任公司) ("Changhe Aircraft") and Harbin Aircraft Industry Group Co., Ltd.* (哈爾濱飛機工業集團有限責任公司) ("Harbin Aircraft") held by the Company and AVIC respectively by way of issuing consideration shares, which would further integrate the helicopter business and enhance core competitiveness of the Group. China Avionics Systems Co., Ltd.* (中航航空電子系統股份有限公司) ("AVIC Avionics") completed the Share Swap and Absorption of AVIC Electromechanical Systems Co., Ltd.* (中航機載系統股份有限公司) ("AVIC Airborne), which would further perfect the business of aviation ancillary system and vigorously promote the systematisation, integration and intelligentisation development of the airborne industry. Meanwhile, AVIC Avionics successfully raised supporting funds of approximately RMB5 billion to further optimize its capital structure and provide financial support for the research, development and production of airborne products. The National Military-civilian Integration Industrial Investment Fund Co., Ltd.* (國家軍民融合產業投資基金有限責任公司) ("National Industrial Investment Fund") subscribed for 261,522,000 domestic shares issued by the Company and became a strategic shareholder of the Company.

The core competitiveness of the Group's helicopter products continued to increase. The AC311A helicopter conducted a field forced landing test flight and emergency rescue exercise, and the major scientific and technological research and industrialization of AC313 large helicopter was selected as one of the top ten innovative achievements of Jiangxi Province in 2022, which reflected the continuous improvements in emergency rescue system. The AC352 helicopter successfully completed the type rating training standardization test of the Flight Standard Board to ensure efficient operation and flight safety. The AC332 helicopter completed the static test of the horizontal landing attitude under the single skid landing condition to limit the loading, making new progress in static test of the entire helicopter. The AC312E helicopter completed the test flight of the aviation remote sensing devices, which promoted the development of the aerial geophysical exploration and remote sensing application field.

The Group further enhanced its international competitiveness in general aviation products. The twin-engine turboprop commuting-type Y-12F aircraft was awarded the type certificate by the European Aviation Safety Agency (EASA), which marked the first time for a domestic aircraft to obtain EASA type certificate.

The trainer business of the Group made new progress. The first CJ-6 civil aircraft produced by Jiangxi Hongdu Aviation Industry Co., Ltd.* (江西洪都航空工業股份有限公司) obtained the standard airworthiness certificate (AC), marking the first time that the CJ-6 civil aircraft was put into operation in the civil aviation market since it obtained the production permit (PC).

The aviation ancillary system and related business of the Group developed steadily. AVIC JONHON Optronic Technology Co., Ltd.* (中航光電科技股份有限公司) ("JONHON Optronic") commenced the project of integrated system for liquid cooling source series products, which pushed forward the leapfrog development of the liquid cooling business to a new stage. The first phase of the Huanan Industrial Base Project was put into operation smoothly, which pushed the high-end manufacturing industrialization standard to a new level. The six types of products developed by Chengdu CAIC Electronics Co., Ltd.* (成 都凱天電子股份有限公司) ("AVIC Kaitian") such as atmospheric data equipment were awarded CTSOA certificates by the Civil Aviation Administration of China (CAAC), laying a solid foundation for the research and development and production of domestic civil aircraft. The smoke detector developed by Tianjin Aviation Mechanical and Electrical Co., Ltd.* (天津航空機 電有限公司) was awarded the CAAC-CTSOA certificate by the CAAC for the technical standard requirement project, which further expanded the market of civil aviation products.

The business scope of the Group's aviation engineering services business continued to expand. China Aviation Planning and Design Institute Co., Ltd.* (中國航空規劃設計研究總院有限公司) ("AVIC CAPDI") won the 20th Tien-yow Jeme Civil Engineering Prize for two projects and the 15th Gold Award of China's Construction Engineering Steel Structure for seven projects, continuously enhancing its market influence. The Group won the bid for the second final assembly line project of Airbus A320 series aircraft to better meet the market demand for Airbus aircraft; won the bid for the digital assembly production line of sensor, continuously upgrading its ability to build the digital and intelligent aviation system; won the bid for multiple ecological and environmental projects, contributing to the construction of an ecological energy environment with aviation wisdom and strength.

In the first half of 2023, the Group actively undertook economic and social responsibilities, continued to create economic, social and environmental values, implemented the "Carbon Peak and Carbon Neutrality" strategy, and made every effort to push forward the construction of green aviation, clean aviation and green zero-carbon aviation. The Group continued to improve the level of compliant operation, comprehensively enhanced the anti-risk ability, closely communicated with investors by creating various online and offline communication channels, and continuously enhanced its market image.

BUSINESS OUTLOOK

In the second half of 2023, AVIC will continue to strengthen scientific and technological innovation, collaborate in technological research and development and ensure a safe and stable supply chain of the industrial chain; enhance the scale and quality of strategic emerging industries, and promote the transformation and upgrading of the traditional industries; and implement the improvement actions of further reform, so as to continuously improve its core competitiveness and core functions.

30 October 2023 is the 20th anniversary of the listing of the Company, which is a milestone for us and also a new beginning. In the second half of 2023, the Group will continue to be committed to building a world-class aviation high-tech industrial group by seizing the opportunity to complete the integration and reorganization of the helicopter business. The Group will actively expand the influence through the Tianjin Helicopter Expo, support the construction of the civil helicopter industry base in Tianjin and advanc the progress of civil helicopter industrialization. The Group will make further efforts to promote the Leading Innovative Power Project and pool strengths to carry out original and leading scientific and technological researches. The Group will optimize the industrial layout and actively seek the merger and acquisition opportunities in the domestic and overseas aviation industrial chain, thus further optimizing the capital structure and shareholders' structure. The Group will strengthen market connections and safeguard market image, enhance governance capability, prevent operational risks and continue to promote high-quality development.

FINANCIAL REVIEW

Due to the completion of the Share Swap and Absorption of AVIC Electromechanical by AVIC Avionics in April 2023, the financial data of the Group in the corresponding period of the preceding year was restated pursuant to the relevant regulations and requirements.

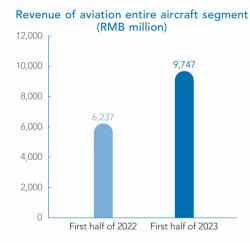
Unless otherwise stated, the financial data in the corresponding period of the preceding year referred in this report has been restated.

The business segments of the Group are divided into aviation entire aircraft segment, aviation ancillary system and related business segment, and aviation engineering services segment.

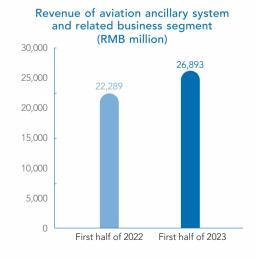


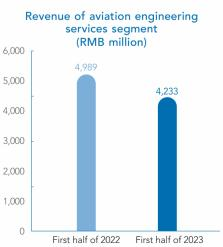
Revenue

For the six months ended 30 June 2023, the Group recorded a revenue of RMB40,873 million, representing an increase of RMB7,358 million or 21.95% as compared with that of RMB33,515 million in the corresponding period of last year, which was mainly attributable to the increase in revenue of helicopters and avionics products.



Segment Information





6

For the six months ended 30 June 2023, the revenue of the aviation entire aircraft segment of the Group amounted to RMB9,747 million, representing an increase of 56.28% as compared with that in the corresponding period of last year, which was mainly attributable to the increase in sales volume of helicopter products and the price adjustment of certain helicopter products during the reporting period. The revenue of the aviation entire aircraft segment accounted for 23.85% of the total revenue of the Group. The revenue of the aviation ancillary system and related business segment of the Group amounted to RMB26,893 million, representing an increase of 20.66% as compared with that in the corresponding period of last year, which was mainly attributable to the increase in revenue of avionics products during the reporting period. The revenue of the aviation ancillary system and related business segment of the Group. The revenue of the aviation ancillary system and related business segment of the Group. The revenue of the increase in revenue of avionics products during the reporting period. The revenue of the aviation ancillary system and related business segment accounted for 65.80% of the total revenue of the Group. The revenue of the aviation engineering services segment of the Group amounted to RMB4,233 million, representing a decrease of 15.15% as compared with that in the corresponding period of last year. This was mainly due to the continuous improvement of business structure, certain subsidiaries completed the disposal of new energy and other businesses at the end of the last year. The revenue of the aviation engineering services segment accounted for 10.35% of the total revenue of the Group.

For the six months ended 30 June 2023, the segment profit of the aviation entire aircraft segment of the Group amounted to RMB335 million, representing an increase of RMB242 million or 260.22% as compared with that of RMB93 million in the corresponding period of last year, which was mainly attributable to the increase in sales volume of helicopter products and the increase in gross profit due to the price adjustment of certain helicopter products. The segment profit of the aviation ancillary system and related business segment of the Group amounted to RMB4,316 million, representing an increase of RMB529 million or 13.97% as compared with that of RMB3,787 million in the corresponding period of last year, which was mainly attributable to the increase of revenue from the avionics business. The segment profit of the aviation engineering services segment of the Group amounted to RMB218 million, representing a decrease of RMB20 million or 8.40% as compared with that of RMB238 million in the corresponding period of last year, the main reason was that certain subsidiaries completed the disposal of new energy and other businesses at the end of the last year.

Gross Profit

For the six months ended 30 June 2023, the Group recorded a gross profit of RMB9,746 million, representing an increase of RMB1,685 million or 20.90% as compared with that of RMB8,061 million in the corresponding period of last year, which was mainly attributable to the increase in revenue of helicopters and avionics products and the price adjustment of certain helicopter products during the reporting period. The comprehensive gross profit margin was 23.84% during the reporting period, which was basically the same as compared with that in the corresponding period of last year.

Selling Expenses

For the six months ended 30 June 2023, the selling expenses of the Group amounted to RMB473 million, representing an increase of RMB72 million or 17.96% as compared with that of RMB401 million in the corresponding period of last year, which was mainly attributable to the increase in advertising and promotional expenses, sales personnel travel expenses, and sales service fees of the Group for expanding the market. The selling expenses accounted for 1.16% of the revenue during the reporting period, representing a decrease of 0.04 percentage point as compared with that of 1.20% in the corresponding period of last year.

Administrative Expenses

For the six months ended 30 June 2023, the administrative expenses of the Group amounted to RMB2,433 million, representing an increase of RMB213 million or 9.59% as compared with that of RMB2,220 million in the corresponding period of last year, which was mainly attributable to the increase in the amortization of the equity incentive during the reporting period due to the completion of the grant of shares under the A-share Restricted Stock Incentive Plan (Phase III) by JONHON Optronic (a subsidiary of the Company) at the end of December 2022. The administrative expenses accounted for 5.95% of the revenue during the reporting period, representing a decrease of 0.67 percentage point as compared with that of 6.62% in the corresponding period of last year.

Research and Development Expenses

For the six months ended 30 June 2023, the R&D expenses of the Group amounted to RMB2,551 million, representing an increase of RMB539 million or 26.79% as compared with that of RMB2,012 million in the corresponding period of last year, which was mainly attributable to the enhanced R&D input by certain subsidiaries during the reporting period. The R&D expenses accounted for 6.24% of the revenue during the reporting period, representing an increase of 0.24 percentage point as compared with that of 6.00% in the corresponding period of last year.

Finance Costs

For the six months ended 30 June 2023, the finance costs of the Group amounted to RMB-151 million, which was basically the same as compared with that in the corresponding period of last year. Details are set out in Note 27 to the financial statements.

Net Profit Attributable to the Owners of the Parent Company

For the six months ended 30 June 2023, the net profit attributable to the owners of the parent company amounted to RMB1,543 million, representing an increase of RMB326 million or 26.79% as compared with that of RMB1,217 million in the corresponding period of last year, which was mainly attributable to the increase in revenue of helicopters and avionics products and the increase in gross profit due to the price adjustment of certain helicopter products during the reporting period.

Liquidity and Financial Resources

As at 30 June 2023, the cash and cash equivalents of the Group amounted to RMB28,613 million, which were mainly derived from cash and bank deposits at the beginning of 2023, funds generated from non-public issuance of domestic shares by the Company during the reporting period, funds generated from non-public issuance of A shares by a subsidiary during the reporting period and funds generated from business operations during the reporting period.

As at 30 June 2023, the total borrowings of the Group amounted to RMB14,046 million, of which short-term borrowings amounted to RMB6,041 million, current portion of long-term borrowings amounted to RMB1,581 million, and non-current portion of long-term borrowings amounted to RMB6,424 million.

As at 30 June 2023, the bank borrowings of the Group amounted to RMB6,585 million with an average interest rate of 3% per annum, representing a decrease of RMB693 million as compared with that at the beginning of the reporting period; and other borrowings amounted to RMB7,461 million with an average interest rate of 3% per annum, representing an increase of RMB196 million as compared with that at the beginning of the reporting period.

MORTGAGED AND PLEDGED LOANS

As at 30 June 2023, the Group's total mortgaged and pledged borrowings amounted to RMB267 million, among which RMB92 million was mortgaged by house buildings with a net book value of RMB9 million and RMB175 million was pledged by notes receivable and accounts receivable with a net book value of RMB179 million.

GEARING RATIO

As at 30 June 2023, the Group's gearing ratio was 7.88% (8.12% as at 31 December 2022 (as restated)), which was derived from dividing the total borrowings by the total assets as at 30 June 2023.

EXCHANGE RATE RISKS

The Group mainly operates in the PRC and most of its transactions are settled in Renminbi. The directors of the Company (the "**Directors**") are of the opinion that the exchange rate risks to the Group are not significant and will not have any material adverse impact on the Group's financial positions.

CONTINGENT LIABILITIES

As at 30 June 2023, the Group had no significant contingent liabilities.

MATERIAL ACQUISITIONS AND DISPOSALS

On 13 April 2023, AVIC Avionics issued 2,567,240,755 A shares as a result of the Share Swap and Absorption, and the total issued share capital of AVIC Avionics increased from 1,917,798,835 shares to 4,485,039,590 shares. On 18 July 2023, AVIC Avionics issued 353,857,040 A shares as a result of the Subscription, and the total issued share capital of AVIC Avionics increased from 4,485,039,590 shares to 4,838,896,630 shares. By then, the Share Swap and Absorption and Subscription has been completed. For details, please refer to the announcements of the Company dated 26 May 2022, 10 June 2022, 26 October 2022, 13 April 2023 and 18 July 2023, and the circular of the Company dated 29 September 2022.

On 18 July 2023, (i) the Company, AVIC and AVICOPTER entered into the Asset Acquisition Supplemental Agreement II to, among others, agree the Consideration and the number of Consideration Shares; (ii) the Company and AVICOPTER entered into the Profit Undertaking Agreement pursuant to which the Company agreed to compensate AVICOPTER under certain events; (iii) the Company and AVICOPTER entered into the Supplemental Agreement I of Share Subscription Agreement I to, among others, amend the conditions to effectiveness of the Share Subscription Agreement I; and (iv) AVIC Airborne Systems and AVICOPTER entered into the Supplemental Agreement I of Share Subscription Agreement II to, among others, amend the conditions to effectiveness of the Share Subscription Agreement II. Immediately prior to and after completion, (i) the Company shall be directly interested in approximately 92.43% and indirectly interested in approximately 53.62% in Changhe Aircraft, respectively; and (ii) the Company shall be directly interested in approximately 80.79% and indirectly interested in approximately 53.62% in Harbin Aircraft, respectively. Upon completion, Changhe Aircraft and Harbin Aircraft shall remain as subsidiaries of the Company and shall continue to be consolidated into the Group's accounts. As the transactions contemplated under the Asset Acquisition Agreements involve (i) a disposal of a majority interest in Changhe Aircraft and Harbin Aircraft by the Company; and (ii) an acquisition of the same by AVICOPTER (being a subsidiary of the Company), they are in substance a group reorganization which will result in an effective net disposal of approximately 38.81% and 27.17% equity interest in Changhe Aircraft and Harbin Aircraft, respectively, to the minority shareholders of AVICOPTER. Application has been made to, and approval has been obtained from, the HongKong Stock Exchange for the adoption of the Alternative Tests in respect of the Net Disposals pursuant to Rule 14.20 of the Listing Rules. As the highest of the relevant percentage ratios (after adopting the Alternative Tests) in respect of the Net Disposals are less than 25%, the Net Disposals constitute a discloseable transaction of the Company and is subject to the reporting and announcement requirements under Chapter 14 of the Listing Rules. On 18 July 2023, AVICOPTER was a subsidiary of the Company and was held directly and indirectly as to 49.30% in aggregate by the Company. Immediately upon Completion, the Company shall be directly and indirectly interested in approximately 53.62% of the total issued shares of AVICOPTER. Therefore, the issue of 120,850,378 Consideration Shares to the Company shall constitute an acquisition by the Company under Chapter 14 of the Listing Rules. As the highest of the relevant percentage ratios in respect of the acquisition are less than 5%, the acquisition does not constitute a discloseable transaction of the Company under Chapter 14 of the Listing Rules. On 18 July 2023, AVIC was the controlling Shareholder of the Company and it held approximately 60.25% equity interests in the Company directly and indirectly. The acquisition of 7.57% and 19.21% equity interests in Changhe Aircraft and Harbin Aircraft, respectively, by AVICOPTER from AVIC constitute a connected transaction of the Company under Chapter 14A of the Listing Rules. As the highest of the relevant percentage ratios (other than the profit ratio) for the acquisition of 7.57% and 19.21% equity interests in Changhe Aircraft and Harbin Aircraft by AVICOPTER is more than 0.1% but less than 5%, the acquisition is subject to the reporting and announcement requirements, but is exempt from the circular and independent shareholders' approval requirements under Chapter 14A of the Listing Rules. Besides, On 18 July 2023, other than the interests held by the Group in AVICOPTER, AVIC was indirectly interested in approximately 0.95% of the total issued shares of AVICOPTER. Immediately upon Completion, AVIC will be directly and indirectly interested in approximately 3.67% of the total issued shares of AVICOPTER (other than the interests held by the Group in AVICOPTER). As the Company's interests in AVICOPTER will be diluted upon the issue of an aggregate of 21,278,892 Consideration Shares to AVIC, such issue of an aggregate of 21,278,892 Consideration Shares constitutes deemed disposal of interests in AVICOPTER and a connected transaction of the Company under Rule 14A.24 of the Listing Rules. As the highest of the relevant percentage ratios (other than the profit ratio) for the issue of an aggregate of 21,278,892 Consideration Shares to AVIC is more than 0.1% but less than 5%, such issue of Consideration Shares is subject to the reporting and announcement requirements, but is exempt from the circular and independent shareholders' approval requirements under Chapter 14A of the Listing Rules. For details, please refer to the announcements of the Company dated 23 December 2022, 9January 2023, 15 March 2023 and 18 July 2023.

USE OF PROCEEDS

As at 30 June 2023, a total of RMB6,521 million out of the proceeds raised by the Company had been utilized in the manufacturing and research and development of advanced trainers, helicopters and aviation composite materials, the acquisition of assets in aviation business and equity investments as well as the supplement working capital. In the end of 2018, the net proceeds raised by the Company through H share placing were approximately HK\$1,346 million (the "**H Share Placing**"). In June 2023, the net proceeds raised by the Company through non-public issuance of domestic shares were approximately RMB1,000 million (the "**Domestic Shares Issuance**"). As at the date of the report, the Company has utilized the proceeds from the H Share Placing and the Domestic Shares Issuance according to the plan for use of proceeds as disclosed in the announcements of the Company dated 14 December 2018 and 9 May 2023. However, due to factors such as the COVID-19 pandemic, the Company was unable to implement the potential acquisition of aviation equity interest or aviation assets. As affected by the international situation and the macroeconomic environment, the timeline for completion of utilization of the net proceeds from the H Share Placing may be delayed from the planned timetable, the Company will continue to disclose the progress of the actual utilization of the net proceeds from the H Share Placing the use of proceeds from the H Share Placing and the Domestic Shares Issuance is the other placing and the Domestic Shares Issuance is the actual utilization of the net proceeds from the H Share Placing may be delayed from the planned timetable, the Company will continue to disclose the progress of the actual utilization of the net proceeds from the H Share Placing in its future periodic reports. Set out below is the information regarding the use of proceeds from the H Share Placing and the Domestic Shares Issuance:

Use of proceeds	Net proceeds utilized in 2023	Utilized net proceeds up to 30 June 2023	Unutilized net proceeds as of 30 June 2023	Expected timeline for completion of utilization of the net proceeds
H Share Placing				
Investment in aviation product businesses, the industrialization projects of aviation research institutes and industry investment fund for aviation business, the funding of acquisitions of aviation equity interest or aviation assets and for general corporate purposes	Nil	Approximately RMB963 million, of which approximately RMB812 million was used in investment in aviation product businesses and approximately RMB151 million was used in industrialization projects of aviation research institutes and investment fund for aviation business	Approximately RMB239 million will all be intended to use in investment in aviation product businesses	2024 or before
Domestic Shares Issuance				
To supplement working capital	Approximately RMB1,000 million, all used to supplement the working capital	all used to supplement the working capital	Nil 9	All used to supplement the working capital

EMPLOYEES

As at 30 June 2023, the Group had 67,121 employees. The Group's staff costs amounted to RMB7,305 million for the six months ended 30 June 2023, representing an increase of RMB650 million or 9.77% as compared with that of RMB6,655 million in the corresponding period of last year.

The remuneration policies and employee training programs of the Company remained the same as those set out in the published 2022 annual report of the Company dated 26 April 2023 (the "**2022 Annual Report**").

CHANGE OF DIRECTORS, SUPERVISORS AND SENIOR MANAGEMENT

Please refer to the 2022 Annual Report for the change of Directors, supervisors and senior management as at the date of the 2022 Annual Report.

At the annual general meeting held on 18 May 2023, Mr. Sun Jizhong has been appointed as executive Director, for a term of office commencing from the date on which his proposed appointment is approved at the annual general meeting until the date on which the election of the new session of the Board is resolved at the annual general meeting to be convened in 2024.

MODEL CODE FOR SECURITIES TRANSACTIONS BY DIRECTORS AND SUPERVISORS

The Company has adopted the Model Code for Securities Transactions by Directors of Listed Issuers (the "**Model Code**") set out in Appendix 10 to the Rules Governing the Listing of Securities on the Hong Kong Stock Exchange (the "**Listing Rules**"), and the Shares Trading Management Rules for Directors, supervisors, senior management and employees of the Company as its own guidelines for securities transactions by the Directors, supervisors, senior management and employees of the Company. The Board has also confirmed that, having made specific enquiries of all the Directors and supervisors, all the Directors and supervisors of the Company had complied with the required standards for securities transactions by Directors and supervisors set out in the Model Code for the six months ended 30 June 2023.

INTERESTS AND SHORT POSITIONS OF DIRECTORS, SUPERVISORS AND CHIEF EXECUTIVE IN THE SHARES, UNDERLYING SHARES AND DEBENTURES OF THE COMPANY AND ITS ASSOCIATED CORPORATIONS

As at 30 June 2023, save as disclosed below and to the best knowledge of the Directors, none of the Directors, supervisors or chief executive of the Company had interests or held short positions in the shares ("**Shares**"), underlying Shares and/or debentures of the Company and/or its associated corporations (within the meaning of Part XV of the Securities and Futures Ordinance (the "**SFO**"), as recorded in the register required to be kept by the Company pursuant to Section 352 of the SFO, or as otherwise notified to the Company and the Hong Kong Stock Exchange pursuant to Divisions 7 and 8 of Part XV of the SFO.

Name of Director/	Class of		Number of		Nature of
Supervisor	Shares	Capacity	Shares	in issue	Shares held
Yan Lingxi (a Director)	H Share	Beneficial owner	267,740	0.003%	Long position
Zheng Qiang (a supervisor)	H Share	Beneficial owner	239,687	0.003%	Long position
		Interest of Spouse	966	0.000%	Long position
Zhao Zhuo (a supervisor)	H Share	Beneficial owner	69,110	0.001%	Long position

Note: As at 30 June 2023, Mr. Sun Jizhong held 48,513 A shares in AVIC Shenfei Aircraft Company Limited* (中航沈飛股份有限公司) ("AVIC Shenfei"), representing approximately 0.002% of the total issued share capital of AVIC Shenfei. Mr. Zheng Qiang held 33,500 A shares in AVIC Industry-Finance Holdings Co., Ltd* (中航工業產融控股股份有限公司) ("AVIC Industry-Finance"), representing approximately 0.0003% of the total issued share capital of AVIC Industry-Finance are subsidiaries of AVIC, and therefore are associated corporation (within the meaning of Part XV of the SFO) of the Company.

SHAREHOLDING OF SUBSTANTIAL SHAREHOLDERS

As at 30 June 2023, to the best knowledge of the Directors, pursuant to the register of members kept under section 336 of the SFO, the shareholders holding 5% or more equity interests in the class Shares and underlying Shares of the Company were as follows:

Name of Shareholder	Class of Shares	Capacity	Number of Shares	Approximate percentage of shareholdings to the same class of Shares in issue	Nature of Shares held
AVIC (Note 1)	H Shares	Beneficial owner; Interest in controlled corporation	3,553,069,569	57.21%	Long position
	Domestic Shares (Note 2)	Beneficial owner	1,250,899,906	83.36%	Long position
Tianjin Free Trade Zone Investment Company Limited* (天津保税區投資有限公司) ("Tianjin Free Trade Zone Investment")	Domestic Shares (Note 2)	Beneficial owner	249,769,500	16.64%	Long position
Airbus (Note 3)	H Shares	Beneficial owner	312,255,827	5.03%	Long position

Note:

- Out of the 3,553,069,569 H Shares held by AVIC, 3,297,780,902 H Shares are held directly as beneficial owner, 183,404,667 H Shares are held through AVIC Airborne Systems Company Limited* (中航機載系統有限公司), its wholly-owned subsidiary, 18,346,000 H Shares are held by AVIC through China Aviation Industry (Hong Kong) Company Limited* (中國航空工業集團(香港)有限公司), its wholly-owned subsidiary, and 53,538,000 H Shares are held by AVIC through AVIC Industry-Finance, its non-wholly-owned subsidiary.
- Pursuant to the equity acquisition and share issuance agreement dated 28 November 2019, the Company issued 1,500,669,406 Domestic Shares as the consideration for the acquisition, among which, 1,250,899,906 and 249,769,500 Domestic Shares were issued to AVIC and Tianjin Free Trade Zone Investment, respectively. The issuance of Domestic Shares was completed on 24 December 2020.
- 3. European Aeronautic Defence and Space Company EADS N.V. officially changed its name to Airbus on 1 January 2014.
- 4. Pursuant to the share subscription agreement dated 9 May 2023, the Company issued 261,522,000 Domestic Shares to National Industrial Investment Fund. The issuance of Domestic Shares was completed on 3 July 2023.

Save as disclosed above and to the best knowledge of the Directors, as at 30 June 2023, the Company had not been notified of any other interests and short positions in 5% or more than 5% of the class Shares and underlying Shares of the Company which had been recorded in the register of members kept under section 336 of the SFO.

AUDIT AND RISK MANAGEMENT COMMITTEE

The Board has established the Audit and Risk Management Committee and formulated the Terms of Reference of the Audit and Risk Management Committee in accordance with the actual situation of the Company and the Guide for Effective Audit Committees issued by the Hong Kong Institute of Certified Public Accountants and other rules. The Audit and Risk Management Committee had reviewed the Group's unaudited interim consolidated financial statements for the six months ended 30 June 2023.

CORPORATE GOVERNANCE

The Company has strictly complied with various applicable laws, rules and regulations as well as its articles of association to standardize its operation. After reviewing the corporate governance arrangement adopted by the Company, the Board is of the view that the Company has complied with the requirements of the principles and code provisions set out in the Corporate Governance Code as set out in Part 2 of Appendix 14 to the Listing Rules for the six months ended 30 June 2023.

OTHER EVENTS

On 6 January 2023, (i) the Company, AVIC and Changhe Aircraft entered into Capital Contribution Agreement I, pursuant to which AVIC agreed to make a capital contribution of RMB124,630,126.37 in Changhe Aircraft by way of capitalisation of capital reserve (exclusively state-owned); and (ii) the Company, AVIC and Harbin Aircraft entered into Capital Contribution Agreement II, pursuant to which AVIC agreed to make a capital contribution of RMB604,948,510.10 in Harbin Aircraft by way of capitalisation of capital reserve (exclusively state-owned). Upon completion of the Capital Contribution, (i) the registered capital of Changhe Aircraft will increase from RMB442,591,998.72 to RMB478,821,686.62, the equity interests of the Company in Changhe Aircraft will be diluted from 100% to approximately 92.43%, and Changhe Aircraft will remain as a subsidiary of the Company; and (ii) the registered capital of Harbin Aircraft will increase from RMB1,184,958,700 to RMB1,466,723,259.90, the equity interests of the Company in Harbin Aircraft will be diluted from 100% to approximately 80.79%, and Harbin Aircraft will remain as a subsidiary of the Company. As at the date of this report, Changhe Aircraft and Harbin Aircraft are subsidiaries of the Company, and AVIC is the controlling shareholder of the Company. AVIC is a connected person of the Company under Chapter 14A of the Listing Rules. Accordingly, the Capital Contribution constitutes connected transaction of the Company under Chapter 14A of the Listing Rules. As the Company's equity interests in Changhe Aircraft and Harbin Aircraft will be diluted upon completion of the Capital Contribution, the Capital Contribution also constitutes deemed disposal of equity interests in Changhe Aircraft and Harbin Aircraft under Rule 14A.24 of the Listing Rules. For details, please refer to the announcement of the Company dated 6 January 2023.

On 10 February 2023, the Company, AviChina Industrial Investment Co., Ltd.* (中航科工產業投資有限責任公司) ("AviChina Industrial Investment", a wholly-owned subsidiary of the Company) and Beijing AviChina Phrase I Aviation Industrial Investment Fund (Limited Partnership)* (北京中航一期航空工業產業投資基金(有限合夥)) ("the Fund") entered into the Property Transfer Agreements. Pursuant to the Property Transfer Agreements, the Company and AviChina Industrial Investment agreed to sell, and the Fund agreed to acquire (i) the 19.19% equity interests held by the Company in AVIC Jincheng Unmanned Systems Co., Ltd.* (中航金城無人系統有限公司); (ii) the 10.00% equity interests held by the Company in AVIC Nanjing Electromechanical Technology Co., Ltd.* (中航工業南京機電科技有限公司); (iii) the 35.26% equity interests held by the Company in AVIC Nanjing Servo Control Systems Co., Ltd.* (中航工業南京伺服控制系統有限公司); (iv) the 18.44% equity interests held by AviChina Industrial Investment in AVIC Guohua (Shanghai) Laser Display Technology Co., Ltd.* (中航國畫 (上海)激光顯示科技有限公司); (v) the 23.4481% equity interests held by the Company in AVIC GYRO (Beijing) Photoelectricity Technology Co., Limited* (中航捷鋭(北京)光電技術有限公司); (vi) the 33.00% equity interests held by the Company in AVIC ATM System & Equipment Corporation Limited* (中航空管系統裝備有限公司); and (vii) the 10,300,000 shares held by the Company in AVIC Biam New Materials Technology Engineering Co., Ltd.* (中航百慕新材料技術工程股份有限公司) (representing 9.44% of the then total share capital of AVIC Biam New Materials Technology Engineering Co., Ltd.*) (collectively "the Target Equity Interests") at the total Consideration of RMB562.3924 million. As at the date of this report, AVIC is the controlling shareholder of the Company. The executive partner of the Fund is AVIC Rongfu Fund Management Co., Ltd.* (中航融富基 金管理有限公司) ("AVIC Rongfu Fund"), which is held as to more than 30% by AVIC. Therefore, AVIC Rongfu Fund and the Fund are connected persons of the Company under Chapter 14A of the Listing Rules. Therefore, the Disposals constitute connected transactions of the Company under Chapter 14A of the Listing Rules. For details, please refer to the announcement of the Company dated 10 February 2023.

On 28 April 2023, AVIC Kaitian has entered into the Subscription Agreement and the Supplemental Subscription Agreement with AVIC Avionics, AVIC Investment Holdings Co., Ltd.* (中航投資控股有限公司), AVIC Chengdu Aircraft Design Institute* (中國航空工業集團公司成都飛機設計研究所) and AVIC Chengdu Aircraft Industrial (Group) Co., Ltd.* (成都飛機工業(集團)有 限責任公司) (the "Existing Shareholders"), Guangdong Hongtu Technology Co., Ltd.* (廣東鴻圖科技股份有限公司), Beijing Avichina Phrase I Aviation Industrial Investment Fund (Limited Partnership)* (北京中航一期航空工業產業投資基金(有限合夥)), Royal Wind (Beijing) Aviation Asset Restructuring Private Equity Investment Partnership (Limited Partnership)* (禦風(比京) 航空資產結構調整私募股權投資基金合夥企業(有限合夥)) and AIC Yuhua (Shenzhen) Airborne Systems Industry Investment Partnership (Limited Partnership)* (航投譽華(深圳)機載系統產業投資合夥企業(有限合夥)) (the "External Strategic Investors"), AVIC, and Chengdu Hengchuang Enterprise Management Partnership (Limited Partnership)* (成都衡創企業管理合夥企業(有限合夥)), Chengdu Gengchuang Corporate Management Partnership (Limited Partnership)* (成都耘創企業管理合夥企業(有限合夥)), Chengdu Lingchuang Enterprise Management Partnership (Limited Partnership)* (成都淩創企業管理合夥企業(有 限合夥)) and Chengdu Shengchuang Enterprise Management Partnership Enterprise (Limited Partnership)* (成都勝創企業 管理合夥企業(有限合夥)) (the "Employee Stock Ownership Platforms"). Pursuant to the Subscription Agreement and the Supplemental Subscription Agreement, the External Strategic Investors, AVIC and the Employee Stock Ownership Platforms have agreed to subscribe for new shares of AVIC Kaitian. Upon completion, the shareholding of AVIC Avionics in AVIC Kaitian has been diluted from approximately 88.30% to approximately 61.16%, and AVIC Kaitian remained as a subsidiary of the Company. For details, please refer to the announcements of the Company dated 10 December 2021, 10 June2022, 1 May 2023 and 12 May 2023.

On 9 May 2023, the Company and National Industrial Investment Fund entered into the Share Subscription Agreement, pursuant to which the Company has agreed to issue and National Industrial Investment Fund has agreed to subscribe for an aggregate of 261,522,000 Domestic Shares at the subscription price of HK\$4.34 (equivalent to approximately RMB3.82) per subscription share, which represents a premium of approximately 0.93% to the closing price of HK\$4.30 per H Share as quoted on the Hong Kong Stock Exchange on 9 May 2023 (i.e. the date of the Share Subscription Agreement). The Company intends to use all the net proceeds from the non-public issuance to replenish working capital. The total number of 261,522,000 Domestic Shares to be issued under the Share Subscription Agreement, with an aggregate nominal value of RMB261,522,000, represents (i) approximately 17.43% of the total number of issued Domestic Shares of the Company and approximately 3.39% of the total number of issued Shares of the Company as at the date of the Share Subscription Agreement; and (ii) approximately 14.84% of the enlarged total number of issued Domestic Shares after the completion and approximately 3.28% of the enlarged total number of issued Shares of the Company after the completion. After deducting the issuance expense, the net proceeds from the non-public issuance are approximately RMB999,798,848 and the net price per subscription share is approximately RMB3.82. The subscription shares were issued under the General Mandate. On 3 July 2023, the non-public issuance has been completed. Upon completion, the total number of issued shares of the Company increased from 7,711,332,242 Shares to 7,972,854,242 Shares, among which 6,210,662,836 Shares are overseas listed foreign invested Shares and 1,762,191,406 Shares are Domestic Shares. For details, please refer to the announcements of the Company dated 9 May 2023 and 3 July 2023.

PURCHASE, SALE AND REDEMPTION OF SECURITIES

For the six months ended 30 June 2023, neither the Company nor any of its subsidiaries purchased, sold or redeemed any of the Company's listed securities.

^{*} For identification purpose only

Consolidated Balance Sheet

Prepared by: AviChina Industry & Technology Company Limited

Unit: RMB

		30 June 2023	31 December 2022
Items	Note V	(Unaudited)	(Restated)
Current assets:			
Monetary funds	1	30,673,140,070	43,773,730,634
Settlement reserve		-	_
Loans to banks and other financial institutions		-	
Financial assets held for trading	2	1,470,657,979	529,364,682
Derivative financial assets		-	_
Notes receivable	3	6,489,509,876	12,224,148,437
Accounts receivable	4	42,783,409,725	30,600,251,049
Receivables financing		355,432,594	407,969,551
Prepayments	5	7,271,658,421	7,805,827,864
Premium receivable		_	-
Reinsurance premium receivable		-	-
Reinsurance contract provision receivable		-	-
Other receivables	6	355,041,411	244,684,808
Including: Interest receivable		-	-
Dividends receivable		7,812,442	11,812,442
Financial assets purchased under agreements to resell		_	-
Inventories	7	39,547,431,516	39,945,910,540
Contract assets	8	9,160,287,203	4,135,452,071
Held-for-sale assets		11,184,603	11,184,603
Non-current assets due within one year		400,000,000	500,000,000
Other current assets		1,335,487,896	750,629,028
Total current assets		139,853,241,294	140,929,153,267

Consolidated Balance Sheet (Continued)

Prepared by: AviChina Industry & Technology Company Limited

Unit: RMB

		30 June 2023	31 December 2022
Items	Note V	(Unaudited)	(Restated)
			100
Non-current assets:			
Loans and advances		-	-
Debt investment			-
Other debt investment		-	_
Long-term receivables		1,241,950	1,241,950
Long-term equity investments	9	2,618,213,234	3,083,328,235
Other equity instrument investments	10	4,129,790,013	3,792,710,496
Other non-current financial assets		-	-
Investment properties	11	523,834,167	521,870,564
Fixed assets	12	20,656,902,873	19,915,295,010
Construction-in-progress	13	4,081,479,927	4,362,983,096
Bearer biological assets		-	-
Oil and gas assets			-
Right-of-use assets	14	410,528,295	402,549,365
Intangible assets	15	3,836,927,702	3,876,726,846
Development expenditure		-	-
Goodwill		167,540,481	167,540,481
Long-term deferred expenses		60,773,174	43,290,729
Deferred income tax assets		768,621,532	713,346,879
Other non-current assets		1,173,790,224	1,312,000,048
Total non-current assets		38,429,643,572	38,192,883,699
Total assets		178,282,884,866	179,122,036,966

Note: The comparative amounts of the consolidated balance sheet as at 31 December 2022, the consolidated income statement, consolidated statement of changes in equity and consolidated statement of cash flows for the period from January to June 2022 are restated for illustrative purposes as the Group has included AVIC Electromechanical, a subsidiary under common control, in the scope of consolidation.

Legal representative: Yan Lingxi Person in charge of accounting: Wang Jingmin Person in charge of the accounting department: Hu Wanlin

Consolidated Balance Sheet (Continued)

Prepared by: AviChina Industry & Technology Company Limited

30 June 2023 31 December 2022 Items Note V (Unaudited) (Restated) **Current Liabilities:** Short-term borrowings 16 5,880,162,744 6,876,412,133 Borrowings from the central bank Placements from banks and other financial institutions Financial liabilities held for trading 115,082,561 48,392,809 Derivative financial liabilities Notes payable 17 8,999,359,908 13,387,068,195 Accounts payable 18 40,497,519,657 36,638,728,483 Advances 55,560,844 51,201,255 Contract liabilities 19 20,390,881,474 24,734,281,527 Financial assets sold under agreements to repurchase Deposits and placements from other financial institutions Securities brokering Securities underwriting Employee compensation payable 1,918,193,524 2,863,037,839 513,763,090 Tax payable 2,308,502,912 Other payables 3,241,143,052 3,736,744,970 Including: Interest payable Dividends payable 159,017,804 142,061,557 Fees and commissions payable Reinsurance amounts payable _ Held-for-sale liabilities Non-current liabilities due within one year 1,685,225,020 4,558,751,262 Other current liabilities 661,016,378 992,063,138 Total current liabilities 83,957,908,252 96,195,184,523

Unit: RMB

Consolidated Balance Sheet (Continued)

Prepared by: AviChina Industry & Technology Company Limited

30 June 2023 31 December 2022 Note V (Unaudited) (Restated) Items Non-current liabilities: Insurance contract reserves Long-term borrowings 20 5,407,492,763 2,121,629,735 Bonds payable Including: Preferred shares Perpetual bonds Lease liabilities 21 343,002,859 336,411,229 Long-term payables -2,298,913,919 -1,402,886,040 Long-term employee compensation payable 1,707,745,890 1,452,124,635 Estimated liabilities 542,097,755 647,899,871 Deferred income 1,226,148,144 1,217,267,125 Deferred income tax liabilities 664,998,178 583,750,508 Other non-current liabilities 1,928,552,219 2,451,370,702 Total non-current liabilities 9,521,123,889 7,407,567,765 **Total liabilities** 93,479,032,141 103,602,752,288 Shareholders' equity: 22 Share capital 7,972,854,242 7,711,332,242 Other equity instruments Including: Preferred shares Perpetual bonds Capital reserves 13,472,531,843* 13,917,089,719* Less: treasury shares 384,533,447 Other comprehensive income 211,164,546 Special reserves 586,809,959 510,537,937 Surplus reserves 373,902,267 373,902,267 General risk reserve 8,094,867,875* Undistributed profits 7,169,523,872* Total shareholders' equity attributable to parent company 30,885,499,633 29,893,550,583 Minority equity 53,918,353,092 45,625,734,095 Total shareholders' equity 84,803,852,725 75,519,284,678 Total liabilities and shareholders' equity 178,282,884,866 179,122,036,966

Note: The comparative amounts of the consolidated balance sheet as at 31 December 2022, the consolidated income statement, consolidated statement of changes in equity and consolidated statement of cash flows for the period from January to June 2022 are restated for illustrative purposes as the Group has included AVIC Electromechanical, a subsidiary under common control, in the scope of consolidation.

* As disclosed in the 2023 Interim Results Announcement dated on 22 August 2023, the capital reserves and undistributed profits at the end of the period were RMB14,511,191,965 and RMB7,056,207,753, respectively, and at the beginning of the period (as restated) were RMB14,955,749,841 and RMB6,130,863,750. The Company has corrected the mistake as above.

Legal representative: Yan Lingxi Person in charge of accounting: Wang Jingmin Person in charge of the accounting department: Hu Wanlin

21

Unit: RMB

Balance Sheet of the Company

Prepared by: AviChina Industry & Technology Company Limited

Unit: RMB

Items Current assets: Monetary funds Financial assets held for trading Derivative financial assets Notes receivable Accounts receivable Receivables financing Prepayments Other receivables	(Unaudited) 193,479,383 1,354,842,467 - - 340,786 - 761,255	(Audited 303,564,813 362,824,767 - - 340,786
Monetary funds Financial assets held for trading Derivative financial assets Notes receivable Accounts receivable Receivables financing Prepayments	1,354,842,467 - - 340,786 -	362,824,76
Financial assets held for trading Derivative financial assets Notes receivable Accounts receivable Receivables financing Prepayments	1,354,842,467 - - 340,786 -	362,824,76
Financial assets held for trading Derivative financial assets Notes receivable Accounts receivable Receivables financing Prepayments	1,354,842,467 - - 340,786 -	362,824,767
Derivative financial assets Notes receivable Accounts receivable Receivables financing Prepayments	_ _ 340,786 _	-
Notes receivable Accounts receivable Receivables financing Prepayments	-	340,78
Accounts receivable Receivables financing Prepayments	-	340,78
Receivables financing Prepayments	-	0.1077.0
Prepayments	761 255	
Other receivables	273,719,366	249,082,15
Including: Interest receivable	273,717,300	247,002,13
Dividends receivable	18,519,114	
	10,317,114	-
Inventories	-	
Contract assets	-	
Held-for-sale assets	-	
Non-current assets due within one year	400,000,000	500,000,00
Other current assets	2,190	
Total current assets	2,223,145,447	1,415,812,519
Debt investment Other debt investment		
	_	-
Long-term receivables	1,191,950	1,191,95
Long-term equity investments	15,349,267,252	15,222,414,66
Other equity instrument investments	1,921,567,572	1,734,174,94
Other non-current financial assets	_	
Investment properties	24,915,921	25,495,57
Fixed assets	362,400	452,440
Construction-in-progress	_	
Bearer biological assets	_	-
Oil and gas assets	_	
Right-of-use assets	13,522,535	14,137,26
Intangible assets	441,656	497,26
Development expenditure		177,20
Goodwill	_	
Long-term deferred expenses	282,237	
Deferred income tax assets	5,737,839	6,247,02
Other non-current assets	10,000,000	10,000,00
Total non-current assets	17,327,289,362	17,014,611,12
Total assets	19,550,434,809	18,430,423,640

Legal representative: Yan Lingxi Person in charge of accounting: Wang Jingmin Person in charge of the accounting department: Hu Wanlin

Balance Sheet of the Company (Continued)

Prepared by: AviChina Industry & Technology Company Limited		Unit: RMB
	30 June 2023	31 December 2022
ltems	(Unaudited)	(Audited)
Current liabilities:		
Short-term borrowings	_	
Financial liabilities held for trading	_	_
Derivative financial liabilities	_	_
Notes payable	_	_
Accounts payable	_	
Advances	_	-
Contract liabilities	_	
Employee compensation payable	10,355,338	9,713,292
Tax payable	15,110,651	29,905,333
Other payables	441,204,591	472,394,752
Including: Interest payable	-	
Dividends payable	_	_
Held-for-sale liabilities	_	-
Non-current liabilities due within one year	5,744,767	4,565,092
Other current liabilities	_	_
Total current liabilities	472,415,347	516,578,469
Non-current liabilities:		
Long-term borrowings	-	-
Bonds payable	-	-
Including: Preferred shares	-	-
Perpetual bonds	-	-
Lease liabilities	7,179,112	8,391,617
Long-term payables	-	-
Long-term employee compensation payable	-	-
Estimated liabilities	-	-
Deferred income	-	-
Deferred income tax liabilities	165,045,058	114,883,960
Other non-current liabilities	-	
Total non-current liabilities	172,224,170	123,275,577
Total liabilities	644,639,517	639,854,046

Balance Sheet of the Company (Continued)

Prepared by: AviChina Industry & Technology Company Limited

Unit: RMB

	30 June 2023	31 December 2022
Items	(Unaudited)	(Audited)
Shareholders' equity:		
Share capital	7,972,854,242	7,711,332,242
Other equity instruments	-	-
Including: Preferred shares		-
Perpetual bonds	-	-
Capital reserves	9,014,813,278	8,276,651,521
Less: treasury shares	the second s	
Other comprehensive income	482,227,858	330,433,384
Special reserves	-	-
Surplus reserves	373,902,265	373,902,265
Undistributed profits	1,061,997,649	1,098,250,188
Total shareholders' equity	18,905,795,292	17,790,569,600
Tatel liebilities and shareholders' equity	10 550 424 200	10 420 422 / 4/
Total liabilities and shareholders' equity	19,550,434,809	18,430,423,646

Legal representative: Yan Lingxi Person in charge of accounting: Wang Jingmin Person in charge of the accounting department: Hu Wanlin

Consolidated Income Statement

Unit: RMB

Prepared by: AviChina Industry & Technology Company Limited

January to June January to June 2023 2022 Note V (Unaudited) (Restated) Items Ι. Total operating income 40,872,596,444 33,515,009,213 Including: Operating revenue 23 40,872,596,444 33,515,009,213 Interest income Earned premium Fee and commission income II. Total operating cost 36,662,197,283 30,040,625,461 23 Including: Operating cost 31,126,874,029 25,453,736,633 Interest expenses Fee and commission expenses Cash surrender amount Net expenses of claim settlement Net provision for insurance contract reserves Policyholder dividend expenses Reinsurance expenses Taxes and surcharges 230,397,952 103,695,060 24 472,509,574 401,393,836 Selling expenses Administrative expenses 25 2,432,695,722 2,219,800,473 Research and development expenses 26 2,550,591,101 2,012,264,615 Finance costs 27 -150,871,095 -150,265,156 Including: Interest expense 196,311,366 216,895,917 262,491,452 Interest income 321,819,736 Add: Other income 28 152,115,019 179,216,434 29 Investment income (loss to be listed with "-") 260,767,863 210,747,438 Including: Income from investment in associates and joint 145,285,393 ventures 131,411,585 Derecognition income of financial assets at amortised cost -9,348,064 -5,313,462 Exchange gain (loss to be listed with "-") Net exposure hedging income (loss to be listed with "-") Income from changes in fair value (loss to be listed with "-") 30 -8,125,550 5,314,476 Credit impairment loss (loss to be listed with "-") 31 -191,595,447 -242,939,489 Asset impairment loss (loss to be listed with "-") 32 -146,567,117 -123,155,974 Income from assets disposal (loss to be listed with "-") 910,677 2,679,867

Consolidated Income Statement (Continued)

Prepared by: AviChina Industry & Technology Company Limited

Unit: RMB

			January to June 2023	January to June 2022
lter	ns	Note V	(Unaudited)	(Restated)
III.	Operating profit (loss to be listed with "-")		4,277,904,606	3,506,246,504
	Add: Non-operating income		40,912,358	35,628,475
_	Less: Non-operating expenses		8,028,328	14,029,244
IV	Profit before tax (loss before tax to be listed with "-")		4,310,788,636	3,527,845,735
	Less: income tax expenses	33	364,710,100	377,837,424
				0,,,00,,12
v.	Net profit (net loss to be listed with "-")		3,946,078,536	3,150,008,311
	(I) Classified according to operating continuity			
	1. Net profit from continuing operations (net loss to be			
	listed with"-")		3,946,078,536	3,150,008,311
	2. Net profit from discontinuing operations (net loss to be			
	listed with "-")		-	-
	(II) Classified according to attribution of the ownership1. Net profit attributable to the owners of the parent			
	company (net loss to be listed with "-")		1,542,800,016	1,217,011,146
	2. Minority profit and loss (net loss to be listed with "-")		2,403,278,520	1,932,997,165
			2,403,276,320	1,732,777,103
VI.	Net of tax of other comprehensive income		238,845,762	-595,148,350
	Net of tax of other comprehensive income attributable to the			0,0,110,000
	owner of the parent company		175,165,301	-490,864,490
	(I) Other comprehensive income that cannot be reclassified			
	into profit or loss		174,650,169	-487,879,594
	1. Changes arising from re-measurement of the defined			
	benefit plan		-	-
	2. Other comprehensive income that cannot be reclassified			
	into profit or loss under the equity method		-	-111,465
	3. Changes in fair value of other equity instrument			
	investments		174,650,169	-487,768,129
	4. Changes in fair value of the enterprise's credit risk		-	-
	5. Others		-	-
	(II) Other comprehensive income that can be reclassified			
	into profit or loss		515,132	-2,984,896
	1. Other comprehensive income that can be reclassified into		0 (77	
	profit or loss under the equity method		-2,677	-
	2. Changes in fair value of other debt investments		-	-
	3. Amount charged into other comprehensive income arising from reclassification of financial assets			
			-	-
	4. Provision for credit impairment of other debt investments		-	-
	5. Reserves for cash flow hedge (effective parts of cash flow hedge profit or loss)		_	_
	6. Translation difference of foreign currency financial			
	statements		517,809	-2,984,896
	7. Others		_	-
	Net of tax of other comprehensive income attributable to			
	minority shareholders		63,680,461	-104,283,860

Consolidated Income Statement (Continued)

Unit: RMB

Prepared by: AviChina Industry & Technology Company Limited

		January to June 2023	January to June 2022
Items	Note V	(Unaudited)	(Restated)
VII. Total comprehensive income		4,184,924,298	2,554,859,961
Total comprehensive income attributable to shareholders of the			
parent company		1,717,965,317	726,146,656
Total comprehensive income attributable to minority			
shareholders		2,466,958,981	1,828,713,305
VIII. Earnings per share:			
(I) Basic earnings per share (RMB/share)	35	0.199	0.158
(II) Diluted earnings per share (RMB/share)	35	0.199	0.158

Note: The comparative amounts of the consolidated balance sheet as at 31 December 2022, the consolidated income statement, consolidated statement of changes in equity and consolidated statement of cash flows for the period from January to June 2022 are restated for illustrative purposes as the Group has included AVIC Electromechanical, a subsidiary under common control, in the scope of consolidation.

The business combinations under common control occurred in this period, the net profit realised by the acquired company before the acquisition is RMB292,316,477. The net profit realised by the acquired company in the previous period was RMB581,660,063.

Legal representative: Yan Lingxi Person in charge of accounting: Wang Jingmin Person in charge of the accounting department: Hu Wanlin

Income Statement of the Company

Prepared by: AviChina Industry & Technology Company Limited

Unit: RMB

		January to June	January to June
		2023	2022
lter	ns	(Unaudited)	(Unaudited
Ι.	Operating income	464,686	1,778,432
	Less: Operating cost	664,859	1,304,395
	Taxes and surcharges	431,406	1,063,073
	Selling expenses	-	-
	Administrative expenses	21,858,534	44,561,427
	Research and development expenses	-	376,291
	Finance costs	-4,910,362	-26,667,148
	Including: Interest expenses	-	-
	Interest income	-2,766,250	15,882,837
	Add: Other income	151,161	975,864
	Investment income (loss to be listed with "-")	617,957,414	704,129,833
	Including: Income from investment in associates and joint ventures	32,390,286	32,390,286
	Derecognition income of financial assets at amortised cost	-	-
	Net exposure hedging income (loss to be listed with "-")	-	-
	Income from changes in fair value (loss to be listed with "-")	-1,133,523	-13,865,631
	Credit impairment loss (loss to be listed with "-")	-1,558,171	137,412
	Asset impairment loss (loss to be listed with "-")	-	-
	Income from assets disposal (loss to be listed with "-")	-	-
П.	Operating profit (loss to be listed with "-")	597,837,130	672,517,872
	Add: Non-operating income	-	-
	Less: Non-operating expenses	408	2,899
	Profit before tax (loss before tax to be listed with "-")	597,836,722	672,514,973
		18,979,082	14,968,600
	Less: income tax expenses	10,777,002	14,700,000
IV.	Net profit (net loss to be listed with "-")	578,857,640	657,546,373
	(I) Net profit from continuing operations		
	(net loss to be listed with"-")	578,857,640	657,546,373
	(II) Net profit from discontinuing operations		
	(net loss to be listed with "-")	-	-

Income Statement of the Company (Continued)

Prepared by: AviChina Industry & Technology Company Limited		Unit: RMB
	January to June	January to June
	2023	2022
Items	(Unaudited)	(Unaudited)
V. Net of tax of other comprehensive income	153,590,875	-187,550,816
(I) Other comprehensive income that cannot be reclassified into profit or		
loss	153,590,875	-187,550,816
1. Changes arising from re-measurement of the defined benefit plan	-	
2. Other comprehensive income that cannot be reclassified into profit or		
loss under the equity method	-	2,000,777
3. Changes in fair value of other equity instrument investments	153,590,875	-189,551,593
4. Changes in fair value of the enterprise's credit risk	-	_
5. Others	-	-
(II)Other comprehensive income that can be reclassified into profit or loss	-	-
1. Other comprehensive income that can be reclassified into profit or loss		
under the equity method	-	_
2. Changes in fair value of other debt investments	-	-
3. Amount charged into other comprehensive income arising from		
reclassification of financial assets	-	-
4. Provision for credit impairment of other debt investments	-	-
5. Reserves for cash flow hedge (effective parts of cash flow hedge profit or loss)		
6. Translation difference of foreign currency financial statements		
7. Others		_
7. Others		
	722 440 545	
VI. Total comprehensive income	732,448,515	469,995,557

Legal representative: Yan Lingxi Person in charge of accounting: Wang Jingmin Person in charge of the accounting department: Hu Wanlin

by: AviChina Industry & Technology Company Limited

Consolidated Cash Flow Statement

Prepared by: AviChina Industry & Technology Company Limited

Unit: RMB

	January to June	January to Jun
	2023	202
Items	(Unaudited)	(Restated
I. Cash flow from operating activities:		
Cash received from sales of goods or rendering of services	26,747,768,760	19,837,701,07
Net increase in deposits and placements from financial institutions	_	
Net increase of borrowings from the central bank		
Net increase in placements from other financial institutions	_	
Cash received from premiums of original insurance contract	-	
Net amount of reinsurance business		
Net increase in deposits from policyholders and investment	-	
Cash received from interests, fees and commissions	-	
Net increase in placement from banks and other financial institutions	-	
Net increase in repurchasing	-	
Net cash received from securities brokering	-	
Refund of taxes and surcharges	737,590,035	290,914,7
Other cash received relating to operating activities	1,885,003,289	1,913,991,8
Subtotal of cash inflows from operating activities	29,370,362,085	22,042,607,6
Cash paid for purchase of goods and receipt of services	29,549,967,307	22,041,152,5
Net increase in loans and advances	-	
Net increase in deposits with the central bank and other banks	-	
Cash paid for claim settlements on original insurance contract	-	
Net increase in financial assets held for trading	-	
Net increase in loans to banks and other financial institutions	-	
Cash paid for interests, fees and commissions	-	
Cash paid for policy dividends	-	
Cash paid to and for employees	7,939,920,372	7,303,320,5
Taxes and surcharges cash payments	3,768,470,175	984,058,0
Other cash paid relating to operating activities	3,351,472,576	2,405,482,1
Subtotal of cash outflow from operating activities	44,609,830,430	32,734,013,2
Net cash flow from operating activities	-15,239,468,346	-10,691,405,5

Consolidated Cash Flow Statement (Continued)

Pre	pared by: AviChina Industry & Technology Company Limited		Unit: RMB
		January to June	January to June
		2023	2022
Iter	ns	(Unaudited)	(Restated)
п.	Cash flows from investing activities:		
	Cash received from return of investment	2,403,228,202	3,617,396,476
	Cash received from investment income	187,774,846	113,753,852
	Net cash received from disposal of fixed assets, intangible assets and other		
	long-term assets	18,263,017	5,647,585
	Net cash received from disposal of subsidiaries and other business entities	-	181,136,711
	Other cash received relating to investing activities	1,451,364,919	1,315,186,994
	Subtotal of cash inflows from investing activities	4,060,630,983	5,233,121,618
	Cash paid for the purchase and construction of fixed assets, intangible		
	assets and other long-term assets	1,999,989,070	1,396,735,311
	Cash paid to acquire investments	3,590,431,449	3,774,696,153
	Net increase in pledge loans	-	-
	Net cash paid for acquisition of subsidiaries and other business entities	-	-
	Other cash paid relating to investing activities	640,414,688	2,107,925,321
	Subtotal of cash outflows from investing activities	6,230,835,207	7,279,356,785
	Net cash flows from investing activities	-2,170,204,224	-2,046,235,167
	Cash flows from financing activities:		
	Cash received from absorbing investment	5,953,323,847	19,800,000
	Including: Cash received from minority shareholders' investment in	0,,00,020,01,	17,000,000
	subsidiaries	4,953,324,999	19,800,000
	Cash received from borrowings	7,729,717,502	5,456,100,680
	Cash received from bond issue	_	-
	Other cash received relating to financing activities	122,932,830	251,752,744
	Subtotal of cash inflow from financing activities	13,805,974,179	5,727,653,424
	Cash paid for repayments of debts	7,569,612,010	2,859,924,579
	Cash paid for distribution of dividends, profits or interest repayment	1,445,817,194	1,747,166,504
	Including: Dividends and profits paid to minority shareholders by		
	subsidiaries	678,021,042	975,855,633
	Other cash paid relating to financing activities	221,356,586	118,163,178
	Subtotal of cash outflow from financing activities	9,236,785,790	4,725,254,261
	<u> </u>		
	Net cash flow from financing activities	4,569,188,389	1,002,399,163

Consolidated Cash Flow Statement (Continued)

Prepared by: AviChina Industry & Technology Company Limited		Unit: RMB
	January to June	January to June
	2023	2022
Items	(Unaudited)	(Restated)
IV. Effect of foreign exchange rate changes on cash and cash equivalents	17,149,667	-8,716,343
V. Net increase in cash and cash equivalents	-12,823,334,513	-11,743,957,932
Add: Opening balance of cash and cash equivalents	41,436,794,140	30,438,314,635

Note: The comparative amounts of the consolidated balance sheet as at 31 December 2022, the consolidated income statement, consolidated statement of changes in equity and consolidated statement of cash flows for the period from January to June 2022 are restated for illustrative purposes as the Group has included AVIC Electromechanical, a subsidiary under common control, in the scope of consolidation.

Legal representative: Yan Lingxi Person in charge of accounting: Wang Jingmin Person in charge of the accounting department: Hu Wanlin

Cash Flow Statement of the Company

Prepared by: AviChina Industry & Technology Company Limited		Unit: RMB
	January to June	January to June
	2023	2022
Items	(Unaudited)	(Unaudited)
I. Cash flows from operating activities:		
Cash received from sales of goods or rendering of services	-	
Refund of taxes and surcharges	_	2,039,540
Other cash received relating to operating activities	65,099,475	489,256,687
Subtotal of cash inflows from operating activities	65,099,475	491,296,227
Cash paid for purchase of goods and receipt of services	-	-
Cash paid to and for employees	11,956,371	21,128,410
Taxes and surcharges cash payments	41,985,286	1,172,798
Other cash paid relating to operating activities	152,056,167	379,803,867
Subtotal of cash outflows from operating activities	205,997,824	402,105,075
Net cash flows from operating activities II. Cash flows from investing activities:	-140,898,349	89,191,152
Cash received from return of investment	2,107,278,202	1,891,769,733
Cash received from investment income	535,549,526	676,617,180
Net cash received from disposal of fixed assets, intangible assets and other	555,547,526	0,0,017,100
long-term assets	_	_
Net cash received from disposal of subsidiaries and other business entities	_	_
Other cash received relating to investing activities	_	_
Subtotal of cash inflows from investing activities	2,642,827,728	2,568,386,913
Cash paid for the purchase and construction of fixed assets, intangible		
assets and other long-term assets	_	107,434
Cash paid to acquire investments	2,997,731,049	1,795,541,145
Net cash paid for acquisition of subsidiaries and other business entities	-	-
Other cash paid relating to investing activities	-	-
Subtotal of cash outflows from investing activities	2,997,731,049	1,795,648,579
Net cash flows from investing activities	-354,903,321	772,738,334

Cash Flow Statement of the Company (Continued)

Prepared by: AviChina Industry & Technology Company Limited

Unit: RMB

		January to June	January to June
		2023	2022
lter	ns	(Unaudited)	(Unaudited)
III.	Cash flows from financing activities:		
	Cash received from absorbing investment	999,998,848	_
	Cash received from borrowings	-	-
	Cash received from bond issue	-	-
	Other cash received relating to financing activities	-	-
	Subtotal of cash inflows from financing activities	999,998,848	
	Cash paid for repayments of debts	-	-
	Cash paid for distribution of dividends, profits or interest repayment	614,721,759	616,906,579
	Other cash paid relating to financing activities	-	3,604,204
	Subtotal of cash outflows from financing activities	614,721,759	620,510,783
_	Net cash flows from financing activities	385,277,089	-620,510,783
IV.	Effect of foreign exchange rate changes on cash and cash equivalents	439,151	716,587
V.	Net increase in cash and cash equivalents	-110,085,430	242,135,290
	Add: Opening balance of cash and cash equivalents	303,564,813	61,429,523
VI.	Closing balance of cash and cash equivalents	193,479,383	303,564,813

Legal representative: Yan Lingxi Person in charge of accounting: Wang Jingmin Person in charge of the accounting department: Hu Wanlin

Equity
Shareholders
hanges in a
tement of C
solidated Sta
Cor

Prepared by: AviChina Industry & Technology Company Limited

Unit: RMB

Image Stare capital Referred Perpetual Contractorment	Others 0 1 1 1 1 1 1 1 1 1 1 1 1 1 1 1 1 1 1 1	comprehensive income 42,589,473 211,164,546 173,368,901 175,165,301	Special Surplus reserves reserves 497/012/913 373/900,833 - 1,434 - 1,434 - 1,434 510,537/937 373,902,267 510,537/937 373,902,267 	General risk reserve	Undistributed 6,276,676,727 8,04,42 8,91,986,703 7,169,523,872 7,169,523,872 2,23,44,003 1,542,800,016 -,2,345,834 -,2,345,834 -,2,345,834	Others Subtotal Minority equity - 28,123,578,856 30,028,979,410 - 28,123,578,856 30,028,979,410 - 1,769,109,851 15,559,552,792 - 29,893,550,583 45,625,734,095 - 291,949,059 8,246,959,981 - 1,717,965,317 2,466,958,981 - 1,717,965,317 2,446,959,981 - 1,717,965,317 2,446,956,981 - 1,877,762,776,976,981 - 1,877,762,776,976,981 - 1,877,762,776,976,981 - 1,877,762,776,976,981 - 1,877,762,776,976,981 - 1,877,762,776,976,981 - 1,877,762,777,987 - 1,877,766,976,976,976 - 1,877,762,777,976,976,976,976,976,976,976,976,976	58 58 11 11 11 11 11
7,711,332,242					276,676,727 860,442 991,986,703 169,523,872 169,523,872 25,344,003 242,534,003 -2,345,634 -2,345,634	- 28,123,578,856 30,028 - 861,876 861,876 - 1,769,109,851 15,595 - 29,893,550,583 45,625 - 991,949,050 8,292 - 117,77965,317 2466 - 1,717,965,317 2466 - 1,717,965,316 - 1,717,965,316 - 1,717,965,316 - 1,717,965,317 2466 - 1,717,965,316 - 1,717,965,316 - 1,717,966,317 2466 - 1,717,965,316 - 1,917,722,286 - 1,917,722 - 1,917,722,286 - 1,917,72	979,410 56,152,558,266 801,893 1,663,769 ,952,792 11,365,062,643 ,734,095 75,519,284,678 ,518,997 9,284,568,007 ,913,076 6,256,189,790 913,076 6,256,189,790 ,167,108 11,472,165,956
Error correction for previous period Business combination under common control -	- 221,008,651 - 821,008,651 - 13,917,089,719 - 444,557,876 - 444,599,452 - 738,476,848 738,476,848 1,328,443,124 	42,589,473 211,164,546 773,368,901 775,165,301				- 1,769,109,851 15,595 - 29,895,550,583 45,625 - 991,949,050 8,292 - 1,717,965,317 2,466 - 1,877,723,286 6,443 - 999,998,848 10,472	,952,792 17,365,062,643 ,734,095 75,519,284,678 ,618,997 9,284,568,047 ,958,981 4,184,924,298 ,958,981 4,184,924,298 ,953,716 6,256,189,790 ,167,108 11,472,165,956
Options Others Comparison of the current period 7/11.332.242 - - 15 Change in increase of the current period Total complexition of acrease of the current period 7/11.332.242 - - - 15 (Cances to be listed with **) 0.1 Total complexition interess of the current period 26/1522,000 - - - - 15 (II) Capital invested by shareholders 26/1522,000 - - - - - 2. Capital invested by shareholders 26/1522,000 - - - - - 3. Amount of share-based payment recognized 26/1522,000 - - - - - 3. Amount of share-based payment recognized 26/1522,000 - - - - - 1. Appropriation to surplus reserves 26/1522,000 - - - - - 1. Appropriation to stareholders 26/1522,000 - - - - - - 1. Appropriation to stareholders 26/1522,000 - - - - - - 1. Appropriation to stareholders 20/1522,000 - - - - - - - 1. Appropriat		211,164,546 173,388,901 175,165,301 -			- 169, 523, 872 255, 344, 003 542, 300, 016 - 2, 345, 834 - 2, 345, 834	 29,893,550,583 45,625 991,949,050 8,292 1,717,965,317 2,466 4,43 -187,723,286 6,443 -999,998,848 10,472 	734,095 75,519,284,678 (618,997 9,284,568,047 (958,981 4,184,924,298 (931,3076 6,256,189,790 (167,108 11,472,165,956
Change in increase or decrease to the current period (idercase to be listed with **) 26/522,000 - I) Total comprehensie income 26/522,000 - I) Capital invested and decreased by shareholders 26/522,000 - I) Ordinary states invested by other equity instrument holders 26/522,000 - I) Ordinary states invested by other equity instrument holders 26/522,000 - I) Ordinary states invested by other equity instrument holders - - III) Profit distribution as stareholders 'equity - - - III) Profit distribution to the stareholders' equity - - - III) Profit distribution to the stareholders' equity - - - III) Profit distribution to stareholders' equity - - - III) Appropriation to stareholders' equity - - - III) Internal carry-orer in shareholders' equity - - - III) Internal carry-orer in shareholders' - - - III) Internal carry-orer in shareholders' - - -	- 444,557,876 - 444,557,876 - 446,899,452 - 738,476,848 738,476,848 1,328,443,124 	173,368,901 175,165,301 - -	76,272,022 - -		225,344,003 542,800,016 -2,345,834 -		
1 otal comprehensive income 261,522,000 - - Capital invested and decreased by shareholders 261,522,000 - - 2. Capital invested by other equity instrument 261,522,000 - - 3. Amount of share-based payment recognized 261,522,000 - - - 3. Amount of share-based payment recognized - - - - - 4. Others 3. Amount of share-based payment recognized - - - - - - 7. Optimary shareholders' equity - <td< td=""><td></td><td>175,165,301 - -</td><td></td><td></td><td>-2,345,834 -2,345,834 -</td><td></td><td></td></td<>		175,165,301 - -			-2,345,834 -2,345,834 -		
1. Ördinary shares invested by shareholders 261,522,000 - - - 2. Capital invested by other equity instrument holders - - - - - 3. Amount of share-based payment recognized as shareholders' equity - <td>- 738,476,848 - 738,476,848</td> <td></td> <td></td> <td>· ·</td> <td>1 1</td> <td></td> <td></td>	- 738,476,848 - 738,476,848			· ·	1 1		
C. copial invested by outer equity instanting Amount of share-based payment recognized a. Amount of the shareholders' equity a. Transfer from capital reserves to share capital a.	143066,824 1,328,443,124 		i.	1		•	
3. Amount of state-based payment recognized as shareholders equity - 4. Others - Profit distribution - 1. Appropriation to suplus reserves - 2. Appropriation to shareholders - 3. Distribution to shareholders - 4. Others - 2. Appropriation to shareholders - 4. Others - 5. Internal carn-over in shareholders - 1. Transfer from capital reserves to share capital -	- 143066,824						
as shareholders' equity	- 143066,824						
4. Ottets 4. Ottets 1. Appropriation to surplus reserves 2. Appropriation to general risk reserve 3. Distribution to shareholders 4. Others 1. Transfer from capital reserves to share capital 1. Transfer from capital reserves to share capital	- +771'0+H4(975°1		i.	1			136,083,239 279,150,063
- ~ ~ ~ + - ·				• • •	-616 906 579	1,330/,08,936 4,104 616,906,579 -739	-4,104,55/,2/1 -5,495,126,227 -739 839 692 -1 356 746 771
~~~~~~~~~		1	I	, , ,			
~ 4 – - 0		1	I	1	1		1
4 <u>-</u> - (		1	1	Υ 1	-616,906,579	616,906,579 -739	-739,839,692 -1,356,746,271
= 0		- 1 70K ADD	1	1 1	- 1 704 ADD		1
		-			-		
Z. Iransfer from surplus reserves to share capital – – – – – – –				•	1		•
3. Recovery of losses by surplus reserves		1		•	ı	1	•
4. Retained earnings carried over from changes							
In vertieur plans     F      F      F      F      F      F      F      F      F      F      F      F      F      F      F      F      F      F      F      F      F      F      F      F      F      F      F      F      F      F      F      F      F      F      F      F      F      F      F      F      F      F      F      F      F      F      F      F      F      F      F      F      F      F      F      F      F      F      F      F      F      F      F      F      F      F      F      F      F      F      F      F      F      F      F      F      F      F      F      F      F      F      F      F      F      F      F      F      F      F      F      F      F      F      F      F      F      F      F      F      F      F      F      F      F      F      F      F      F      F      F      F      F      F      F      F      F      F      F      F      F      F      F      F      F      F      F      F      F      F      F      F      F      F      F      F      F      F      F      F      F      F      F      F      F      F      F      F      F      F      F      F      F      F      F      F      F      F      F      F      F      F      F      F      F      F      F      F      F      F      F      F      F      F      F      F      F      F      F      F      F      F      F      F      F      F      F      F      F      F      F      F      F      F      F      F      F      F      F      F      F      F      F      F      F      F      F      F      F      F      F      F      F      F      F      F      F      F      F      F      F      F      F      F      F      F      F      F      F      F      F      F      F      F      F      F      F      F      F      F      F      F      F      F      F      F      F      F      F      F      F      F      F      F      F      F      F      F      F      F      F      F      F      F      F      F      F      F      F      F      F      F      F      F      F      F      F      F      F      F      F      F      F      F      F      F      F      F      F		I			I		
		-1 796 400			1 796 AM		
					-		
M Special reserves		1	76,272,022				
		1	101,651,873	•			
2. Use in the current period	-	•	25,379,851	•	1		
W Others 2,341,576 N Choise behave a state structure availad 7070 Ect 21/2	- 2,341,576 - 12,479 E24 842	- 20.4 E2.2 AA7		1	0 00/ 047 075	2,341,5/6 20.005 /00 4.22 52 01	1,680,805 4,022,381 52 018 352 002 94 902 953 735
	- 0+0'100'7/4'01	144'000'400	- 1	•	014,001,010		

Consolidated Statement of Changes in Shareholders' Equity (Continued)

Prepared by: AviChina Industry & Technology Company Limited

Unit: RMB

January to June 2022 (Restated)

ltems	Share capital	Othe Preferred	Other equity instrument Permetual	Capital reserve	treasury c shares	comprehensive income	Special reserves	Surplus reserves	General risk Undistributed reserve profit	Undistributed profit	Others	Subtotal	Subtotal Minority equity	shareholders' equity
		shares	bonds	Others										
	CNC CSS 117 T	I	I	N1N 5A0 NTO C1	I	112 EN7 000	503 A87 70A	308 138 730	1	120 670 DKM		24 GN7 300 153	27 REG 10A 102	5N 744 502 754
Addr Channes in accounting policies			1 1	+1+'00/'+//'71 -			= =	0/100		1 026 418	7 I I	1036.147	479,265	1465.412
Error correction for previous period	I	,	ı	1	'	'	'	-	'	-	1	-	-	-
Business combination under common control	I	I	ı	- 786,081,393	I	61,810,849	14,610,904	I	I	830,573,809	1	1,693,076,955	15,532,864,640	17,225,941,594
	ı	ı	ı		ı	1	1	1	1	1	1		1	1
	7,711,332,242	ı	I	- 13,761,044,807	I	174,318,848	518,298,608	308,148,459	I	6,128,279,291	- 2	28,601,422,255	43,392,488,008	71,993,910,263
Chang				00 117 117		007 170 007	COL FOC OC			TF0 4 10 4 / /		F F F OLO 000	TTO OLE OUD F	4 F01 1F4 0F0
	1		ı	- 83,366,636	1	-490,864,490	72,391,/83	ı	1	553,1/8,166	1	238,2//2,114	1,299,4/8,944	1,53/,/51,058
(i) I otal comprehensive income	I	·	ı		ı	-470,804,470	ı	ı	1	1,211,011,140	I	0C0/0H1/02/	010,700 700 700 150 010	204,408,400,2
	I	ı	I	04 //000/10 -	1	I	I	1	1	l	1	04//000/10	10,516,230	10 F14 220
<ol> <li>Clothing y states invested by state houses</li> <li>Capital invested by other equity instrument</li> </ol>	1	I	ı	1	I	I	ı	I	I	I	I	1	0000010101	000'010'01
holders	I	I	I	I	I	I	I	ı	ı	1	ı	1	I	1
<ol><li>Amount of share-based payment recognized</li></ol>														
as shareholders' equity	I	ı	ı	- 81,310,908	ı	,	ı	1	I	I	I	81,310,908	281,820,205	363, 131, 113
	ı	ı	I	- 39,888	I	I	I		1	I	1	39,888	127,443,716	127,483,604
(III) Profit distribution	ı	ı	ı	1	'	'	'	1	1	-663,832,981	1	-663,832,981	-968,904,981	-1,632,737,961
<ol> <li>Appropriation to surplus reserves</li> </ol>	I	·	I	1	ı	I	1	1	I	I	I	I	I	I
2. Appropriation to general risk reserve	I	ı	I	1	'	'	'	1	'	-	1	-		-
3. Distribution to shareholders	•		I	1	'	'			'	-663,832,981	•	-663,832,981	-968,904,981	-1,632,/3/,961
	ı	ı	ı		I	I	I	ı	ı	ı	1	1	I	1
(IV) Internal carry-over in shareholders' equity	I	ı	I	1	I	I	1	I	I	ı	I.	1	1	1
I. Iranster from capital reserves to share capital	·	ı	ı		I	I	I	I	•	ı	1	1	1	I
<ol> <li>Iranster from surplus reserves to share capital</li> <li>Reconstruction of Increase by currulus reserves</li> </ol>			1	1 1								1	1	
4. Retained earnings carried over from channes														
in defined benefit plans	1	ı	ı		ı	ı	I	I	I	ı	I	1	1	1
5. Retained earnings carried over from other														
comprehensive income	I	I	I	1	I	I	I	I	1	1	1		1	1
6. Others	1		I	1	'	'	1	'		i		1	1	•
(N) Special reserves	I	ı	ı		I	I	92,391,783	1	1	ı	1	92,391,783	19,164,091	111,555,873
<ol> <li>Appropriation in the current period</li> </ol>	I	ı	I	I I	I	I	137,875,116	T	T	I	1	137,875,116	55,060,916	192,936,031
2. Use in the current period	ı	ı	ı	1	'	'	45,483,333	'	ï	1	1	45,483,333	35,896,825	81,380,158
		ı	ı	- 2,215,860	I				1	-		2,215,860	/7/9/	2,942,138
IV. Closing balance of the current period	/,/11,332,242	I	I	- 13,844,611,463	I	-316,545,642	610,690,391	308,148,459	•	6,681,45/,45/	- 7	8,839,694,369	144,691,966,951	/3,531,661,552

Note: The comparative amounts of the consolidated balance sheet as at 31 December 2022, the consolidated income statement, consolidated statement of changes in equity and consolidated statement of cash flows for the period from January to June 2022 are restated for illustrative purposes as the Group has included AVIC Electromechanical, a subsidiary under common control, in the scope of consolidation.

Legal representative: Yan Lingxi Person in charge of accounting: Wang Jingmin Person in charge of the accounting department: Hu Wanlin

e Company
ŧ
of
Equity
Shareholders'
2
Changes
of
Statement

Prepared by: AviChina Industry & Technology Company Limited

ш
Σ
R
÷
_
$\supset$

	Share capital		Other equity instrument	ent	Capital reserves	Less: treasury shares	Other comprehensive income	Special reserves	Surplus reserves	Undistributed profit	Others	Total shareholders' equity
		rreterred shares	rerpetual bonds	Others								
Closing balance of the previous year	7,711,332,242	I	,	1	8,276,651,521	1	330,433,384	I	373,900,831	1,098,237,279		17,790,555,257
		•	•	1	1	1	1	1	1,434	12,909	1	14,343
Error correction for previous period	•	•	•	1	ı.	1	1	1	1	•	1	1
	-	•	•	1		•		•	-		1	
rrent	/,/11,332,242	•		1	126,160,012,8	•	330,433,384		3/3,902,265	881,062,840,1	1	000,406,04/,1
	261,522,000	1	1	1	738,161,757	1	151,794,474	1		-36,252,539	1	1,115,225,692
	1	i.	i.	1	1	T	153,590,874	1	1	578,857,640	1	732,448,514
Lapital invested and decreased by shareholders	261,522,000	1	,	I	738,476,848	1	, i	1	1	1	1	999,998,848
1. Ordinary shares invested by												
shareholders	261,522,000	ı.	ı.	I.	738,476,848	1	ı.	ı.	1	1	1	999,998,848
er equity				1		1		1				
3. Amount of share-based payment												
recognized as shareholders' equity	1	i.	ı.	1	ı.	1	ı.	1	1	1	1	1
	I.	I	ı	•	I.	1	I	1	I	1 0	1	1 1 1 1 1 1 1 1 1 1 1 1 1 1 1 1 1 1 1 1
	I	I	I	1	I	•	1		1	-616,906,579	1	-616,906,579
1. Appropriation to surplus reserves	I.	I	I	•	I	•	I	1	•	1 000	•	
<ol> <li>Uistribution to shareholders</li> <li>Out and any of the shareholders</li> </ol>	•	•	ı.	1	i.	•	ı.		1	-616,906,916	1	-616,906,5/9
	I	I	I		1	I		1	I	- 000 102 0	I	1
internal carry-over in snarenoigers equity 1. Transfer from capital reserves to share	I		1	I		I	-1,/ 70,400	ı	I	1,170,400	1	I
	1	I	1	1	1	1	1	1	1	1	1	1
<ol><li>Transfer from surplus reserves to share</li></ol>												
	1	I	ī	1	ı.	1	1	1	1	1	1	
<ol><li>Recovery of losses by surplus reserves</li></ol>	1	I	I	1	1	1	1		1	1	1	1
4. Retained earnings carried over from												
changes in defined benefit plans	1	i	i.	1	1	1	1	ı.	1	1	1	
5. Retained earnings carried over from												
other comprehensive income	•	i	ı.	1	•	1	-1,796,400	ı.	ı.	1,796,400	1	1
	1	ı	ī	1	I	1	1	ı	1	1	1	1
	ı.	ı	ı.	1	ı.	1	1	i.	1	1	1	1
. Appropriation in the current period	1	I	ı.	1	1	1	i.	I.	1	1	1	1
2. Use in the current period	1	I	ı.	1	1	1	i	1	i.	1	1	
		I	I.	I.	-315,091	1		I.		1	1	-315,091
N Cloring balance of the gurrout neriod												and

Legal representative: Yan Lingxi Person in charge of accounting: Wang Jingmin Person in charge of the accounting department: Hu Wanlin

Statement of Changes in Shareholders' Equity of the Company (Continued)

Unit: RMB

Prepared by: AviChina Industry & Technology Company Limited

	Total shareholders' equity		14,624,553,997 07 288	-	- 14,624,651,285	24,529,266	473,807,560	165,542,469	1		1	1	165,542,469	-616,906,579		- -		1	I	I		1	I	I	I	1	1	2,085,816 14,649,180,551
	Others				1 1	1	1	1	I		I	1	1	1	1	1 1		1	I	I		I	I	I	1	1	I	1 1
	Undistributed		1,180,049,867 87 550		1,180,137,426	-6,871,518	610,035,061	I	I		I	I		-616,906,579	- 11/00/11/	- -		1	I	1		1	I	I	1	I	I	- 1,173,265,908
	Surplus reserves		308,138,728 0.720	-	308,148,457	I	I	1	1		I	I	I	I	I	1 1		I	I	I		I	I	I	I	1	I	308,148,457
	Special reserves		1	1 1	1 1	I	I	I	I		I	I	I	I	I			I	I	I		I	1	1	I	I	I	1
	2022 (Unaudited) Other comprehensive income		461,576,470	1 1	461,576,470	-136,227,501	-136,227,501	I	I		I	I	I	I	ı			I	I	I		1	I	I	I	I	I	
	January to June 2022 (Unaudited) Less: Other treasury comprehensive shares income		1		1 1	I	I	I	I		I	I	I	I	ı	1 1		I	I	I		I	I	I	I	I	I	1 1
	Capital reserves		4,963,456,690	1 1	4,963,456,690	167,628,285	I	165,542,469	I		I	I	165,542,469	I	I			I	I	I		I	I	I	I	ļ	I	2,085,816 5,131,084,975
		Others	1	1 1	1 1	I	I	I	I		I	I	I	I	I			I	I	I		I	I	I	I	I	I	1 1
2	Other equity instrument Perpetual	bonds	1	1 1	1 1	I	I	I	I		I	I	I	I	I	1 1		I	I	I		I	I	I	I	I	I	1 1
5		shares	1	1 1	1 1	I	I	I	I		I	I	I	I	ı	1 1		I	I	I		I	I	I	I	I	I	1 1
	Share capital		7,711,332,242	1 1	7,711,332,242	I	I	I	I		I	I	I	I	ı	1 1		I	I	I		I	I	I	I	I	I	- 7,711,332,242
-	ł	Items	I. Closing balance of the previous year Add. Changes in accounting policies	Error correction for previous period		a, a	<ul> <li>I) Total comprehensive income</li> <li>III) Capital invested and decreased by</li> </ul>		i. Ordinary shares invested by shareholders	2. Capital invested by other equity	Instrument nolaers 3. Amount of share-based payment	recognized as shareholders' equity		(III) Profit distribution	1. Appropriation to surplus reserves	<ol> <li>Distribution to shareholders</li> <li>Othere</li> </ol>	3. Outers (IV) Internal carry-over in shareholders' equity	capital 2. Transfer from surplus reserves to share	capital	3. Recovery of losses by surplus reserves	4. Retained earnings carried over from	cnanges in defined penerit plans 5. Retained earnings carried over from	other comprehensive income	9.0	(V) Special reserves	1. Appropriation in the current period		(VI) Others IV. Closing balance of the current period

Legal representative: Yan Lingxi Person in charge of accounting: Wang Jingmin Person in charge of the accounting department: Hu Wanlin

From 1 January 2023 to 30 June 2023 (The notes to the financial statements are presented in RMB, except as otherwise noted)

### I. BASIC INFORMATION OF THE COMPANY

#### (I) Basic Information

AviChina Industry & Technology Company Limited (hereinafter referred to as the Company, together with its subsidiaries, the Group) was restructured by a subsidiary of the former China Aviation Industry Corporation II (hereinafter referred to as AVIC II), and was incorporated in Beijing in the People's Republic of China (hereinafter referred to as the PRC) on 30 April 2003 as a joint stock company with limited liability. It was listed on The Stock Exchange of Hong Kong Limited (the Hong Kong Stock Exchange) on 30 October 2003. The Company has obtained the business license with the unified social credit code of 91110000710931141J issued by Beijing Administration for Industry and Commerce. The registered capital of the Company is RMB7,972,854,242. The legal representative is Mr. Yan Lingxi. The address of its registered office is 2nd Floor, Building 27, No. 26 Xihuan South Street, Economic Technological Development Area, Beijing.

The registered capital of the Company at the time of establishment is RMB3,116,518,500, and the Company was initiated by AVIC II (as the lead promoter) together with China Huarong Asset Management Co., Ltd. (formerly known as China Huarong Asset Management Company, hereinafter referred to as Huarong Asset Management, China Cinda Asset Management Co., Ltd. (formerly known as China Cinda Asset Management Co., Ltd. (formerly known as China Cinda Asset Management Co., Ltd. (formerly known as China Orient Asset Management Company, hereinafter referred to as Orient Asset Management), hereinafter referred to as Cinda Asset Management Company, hereinafter referred to as Orient Asset Management). In October 2003, the Company was listed on the Main Board of the Hong Kong Stock Exchange and issued state-owned overseas listed foreign invested shares (H shares). The former state-owned shareholders shall reduce their shareholdings of state-owned shares according to 10% of the amount raised by issuing overseas listed foreign invested shares (H shares). After the issuance of overseas listed foreign invested shares (H shares), the share capital of the Company increased to RMB4,643,608,500.

In 2008, Aviation Industry Corporation of China, Ltd. (formerly known as Aviation Industry Corporation of China, hereafter as AVIC) was newly established on the basis of the merger of enterprises and institutions owned by China Aviation Industry Corporation I and AVIC II. The shareholder of the Company was changed from AVIC II to AVIC.

In 2010, the Company raised funds by placing overseas listed foreign invested shares. After the capital increase, the share capital of the Company increased to RMB4,949.0245 million.

In 2012, the Company issued 342,000,000 additional overseas listed foreign invested shares (H shares) to foreign investors, increasing the share capital by RMB342.00 million. In the same year, the Company issued 183,404,667 Domestic Shares to AVIC Airborne Systems Company Limited. As of 31 March 2012, due to additional issuance of overseas listed foreign invested shares (H shares) and additional issuance of Domestic Shares, the share capital of the Company was changed to RMB5,474.4292 million.

In 2016, the Company issued 491,692,669 Domestic Shares to AVIC. After the additional issuance of Domestic Shares, the share capital of the Company was changed to RMB5,966.1218 million.

From 1 January 2023 to 30 June 2023

(The notes to the financial statements are presented in RMB, except as otherwise noted)

### I. BASIC INFORMATION OF THE COMPANY (Continued)

#### (I) Basic Information (Continued)

In 2018, 3,609,687,934 existing shares of the Company held by AVIC, AVIC Airborne Systems Company Limited, Huarong Asset Management, Cinda Asset Management and Orient Asset Management, the shareholders of the Company, were fully converted into overseas listed foreign invested shares (H shares) which were listed on the Hong Kong Stock Exchange. In the same year, the Company issued 279,000,000 overseas listed foreign invested shares (H shares). After the capital increase, the share capital of the Company was changed to RMB6,245.1218 million.

In 2020, the Company repurchased and cancelled 34,459,000 overseas listed foreign invested shares (H shares). After the repurchase, the share capital of the Company was changed to RMB6,210.6628 million. In the same year, the Company issued 1,250,899,906 and 249,769,500 Domestic Shares to AVIC and Tianjin Free Trade Zone Investment Company Limited* (天津保税區投資有限公司) (hereinafter as Tianjin Free Trade Zone Investment Company), respectively. After the targeted issuance of Domestic Shares, the share capital of the Company was changed to RMB7,711.3322 million.

In 2023, the Company issued 261,522,000 Domestic Shares to the National Military and Civilian Integration Industry Investment Fund Co., Ltd. After the additional issuance of Domestic Shares, the share capital of the Company was changed to RMB7,972.8542 million.

#### (II) Nature of business and main business of the enterprise

The Group is principally involved in the research, development, manufacture and sale of aviation products and the delivery of aviation engineering services such as planning, design, consultation, construction and operation.

#### (III) Name of parent company and group headquarters

The controlling shareholder of the Company is Aviation Industry Corporation of China, Ltd.* (中國航空工業集團 有限公司) ("AVIC"), and the ultimate controller is AVIC. The Company has a Board of Directors, which manages and controls the Company's major decisions and daily operation.

#### (IV) Approval of financial reports

These financial statements were approved for issue by the Board on 22 August 2023.

#### **II. BASIS FOR PREPARATION OF FINANCIAL STATEMENTS**

The financial statements has been prepared on the going concern basis and based on the transactions and events actually occurred in accordance with the Accounting Standards for Business Enterprises promulgated by the Ministry of Finance of the PRC and relevant requirements, as well as based on the accounting policies and accounting estimates as stated in "III. Significant Accounting Policies and Accounting Estimates" under the notes.

During the preparation of the financial statements, the Group has fully evaluated its ability to continue operating in the next 12 months from the balance sheet date. The Group has a record of profitable operation recently and adequate financial resource to support its operation, and considers it is reasonable to prepare the financial statements on a going concern basis.

From 1 January 2023 to 30 June 2023 (The notes to the financial statements are presented in RMB, except as otherwise noted)

### **III. SIGNIFICANT ACCOUNTING POLICIES AND ACCOUNTING ESTIMATES**

The Group prepared the financial statements in accordance with Accounting Standards for Business Enterprises – General Principles and the specific accounting standards, application guidance, interpretations and other related regulations issued and revised thereafter.

The Group's financial statements are stated at historical cost, with the exception of certain financial instruments which are measured at fair value. If an asset is impaired, corresponding provision for impairment shall be made in accordance with relevant regulations.

#### 1. Declaration on compliance with the accounting standard for business enterprises

The accounting policies used in the preparation of the Group's interim consolidated financial statements for the period ended 30 June 2023 are consistent with the accounting policies followed in the preparation of the Group's consolidated financial statements for the year ended 31 December 2022, which complies with the requirements of Accounting Standard for Business Enterprises and give a true and full view of the financial position, operating results and cash flows of the Company and the Group.

# 2. Restated consolidated financial statements of the previous period due to business combination under common control

On 13 April 2023, China Avionics Systems Co., Ltd. (中航航空電子系統股份有限公司) ("AVIC Avionics"), a subsidiary of the Company, completed a share swap and absorption of AVIC Electromechanical Systems Co., Ltd. (中航工 業機電系統股份有限公司) ("AVIC Electromechanical"). Given that the Group and AVIC Electromechanical are under common control of AVIC before and after the business combination, and that control is not temporary, such acquisition is considered as business combination under common control. The Group has restated the financial effects of AVIC Electromechanical in accordance with the standards for business combination under common control in the preparation of the consolidated financial statements.

As a result of the business combination under common control, the Group's balance sheet as at 31 December 2022, the income statement and the cash flow statement for the period from January to June 2022 have been restated, and the transactions and balances with AVIC Electromechanical during the relevant period have been eliminated on consolidation.

#### 3. Implementation of Interpretation No. 16 of Accounting Standards for Business Enterprises

In November 2022, the MOF issued the Interpretation No. 16 of Accounting Standards for Business Enterprises (Cai Kuai [2022] No. 31, hereinafter referred to as "Interpretation No. 16"), and in Interpretation No. 16, the "accounting treatment regarding deferred income taxes related to assets and liabilities arising from a single transaction for which no exemption from initial recognition applies" came into effect from 1 January 2023; the "accounting treatment regarding the income tax effects of dividends related to financial instruments classified as equity instruments by the issuer" and "accounting treatment regarding the revision of cash-settled share-based payment to equity-settled share-based payment" came into effect from the date of issuance. The implementation of Interpretation No. 16 did not have a significant impact on the Group's financial position and operating results.

From 1 January 2023 to 30 June 2023

(The notes to the financial statements are presented in RMB, except as otherwise noted)

## III. SIGNIFICANT ACCOUNTING POLICIES AND ACCOUNTING ESTIMATES (Continued)

### 4. Impact

The impact on the Group's prior period presented statements, in relation to items 2. Restated consolidated financial statements of the previous period due to business combination under common control and 3. Implementation of Interpretation No. 16 of Accounting Standards for Business Enterprises, are set out below:

			Business	
	Previously		combination	
	presented	Interpretation	under common	Restated
ltem	31 December 2022	No. 16	control	31 December 2022
Current assets	117,005,729,216	-	23,923,424,051	140,929,153,267
Non-current assets	27,000,158,027	59,024,184	11,133,701,488	38,192,883,699
Total assets	144,005,887,243	59,024,184	35,057,125,539	179,122,036,966
Current Liabilities	80,044,743,533	_	16,150,440,990	96,195,184,523
Non-current liabilities	5,808,585,444	57,360,416	1,541,621,905	7,407,567,765
Total liabilities	85,853,328,977	57,360,416	17,692,062,895	103,602,752,288
Shareholders' equity attributable to parent				
company	28,123,578,856	861,875	1,769,109,852	29,893,550,583
Total shareholders' equity	58,152,558,266	1,663,769	17,365,062,643	75,519,284,678

	Previously		Business	
	presented		combination	Restated
	January to June	Interpretation	under common	January to June
ltem	2022	No. 16	control	2022
Operating revenue	25,812,630,147	-	7,702,379,066	33,515,009,213
Operating cost	19,704,195,121	-	5,749,541,512	25,453,736,633
Operating profit	2,846,861,555	_	659,384,949	3,506,246,504
Net profit	2,570,530,414	778,469	578,699,428	3,150,008,311
Net profit attributable to the owners'				
of the parent company	1,153,506,784	477,518	63,026,844	1,217,011,146
Net cash flow from operating activities	-8,965,989,974	_	-1,725,415,611	-10,691,405,585
Net cash flows from investing activities	-769,768,746	_	-1,276,466,421	-2,046,235,167
Net cash flow from financing activities	704,032,199	-	298,366,964	1,002,399,163
Closing balance of cash and cash equivalents	14,495,851,270	-	4,198,505,433	18,694,356,703

From 1 January 2023 to 30 June 2023

(The notes to the financial statements are presented in RMB, except as otherwise noted)

## III. SIGNIFICANT ACCOUNTING POLICIES AND ACCOUNTING ESTIMATES (Continued)

### 5. Main taxes and tax rates

Tax category	Taxation basis	Tax rate
Mainland China		
– Value-added tax	Taxable sales; revenue from processing and repair, fitting and labour services; revenue from modern service businesses; export revenue from sales	13%, 9%, 6%, 5%, 3%, 0%
<ul> <li>City maintenance and construction tax</li> </ul>	Actual amount of payable turnover tax	7%, 5%
– Education surcharge	Actual amount of payable turnover tax	3%
- Local education surcharge	Actual amount of payable turnover tax	2%
– Corporate income tax	Taxable income	25%, 20%, 15%
– Property tax	Taxable property value, rental income	12%, 1.2%
Hong Kong profits tax		16.5%
China Macau Income Tax		0%-12%
Profits tax in other countries/regions		20%-31.925%

## IV. NOTES TO MAIN ITEMS IN CONSOLIDATED FINANCIAL STATEMENTS

The financial statement information disclosed below is restated and unaudited for the six-month period ended 30 June 2022 and unaudited for the six-month period ended 30 June 2023.

#### 1. Monetary funds

Item	30 June 2023	31 December 2022
Cash on hand	598,287	555,665
Bank deposits	30,377,587,341	43,355,084,230
Other monetary funds	294,954,442	418,090,739
Total	30,673,140,070	43,773,730,634
Including: Total amount deposited abroad	275,868,839	282,385,611
Including: Total amount deposited with finance compan	ies 16,220,430,867	24,505,905,981

Note: There is no limit on the remittance of the Group's overseas deposits.

From 1 January 2023 to 30 June 2023

(The notes to the financial statements are presented in RMB, except as otherwise noted)

## IV. NOTES TO MAIN ITEMS IN CONSOLIDATED FINANCIAL STATEMENTS (Continued)

## 2. Financial assets held for trading

Item	30 June 2023	31 December 2022
Financial assets at fair value through profit or loss	1,470,657,979	529,364,682
Including: Debt instrument investments	-	-
Equity instrument investments	30,657,979	69,212,381
Bank wealth management and trust products	1,440,000,000	460,152,301
Total	1,470,657,979	529,364,682

Note: The amounts in the Group's bank wealth management and trust products are all structured deposits.

#### 3. Notes receivable

(1)

)	Classified presentation of notes receivable		
	Item	30 June 2023	31 December 2022
	Banker's acceptance bill	2,295,639,816	4,405,389,801
	Commercial acceptance bill	4,193,870,060	7,818,758,636
	Total	6,489,509,876	12,224,148,437

#### (2) Notes receivable pledged

	Amount pledged at
Item	30 June 2023
Banker's acceptance bill	356,341,447
Commercial acceptance bill	1,455,303,454
Total	1,811,644,901

From 1 January 2023 to 30 June 2023

(The notes to the financial statements are presented in RMB, except as otherwise noted)

## IV. NOTES TO MAIN ITEMS IN CONSOLIDATED FINANCIAL STATEMENTS (Continued)

12,315,492,337

12,315,492,337

### 3. Notes receivable (Continued)

Bad debt provision made as per portfolio

Total

#### (3) Classified presentation by bad debt accrual method

			30 June 2023		
	Book b	Book balance		provision	
				Provision	
		Proportion		Proportion	
Category	Amount	(%)	Amount	(%)	Book value
Bad debt provision made					
individually	_	_	_	_	_
Bad debt provision made					
as per portfolio	6,545,750,825	100.00	56,240,949	0.86	6,489,509,876
Total	6,545,750,825	-	56,240,949	-	6,489,509,876
		31	December 2022	2	
	Book b	alance	Bad debt p	provision	
				Provision	
		Proportion		Proportion	
Category	Amount	(%)	Amount	(%)	Book value
	Amount	(70)	Amount	(78)	DOOK Valu
Bad debt provision made					
individually	_	_	_	-	-

100.00

91,343,900

91,343,900

0.74 12,224,148,437

- 12,224,148,437

From 1 January 2023 to 30 June 2023

(The notes to the financial statements are presented in RMB, except as otherwise noted)

## IV. NOTES TO MAIN ITEMS IN CONSOLIDATED FINANCIAL STATEMENTS (Continued)

## 3. Notes receivable (Continued)

### (3) Classified presentation by bad debt accrual method (Continued)

#### 1) Bad debt provision of notes receivable made as per portfolio

		30 June 2023	
		Bad debt	Provision
Name	Book balance	provision	proportion (%)
Banker's acceptance bill	2,296,637,780	997,964	0.04
Commercial acceptance bill	4,249,113,045	55,242,985	1.30
Total	6,545,750,825	56,240,949	-
	31	December 2022	2
		Bad debt	Provision
Name	Book balance	provision	proportion (%)
Banker's acceptance bill	4,406,623,825	1,234,024	0.03
Commercial acceptance bill	7,908,868,512	90,109,876	1.14
Total	12,315,492,337	91,343,900	

(4) Provisions for bad debt accrued, recovered and reversed for notes receivable in the current period

Total	91,343,900	-35,102,951	-	-	-	56,240,949
made as per portfolio	91,343,900	-35,102,951				56,240,949
Bad debt provision of notes receivable	01 242 000	25 402 054				5/ 040 040
Category	2022	Accrued	reversed	written off	reasons	2023
	31 December		or	back or	other	30 June
			Recovered	Written	Decrease due to	
	Changes in the current period					

(5) The Group had no notes receivable that were actually written-off in the current period.

From 1 January 2023 to 30 June 2023

(The notes to the financial statements are presented in RMB, except as otherwise noted)

## IV. NOTES TO MAIN ITEMS IN CONSOLIDATED FINANCIAL STATEMENTS (Continued)

### 4. Accounts receivable

ltem	30 June 2023	31 December 2022
Accounts receivable	44,490,465,455	32,085,001,029
Less: Impairment provision	1,707,055,730	1,484,749,980
Net accounts receivable	42,783,409,725	30,600,251,049

## (1) Classified presentation of accounts receivable by bad debt accrual method

		Proportion		
Category of portfolio	Original value	of bad debt provision (%)	Bad debt provision	Book value
Accounts receivable with				
bad debt provision made				
individually	233,436,705	85.94	200,612,652	32,824,053
Accounts receivable with bad				
debt provision made as per				
portfolio	44,257,028,750	3.40	1,506,443,078	42,750,585,672
Including: bad debt provision				
made on the				
group of credit risk				
characteristics	44,257,028,750	3.40	1,506,443,078	42,750,585,672
Total	44,490,465,455	-	1,707,055,730	42,783,409,725

		31 December 2022 Proportion				
Category of portfolio	Original value	of bad debt provision (%)	Bad debt provision	Book value		
Accounts receivable with						
bad debt provision made individually	191,508,989	92.29	176,748,989	14,760,000		
Accounts receivable with bad						
debt provision made as per						
portfolio	31,893,492,040	4.10	1,308,000,991	30,585,491,049		
Including: bad debt provision made on the						
group of credit risk						
characteristics	31,893,492,040	4.10	1,308,000,991	30,585,491,049		
Total	32,085,001,029	_	1,484,749,980	30,600,251,049		

From 1 January 2023 to 30 June 2023

(The notes to the financial statements are presented in RMB, except as otherwise noted)

## IV. NOTES TO MAIN ITEMS IN CONSOLIDATED FINANCIAL STATEMENTS (Continued)

## 4. Accounts receivable (Continued)

### (1) Classified presentation of accounts receivable by bad debt accrual method (Continued)

## 1) Top five accounts receivable with bad debt provision made individually

			30 June 202	3
		Bad debt	Provision	
Name	Book balance	provision	proportion (%)	Reasons for provision
Company 1	53,119,406	35,055,353	65.99	Part of it is expected to be unable to recover
Company 2	24,600,000	9,840,000	40.00	Part of it is expected to be unable to recover
Company 3	13,869,100	13,869,100	100.00	All of it is expected to be unable to recover
Company 4	13,595,425	13,595,425	100.00	All of it is expected to be unable to recover
Company 5	11,763,924	11,763,924	100.00	All of it is expected to be unable to recover
Total	116,947,855	84,123,802	-	_

#### 2) Bad debt provision of accounts receivable made by portfolio

		30 June 2023	
		Bad debt	Provision
Aging	Book balance	provision	proportion (%)
Within 1 year (including 1 year)	37,782,532,996	264,535,093	0.70
1-2 years	4,616,335,586	467,741,038	10.13
2-3 years	959,837,533	237,345,212	24.73
Over 3 years	898,322,635	536,821,735	59.76
Total	44,257,028,750	1,506,443,078	

	31 December 2022				
		Bad debt	Provision		
Aging	Book balance	provision	proportion (%)		
Within 1 year (including 1 year)	26,109,502,810	198,915,449	0.76		
1-2 years	3,665,729,903	309,503,689	8.44		
2-3 years	1,106,935,160	217,529,783	19.65		
Over 3 years	1,011,324,167	582,052,070	57.55		
Total	31,893,492,040	1,308,000,991			

From 1 January 2023 to 30 June 2023

(The notes to the financial statements are presented in RMB, except as otherwise noted)

## IV. NOTES TO MAIN ITEMS IN CONSOLIDATED FINANCIAL STATEMENTS (Continued)

## 4. Accounts receivable (Continued)

#### (2) Based on the date of transactions, ageing of accounts receivable is as follows

	30 June 2023					
	Pro					
	Accounts	Bad debt	of bad debt			
Aging	receivable	provision	provision (%)			
Within 1 year (including 1 year)	37,852,390,966	316,329,010	0.84			
1-2 years	4,626,079,999	477,422,182	10.32			
2-3 years	963,589,604	241,097,284	25.02			
3-4 years	364,745,206	168,632,564	46.23			
4-5 years	198,466,197	117,907,504	59.41			
Over 5 years	485,193,483	385,667,186	79.49			
Total	44,490,465,455	1,707,055,730	-			

	3	1 December 2022		
			Proportion	
	Accounts	Bad debt	of bad debt	
Aging	receivable	provision	provision (%)	
Within 1 year (including 1 year)	26,128,522,360	217,934,999	0.83	
1-2 years	3,673,678,993	317,284,520	8.64	
2-3 years	1,114,121,071	224,705,954	20.17	
3-4 years	524,451,845	221,616,705	42.26	
4-5 years	220,214,621	135,934,075	61.73	
Over 5 years	424,012,139	367,273,727	86.62	
Total	32,085,001,029	1,484,749,980	_	

From 1 January 2023 to 30 June 2023

(The notes to the financial statements are presented in RMB, except as otherwise noted)

## IV. NOTES TO MAIN ITEMS IN CONSOLIDATED FINANCIAL STATEMENTS (Continued)

#### 4. Accounts receivable (Continued)

### (3) Provisions for bad debt accrued, recovered and reversed for accounts receivable in the current period

			Changes in the current period			
					Decrease	
	31 December		Recovered or	Written back	due to other	30 June
Category	2022	Accrued	reversed	or written off	reasons	2023
Bad debt provision for accounts						
receivable	1,484,749,980	231,836,334	5,096,890	4,506,163	-72,469	1,707,055,730
Total	1,484,749,980	231,836,334	5,096,890	4,506,163	-72,469	1,707,055,730

Note: The decrease due to other reasons was due to the recovery of bad debts written off in prior years by Zhengzhou Aircraft Equipment Co., Ltd, (鄭州飛機裝備有限責任公司) and Yibin Sanjiang Machinery Co., Ltd. (宜賓三江機械有限責任公司) during the current period.

#### (4) Accounts receivable actually written-off in the current period

Item	Write-off amount
Accounts receivable actually written-off	4,506,163

#### 5. Prepayments

## (1) Aging of prepayments

	30 Jun	e 2023	31 Decem	ber 2022
Item	Amount	Proportion (%)	Amount	Proportion (%)
		·		
Within 1 year (including 1 year)	2,305,577,529	31.71	2,293,820,802	29.39
1-2 years	206,329,747	2.84	5,464,998,539	70.01
2-3 years	4,736,988,224	65.14	21,036,144	0.27
Over 3 years	22,762,921	0.31	25,972,379	0.33
Total	7,271,658,421	_	7,805,827,864	

From 1 January 2023 to 30 June 2023

(The notes to the financial statements are presented in RMB, except as otherwise noted)

### IV. NOTES TO MAIN ITEMS IN CONSOLIDATED FINANCIAL STATEMENTS (Continued)

## 5. Prepayments (Continued)

#### (2) Prepayments with significant balances aged over 1 year and reasons of failure of timely settlement

Debtor company	Closing balance	Aging	Reason for being unsettled	Percentage of the total closing balance of prepayments (%)
Company 1	1,355,642,844	1-2 years, 2-3 years	The contract has not been fully settled	18.64
Company 2	835,930,922	1-2 years, 2-3 years	The contract has not been fully settled	11.50
Company 3	759,211,880	2-3 years	The contract has not been fully settled	10.44
Company 4	395,069,529	2-3 years	The contract has not been fully settled	5.43
Company 5	376,928,750	2-3 years	The contract has not been fully settled	5.18
Company 6	265,322,500	2-3 years	The contract has not been fully settled	3.65
Company 7	184,875,515	2-3 years	The contract has not been fully settled	2.54
Company 8	88,901,050	2-3 years	The contract has not been fully settled	1.22
Company 9	77,966,700	2-3 years	The contract has not been fully settled	1.07
Company 10	74,448,355	2-3 years, over 3 years	The contract has not been fully settled	1.02
Total	4,414,298,043	-	-	-

#### (3) Provisions for bad debt accrued, recovered and reversed for prepayments in the current period

	Changes in the current period					
					Decrease	
	31 December		Recovered or	Written back	due to other	30 June
Category	2022	Accrued	reversed	or written off	reasons	2023
Bad debt provision for prepayments	1,481,890	-	207,071	-	-	1,274,819
Total	1,481,890	-	207,071	-	-	1,274,819

## 6. Other receivables

ltem	30 June 2023	31 December 2022
Interest receivable	-	_
Dividends receivable	7,812,442	11,812,442
Other receivables	347,228,969	232,872,366
Total	355,041,411	244,684,808

From 1 January 2023 to 30 June 2023

6.2

(The notes to the financial statements are presented in RMB, except as otherwise noted)

## IV. NOTES TO MAIN ITEMS IN CONSOLIDATED FINANCIAL STATEMENTS (Continued)

## 6. Other receivables (Continued)

6.1 Dividends receivable

nve	stee	30 June 2023	31 December 2022
hin	a Aviation Changsha Design and Research Co., Ltd.		
(中	n航長沙設計研究院有限公司)	7,812,442	11,812,442
ota	ı	7,812,442	11,812,442
Oth	er receivables		
1)	Classification of other receivables by nature		
	Nature of amount	30 June 2023	31 December 2022
	Intercourse funds	260,078,539	206,589,495
	Deposit and security	97,183,571	92,837,91
	Pretty cash and personal loan	75,906,168	26,857,13
	Receivables and payables on behalf of other parties		
	(Funds disbursed for others)	24,081,597	24,792,42
	Equipment engineering cost	8,222,981	2,724,95
	Borrowings	2,318,270	3,445,93
	Tax refund and subsidy receivable	212,405	2,234,09
	Others	21,494,698	15,018,378
	Total	489,498,229	374,500,320

From 1 January 2023 to 30 June 2023

(The notes to the financial statements are presented in RMB, except as otherwise noted)

## IV. NOTES TO MAIN ITEMS IN CONSOLIDATED FINANCIAL STATEMENTS (Continued)

### 6. Other receivables (Continued)

6.2 Other receivables (Continued)

#### (2) Bad debt provision for other receivables

	Stage 1	Stage 2	Stage 3	
		Lifetime	Lifetime	
	Expected	expected	expected	
	credit loss in	credit loss	credit loss	
	the future 12	(no credit	(credit	
Bad debt provision	months	impaired)	impaired)	Total
Balance as at 1 January 2023	21,443,165	14,504,852	105,679,937	141,627,954
Book balance of other receivables				
on 1 January 2023 in the current				
period				
– Be transferred to Stage 2	-	-	-	-
– Be transferred to Stage 3	-	-	-	_
– Be transferred back to Stage 2	-	_	-	-
– Be transferred back to Stage 1	_	-	-	-
Provision made in the current period	634,479	-	128,920	763,399
Amount transferred back in the				
current period	51,626	438,572	107,176	597,374
Amount written back in the current				
period	—	_	-	-
Amount written off in the current				
period	_	_	353,982	353,982
Other changes	829,263	_	_	829,263
Balance as at 30 June 2023	22,855,281	14,066,281	105,347,698	142,269,260

Note: Other changes were primarily due to ① the impact of changes in the exchange rate of AviChina Hong Kong Limited (中航科工香港有限公司), a subsidiary of the Company, resulting in an increase of RMB569 in bad debt provision of other receivables in the current period; ②the reversal of other receivables written off by China Avionics Systems Co., Ltd. (中航航空電子系統股份有限公司), a subsidiary of the Company, in the last period, resulting in an increase of RMB828,694 in bad debt provision in the current period.

From 1 January 2023 to 30 June 2023

(The notes to the financial statements are presented in RMB, except as otherwise noted)

## IV. NOTES TO MAIN ITEMS IN CONSOLIDATED FINANCIAL STATEMENTS (Continued)

## 6. Other receivables (Continued)

#### 6.2 Other receivables (Continued)

#### (3) Other receivables presented as per aging

Aging	30 June 2023	31 December 2022
Within 1 year (including 1 year)	188,567,422	193,859,312
1-2 years	156,306,631	44,401,652
2-3 years	26,837,475	30,892,344
3-4 years	19,416,177	8,835,970
4-5 years	8,417,379	5,530,919
Over 5 years	89,953,145	90,980,123
Subtotal	489,498,229	374,500,320
Less: Bad debt provision	142,269,260	141,627,954
Total	347,228,969	232,872,366

From 1 January 2023 to 30 June 2023

(The notes to the financial statements are presented in RMB, except as otherwise noted)

## IV. NOTES TO MAIN ITEMS IN CONSOLIDATED FINANCIAL STATEMENTS (Continued)

### 6. Other receivables (Continued)

- 6.2 Other receivables (Continued)
  - (4) Other receivables with bad debt provision made on the group of expected credit risk characteristics

		30 June	2023	
		Proportion		
	Original book	of bad debt	Bad debt	
Classification of the group	value	provision (%)	provision	Book value
Bad debt provision made				
individually	62,599,665	100	62,599,665	-
Other receivables with bad				
debt provision made on				
the group of credit risk				
characteristics	426,898,564	18.66	79,669,595	347,228,969
Total	489,498,229	-	142,269,260	347,228,969
		31 Decemb	oer 2022	
		Proportion		
	Original book	of bad debt	Bad debt	
Classification of the group	value	provision (%)	provision	Book value
Bad debt provision made				
individually	62,931,904	100	62,931,904	_
Other receivables with bad				
debt provision made on				
the group of credit risk				
characteristics	311,568,416	25.26	78,696,050	232,872,366
Total	374,500,320	_	141,627,954	232,872,366

From 1 January 2023 to 30 June 2023

(The notes to the financial statements are presented in RMB, except as otherwise noted)

### IV. NOTES TO MAIN ITEMS IN CONSOLIDATED FINANCIAL STATEMENTS (Continued)

#### 6. Other receivables (Continued)

#### 6.2 Other receivables (Continued)

- (4) Other receivables with bad debt provision made on the group of expected credit risk characteristics (Continued)
  - 1) Other receivables with bad debt provision made individually

			30 Jun	e 2023
		Bad debt	Proportion	
Name	Book balance	provision	(%)	Reasons for provision
Company 1	50,000,000	50,000,000	100.00	Overdue for a long time
Company 2	5,016,869	5,016,869	100.00	Expected to be unable to recover
Company 3	2,658,565	2,658,565	100.00	Counterparty ceased business operations
Company 4	1,800,337	1,800,337	100.00	Expected to be unable to recover
Other companies	3,123,894	3,123,894	100.00	Expected to be unable to recover
Total	62,599,665	62,599,665	_	-

Note: The other receivables for which the Group made bad debts provision individually this period were mainly due to the financial difficulties of the debtor or the long-aged accounts, which the management of the Group did not expect to recover or could not recover in full.

# (5) Provisions for bad debt accrued, recovered and reversed for other receivables in the current period

	Changes in the current period					
					Decrease	
	31 December		Recovered or	Written back	due to other	30 June
Category	2022	Accrued	reversed	or written off	reasons	2023
Bad debts provision for other						
receivables	141,627,954	763,399	597,374	353,982	-829,263	142,269,260
Total	141,627,954	763,399	597,374	353,982	-829,263	142,269,260

#### (6) Other receivables actually written off by the Group in the current period

ltem	Amount changed
Other receivables written off	353,982

From 1 January 2023 to 30 June 2023

(The notes to the financial statements are presented in RMB, except as otherwise noted)

## IV. NOTES TO MAIN ITEMS IN CONSOLIDATED FINANCIAL STATEMENTS (Continued)

### 7. Inventories

		30 June 2023	
		Impairment	
		provision for	
		inventory/	
		impairment	
		provision	
		for contract	
		performance	
ltem	Book balance	costs	Book value
Raw materials	14,386,557,633	429,505,401	13,957,052,232
Self-made semi-finished goods and products in progress	17,726,924,138	97,252,308	17,629,671,830
Finished goods	6,557,963,785	390,987,008	6,166,976,777
Turnover materials	498,715,836	567,966	498,147,870
Contract performance costs	127,492,635	_	127,492,635
Others	1,185,515,667	17,425,495	1,168,090,172
	40,483,169,694	935,738,178	39,547,431,516

	3	1 December 2022	-
		Impairment	
		provision for	
		inventory/	
		impairment	
		provision	
		for contract	
		performance	
Item	Book balance	costs	Book value
Raw materials	13,437,606,659	391,050,818	13,046,555,841
Self-made semi-finished goods and products in progress	17,728,162,346	87,538,134	17,640,624,212
Finished goods	7,866,474,994	332,666,943	7,533,808,051
Turnover materials	480,189,160	567,966	479,621,194
Contract performance costs	53,117,416	_	53,117,416
Others	1,210,406,896	18,223,070	1,192,183,826
Total	40,775,957,471	830,046,931	39,945,910,540

From 1 January 2023 to 30 June 2023

(The notes to the financial statements are presented in RMB, except as otherwise noted)

## IV. NOTES TO MAIN ITEMS IN CONSOLIDATED FINANCIAL STATEMENTS (Continued)

### 8. Contract assets

#### (1) Contract assets

Total

	30 June 2023					
		Impairment				
ltem	Book balance	provision	Book value			
Aviation entire aircraft	5,545,328,135	35,469,339	5,509,858,796			
Aviation engineering services	3,534,639,928	3,849,816	3,530,790,112			
Aviation ancillary system and related business	120,834,189	1,195,894	119,638,295			
Total	9,200,802,252	40,515,049	9,160,287,203			
	31	December 2022				
		Impairment				
ltem	Book balance	provision	Book value			
Aviation entire aircraft	1,182,667,180	10,437,793	1,172,229,387			
Aviation engineering services	2,904,058,524	4,174,947	2,899,883,577			
		379,619	63,339,106			

4,150,444,429

14,992,359

4,135,452,071

From 1 January 2023 to 30 June 2023

(The notes to the financial statements are presented in RMB, except as otherwise noted)

## IV. NOTES TO MAIN ITEMS IN CONSOLIDATED FINANCIAL STATEMENTS (Continued)

### 8. Contract assets (Continued)

#### (2) Impairment provision for contract assets in the current period

			Changes in the	e current perioc		
					Decrease	
	31 December		Recovered or	Written back	due to other	30 June
Category	2022	Accrued	reversed	or written off	reasons	2023
Aviation entire aircraft	11,371,178	24,098,161	-	-	-	35,469,339
Aviation engineering services	3,241,562	661,782	53,528	-	-	3,849,816
Aviation ancillary system and related						
business	379,619	816,275	_	-	-	1,195,894
Total	14,992,359	25,576,218	53,528	-	-	40,515,049

## (3) Significant change in book value of contract assets in the current period

ltem	Amount changed	Reasons for change
Aviation entire aircraft	4,337,629,408	Order fulfillment progress
Aviation engineering services	630,906,535	improved Order fulfillment progress
		improved
Aviation ancillary system and related business	56,299,189	-
Total	5,024,835,132	-

From 1 January 2023 to 30 June 2023

(The notes to the financial statements are presented in RMB, except as otherwise noted)

## IV. NOTES TO MAIN ITEMS IN CONSOLIDATED FINANCIAL STATEMENTS (Continued)

## 9. Long-term equity investments

					Movement for	the period					
Investees	31 December 2022	Added investment	Decreased investment	Investment profit or loss recognized under equity method	Adjustment to other comprehensive income	Other changes in equity		Impairment provision	Others	30 June 2023	Impairment provision at end of the period
I. Joint ventures											
Xi'an AVIC Hamilton Sundstrand Aviation Electric Co., Ltd.*											
(西安中航漢勝航空電力有限公司) Qingdao Xinghang Photoelectric	78,162,396	-	-	-6,128,718	-	-	-	-	-	72,033,678	-
Technology Co., Ltd.*	000 505 050			(4.004.0/7						044.4/5.440	
(青島興航光電技術有限公司) Others	223,505,858 29,460,114	-	-	64,224,067 2,568,056	-		46,264,306	-	-	241,465,619 32,028,170	-
II. Associates				1							
AVIC Renewable Energy Investment Co., Ltd.*											
(中國航空工業新能源投資有限公司)	367,679,987	-	-	11,242,480	-	-	-	-	-	378,922,467	-
Jiangxi Hongdu Commercial Aircraft Corporation Limited*											
(江西洪都商用飛機股份有限公司)	309,162,595	-	-	-609,949	-	-	510,000	-	-1,000,834	307,041,812	-
AVIC Nanjing Servo Control System											
Co., Ltd.* (中航工業南京伺服控制系統有限公司)	215,507,427	-	215,507,427	-	-	-	-	-	-	_	-
Aviation Gyro (Beijing) Photo Electricity											
Technology Co., Ltd.* (中航捷鋭(比京)光電技術有限公司)	143,641,858	-	143,641,858	_	-	_	_	_	_	_	_
Schneider Shanghai Low Voltage	1 1010 111000		11010111000								
Terminal Apparatus Co., Ltd.* (上海施耐德低壓終端電器有限公司)	140,776,958	_	_	45,353,671	_	_	84,986,250	_	_	101,144,379	_
Beijing Hangwei High Technology	110,770,700			10,000,071			01,700,200			101,111,017	
Connection Technology Co., Ltd.* (北京航為高科連接技術有限公司)	128,420,987			1,004,144		211,205				129,636,336	
AVIC Rongfu Fund Management	120,420,707	-	-	1,004,144	-	211,20J	-	-	-	127,030,330	-
Company Limited* (由始码宣其合符调方明公司)	70 / 10 0/7			1 1 / 0 1 0 7						70 750 404	
(中航融富基金管理有限公司) AVIC Air Traffic Management System	72,618,247	-	-	1,140,187	-	-	-	-	-	73,758,434	-
Equipment Co., Ltd.*	74 000 407										
(中航空管系統裝備有限公司) Schneider Merlin Gerin Low Voltage	71,820,487	-	71,820,487	-	-	-	-	-	-	-	-
(Tianjin) Co., Ltd.*											
(施耐德梅蘭日蘭低壓(天津)有限公司) AVIC Jincheng Unmanned	66,192,929	-	-	8,434,141	-	-	-	-	-	74,627,070	-
System Co., Ltd.*											
(中航金城無人系統有限公司) Guangzhou Huazhi Auto Parts Co., Ltd.*	44,865,182	-	44,865,182	-	-	-	-	-	-	-	-
(廣州華智汽車部件有限公司)	51,518,923	-	-	9,754,157	-	-	-	-	-	61,273,080	-
AVIC Hongguang Airborne Equipment Co., Ltd.*											
(宏光空降裝備有限公司)	204,557,671	-	-	2,032,431	-	634,996	13,142,108	-	-	194,082,990	-
Beijing Hanghua Refrigeration Equipment											
Co., Ltd.* (北京航華製冷設備有限公司)	365,226,628	-	-	1,735,463	-16,224	488,310	-	-	-	367,434,177	-
Others	215,470,103	23,000,000	-	4,535,263	-	424,752		-	-4,906,135	230,025,137	-
III. Share floating right Share floating right	354,739,885	-	-	-	-	-	-	-	-	354,739,885	_
Total	3,083,328,235	23,000,000	475,834,954	145,285,393	-16,224	1,759,263	153,401,510		5 004 040	2,618,213,234	

60

From 1 January 2023 to 30 June 2023

(The notes to the financial statements are presented in RMB, except as otherwise noted)

## IV. NOTES TO MAIN ITEMS IN CONSOLIDATED FINANCIAL STATEMENTS (Continued)

## 10. Other equity instrument investments

(1) Other equity instrument investments

ltem	30 June 2023	31 December 2022
Shenyang Aircraft Co., Ltd.*		
(沈陽飛機股份有限公司)	1,054,228,590	981,101,932
AVIC Industry-Finance Holdings Co., Ltd.*	.,,	
(中航工業產融控股股份有限公司)	510,176,634	438,820,173
Harbin DongAn Automotive Engine Manufacturing Co., Ltd.*		
(哈爾濱東安汽車發動機制造有限公司)	482,250,000	482,250,000
AVIC Heavy Machinery Co., Ltd.*		
(中航重機股份有限公司)	435,099,643	510,269,630
Beijing AviChina Phase I Aviation Industrial Investment Fund*		
(北京中航一期航空工業產業投資基金)	404,846,228	404,846,227
AVIC Zhonghang Electric Measuring Instruments Co., Ltd.*		
(中航電測儀器股份有限公司)	346,192,154	72,267,172
AVIC Huabei Aircraft Industry Co., Ltd.*		
(中航通飛華北飛機工業有限公司)	175,200,000	175,200,000
Xi'an Qing'an Refrigeration Equipment Co., Ltd.*		
(西安慶安製冷設備股份有限公司)	109,112,816	109,112,816
Harbin Hafei Airbus Composite Manufacturing Centre Co., Ltd.*	400.00/.040	100.00/.012
(哈爾濱哈飛空客復合材料製造中心有限公司)	108,006,813	108,006,813
Tianjin Zhongtian Aviation Industry Investment Co., Ltd.* (天津中天航空工業投資有限責任公司)	105 572 474	105 572 474
(八年中へ加エエ未仅具有限具亡ム山) Nanjing Guobo Electronics Co., Ltd.*	105,573,676	105,573,676
(南京國博電子股份有限公司)	91,814,227	104,230,508
(雨赤幽時电」放仍有限公司) Chengdu RMI Technology Co., Ltd.*	71,014,227	104,230,300
(成都雷電微力科技股份有限公司)	80,643,060	95,845,140
Sichuan Chengfei Integration Technology Corporation Limited*	00,043,000	75,045,140
(四川成飛集成科技股份有限公司)	74,321,323	87,446,724
AVIC Guizhou Anji Aviation Investment Casting Co., Ltd.*	, 1,021,020	0,,,,,,,,,,,,,,,,,,,,,,,,,,,,,,,,,,,,,,
(貴州安吉航空精密鑄造有限責任公司)	69,959,100	69,959,100
Aviation Gyro (Beijing) Photo Electricity Technology Co., Ltd.*		
(中航捷鋭(北京)光電技術有限公司)	42,067,217	-
CALB Group Co., Ltd.*		
(中創新航科技集團股份有限公司)	25,356,578	22,298,012
AVIC Jincheng Unmanned System Co., Ltd.*		
(中航金城無人系統有限公司)	5,626,681	-
Others	9,315,273	25,482,573
Total	4,129,790,013	3,792,710,496

From 1 January 2023 to 30 June 2023

(The notes to the financial statements are presented in RMB, except as otherwise noted)

## IV. NOTES TO MAIN ITEMS IN CONSOLIDATED FINANCIAL STATEMENTS (Continued)

## 10. Other equity instrument investments (Continued)

#### (2) Non-trading equity instrument investment in the period

				Amount		
				transferred		Reasons for
				from other	Reasons for designating	transferring from
	Dividend income			comprehensive	at fair value through	other comprehensiv
	recognized in the	Accumulated	Accumulated	income to	other comprehensive	income to retained
tem	current period	gains	losses	retained earnings	income	earnings
Shenyang Aircraft Co., Ltd.* (沈陽飛機股份有限公司)	10,019,338	720,628,593	-	-	Non-trading equity investments	
AVIC Industry-Finance Holdings Co., Ltd.* (中航工業產融控股股份有限公司)	-	-	33,299,695	-	Non-trading equity investments	-
Harbin DongAn Automotive Engine	-	407,250,000	-	-	Non-trading equity	-
Manufacturing Co., Ltd.* (哈爾濱東安汽車發動機製造有限公司)					investments	
AVIC Heavy Machinery Co., Ltd.* (中航重機股份有限公司)	2,708,089	235,099,650	-	-	Non-trading equity investments	-
Beijing AviChina Phase I Aviation Industria Investment Fund* (北京中航一期航空工業產業投資基金)	-	9,158,004	-	-	Non-trading equity investments	-
Zhonghang Electronic Measuring Instruments Co., Ltd.* (中航電測儀器股份有限公司)	211,307	287,614,649	-	-	Non-trading equity investments	-
AVIC Huabei Aircraft Industry Co., Ltd.* (中航通飛華北飛機工業有限公司)	-	-	4,800,000	-	Non-trading equity investments	-
Xi'an Qing'an Refrigeration Equipment Co., Ltd.* (西安慶安製冷設備股份有限公司)	-	-	-	-	Non-trading equity investments	-
Harbin Hafei Airbus Composite	-	_	20,011,744	-	Non-trading equity	_
Manufacturing Centre Co., Ltd.*			-11		investments	
(哈爾濱哈飛空客復合材料製造中心有 限公司)						
Tianjin Zhongtian Aviation Industry Investment Co., Ltd.*	-	45,573,676	-	-	Non-trading equity investments	-
(天津中天航空工業投資有限責任公司)					involutionto	
Nanjing Guobo Electronics Co., Ltd.*	-	7,394,268	-	-	Non-trading equity	-
(南京國博電子股份有限公司)					investments	
Chengdu RMI Technology Co., Ltd.*	_	38,801,460	_	-	Non-trading equity	-
(成都雷電微力科技股份有限公司)					investments	

From 1 January 2023 to 30 June 2023

(The notes to the financial statements are presented in RMB, except as otherwise noted)

### IV. NOTES TO MAIN ITEMS IN CONSOLIDATED FINANCIAL STATEMENTS (Continued)

## 10. Other equity instrument investments (Continued)

#### (2) Non-trading equity instrument investment in the period (Continued)

	Dividend income recognized in the	Accumulated	Accumulated	Amount transferred from other comprehensive income to	Reasons for designating at fair value through other comprehensive	Reasons for transferring from other comprehensive income to retained
ltem	current period	gains	losses	retained earnings	income	earnings
Sichuan Chengfei Integration Technology Corporation Limited* (四川成飛集成科技股份有限公司)	157,132	69,930,024	-	-	Non-trading equity investments	-
AVIC Guizhou Anji Aviation Investment Casting Co., Ltd.* (貫州安吉航空精密鑄造有限責任公司)	-	19,959,100	-	-	Non-trading equity investments	-
Aviation Gyro (Beijing) Photo Electricity Technology Co., Ltd.* (中航捷鋭(北京)光電技術有限公司)	-	4,684,102	-	-	Non-trading equity investments	-
CALB Group Co., Ltd.* (中創新航科技集團股份有限公司)	-	-	32,168,795	-	Non-trading equity investments	-
AVIC Jincheng Unmanned Systems Co., Ltd.* (中航金城無人系統有限公司)	-	-	-	-	Non-trading equity investments	-
Others	-	1,792,479	73,000,000	1,167,300	Non-trading equity investments	disposed
Total	13,095,866	1,847,886,005	163,280,234	1,167,300	-	-

From 1 January 2023 to 30 June 2023

(The notes to the financial statements are presented in RMB, except as otherwise noted)

## IV. NOTES TO MAIN ITEMS IN CONSOLIDATED FINANCIAL STATEMENTS (Continued)

#### 11. Investment properties

#### (1) Investment properties measured at cost

	Plant &		
Item	buildings	Land use right	Total
I. Original book value			
1. 31 December 2022	586,725,640	146,428,412	733,154,052
2. Increase in the current period	120,429,001	17,915,311	138,344,312
3. Decrease in the current period	90,243,415	10,325,472	100,568,887
4. 30 June 2023	616,911,226	154,018,251	770,929,477
II. Accumulated depreciation and accumulated			
amortization			
1. 31 December 2022	171,729,105	39,554,383	211,283,488
2. Increase in the current period	61,013,296	2,985,108	63,998,404
3. Decrease in the current period	24,018,388	4,168,194	28,186,582
4. 30 June 2023	208,724,013	38,371,297	247,095,310
III. Impairment provision			
1. 31 December 2022	_	_	_
2. Increase in the current period	_	_	_
3. Decrease in the current period	-	_	_
4. 30 June 2023	-	_	_
IV. Book value			
1. 30 June 2023	408,187,213	115,646,954	523,834,167
2. 31 December 2022	414,996,535	106,874,029	521,870,564

### 12. Fixed assets

	Book value on	Book value on
Item	30 June 2023	31 December 2022
Fixed assets	20,655,081,488	19,913,773,344
Disposal of fixed assets	1,821,385	1,521,666
Total	20,656,902,873	19,915,295,010

From 1 January 2023 to 30 June 2023

(The notes to the financial statements are presented in RMB, except as otherwise noted)

## IV. NOTES TO MAIN ITEMS IN CONSOLIDATED FINANCIAL STATEMENTS (Continued)

### 12. Fixed assets (Continued)

#### 12.1 Fixed assets

## (1) Details of fixed assets

	Plant &	Machinery	Transportation	Electronic	Office		
ltem	buildings	equipment	vehicles	equipment	equipment	Others	Total
					d = 2		
I. Original book value							
1. 31 December 2022	15,962,072,084	17,029,398,868	237,388,599	4,003,662,778	429,580,135	1,782,644,824	39,444,747,288
2. Increase in the current period	1,116,819,545	534,794,037	10,585,475	154,196,554	15,671,922	170,395,417	2,002,462,950
3. Decrease in the current period	167,695,000	118,782,859	12,642,903	31,209,346	6,018,660	8,704,439	345,053,207
4. 30 June 2023	16,911,196,629	17,445,410,046	235,331,171	4,126,649,986	439,233,397	1,944,335,802	41,102,157,031
II. Accumulated depreciation							
1. 31 December 2022	5,338,068,730	9,556,834,739	183,376,071	2,994,223,151	344,272,116	1,056,138,763	19,472,913,570
2. Increase in the current period	291,589,357	553,311,107	16,283,330	165,475,569	18,793,048	69,041,230	1,114,493,641
3. Decrease in the current period	46,619,972	99,763,147	11,411,923	25,844,653	3,858,524	7,999,882	195,498,101
4. 30 June 2023	5,583,038,115	10,010,382,699	188,247,478	3,133,854,067	359,206,640	1,117,180,111	20,391,909,110
III. Impairment provision							
1. 31 December 2022	3,446,980	53,739,749	-	148,289	-	725,356	58,060,374
2. Increase in the current period	-	-	-	-	-	-	-
3. Decrease in the current period	-	2,893,941	-	-	-	-	2,893,941
4. 30 June 2023	3,446,980	50,845,808	-	148,289		725,356	55,166,433
IV. Book value							
1. 30 June 2023	11,324,711,534	7,384,181,539	47,083,693	992,647,630	80,026,757	826,430,335	20,655,081,488
2. 31 December 2022	10,620,556,374	7,418,824,380	54,012,528	1,009,291,338	85,308,019	725,780,705	19,913,773,344

From 1 January 2023 to 30 June 2023

(The notes to the financial statements are presented in RMB, except as otherwise noted)

## IV. NOTES TO MAIN ITEMS IN CONSOLIDATED FINANCIAL STATEMENTS (Continued)

## 12. Fixed assets (Continued)

### 12.2 Fixed assets in liquidation

ltem	30 June 2023	31 December 2022
Machinery equipment	1,321,841	1,009,340
Electronic equipment	340,401	372,746
Office equipment	55,373	48,908
Transportation vehicles	17,553	3,689
Plant & buildings	-	_
Others	86,217	86,983
Total	1,821,385	1,521,666

## 13. Construction in progress

ltem	30 June 2023	31 December 2022
Construction in progress	4,081,075,252	4,362,878,053
Construction materials	404,675	105,043
Total	4,081,479,927	4,362,983,096

From 1 January 2023 to 30 June 2023

(The notes to the financial statements are presented in RMB, except as otherwise noted)

## IV. NOTES TO MAIN ITEMS IN CONSOLIDATED FINANCIAL STATEMENTS (Continued)

## 13. Construction in progress (Continued)

#### 13.1 Construction in progress

## (1) Details of construction in progress

		30 June 2023		3	1 December 2022	)
	Book	Impairment	Book	Book	Impairment	Boo
ltem	balance	provision	value	balance	provision	valu
Luuran Davis Davisas la dustrial Davla (Olassa I)	400 110 450		400 110 450	200 1/7 2/0		200 1/7 2/
Luoyang Basic Devices Industrial Park (Phase I)	490,110,450	-	490,110,450 338,902,315	200,167,268 395,474,146		200,167,26
Infrastructure technical transformation projects	338,902,315	-			-	395,474,1
SAPC project	267,309,898	-	267,309,898	209,661,057	-	209,661,0
Project of Shunyi New District	193,761,516	-	193,761,516	186,586,521	-	186,586,5
Research building and plant renovation	166,069,079	-	166,069,079	151,244,043	-	151,244,0
X-005	157,036,870	-	157,036,870	9,240,640	-	9,240,6
Self-made Equipment	155,418,578	-	155,418,578	151,975,314	-	151,975,3
Self-financing projects for technological reform	126,847,251	-	126,847,251	104,567,258	-	104,567,2
Project 8	124,235,087	-	124,235,087	102,497,164	-	102,497,1
ZMPC project	122,460,473	-	122,460,473	280,650,636	-	280,650,6
X-001	111,994,438	-	111,994,438	266,138,977	-	266,138,9
XA project of Thirteenth Five-Year Plan	66,821,020	-	66,821,020	57,064,726	-	57,064,7
Research construction project 3	62,857,453	-	62,857,453	47,671,616	-	47,671,6
R&D platform project	53,855,952	-	53,855,952	45,541,472	-	45,541,4
Systematic platform construction project	50,224,983	-	50,224,983	50,224,983	-	50,224,9
Aviation air bleed subsystem production capacity						
enhancement project	45,068,438	-	45,068,438	44,967,382	-	44,967,3
/GXP project	32,890,092	-	32,890,092	31,055,917	-	31,055,9
Convertible bond fundraising project	29,257,175	-	29,257,175	34,229,930	_	34,229,9
Huanan Industry Base	22,189,125	-	22,189,125	673,948,582	-	673,948,5
SH project	20,777,303	-	20,777,303	29,159,508	-	29,159,5
XXX″ XXXX R&D condition construction project	20,108,969	_	20,108,969	8,499,106	-	8,499,1
Optoelectronic technology industrial base project (phase						
)	19,813,142	_	19,813,142	63,420,790	-	63,420,7
Renovation project of building 2 of Shanghai Aviation						
Electric	12,431,635	_	12,431,635	9,030,557	_	9,030,5
Huiyang technology park	10,538,843	_	10,538,843	515,895	_	515,8
Surface sewage treatment system upgrading and				010/070		0.070
transform project	10,482,488	_	10,482,488	18,915,673	_	18,915,6
Digital and intelligent transformation project for safety	10,402,400		10,102,100	10,710,070		10,710,0
control of power equipment and facilities	8,591,423		8,591,423	8,591,423		8,591,4
Building curtain wall renovation project of AVIC CAPDI		-			-	
Dingkunchi industrial base (phase II of AVIC Forstar	7,285,325	-	7,285,325	6,109,340	-	6,109,3
÷ .	2 010 120		2 010 120	220 / 00		220 /
Industrial Base project)	3,910,138	-	3,910,138	230,689	-	230,6
86-power-2022-001 2022 process layout adjustment	2,017,609	-	2,017,609	1,333,300	-	1,333,3
86-power-2021-010 solid state power distribution SSPC						
module automatic recording platform	1,137,800	-	1,137,800	1,137,800	-	1,137,8
Tianjin Helicopter industrial base construction project	214,724	-	214,724	2,881,985	-	2,881,9
Renovation of electric car shed in the factory area of						
Changfei Aviation			-	1,500,031	-	1,500,0
022b plant renovation project	-	-	-	1,453,688	-	1,453,6
Others	1,346,455,660	-	1,346,455,660	1,167,190,636	-	1,167,190,6
	4,081,075,252		4,081,075,252	4,362,878,053		4,362,878,0

From 1 January 2023 to 30 June 2023

(The notes to the financial statements are presented in RMB, except as otherwise noted)

## IV. NOTES TO MAIN ITEMS IN CONSOLIDATED FINANCIAL STATEMENTS (Continued)

#### 13. Construction in progress (Continued)

#### 13.1 Construction in progress (Continued)

## (2) Changes of major construction in progress in the current period

			Decreas current				Accumulated investment in the project as		Accumulated	Including: capitalized amount of	Interest capitalization	
Project name	31 December 2022	Increase in the current period	Transferred to fixed assets	Other decreases	30 June 2023	Budget	a percentage of the budget (%)	Project progress (%)	amount of interest capitalized	interest for the current period	rate for the current period (%)	Sources of funds
Luoyang Basic Devices Industrial Park (Phase I)	200,167,268	304,206,650	14,263,468	-	490,110,450	1,672,500,000	42	83	-	_	-	Raised funds, self- financing State funding, self-
Infrastructure technical transformation projects	395,474,146	101,315,855	66,904,107	90,983,579	338,902,315	1,610,134,734	N/A	N/A	16,652,784	-	-	financing, and loan State funding,
SAPC Project	209,661,057	93,615,944	35,967,103	-	267,309,898	722,600,000	54	54	-	-	-	self-owned funds Self-owned funds, state
Project of Shunyi New District Research building and plant	186,586,521	7,174,995	-	-	193,761,516	280,259,000	95	95	-	-	-	funding, and Ioan Self-owned
renovation	151,244,043	14,825,036	-	-	166,069,079	217,000,000	70	94	-	-	-	funds Self-owned
X-005 Self-made Equipment	9,240,640 151,975,314	148,755,538 56,906,937	931,985 53,463,673	27,323	157,036,870 155,418,578	160,000,000 N/A	92 N/A	96 N/A	-	-	-	funds Self-financing
Self-financing projects for technological reform	104,567,258	36,002,436	9,353,693	4,368,750	126,847,251	126,847,251	100	98	-	-	-	Self-owned funds
Project 8	102,497,164	21,737,923	-	-	124,235,087	87,000,000	70	70	-	-	-	Self-owned funds State funding, self-owned
ZMPC Project	280,650,636	5,256,411	846,959	162,599,615	122,460,473	241,600,000	99	98	-	-	-	funds State funding, self-owned
X-001 XA project of Thirteenth	266,138,977	11,739,379	22,532,625	143,351,293	111,994,438	273,290,000	92	88	-	-	-	funds State funding, self-owned
Five-Year Plan Research construction project 3	57,064,726 47,671,616	9,756,294 21,513,484	- 6,327,647	-	66,821,020 62,857,453	74,155,000 279,100,000	96 44	96 44	-	-	-	funds State funding State funding
R&D platform project	45,541,472	8,314,480	-	-	53,855,952	178,750,000	94	94	1,767,250	-	-	and loan State funding,
Systematic platform construction project Aviation air bleed subsystem	50,224,983	-	-	-	50,224,983	163,800,000	100	99	-	-	-	self-owned funds
production capacity enhancement project	44,967,382	101,056	-	-	45,068,438	739,800,000	6	6	-	-	-	Self-owned funds State funding,
YGXP Project Convertible bond fund raising	31,055,917	1,834,175	-	-	32,890,092	198,620,000	99	98	-	-	-	self-owned funds Convertible
project	34,229,930	696,527	3,417,094	2,252,188	29,257,175	1,816,000,000	94	94	16,220,693	-	-	bonds

From 1 January 2023 to 30 June 2023

(The notes to the financial statements are presented in RMB, except as otherwise noted)

### IV. NOTES TO MAIN ITEMS IN CONSOLIDATED FINANCIAL STATEMENTS (Continued)

## 13. Construction in progress (Continued)

13.1 Construction in progress (Continued)

### (2) Changes of major construction in progress in the current period (Continued)

			Decreas current				Accumulated investment in the project as		Accumulated	Including: capitalized amount of	Interest capitalization	
Project name	31 December 2022	Increase in the current period	Transferred to fixed assets	Other decreases	30 June 2023	Budget	a percentage of the budget (%)	Project progress (%)	amount of interest capitalized	interest for the current period	rate for the current period (%)	Sources of funds
												Raised funds, self-
Huanan Industry Base	673,948,582	231,310,798	883,070,255	-	22,189,125	2,255,448,700	50	69	-	-		financing State funding, self-owned
SH Project	29,159,508	1,912,682	1,367,500	8,927,387	20,777,303	92,800,000	45	45	-	-	-	funds
"XXX" XXXX R&D condition construction project	8,499,106	13,630,556	-	2,020,693	20,108,969	131,900,000	99	99	-	-	-	State funding, self-owned funds
Optoelectronic technology industrial base project (phase II)	63,420,790	18,416,667	62,024,315		19,813,142	1,006,640,000	100	100	-	-	-	Raised funds, self- financing
Renovation project of building 2 of Shanghai Aviation Electric	9,030,557	3,401,078	-	-	12,431,635	13,000,000	96	95	95,497	-	-	Self-owned funds
Huiyang technology park	515,895	10,022,948	-	-	10,538,843	671,840,000	85	99	-	-	-	Self-owned
Surface sewage treatment system upgrading and	18,915,673	6,779,086	15,212,271	-	10,482,488	29,950,000	90	95	-		-	funds Self-owned funds
transformation project Digital and intelligent transformation project for safety control of power equipment and facilities	8,591,423	-	-	-	8,591,423	30,900,000	28	70	-	-	-	Self-owned funds
Building curtain wall renovation of AVIC CAPDI	6,109,340	1,175,985	-	-	7,285,325	6,109,340	90	90	-	-	-	Self-owned funds
Dingkunchi industrial base (phase II of AVIC Forstar Industrial Base	230,689	20,894,810	16,806,954	408,407	3,910,138	306,690,000	64	99	-	-	-	Raised funds
86-power-2022-001 2022 process layout adjustment	1,333,300	709,997	25,688	-	2,017,609	1,200,000	17	17	-	-	-	Self-owned funds
86-power-2021-010 solid state power distribution SSPC module automatic recording	1,137,800	-	-	-	1,137,800	12,028,000	95	95	-	-	-	Self-owned funds
platform Tianjin Helicopter industrial base	2,881,985	2,565,101	5,232,362	-	214,724	760,524,000	99	99	-	-	-	Self-owned
construction project Renovation of electric car shed in the factory area of Changfei Aviation	1,500,031	-	1,500,031	-	-	3,240,000	100	100	-	-	-	funds Self-owned funds
022b plant renovation project	1,453,688	1,213,057	2,666,745	-	-	3,600,000	74	100	-	-	-	Self-owned funds
Total	3,195,687,417	1,155,785,885	1,201,914,475	414,939,235	2,734,619,592	14,167,326,025	-	-	34,736,225	-	-	-

From 1 January 2023 to 30 June 2023

(The notes to the financial statements are presented in RMB, except as otherwise noted)

## IV. NOTES TO MAIN ITEMS IN CONSOLIDATED FINANCIAL STATEMENTS (Continued)

## 13. Construction in progress (Continued)

#### 13.2 Construction materials

		30 June 2023		31	December 202	22
	Book	Impairment			Impairment	
ltem	balance	provision	Book value	Book balance	provision	Book value
Special-purpose equipment	404,675	-	404,675	105,043	-	105,043
Total	404,675	_	404,675	105,043	_	105,043

## 14. Right-of-use assets

	Plant &	Machinery		
ltem	buildings	equipment	Total	
I. Original book value				
1. 31 December 2022	533,403,913	45,808,238	579,212,151	
2. Increase in the current period	130,469,530	13,274,441	143,743,971	
3. Decrease in the current period	70,689,285	40,435,671	111,124,956	
4. 30 June 2023	593,184,158	18,647,008	611,831,166	
II. Accumulated depreciation				
1. 31 December 2022	157,332,230	19,330,556	176,662,786	
2. Increase in the current period	59,488,391	32,493,436	91,981,827	
3. Decrease in the current period	28,257,503	39,084,239	67,341,742	
4. 30 June 2023	188,563,118	12,739,753	201,302,871	
III. Impairment provision				
1. 31 December 2022	_	_	_	
2. Increase in the current period	_	_	_	
3. Decrease in the current period	-	_	-	
4. 30 June 2023	-	_	-	
IV. Book value				
1. 30 June 2023	404,621,040	5,907,255	410,528,295	
2. 31 December 2022	376,071,683	26,477,682	402,549,365	

From 1 January 2023 to 30 June 2023

(The notes to the financial statements are presented in RMB, except as otherwise noted)

## IV. NOTES TO MAIN ITEMS IN CONSOLIDATED FINANCIAL STATEMENTS (Continued)

## 15. Intangible assets

				Non-patented	Trademark		Customer resources and	
ltem	Software	Land use right	Patent right	technology	right	Concession	sales channel	Total
I. Original book value								
1. 31 December 2022	2,099,216,000	3,849,959,381	175,170,717	237,630,765	8,510,380	800,000	44,622,700	6,415,909,943
2. Increase in the current period	133,391,677	22,541,078	_	-	_	_	_	155,932,755
3. Decrease in the current period	737,000	18,448,485	_	_	92,446	-	_	19,277,931
4. 30 June 2023	2,231,870,677	3,854,051,974	175,170,717	237,630,765	8,417,934	800,000	44,622,700	6,552,564,767
II. Accumulated depreciation								
1. 31 December 2022	1,387,584,772	871,954,862	144,219,938	80,752,191	8,454,426	800,000	32,384,459	2,526,150,648
2. Increase in the current period	121,063,216	45,465,286	5,001,540	8,415,508	26,454	-	_	179,972,004
3. Decrease in the current period	737,000	2,718,090	-	-	62,946	-	-	3,518,036
4. 30 June 2023	1,507,910,988	914,702,058	149,221,478	89,167,699	8,417,934	800,000	32,384,459	2,702,604,616
III. Impairment provision								
1. 31 December 2022	519,208	_	-	275,000	-	-	12,238,241	13,032,449
2. Increase in the current period	-	-	_	-	-	-	-	-
3. Decrease in the current period	-	-	-	-	-	-	-	-
4. 30 June 2023	519,208	-	-	275,000	-	-	12,238,241	13,032,449
IV. Book value								
1. 30 June 2023	723,440,481	2,939,349,916	25,949,239	148,188,066	-	-	-	3,836,927,702
2. 31 December 2022	711,112,020	2,978,004,519	30,950,779	156,603,574	55,954	-	-	3,876,726,846

Note: There are no intangible assets formed through internal R&D in the Group at the end of the period.

#### 16. Short-term borrowings

Category	30 June 2023	31 December 2022
Credit borrowings	5,754,800,375	6,690,008,204
Secured borrowings	125,362,369	182,403,929
Guaranteed borrowings	_	4,000,000
Total	5,880,162,744	6,876,412,133

From 1 January 2023 to 30 June 2023

(The notes to the financial statements are presented in RMB, except as otherwise noted)

### IV. NOTES TO MAIN ITEMS IN CONSOLIDATED FINANCIAL STATEMENTS (Continued)

### 17. Notes payable

Category	30 June 2023	31 December 2022
Banker's acceptance bill	4,369,723,550	6,052,464,416
Commercial acceptance bill	4,629,636,358	7,334,603,779
Total	8,999,359,908	13,387,068,195

Note: At the end of the period, the total amount of outstanding notes payable was RMB36,048,070.

### 18. Accounts payable

### (1) Presentation of accounts payable

Item	30 June 2023	31 December 2022
Materials costs payable	34,437,917,078	31,611,153,836
Construction costs payable	3,712,536,386	3,160,790,685
Equipment costs payable	795,162,354	913,034,850
Others	1,551,903,839	953,749,112
Total	40,497,519,657	36,638,728,483

#### (2) The ageing of accounts payable based on their transaction dates is analyzed as below

Aging	30 June 2023	31 December 2022
Within 1 year (including 1 year)	34,763,525,706	31,444,598,019
1-2 years	3,067,221,508	2,578,831,569
2-3 years	1,241,621,929	1,042,815,153
Over 3 years	1,425,150,514	1,572,483,742
Total	40,497,519,657	36,638,728,483

From 1 January 2023 to 30 June 2023

(The notes to the financial statements are presented in RMB, except as otherwise noted)

## IV. NOTES TO MAIN ITEMS IN CONSOLIDATED FINANCIAL STATEMENTS (Continued)

### 19. Contract liabilities

(1) Details of contract liabilities

ltem	30 June 2023	31 December 2022	
Aviation entire aircraft	14,067,086,597	20,295,891,852	
Aviation ancillary system and related business	4,442,608,610	2,728,344,788	
Aviation engineering services	1,881,186,267	1,710,044,887	
Total	20,390,881,474	24,734,281,527	

#### Significant change in book value of contract liabilities in the current period (2)

ltem	Amount changed	Reasons for change
Aviation entire aircraft	-6,228,805,255	Orders were delivered gradually
Aviation ancillary system and related	1,714,263,822	Increase in orders on hand and increase in
business		customer prepayments
Aviation engineering services	171,141,380	Increase in orders on hand and increase in
		customer prepayments
Total	-4,343,400,053	-

#### 20. Long-term borrowings

Category	30 June 2023	31 December 2022
Credit borrowings	5,314,992,763	2,006,629,735
Secured borrowings	68,500,000	91,000,000
Guaranteed borrowings	24,000,000	24,000,000
Total	5,407,492,763	2,121,629,735

Note: The interest rate range of the Group's long-term borrowings at the end of the period was 1.08% to 5.00% (1.08% to 4.90% at the beginning of the year).

From 1 January 2023 to 30 June 2023

(The notes to the financial statements are presented in RMB, except as otherwise noted)

# IV. NOTES TO MAIN ITEMS IN CONSOLIDATED FINANCIAL STATEMENTS (Continued)

### 21. Lease liabilities

Item	30 June 2023	31 December 2022
Lease payment	590,791,781	645,411,125
Less: Unrecognized financing costs	110,592,064	152,829,473
Reclassification to non-current liabilities due within one year	137,196,858	156,170,423
Total	343,002,859	336,411,229

### 22. Share capital

			Increase and de	ecrease in the curren	t period (+/-)		
	31 December	Issuance of		Conversion			
ltem	2022	new shares	Bonus issue	from reserves	Others	Subtotal	30 June 2023
Total shares	7,711,332,242	261,522,000	_	-	-	_	7,972,854,242

### 23. Operating revenue and operating costs

	January to	June 2023	January to June 2022		
ltem	Revenue	Cost	Revenue	Cost	
Main businesses	40,489,610,760	30,804,425,604	32,933,195,945	24,986,139,837	
Other businesses	382,985,684	322,448,425	581,813,268	467,596,796	
Total	40,872,596,444	31,126,874,029	33,515,009,213	25,453,736,633	

Note: The revenue recognized by the Group from January to June 2023 included an amount of RMB6,765,548,046 that had been included in contract liabilities at the beginning of the year.

From 1 January 2023 to 30 June 2023

(The notes to the financial statements are presented in RMB, except as otherwise noted)

# IV. NOTES TO MAIN ITEMS IN CONSOLIDATED FINANCIAL STATEMENTS (Continued)

### 24. Selling expenses

	January to June	January to June
Item	2023	2022
Employee compensation	232,194,271	224,281,444
After-sales service charges	62,670,025	53,425,419
Business travel costs	51,198,516	27,470,476
Three guarantees loss and quality claim fees	30,606,975	25,891,062
Advertising and publicity expenses	26,734,121	1,908,516
Sample and product losses	10,566,401	20,163,699
Exhibition fees	4,596,360	1,371,213
Transportation costs	4,297,347	3,473,901
Office fees	3,610,180	3,192,952
Depreciation and amortization costs	2,285,637	1,566,238
Packing charges	1,510,956	1,313,722
Others	42,238,785	37,335,194
Total	472,509,574	401,393,836

From 1 January 2023 to 30 June 2023

(The notes to the financial statements are presented in RMB, except as otherwise noted)

### IV. NOTES TO MAIN ITEMS IN CONSOLIDATED FINANCIAL STATEMENTS (Continued)

### 25. Administrative expenses

	January to June	January to June
Item	2023	2022
Employee compensation	1,383,170,643	1,376,356,685
Depreciation and amortization costs	251,306,338	261,240,800
Amortization of equity incentives in the current period	150,776,590	46,910,167
Maintenance and repair costs	58,974,937	53,134,549
Professional service fees	57,945,290	40,011,101
Business entertainment expenses	49,182,672	32,924,830
Property afforestation fees	45,150,336	39,956,001
Business travel costs	44,570,251	18,988,955
Office fees	34,534,271	33,952,635
Labor protection costs	34,006,975	48,838,339
Power and fuel expenses	27,260,394	24,522,409
Rental	25,124,249	17,317,143
Insurance premium	24,559,294	8,009,842
Conference expenses	11,709,419	6,783,794
Publicity expenses	7,749,240	10,450,701
Audit fee	7,043,652	5,359,484
Transportation costs	5,365,700	4,791,772
Material amortization and consumption of low-value consumables	4,506,932	4,641,875
Others	209,758,539	185,609,391
Total	2,432,695,722	2,219,800,473

From 1 January 2023 to 30 June 2023

(The notes to the financial statements are presented in RMB, except as otherwise noted)

# IV. NOTES TO MAIN ITEMS IN CONSOLIDATED FINANCIAL STATEMENTS (Continued)

### 26. Research and development expenses

	January to June	January to June
Item	2023	2022
Employee compensation	1,003,330,600	911,959,797
Materials expenses	802,183,141	611,204,161
Experimental and special fees	239,987,347	66,068,829
Outsourcing fee	124,373,566	92,276,996
Depreciation and amortization costs	90,424,028	71,751,815
Administrative expense	58,505,811	71,293,546
Transportation and business travel costs	40,995,971	20,031,550
Design fee	22,178,769	24,246,895
Power and fuel expenses	16,945,654	16,462,898
Others	151,666,214	126,968,128
Total	2,550,591,101	2,012,264,615

#### 27. Finance costs

Item	January to June 2023	January to June 2022
Interest expenses	197,257,598	224,115,387
Less: Interest incomes	321,819,736	262,491,452
Less: Interest capitalized	946,232	7,219,470
Add: Exchange gains or losses	-30,305,603	-124,704,493
Add: Other expenditures	4,942,878	20,034,872
Total	-150,871,095	-150,265,156

From 1 January 2023 to 30 June 2023

(The notes to the financial statements are presented in RMB, except as otherwise noted)

### IV. NOTES TO MAIN ITEMS IN CONSOLIDATED FINANCIAL STATEMENTS (Continued)

### 28. Other income

	January to June	January to June
Sources of other income	2023	2022
Maintenance costs	45,100,000	12,250,000
Instant value-added tax refund	10,755,902	1,019,763
Government relocation compensation	8,740,240	13,429,406
Special funds for the development	8,329,557	6,741,856
Refund of individual tax handling fee	6,577,095	6,627,648
Project subsidies	5,605,398	7,555,526
R&D funds	5,599,149	9,025,400
Subsidies for research and development and industrialization project		
of a connector	5,015,632	3,991,872
Employment subsidy	3,860,989	11,257,420
Other income (such as subject projects)	3,259,680	-
Production line subsidy	1,128,676	37,976,771
Additional value-added tax credit	615,366	99,954
High-tech allowance	200,000	4,607,578
Others	47,327,335	64,633,240
Total	152,115,019	179,216,434

From 1 January 2023 to 30 June 2023

(The notes to the financial statements are presented in RMB, except as otherwise noted)

### IV. NOTES TO MAIN ITEMS IN CONSOLIDATED FINANCIAL STATEMENTS (Continued)

#### 29. Investment income

ltem	January to June 2023	January to June 2022
Long-term equity investment incomes calculated at equity method	145,285,393	131,411,585
Investment income from disposal of long-term equity investments	49,338,996	-1,050,235
Investment income from holding financial assets held for trading	1,276,637	31,583,247
Investment income from disposal of financial assets held for trading		
and other financial assets	19,722,422	8,001,000
Dividend income from holding other equity instrument investments	13,095,866	8,742,963
Gain on revaluation of remaining equity at fair value after losing control		_
Gain on debt restructuring	23,397,954	34,157,464
Investment income from disposal of financial liabilities held for		
trading	-	_
Gain on derecognition of financial assets measured at amortized		
cost	-9,348,064	-5,313,462
Others	17,998,659	3,214,876
Total	260,767,863	210,747,438

Note: Debt restructuring gains mainly represent the cash discounts obtained by the Company's subsidiaries Tianjin Aviation Mechanical and Electrical Co., Ltd. (天津航空機電有限公司), Lanzhou Wanli Aviation Electric Co., Ltd. (蘭州萬里航空機電有限責任公司), AVIC Taiyuan Aviation Instrument Co., Ltd. (太原航空儀錶有限公司) and AVIC Xinxiang Aviation Industry (Group) Co., Ltd. (新鄉航空工 業(集團)有限公司) on settlement of payment for supplier.

### 30. Income from changes in fair value

Source of income from changes in fair value	January to June 2023	January to June 2022
Financial assets held for trading Including: Gain from changes in fair value of derivative financial	-325,445	8,917,256
instruments	-	-
Financial liabilities held for trading	-7,800,105	-3,602,780
Total	-8,125,550	5,314,476

From 1 January 2023 to 30 June 2023

(The notes to the financial statements are presented in RMB, except as otherwise noted)

### IV. NOTES TO MAIN ITEMS IN CONSOLIDATED FINANCIAL STATEMENTS (Continued)

### 31. Credit impairment loss

ltem	January to June 2023	January to June 2022
Loss on bad debts of accounts receivable	-226,739,444	-253,789,808
Loss on bad debts of notes receivable	35,102,951	11,886,748
Loss on bad debts of other receivables	-166,025	-1,036,429
Other loss on bad debts	207,071	
Total	-191,595,447	-242,939,489

### 32. Assets impairment loss

ltem	January to June 2023	January to June 2022
Inventory depreciation loss and contract performance cost		
impairment losses	-121,044,427	-115,881,513
Contract asset impairment losses	-25,522,690	-615,887
Fixed assets impairment losses	_	-6,658,574
Total	-146,567,117	-123,155,974

#### 33. Income tax expenses

ltem	January to June 2023	January to June 2022
Current income tax expenses	412,712,858	439,229,721
Deferred income tax expenses	-48,002,758	-61,392,297
Total	364,710,100	377,837,424

From 1 January 2023 to 30 June 2023

(The notes to the financial statements are presented in RMB, except as otherwise noted)

### IV. NOTES TO MAIN ITEMS IN CONSOLIDATED FINANCIAL STATEMENTS (Continued)

### 34. Dividends

ltem	January to June 2023	January to June 2022
Dividends recognized for distribution of 2022 final dividend: RMB0.08 per share (2021 final dividend: RMB0.08 per share)	616,906,579	616,906,579

The Board of Directors of the Company did not recommend interim dividend distribution for the six months ended 30 June 2023 (six months ended 30 June 2022: Nil).

#### 35. Earnings per share

In accordance with the Rules Governing the Preparation and Disclosure of Information by Companies Offering Securities to the Public No. 9 – Calculation and Disclosure of Return on Net Assets and Earnings per Share (Revised 2010) of China Securities Regulatory Commission, the basic earnings per share and diluted earnings per share of Group from January to June 2023 are as follows:

	Earnings (	oer share
	Basic earnings per	Diluted earnings
Profit for the reporting period	share	per share
Net profit attributable to shareholders of the parent company	0.199	0.199
Net profit attributable to shareholders of the parent company after		
non-recurring profit or loss	0.176	0.176

From 1 January 2023 to 30 June 2023

(The notes to the financial statements are presented in RMB, except as otherwise noted)

### V. CHANGES IN CONSOLIDATION SCOPE

#### 1. Business combination involving entities not under common control

The Group had no business combination involving entities not under common control during the current period.

#### 2. Business combinations involving entities under common control

#### (1) Business combinations involving entities under common control occurred during the year

					Revenue of	Net profit of		
					the merged	the merged		
	Proportion	Basis for			party from the	party from the	Revenue of	Net profit of
	of equity	constituting		Basis for	beginning of	beginning of	the merged	the merged
	acquired	a business		confirmation	the year to	the year to	party for the	party for the
	in business	combination under	Date of	of combination	the date of	the date of	comparative	comparative
Name of merged party	combination	common control	combination	date	combination	combination	period	period
AVIC Electromechanical	17.01%	Under common	13 April 2023	Taking Control	4,143,060,237	292,316,477	8,498,717,255	581,660,063
AVIC Electromechanical Systems Co., Ltd.	17.01%	Under common control by the	13 April 2023	Taking Control	4,143,060,237	292,316,477	8,498,717,255	581,660,063
	17.01%			Taking Control	4,143,060,237	292,316,477	8,498,717,255	581,660,063
Systems Co., Ltd.	17.01%	control by the		Taking Control	4,143,060,237	292,316,477	8,498,717,255	581,660,063

Total

4,143,060,237 292,316,477 8,498,717,255 581,660,063

#### (2) Combination costs

	AVIC
ltems	Electromechanical
Cash	_
Carrying amount of non-cash assets	2,532,254,159
Carrying amount of debt issued or assumed	-
Nominal value of equity securities issued	
Total	2,532,254,159

From 1 January 2023 to 30 June 2023

(The notes to the financial statements are presented in RMB, except as otherwise noted)

## V. CHANGES IN CONSOLIDATION SCOPE (Continued)

### 2. Business combinations involving entities under common control (Continued)

### (3) Carrying amount of assets and liabilities at the date of combination

	AVIC Electron			
	Systems Co., Ltd.			
	(中航工業機電系統			
	Date of	End of previou		
Projects	combination	period		
Monetary funds	6,581,279,724	8,263,866,60		
Financial assets held for trading	1,443,552	1,546,653		
Notes receivable	1,764,392,946	1,895,512,114		
Accounts receivable	9,654,915,434	8,492,590,03		
Receivables financing	315,278,193	439,229,04		
Prepayments	584,576,022	404,270,46		
Other receivables	81,907,994	35,855,37		
Inventories	6,028,596,944	5,905,657,64		
Other current assets	161,724,815	63,409,90		
Total current assets	25,174,115,624	25,501,937,85		
Long-term equity investments	701,208,592	699,465,61		
Other equity instrument investments	1,180,490,950	1,213,975,77		
Investment properties	174,594,539	178,874,73		
Fixed assets	5,591,224,513	5,631,995,08		
Construction in progress	1,392,099,599	1,363,249,15		
Right-of-use assets	80,749,017	80,066,81		
Intangible assets	1,168,119,885	1,185,068,17		
Goodwill	98,418,585	98,418,58		
Long-term deferred expenses	4,441,866	3,900,12		
Deferred income tax assets	166,049,011	168,031,27		
Other non-current assets	529,133,531	465,038,13		
Total non-current assets	11,086,530,088	11,088,083,45		
Total assets	36,260,645,712	36,590,021,31		
Less: short-term borrowings	951,455,707	940,870,71		
Notes payable	3,167,182,938	3,483,609,76		
Accounts payable	7,553,969,937	6,812,438,59		
Advances	48,745,560	35,426,64		
Contract liabilities	3,272,352,078	3,333,431,88		
Employee compensation payable	521,052,542	684,350,44		
Tax payable	119,232,081	250,839,03		
Other payables	447,345,064	362,953,98		
Non-current liabilities due within one year	1,536,816,596	1,565,369,83		
Other current liabilities	83,994,149	171,027,82		
Long-term borrowings	505,100,000	446,700,00		
Lease liabilities	70,720,544	57,958,56		
Long-term payables	-1,763,549,540	-1,605,065,28		
Long-term payables	567,140,870	560,921,19		
Deferred income	390,973,867	382,375,53		
Deferred income tax liabilities	187,591,996	199,176,18		
Other non-current liabilities	947,709,835	1,535,333,54		
Net assets	17,652,811,488	17,372,302,86		
Less: Minority equity	3,009,245,641	2,992,803,81		
Net assets acquired	14,643,565,847	2,992,803,81		

From 1 January 2023 to 30 June 2023

(The notes to the financial statements are presented in RMB, except as otherwise noted)

### V. CHANGES IN CONSOLIDATION SCOPE (Continued)

2. Business combinations involving entities under common control (Continued)

#### (3) Carrying amount of assets and liabilities at the date of combination (Continued)

On 13 April 2023, the Group completed the absorption of AVIC Electromechanical Systems Co., Ltd. (中航工業機電系統股份有限公司), and the cancellation of AVIC Electromechanical Systems Co., Ltd., and the subsidiaries of the former AVIC Electromechanical Systems Co., Ltd. were included in the scope of consolidation of the Group.

No.	Name of the subsidiary	Principal place of business	Place of registration	Business nature	Shareholdi	na ratio (%)	Acquisition method
		business	regionation		Direct	Indirect	requisition method
1	Qing'an Group Co., Ltd. (慶安集團有限公司)	Xi'an, Shaanxi	Xi'an city	Manufacturing	-	17.01	Under common control
2	Shaanxi Aero Electric Co., Ltd. (陝西航空電氣有限責任公司)	Xingping, Shaanxi	Xingping city	Manufacturing	-	17.01	Under common control
3	Zhengzhou Aircraft Equipment Co., Ltd. (鄭州飛機裝備有限責任公司)	Zhengzhou. Henan	Zhengzhou city	Manufacturing	-	17.01	Under common control
4	Sichuan Lingfeng Aero Hydraulic Machinery Co., Ltd. (四川凌峰航空液壓機械有限公司)	Guanghan, Sichuan	Guanghan city	Manufacturing	-	17.01	Under common control
5	Sichuan Fanhua Aviation Instrument and Electric Co., Ltd. (四川泛華航空儀錶電器有限公司)	Ya'an, Sichaun	Ya'an city	Manufacturing	-	17.01	Under common control
6	Sichuan AVIC Chuanxi Machinery Co., Ltd. (四川航空工業川西機器有限責任公司	Ya'an, Sichaun	Ya'an city	Manufacturing	-	17.01	Under common control
7	AVIC Hubei Precision Machinery Technology Co., Ltd. (湖 北中航精機科技有限公司)	Xiangyang, Hubei	Xiangyang city	Manufacturing	-	17.01	Under common control
8	Guizhou Fenglei Aviation Ordnance Co., Ltd. (貴州風雷航空軍械有限責任公司)	Anshun, Guizhou	Anshun city	Manufacturing	-	17.01	Under common control
9	Guizhou Fengyang Hydraulic Co., Ltd. (貴州楓陽液壓有限責任公司)	Guiyang, Guizhou	Guiyang city	Manufacturing	-	17.01	Under common control
10	AVIC Xinxiang Aviation Industry (Group) Co., Ltd. (新鄉航空工業(集團)有限公司)	Xinxiang, Henan	Xinxiang city	Manufacturing	-	17.01	Under common control
11	Yibin Sanjing Machinery Manufacturing Co., Ltd. (宜賓三江機械製造有限公司)	Yibin, Sichaun	Yibin city	Manufacturing	-	17.01	Under common control
12	Nanjing Hangjian Aviation Equipment Technology Service Co., Ltd.	Nanjing, Jiangsu	Nanjing city	Manufacturing	-	11.91	Under common control
	(南京航健航空裝備技術服務有限公司)						
13	Hubei HAPM Magna Seating System Co., Ltd. (湖北航嘉麥格納座椅系統有限公司)	Xiangyang, Hubei	Xiangyang city	Manufacturing	-	8.52	Under common control
14	Xi'an Qing'an Import & Export Co., Ltd. (西安慶安進出口有限公司)	Xi'an, Shaanxi	Xi'an city	Manufacturing	-	17.01	Under common control

From 1 January 2023 to 30 June 2023

(The notes to the financial statements are presented in RMB, except as otherwise noted)

# V. CHANGES IN CONSOLIDATION SCOPE (Continued)

### 2. Business combinations involving entities under common control (Continued)

### (3) Carrying amount of assets and liabilities at the date of combination (Continued)

		Principal place of	Place of					
No.	Name of the subsidiary	business registration		Business nature	Shareholding ratio (%)		Acquisition method	
					Direct	Indirect		
15	Xi'an Qing'an Aviation Machinery	Xi'an, Shaanxi	Xi'an city	Manufacturing	-	17.01	Under common control	
	Manufacturing Co., Ltd.							
	(西安慶安航空機械製造有限公司)							
16	Xi'an Qing'an Avionics Co., Ltd.	Xi'an, Shaanxi	Xi'an city	Manufacturing	-	8.68	Under common control	
	(西安慶安航空電子有限公司)							
17	AVIC Qinling Aerospace (Xiamen) Co., Ltd.	Xiamen, Fujian	Xiamen city	Aircraft	-	17.01	Under common control	
	(廈門中航秦嶺宇航有限公司)			maintenance				
18	Zhengzhou Zhengfei Special Equipment Co., Ltd.	Zhengzhou, Henan	Zhengzhou city	Manufacturing	-	17.01	Under common control	
	(鄭州鄭飛特種裝備有限公司)							
19	Guizhou Anshun Tiancheng Aviation Equipment Co., Ltd.	Anshun, Guizhou	Anshun city	Manufacturing	-	17.01	Under common control	
	(貴州安順天成航空設備有限公司)							
20	Xinxiang Pingyuan Aviation Electric Co., Ltd.	Xinxiang, Henan	Xinxiang city	Manufacturing	-	17.01	Under common control	
	(新鄉市平原航空機電有限公司)							
21	Aviation Industry (Xinxiang) Metrology and Test Science	Xinxiang, Henan	Xinxiang city	Manufacturing	-	17.01	Under common control	
	Technology Co., Ltd.							
	(航空工業 (新鄉) 計測科技有限公司)							
22	Wuhan Qinling Linke Aviation Power System Co., Ltd.	Wuhan, Hubei	Wuhan city	Aircraft	-	5.95	Under common control	
	(武漢秦嶺凌科航空電力系統有限公司)			maintenance				
23	Hapm Magna Seating System (Thailand) Co., Ltd.	Thailand	Thailand	Manufacturing	-	17.01	Under common control	

### 3. Disposal of subsidiary

The Group had no disposal of subsidiaries during the current period.

### 4. Changes in consolidation scope for other reasons

The Group had no changes in the scope of consolidation due to other reasons during the current period.

From 1 January 2023 to 30 June 2023

(The notes to the financial statements are presented in RMB, except as otherwise noted)

### VI. DISCLOSURE OF FAIR VALUE

### 1. The fair value of assets and liabilities measured at fair value at the end of the period

		Fair value at the end of the period					
		Level 1	Level 2	Level 3			
		fair value	fair value	fair value			
lte	m	measurement	measurement	measurement	Total		
I.	Continuous fair value measurement						
1.		27 500 115	1 442 140 074		1 470 ( 57 070		
	(I) Financial assets held for trading	27,509,115	1,443,148,864	-	1,470,657,979		
	1. Financial assets at fair value	07 500 445	4 442 440 074		4 470 (57 070		
	through profit or loss	27,509,115	1,443,148,864		1,470,657,979		
	(1) Equity instrument	07 500 445	2 4 4 9 9 4 4		20 (57 070		
	investments	27,509,115	3,148,864	-	30,657,979		
	(2) Others	-	1,440,000,000	-	1,440,000,000		
	(II) Receivables financing	-	-	355,432,594	355,432,594		
	(III) Other equity instrument						
	investments	2,526,743,161	1,392,567,305	210,479,547	4,129,790,013		
	Total assets continuously measured at						
	fair value	2,554,252,276	2,835,716,169	565,912,141	5,955,880,586		
	(IV) Financial liabilities held for trading	115,082,561	-	-	115,082,561		
	1. Financial liabilities at fair value						
	through profit or loss	115,082,561	-	-	115,082,561		
	Total liabilities continuously measured						
	at fair value	115,082,561	-	-	115,082,561		
II.	Non-continuous fair value						
	measurement	-	11,184,603	-	11,184,603		
	(I) Held-for-sale assets	-	11,184,603	-	11,184,603		
	Total assets not continuously measured						
	at fair value	-	11,184,603	-	11,184,603		

From 1 January 2023 to 30 June 2023

(The notes to the financial statements are presented in RMB, except as otherwise noted)

### VI. DISCLOSURE OF FAIR VALUE (Continued)

2. Basis for determining the market price of items continuously and not continuously measured at fair value of level 1

For financial instruments that are traded in an active market, the Group determines their fair value based on their quoted prices in the active market.

3. Qualitative and quantitative information on valuation technique and important parameters used for items continuously and not continuously measured at fair value of level 2

For financial instruments that are traded in similar active markets, the Group uses valuation techniques to determine their fair value. The valuation techniques used are the market approach and the cost approach.

4. Qualitative and quantitative information on valuation technique and important parameters used for items continuously and not continuously measured at fair value of level 3

The equity investment of the Group in Jinan Qingqi Motorcycle Co., Ltd. (濟南輕騎摩托車股份有限公司) is classified as financial assets at fair value through other comprehensive income, and represented as other equity instrument investments. As impairment provision has been fully made for the equity investment in Jinan Qingqi Motorcycle Co., Ltd., the fair value of the equity investment is identified as 0.

The receivables financing held by the Group are banker's acceptance bill with high credit ratings. Since all of these bills have maturities of one year or less, the acceptors have high credit and have never been exposed to the risk of default and refusal to pay, and the expected future cash flow recovery is equal to their carrying values, the fair values are judged to be consistent with the carrying values.

- 5. On-going fair value measurement items for which translation between levels did not occur during the period.
- 6. The Group has no assets and liabilities that are not measured at fair value but disclosed at fair value.

From 1 January 2023 to 30 June 2023

(The notes to the financial statements are presented in RMB, except as otherwise noted)

### VII. RELATED PARTIES AND RELATED PARTY TRANSACTIONS

### (I) Relationship of related parties

### 1. Controlling shareholder and ultimate controlling party

#### (1) Controlling shareholder and ultimate controlling party

Name of controlling shareholder and				Shareholding	Proportion of
ultimate controlling	Registration			proportion to the	voting right to
party	place	Nature of business	Registered capital	Company (%)	the Company (%)
		Development, production			
		Development, production			
		and sales of aircraft			
		and related engines,	-1		
		airborne equipment an	a		
AVIC	Beijing	other aviation products	64,000,000,000	60.25	60.25

### (2) Registered capital of controlling shareholder and the changes

		31 December	Increase in the	Decrease in the	
Controlling	g shareholder	2022	current period	current period	30 June 2023
AVIC		64,000,000,000	-	-	64,000,000,000

#### (3) Shareholding or equity of controlling shareholder and the changes

	Amount of shareholding		Shareholding proportion (%)	
	30 June	<b>30 June</b> 31 December		Opening
Controlling shareholder	2023	2022	proportion	proportion
AVIC (directly holding)	4,548,680,808	4,548,680,808	57.05	58.99
AVIC (indirectly holding)	255,288,667	255,288,667	3.20	3.31
Total	4,803,969,475	4,803,969,475	60.25	62.30

From 1 January 2023 to 30 June 2023

(The notes to the financial statements are presented in RMB, except as otherwise noted)

### VII. RELATED PARTIES AND RELATED PARTY TRANSACTIONS (Continued)

### (I) Relationship of related parties (Continued)

2. Subsidiaries

	Principal place of Place of		Business	Sharehold	ing ratio (%)		
Name of subsidiaries	business	registration	nature	Direct	Indirect	Acquisition method	
Harbin Aviation Industry (Group) Co., Ltd.* (哈爾濱航空工業(集團)有限公司) ("Harbin Aviation Group")	Harbin	Harbin	Manufacturing	100.00		Business combination under common control	
Jiangxi Hongdu Aviation Industry Co., Ltd.* (江西洪都航空工業股份有限公司) ("Hongdu Aviation")	Nanchang	Nanchang	Manufacturing	43.77	-	Business combination under common control	
AviChina Hong Kong Limited* (中航科工香港有限公司)	Hong Kong	Hong Kong	Investment	100.00	-	Invest to establish	
China Avionics Systems Co., Ltd.* (中航航空電子系統股份有限公司) ("AVIC Avionics")	Beijing	Beijing	Manufacturing	16.50	-	Business combination under common control	
AVIC JONHON Optronic Technology Co., Ltd.* (中航光電科技股份有限公司) ("JONHON Optronic")	Luoyang	Luoyang	Manufacturing	36.73	-	Business combinatior under common control	
Fianjin Aviation Mechanical and Electrical Co., Ltd.* (天津航空機電有限公司)	Tianjin	Tianjin	Manufacturing	100.00	-	Business combinatior under common control	
AVICOPTER PLC* (中航直升機股份有限公司) ("AVICOPTER")	Harbin	Harbin	Manufacturing	46.05	3.25	Business combination under common control and other	
China Aviation Planning and Design Institute Co., Ltd.* (中國航空規劃設計研究總院有限公司)	Beijing	Beijing	Construction	100.00	-	Business combinatior under common control	
AviChina Industrial Investment Co., Ltd.* (中航科工產業投資有限責任公司)	Shanghai	Shanghai	Investment	100.00	-	Invest to establish	
AVIC Helicopter Co., Ltd.* (中航直升機有限責任公司)	Harbin	Tianjin	Manufacturing	100.00	-	Business combinatior under common control	
Changhe Aircraft Industries (Group) Co., Ltd.* (昌河飛機工業(集團)有限責任公司)	Jingdezhen	Jingdezhen	Manufacturing	92.43	-	Business combinatior under common control	
Harbin Aircraft Industry Group Co., Ltd.* (哈爾濱飛機工業集團有限責任公司)	Harbin	Harbin	Manufacturing	80.79	-	Business combination under common control	

#### 3. Joint ventures and associates

Please refer to note V.9. Long-term equity investments for details of joint ventures and associates.

### 4. Other related parties

Other related parties of the Group are other members of AVIC.

From 1 January 2023 to 30 June 2023

(The notes to the financial statements are presented in RMB, except as otherwise noted)

### VII. RELATED PARTIES AND RELATED PARTY TRANSACTIONS (Continued)

### (II) Related party transactions

### 1. Related party transactions of purchasing or selling goods, rendering and receiving services

### (1) Purchasing goods/receiving services

	Content of related	January to June	January to June
Related parties	transactions	2023	2022
AVIC	Purchasing goods	-	2,000,000
Subsidiaries of AVIC	Purchasing goods	7,125,566,737	5,767,544,677
Associates of the Group	Purchasing goods	46,565,136	23,976,339
Joint ventures of the Group	Purchasing goods	269,601,112	233,111,769
Associates of AVIC	Purchasing goods	94,706,581	265,170,080
Joint ventures of AVIC	Purchasing goods	475,670	_
Subsidiaries of AVIC	Receiving services	93,586,361	260,964,571
Associates of AVIC	Receiving services	825,002	44,854,557
Total		7,631,326,599	6,597,621,993

#### (2) Selling goods/rendering services

	Content of related	January to June	January to June
Related parties	transactions	2023	2022
AVIC	Sales of goods	227,087,530	-
Subsidiaries of AVIC	Sales of goods	13,512,920,243	11,201,113,511
Associates of the Group	Sales of goods	189,004,408	68,781,317
Joint ventures of the Group	Sales of goods	1,739,111	3,193,273
Associates of AVIC	Sales of goods	24,172,876	9,601,235
AVIC	Rendering services	12,421,792	1,440,496
Subsidiaries of AVIC	Rendering services	1,083,145,778	1,022,468,115
Associates of the Group	Rendering services	350,000	1,143,463
Associates of AVIC	Rendering services	1,139,262	1,247,554

Total	15,051,981,000	12,308,988,964
		· · · · · · · · · · · · · · · · · · ·

From 1 January 2023 to 30 June 2023

o . . .

(The notes to the financial statements are presented in RMB, except as otherwise noted)

### VII. RELATED PARTIES AND RELATED PARTY TRANSACTIONS (Continued)

#### (II) Related party transactions (Continued)

#### 2. Related party trustee management

Name of the trustor	Name of the trustee	Type of assets entrusted	Trustee start date	Trustee termination date	Custody income pricing basis	Custody income recognized in the current period
AVIC Airborne Systems Co., Ltd. (中航機載系統有限公司)	AVIC Avionics	Other asset custody	2023-1-1	2023-6-30	See note 1	43,909,354
Beijing Qingyun Aviation Equipment Co., Ltd. (北京青雲航空設備有限公司)	Beijing Keeven Aviation Instrument Co., Ltd. (北京青雲航空儀錶有限公司)	Other asset custody	2023-1-1	2023-6-30	See note 2	4,855,780
AVIC Airborne Systems Co., Ltd. (中航機載系統有限公司)	AVIC Electromechanical Systems Co., Ltd. (中航工業機電系統股份有限 公司)	Other asset custody	2023-1-1	2023-6-30	See note 3	22,764,717

Note 1: According to the Trusteeship Agreement signed between AVIC Avionics and AVIC Airborne Systems Co., Ltd., it is agreed that AVIC Airborne Systems Co., Ltd. will entrust the management of 14 enterprises and institutions under its control to AVIC Avionics. For the enterprises in the trustee unit that made profits in the current year, the trustee fee for the current year is 2‰ of the audited operating revenue of the target enterprise for the current year calculated in accordance with the equity ratio entrusted to AVIC Avionics (i.e.: the amount of operating revenue of a target company for the current year × the equity ratio entrusted to the management × 2‰); for the units in the target enterprise that recorded losses in the current year, the trustee fee for the current year is RMB200,000.

- Note 2: Beijing Keeven Aviation Instrument Co., Ltd. (北京青雲航空儀錶有限公司), a subsidiary of AVIC Avionics, is entrusted by Beijing Qingyun Aviation Equipment Co., Ltd. (北京青雲航空設備有限公司) to manage the relevant business of Beijing Qingyun Aviation Equipment Co., Ltd. (北京青雲航空設備有限公司) and reached an entrusted management service agreement on entrusted management matters. The management fees to be paid by Beijing Qingyun Aviation Equipment Co., Ltd. (北京青雲航空設備有限公司) include but are not limited to labor wages, welfare fees and other service fees.
- Note 3: Undertaking the Supplementary Agreement of Trusteeship Agreement signed between AVIC Electromechanical Systems Co., Ltd. (中航工業機電系統股份有限公司) and AVIC Airborne Systems Co., Ltd., it is agreed that AVIC Airborne Systems Co., Ltd. will entrust the management of 8 enterprises and institutions under its control to the Group. For the trustee unit that made profits in the current year, the trustee fee for the current year is 3‰ of the audited operating revenue of the trustee unit for the current year calculated in accordance with the equity or interest ratio entrusted to the Group (i.e.: the amount of operating revenue of the trustee unit for the current of the trustee unit for the current year is 3‰); for the trustee unit that recorded losses in the current year, the trustee fee for the current year is RMB200,000.

From 1 January 2023 to 30 June 2023

(The notes to the financial statements are presented in RMB, except as otherwise noted)

### VII. RELATED PARTIES AND RELATED PARTY TRANSACTIONS (Continued)

### (II) Related party transactions (Continued)

- 3. Related lease
  - (1) Lease

	January to June 2023		January to June 2022		
		Proportion		Proportion	
Type of related parties	Rental income	(%)	Rental income	(%)	
Subsidiaries of AVIC	18,968,913	94.11	15,105,546	98.38	
Associates of the Group	816,110	4.05	187,315	1.22	
Associates of AVIC	372,095	1.85	60,800	0.40	
Total	20,157,118	100.00	15,353,661	100.00	

### (2) Leasing conditions

	January to Ju	ne 2023	January to J	lune 2022
		Proportion		Proportion
Type of related parties	Rental cost	(%)	Rental cost	. (%)
Subsidiaries of AVIC	13,923,506	82.03	12,344,820	100.00
Associates of the Group	3,050,240	17.97	-	_
Total	16,973,746	100.00	12,344,820	100.00

Note: The rental cost recognized by the Group relating to its related parties include the amount of lease payments made by the Group to reimburse lease liabilities and the short-term leases and low-value lease charges paid to the profit or loss for the current period.

From 1 January 2023 to 30 June 2023

1.1.4.4.4

(The notes to the financial statements are presented in RMB, except as otherwise noted)

# VII. RELATED PARTIES AND RELATED PARTY TRANSACTIONS (Continued)

### (II) Related party transactions (Continued)

- 4. Related party guarantees
  - (1) As the guarantor

Guarantor	Guaranteed party		Starting date of guarantee	Due date of guarantee	Has the guarantee been fulfilled
AVIC Qing An Group Co., Ltd.* (慶安集團有限公司)	Xi'an Qing'an Refrigeration Equipment Co., Ltd.* (西安慶安製冷設備股 份有限公司)	2,924,000	2023-2-20	2024-2-20	No
AVIC Qing An Group Co., Ltd.	Xi'an Qing An Refrigeration Equipment Co., Ltd.	4,386,000	2023-2-27	2024-2-27	No
AVIC Qing An Group Co., Ltd.	Xi'an Qing An Refrigeration Equipment Co., Ltd.	4,386,000	2023-3-20	2024-3-20	No
AVIC Qing An Group Co., Ltd.	Xi'an Qing An Refrigeration Equipment Co., Ltd.	4,386,000	2023-3-30	2024-3-30	No
AVIC Qing An Group Co., Ltd.	Xi'an Qing An Refrigeration Equipment Co., Ltd.	2,924,000	2023-4-17	2024-4-17	No
AVIC Qing An Group Co., Ltd.	Xi'an Qing An Refrigeration Equipment Co., Ltd.	4,239,800	2023-4-27	2024-4-27	No
AVIC Qing An Group Co., Ltd.	Xi'an Qing An Refrigeration Equipment Co., Ltd.	4,386,000	2023-5-25	2024-5-25	No
AVIC Qing An Group Co., Ltd.	Xi'an Qing An Refrigeration Equipment Co., Ltd.	2,924,000	2023-6-7	2024-6-7	No
AVIC Qing An Group Co., Ltd.	Xi'an Qing An Refrigeration Equipment Co., Ltd.	2,924,000	2023-6-28	2024-6-28	No
AVIC Qing An Group Co., Ltd.	Xi'an Qing An Refrigeration Equipment Co., Ltd.	877,200	2022-7-28	2023-7-28	No

From 1 January 2023 to 30 June 2023

(2)

(The notes to the financial statements are presented in RMB, except as otherwise noted)

### VII. RELATED PARTIES AND RELATED PARTY TRANSACTIONS (Continued)

### (II) Related party transactions (Continued)

### 5. Other financial services

### (1) Interest income

	January to June	January to June
Type of related parties	2023	2022
AVIC Finance Co., Ltd.*		
(中航工業集團財務有限責任公司)	183,691,873	169,688,989
Interest expense		
	January to June	January to June
Type of related parties	2023	2022
Subsidiaries of AVIC	90,829,757	87,906,705

#### (3) Discount of notes receivable

		ounted nterest
nterest a	amount i	nterest
<b>3,261</b> 39,2	287,975 7	704,261
	<b>3,261</b> 39,2	<b>3,261</b> 39,287,975 7

### (4) Acceptance of notes receivable

	January to June	January to June
Related party	2023	2022
AVIC Finance Co., Ltd.*		
(中航工業集團財務有限責任公司)	70,936,332	37,790,419

From 1 January 2023 to 30 June 2023

(The notes to the financial statements are presented in RMB, except as otherwise noted)

# VII. RELATED PARTIES AND RELATED PARTY TRANSACTIONS (Continued)

### (II) Related party transactions (Continued)

### 5. Other financial services (Continued)

### (5) Factored accounts receivable

	January to June	January to June
Type of related parties	2023	2022
	1	
Subsidiaries of AVIC	730,002,101	100,000,000

### (6) Acquisition of financial products

			Increase in	Decrease in	
		31 December	the current	the current	
Appointer	Trustee	2022	period	period	30 June 2023
AviChina Industry & Technology Company Limited	AVIC Trust Co., Ltd* (中航信託股份有限公司)	500,000,000	-	100,000,000	400,000,000
Tianjin Tianli Aviation Electro-Mechanical Co., Ltd.* (天津天利航空機電有限公司)	AVIC Securities Co., Ltd.* (中航證券有限公司)	-	200,000,000	-	200,000,000
Total		500,000,000	200,000,000	100,000,000	600,000,000

6. Other related party transactions

None.

From 1 January 2023 to 30 June 2023

(The notes to the financial statements are presented in RMB, except as otherwise noted)

### VII. RELATED PARTIES AND RELATED PARTY TRANSACTIONS (Continued)

### (III) Balance of intercourse funds among related parties

1. Receivables

		Book balance at	Book balance at
ltem	Related party	30 June 2023	31 December 2022
Accounts receivable	AVIC	119,000	119,000
Accounts receivable	Subsidiaries of AVIC	20,719,088,138	16,970,335,663
Accounts receivable	Associates of the Group	91,112,184	355,220,390
Accounts receivable	Joint ventures of the Group	1,090,059	291,618
Accounts receivable	Associates of AVIC	25,114,161	17,832,068
Accounts receivable	Joint ventures of AVIC	3,170,033	-
Notes receivable	Subsidiaries of AVIC	2,160,720,572	5,479,763,130
Notes receivable	Joint ventures of the Group	-	153,160
Notes receivable	Associates of AVIC	3,145,416	11,232,281
Receivables financing	Subsidiaries of AVIC	-	16,504,546
Other receivables	AVIC	1,751,519	2,407,486
Other receivables	Subsidiaries of AVIC	18,599,884	18,051,035
Other receivables	Associates of the Group	153,798	388,733
Other receivables	Associates of AVIC	-	50,000,000
Prepayments	AVIC	361,020	-
Prepayments	Subsidiaries of AVIC	3,550,896,974	1,621,686,280
Prepayments	Associates of the Group	477,421	35
Prepayments	Associates of AVIC	36,802,509	3,612,432
Contract assets	AVIC	14,915,571	6,021,539
Contract assets	Subsidiaries of AVIC	1,271,158,031	991,267,740
Contract assets	Associates of the Group	8,628,796	12,581,298
Other non-current assets	Subsidiaries of AVIC	82,565,623	49,598,530
Other non-current assets	Associates of AVIC	4,470,000	68,400

Total	27,994,340,709	25,607,135,364

From 1 January 2023 to 30 June 2023

(The notes to the financial statements are presented in RMB, except as otherwise noted)

# VII. RELATED PARTIES AND RELATED PARTY TRANSACTIONS (Continued)

### (III) Balance of intercourse funds among related parties (Continued)

2. Payables

ltem	Related party	Book balance at 30 June 2023	Book balance at 31 December 2022
		30 June 2023	ST December 2022
Accounts payable	Subsidiaries of AVIC	12,941,530,806	8,438,960,817
Accounts payable	Associates of the Group	191,558,291	75,259,055
Accounts payable	Joint ventures of the Group	64,878,473	27,226,454
Accounts payable	Associates of AVIC	266,671,255	89,694,056
Notes payable	Subsidiaries of AVIC	1,043,636,186	3,536,409,093
Notes payable	Associates of the Group	762,110	13,113,109
Notes payable	Joint ventures of the Group	212,945,555	129,069,359
Notes payable	Associates of AVIC	40,277,052	24,078,052
Other payables	AVIC	1,497,192	376,384
Other payables	Subsidiaries of AVIC	175,923,870	368,691,403
Other payables	Associates of the Group	-	4,596,651
Other payables	Associates of AVIC	7,936,165	4,336,466
Advance receipts	Subsidiaries of AVIC	378,295,903	8,498,889
Advance receipts	Associates of AVIC	110,588	-
Contract liabilities	AVIC	1,390,505	36,114
Contract liabilities	Subsidiaries of AVIC	7,847,442,974	7,041,768,299
Contract liabilities	Associates of the Group	1,635,606	982,740
Contract liabilities	Associates of AVIC	1,968,679	248,798
Other current liabilities	Subsidiaries of AVIC	-	45,154,587
Other non-current			
liabilities	Subsidiaries of AVIC	477,977,704	985,717,626
Total		23,656,438,914	20,794,217,952

From 1 January 2023 to 30 June 2023

(The notes to the financial statements are presented in RMB, except as otherwise noted)

### VII. RELATED PARTIES AND RELATED PARTY TRANSACTIONS (Continued)

### (IV) Commitment of related parties

None.

### (V) Director, supervisor and employee compensation

	January to June	January to June
Item	2023	2022
Fees	420,000	420,000
Salaries, allowances and other expenses	1,772,529	1,439,37 <i>°</i>
Contribution to pension schemes	306,741	234,153
Bonus	1,148,400	1,515,750
Total	3,647,670	3,609,280
Loan of related party		
Related party	30 June 2023	31 December 2022
Subsidiaries of AVIC	8,199,839,448	9,272,574,345
Total	8,199,839,448	9,272,574,345
Others		
Monetary funds deposited with related parties		
Related party	30 June 2023	31 December 2022
AVIC Finance Co., Ltd.* (中航工業集團財務有限責任公司)	16,220,430,867	24,505,905,981
AVIC Securities Co., Ltd.* (中航證券有限公司)	2,205,565	2,746,865

Total 16,222,636,432 24,508,65
--------------------------------

From 1 January 2023 to 30 June 2023

(The notes to the financial statements are presented in RMB, except as otherwise noted)

### **VIII. CONTINGENCIES**

As of 30 June 2023, the Group has no material contingencies.

### **IX. COMMITMENTS**

### 1. Capital commitments

ltem	30 June 2023	31 December 2022
Capital commitments	5,500,000	30,137,900
Total	5,500,000	30,137,900

# X. EVENTS AFTER THE BALANCE SHEET DATE

As of the disclosure date of the financial statements, the Group has no significant events to be disclosed after the balance sheet date.

From 1 January 2023 to 30 June 2023

(The notes to the financial statements are presented in RMB, except as otherwise noted)

### **XI. OTHER SIGNIFICANT MATTERS**

#### 1. Segment information

#### Financial information of the reporting segment in the period

January to June 2023	Aviation entire aircraft	Aviation ancillary system and related business	Aviation engineering services	Offset	Total
	ancrart		361 11003	Oliset	Total
Revenue from external transactions	9,746,582,063	26,892,869,461	4,233,144,920	_	40,872,596,444
Revenue from inter-segment transactions	-	3,313,516,567	371,218,694	-3,684,735,261	-
Investment income from associates and joint ventures	2,690,190	119,116,244	23,478,959	-	145,285,393
Asset impairment losses and credit impairment losses	-79,092,409	-249,141,326	-11,501,038	1,572,209	-338,162,564
Depreciation and amortization costs	351,338,164	958,017,478	68,439,879		1,377,795,521
Profit before tax	335,177,673	4,316,409,003	218,377,876	-559,175,916	4,310,788,636
Income tax expense	22,099,035	320,665,375	22,280,071	-334,381	364,710,100
Net profit	313,078,638	3,995,743,628	196,097,805	-558,841,535	3,946,078,536
Total assets	61,175,687,866	127,000,034,407	13,273,531,078	-23,166,368,485	178,282,884,866
Total liabilities	41,243,692,808	49,613,527,440	8,142,016,581	-5,520,204,688	93,479,032,141
Other non-cash expenses other than depreciation					
and amortization costs and asset impairment					
losses	14,008,404	214,503,667	-	-	228,512,071
Long-term equity investment in associates and joint					
ventures	442,807,029	1,354,895,233	465,771,087	-	2,263,473,349
Increase in other non-current assets other than long-					
term equity investments	-69,960,384	1,055,288,565	-15,185,358	-268,267,948	701,874,875

From 1 January 2023 to 30 June 2023

(The notes to the financial statements are presented in RMB, except as otherwise noted)

### XI. OTHER SIGNIFICANT MATTERS (Continued)

### 1. Segment information (Continued)

#### Financial information of the reporting segment in the period (Continued)

January to June 2022	Aviation entire aircraft	Aviation ancillary system and related business	Aviation engineering services	Offset	Total
Revenue from external transactions	6,237,324,490	22,288,696,065	4,988,988,658	-	33,515,009,213
Revenue from inter-segment transactions	-	2,437,171,082	301,822,909	-2,738,993,991	-
Investment income from associates and joint ventures	8,063,964	118,355,612	4,992,009	-	131,411,585
Asset impairment losses and credit impairment losses	-16,537,071	-320,071,164	-29,487,228	-	-366,095,463
Depreciation and amortization costs	324,514,449	909,400,333	177,590,139		1,411,504,921
Profit before tax	92,991,671	3,787,011,148	238,031,733	-590,188,817	3,527,845,735
Income tax expense	47,519,472	302,635,790	28,459,130	-776,968	377,837,424
Net profit	45,472,199	3,484,375,359	209,572,601	-589,411,848	3,150,008,311
Total assets	57,819,949,546	108,919,019,937	19,242,627,081	-18,194,096,769	167,787,499,795
Total liabilities	40,922,885,561	46,591,606,227	11,212,379,610	-4,459,109,496	94,267,761,902
Other non-cash expenses other than depreciation					
and amortization costs and asset impairment					
losses	9,207,680	47,636,714	-	-	56,844,394
Long-term equity investment in associates and joint					
ventures	435,103,294	1,407,487,156	134,180,569	-	1,976,771,019
Increase in other non-current assets other than long-					
term equity investments	-232,038,358	-95,459,438	-454,006,668	-25,887,340	-807,391,804

From 1 January 2023 to 30 June 2023

(The notes to the financial statements are presented in RMB, except as otherwise noted)

### XII. SUPPLEMENTARY INFORMATION ON FINANCIAL STATEMENTS

### 1. THE EXPLANATION FOR ADJUSTMENT FOR THE DIFFERENCES OF OPENING BALANCE

In April 2023, AVIC Avionics, a subsidiary of the Group, completed the share swap and absorption of AVIC Electromechanical, which was a business combination under common control. Therefore, the Group restated the comparative amounts of the consolidated balance sheet as at 31 December 2022, and restated the comparative amounts of the consolidated income statement, the consolidated statement of changes in shareholders' equity, and the consolidated cash flow statement for the period from January to June 2022 for illustrative purposes.

AviChina Industry & Technology Company Limited 22 August 2023

# **CORPORATE INFORMATION**

### **BOARD OF DIRECTORS**

Executive Director (Chairman) Executive Director Non-executive Director Non-executive Director Non-executive Director Independent Non-executive Director Independent Non-executive Director

### SUPERVISORY COMMITTEE

Chairman	Zheng Qiang
Supervisor	Guo Guangxir
Supervisor	Zhao Zhuo

#### SENIOR MANAGEMENT

General Manager Chief Accountant Board Secretary

# Sun Jizhong Wang Jingmin Xu Bin

Yan Lingxi

Sun Jizhong

Lian Dawei

Liu Bingjun

Xu Gang

Wang Jun

Liu Weiwu

Mao Fugen

Lin Guiping

#### **COMPANY SECRETARY**

Xu Bin

#### THE NAME OF THE COMPANY

中國航空科技工業股份有限公司 AviChina Industry & Technology Company Limited Abbreviation name in Chinese: 中航科工 Abbreviation name in English: AVICHINA Legal representative: Yan Lingxi

### PRINCIPAL PLACE OF BUSINESS IN HONG KONG

Unit 2202A, 22th Floor, Fairmont House, 8 Cotton Tree Drive, Central, Hong Kong

#### **AUTHORISED REPRESENTATIVES**

Yan Lingxi

Xu Bin

### **PRINCIPAL BANKERS**

Shanghai Pudong Development Bank Limited No. 12, Zhongshan Dong Yi Road, Shanghai, the PRC

Bank of Communications Co., Ltd. No. 188, Yin Cheng Zhong Road, Pudong New District, Shanghai, the PRC

China Minsheng Banking Corp., Ltd. No. 2 Fuxingmennei Street, Xicheng District, Beijing, the PRC

Bank of China Limited No.1 Fuxingmennei Street, Xicheng District, Beijing, the PRC

# PLACE OF LISTING, STOCK NAME AND STOCK CODE

Main Board of The Stock Exchange of Hong Kong Limited (H Share) Stock name: AVICHINA Stock code: 2357

#### **REGISTERED ADDRESS**

2nd floor, Building 27, No. 26 Xihuan South Street, Economic Technological Development Area, Beijing, the PRC Postal Code: 100176

#### **WEBSITE**

http://www.avichina.com

# **CORPORATE INFORMATION**

### **CORRESPONDENCE ADDRESS**

6/F, Tower A, No. 14 Xiaoguandongli, Andingmenwai, Chaoyang District, Beijing, the PRC Postal Code: 100029 Telephone: 86-10-58354348 Facsimile: 86-10-58354300/10 E-mail: avichina@avichina.com

### SHARE REGISTRAR

Computershare Hong Kong Investor Services Limited Room 1712-1716, 17th Floor, Hopewell Centre, 183 Queen's Road East, Hong Kong

# **AUDITORS**

Da Hua Certified Public Accountants (Special General Partnership) Room 1101, Building 7, Yard 16, Middle West Fourth Ring Road, Haidian District, Beijing

# LEGAL ADVISERS

### As to Hong Kong law

Jingtian & Gongcheng LLP Suites 3203-3207, 32/F., Edinburgh Tower, The Landmark, 15 Queen's Road Central, Hong Kong

### As to PRC law

Commerce & Finance Law Offices 12-15th Floor, China World Office 2, No. 1 Jianguomenwai Avenue, Beijing, the PRC