177

ESPRIT

2023 年度報告

截至二零二三年十二月三十一日止財政年度

思捷環球控股有限公司

(於百慕達註冊成立之有限公司) 香港股份代號 00330

2023 Annual Report

Financial Year Ended 31 December 2023

Esprit Holdings Limited

(Incorporated in Bermuda with Limited Liability) Hong Kong Stock Code 00330

Corporate Information

Executive Directors

- Ms. CHIU Christin Su Yi (Chairperson)
- Mr. PAK William Eui Won (Chief Executive Officer and Chief Operating Officer)
- Mr. SCHLANGMANN Wolfgang Paul Josef (resigned as Executive Director with effect from 25 March 2024)
- Mr. STRIPPOLI Anthony Nicola (Chief Operating Officer, Americas)
 (appointed as Executive Director with effect from 20 February 2024)
- Mr. WRIGHT Bradley Stephen

Independent Non-executive Directors

- Mr. CHUNG Kwok Pan
- Mr. GILES William Nicholas
- Mr. HA Kee Choy Eugene
- Ms. LIU Hang-so
- Mr. LO Kin Ching Joseph

Chief Financial Officer

Mr. WONG Brian Shek Kae

Company Secretary

Ms. WONG Natasha Chi Yan

Principal bankers

- Citibank, N.A.
- Deutsche Bank AG
- Hang Seng Bank Limited
- Standard Chartered Bank (Hong Kong) Limited

Auditor

PricewaterhouseCoopers
 Certified Public Accountants
 Registered Public Interest
 Entity Auditor

Principal legal advisor

Reed Smith LLP

Principal share registrar

MUFG Fund Services (Bermuda) Limited 4th Floor North, Cedar House 41 Cedar Avenue Hamilton HM 12 Bermuda

Hong Kong branch share registrar

Tricor Secretaries Limited 17/F, Far East Finance Centre 16 Harcourt Road Hong Kong

Registered office

Clarendon House Church Street Hamilton HM 11 Bermuda

International Headquarters

13th Floor, China United Centre 28 Marble Road, North Point Hong Kong

t: +852 3198 0330

f: +852 2362 5576

For enquiries from investors and equity analysts, please contact:

Investor relations department

13th Floor, China United Centre 28 Marble Road, North Point Hong Kong

Ms. LUI Jennifer t: + 852 3198 0378 e: Jennifer.Lui@esprit.com esprit-ir@esprit.com

Website

www.espritholdings.com

Share listing

Listing on The Stock Exchange of Hong Kong Limited since 1993 Stock Code: 00330

Level 1 sponsored American Depository Receipt program since 2015 Stock Code: ESPGY



Contents

1	Management Discussion and Analysis	
	Business Overview	2
	Revenue Analysis	4
	Liquidity and Financial Resources Analysis	6
	Important Events After the End of the Year	7
	Outlook	12
2	Corporate Governance	
	Corporate Governance Report	15
	Report of the Directors	30
	Directors and Senior Management Profile	39
3	Financial Section	
	Independent Auditor's Report	43
	Consolidated Statement of Profit or Loss	45
	Consolidated Statement of Comprehensive Income	46
	Consolidated Balance Sheet	47
	Consolidated Statement of Changes in Equity	48
	Consolidated Statement of Cash Flows	49
	Notes to the Consolidated Financial Statements	50
4	Ten-year Financial Summary	106
5	Glossary of Terms	110

11600

Management Discussion and Analysis

BUSINESS OVERVIEW

The Year was extremely difficult and distressing for the Group. The Group's performance was severely impacted by the unrelenting poor macroeconomic environment in Europe, particularly in Germany, the inability to reduce operating expenses due to long-standing historical structural issues and the short-term detrimental effects of the Group's restructuring efforts, which was intended to ensure a brighter future for the Company. The Group recorded a loss attributable to the shareholders of the Company of HK\$2,339 million, as compared to a loss attributable to the shareholders of the Company of HK\$664 million for the Corresponding Year.

The Group recorded a total revenue of HK\$5,912 million for the Year, as compared to the total revenue of HK\$7,063 million for the Corresponding Year, showing a decline of 16%.

The decrease of revenue in the Year in comparison to the Corresponding Year was mainly attributable to the following reasons: (i) the unfavorable macroeconomic environment in Europe, particularly in Germany, characterized by high interest rates as a reaction to high inflationary pressures; (ii) the on-going geopolitical tensions around the world, particularly the conflict in Ukraine; and (iii) high energy costs, particularly in Germany, which have been affecting consumer purchasing power.

The above factors combined severely hinders consumer confidence and limits discretionary spending particularly in Europe, where the Group primarily operates in, resulting in the decrease of the Group's total revenue. The aforementioned will be discussed in detail in other parts of this section.

For the Year, gross profit margin was 42.4%, equivalent to a 1.7% point ramp up versus the Corresponding Year. The modest rise in gross profit margin can be attributed in part to reduced year-end sales discounts and the favorable exchange rate of USD compared to the Corresponding Year. This outcome was mainly influenced by the prevalent use of USD for purchasing stock, while Euro remained the dominant currency for the Company's sales. The Group upholds a steadfast commitment to continuously enhancing the gross margins of its products. This commitment is manifested through a dedicated focus on utilizing higher quality materials with enhanced intrinsic value, optimizing sourcing efficiencies, and elevating the brand perception.

The Board considers that the significant increase in loss is mainly attributable to the decrease in revenue cited above, leading to the decrease of gross profit of the Group to HK\$2,508 million for the Year, as compared to the gross profit of the Group of HK\$2,878 million for the Corresponding Year. Additionally, there were write-back of provision for inventories and write-back of provision for impairment of trade debtors totaling approximately HK\$321 million for the Corresponding Year while there were provisions on those two items of approximately HK\$130 million for the Year. Furthermore, there was an impairment loss of HK\$396 million on the trademarks and an impairment loss of HK\$344 million on the right-of-use assets.

Despite the decrease in revenue, business units across the Company continue to strive for solid performance and the shared commitment amongst team members created worthy mention achievements. Below is a summary of some notable accomplishments in 2023.

Geographic Operational Structure

In the first quarter of the Year, the Group launched its second hub in New York City, which kickstarted the brand's mission to push the boundaries of authentic and intelligent fashion with mindfully designed collections. With a commitment to pioneering hyper-personalized consumer experiences, ESPRIT opened a global network of innovation headquarters. Design and creative is led out of the brand's Global Creative Hub in New York, Amsterdam office focuses on technology and denim innovation, Hong Kong remains as the Company's administrative headquarters office, while Ratingen, Germany, continues to manage the Group's omni-channel business in Europe. This structure enables the Group to retain operational flexibility and foster innovative ideas between offices, which translates into successful quality products.

Marketing

Brand marketing investment continued in 2023 to rebuild and elevate the ESPRIT brand. For the first time in decades, ESPRIT conducted a multi-regional brand campaign with a massive marketing push across various markets in Europe and North America. The Company launched new websites for the North America and Asian markets and refreshed the European websites. Across the US market, the Company continued to open immersive pop-up stores in the Soho neighbourhood of New York City, the Grove and Abbot Kinney in Los Angeles, and Aventura Mall in Miami and Chicago.

From a brand campaign point of view, the Company relaunched its denim program with a campaign featuring "real people" from the arts and creative industry in New York City. For the Fall 2023 brand campaign, the Company marked the return of advertising on traditional media platforms such as print advertisements and billboards in New York City, Los Angeles, Amsterdam, and Copenhagen, as well as on social media platforms including Instagram, TikTok, Facebook, and LinkedIn.

In collaboration with the Company's new premium department store partners, ESPRIT executed a marketing push in the Scandinavian region to support the first new elevated Shop-in-Shop experience at Illum Department Store in Copenhagen, Denmark. The Company also executed marketing partnerships during Art Basel in Miami, Copenhagen Fashion Week, and Amsterdam Fashion Week. The Company established a new partnership with Highsnobiety to support the brand relaunch in key European markets such as Berlin, Amsterdam, Paris, and Copenhagen.

Omnichannel

The Company achieved several significant milestones that positively impacted omnichannel business operations and customer satisfaction during the Year. Notably, the Company successfully launched a range of omnichannel services in North America, which includes Buy-Online-Return-In-Store, Endless Aisle/Order at Store, and Clientele/Personalized service. These services played a pivotal role in enhancing customer experience by fostering loyalty and boosting customer satisfaction. It also contributed to optimizing the brand's inventory management, resulting in increased sales opportunities, revenue, conversion rate, and improved sales team productivity.

Product

ESPRIT enhanced its product assortment by developing more elevated styles featuring ESPRIT American heritage aesthetics for the North America market, while also developing products that target existing customers in European markets. Improvements on product include utilizing elevated fabrics and materials, detailed trims, and improved craftmanship. The denim line showcased improved fit, innovative fabric, and fashion fits utilizing ESPRIT signature design details.

Sustainability

ESPRIT sustainability continues to communicate with internal business stakeholders, customers, suppliers, wholesale partners, and other business partners to gradually limit or reduce overall carbon emissions and energy consumption for the betterment of the environment. On social sustainability, ESPRIT participated in a collaboration project between the Fair Wear Foundation and the German Partnership for Sustainable Textiles (GPST) on a joint grievance mechanism and remedy approach in factories to enhance access to remedies for workers within the supply chain. The aim of this project is to create a jointly accessible grievance system on factory level, which allows workers to securely raise complaints or concerns, and to engage with local organizations through existing grievance communication channels. With the help of one of ESPRIT's sourcing agencies, the project was implemented in five pilot factories that ESPRIT works with - three units based in Bangladesh, and two units in India.

Retail

In the second quarter of the Year, the Retail team conducted strategic pop-up store testing in North America with the aim to identify and pinpoint prime locations, ideal shop sizes, store designs, and retail offerings suitable for ESPRIT. Insights gained from this exercise allows the team to refine the Company's retail rollout strategy to ensure successful expansion across the North American region in the future.

Wholesale

Strategic efforts by the ESPRIT team in the wholesale business led to the cultivation of pivotal partnerships with renowned retailers such as Illum, Nordstrom, Urban Outfitters, Magazin du Nord, and El Corte Ingles. The launch of the Printemp pop-up further elevated ESPRIT's brand exposure and market presence, complemented by successful participation in US trade shows, resulting in the acquisition of 46 new distribution points. The wholesale team demonstrated its commitment to innovation through tailored assortments, driving heightened engagement with its business partners.

Notable initiatives planned across departments for 2024 are mentioned in the Outlook section on the following pages.

REVENUE ANALYSIS

The Group is principally engaged in the retail (including E-shop), wholesale distribution, and licensing of quality fashion and non-apparel products designed under its own internationally renowned ESPRIT brand name. For the financial year ended 31 December 2023, the Group recorded a total revenue of HK\$5,912 million (for the year ended 31 December 2022: HK\$7,063 million). The revenue of the Year was below the level of Corresponding Year by 16%. The decline of revenue in the Year in comparison to the Corresponding Year was mainly attributable to the following reasons: (i) the unfavorable macroeconomic environment in Europe, particularly in Germany, characterized by high interest rates as a reaction to high inflationary pressures; (ii) the on-going geopolitical tensions around the world, particularly the conflict in Ukraine; and (iii) high energy costs, particularly in Germany, which have been affecting consumer purchasing power. The above factors combined severely hindered consumer confidence and limited discretionary spending, particularly in Europe, where the Group primarily operates in, resulting in the decrease of the Group's total revenue.

Group Revenue Channel Mix

Group revenue is divided into 4 main channels: E-commerce, wholesale, owned retail stores, and licensing. In the Year, each channel accounted for the Group's revenue in the ratio of 37:36:25:2 respectively.

E-commerce

Revenue in the E-commerce channel declined by 15% in the Year, with the figures falling from HK\$2,558 million to HK\$2,184 million. Despite a marginal decline in the return rate by 1% point versus the Corresponding Year, it only partially mitigated the impact of a double-digit percentage decrease in order intake compared to the Corresponding Year. The reduction in orders was attributed to a decline in E-commerce visitors, coupled with a lower conversion rate of visitors to customers as compared to the Corresponding Year. If the revenue for the Year is to be translated by the exchange rate for the Corresponding Year (the "Constant Exchange Rate"), the revenue would have decreased by 17% from the Corresponding Year.

Wholesale

Wholesale revenue dropped by 20% from HK\$2,639 million to HK\$2,102 million in the Year and the business experienced the effects of a sluggish European market, particularly in Germany and a decline in consumer sentiment. Wholesale partners placed their purchase orders based on their speculation of future market demands and were crystallized at approximately 6 to 9 months in advance of the in-season sales. If the revenue for the Year is to be translated by the Constant Exchange Rate, the revenue would have decreased by 22% from the Corresponding Year.

Retail

Retail revenue for the Year was HK\$1,501 million, which dropped by 14% with the Corresponding Year's retail revenue of HK\$1,745 million. Based on a comparable store portfolio, the drop of revenue would be lower than 14% versus the Corresponding Year. The retail revenue translated by the Constant Exchange Rate would show a decrease of 17% from the Corresponding Year.

Licensing

Licensing revenue remained relatively stable at HK\$125 million compared to the Corresponding Year's licensing revenue of HK\$121 million. Strong performance of the European shoe licensing business was mainly offset by losses in the kids clothes category which decreased by double-digit percentage for the Year.

GROSS PROFIT MARGIN

For the Year, gross profit margin was 42.4%, equivalent to a 1.7% point ramp up versus Corresponding Year. The modest rise in the gross profit margin can be attributed in part to reduced year-end sales discounts and the favorable exchange rate of USD compared to the Corresponding Year. This outcome was mainly influenced by the prevalent use of USD for purchasing stock, while Euro remained the dominant currency for the Company's sales. The Group upholds a steadfast commitment to continuously enhancing the gross margins of its products. This commitment is manifested through a dedicated focus on utilizing higher quality materials with enhanced intrinsic value, optimizing sourcing efficiencies, and elevating the brand perception.

OPERATING EXPENSES

Operating expenses for the Year was HK\$5,055 million which is 44% higher than the Corresponding Year. If operating expenses for the Year is to be converted by the Constant Exchange Rate, the expenses would have increased by 40% from the Corresponding Year. The rise in figures was primarily attributed to the reversal of the provision for inventories, amounting to HK\$296 million in the Corresponding Year; coupled with impairment loss on right-of-use assets amounted to HK\$344 million, impairment loss on trademarks amounted to HK\$396 million and impairment loss on goodwill amounted to HK\$61 million for the Year. ESPRIT made significant investments in 2023 towards enhancing its global workforce, particularly in the United States, and revitalizing consumer awareness of the ESPRIT brand. Consequently, staff costs, marketing and advertising expenses witnessed a growth of 11% and 18%. Moreover, logistics expenses experienced a decline of 5% due to reduced trade volumes. The Group remains committed to maintaining stringent control over all costs and expenditures, as well as enforcing a more rigorous cost approval process.

WORKING CAPITAL MANAGEMENT

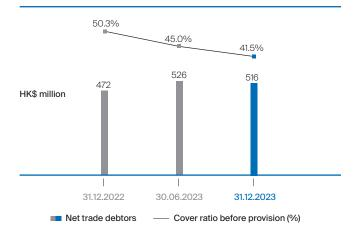
Inventories

As at 31 December 2023, the inventory balance amounted to HK\$1,301 million (31 December 2022: HK\$1,777 million). On a year-on-year basis, the value of inventories dropped by 27%. The Group's ongoing initiatives to reduce aged inventories, along with improved inventory management that allowed the Group to decrease the quantity of goods it needs to purchase, coupled with the provision amounting to HK\$66 million for the Year, compared to a write-back of provision amounting to HK\$296 million in the Corresponding Year, these have led to a decline in the inventory level as of 31 December 2023.

To optimize working capital requirements for inventory, cross-functional teams, including Sourcing, Product, and Logistics, have been working collaboratively. The Sourcing team plays a crucial role by participating in the early stages of product design, enabling them to gain a comprehensive understanding of the required materials for production. This early involvement allows them to secure materials in advance at favorable prices and in optimal quantities. Consequently, the Logistics team has sufficient time to organize delivery through a just-in-time system, minimizing inventory holding time and associated costs. As a result, the Group maintains inventory levels at an optimal level.

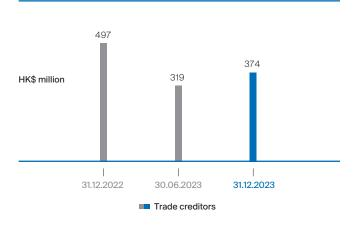
Net Trade Debtors

As at 31 December 2023, net trade debtors amounted to HK\$516 million which showed an increase of HK\$44 million or 9% from HK\$472 million in the Corresponding Year. The temporary upsurge in trade debtor balance was mainly attributed to the IT system revamp conducted towards the end of the year, which had an impact on the dunning process and slowed down the debt collection. The trade debtor balance in January 2024 reverted back to a diminished level of HK\$446 million. The provision for impairment of trade debtors as at 31 December 2023 amounted to HK\$129 million (31 December 2022: HK\$80 million). The cover ratio of insured and guaranteed trade debtors (over gross trade debtors) as at 31 December 2023 decreased to 41.5% (31 December 2022: 50.3%).



Trade Creditors

As at 31 December 2023, trade creditors amounted to HK\$374 million (31 December 2022: HK\$497 million) which was a 25% drop from the Corresponding Year. Due to improved inventory management, the Group was able to reduce the quantity of goods it needed to purchase. As a result, there were fewer purchases, which subsequently led to a decrease in trade creditors.



LIQUIDITY AND FINANCIAL RESOURCES ANALYSIS

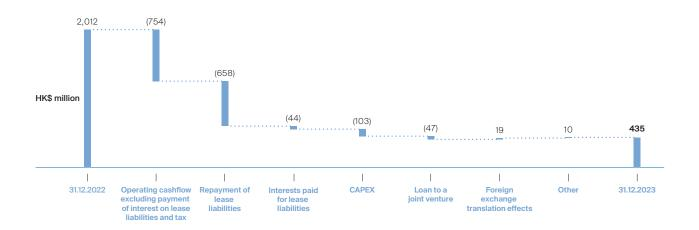
Net Cash

As at 31 December 2023, the Group remained essentially debt free and recorded cash, bank balances and deposits in a total of HK\$435 million (31 December 2022: HK\$2,012 million), resulting in a net cash decrease of HK\$1,577 million. The cash position was mainly affected by following items:

- Operating performance of the business resulted in a net cash outflow of HK\$754 million excluding payment of interests on lease liabilities and tax.
- Repayment of lease liabilities of HK\$658 million and interests paid for lease liabilities of HK\$44 million resulted in total cash outflow of HK\$702 million.

- 3) The Group invested HK\$103 million in capital expenditure ("CAPEX") for the Year, as compared to HK\$89 million in the Corresponding Year. The biggest part of investments were leasehold improvements, software and IT.
- 4) Further decrease in cash position occurred through a loan to a joint venture of HK\$47 million.
- 5) Foreign exchange translation effects resulted in a cash inflow of HK\$19 million.

Cash Flow Bridge for the Year Ended 31 December 2023



Total Interest-Bearing External Borrowings and Gearing Ratio

As at 31 December 2023, the Group had no interest-bearing external borrowings (31 December 2022: Nil). Therefore, the Group's gearing ratio as at 31 December 2023, as defined by a percentage of total interest-bearing external borrowings to total assets, was zero (31 December 2022: zero).

Significant Investment and Material Acquisitions and Disposals

Save for those disclosed in this report, there were no other significant investments held, nor were there material acquisitions or disposals of subsidiaries during the Year (for the year ended 31 December 2022: nil).

Charges on Group Assets and Contingent Liabilities

As at 31 December 2023, save for those disclosed in this report, the Company has not charged its assets and the Company did not have significant contingent liabilities (31 December 2022: nil).

Foreign Exchange Risk

The Group operates internationally and is exposed to foreign exchange ("FX") risk arising from various currency exposures, primarily with respect to the Euro and US dollar. FX risk dominantly arises from future commercial transactions and to a lesser extent from recognized monetary assets and liabilities that are denominated in currencies that are not the functional currencies of the Group's entities.

To minimize the Group's FX exposure on costs for merchandise produced for Europe in Asia, majority of the suppliers in Asia were asked to quote and settle in US dollar. In addition, to manage the FX risk arising from future commercial transactions, the Group in the past entered into forward FX contracts with reputable financial institutions to hedge the FX risk. Since no forward FX contracts have been entered into for the Year, currency fluctuations may affect the Group's margins and profitability. The Group has been continuously preparing for the resumption of hedging activities. Due to high volatility and therefore heavy movements in the foreign exchange markets caused by geopolitical events, the decision was made not to enter into hedging programs for the time being.

Treasury Policy

Core task of the Group's treasury team is to ensure the Group's solvency by managing its liquidity and banking relationships. Excess liquidity is managed by placing short term deposits at banks. Other than adopting an in-house banking concept to fund the Group, various options are being evaluated to cover future needs.

NUMBER OF EMPLOYEES AND REMUNERATION POLICY

As at 31 December 2023, the Group employed approximately 2,335 full time equivalent staff ("FTE") (31 December 2022: approximately 2,230 FTE). Competitive remuneration packages that consider business performance, market practices and competitive market conditions are offered to employees in compensation for their contribution. All employees of the Group around the world are connected through the Group's intranet.

DIVIDEND

As the Group recorded a net loss for the Year, the Board has resolved that no final dividend will be declared and paid in respect of the Year. The Board will constantly monitor and review the situation in the coming future.

IMPORTANT EVENTS AFTER THE END OF THE YEAR

Change of Directors of the Company and Composition of the Committee Members of the Board

- (i) Mr. STRIPPOLI Anthony Nicola has been appointed as an Executive Director of the Company and a member of the General Committee of the Board with effect from 20 February 2024. He is the Chief Operations Officer, Americas, of the Group since January 2024. For further details, please refer to the announcement of the Company dated 20 February 2024.
- (ii) Mr. SCHLANGMANN Wolfgang Paul Josef has resigned as an Executive Director of the Company and a member of the General Committee of the Board with effect from 25 March 2024. For further details, please refer to the announcement of the Company dated 25 March 2024.

Insolvency Filing by a Switzerland Subsidiary

The directors (the "ESRA Board") of Esprit Switzerland Retail AG ("ESRA") (an indirect wholly-owned subsidiary of the Company) resolved, after due and careful consideration, (i) to apply for the commencement of the insolvency proceeding over ESRA's assets (the "Switzerland Insolvency Filing") at the competent court of Switzerland; (ii) to approve the Switzerland Insolvency Filing; and (iii) subsequently, the Switzerland Insolvency Filing was made on 25 March 2024.

ESRA, a company incorporated in Switzerland, is an indirectly wholly-owned subsidiary of the Company and is primarily engaged in retail distribution of apparel and accessories in Switzerland. The Company is now focusing on a comprehensive reorganization and on strengthening its business with wholesale and franchise partners, as well as generating new momentum in E-commerce. The insolvency of ESRA and the closure of the stores belonging to ESRA was unavoidable.

The overall economic slowdown in combination with the sharp rise in energy and logistics costs, negative consumer sentiment in Europe and the long-term legacy high rents for the unsuitably sized stores ultimately made it financially unviable to continue the retail business as it is currently structured in Switzerland. In light of the aforementioned reasons, which leads to the tight liquidity situation of ESRA under the Europe retail business. The ESRA Board reported to the Board that ESRA has become cash flow insolvent and it is in the best interests of the Group to proceed with the Switzerland Insolvency Filing for ESRA.

The Switzerland Insolvency Filing shall have no direct material adverse impact on the Group and the business and operations of the Group remain normal. The Group will continue to evaluate all restructuring options and contingency plans in order to preserve value of the Group's business. For further details, please refer to the announcement of the Company dated 25 March 2024 and the clarification announcement of the Company dated 26 March 2024.

DISCLAIMER OPINION

As disclosed in the "Disclaimer of Opinion" section of the Independent Auditor's Report as set out on pages 43 to 44 of the Annual Report, PricewaterhouseCoopers, the Auditor of the Company (the "Auditor") does not express an opinion on the consolidated financial statements of the Group (the "Disclaimer of Opinion"). Because of the significance of the matters described in the "Basis for Disclaimer of Opinion" section of the Independent Auditor's Report, the Auditor has not been able to obtain sufficient appropriate audit evidence to provide a basis for an audit opinion on these consolidated financial statements. In all other respects, as disclosed in the "Disclaimer of Opinion" section of the Independent Auditor's Report, the consolidated financial statements have been properly prepared in compliance with the disclosure requirements of the Hong Kong Companies Ordinance.

BASIS OF DISCLAIMER OPINION

As disclosed in note 1.2.1 to the consolidated financial statements, the Group recorded a net loss attributable to shareholders of the Company of HK\$2,339 million and a net cash outflow of HK\$1,596 million during the year ended 31 December 2023. Whilst the Group had net current assets of HK\$105 million and no interestbearing external borrowings as at 31 December 2023, its cash, bank balances and deposits amounted to HK\$435 million only as at the same date. The Group is experiencing recurring losses and challenging retail conditions in Europe, including weak consumer sentiment, inflationary concerns, declining sales, and increasing cost and liquidity pressures. The Group has decided to voluntarily apply for the commencement of insolvency proceeding in respect of an indirect whollyowned subsidiary of the Company in Switzerland and the insolvency filing was made in March 2024.

The above events or conditions indicate the existence of a material uncertainty which may cast significant doubt on the Group's ability to continue as a going concern and, therefore, that the Group may not be able to realize its assets and discharge its liabilities in the normal course of business. In view of the above circumstances, the Board is in the process of implementing a number of plans and measures to improve the Group's liquidity and financial position which are set out in Note 1.2 to the consolidated financial statements. The Board has reviewed the Cash

Flow Forecast prepared by management covering a period of twelve months from 31 December 2023, which take into account these plans and measures. Details of the Disclaimer of Opinion and the relevant plans and measures proposed by the directors are disclosed in the Independent Auditor's Report as set out on pages 43 to 44 of the Annual Report.

ADDITIONAL INFORMATION IN RELATION TO THE DISCLAIMER OF OPINION

i. Impact of the Disclaimer of Opinion on the Group's financial position

As set out in the note 1.2.1 to the consolidated financial statements, should the Group fail to achieve its Plans and Measures, it might not be able to continue to operate as a going concern, and adjustments would have to be made to write down the carrying values of the Group's assets to their recoverable amounts, to provide for any further liabilities which might arise and to reclassify non-current assets and non-current liabilities as current assets and current liabilities respectively.

The effects of these adjustments have not been reflected in the Group's consolidated financial statements for the year ended 31 December 2023. The Disclaimer of Opinion only relates to the going concern of the Group as a whole, not to a specific item or issue of the Group's financial position at the abovementioned reporting end date. Furthermore, during the period from 31 December 2023 to the date of the Annual Report, apart from the insolvency filing by a Switzerland subsidiary as already disclosed in the Company's announcements dated 25 and 26 March 2024 and in the "Events After the Reporting Period" section of the Results Announcement, and for which the related adjustments have been made for the year ended 31 December 2023. There have been no other subsequent events which may impose any significant impact on the Group's financial position.

ii. the Management's position and basis on the going concern assumption, and its view on the Disclaimer of Opinion

The management of the Company (the "Management") understands that the Disclaimer of Opinion is a result of scope limitation relating to the appropriateness of the going concern assumption as the Auditor could not obtain sufficient appropriate audit evidence for certain matters in relation to the Group's Plans and Measures which the Group is in the process of implementing to mitigate the liquidity pressure and to improve the Group's financial position. The following is Management's assessment on each of the Plans and Measures highlighted in the Disclaimer of Opinion:

a) The Board will consider improving the financial position of the Group and enlarging the capital base of the Company by conducting further fund-raising exercises, such as share placements, rights issues, or other methods, when necessary (the "Equity Fund Raising").

The Management is of the view that as time progresses, and with more defined plans being negotiated, the Group would be able to progress towards a more definitive stage of fund raising from an external investor and therefore the Board is confident that the Equity Fund Raising Plan will come into fruition within the expected timeframe. However, the Equity Fund Raising Plan is currently still at a preliminary stage and no firm fund raising plan has been submitted to the Board for consideration. As such, no documentary evidence or definitive fund raising plan was available to be provided to the Auditor to evaluate the Group's ability to raise on a timely basis additional equity funding to the extent necessary based on the Cash Flow Forecasts.

b) The Group continues to actively implement plans and measures to control operational and administrative costs through various channels, including but not limited to (i) optimizing and adjusting human resources; (ii) reorganizing the structure of each segment to cut non-profitable operations; (iii) streamlining logistics operations through human resources consolidation and productivity optimization via distribution center efficiency enhancement; and (iv) restraining capital expenditures, among others (the "Restructuring Plan").

With regard to the Restructuring Plan, Management was unable to provide details of the Restructuring Plan including the detailed timetable and actions to be carried out, the detailed analyses and estimates of the costs of implementing the relevant actions as well as detailed estimates of the resulting cost savings, is because the Restructuring Plan relies upon the Equity Fund Raising Plan to first be materialized, which will help shape the details of the Restructuring Plan and support its implementation. As such, no documentary evidence or details of the Restructuring Plan were available to be provided to the Auditor to evaluate the Group's ability to reduce operating and administrative costs to the desired level within the period planned in the Cash Flow Forecast.

On the assumption of the successful implementation of the Group's Plans and Measures mentioned above, the Board is of the opinion that the Group will have adequate operating cash flows and additional equity funds to settle existing financial obligations, commitments, and future operating and capital expenditures, as and when they fall due, within twelve months from 31 December 2023. Accordingly, it is appropriate to prepare the Group's consolidated financial statements on a going concern basis.

iii. Audit Committee's view on the Disclaimer of Opinion

The Audit Committee has duly reviewed the Auditor's disclaimer of opinion due to scope limitation relating to appropriateness of the going concern basis of accounting with respect to the consolidated financial statements of the Group for the year ended 31 December 2023. The Audit Committee agreed with the views and concerns of the Auditor and noted that the Board has undertaken or in the process of implementing the Plans and Measures to strengthen the Group's capital base and maintain sufficient financing for future business development.

With reference to the Cash Flow Forecast, which is prepared based on the assumption that the Plans and Measures will be successfully implemented, the Board is of the view that the Group will have sufficient working capital to finance its operations and meet its financial obligations as and when they fall due in the next twelve months from 31 December 2023. Therefore, the consolidated financial statements for the year ended 31 December 2023 have been prepared on a going concern basis. The Audit Committee is also of the view that the Management should continue its efforts in implementing the Plans and Measures to mitigate the Group's liquidity pressure with the ultimate aim to remove the Disclaimer of Opinion in the forthcoming audited financial statements.

iv. Details of the Actions plan to address the Disclaimer of Opinion and its Latest Development

In order to address the uncertainties that may cast significant doubt on the Group's ability to continue as a going concern, and with a view to address the Disclaimer of Opinion, the Group is in the process of implementing the following Plans and Measures to mitigate the liquidity pressure and to improve its cash flows, including:

a) The Board will consider improving the financial position of the Group and enlarging the capital base of the Company by conducting further fund-raising exercises, such as share placements, rights issues, or other methods, when necessary (Equity Fund Raising). The management has been actively engaged in extensive discussions with various parties concerning capital injections and strategic partnerships aimed at infusing new capital into the business. These discussions have been centered around restructuring and growth initiatives that are crucial for stabilizing the business in the long term. Although no binding agreements have been reached at this stage, the management team is optimistic about the progress being made. We anticipate that more detailed information regarding potential partnerships and capital injections will be announced in due course.

- b) The Group continues to actively implement Plans and Measures to control operational and administrative costs through various channels, including but not limited to (i) optimizing and adjusting human resources; (ii) reorganizing the structure of each segment to cut non-profitable operations; (iii) streamlining logistics operations through human resources consolidation and productivity optimization via distribution center efficiency enhancement; and (iv) restraining capital expenditures, among others (Restructuring Plan). The Group expects that the Restructuring Plan can be fully implemented once the necessary funding has been obtained. This involves various implementing various measures, such as reducing headcount in HK, Europe and the United States, closing stores, negotiating contracts with garment suppliers, information technology service providers and logistics partners, etc.
- c) The Group is committed to implementing Plans and Measures which prioritizes improving sales performance through strategic expansion into new markets, acquiring new wholesale customers, and actively exploring opportunities in overseas markets like the United States, with the aim of driving robust sales growth and fostering enduring sustainability for the business. (Business Expansion Plan). Management has been making significant investments in 2023 towards enhancing its global workforce, particularly in the United States, and revitalizing consumer awareness

- of the ESPRIT brand. Furthermore, with the introduction of ESPRIT's regional showroom concept in major US cities will help expand the brand's specialty store reach. The brand also partnered with Pivet Showroom in Chicago, Mix Showroom in Dallas, and is currently confirming partnerships in Los Angeles and Atlanta. These partnerships aims to broaden ESPRIT's distribution within key cities and continue to create brand awareness across America. The Group's wholesale team has been looking into capturing emerging opportunities by expanding into untapped US markets such as Denver, San Francisco, Seattle, and Florida. Therefore, the Board is fairly confident that the Business Expansion Plan would eventually be able to drive sales and improve the overall financial performance of the Group. The Group's wholesale team has been actively looking for different opportunities by participating in trade shows and securing new wholesale customers which are major market players in the US market.
- d) The Group continues to enhance its stringent cash flow management, expedite the collection of receivables, and achieving better payment terms with trade vendors (Stringent Cash Flow Management). The Board is confident that the Stringent Cash Flow Management will be able to support and strengthen the liquidity position of the Group, as and when necessary. This assumption has been well supported by the long and close relationships between the Group and the respective trade vendors, and also the good track record of facilities capital management in the past years. The Group has been successful in its negotiations with garment suppliers to accept a longer credit term. In addition, the Group also arranged for payment plan for settlement of nonmerchandise vendors. These measures helped to reduce payment pressure. The Group continues to review and identify opportunity to trim down operations with negative impact to our cashflow, which includes the insolvency of subsidiaries in Switzerland as mentioned in note 5.2 to the consolidated financial statements.

REMOVAL OF THE DISCLAIMER OF OPINION

The Board's view on the removal of the Disclaimer of Opinion in the next financial year (i.e. for the year ending 31 December 2024).

The Board will take into consideration the Disclaimer of Opinion when preparing the Group's consolidated financial statements for the year ending 31 December 2024. Meanwhile, the Board will be responsible for assessing the Group's ability to continue as a going concern based on the actual conditions and circumstances by 31 December 2024.

Assuming that (a) all of the Plans and Measures as mentioned in the above note (iv) can be implemented as stipulated within the expected timeframe and the extent necessary based on the Cash Flow Forecast; (b) there is no other material adverse changes to the business, operation and financial conditions of the Group and (c) the sufficient appropriate audit evidence for validating the Group's ability to continue as a going concern for at least the twelve months from 1 January 2025, can be provided to the Auditor to its satisfaction, the Group is confident that the Disclaimer of Opinion will be removed by the time of issuing the audit opinion for the Group's consolidated financial statements for the year ending 31 December 2024. The Group will therefore work closely with the Auditor with the view to making timely reporting of the Group's consolidated financial statements for the year ending 31 December 2024 in accordance with the Listing Rules and relevant regulatory requirements.

THE AUDITOR'S PRELIMINARY VIEW

As the Board and Management's assessment of the Group's ability to continue as a going concern for the purpose of preparing the Group's consolidated financial statements for the year ending 31 December 2024 has to take into consideration the conditions and circumstances as at that date, and could only be made by the end of the relevant reporting period, the Auditor is unable to ascertain at this moment whether the Disclaimer of Opinion can be removed in the next financial year purely based on the latest actions plan.

Further assessment of the going concern basis in relation to the Group's liquidity situation for removing the Disclaimer of Opinion in the Group's consolidated financial statements for the year ending 31 December 2024 shall be required.

OUTLOOK

The Company wishes to inform shareholders and the investment community that the Company believes its experienced management team and dedicated staff across the business are capable to help the Company navigate the challenges in today's constantly evolving and challenging global market. The Company anticipates that global growth will continue to slow down in 2024 because of uncertainties in both the economic and geopolitical arena – pushing energy and commodity prices even higher. As a result, consumer spending will focus significantly more on essential needs, product quality, and sustainability standards.

The Company completed its brand revitalizing campaigns and will start capitalizing on the Company's 2023 business strategies for greater profitability in 2024. The Company would like to take this opportunity to recap initiatives undertaken during the Year and new plans for 2024.

I. Ecommerce: ESPRIT Ecommerce is working on launching a new, conversion-driving enhancement to its key online shopping pages to move customers through the engagement funnel more easily, which also reduces any friction between the browsing experience and purchasing function. In the EMEA market, the primary 2024 initiative will be launching a bestseller strategy which is designed to bridge the gap between ESPRIT's legacy customer base and the younger, more fashion-focused shopper that the brand is looking to acquire.

Additionally, for both North America and EMEA Ecommerce sites, the Company will continue to optimize the quality of the brand's online product imagery and copywriting to best showcase the extraordinary fabrics and construction used in producing ESPRIT garments.

 Marketing: in 2024, the marketing focus will center on rekindling the essence of the brand's iconic imagery and sensibility from the mid-1980s to the early 1990s, drawing inspiration from current fashion trends on TikTok and Instagram to drive relevance and engagement within the brand's target consumer communities. Omnichannel: the team's accomplishments in 2023 and upcoming initiatives in 2024 demonstrate commitment in enhancing customer satisfaction, optimizing operations, and embracing innovative technologies.

As the brand moves forward into the first half of 2024, the Company has exciting plans to elevate customers' experiences even further and leverage the power of digital advancements. One example is launching the digital fitting room in North America. This revolutionary concept enables customers to request different personalized sizes or styles and view complementary products directly in the fitting room, providing an immersive and convenient shopping experience. The Omnichannel team is actively working on implementing seamless omnichannel virtual experiences, which includes a virtual store where customers can explore and interact with ESPRIT products from the comfort of their home. Another initiative that's in the pipeline includes incorporating gamification elements to add fun and engagement to the shopping process.

- 4. Product: in 2024, customers will see a more focused assortment of styles that represent ESPRIT's brand DNA while following select fashion trends. The Product team is planning on exploring the increase of utilizing innovative fabrics, especially those that support sustainability, and the improvement on quality and craftsmanship.
- 5. Retail: the Company is implementing strategies to facilitate a more seamless transition, optimizing retention, and customer satisfaction throughout the shopping experience. To elevate the customer experience and educate customers, the Company launched a comprehensive customer service and product knowledge facilitation program within ESPRIT retail and franchise locations worldwide. This initiative aims to ensure consistency across touchpoints, fostering brand loyalty, and driving long-term value.

In the social media space, new followers were secured by captivating media content, amplifying outreach, and added customer interaction. This resulted in robust engagement metrics on the ESPRIT brand shop page, further solidifying connection with customers.

6. Sustainability: the Company believes that the future of sustainable fashion must be one of openness to innovative ideas that complements the brand, can adapt to the ever-changing market conditions, consumer needs and regulatory requirements. The Company is proud to announce that in December 2023, ESPRIT agreed to support the Denim Deal 2.0, a Europe-based initiative that brings together stakeholders from the garment industry. This initiative creates an exclusive network of denim specialists, aiming to share knowledge and be at the forefront of sustainable practices and innovation. This not only enables the participating brands to produce their denim products more sustainably and circular, but it also helps the Company to better prepare itself for the upcoming EU Extended Producer Responsibility (EPR) legislation, which comes into effect in the Netherlands starting 2025 and is already effective in France.

With laws and regulations regarding sustainability in constant change around the world, especially in Europe, ESPRIT will continue to collaborate closely with its suppliers and industry partners to meet environmental, social compliance and governance standards.

7. Wholesale: in 2024, the introduction of ESPRIT's regional showroom concept in major US cities will help expand the brand's specialty store reach. The brand also partnered with Pivet Showroom in Chicago, Mix Showroom in Dallas, and is currently confirming partnerships in Los Angeles and Atlanta. These partnerships aims to broaden ESPRIT's distribution within key cities and continue to create brand awareness across America.

Looking ahead in 2024, the Wholesale team is ready to capture emerging opportunities by expanding into untapped US markets such as Denver, San Francisco, Seattle, and Florida, further solidifying ESPRIT's position as a sought-after brand in the retail landscape.

The Company has and will continue to instigate restructuring measures to revive and improve the Company's capital and operations. Examples of restructuring efforts that Management is currently exploring include but are not limited to the following business areas:

- streamlining logistics operations through distribution centre efficiency enhancements resulting in human resources consolidation and productivity optimization;
- (ii) rationalization of IT infrastructure through eliminating outdated software which are unsuitable for conducting the Group's current business. This also includes employing more agile software/ system setups that is less costly but provide flexibility to scale in accordance with the Group's future growth trajectories;
- (iii) reorganization of physical retail footprint through elimination of unprofitable and non-brand relevant points of sale, concentrating and refocusing on the Group's financial resources in the brand's significant locations.

Upon completion of the above efforts, Management is confident that the Company will be well positioned for a stronger path towards sustainable profitability going forward.

The ESPRIT brand's heritage remains vibrant and strong as a result of brand elevation strategies undertaken during the Year. The Group will continue to focus on rebuilding ESPRIT towards profitability, with the team in North America further expanding and diversifying the Group's business, and the teams in the Asian and European markets continuing its efforts to return ESPRIT to its original, elevated, and globally recognized brand position.

Corporate Governance Report

The Company is committed to achieving high standards of corporate governance. The Company's Corporate Governance Code (the "CG Code") adopted by the Board of the Company sets out a range of governance principles and practices to direct and guide the business conducts and affairs of the Group. It aims at providing greater transparency, quality of disclosure as well as more effective risk management and internal control. The execution and enforcement of the Company's corporate governance system is monitored by the Board. The Board will review the current practices at least annually, and make appropriate changes where considered necessary. We believe our commitment in high standard practices will translate into long-term value and ultimately maximizing returns to shareholders. Management pledge to building long-term interests for shareholders via, for example, conducting business in a socially responsible and professional manner.

The Board has reviewed the corporate governance practices of the Company. The Company has applied the principles of, and complied with, the applicable code provisions of the CG Code as set out in Appendix C1 of the Listing Rules during the Year.

BOARD OF DIRECTORS

Composition of the Board

The Directors of the Company during the Year and up to the date of this report are:

Executive Directors

- Ms. CHIU Christin Su Yi (Chairperson)
- Mr. PAK William Eui Won
 (Chief Executive Officer and Chief Operating
 Officer)
- Mr. SCHLANGMANN Wolfgang Paul Josef (resigned with effect from 25 March 2024)
- Mr. STRIPPOLI Anthony Nicola (Chief Operating Officer, Americas) (appointed with effect from 20 February 2024)
- Mr. WRIGHT Bradley Stephen

Independent Non-executive Directors

- Mr. CHUNG Kwok Pan
- Mr. GILES William Nicholas
- Mr. HA Kee Choy Eugene
- Ms. LIU Hang-so
- Mr. LO Kin Ching Joseph

Meetings attended/held

The Board conducts at least four regular Board meetings a year and additional meetings are held as and when required to discuss significant events or important issues. Sufficient notice is given for regular Board meetings to all Directors enabling them to attend and reasonable notice will be given in case of special Board meetings. The Group ensures that

appropriate and sufficient information is provided to Board members in a timely manner to keep them abreast of the Group's latest developments thereby assisting them in the discharge of their duties.

The individual attendance records of each Director at the Board meetings, Board Committees meetings and general meetings of the Company during the Year is set out in the table below:

	Board	Independent Non-executive Directors	Audit Committee	Nomination Committee	Remuneration Committee	Risk Management Committee	General Committee	Annual General Meeting
Executive Directors ¹								
CHIU Christin Su Yi	4/4	1/1		1/1	1/1		3/3	1/1
PAK William Eui Won	3/4			0/1	1/1		3/3	1/1
SCHLANGMANN Wolfgang Paul Josef	4/4						0/3	1/1
(resigned with effect from 25 March 2024)								
STRIPPOLI Anthony Nicola	0/0						0/0	0/0
(appointed with effect from 20 February 2024)								
WRIGHT Bradley Stephen	4/4					3/3	0/3	1/1
Independent Non-executive Directors ¹								
CHUNG Kwok Pan	3/4	1/1	3/4		1/1	3/3		1/1
GILES William Nicholas	4/4	1/1	4/4	1/1	1/1	3/3		1/1
HA Kee Choy Eugene	4/4	1/1	4/4			2/3		1/1
LIU Hang-so	3/4	1/1		1/1	0/1			1/1
LO Kin Ching Joseph	4/4	1/1	4/4	1/1				1/1

Note

Board meetings and minutes

The Board conducts meetings on a regular and on ad hoc basis of at least four times a year to discuss the overall strategy as well as the operational and financial performance of the Group, and to review and approve the Group's annual and interim results. The Board members are served with notice of at least fourteen days for a regular Board meeting and provided with all agendas and adequate information for their review at least three days before the meetings. For all other Board meetings, reasonable notice should be given.

Minutes of the Board meetings and Board Committees meetings have been recorded in sufficient detail including any matters considered in the meetings, decisions reached and concerns or queries raised by the Directors or dissenting views expressed. Draft and final versions of minutes of meetings of the Board and Board Committees are sent to the Directors or Board Committee members for comments and records respectively within a reasonable time after the meetings. Minutes of meetings of the Board and Board Committees are kept by the Company Secretary, which are open for inspection following reasonable notice by any Director.

^{1.} None of the Directors attended the meetings by his/her alternate.

Clear distinction between the responsibilities of the Board and management

The Board oversees the overall management of the Group, including oversight of the Group's operations, whilst allowing management substantial autonomy to run and develop the business.

The management of the Group is responsible for making decisions relating to daily operation of the Group. Decisions reserved for the Board are mainly related to:

- the long-term objectives and strategy of the Group;
- monitoring the performance of management;
- ensuring that appropriate and effective risk management and internal control systems are established and maintained to enable risks to be assessed and managed;
- monitoring the quality and timeliness of external reporting;
- monitoring the policies and practices on the compliance with applicable laws and regulations;
 and
- approving the Company's policies and practices on corporate governance.

Board independence

The Company currently has five Independent Non-executive Directors, representing more than one-third of the Board. At least one of the Independent Non-executive Directors has the appropriate professional qualifications or accounting or related financial management expertise under Rule 3.10 of the Listing Rules. The Company has received annual confirmation of independence from each Independent Non-executive Director as set out in Rule 3.13 of the Listing Rules and continues to consider each of them to be independent.

To ensure that independent views and input are available to the Board, the Company established the following mechanism:

- The Company has been steered by a Board, comprising at least one-third of Independent Non-Executive Directors. Currently, the Independent Non-executive Directors represent more than onethird of the Board.
- Independent Non-executive Directors are encouraged to provide independent and objective advice on various material decisions at the meetings of the Board and relevant committees by application of their professional capabilities and industrial experiences.
- In the event that an Independent Non-executive Director has served more than nine years, such Director's further appointment should be subject to a separate resolution to be approved by shareholders. The circular to shareholders accompanying that resolution should state why the Board (or the Nomination Committee) believes that the Director is still independent and the discussion of the Board (or the Nomination Committee) in arriving such determination.
- In assessing the independence of the Independent Non-executive Directors, the Nomination Committee and the Board would consider the character and the judgment demonstrated by the Director's contribution to the Board during the years of services, the relationship with the Group other than being a Director, the past and present directorships and important appointments of the Director outside the Group.
- Directors are provided with sufficient resources and have access to independent professional advice in appropriate circumstances, at the Company's expense, in order to assist the relevant Director(s) to discharge their duties to the Company as and when requested or necessary.

Board effectiveness

The Directors come from diverse business and professional backgrounds appropriate to the requirement of the business of the Company. The Board endeavours to support the expansion of the Board membership by identifying appropriate candidates who will bring further skills, insights and value to the business so that we have a well-balanced composition of Executive Directors and Non-executive Directors.

Gender	111111	Male (78%)			
	22	Female (22%)			
Ethnicity	11111	Asian (67%)			
	111	Non-Asian (33%)			
Age	11111	41 to 60 years old (67%)			
	111	Over 60 years old (33%)			
Length of service	11111	3 years and below (56%)			
	1111	Over 3 years (44%)			

Note: () denotes relevant percentage out of the total number of Directors

Continuous professional development

Each newly appointed Director receives comprehensive, formal and tailored induction program to ensure that he/she has an overview of the business and operations of the Group and a proper understanding of the Company's CG Code, his/her responsibilities and obligations under the Listing Rules and applicable laws and regulatory requirements.

Continuous professional development programs are provided for Directors to develop and refresh their knowledge, skills and understanding of the business and markets in which the Group operates. All Directors were provided with the Company and industry news, monthly updates, research reports and other reading materials of the Group's business and the industry and regulatory environments in which the Group operates.

Participation in Director's continuous professional development programs during the Year is summarized as follows:

	Attended seminar(s)/ conference(s)/ forum(s)	Read journal(s)/ update(s)/ article(s)/ material(s)
Executive Directors		
CHIU Christin Su Yi	✓	
PAK William Eui Won		✓
SCHLANGMANN Wolfgang Paul Josef (resigned with effect from 25 March 2024)	√	✓
STRIPPOLI Anthony Nicola (appointed with effect from 20 February 2024)	✓	√
WRIGHT Bradley Stephen	_	✓
Independent Non-executive Directors		
CHUNG Kwok Pan	✓	✓
GILES William Nicholas	✓	✓
HA Kee Choy Eugene	✓	
LIU Hang-so		
LO Kin Ching Joseph	✓	✓
Company Secretary		
WONG Natasha Chi Yan	✓	✓

Chairperson and Chief Executive Officer

During the Year, the Chairperson of the Board and the Chief Executive Officer were Ms. CHIU Christin Su Yi and Mr. PAK William Eui Won respectively. The role of the Board's Chairperson is to provide leadership in order to enable the Board to discharge its function effectively while the Chief Executive Officer focuses on managing and controlling the business of the Group. The roles of the Board's Chairperson and Chief Executive Officer are clearly outlined to ensure there is a key distinction between the two positions and are exercised by different individuals.

Biographical details of the Chairperson of the Board and the Chief Executive Officer are set out in the section headed "Directors and Senior Management Profile" on pages 39 to 42 of this report. Save as disclose in this report, the Chairperson, the Chief Executive Officer and other Directors do not have any financial, business, family or other material/relevant relationships with each other.

Non-executive Directors

During the Year, the Non-executive Directors (all of whom are independent) provided the Group with a wide range of expertise and experience. Their active participation in the Board meetings and Board Committees meetings brought independent judgment on issues relating to the Group's strategy, performance and management process, taking into account the interests of all shareholders of the Company.

Under Bye-law 84 of the Company's Bye-laws, all Directors, including Non-executive Directors, are subject to retirement by rotation and re-election in the annual general meeting (the "AGM") of the Company and each Director is effectively appointed under an average term of not more than three years.

Directors' responsibilities for the consolidated financial statements

The Directors are responsible for overseeing the preparation of the consolidated financial statements for the Year, to ensure that they give a true and fair view of the state of affairs of the Group and of its earnings and cash flows for the Year. In respect of the consolidated financial statements for the Year, the Directors are satisfied that management have selected appropriate accounting policies, applied them consistently in accordance with the International Financial Reporting Standards and made judgments and estimates that are prudent and reasonable. The Directors are not aware of any material uncertainties relating to events or conditions that may cast significant doubt upon the Group's ability to continue as a going concern.

The Directors are responsible for ensuring the maintenance of proper accounting records, safeguarding of the assets of the Company and taking reasonable steps for the prevention and detection of fraud and other irregularities.

Auditor's responsibilities for the consolidated financial statements

The statement by the auditor regarding their reporting responsibilities on the consolidated financial statements of the Company is set out in the Independent Auditor's Report on pages 43 to 44 of this report.

Directors' securities transactions

The Company has adopted a code of conduct regarding Directors' securities transactions on terms no less exacting than the required standard set out in the Model Code for Securities Transactions by Directors of Listed Issuers (the "Model Code") contained in Appendix C3 of the Listing Rules. The Company has made specific enquiry with all Directors and all of them confirmed that they have complied with the required standard set out in the Model Code for the Year.

Board committees

To oversee particular aspects of the Company's affairs and to assist in the execution of its responsibilities, the Board has established five Board Committees, namely the Audit Committee, the Nomination Committee, the Remuneration Committee, the Risk Management Committee and the General Committee. Terms of reference of the Audit Committee, the Nomination Committee and the Remuneration Committee are available on the respective websites of the Company and HKExnews. The terms of reference are updated from time to time with reference to corporate governance practices in the market and under the Listing Rules. A summary of the membership and responsibilities and duties of each Board Committee performed during the Year is included below.

Audit Committee

Members:

- Mr. LO Kin Ching Joseph (Chairperson) (Independent Non-executive Director)
- Mr. CHUNG Kwok Pan (Independent Non-executive Director)
- Mr. GILES William Nicholas (Independent Non-executive Director)
- Mr. HA Kee Choy Eugene (Independent Non-executive Director)

Responsibilities include, amongst other things, the following:

- provide an independent review of the effectiveness of the financial reporting process including the adequacy of the resources, qualifications, experience of staff of the accounting, internal audit and financial reporting function, and their training programs and budget;
- review the effectiveness of internal control system, including financial, operational and compliance control and whistleblowing arrangements;
- review the financial information of the Company;
- oversee the audit process and the Company's relations with the auditors; and
- · perform other duties as assigned by the Board.

The Audit Committee currently comprises four Independent Non-executive Directors. The Audit Committee met four times during the Year. The attendance record of the Audit Committee members is recorded in the "Meetings attended/held" section above. The Audit Committee is provided with sufficient resources to discharge its duties and meets regularly with management, internal auditors and external auditors and reviews their reports. The Audit Committee also has established a whistleblowing policy and system. Chief Financial Officer, external auditors and internal auditors are invited to attend the meetings to answer questions raised by the Audit Committee.

Duties performed during the Year include, amongst other things, the following:

- reviewed the accounting principles and practices adopted by the Group and discussed auditing, internal control, and financial reporting matters including the review of the audited results of the Group for the Year;
- reviewed the nature, scope and findings of internal and external audits, and the Company's treasury activities, tax issues and liquidity; and
- reviewed the fees for audit and non-audit services to the external auditors.

The Board did not deviate from the recommendations of the Audit Committee on the selection, appointment, resignation or dismissal of external auditors.

Auditor's remuneration

The Audit Committee has reviewed the fees for audit and non-audit services to the external auditors for the Year. A summary of which is as follows:

	For the financial year ended 31 December 2023	For the financial year ended 31 December 2022		
	HK\$ million			
Nature of the services				
Audit services	17	16		
Non-audit services ¹	1	5		
	18	21		

Note

 The non-audit services rendered by external auditors during the Year include services related to government subsidies, tax advisory and other services.

Internal audit

The Company's internal audit team (the "Internal Audit") reports directly to the Audit Committee. Internal Audit is responsible for performing regular and systematic reviews of the risk management and internal control systems. The reviews provide reasonable assurance that the risk management and internal control systems continue to operate satisfactorily and effectively within the Group and the Company. Where specialist skills are required, Internal Audit may engage an outside professional firm to assist them in their reviews. The attainment of such objectives involves the following activities being carried out by Internal Audit:

- reviewing and appraising the soundness, adequacy and application of operational, financial, compliance and other controls and promoting effective internal control in the Group and the Company;
- appraising the risk management system to ensure the full compliance with the requirements under the risk management policy (the "Risk Management Policy") adopted by the Board;
- ascertaining the extent of compliance with established policies, procedures and statutory requirements;
- ascertaining the extent to which the Group's and the Company's assets are accounted for, managed, and safeguarded from losses of all kinds;
- appraising the reliability and usefulness of information for reporting to management;
- recommending improvements to the existing systems of risk management and internal control; and
- carrying out investigations and special reviews requested by management and/or the Audit Committee.

Nomination Committee

Members:

- Ms. CHIU Christin Su Yi (Chairperson) (Executive Director)
- Mr. PAK William Eui Won (Executive Director)
- Mr. GILES William Nicholas (Independent Non-executive Director)
- Ms. LIU Hang-so (Independent Non-executive Director)
- Mr. LO Kin Ching Joseph (Independent Non-executive Director)

Responsibilities include, amongst other things, the following:

- review and recommend the structure, size and composition of the Board;
- review and monitor the implementation of the board diversity policy (the "Board Diversity Policy") to ensure its effectiveness (more information on the diversity of the Board is set out in the "Board diversity policy" section below);
- identify and recommend individuals suitably qualified to become Board member(s), selection of candidates for nomination to the Board will be based on merit and contribution the candidates will bring to the Board with due regard to the Board Diversity Policy;
- assess the independence of Independent Nonexecutive Directors;
- recommend to the Board on relevant matters relating to the appointment or re-election of Directors and succession planning for Directors;
- keep under review the leadership needs of the organization with a view to ensure the Company can compete effectively in the marketplace; and
- make recommendations concerning membership of the Board Committees, including the Audit Committee, the Nomination Committee, the Remuneration Committee, the Risk Management Committee and the General Committee.

The Nomination Committee is chaired by the Chairperson of the Board. It currently comprises three Independent Non-executive Directors and two Executive Directors. During the Year, the Nomination Committee held one meeting. The attendance record of the Nomination Committee members is set out in the "Meetings attended/held" section above.

Duties performed during the Year:

- reviewed the structure, size and composition of the Board;
- assessed the independence of the Independent Non-executive Directors;
- reviewed the implementation of the Board Diversity Policy; and
- provided recommendation to the Board on the reelection of Directors standing for re-election at 2023 AGM.

Board diversity policy

The Board has adopted a Board Diversity Policy setting out the approach to achieve diversity on the Board with the aims of enhancing the quality of its performance and ensuring orderly succession for appointments. The Company considers aspects of board diversity including but not limited to gender, age, cultural and educational background, ethnicity, professional experience, skills and knowledge. The ultimate decision will be based on merit and contribution that the individual will bring to the Board. The implementation of the Board Diversity Policy has been reviewed and monitored regularly by the Nomination Committee to ensure its effectiveness. Any required revisions of the Board Diversity Policy will be recommended by the Nomination Committee to the Board for consideration and approval.

Gender Diversity

The Company's Board Diversity Policy was consistently implemented. As at the date of this report, the Board comprises ten Directors, two of which are female. The Board considers that the gender diversity in respect of the Board taking into account the business model and specific needs of the Group is satisfactory. The Board targets to maintain at least the current level of female representation, with the goal of achieving gender parity. The Company believes the balance of gender in the Board would bring innovation and different perspectives to the Board, thus in considering the Board's succession, gender diversity is one of the key factors for the Company to select suitable candidate as a Director.

As at 31 December 2023, approximately 22.7% of the Group's workforce (including senior management) is male and approximately 77.3% is female. Same as the gender diversity of the Board, the Company targets to avoid a single gender workforce. Opportunities for employment, training and career development are equally opened to all eligible employees without discrimination. The Group has also taken, and continues to take steps to promote diversity at all levels of its workforce and will review the gender diversity of the workforce regularly in accordance with the business development of the Group.

Nomination policy

The Board has adopted a nomination policy setting out the key nomination criteria and principles of the Company for nomination of Directors. The Nomination Committee is responsible for reviewing the structure, size and composition (including gender, balance of skills, knowledge, experience and diversity of perspectives) of the Board at least annually and making recommendations on any proposed changes to the Board to complement the Company's corporate strategy. It shall identify individuals suitably qualified to become Board member(s) and select or make recommendations to the Board on the selection of individuals nominated for directorships. In identifying suitable candidates, the Nomination Committee shall consider the candidates on merit and contribution the candidate will bring to the Board with due regard to the Board Diversity Policy. It has to make recommendations to the Board on the appointment or re-appointment of Directors and succession planning for Directors in particular the Chairperson of the Board and the Chief Executive Officer. The Nomination Committee shall take into account the challenges and opportunities facing the Company and therefore, what skills and expertise are needed on the Board in the future.

Nomination procedures

The Nomination Committee is delegated by the Board to identify suitable candidates and evaluate potential candidates based on the Board Diversity Policy.

Once opportunity for Board appointment is identified, there will be scheduled interviews with the suitable candidate. Results of the interviews will be put forward to the Nomination Committee for consideration. The recommendations of the Nomination Committee will be put forward to the Board for consideration and approval.

In case of re-appointments of members of the Board at the AGM, the Nomination Committee will review the profile of the members of the Board who have offered themselves for re-appointment to consider their suitability in light of the strategy of the Company as well as the structure, size and composition of the Board at that time. The Nomination Committee will then make recommendations for the Board's consideration and the Board will, at its discretion, make recommendations to the shareholders.

Remuneration Committee

Members:

- Mr. GILES William Nicholas (Chairperson) (Independent Non-executive Director)
- Ms. CHIU Christin Su Yi (Executive Director)
- Mr. PAK William Eui Won
 (Executive Director)
- Mr. CHUNG Kwok Pan (Independent Non-executive Director)
- Ms. LIU Hang-so (Independent Non-executive Director)

Responsibilities include, amongst other things, the following:

- make recommendations to the Board on the Group's policy and structure for all Directors' and senior management's remuneration and on the establishment of a formal and transparent procedure for developing remuneration policy;
- determine specific remuneration packages of all individual Executive Directors and senior management;
- review and approve the compensation payable to Executive Directors and senior management for any loss or termination of their office or appointment;
- make recommendations to the Board on the remuneration packages of individual Executive Directors and Non-executive Directors;
- review and approve management's remuneration proposals with reference to the Board's corporate goals and objectives;
- review the design of share incentive schemes for approval by the Board and shareholders;
- review and/or approve matters relating to share schemes under Chapter 17 of the Listing Rules; and
- ensure that no Director or any of his/her associates is involved in deciding his/her own remuneration.

The Remuneration Committee currently comprises three Independent Non-executive Directors and two Executive Directors. During the Year, the Remuneration Committee held one meeting. The attendance record of the Remuneration Committee members is set out in the "Meetings attended/held" section above.

During the Year, the Remuneration Committee reviewed the director's fees of individual Executive Directors and Independent Non-executive Directors.

Remuneration policy

The fundamental policy of the Group's remuneration and incentive scheme is to link total compensation of Executive Directors, senior management and employees with reference to the corporate goals and objectives set by the Board. Remuneration package is performance-based and takes into account business performance, market practice and competitive market conditions in order to attract, motivate and retain talent. The Remuneration Committee should consult the Chairperson of the Board and/or the Chief Executive Officer about the remuneration proposals for other Executive Directors. The recommended remuneration package comprises salaries, bonus opportunities and long-term incentive plans.

Non-executive Directors are compensated with the aim to fairly represent their efforts and time dedicated to the Board and Board Committee matters and reference is made to the level of remuneration for Non-executive Directors of listed companies with global operation.

Details of remuneration of Directors and senior management, as well as the five highest-paid employees of the Group during the Year are set out in the financial section on pages 83 to 85 of this report.

Risk Management Committee

Members:

- Mr. GILES William Nicholas (Chairperson) (Independent Non-executive Director)
- Mr. WRIGHT Bradley Stephen (Executive Director)
- Mr. CHUNG Kwok Pan
 (Independent Non-executive Director)
- Mr. HA Kee Choy Eugene (Independent Non-executive Director)

Responsibilities include, amongst other things, the following:

- review the effectiveness of the Group's risk management function;
- review and assess the Group's risk appetite annually;
- review and monitor the Group's risk profiles and ensure an appropriate risk control environment is enforced and maintained;

- review and assess the methodologies employed by management to identify, measure, manage and/or control risks that may have an impact on the business in accordance with the Group's risk appetite and the Risk Management Policy;
- review risk management report, which shall include, amongst other things, a confirmation from management on the effectiveness of the risk management system;
- review and assess the Risk Management Policy;
 and
- review and assess the Company's environmental, social and governance strategy and reporting.

The Risk Management Committee currently comprises three Independent Non-executive Directors and one Executive Director. The Risk Management Committee met three times during the Year. The attendance record of the Risk Management Committee members is set out in the "Meetings attended/held" section above.

Duties performed during the Year:

- reviewed the risk management report; and
- reviewed the key performance indicators of environmental, social and governance report.

The report and recommendations have been submitted to the Board and follow-up action has been taken based on recommendations, which will be monitored by the Board.

The Board has adopted the Risk Management Policy with key objective of ensuring a consistent basis for measuring, controlling, monitoring and reporting risks across the Group at all levels to support the achievement of the organization's strategic objective. It ensures the implementation of a structured risk management framework across the Group, where the responsibilities for identifying, assessing, and managing risks will be shared with frontline staff or business unit owners on an ongoing basis.

More information about risk management practices of the Group can be found in the "Risk Management and Internal Control" section below.

General Committee

Members:

- Ms. CHIU Christin Su Yi (Executive Director)
- Mr. PAK William Eui Won (Executive Director)
- Mr. SCHLANGMANN Wolfgang Paul Josef (Executive Director, resigned with effect from 25 March 2024)
- Mr. STRIPPOLI Anthony Nicola (Executive Director, appointed with effect from 20 February 2024)
- Mr. WRIGHT Bradley Stephen (Executive Director)

Responsibilities include, amongst other things, the following:

Discuss, consider and approve routine corporate administrative matters of the Company such as:

- routine administration of the share incentive schemes of the Company;
- issue of new shares upon exercise of share options granted under the share option schemes adopted by the Company;
- implement share repurchase strategy upon approval by the Board in accordance with the delegated authority;
- determine at the request of management any person or persons who may be regarded as "relevant employees" pursuant to the Guidelines Regarding Securities Transactions by Employees of the Company;
- respond to routine enquiries from the Stock Exchange relating to the continuing obligations of the Company under the Listing Rules;
- issue statements regarding unusual movements in price and/or trading volume of the shares of the Company; and
- other administrative matters.

The General Committee currently comprises four Executive Directors. During the Year, the General Committee held three meetings. The attendance record of the General Committee members is set out in the "Meetings attended/held" section above.

Duties performed during the Year:

- approved the change of authorized person for e-Submission of publication of documents on HKEXnews; and
- approved the execution of lease agreements.

CORPORATE GOVERNANCE FUNCTION

The Board has from time to time reviewed the Company's corporate governance policies and practices and duties of various Board Committees. The Board has not established a corporate governance committee but has performed its duties in respect of the corporate governance functions, including:

- to determine, review and develop the Company's policies and practices on corporate governance;
- to review and monitor the training and continuous professional development of Directors and senior management;
- to review and monitor the Company's policies and practices on compliance with legal and regulatory requirements; and
- to review and monitor the Company's compliance with the CG Code and disclosure in the Corporate Governance Report.

During the Year, the Board has performed the corporate governance duties in accordance with the CG Code.

RISK MANAGEMENT AND INTERNAL CONTROL

The Board is responsible for review the risk management and internal control systems to ensure their effectiveness. Risk management is an existing practice of the Company. Previously, the Company's annual high-level risk assessment exercises were conducted to evaluate the Company's high-level risks. The Company has implemented the Risk Management Policy to formally outline its risk management and internal control systems used to identify, evaluate and manage significant risks in form of a "Three Lines of Defense Model". Such systems are aiming at providing reasonable, though not absolute, assurance against material misstatement or loss and to manage rather than eliminate the risk of failure to achieve business objectives.

First line of defense

The systems begin with management, made up of business unit owners who identify, assess, mitigate and monitor risks as an integral part of the Group's day-to-day operations. Documentation and reporting of the individual risks and their respective risk ratings and controls are done in the form of risk registers which are updated regularly. Members of the senior management whom the business unit owners report into review the risk registers and escalate key risks under their purview to the risk manager.

In addition, management confirms that they have:

- reviewed the risk registers of relevant business units across the Group;
- assessed and documented risks in the risk registers based on the methodologies and the risk parameters stated in the Risk Management Policy; and
- completed the risk registers, established relevant controls, and considered the risk appetite to be appropriate for the Group based on their best knowledge.

Thus, management collectively owns, manages and oversees a magnitude of risks, which represent the first line of defense in the "Three Lines of Defense Model".

Second line of defense

The risk manager is responsible for the implementation and maintenance of risk management processes across the Group. The risk manager should provide training to management on risk assessment methodologies, reviews the Risk Management Policy, and facilitates a regular risk assessment process and timely communication to the Risk Management Committee. Based on management's assessments, the risk manager selects the top ten risks of the Group in consultation with the Chief Executive Officer, and reports to the Risk Management Committee. This is the second line of defense in the "Three Lines of Defense Model".

Third line of defense

Internal Audit independently appraises the risk management and internal control systems and reports the results and its opinion to the Audit Committee. This process represents the third line of defense in the "Three Lines of Defense Model".

Procedures for the handling and dissemination of inside information

The Group is committed to complying with Listing Rules, the Securities and Futures Ordinance and other regulatory requirements in relation to the disclosure of inside information. To prevent uneven, inadvertent or selective dissemination of inside information, procedures for the handling and dissemination of inside information are as follows:

- When an employee becomes aware of any actual or potential inside information, he/she must immediately inform his/her department head, who will assess the circumstances and, if considered appropriate, escalate and report it to the management team.
- Meeting of the management team shall be convened to conduct preliminary assessment of the information received.
- The management team reviews and decides whether the information must be disclosed, as well as when and how the information shall be released. If considered appropriate, the management team shall make recommendations to the Board.
- The Board reviews the recommendations of the management team and approves the issue of an announcement and any other documents as appropriate.

Governing bodies

The Risk Management Committee in turn reports to the Board, which determines the Company's risk appetite, evaluates the level of risk the Company is facing and actions should take and monitors and addresses top risks regularly.

Based on the report from the Audit Committee, the Board considers the risk management and internal control systems to be satisfactory for the Year and operating effectively and adequately according to the Risk Management Policy.

FINANCIAL REPORTING

The Group is experiencing recurring losses and challenging retail conditions in Europe, including weak consumer sentiment, inflationary concerns, declining sales, and increasing cost and liquidity pressures. The Group has decided to voluntarily apply for the commencement of the insolvency proceeding in respect of an indirect wholly-owned subsidiary of the Company in Switzerland and the insolvency filling was made in March 2024. These conditions indicate the existence of a material uncertainty which may cast significant doubt on the Group's ability to continue as a going concern.

The Directors of the Company are responsible for the preparation of the consolidated financial statements that give a true and fair view in accordance with IFRS Accounting Standards and the disclosure requirements of the Hong Kong Companies Ordinance, and for such internal control as the Directors determine is necessary to enable the preparation of consolidated financial statements that are free from material misstatement, whether due to fraud or error. The responsibilities of the external auditor with respect to the audit of financial statements are set out in the section headed "Independent Auditor's Report" in this report.

The Directors confirm that, save as disclosed in the Independent Auditor's Report of this report, to the best of their knowledge, information and belief, having made all reasonable enquiries, saved as disclosed in the independent auditor's report under the heading "Scope Limitation Relating to Appropriateness of the Going Concern Basis of Accounting", the Board is in the process of implementing a number of plans and measures to improve the Group's liquidity and financial position which are set out in Note 1.2 to the consolidated financial statements:

- The Board will consider improving the financial position of the Group and enlarging the capital base of the Company by conducting further fundraising exercises, such as share placements, rights issues, or other methods, when necessary (the "Equity Fund Raising").
- The Group continues to actively implement plans and measures to control operational and administrative costs through various channels, including but not limited to (i) optimizing and adjusting human resources; (ii) reorganizing the structure of each segment to cut non-profitable

operations; (iii) streamlining logistics operations through human resources consolidation and productivity optimization via distribution center efficiency enhancement; and (iv) restraining capital expenditures, among others (the "Restructuring Plan").

- 3. The Group is committed to implementing plans and measures which prioritizes improving sales performance through strategic expansion into new markets, acquiring new wholesale customers, and actively exploring opportunities in overseas markets like the United States, with the aim of driving robust sales growth and fostering enduring sustainability for the business (the "Business Expansion Plan").
- The Group continues to enhance its stringent cash flow management, expedite the collection of receivables, and better payment terms with trade vendors (the "Stringent Cash Flow Management").

Notwithstanding the above, a significant uncertainty exists regarding the Group's ability to achieve its plans and measures as described above. The Group's ability to continue as a going concern would depend on the successful execution and completion of the Equity Fund Raising, Restructuring Plan, Business Expansion Plan and Stringent Cash Flow Management (collectively the "Plans and Measures"), all of which aim to provide the Group with adequate operating cash flows and additional equity funds to settle existing financial obligations, commitments, and future operating and capital expenditures.

Our auditor do not express an opinion on the consolidated financial statements of the Group for the year ended 31 December 2023. Because of the significance of the matters described in the Basis for Disclaimer of Opinion section of the Independent Auditor's Report, our auditor have not been able to obtain sufficient appropriate audit evidence to provide a basis for an audit opinion on these consolidated financial statements. In all other respects, based on the Independent Auditor's Report the consolidated financial statements have been properly prepared in compliance with the disclosure requirements of the Hong Kong Companies Ordinance.

The statement by the auditor of the Company regarding their reporting responsibilities on the financial statements of the Group is included in the Report of the Independent Auditor of this annual report.

COMPANY SECRETARY

The Company Secretary is responsible for, among other things, ensuring that Board procedures are observed, and that the Company's Bye-laws, applicable laws, relevant rules and regulations are complied with. She assists the Chairperson of the Board and the Board in implementing and strengthening corporate governance practices and processes of the Company. All Directors have full and timely access to all relevant information as well as the advice and services of the Company Secretary.

The Company Secretary assists the Chairperson of the Board in ensuring efficient information flow within the Board and Board Committees and between Directors and senior management. She assists the Chairperson of the Board and Chairperson of the Board Committees in the development of the agendas for the Board meetings and Board Committee meetings. She also attends and prepares minutes for Board meetings and Board Committee meetings.

During the Year, the Company Secretary of the Company has attended relevant professional seminars to update her skills and knowledge. She has complied with the relevant professional training requirement under Rule 3.29 of the Listing Rules.

DIVIDEND POLICY

The Board has adopted a dividend policy (the "Dividend Policy") for the Company. The Dividend Policy aims at providing reasonable and sustainable returns to the shareholders of the Company whilst maintaining a position of financial stability which allows the Company to take advantage of any investment and expansion opportunities that may arise from time to time. The Board maintains the dividend payout ratio of 60% of basic earnings per share. In deciding whether to propose a dividend and in determining the dividend amount, the Board will take into account the Company's earnings performance, financial position, investment and funding requirements, and future prospects. The Board will regularly review the Dividend Policy and will amend and/or modify the Dividend Policy if necessary.

SHAREHOLDERS' RIGHTS AND INVESTOR RELATIONS

Shareholders' communication policy

The Company has adopted a shareholders' communication mechanism to ensure that shareholders, and in appropriate circumstances, the investment community at large, are provided with ready, equal and timely access to balanced and understandable information about the Company (including its financial performance, strategic goals and plans, material developments, governance and risk profile), in order to enable shareholders to exercise their rights in an informed manner, and to allow shareholders and the investment community to engage actively with the Company.

Having reviewed the implementation and effectiveness of different channels of communication available to the shareholders, and with reference to the shareholders' participation and feedbacks in meetings and corporate activities, the Company considered the shareholders' communication mechanism described above effective during the Year.

Proactive investor relations

To ensure our investors have a better understanding of the Company, our management engages in a proactive investor relations program. Our Investor Relations Department communicates with research analysts and institutional investors in an on-going manner. In addition, our Executive Director(s) meet with research analysts and the press after our results announcements, attend major investors' conferences, participate in international non-deal roadshows, and host Investor Relations Day and Analysts Day to communicate the Company's financial performance and strategic priorities.

Enquiries of shareholders

Enquiries of shareholders can be sent to the Company either by email at esprit-ir@esprit.com or by post to the Company's principal place of business in Hong Kong at 27th Floor, China United Centre, 28 Marble Road, North Point, Hong Kong. Shareholders can also make enquiries to the Board directly at the general meetings of the Company.

How shareholders can convene a special general meeting

Shareholders holding at the date of the deposit of the requisition not less than one-tenth of the voting rights, on a one vote per share basis, in the share capital of the Company can at all times, by a written requisition to the Board or the Company Secretary to require a special general meeting ("SGM") to be called by the Board for the transaction of any business or resolution specified in such requisition or to add resolution to the agenda of a general meeting. Such requisition shall be deposited at the Company's principal place of business in Hong Kong at 27th Floor, China United Centre, 28 Marble Road, North Point, Hong Kong; and such meeting shall be held within two months after the deposit of such requisition. Upon receiving a valid requisition from shareholder(s), the Board shall within twenty-one days of such deposit proceed to convene a SGM. If within twenty-one days of such deposit the Board fails to proceed to convene such SGM, the requisitionist(s), or any of them representing more than one half of the total voting rights of all of them, themselves may convene a SGM, but any SGM so convened shall not be held after the expiration of three months from twenty-one days of the deposit.

Procedures for putting forward proposals at general meeting

Shareholders representing either not less than onetwentieth of the total voting rights of all shareholders having a right to vote at the AGM at the date of the requisition or who are not less than 100 shareholders can submit a written requisition to the Board or the Company Secretary to propose a resolution at the AGM. The written requisition must state the resolution, accompanied by a statement of not more than one thousand words with respect to the matter referred to in the proposed resolution or the business to be dealt with at the AGM and contain the signatures of all the requisitionist(s) (which may be contained in one document or in several documents in like form). Such requisition shall be deposited at the Company's principal place of business in Hong Kong at 27th Floor, China United Centre, 28 Marble Road, North Point, Hong Kong (i) not less than six weeks before the AGM in the case of a requisition requiring notice of a resolution; and (ii) not less than one week before the AGM in the case of any other requisition and be accompanied by a sum of money reasonably sufficient to meet the Company's expenses in serving the notice of the resolution and circulating the statement given by the requisitionist(s) to all shareholders in accordance with the requirements under the applicable laws and rules. Provided that if, after a copy of the requisition requiring notice of a resolution has been deposited at the Company's headquarters, an AGM is called for a date six weeks or less after the copy has been deposited, the copy though not deposited within the time required shall be deemed to have been properly deposited for the purposes thereof.

Shareholders who wish to put forward proposals at SGMs may achieve so by means of convening a SGM following the procedures as set out in the paragraph above.

If a shareholder wishes to propose a person other than a retiring Director for election as a Director at a general meeting, the shareholder should follow the "Procedures for Shareholders to Propose a Person for Election as a Director", which is posted on the website of the Company.

Voting by poll

The Company's shareholders are adequately informed of their rights and the procedures to demand voting by poll in general meetings at which their approvals are sought through disclosure in the Company's circulars to shareholders.

At the annual general meeting ("2023 AGM") held on 19 June 2023, the Chairperson of the meeting demanded voting by poll on all resolutions put forth at the meeting. The detailed procedures for conducting a poll were explained to the shareholders on commencement of the 2023 AGM. Tricor Secretaries Limited, the Company's branch share registrar in Hong Kong, was appointed as the scrutineer for voting by poll at the 2023 AGM to ensure the votes were properly counted.

Transparency and disclosure

The Company recognizes the importance of interim and non-selective disclosure of information. Latest information of the Company including annual and interim reports, announcements and press releases, constitutional documents, presentations, and webcasts are updated on the Company's Investor Relations website (https://www.esprit.com/en/company/investor-relations) in a timely manner.

The Company actively distributes information on the annual and interim results, and through email alerts. In addition, a results briefing is organized to ensure that members of the public have access to first-hand information on the results announcements.

Maintaining a two-way communication with shareholders is one of the main goals of the Company and the Company's AGM is one platform for shareholders to exchange views directly with the Board. Poll results are made publicly available on the same day of the meeting, typically within a few hours, to ensure the timely disclosure of information.

Constitutional documents

There was no change in the constitutional documents of the Company during the Year.

AMERICAN DEPOSITARY RECEIPT PROGRAM

The Company has established a Level 1 sponsored American Depositary Receipt program with details as stated hereunder.

Symbol	ESPGY						
CUSIP	29666V204						
ISIN	US29666V2043						
Ratio	2 ordinary shares: 1 ADR						
Country	Hong Kong						
Effective Date	05 January 2015						
Depositary	Deutsche Bank Trust Company Americas						

OTHER STAKEHOLDERS

In addition to its investors, the Company is concerned about other stakeholders and for years has factored in corporate social responsibility into every business decision to the extent practicable. The ESG Report (as defined below) is available on the Stock Exchange's website and the Company's website.

Report of the Directors

The Directors present the annual report and the audited consolidated financial statements of the Group for the Year.

PRINCIPAL ACTIVITIES

The Company is an investment holding company. The activities of the principal subsidiaries are shown in note 7 to the consolidated financial statements. The Group is principally engaged in retail and wholesale distribution and licensing of quality fashion and non-apparel products designed under its own internationally-known ESPRIT brand name.

RESULTS

The results of the Group for the Year are set out in the consolidated statement of profit or loss on page 45 of this report and in the accompanying notes to the consolidated financial statements.

The Directors maintain the dividend payout ratio of 60% of basic earnings per share. As the Group recorded a net loss for the Year, the Board resolved that no final dividend will be declared and paid (for the year ended 31 December 2022: nil). The Board will constantly monitor and review the situation in the coming future. Relevant information is set out in note 3.3.2 to the consolidated financial statements.

RESERVES

Movements in reserves of the Group and the Company during the Year are set out in the consolidated statement of changes in equity on page 48 of this report and in note 2.10.2 to the consolidated financial statements respectively. As at 31 December 2023, there were no distributable reserves available to the shareholders.

BUSINESS REVIEW

A fair review of the business of the Group as required pursuant to Schedule 5 to the Companies Ordinance (Chapter 622 of the Laws of Hong Kong) (the "Companies Ordinance"), comprising an analysis of the Group's performance using financial key performance indicators during the Year, description of the principal risks and uncertainties facing the Group, particulars of important events affecting the Group that have occurred since the end of the Year as well as indication of likely future development in the business of the Group are set out in the section headed "Management Discussion and Analysis" on pages 2 to 14 of this report.

ENVIRONMENT, SOCIAL AND GOVERNANCE ("ESG") PERFORMANCE

The Board is committed to achieving sustainable development and protection of the environment and engaging ESG considerations as an integral part of its business operations and investment of the Company. The Board reviewed its strategic priorities against ESG related risks and ensured appropriate and effective ESG risk management and internal control systems are in place. The Group conducts regular reviews of all operating procedures. Raw materials are taken through risk assessment protocols to mitigate risks and the Group also implements targeted strategies when addressing them. The Company's strategy in ESG management is achieved by applying sustainable practices across various departments, making efficient use of resources, and promoting green awareness within the Group. The Company has stringent sourcing policies and in 2023, fabric material from sustainable sources accounted for 55%. Animal welfare also has been a key concern for the Company. The Company continues to retrieve carbon footprint information from its suppliers and sourcing agents, with the aim that such gathering of data will allow the Company to require carbon footprint reductions from its suppliers.

The Board will continue to improve its management approach and implement strategies and processes to evaluate, prioritize, and manage material ESG related issues by continuously monitoring legislations and due diligence standards to create a transparent and sustainable supply chain. At ESPRIT, the Risk Management Committee of the Board and the brand's internal ESG Taskforce is responsible for sustainability, environmental risks, and governance. Details of the Group's ESG practice and performance can be found in the Company's ESG Report for the Year. The report is prepared in accordance with the ESG Reporting Guide as set out in Appendix C2 to the Listing Rule and with reference to the Sustainability Accounting Standards Board (SASB) Industry Standard for the Apparel, Accessories and Footwear industry. The Company's ESG Report for the Year is available on the Company's website (www.esprit.com/en/company) and the Stock Exchange's website (www.hkexnews.hk).

COMPLIANCE WITH LAWS AND REGULATIONS

The Group recognizes the importance of compliance with legal and regulatory requirements and any non-compliance with such requirements could have an adverse impact on the Group's operation. The Group has implemented a system and staff resources to ensure ongoing compliance with laws and regulations. As at the date of this report, the Company has complied with those related to all the relevant laws and regulations, including business ethics, health and safety, employees, customers, and environment, that have a significant impact on the operations of the Group in all material respects.

KEY RELATIONSHIP WITH EMPLOYEES, CUSTOMERS AND SUPPLIERS

The Group embraces human resources as one of its most valuable assets, and highly values the personal development of its employees. The Group helps its employees to identify and reach their professional goals and provide them with skills and knowledge for discharging their duties at work through technical and soft skills training programs. These programs are available to Company team members regardless of where they are on their professional journey, whether they are in the early days of a first job, or established professionals. The Company wants to give everyone the opportunity to continuously grow and develop their skills. The Group values the views and opinions of all customers through various means and channels to understand customer trends and needs and regularly analyses and makes changes based on customer preference. The Group also conducts comprehensive tests and checks to ensure that only safe and quality products are enjoyed by the customers.

The Group encompasses working relationships with suppliers to meet customers' needs in an effective and efficient manner. Relevant internal departments work closely to make sure the tendering and procurement process is conducted in an open, fair, and just manner. The Group's requirements and standards are also well communicated to suppliers before the commencement of a project.

Details about the relationships with various stakeholders are disclosed in the ESG Report issued by the Company separately.

Employees and Remuneration Policy

Our employees play a key role in our success and how we fulfill our responsibilities to shareholders, society, and the environment. The Group continues to invest in our people, ensuring that they are equipped with the right knowledge, skills and experiences to match the Group's needs. The Group provides staff benefits including mandatory provident fund and medical insurance. The Company also operates a discretionary share option scheme and a discretionary share award scheme to motivate employees' performance and loyalty.

The Group's remuneration policy is to ensure fair and competitive packages based on business needs and industry practice. The Company aims to provide incentives to Directors, senior management and employees to perform at their highest levels as well as to attract, retain and motivate the very best people. Remuneration will be determined by taking into consideration factors such as market and economic situation, inflation, employment conditions elsewhere in the Group and salaries paid by comparable companies. Furthermore, the remuneration package of the Directors are determined by the Remuneration Committee, having regard to the salaries paid by comparable companies, time commitment and responsibilities and employment conditions elsewhere in the Group. In addition, performancebased assessment such as individual's potential and contribution to the Group, time commitment and responsibilities undertaken will all be considered.

Long-term incentive schemes

The Company has a share option scheme and a share award scheme at different times to recognize the contribution of certain employees and help to retain them for the Group's operations and further development. For details, please refer to the sections of "Share option schemes" and "Share award scheme" below.

SHARE CAPITAL

During the Year, no ordinary share of the Company of HK\$0.10 each was issued.

Details of movements in share capital of the Company are set out in note 2.10.1 to the consolidated financial statements.

FINANCIAL SUMMARY

A summary of the consolidated results and the consolidated balance sheet of the Group for the last ten financial years is set out on pages 106 to 109 of this report respectively.

PROPERTY, PLANT AND EQUIPMENT

Details of movements in property, plant and equipment of the Group during the Year are set out in note 2.6.2 to the consolidated financial statements.

PENSION SCHEMES

Particulars of pension schemes of the Group are set out in notes 2.3.2 and 2.9.3 to the consolidated financial statements.

PRINCIPAL SUBSIDIARIES

Particulars of the Company's principal subsidiaries as at 31 December 2023 are set out in note 7 to the consolidated financial statements.

CHARITABLE DONATIONS

During the Year, the Group made charitable donations totaling HK\$561,330.

MAJOR CUSTOMERS AND SUPPLIERS

During the Year, less than 30% of the Group's sales were attributable to the five largest customers and less than 30% of the Group's purchases were attributable to the Group's five largest suppliers.

EQUITY-LINKED AGREEMENTS

No equity-linked agreements were entered into by the Company during the Year or subsisted at the end of the Year, save for the 2009 Share Option Scheme, the 2018 Share Option Scheme and the Share Award Scheme, all as defined and detailed in sections of "Share option schemes" and "Share award scheme" below.

DIRECTORS

The Directors of the Company during the Year and up to the date of this report are:

Executive Directors

- Ms. CHIU Christin Su Yi (Chairperson)
- Mr. PAK William Eui Won
 (Chief Executive Officer and Chief Operating
 Officer)
- Mr. SCHLANGMANN Wolfgang Paul Josef (resigned with effect from 25 March 2024)
- Mr. STRIPPOLI Anthony Nicola (Chief Operating Officer, Americas) (appointed with effect from 20 February 2024)
- Mr. WRIGHT Bradley Stephen

Independent Non-executive Directors

- Mr. CHUNG Kwok Pan
- Mr. GILES William Nicholas
- Mr. HA Kee Choy Eugene
- Ms. LIU Hang-so
- Mr. LO Kin Ching Joseph

Under bye-law 84 of the Company's Bye-laws, onethird of the Directors must retire, thus becoming eligible for re-election at each AGM. Furthermore, any Director who was not elected or re-elected at any of the preceding two AGMs must retire, thus becoming eligible for re-election at the AGM. Accordingly, Mr. STRIPPOLI Anthony Nicola, Ms. CHIU Christin Su Yi, Mr. WRIGHT Bradley Stephen and Mr. HA Kee Choy Eugene will retire from office by rotation at the forthcoming AGM and being eligible, will offer themselves for re-election at the forthcoming AGM. The biographical details of the retiring Directors will be set out in a circular to shareholders of the Company to assist shareholders in making an informed decision on their re-election. None of the Directors standing for re-election at the forthcoming AGM has a service contract with any member of the Group which is not determinable by the relevant employer within one year without payment of compensation (other than statutory compensation).

CHANGES IN DIRECTORSHIP AND OTHER CHANGES IN DIRECTORS INFORMATION

The changes of information of Directors, as notified to the Company, subsequent to the date of the Interim Report for the six months ended 30 June 2023 pursuant to Rule 13.51B(1) of the Listing Rules and change in directorship due to reasons relating Company's affairs are set out as follows:

Directors Mr. STRIPPOLI Anthony

Nicola

Details of changes

- appointed as an Executive Director of the Company and a member of the General Committee of the Board with effect from 20 February 2024
- entitled to a salary of HK\$250,000 per month with effect from 20 February 2024
- obtained the legal advice referred to in Rule 3.09D of the Listing Rules on 20 February 2024, and he has confirmed he understood his obligations as a director of the Company

Mr. SCHLANGMANN Wolfgang Paul Josef resigned as an Executive Director of the Company and a member of the General Committee of the Board with effect from 25 March 2024

Save as disclosed above, there is no other information required to be disclosed herein pursuant to Rule 13.51B(1) of the Listing Rules.

DIRECTORS' EMOLUMENTS

Particulars of the remuneration of the Directors and senior management for the Year disclosed pursuant to section 383 of the Companies Ordinance and Appendix D2 of the Listing Rules are set out in note 4.1.1 to the consolidated financial statements. In addition to offering competitive remuneration packages and discretionary bonuses to Directors, the Company may also grant share options to Directors and eligible employees based on individual performance as an incentive. The emoluments of the Directors are determined based on the operating results of the Group, individual performance and/or prevailing market conditions. Information about the remuneration policy of the Group is set out in the section headed "Corporate Governance Report" on pages 15 to 29 of this report. No Directors of the Company or its subsidiaries waived or agreed to waive any emoluments.

MATERIAL CONTRACTS

As the Company does not have any controlling shareholder (as defined in the Listing Rules), no contract of significance had been entered into during the Year between the Company or any of its subsidiaries and a controlling shareholder or its subsidiaries.

DIRECTORS' MATERIAL INTERESTS IN TRANSACTIONS, ARRANGEMENTS OR CONTRACTS

No transaction, arrangement and contract of significance in relation to the Group's business to which the Company or any of its subsidiaries was a party and in which a Director of the Company had a material interest, whether directly or indirectly, subsisted at the end of or at any time during the Year save as disclosed in section of Related party transactions and connected transactions below.

SERVICE CONTRACTS

Ms. CHIU Christin Su Yi, Mr. PAK William Eui Won, Mr. STRIPPOLI Anthony Nicola and Mr. WRIGHT Bradley Stephen have entered into respective directorship/ service contract with the Company while the other Directors have not entered into any service contract with the Company or any member of the Group. No Director has an unexpired service contract which is not determinable by the Company within one year without payment of compensation other than normal statutory compensation.

PERMITTED INDEMNITY PROVISION

The Company's Bye-laws provide that the Directors, secretary and other officers of the Company for the time being shall be indemnified and secured harmless out of the assets and profits of the Company from and against all actions, costs, charges, losses, damages and expenses which they or any of them shall or may incur or sustain by or by reason of any act done, concurred in or omitted in or about the execution of their duty. Such provisions were in force during the course of the Year and remained in force as of the date of this report.

DIRECTORS' INTERESTS AND SHORT POSITIONS IN SHARES, UNDERLYING SHARES AND DEBENTURES

As at 31 December 2023, none of the Directors and chief executive of the Company or their respective associates had any interests or short positions, whether beneficial or non-beneficial, in the shares, underlying shares or debentures of the Company or any of its associated corporations (within the meaning of Part XV of the SFO as recorded in the register required to be kept by the Company under section 352 of the SFO or as otherwise notified to the Company and the Stock Exchange pursuant to the Model Code contained in Appendix C3 of the Listing Rules.

SHARE OPTION SCHEMES

2009 Share Option Scheme

The Company adopted a share option scheme on 10 December 2009, which was terminated on 5 December 2018. Notwithstanding its termination, the share options which were granted and remained outstanding shall continue to be valid and exercisable subject to and in accordance with the terms on which the share options were granted, the provisions of the 2009 Share Option Scheme and the Listing Rules. Particulars of the 2009 Share Option Scheme are set out in note 4.2.1 to the consolidated financial statements. A summary of the movements of the outstanding share options under the 2009 Share Option Scheme during the Year is as follows:

Number of charge ontions

			Price Exercise Price	Vesting Date (dd/mm/yyyy)	Exercise Period (dd/mm/yyyy)	Number of share options							
	Date of Grant (dd/mm/yyyy)	Exercise Price (HK\$)				As at 01/01/2023	Granted	Transferred in	Exercised	Transferred out	Lapsed	Forfeited	As at 31/12/2023
Employees	11/03/2013	10.040	9.550	11/03/2016	11/03/2016 - 10/03/2023	94,661	-	-	-	-	31,554	63,107	-
				11/03/2017	11/03/2017 - 10/03/2023	31,554	-	-	-	-	10,518	21,036	-
				11/03/2018	11/03/2018 - 10/03/2023	31,554	-	-	-	-	10,518	21,036	-
	04/11/2013	14.180	13.480	04/11/2016	04/11/2016 - 03/11/2023	499,602	-	-	-	-	394,423	105,179	-
	30/06/2014	11.000	10.460	30/06/2017	30/06/2017 - 29/06/2024	189,323	-	-	-	-	-	189,323	-
				30/06/2018	30/06/2018 - 29/06/2024	63,107	-	-	-	-	-	63,107	-
				30/06/2019	30/06/2019 - 29/06/2024	63,107	-	-	-	-	-	63,107	-
	31/10/2014	10.124	9.630	31/10/2017	31/10/2017 - 30/10/2024	1,130,677	-	-	-	-	-	420,717	709,960
	13/10/2015	6.550	6.230	13/10/2018	13/10/2018- 12/10/2025	1,051,793	-	-	-	-	-	262,948	788,845
	31/10/2016	6.870	6.530	31/10/2019	31/10/2019 - 30/10/2026	1,104,383	-	-	-	-	-	52,590	1,051,793
	07/11/2017	4.650	4.420	07/11/2020	07/11/2020 - 06/11/2027	999,204	-	-	-	-	-	52,590	946,614
	25/06/2018	2.660	2.530	25/06/2021	25/06/2021 - 24/06/2028	1,209,562	-	-	-	-	-	105,180	1,104,382
	28/09/2018	1.884	1.790	28/09/2021	28/09/2021 - 27/09/2028	1,051,793	-	-	-	-	-	1,051,793	-
	In aggregate					7,520,320	-	-	-	-	447,013	2,471,713	4,601,594

SHARE OPTION SCHEMES (CONTINUED)

2009 Share Option Scheme (Continued)

									Number of	share options			
	Date of Grant (dd/mm/yyyy)		Adjusted ¹ Exercise Price (HK\$)	Vesting Date (dd/mm/yyyy)	Exercise Period (dd/mm/yyyy)	As at 01/01/2023	Granted	Transferred in	Exercised	Transferred out	Lapsed	Forfeited	As at 31/12/2023
Others ²	11/03/2013	10.040	9.550	11/03/2016	11/03/2016 - 10/03/2023	4,764,621	-	-	-	-	4,764,621	-	-
				11/03/2017	11/03/2017 - 10/03/2023	1,483,028	-	-	-	-	1,483,028	-	-
				11/03/2018	11/03/2018 - 10/03/2023	1,483,028	-	-	-	-	1,483,028	-	-
	04/11/2013	14.180	13.480	04/11/2016	04/11/2016 - 03/11/2023	841,434	-	-	-	-	841,434	-	-
	31/10/2014	10.124	9.630	23/03/2015	23/03/2015 - 30/10/2024	105,179	-	-	-	-	-	-	105,179
				31/10/2017	31/10/2017 - 30/10/2024	841,434	-	-	-	-	-	-	841,434
	13/10/2015	6.550	6.230	13/10/2018	13/10/2018 - 12/10/2025	105,179	-	-	-	-	-	-	105,179
	31/10/2016	6.870	6.530	31/10/2019	31/10/2019 - 30/10/2026	105,179	-	-	-	-	-	-	105,179
	07/11/2017	4.650	4.420	07/11/2020	07/11/2020 - 06/11/2027	105,179	-	-	-	-	-	-	105,179
	25/06/2018	2.660	2.530	25/06/2021	25/06/2021 - 24/06/2028	210,358	-	-	-	-	-	-	210,358
	28/09/2018	1.884	1.790	28/09/2021	28/09/2021 - 27/09/2028	2,629,481	-	-	-	-	-	-	2,629,481
	In aggregate					12,674,100	_	-	-	-	8,572,111	-	4,101,989
Total						20,194,420	-	-	-	-	9,019,124	2,471,713	8,703,583

Notes

- The exercise price per Share payable upon exercise of the outstanding share options granted under the 2009 Share Option Scheme was adjusted on 21 April 2021 as a result of the Rights Issue. Details of the adjustments were set out in the announcement of the Company dated 20 April 2021.
- 2. Former employees/directors of the Group who were the employees/directors of the Group at the time of the relevant grants.
- 3. No share options granted under the 2009 Share Option Scheme were exercised or cancelled during the Year.
- 4. No share options were granted to the suppliers of the Group during the Year.

SHARE OPTION SCHEMES (CONTINUED)

2018 Share Option Scheme

The Company adopted a share option scheme on 5 December 2018. The option mandate limit of the 2018 Share Option Scheme has been refreshed upon the shareholders' approval at the special general meeting of the Company held on 6 July 2021. Particulars of the 2018 Share Option Scheme are set out in note 4.2.1 to the consolidated financial statements. A summary of the movements of the outstanding share options under the 2018 Share Option Scheme during the Year is as follows:

					Number of share options												
	Date of Grant (dd/mm/yyyy)	Exercise Price (HK\$)		Price	Price	Price	Adjusted ¹ Exercise Price (HK\$)	Vesting Date (dd/mm/yyyy)	Exercise Period (dd/mm/yyyy)	As at 01/01/2023	Granted	Transferred in	Exercised	Transferred out	Lapsed	Forfeited	As at 31/12/2023
Employees	10/12/2019	1.604	1.530	19/09/2022	19/09/2022 - 09/12/2029	2,050,995	-	-	-	-	-	736,254	1,314,741				
		1.604	1.530	10/12/2022	10/12/2022 - 09/12/2029	315,538	-	-	-	-	-	-	315,538				
	In aggregate					2,366,533	-	-	-	-	-	736,254	1,630,279				
Others ²	10/12/2019	1.604	1.530	19/09/2022	19/09/2022 - 09/12/2029	525,896	-	-	-	-	-	-	525,896				
Total						2,892,429	-	-	-	-	-	736,254	2,156,175				

Notes:

- The exercise price per Share payable upon exercise of the outstanding share options granted under the 2018 Share Option Scheme was adjusted on 21 April 2021 as a result of the Rights Issue. Details of the adjustments were set out in the announcement of the Company dated 20 April 2021.
- 2. Former employees/directors of the Group, who were the employees/directors of the Group at the time of the relevant grant.
- 3. No share options granted under the 2018 Share Option Scheme were exercised, lapsed or cancelled during the Year.
- 4. No share options were granted to the suppliers of the Group during the Year.
- 5. The number of share options available for grant under the 2018 Share Option Scheme mandate as at 1 January 2023 and 31 December 2023 was 283,081,734, respectively.
- 6. As no options were granted during the Year, the number of Shares that may be issued in respect of options granted under the 2018 Share Option Scheme during the Year divided by the weighted average number of Shares in issue for the Year is nil.

SHARE AWARD SCHEME

The Company adopted a share award scheme on 6 July 2021. During the Year, there was no movement of awarded shares for the Share Award Scheme. Moreover, there were no outstanding awarded shares under the Share Award Scheme as at 31 December 2023. The number of share awards available for grant under the Share Award Scheme was 283,081,734 as at 1 January 2023. As no approval for refreshment of annual limit under the Share Award Scheme was sought at the annual general meeting of the Company held on 19 June 2023, no share awards were available for grant under the Share Award Scheme as at 31 December 2023 and the number of Shares that may be issued in respect of awards granted under the Share Award Scheme during the Year divided by the weighted average number of Shares for the Year is nil.

ACCOUNTING TREATMENT FOR SHARE OPTIONS AND SHARE AWARDS

Details of accounting treatment for share options and share awards of the Company are set out in note 4.2 to the consolidated financial statements.

Annrovimate

DIRECTORS' RIGHTS TO ACQUIRE SHARES OR DEBENTURES

At no time during the Year or at the end of the Year was the Company or its subsidiaries a party to any arrangement that enabled the Directors of the Company or any of their spouses or children under the age of 18 to acquire benefits by means of the acquisition of shares in, or debentures of, the Company or any other body corporate.

SUBSTANTIAL SHAREHOLDERS' INTERESTS

As at 31 December 2023, the following shareholders had interests or short positions in the shares and underlying shares of the Company which were recorded in the register required to be kept by the Company under section 336 of the SFO:

Name of shareholders	Capacity	Number of shares (Long position)	percentage of aggregate interest to total issued share capital
LO Ki Yan Karen ("Ms. LO") (Note 1)	Beneficial owner	425,614,200	28.23%
	Interest in a controlled corporation	373,523,450	
North Point Talent Limited (Note 1)	Beneficial owner	364,782,600	12.89%
Planetree Securities Limited (Note 2)	Beneficial owner	1,250,000	0.04%
Green River Associates Limited (Note 2)	Beneficial owner	7,490,850	0.26%

Notes:

- Ms. LO is the sole shareholder of North Point Talent Limited. Therefore, Ms. LO was deemed to be interested in the 364,782,600 shares held by North Point Talent Limited.
- Planetree Securities Limited and Green River Associates Limited are the subsidiary and associate of Planetree International Development Limited, HK stock code 613 ("Planetree"), respectively where Ms. Lo is the substantial shareholder of Planetree and was deemed to be interested in the 1,250,000 shares and 7,490,850 shares held by Planetree Securities Limited and Green River Associates Limited, respectively.

Save as disclosed hereinabove, the Company has not been notified by any person who had interest or short position in the shares or underlying shares of the Company as at 31 December 2023 which were required to be notified to the Company pursuant to Part XV of the SFO or which are recorded in the register required to be kept by the Company under section 336 of the SFO.

PURCHASE, SALE OR REDEMPTION OF THE COMPANY'S SHARES

Neither the Company nor any of its subsidiaries have purchased, sold or redeemed any of the Company's shares during the Year.

PRE-EMPTIVE RIGHTS

There are no provisions for pre-emptive rights under the Company's Bye-laws.

PUBLIC FLOAT

As at the date of this report, based on the information that is publicly available to the Company and within the knowledge of the Directors, the Company maintained sufficient public float as required under the Listing Rules.

MANAGEMENT CONTRACTS

No contracts concerning the management and administration of the whole or any substantial part of the business of the Company were entered into or existed during the Year.

CONNECTED TRANSACTIONS

As disclosed in the announcement of the Company dated 18 January 2023, two previous tenancy agreements dated 25 January 2021 entered into between Filen Limited ("Filen Limited") and CUCNP Holdings Limited ("CUCNP Holdings"), as the landlords, and Esprit Regional Distribution Limited ("ERDL"), an indirectly wholly-owned subsidiary of the Company, as the tenant, were both expired on 31 January 2023.

On 18 January 2023, ERDL entered into two tenancy agreements, as tenant, namely (i) the tenancy agreement with Filen Limited, as landlord, in respect of the renewal of tenancy of the whole floor of 13th Floor of China United Centre, No. 28 Marble Road, North Point, Hong Kong for a term of two years commencing from 1 February 2023 and expiring on 31 January 2025 (both days inclusive) at a monthly rental of HK\$296,001; and (ii) the tenancy agreement with CUCNP Holdings, as landlord, in respect of the renewal of tenancy of the whole floor of 27th Floor of China United Centre, No. 28 Marble Road, North Point, Hong Kong for a term of two years commencing from 1 February 2023 and expiring on 31 January 2025 (both days inclusive) at a monthly rental of HK\$302,049.

As at the date of this report, Ms. LO Ki Yan Karen ("Ms. LO") indirectly holds 82.19% equity interests in both Filen Limited and CUCNP Holdings. Ms. LO is a substantial shareholder of the Company, hence a connected person of the Company. Therefore, both Filen Limited and CUCNP Holdings are associates of Ms. LO and connected persons of the Company. Details of the above connected transactions were disclosed in the Company's announcement dated 18 January 2023.

The Company has complied with the disclosure requirements in accordance with Chapter 14A of the Listing Rules and save as disclosed above, there were no other transactions which need to be disclosed as connected transaction in accordance with the requirements of the Listing Rules.

RELATED PARTY TRANSACTIONS AND CONNECTED TRANSACTIONS

Details of the significant related party transactions undertaken in the normal course of business are provided under note 4.1 to the consolidated financial statements. Save as disclosed in the announcements of the Company dated 18 January 2023 regarding connected transactions in relation to renewal of tenancy agreements, none of these related party transactions constitutes a connected transaction as defined in the Listing Rules.

CORPORATE GOVERNANCE

Particulars of the Company's corporate governance practices are set out on pages 15 to 29 of this report.

AUDITOR

The consolidated financial statements have been audited by PricewaterhouseCoopers who are due to retire and, being eligible, offer themselves for re-appointment at the forthcoming AGM.

As the Auditor has not been able to obtain sufficient appropriate audit evidence to provide a basis for an audit opinion on the consolidated financial statements for the Year, the Auditor issued the Disclaimer of Opinion, the details of which are described in the "Basis for Disclaimer of Opinion" section of the Independent Auditor's Report as set out on pages 43 to 44 of the Annual Report.

The detailed discussion in relation to the Disclaimer of Opinion are disclosed under the "Management Discussion and Analysis" section as set out on pages 8 to 12 of the Annual Report.

There has been no change in the auditors of the Company for the preceding three years.

On behalf of the Board ESPRIT HOLDINGS LIMITED

CHIU Christin Su Yi Chairperson

Hong Kong, 27 March 2024

Directors and Senior Management Profile

EXECUTIVE DIRECTORS

Ms. CHIU Christin Su Yi, aged 44, is the Chairperson of the Board and Executive Director of the Company. She has been an Executive Director of the Company since July 2020. She became Acting Executive Chairperson of the Board since January 2021 and was re-designated as Chairperson of the Board with effect from 30 August 2021. She is Chairperson of the Nomination Committee, a member of the Remuneration Committee and the General Committee of the Board, a director of certain subsidiaries of the Company and a trustee of a charitable trust of the Company. Ms. CHIU has extensive experience in corporate finance, securities law matters and regulatory issues. She advises financial institutions, both private and public corporations, hedge funds and private equity funds on securities trading and compliance matters. She is the spouse of Mr. PAK William Eui Won who is an Executive Director, Chief Executive Officer and Chief Operating Officer of the Company. She graduated from the University of Alberta with a Juris Doctor degree and from McMaster University with a Bachelor of Arts degree, summa cum laude. Ms. CHIU is admitted as an attorney at law in the State of New York in United States, and a barrister and solicitor in the Province of British Columbia in Canada.

Mr. PAK William Eui Won, aged 44, has been appointed as an Executive Director and Chief Operating Officer of the Company since September 2021. He has become interim Chief Executive Officer of the Company with effect from 26 October 2021 until his re-designation as Chief Executive Officer of the Company with effect from 1 March 2022. He is a member of the Nomination Committee, the Remuneration Committee and the General Committee of the Board. He holds a Master of Laws degree in U.S. taxation from the University of Washington School of Law, a Juris Doctor's degree from the University of British Columbia Faculty of Law, and an Economics and Commerce degree from the University of British Columbia Faculty of Arts. Mr. PAK is an attorney licensed by the New York State Bar. He is the spouse of Ms. CHIU Christin Su Yi who is an Executive Director of the Company and the Chairperson of the Board. Mr. PAK is a seasoned executive with extensive operating and management experience. He has over a decade of experience and made a successful career in leading companies in the financial services and fund management industry. His industry expertise also includes technology, alternative energy,

mining and real estate. He is experienced in identifying and revitalizing underperforming areas and driving favourable results while ensuring sustainable growth. Prior to embarking on a career in the financial industry, Mr. PAK was a lawyer in the investment funds practice at White & Case's New York and Hong Kong offices. He has substantive experience in the establishment and representation of both U.S. and international private investment funds. Before joining White & Case, Mr. PAK worked in the mergers & acquisitions department in the San Francisco office of a major international firm where he provided transactional tax advisory services for mergers and acquisitions, reorganisations and spin-offs.

Mr. SCHLANGMANN Wolfgang Paul Josef, aged 70, has been appointed as an Executive Director of the Company since October 2021. He is a member of the General Committee of the Board. He joined the Group as a consultant since December 2020 and is currently European Recovery Chairman and Senior Advisor to the Board. He holds a Master's Degree in Business Administration from Bochum University in Germany. Mr. SCHLANGMANN has over 40 years of experience in the fashion industry with an extensive history of successful brand revitalization strategies. He served as chief executive officer of s.Oliver Asia and s.Oliver Turkey prior to founding his own garment and sourcing services business.

(Resigned with effect from 25 March 2024)

Mr. STRIPPOLI Anthony Nicola, aged 50, has been appointed as an Executive Director of the Company since February 2024. He is a member of the General Committee of the Board. He is the Chief Operating Officer, Americas, for Esprit. He has three decades of retail and merchandising experience with global apparel and fashion brands including working as a Buyer for Saks Fifth Avenue, as an International Merchandising Manager for Bally and as a Vice President, North America Sales for Diesel USA. He also worked as the President of North America for Scotch & Soda, focusing on the Dutch brand's expansion into the United States. Prior to joining Esprit, Mr. STRIPPOLI was the Vice President of Sales at Calvin Klein Jeans for G-III Apparel Group in New York City. Mr. STRIPPOLI graduated from New York University's Stern School of Business in 1995 and obtained a Bachelor of Science degree in Marketing and International Business.

Mr. WRIGHT Bradley Stephen, aged 58, has been appointed as an Executive Director of the Company since December 2021. He is a member of the Risk Management Committee and the General Committee of the Board. He has thirty-three years of experience serving in the Hong Kong Police Force. Mr. WRIGHT joined the then Royal Hong Kong Police Force in 1988 as an inspector of Police and attained the rank of chief superintendent of Police when he reached the prescribed retirement age.

In the early years of his career, Mr. WRIGHT worked in a variety of uniform frontline policing roles such a patrol subunit commander, police tactical unit platoon officer, assistant divisional commander, and a senior staff inspector at Police headquarters. In the late 1990s to early 2000s, Mr. WRIGHT worked in the field of training and professional development before moving to command the Kowloon Internal Investigation Office. In the last ten years of his career Mr. WRIGHT took up a number of command posts, leading up to 1,200 officers, including district commander Marine Outer Waters District, chief superintendent support and district commander, Mong Kok District from 2018 until retirement. Throughout his career, Mr. WRIGHT was frequently recognized and was awarded five commanding officer's commendations, one commissioners' commendation and in the 2021 Hong Kong Special Administrative Region Government honour's list was awarded the Police Meritorious Service Medal ("PMSM").

Mr. WRIGHT graduated from London University School of Oriental and African Studies in 1987 and obtained a Bachelor of Arts, with honours in History and Politics. Committed to lifelong learning, he has continued his learning and has not only completed but also excelled in various trainings including the HKUST Leadership and Public Policy Programme, Ivey Business School – Advanced Public Policy and Management, Stakeholders Engagement in a Volatile Environment and Public Sector Accountability, and University of Michigan – Strategic Innovation.

INDEPENDENT NON-EXECUTIVE DIRECTORS

Mr. CHUNG Kwok Pan, aged 60, has been appointed as an Independent Non-executive Director of the Company since July 2020. He is a member of the Audit Committee, the Remuneration Committee and the Risk Management Committee of the Board. Mr. CHUNG has been appointed as adjunct professor in the department of government and public administration at The Chinese University of Hong Kong ("CUHK") since 1 August 2023 and he has been appointed as adjunct professor at The City University of Hong Kong ("CityU") since 1 September 2023. He has been responsible for the business management of Chungweiming Knitting Factory Limited since early 1988. In early 2022, he formed Hong Kong Carbon Trading Centre ("HKCTC") as the Founder & CEO. HKCTC helps all kinds and sizes of industrial companies in how to reduce the carbon emission in order to help the World's climate change. Mr. CHUNG also has several social positions, including honorary life chairman of Hong Kong Apparel Society Limited, a member of the honorary general committee of The Chinese Manufacturers' Association of Hong Kong, an advisor of New Territories General Chamber of Commerce, chairman of fashion industry training advisory committee, Education Bureau of the Hong Kong Special Administrative Region ("Hong Kong") and a member of carbon market opportunities working group of Financial Services Development Council ("FSDC"). He was also a member of the 5th and 6th Legislative Council of Hong Kong (textile and garment sector), and a member of the 9th Guangdong provincial committee of the Chinese People's Political Consultative Conference in 2005.

Mr. CHUNG obtained a Bachelor's degree in Quantity Surveying from Robert Gordon's Institute of Technology, Scotland (currently known as Robert Gordon University, Aberdeen) in July 1986 and a Master's degree in Business Administration from the University of Stirling, Scotland, United Kingdom in May 1988.

He served as an independent non-executive director of SFund International Holdings Limited (formerly known as Hanbo Enterprises Holdings Limited) (stock code: 1367) from June 2014 to November 2016. He has served as an independent non-executive director of High Fashion International Limited (stock code: 608) since July 2019, an independent non-executive director of Planetree International Development Limited (stock code: 613) since April 2020 and an independent non-executive director of Legendary Group Limited (formerly known as L&A International Holdings Limited) (Stock code: 8195) since June 2021. These companies are listed on The Stock Exchange of Hong Kong Limited.

Mr. GILES William Nicholas, aged 61, has been appointed as an Independent Non-executive Director of the Company since December 2020. He is Chairman of the Remuneration Committee and the Risk Management Committee, and a member of the Audit Committee and the Nomination Committee of the Board. He is a senior consultant with Lee Law Firm. Mr. GILES has over thirty years of extensive experience in practising law as a specialist in large-scale commercial litigation, insolvency work, restructuring and regulatory investigations. Mr. GILES has acted in numerous cases in the High Court and Court of Appeal concerning civil fraud, white-collar crime, financial services, employment, commercial contracts and shareholder disputes. Mr. GILES has also acted as liquidator of more than 70 companies and has served as an independent non-executive director of Blue River Holdings Limited (formerly known as PYI Corporation Limited) (a company listed on the Main Board of the Stock Exchange of Hong Kong Limited, stock code: 498) since February 2021.

Mr. GILES was admitted as a solicitor in England & Wales in 1987 and in Hong Kong in 1990. Prior to that, Mr. GILES had obtained a Bachelor of Laws degree (Hons) from The University of Sheffield in 1984.

Mr. HA Kee Choy Eugene, aged 67, has been appointed as an Independent Non-executive Director of the Company since December 2021. He is a member of the Audit Committee and the Risk Management Committee of the Board. Mr. HA holds a Master's Degree in Business Administration. He is a fellow member of the Association of Chartered Certified Accountants. He possesses over 30 years of experience in the finance and banking industry and acts or/and acted as director of a number of private and listed companies in Hong Kong. He is the director of a certified public accountants corporate practice in Hong Kong.

Mr. HA is currently an independent non-executive director of Touyun Biotech Group Limited (stock code: 1332), which is listed on The Stock Exchange of Hong Kong Limited. He was an independent non-executive director of International Entertainment Corporation (stock code: 1009) from May 2017 to March 2022.

Ms. LIU Hang-so, aged 59, has been appointed as an Independent Non-executive Director of the Company since January 2021. She is a member of the Nomination Committee and the Remuneration Committee of the Board. Ms. LIU is a veteran of the consumer goods sector with a specialty in luxury goods. In addition to her strong retail knowledge covering Greater China, Asia Pacific, USA, Japan, Europe and India, she has deep expertise in government affairs, policy and regulation. Ms. LIU is currently the first president for the strategically important China market of DFS Group Limited ("DFS"). She oversees all of DFS' operations in Mainland China, including the Times DF x DFS Haikou Mission Hills Duty-Free complex (深圳免税xDFS海口 觀瀾湖免税購物城), which was opened in January 2021 by DFS in partnership with Shenzhen Duty Free Group. Prior to joining DFS, she spent 13 years of her career in a leading luxury jeweler DeBeers Forevermark, where she was chief executive officer from 2019 to 2021, which was a global role based out of China. She also worked previously with Boston Consulting Group in Hong Kong, as a vice president for merchandising manager for Louis Vuitton in Hong Kong, and as general manager for LVMH Watches and Jewelry in Taiwan. Ms. LIU obtained a Bachelor of Arts Degree in Liberal Arts and Sciences from University of Illinois at Chicago in 1986.

Mr. LO Kin Ching Joseph, aged 67, has been appointed as an Independent Non-executive Director of the Company since January 2020. He is Chairman of the Audit Committee and a member of the Nomination Committee of the Board. Mr. LO is a chartered certified accountant, fellow member of the Association of Chartered Certified Accountants, United Kingdom, and a certified public accountant, fellow member of the Hong Kong Institute of Certified Public Accountants. He joined Deloitte Touche Tohmatsu ("Deloitte") in 1980 and was a partner since 1988 until his retirement in 2016. He was chairman of Deloitte Hong Kong from 2006 to 2014 and chairman of Deloitte China from 2008 to 2014. He has 40 years of professional experience in providing auditing, financial advisory, restructuring, insolvency, mergers and acquisitions and initial public offering services.

Mr. LO is a member of the Court of the Hong Kong Polytechnic University, a member of the Hospital Governing Committee of MacLehose Medical Rehabilitation Centre, a member of the College Council of Chu Hai College of Higher Education, Hong Kong, a committee member of the Hong Kong Arts Development Council Fund; a director of Hong Kong Design Centre Limited, and a member of the Finance Committee of M+ Museum. He is an independent nonexecutive director of ZA Bank Limited. He served as a member of the Standing Commission on Civil Service Salaries and Conditions of Service, Hong Kong from 2013 to 2019. He was a member of the Committee of Overseers of Wu Yee Sun College, the Chinese University of Hong Kong, a member of 10th and 11th of Hebei Provincial Committee of the Chinese People's Political Consultative Conference ("CPPCC"), an advisor to the China Accounting Standards Committee of the Ministry of Finance of China and a member of the Hospital Governing Committee of Queen Mary Hospital and Tsan Yuk Hospital, Hong Kong. Mr. LO was the chairman and executive director of Bisu **Technology Group International Limited (currently** known as China Carbon Neutral Development Group Limited) (a company listed on the Main Board of The Stock Exchange of Hong Kong Limited, stock code: 1372) from March 2017 to June 2018. He was also an independent non-executive director of Radisson Hospitality AB (a company formerly listed on the Stock Exchange of Stockholm, Sweden) from May 2017 to March 2019.

SENIOR MANAGEMENT

Various businesses and functions of the Company are respectively under the direct responsibilities of the Executive Directors who are regarded as senior management of the Company.

INDEPENDENT AUDITOR'S REPORT

To the Shareholders of Esprit Holdings Limited (incorporated in Bermuda with limited liability)

DISCLAIMER OF OPINION

We were engaged to audit the consolidated financial statements of Esprit Holdings Limited (the "Company") and its subsidiaries (the "Group") set out on pages 45 to 105, which comprise:

- the consolidated balance sheet as at 31 December 2023;
- the consolidated statement of profit or loss for the year then ended;
- the consolidated statement of comprehensive income for the year then ended;
- the consolidated statement of changes in equity for the year then ended;
- the consolidated statement of cash flows for the year then ended; and
- the notes to the consolidated financial statements, comprising material accounting policy information and other explanatory information.

We do not express an opinion on the consolidated financial statements of the Group for the year ended 31 December 2023. Because of the significance of the matters described in the Basis for Disclaimer of Opinion section of our report, we have not been able to obtain sufficient appropriate audit evidence to provide a basis for an audit opinion on these consolidated financial statements. In all other respects, in our opinion the consolidated financial statements have been properly prepared in compliance with the disclosure requirements of the Hong Kong Companies Ordinance.

BASIS FOR DISCLAIMER OF OPINION

Scope limitation relating to appropriateness of the going concern basis of accounting

As disclosed in Note 1.2 to the consolidated financial statements, the Group reported a net loss attributable to shareholders of the Company of HK\$2,339 million and a net cash outflow of HK\$1,596 million during the year ended 31 December 2023, while the Group's cash, bank balances and deposits amounted to HK\$435 million as at 31 December 2023. The Group is experiencing recurring losses and challenging retail conditions in Europe, including weak consumer sentiment, inflationary concerns, declining sales, and increasing cost and liquidity pressures. The Group has decided to voluntarily apply for the commencement of

insolvency proceeding in respect of an indirect whollyowned subsidiary of the Company in Switzerland and the insolvency filing was made in March 2024.

The above conditions, together with other matters described in Note 1.2 to the consolidated financial statements, indicate that a material uncertainty exists which may cast significant doubt about the Group's ability to continue as a going concern.

In view of such circumstances, the Board of Directors of the Company (the "Board") is in the process of implementing a number of plans and measures to improve the Group's liquidity and financial position which are set out in Note 1.2 to the consolidated financial statements. The Board has reviewed a cash flow forecast (the "Cash Flow Forecast") prepared by management covering a period of twelve months from 31 December 2023, which take into account these plans and measures. Based on such assessment. assuming the plans and measures can be successfully implemented as scheduled notwithstanding the inherent uncertainties associated with the outcome of these plans and measures, the Board is of the opinion that the Group will have sufficient working capital to meet its financial obligations as and when they fall due within twelve months from 31 December 2023 and therefore, it is appropriate to prepare the consolidated financial statements on a going concern basis.

The appropriateness of the consolidated financial statements prepared on a going concern basis depends whether those plans and measures as set out in Note 1.2 can be successfully implemented. These measures include among others that (1) the Board will consider conducting further equity fund raising such as share placements, rights issues or other methods described in Note 1.2 as the "Equity Fund Raising" and (2) the Group will continue to actively implement plans and measures to control operational and administrative costs through various means described more fully in Note 1.2 as the "Restructuring Plan".

In respect of the "Equity Fund Raising", we were advised by management that such fund raising measures are still at a preliminary stage and no firm fund raising plan has been submitted to the Board for consideration. Accordingly, we were unable to obtain sufficient appropriate audit evidence that we considered necessary to evaluate the Group's ability to raise on a timely basis additional funding to the extent necessary based on the Cash Flow Forecasts.

In respect of the "Restructuring Plan", management was unable to provide us with sufficient information about the details of the Restructuring Plan including the detailed timetable and actions to be carried out, the detailed analyses and estimates of the costs of implementing the relevant actions as well as detailed estimates of the resulting cost savings. Accordingly, we were unable to obtain sufficient appropriate audit evidence that we considered necessary to evaluate the Group's ability to reduce operating and administrative costs to the desired level within the period planned in the Cash Flow Forecast.

In view of the above scope limitation, there were no other alternative procedures that we could perform to satisfy ourselves that the Group would be able to implement its plans and measures, as a result, we were unable to obtain sufficient appropriate evidence we considered necessary to conclude whether the use of the going concern basis of accounting to prepare the consolidated financial statements is appropriate.

Should the Group fail to achieve the abovementioned plans and measures, it might not be able to continue to operate as a going concern, and adjustments would have to be made to write down the carrying values of the Group's assets to their recoverable amounts, to provide for any further liabilities which might arise and to reclassify non-current assets and non-current liabilities as current assets and current liabilities. The effects of these adjustments have not been reflected in the consolidated financial statements.

RESPONSIBILITIES OF DIRECTORS AND THE AUDIT COMMITTEE FOR THE CONSOLIDATED FINANCIAL STATEMENTS

The Directors of the Company are responsible for the preparation of the consolidated financial statements that give a true and fair view in accordance with IFRS Accounting Standards and the disclosure requirements of the Hong Kong Companies Ordinance, and for such internal control as the Directors determine is necessary to enable the preparation of consolidated financial statements that are free from material misstatement, whether due to fraud or error.

In preparing the consolidated financial statements, the Directors are responsible for assessing the Group's ability to continue as a going concern, disclosing, as applicable, matters related to going concern and using the going concern basis of accounting unless the Directors either intend to liquidate the Group or to cease operations, or have no realistic alternative but to do so.

The Audit Committee is responsible for overseeing the Group's financial reporting process.

AUDITOR'S RESPONSIBILITIES FOR THE AUDIT OF THE CONSOLIDATED FINANCIAL STATEMENTS

Our responsibility is to conduct an audit of the Group's consolidated financial statements in accordance with International Standards on Auditing and to issue an auditor's report. We report solely to you, as a body, in accordance with Section 90 of the Companies Act 1981 of Bermuda, and for no other purpose. We do not assume responsibility towards or accept liability to any other person for the contents of this report. However, because of the matters described in the Basis for Disclaimer of Opinion section of our report, we were not able to obtain sufficient appropriate audit evidence to provide a basis for an audit opinion on these consolidated financial statements.

We are independent of the Group in accordance with the International Code of Ethics for Professional Accountants (including International Independence Standards) issued by the International Ethics Standards Board for Accountants ("IESBA Code"), and we have fulfilled our other ethical responsibilities in accordance with the IESBA Code.

The engagement partner on the audit resulting in this independent auditor's report is Mr. Chan Sung Lai, Arthur.

PricewaterhouseCoopers
Certified Public Accountants

Hong Kong, 27 March 2024

CONSOLIDATED FINANCIAL STATEMENTS

CONSOLIDATED STATEMENT OF PROFIT OR LOSS

HK\$ million	Notes	For the year ended 31 December 2023	For the year ended 31 December 2022
Revenue	2.2	5,912	7,063
Cost of purchases		(3,404)	(4,185)
Gross profit		2,508	2,878
Staff costs	2.3.2	(1,281)	(1,150)
Occupancy costs		(317)	(287)
Logistics expenses		(469)	(496)
Marketing and advertising expenses		(596)	(503)
Depreciation of property, plant and equipment	2.6.2	(109)	(102)
Depreciation of right-of-use assets	2.3.3	(557)	(569)
Impairment loss on property, plant and equipment	2.6.2	(15)	(3)
Impairment loss on right-of-use assets	2.3.4	(344)	(65)
Impairment loss on trademarks	2.3.5	(396)	-
Impairment loss on goodwill	2.3.6	(61)	-
(Provision)/write-back of provision for inventories, net	2.3.1	(66)	296
(Provision)/write-back of provision for impairment of trade debtors, net	2.7.2	(64)	25
Other operating costs	2.3.7	(780)	(666)
Operating loss		(2,547)	(642)
Share of losses from a joint venture	2.6.5	(4)	(1)
Interest income		14	5
Finance costs	2.3.8	(46)	(45)
Loss before taxation		(2,583)	(683)
Taxation	2.4	244	19
Loss attributable to shareholders of the Company		(2,339)	(664)
		For the year ended 31 December 2023	For the year ended 31 December 2022
Basic and diluted loss per share	4.3	HK\$(0.83)	HK\$(0.23)

The above consolidated statement of profit or loss should be read in conjunction with the accompanying notes.

CONSOLIDATED STATEMENT OF COMPREHENSIVE INCOME

HK\$ million	Notes	For the year ended 31 December 2023	For the year ended 31 December 2022
Loss attributable to shareholders of the Company		(2,339)	(664)
Other comprehensive income			
Item that will not be reclassified to profit or loss:			
Remeasurements of retirement defined benefit obligations, net of tax	2.9.3	(7)	13
		(7)	13
Items that may be reclassified subsequently to profit or loss:			
Foreign exchange translation gains/(losses)		77	(231)
		77	(231)
Total comprehensive loss for the year attributable to shareholders of the Company, net of tax		(2,269)	(882)

The above consolidated statement of comprehensive income should be read in conjunction with the accompanying notes.

CONSOLIDATED BALANCE SHEET

HK\$ million	Notes	As at 31 December 2023	As at 31 December 2022
Non-current assets			
Intangible assets	2.6.1	1,296	1,595
Property, plant and equipment	2.6.2	177	317
Right-of-use assets	2.6.3	1,280	1,630
Financial assets at fair value through profit or loss	2.6.4	3	3
Interest in a joint venture	2.6.5	47	2
Debtors, deposits and prepayments	2.6.6	344	365
Deferred tax assets	2.5.1	27	62
		3,174	3,974
Current assets			
Inventories	2.7.1	1,301	1,777
Debtors, deposits and prepayments	2.7.2	832	884
Tax receivable		20	18
Cash, bank balances and deposits	2.7.3	435	2,012
		2,588	4,691
TOTAL ASSETS		5,762	8,665
Current liabilities			
Creditors and accrued charges	2.8.1	1,307	1,612
Lease liabilities	2.8.2	766	474
Provisions	2.8.3	175	145
Tax payable		235	229
		2,483	2,460
Net current assets		105	2,231
Total assets less current liabilities		3,279	6,205
F			
Equity Share capital	2.10.1	283	283
Reserves	2.10.1	1,683	3,952
reserves		1,966	4,235
		1,900	7,233
Non-current liabilities			
Lease liabilities	2.9.2	1,189	1,578
Retirement defined benefit obligations	2.9.3	11	5
Deferred tax liabilities	2.5.1	113	387
		1,313	1,970
TOTAL LIABILITIES		3,796	4,430
TOTAL COUNTY AND LIABILITIES		E 760	0.665
TOTAL EQUITY AND LIABILITIES		5,762	8,665

The above consolidated balance sheet should be read in conjunction with the accompanying notes.

Approved by the Board of Directors on 27 March 2024:

CONSOLIDATED STATEMENT OF CHANGES IN EQUITY

HK\$ million	Share capital	Share premium	Employee share-based payment reserve	Remeasurements of retirement defined benefit obligations	Contributed surplus	Translation reserve	Capital reserve	Accumulated losses	Total Equity
At 31 December 2022	283	8,583	902	16	7	453	1	(6,010)	4,235
Exchange translation	-	-	-	-	-	77	-	-	77
Remeasurements of retirement defined benefit obligations (note 2.9.3)	-	-	-	(7)	-	-	-	-	(7)
Loss attributable to shareholders of the Company	-	-	-	-	-	-	-	(2,339)	(2,339)
Total comprehensive income, net of tax	-	-	-	(7)	-	77	-	(2,339)	(2,269)
At 31 December 2023	283	8,583	902	9	7	530	1	(8,349)	1,966
HK\$ million	Share capital	Share premium	Employee share-based payment reserve	Remeasurements of retirement defined benefit obligations	Contributed surplus	Translation reserve	Capital reserve	Accumulated losses	Total Equity
At 31 December 2021	283	8,583	902	3	7	684	1	(5,346)	5,117
Exchange translation	-	-	-	-	-	(231)	-	-	(231)
Remeasurements of retirement defined benefit obligations (note 2.9.3)		_	-	13			_		
Loss attributable to shareholders of the Company									13
Total comprehensive income not of tay		-	-	-			_	(664)	13 (664)
Total comprehensive income, net of tax		-	-	- 13	<u> </u>	(231)	-	(664) (664)	
At 31 December 2022	283	8,583	902		- - 7	(231)	- - 1		(664)

The above consolidated statement of changes in equity should be read in conjunction with the accompanying notes.

CONSOLIDATED STATEMENT OF CASH FLOWS

HK\$ million	Notes	For the year ended 31 December 2023	For the year ended 31 December 2022
Cash (used in)/flows from operating activities			
Cash (used in)/generated from operations	2.11	(754)	235
Overseas tax (paid)/refund, net		(6)	4
Interest on lease liabilities paid	2.11	(44)	(40)
Net cash (used in)/generated from operating activities		(804)	199
Cash flows from investing activities			
Purchase of intangible assets, property, plant and equipment		(101)	(86)
Proceeds from disposal of plant and equipment	2.11	2	1
Capital injection into joint venture		(2)	(3)
Loan to joint venture		(47)	-
Interest received		14	5
Net cash used in investing activities		(134)	(83)
Cash flows from financing activities			
Repayment of lease liabilities	2.11	(658)	(669)
Interest paid			(4)
Net cash used in financing activities		(658)	(673)
Net decrease in cash and cash equivalents		(1,596)	(557)
Cash and cash equivalents at beginning of year		2,011	2,648
Effect of change in exchange rates		19	(80)
Cash and cash equivalents at end of year		434	2,011
Analysis of balances of cash and cash equivalents			
Bank balances and cash		389	1,700
Bank deposits		46	312
Cash, bank balances and deposits	2.7.3	435	2,012
Less: bank deposits with maturities of more than three months		(1)	(1)
		434	2,011

For the year ended 31 December 2023, the total cash outflow for leases amounted to HK\$740 million (for the year ended 31 December 2022: HK\$727 million) comprising variable lease payments (included in occupancy costs) of HK\$38 million not included in the measurement of lease liabilities (for the year ended 31 December 2022: HK\$18 million).

The above consolidated statement of cash flows should be read in conjunction with the accompanying notes.

NOTES TO THE CONSOLIDATED FINANCIAL STATEMENTS

1. GENERAL INFORMATION

1.1. Group structure

Esprit Holdings Limited (the "Company") and its subsidiaries (together the "Group") are principally engaged in retail and wholesale distribution and licensing of quality fashion and non-apparel products designed under its own internationally renowned ESPRIT brand name. The Company is the ultimate parent of the Group.

The Company is a limited liability company incorporated in Bermuda. The registered address is Clarendon House, Church Street, Hamilton HM 11, Bermuda. The Company has its primary listing on The Stock Exchange of Hong Kong Limited (stock code: 00330).

These consolidated financial statements are presented in millions of Hong Kong Dollars, unless otherwise stated.

These consolidated financial statements have been approved for issue by the Board of Directors on 27 March 2024.

Please refer to note 7 for the principal subsidiaries.

1.2. Basis of the preparation

1.2.1. Going Concern

During the year ended 31 December 2023, the Group recorded a net loss attributable to shareholders of the Company of HK\$2,339 million and a net cash outflow of HK\$1,596 million. Whilst the Group had net current assets of HK\$105 million and no interest-bearing external borrowings as at 31 December 2023, its cash, bank balances and deposits amounted to HK\$435 million only as at the same date. The Group is experiencing recurring losses and challenging retail conditions in Europe, including weak consumer sentiment, inflationary concerns, declining sales, and increasing cost and liquidity pressures. The Group has decided to voluntarily apply for the commencement of insolvency proceeding in respect of an indirect wholly-owned subsidiary of the Company in Switzerland and the insolvency filing was made in March 2024.

In view of such circumstances, in assessing whether the Group will have sufficient financial resources to continue as a going concern, Management has carefully considered the current and anticipated future liquidity of the Group, as well as the Group's ability to achieve positive cash flows from operations in the short and long terms.

1. GENERAL INFORMATION (CONTINUED)

1.2. Basis of the preparation (Continued)

1.2.1. Going Concern (Continued)

In order to improve the liquidity and to ensure sufficient financing for future business development, the Group is in the process of implementing the following plans and measures:

- The Board will consider improving the financial position of the Group and enlarging the capital base of the Company by conducting further fund-raising exercises, such as share placements, rights issues, or other methods, when necessary (the "Equity Fund Raising").
- 2. The Group continues to actively implement plans and measures to control operational and administrative costs through various channels, including but not limited to (i) optimizing and adjusting human resources; (ii) reorganizing the structure of each segment to cut non-profitable operations; (iii) streamlining logistics operations through human resources consolidation and productivity optimization via distribution center efficiency enhancement; and (iv) restraining capital expenditures, among others (the "Restructuring Plan").
- 3. The Group is committed to implementing plans and measures which prioritizes improving sales performance through strategic expansion into new markets, acquiring new wholesale customers, and actively exploring opportunities in overseas markets like the United States, with the aim of driving robust sales growth and fostering enduring sustainability for the business (the "Business Expansion Plan").
- The Group continues to enhance its stringent cash flow management, expedite the collection of receivables, and achieving better payment terms with trade vendors (the "Stringent Cash Flow Management").

The Board has reviewed the Group's cash flow forecast prepared by Management covering a period of twelve months from 31 December 2023 (the "Cash Flow Forecast"). After considering the plans and measures outlined above, the Board is of the opinion that the Group will have sufficient working capital to meet its financial obligations as and when they fall due within twelve months from 31 December 2023. The Board is therefore of the opinion that it is appropriate to prepare the consolidated financial statements on a going concern basis.

Notwithstanding the above, a significant uncertainty exists regarding the Group's ability to achieve its plans and measures as described above. The Group's ability to continue as a going concern would depend on the successful execution and completion of the Equity Fund Raising, Restructuring Plan, Business Expansion Plan and Stringent Cash Flow Management (collectively the "Plans and Measures"), all of which aim to provide the Group with adequate operating cash flows and additional equity funds to settle existing financial obligations, commitments, and future operating and capital expenditures.

Should the Group fail to achieve the abovementioned Plans and Measures, it might not be able to continue operate as a going concern, and adjustments would have to be made to the consolidated financial statements to adjust the value of the Group's assets to their recoverable amounts, to provide for any further liabilities which might arise and to reclassify non-current assets and liabilities as current assets and liabilities, respectively. The effect of these adjustments had not been reflected on these consolidated financial statements.

1. GENERAL INFORMATION (CONTINUED)

1.3. Compliance with IFRS and HKCO

The consolidated financial statements of the Group have been prepared in accordance with International Financial Reporting Standards ("IFRS") issued by the International Accounting Standards Board and interpretations issued by the IFRS Interpretations Committee applicable to companies reporting under IFRS and the disclosure requirements of the Hong Kong Companies Ordinance (Chapter 622 of the Laws of Hong Kong) ("HKCO").

1.4. Historical cost convention

The consolidated financial statements of the Group have been prepared on a historical cost basis, except for the following:

- certain financial assets and liabilities, and
- defined benefit pension plans plan assets measured at fair value.

1.5. Amended standards and interpretations adopted by the Group

During the year ended 31 December 2023, the Group has adopted the following accounting standards and amendments effective for the Group's reporting period beginning on 1 January 2023:

Adopted	Effective date	New standards or amendments
IFRS 17 and IFRS 17 (Amendments)	1 January 2023	IFRS 17 Insurance Contracts and Amendments to IFRS 17 Insurance Contracts
IAS 1 (Amendments)	1 January 2023	Disclosure of Accounting Policies (Amendments to IAS 1 and IFRS Practice Statement 2)
IAS 8 (Amendments)	1 January 2023	Definition of Accounting Estimates
IAS 12 (Amendments)	1 January 2023	Deferred Tax related to Assets and Liabilities arising from a Single Transaction
IAS 12 (Amendments)	1 January 2023	International Tax Reform – Pillar Two Model Rules

These amendments listed above did not result in any material impact on the Group's consolidated financial statements.

1. GENERAL INFORMATION (CONTINUED)

1.6. New standards and interpretations not yet adopted by the Group

Not early adopted	Effective for accounting periods beginning on or after	New standards or amendments
IFRS 10 and IAS 28 (Amendments)	A date to be determined by IASB	Sale or Contribution of Assets between an Investor and its Associate or Joint Venture
IFRS 16	1 January 2024	Lease Liability in a Sale and Leaseback
IAS 1 (Amendments)	1 January 2024	Non-Current Liabilities with Covenants
IAS 1 (Amendments)	1 January 2024	Classification of Liabilities as Current or Non-current
IAS 7 and IFRS 7 (Amendments)	1 January 2024	Supplier Finance Arrangements
IAS 21 (Amendments)	1 January 2025	Lack of Exchangeability

These standards and interpretations listed above have been published that are not mandatory for the year ended 31 December 2023 and have not been early adopted by the Group. These standards and interpretations are not expected to have a material impact on the Group in the future reporting periods and on foreseeable future transactions.

2. PERFORMANCE FOR THE YEAR

2.1 Segment information

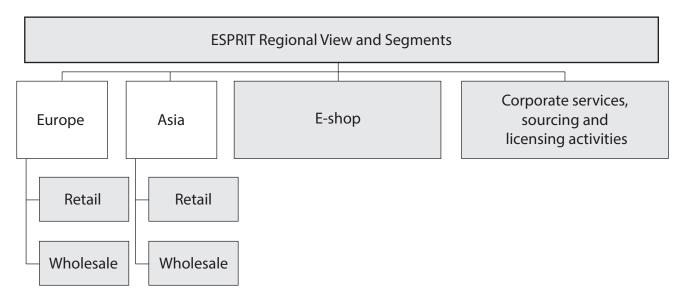
The Group is principally engaged in retail and wholesale distribution and licensing of quality fashion and non-apparel products designed under its own internationally-known ESPRIT brand name in Europe, Asia, America and via E-shop platforms.

The Group has identified segments for internal and external reporting based on the regional structure of the Group and on the basis of the sales channel.

Operating segments are reported in a manner consistent with the internal management reports provided to the chief operating decision-maker. The chief operating decision-maker who is responsible for assessing performance and allocating resources for the reporting segments has been identified as the Executive Directors of the Company.

2.1. Segment information (Continued)

The operating segments are on a regional level in Europe, Asia as well as E-shop and corporate services, sourcing and licensing activities on a global level. Operating segment for Europe has included America. The regions have been separated into retail and wholesale channel.



Inter-segment transactions are entered into under the normal commercial terms and conditions that would also be available to third parties.

2.1. Segment information (Continued)

For the year ended 31 December 2023

	Europe ⁴	Asia	E-shop	Corporate services, sourcing, licensing and others	Group
	HK\$ million	HK\$ million	HK\$ million	HK\$ million	HK\$ million
Total revenue					
Retail	1,500	1	_	_	1,501
Wholesale	2,097	5	_	-	2,102
E-shop	-	-	2,184	-	2,184
Licensing and others	_	-	-	3,054	3,054
Total	3,597	6	2,184	3,054	8,841
Inter-segment revenue	-	_	_	(2,929)	(2,929)
Revenue from external customers					
Retail	1,500	1	-	-	1,501
Wholesale	2,097	5	_	_	2,102
E-shop	_	_	2,184	-	2,184
Licensing and others	_	_	_	125	125
Total	3,597	6	2,184	125	5,912
Operating (loss)/profit					
Retail	(990)	(43)	-	-	(1,033)
Wholesale	81	4	-	-	85
E-shop	-	-	(197)	-	(197)
Licensing and others	_	-	-	(1,402)	(1,402)
Total	(909)	(39)	(197)	(1,402)	(2,547)
Share of losses from a joint venture					(4)
Interest income					14
Finance costs					(46)
Loss before taxation					(2,583)
Depreciation ¹					
Retail	(373)	(13)	_	_	(386)
Wholesale	(31)	_	_	_	(31)
E-shop	_	_	(54)	_	(54)
Licensing and others	-	_	_	(195)	(195)
Total	(404)	(13)	(54)	(195)	(666)
Impairment loss ²					
Retail	(359)	-	-	-	(359)
Licensing and others	_	-	-	(457)	(457)
Total	(359)	-	-	(457)	(816)
Capital expenditure ³					
Retail	(10)	(5)	-	-	(15)
Wholesale	(11)	(20)	_	_	(31)
E-shop	_	-	(23)	_	(23)
Licensing and others	-	-	-	(34)	(34)
Total	(21)	(25)	(23)	(34)	(103)

Depreciation includes depreciation of property, plant and equipment and right-of-use assets.

² Impairment loss relates to impairment loss on trademarks, goodwill, property, plant and equipment and right-of-use assets.

Capital expenditure includes property, plant and equipment, intangible assets and investment in a joint venture.

Figures for North America have not been separated out due to the region's limited financial contribution to the Group as the market is in the early stage of development.

2.1. Segment information (Continued)

For the year ended 31 December 2022

	Europe	Asia	E-shop	Corporate services, sourcing, licensing and others	Group
	HK\$ million	HK\$ million	HK\$ million	HK\$ million	HK\$ million
Total revenue				11114	
Retail	1,744	1	_	_	1,745
Wholesale	2,639			_	2,639
E-shop		_	2,558	_	2,558
Licensing and others		_		3,622	3,622
Total	4,383	1	2,558	3,622	10,564
Inter-segment revenue		_		(3,501)	(3,501)
Revenue from external customers					
Retail	1,744	1	_	_	1,745
Wholesale	2,639	_	_	_	2,639
E-shop			2,558		2,558
Licensing and others			_	121	121
Total	4,383	1	2,558	121	7,063
Operating (loss)/profit					-
Retail	(371)	(19)	_	_	(390)
Wholesale	318	_			318
E-shop			(33)		(33)
Licensing and others	_	_	_	(537)	(537)
Total	(53)	(19)	(33)	(537)	(642)
Share of losses from a joint venture					(1)
Interest income					5
Finance costs					(45)
Loss before taxation				·	(683)
Depreciation ¹					
Retail	(409)	(8)	_		(417)
Wholesale	(27)	_	_		(27)
E-shop			(50)		(50)
Licensing and others		_		(177)	(177)
Total	(436)	(8)	(50)	(177)	(671)
Impairment loss ²					
Retail	(68)				(68)
Total	(68)	_	_	_	(68)
Capital expenditure ³					
Retail	(8)	(6)	_	_	(14)
Wholesale	(6)	(8)	_	_	(14)
E-shop		_	(28)	_	(28)
Licensing and others	_	-	_	(33)	(33)
Total	(14)	(14)	(28)	(33)	(89)

Depreciation includes depreciation of property, plant and equipment and right-of-use assets.

² Impairment loss relates to impairment loss on property, plant and equipment and right-of-use assets.

³ Capital expenditure includes property, plant and equipment, intangible assets and investment in a joint venture.

2.1. Segment information (Continued)

Non-current assets other than deferred tax assets and financial instruments are located in the following countries:

HK\$ million	As at 31 December 2023	As at 31 December 2022
Hong Kong	31	38
Germany	703	836
Other countries ¹	2,019	2,668
Total	2,753	3,542

Non-current assets located in other countries include intangible assets of HK\$1,296 million (31 December 2022: HK\$1,595 million). Other countries mainly include the United States, Switzerland, Austria, Netherlands and Belgium.

2.2. Revenue

HK\$ million	For the year ended 31 December 2023	For the year ended 31 December 2022
Retail and Wholesale		
Europe	3,597	4,383
Asia	6	1
E-shop	2,184	2,558
Licensing and others	125	121
Revenue from external customers total	5,912	7,063

Revenue from external customers is attributed to the following countries or regions based on the location in which the sales originated:

HK\$ million	For the year ended 31 December 2023	For the year ended 31 December 2022
Retail and Wholesale		
Germany	1,832	2,254
Benelux	497	569
Switzerland	319	399
France	259	331
Austria	250	307
Spain	134	155
Finland	102	122
Italy	81	81
Sweden	47	70
Poland	37	37
United Kingdom	17	35
Denmark	14	21
Others (Note)	8	2
Europe total	3,597	4,383
Hong Kong and South Korea	6	1
Asia total	6	1
Retail and Wholesale total	3,603	4,384
E-shop		
Germany	1,177	1,392
Benelux	309	376
France	115	144
Switzerland	206	213
Austria	146	167
Denmark	26	29
United Kingdom	26	43
Poland	58	51
Sweden	22	30
Czech Republic	28	35
Finland	17	18
Spain	15	15
Italy	14	20
Others	25	25
E-shop total	2,184	2,558
Licensing and others		
Germany	65	60
Others	60	61
Licensing and others total	125	121
Revenue total	5,912	7,063

Note: Others under Europe include revenue from other countries mainly the United Sates.

2.3. Major profit or loss items

The Group has identified a number of items which are material due to the significance of their nature and/or amount. These are listed separately here to provide a better understanding of the financial performance of the Group.

2.3.1. Provision/(write-back of provision) for inventories, net

The net realizable value test on inventories was performed at balance sheet date. During the year ended 31 December 2023, we have recognized a net provision on inventories. Write-downs and reversals are included in write-back of provision for inventories, net; other inventory expenses are directly shown as "cost of purchases" in the statement of profit or loss.

HK\$ million	For the year ended 31 December 2023	For the year ended 31 December 2022
Provision/(write-back of provision) for inventories, net	66	(296)

Note: The Group has set up standardized write-downs according to group accounting policy (for the year ended 31 December 2022 the group recognized a net write-back of provision of inventories of HK\$289 million due to the fading effects of the COVID-19 pandemic (the "Pandemic") in major markets where the Group operates in).

2.3.2. Staff costs

HK\$ million	For the year ended 31 December 2023	For the year ended 31 December 2022
Salaries and wages	962	877
Severance payments	9	30
Social security costs and other staff costs	289	226
Pensions costs of defined contribution plans ¹	17	13
Pensions costs of defined benefit plan (note 2.9.3)	4	4
Total staff costs	1,281	1,150

Defined contribution plan in Hong Kong

The Group principally participates in defined contribution plans. In Hong Kong, the Group participates in the Mandatory Provident Fund Scheme operated by HSBC Provident Fund Trustee (Hong Kong) Limited. For the year ended 31 December 2023, contributions at a fixed rate of 5.0% (for the year ended 31 December 2022: 5.0%) of the employee's relevant income, subject to a cap of monthly relevant income of HK\$30,000 (for the year ended 31 December 2022: HK\$30,000) per employee, are made to the scheme and are vested immediately. The Group also operates several defined contribution retirement plans for its overseas subsidiaries and pays contributions to publicly or privately administered pension plans on a mandatory, contractual or voluntary basis. Contributions to the schemes by the Group and employees are calculated at fixed percentages of employees' basic salaries or at agreed fixed amounts. Under the defined contribution scheme in some countries, where employees leave the scheme prior to the full vesting of the employer's contributions, the amount of forfeited contributions is used to reduce the contributions payable by the Group. During the year ended 31 December 2023, the Group did not have any contributions forfeited in accordance with the schemes' rules (for the year ended 31 December 2022: nil) which have been applied towards the contributions payable by the Group.

2.3.3. Depreciation of right-of-use assets

The consolidated statement of profit or loss comprised the following depreciation charges relating to leases:

HK\$ million	For the year ended 31 December 2023	For the year ended 31 December 2022
Depreciation of right-of-use assets		
Buildings	552	565
Motor vehicles	5	4
Total depreciation of right-of-use assets	557	569

2.3.4. Impairment loss on right-of-use assets

The Group completed an impairment test in accordance with IAS 36 "Impairment of Assets" for its right-of-use assets by comparing the recoverable amount of the cash-generating unit ("CGU") (individual stores) to its carrying amount as at 31 December 2023. For the recoverable amount the higher of the value in use or the fair value less costs to sell has been used and calculated as follows:

The value-in-use valuation uses cash flow projections based on financial estimates covering periods that are aligned to the lease terms. The estimated value in use of the CGU by retail store was determined using pre-tax discount rates of 12.5%-19.6% (2022: 11.9%-18.9%) which represent country-specific rates.

2.3. Major profit or loss items (Continued)

2.3.4. Impairment loss on right-of-use assets (Continued)

The impairment loss attributable to the individual CGUs was allocated to the assets in the CGU on a pro rata basis based on the carrying amount of each asset in the CGU but only to the highest of its fair value less cost of disposal, value in use and zero.

For the fair value less cost of disposal valuation, as no quoted prices exists, fair value square meter prices less cost of disposal was assessed by discounting asset-specific market rents for remaining contracts duration with consideration of specific incremental borrowing rates. The discount rates used ("incremental borrowing rates") are time- and country-specific and range between 3.8% – 6.1%. Prevailing market rent and incremental borrowing rate are predominantly assessed on external sources or latest contracts in place.

Total impairment loss recognized for the year ended 31 December 2023 amounted to HK\$344 million (for the year ended 31 December 2022: HK\$65 million) and is included in "impairment loss on right-of-use assets".

HK\$ million	Recoverable amount	Carrying amount	Impairment loss for the year ended 31 December 2023
Impairment loss on right-of-use assets	1,280	1,624	(344)

HK\$ million	Recoverable amount	Carrying amount	Impairment loss for the year ended 31 December 2022
Impairment loss on right-of-use assets	1,630	1,695	(65)

2.3.5. Impairment loss on trademarks

In accordance with IAS 36 "Impairment of Assets", the Group completed its annual impairment test for Esprit trademarks by comparing the recoverable amount of the CGU (the Group product line) to its carrying amount as at 31 December 2023. The Group conducted an impairment assessment of the Esprit trademarks as based on the relief from royalty method. The valuation uses cash flow projections based on financial estimates covering a five-year period, expected royalty rates deriving from the Esprit trademarks of 4.0% (2022: 4.0%) and a pre-tax discount rate of 17.4-18.1% (2022: 17.3-18.8%). The cash flows beyond the five-year period are extrapolated using a steady zero growth rate.

For the cash flow projections, the management has set up a rather prudent plan which assumes a difficult market environment for the retail business and a challenging but manageable plan for wholesale and e-com business. The management is optimistic that future economic conditions may improve in comparison to the reported period 2023, which provides opportunities for revenue growth for the Group.

The impairment assessment resulted in an impairment loss of HK\$396 million on Esprit's trademarks.

HK\$ million	Recoverable amount ¹	Carrying amount ¹	Impairment
Trademarks	1,141	1,537	(396)

Amounts after conversion into HK Dollar. The original currencies of the trademarks are in US Dollar and Euro.

2.3. Major profit or loss items (Continued)

2.3.6. Impairment loss on goodwill for Switzerland and Italy

In accordance with IAS 36 "Impairment of Assets", the Group completed its annual impairment test for goodwill allocated to the Group's CGU comprising the entities in Switzerland and Italy by comparing their recoverable amount to their carrying amount as at the date of the balance sheet.

For the purpose of impairment testing, goodwill acquired in a business combination is allocated to each CGU, or groups of CGUs, that is expected to benefit from the synergies of the combination. Each unit or group of units to which the goodwill is allocated represents the lowest level within the Group at which the goodwill is monitored for internal management purposes. The recoverable amount of the CGU is determined based on a value in use calculation.

The key assumptions used in the estimation of the value in use are set out below. These key assumptions are based on historical data and include management's assumptions of future trends in the relevant industry.

Switzerland and Italy CGU

	As at 31 December 2023	As at 31 December 2022
Discount rate (pre-tax)	13.06%-17.91%	12.73%-14.60%
Projected EBITDA ¹ - margin	19.94%	32.70%
CAGR ²	6.83%	4.45%

- Earnings before interest, taxes, depreciation and amortization ("EBITDA").
- ² Compound annual growth rate

The pre-tax discount rate is estimated based on the rate of government bonds issued by the government in the relevant markets and in the same currency as the cash flows, adjusted for a risk premium to reflect both the increased risk of investing in equities generally and the systematic risk of the specific CGU.

The cash flow projections included specific estimates for five years and a zero terminal growth rate (2022: 0%).

Revenue growth was projected taking into account the general market conditions. Budgeted EBITDA was based on expectations of future outcomes taking into account past results and future expectations.

Regarding goodwill allocated to the CGU Switzerland and Italy in the amount of HK\$61 million (2022: HK\$56 million), the estimated recoverable amount (value in use) of the CGU fell below the carrying amount by the following values:

HK\$ million	Recoverable amount of CGU ¹	Carrying amount of CGU ¹	Impairment Goodwill
CGU Switzerland and Italy	238	350	(61)

Amounts after conversion into HK\$. The original currency of the goodwill is in Swiss Francs.

Since the carrying amount of the CGU Switzerland and Italy was determined to be higher than its recoverable amount, the impairment loss was fully allocated to goodwill and included in "impairment loss on goodwill". Total impairment loss on goodwill amounted to HK\$61 million (2022: nil).

2.3.7. Other operating costs

HK\$ million	For the year ended 31 December 2023	For the year ended 31 December 2022
Information technology expenses	323	286
Provision/(write-back of provision) for restructuring (Note 1)	36	(6)
Net foreign exchange translation (gains)/losses	(51)	48
Legal and professional fees	21	52
Packaging, postage and distribution	31	42
Travelling-related expenses	64	27
Samples	43	34
Insurance	24	24
Telecommunications	12	11
Government grants (Note 2)	_	(37)
Audit fee	17	16
Bank charge and transaction fees	25	30
Amortization of intangible assets	31	43
Repair and maintenance	27	26
Loss on disposal of property, plant and equipment	-	4
Loss on the change of fair value of financial assets	-	1
Others	177	65
Total other operating costs	780	666

2.3. Major profit or loss items (Continued)

2.3.7. Other operating costs (Continued)

Note 1: The provision for restructuring is relating mainly to staff costs.

Note 2: These grants relate to government grants for fixed costs such as rental expenses, salaries and social security costs in respect of the Pandemic relief measures. The grants for salaries were netted with staff costs. The grants for fixed costs were shown as other operating income. The government grants are linked to conditions that have to be fulfilled to receive the funds and there is sufficient likelihood that those conditions can be fulfilled.

2.3.8. Finance costs

44	40
-	1
2	4
46	45
	- 2

2.4. Taxation

Amount recognized in the consolidated statement of profit or loss:

HK\$ million	For the year ended 31 December 2023	For the year ended 31 December 2022
Current tax		
Overseas tax		
Provision for the current year	_	2
Over-provision in prior years	-	(5)
	-	(3)
Deferred tax		
Other origination and temporary differences	(244)	(16)
Total tax credit	(244)	(19)

For the year ended 31 December 2023, Hong Kong profits tax is calculated at 16.5% (for the year ended 31 December 2022: 16.5%) on the estimated assessable profit for the year, net of tax losses carried forward, if applicable.

Overseas (outside of Hong Kong) taxation has been calculated on the estimated assessable profit for the year ended 31 December 2023 at the rates of taxation prevailing in the countries in which the Group companies operate, net of tax losses carried forward, if applicable.

2.5. Reconciliation of effective tax rate

The tax on the Group's loss before taxation differs from the theoretical amount that would arise using the weighted average tax rate applicable to profits of the Group's subsidiaries. The effective tax rate for the year ended 31 December 2023 was 9.4 % (for the year ended 31 December 2022: 2.8 %).

HK\$ million	For the year ended 31 December 2023	For the year ended 31 December 2022
Loss before taxation	(2,583)	(683)
Tax calculated at applicable tax rates	(776)	(215)
Expenses not deductible for tax purposes	24	16
Non-taxable income	(16)	(13)
Tax effect of tax losses not recognized	757	236
Utilization of previously unrecognized tax losses	(3)	(16)
Derecognition of previously recognized tax losses/(recognition of previously unrecognized tax losses)	22	(22)
Other deferred tax effects from prior years	(252)	_
Over-provision for prior years, net	-	(5)
Tax credit	(244)	(19)

2.5. Reconciliation of effective tax rate (Continued)

2.5.1. Movement in deferred tax balances

The following are the deferred tax assets/(liabilities) recognized and movements thereon for the year ended 31 December 2023 and the year ended 31 December 2022:

HK\$ million	Accelerated accounting/tax depreciation	Elimination of unrealized profits	Intangible assets	Tax losses	Other deferred tax assets	Other deferred tax liabilities	Total
At 1 January 2022	(14)	37	(371)	-	5	(13)	(356)
(Charged)/credited to profit or loss	(5)	(7)	9	22	5	(8)	16
Exchange difference recognized in equity	1	(2)	14	-	2	-	15
At 31 December 2022	(18)	28	(348)	22	12	(21)	(325)
(Charged)/credited to profit or loss	4	(2)	279	(22)	(13)	(2)	244
Exchange difference recognized in equity	-	1	(6)	-	1	(1)	(5)
At 31 December 2023	(14)	27	(75)	-	-	(24)	(86)

Deferred tax assets and liabilities are netted off when the taxes relate to the same tax authority and where offsetting is legally enforceable.

The following amounts, determined after appropriate offsetting, are shown separately on the consolidated balance sheet:

HK\$ million	As at 31 December 2023	As at 31 December 2022
Deferred tax assets	27	62
Deferred tax liabilities	(113)	(387)
Deferred tax liability, net	(86)	(325)

At 31 December 2023, the Group had unused tax losses of approximately HK\$4,954 million (31 December 2022: HK\$3,186 million) available for offset against future taxable profits. Since the Group has suffered losses in this and in the prior year, no deferred tax asset has been recognized in respect of such losses. Unrecognized tax losses include losses in the amount of approximately HK\$281 million (31 December 2022: HK\$570 million) that will expire in the next one to ten years. Other losses may be carried forward indefinitely.

For temporary differences associated with investments in subsidiaries in the amount of HK\$1,315 million (31 December 2022: HK\$1,174 million), no deferred income tax liabilities have been recognized. Such amounts are permanently reinvested.

2.5.2. IFRIC 23 - uncertain tax positions

The Group assessed potentially uncertain tax treatments and whether additional tax payments may occur in regard to current tax matters. The effect of this uncertainty has been reflected in the income tax calculation by recognizing an additional tax liability, which is based on the assumption that taxable income might differ from the Group's assessment on tax position in some countries. The Group recognized uncertain tax liabilities of HK\$79 million as at 31 December 2023 (31 December 2022: HK\$76 million).

2.5. Reconciliation of effective tax rate (Continued)

2.5.3. Pillar Two model rules

The Organization for Economic Co-operation and Development (OECD)/G20 Inclusive Framework on Base Erosion and Profit Shifting published the Pillar Two model rules designed to address the tax challenges arising from the digitalization of the economy.

It is unclear if the Pillar Two model rules create additional temporary differences, whether to remeasure deferred taxes for the Pillar Two model rules and which tax rate to use to measure deferred taxes. In response to this uncertainty, on 23 May 2023 and 27 June 2023, respectively, the IASB and AASB issued amendments to IAS 12 'Income taxes' introducing a mandatory temporary exception to the requirements of IAS 12 under which a company does not recognize or disclose information about deferred tax assets and liabilities related to the proposed OECD/G20 BEPS Pillar Two model rules. The Group applied the temporary exception at 31 December 2023.

Pillar Two legislation has been enacted or substantively enacted in certain jurisdictions the Group operates. The legislation will be effective for the Group's financial year beginning 1 January 2024. The Group is in scope of the enacted or substantively enacted legislation and is currently in the process of assessing the potential exposure based on the latest available tax filings, the country-by-country reporting, and the most recent financial statements for the constituent entities in the Group.

In some of the jurisdictions, the transitional safe harbor relief applies. Based on the assessment carried out so far, some jurisdictions may have an effective tax rate lower than 15%. Since most of these jurisdictions may result in operating losses, the Group currently does not expect exposure to Pillar Two top-up tax in the next reporting period.

2.6. Non-current assets

2.6.1. Intangible assets

The movement of the intangible assets are shown in the table below.

HK\$ million	Trademarks	Switzerland and Italy Goodwill	Intangible assets under development	Software	Customer relationships	Total
Cost	Hademarko	Goddini	development	Continue	relationships	Total
At 1 January 2023	1,482	56	10	49	66	1,663
Exchange translation	55	5	-	3	2	65
Reclassified from property, plant and equipment	-	_	27	50	-	77
Addition	-	-	32	17	-	49
Impairment charge	(396)	(61)	-	-	-	(457)
At 31 December 2023	1,141	-	69	119	68	1,397
Amortization						
At 1 January 2023	-	-	-	(18)	(50)	(68)
Exchange translation	-	-	-	(1)	(1)	(2)
Amortization charge	-	-	-	(14)	(17)	(31)
At 31 December 2023				(33)	(68)	(101)
Net book value						
At 31 December 2023	1,141	-	69	86	-	1,296
Cost						
At 1 January 2022	1,575	57		51	70	1,753
Exchange translation	(93)	(1)		(2)	(4)	(100)
Addition			10			10
At 31 December 2022	1,482	56	10	49	66	1,663
Amortization						
At 1 January 2022		_		(8)	(18)	(26)
Exchange translation					1	1
Amortization charge				(10)	(33)	(43)
At 31 December 2022				(18)	(50)	(68)
Net book value						
At 31 December 2022	1,482	56	10	31	16	1,595

2.6. Non-current assets (Continued)

2.6.2. Property, plant and equipment

Property, plant and equipment consists of the following:

HK\$ million	Leasehold improvements and fixtures	Plant and machinery	Furniture and office equipment	Motor vehicles	Construction in progress	Total
Costs						
At 1 January 2023	658	235	340	5	42	1,280
Exchange translation	33	9	18	-	1	61
Reclassified to intangible assets	-	-	(33)	-	(44)	(77)
Additions	35	-	16	-	1	52
Disposals	(26)	-	(16)	(1)	_	(43)
At 31 December 2023	700	244	325	4	-	1,273
Depreciation and Impairment						
At 1 January 2023	(577)	(81)	(300)	(5)	-	(963)
Exchange translation	(29)	(5)	(16)	-	-	(50)
Depreciation for the year	(49)	(38)	(22)	-	_	(109)
Impairment loss for the year	(13)	-	(2)	-	-	(15)
Disposals	25	-	15	1	-	41
At 31 December 2023	(643)	(124)	(325)	(4)	-	(1,096)
Net book value at 31 December 2023	57	120	-	-	-	177

HK\$ million	Leasehold improvements and fixtures	Plant and machinery	Furniture and office equipment	Motor vehicles	Construction in progress	Total
Costs						
At 1 January 2022	729	250	367	6	2	1,354
Exchange translation	(32)	(15)	(15)	-	3	(59)
Additions	19	-	19	-	38	76
Disposals	(58)	-	(31)	(1)	(1)	(91)
At 31 December 2022	658	235	340	5	42	1,280
Depreciation and Impairment						
At 1 January 2022	(623)	(46)	(312)	(5)	-	(986)
Exchange translation	27	3	12	-	-	42
Depreciation for the year	(36)	(38)	(27)	(1)	-	(102)
Impairment loss for the year	(3)	-	-	-	-	(3)
Disposals	58	-	27	1	-	86
At 31 December 2022	(577)	(81)	(300)	(5)	-	(963)
Net book value at 31 December 2022	81	154	40	-	42	317

2.6. Non-current assets (Continued)

2.6.3. Right-of-use assets

Right-of-use assets consists of the following:

HK\$ million	As at 31 December 2023	As at 31 December 2022
Buildings	1,266	1,619
Motor vehicles	9	6
Other	5	5
Right-of-use assets total	1,280	1,630

The following table shows the movements of the right-of-use assets:

HK\$ million	Cost	Accumulated depreciation	Impairment loss	Net book value
At 1 January 2023	2,949	(1,239)	(80)	1,630
Exchange translation	164	(82)	(14)	68
Additions	646	_	-	646
Disposals	(370)	128	79	(163)
Depreciation for the year	-	(557)	-	(557)
Impairment loss for the year	_	_	(344)	(344)
At 31 December 2023	3,389	(1,750)	(359)	1,280

HK\$ million	Cost	Accumulated depreciation	Impairment loss	Net book value
At 1 January 2022	2,837	(756)	(48)	2,033
Exchange translation	(46)	(12)	(45)	(103)
Additions	466	_	-	466
Disposals	(308)	98	78	(132)
Depreciation for the year	-	(569)	_	(569)
Impairment loss for the year	-	_	(65)	(65)
At 31 December 2022	2,949	(1,239)	(80)	1,630

2.6. Non-current assets (Continued)

2.6.4. Financial assets at fair value through profit or loss

The movements of the carrying amount of the club debentures and investment in equity securities are demonstrated in the following table.

HK\$ million	As at 31 December 2023	As at 31 December 2022
Balance at beginning of year	3	4
Change in fair value	-	(1)
Balance at end of year	3	3

As at 31 December 2023, the Group holds

- club debentures with a fair value of HK\$3 million (31 December 2022: HK\$3 million) categorized as a Level 3 fair value based on the valuation of open market quotes. The Group's policy is to recognize transfers into and transfers out of fair value hierarchy levels as of the date of the event or change in circumstances that caused the transfer. Neither during this year nor during the last year there have been any transfers.
- an amount of HK\$21,000 (31 December 2022: HK\$21,000) of listed shares is categorized as Level 1 fair value.

The following table shows a breakdown of the total (loss)/gain recognized in respect of Level 3 fair values (club debentures). All positions except for the club debentures are measured at amortized costs, therefore no further fair value categories are relevant for the Group.

	For the year ended 31 December	For the year ended 31 December
HK\$ million	2023	2022
(Loss)/gain included in other operating costs		
Change in fair value (unrealized)	-	(1)

Sensitivity analysis

Reasonably possible changes at the reporting date to one of the significant unobservable inputs (holding other inputs constant) would have the following effects.

	Impact on profit or loss	
HK\$ million	increase	decrease
31 December 2023		
Membership quotation (10.0% movement)	-	-
31 December 2022		
Membership quotation (10.0% movement)	1	(1)

2.6.5. Interest in joint venture

On 29 April 2022, the Group acquired 50% equity interest of the joint venture which is shown in the table below. During the year ended 31 December 2023, the issued and fully paid share capital was increasing from HK\$7,000,000 to HK\$10,000,000.

Name of joint venture	Place of incorporation/ operation	Attributable equity interest to the Group	Issued and fully paid share capital	Principal activities
Sew Solution Limited	Hong Kong	50%	HK\$10,000,000	whole garment knitting

2.6. Non-current assets (Continued)

2.6.5. Interest in joint venture (Continued)

The movement of the carrying amount of the interest in joint venture is shown in the table below.

HK\$ million	For the year ended 31 December 2023	For the year ended 31 December 2022
Balance at beginning of the year	2	_
Additions	2	3
Share of loss for the year	(4)	(1)
	-	2
Loan to joint venture		
Interest-free, secured and repayable on demand	47	-
Balance at end of the year	47	2

The following table shows the commitments to join venture.

HK\$ million	As at 31 December 2023	As at 31 December 2022
Committed borrowing to joint venture	3	50

2.6.6. Non-current debtors, deposits and prepayments

Non-current debtors, deposits and prepayments consist of the following financial and non-financial positions:

HK\$ million	As at 31 December 2023	As at 31 December 2022
Deposits	340	360
Prepayments	-	1
Other debtors and receivables	4	4
Total	344	365

Deposits mainly include underlying cash for rent guarantees which has been pledged as collateral for drawn credit facilities.

2.7. Current assets

2.7.1. Inventories

HK\$ million	As at 31 December 2023	As at 31 December 2022
Finished goods	1,268	1,746
Consumables	33	31
Inventories total	1,301	1,777

2.7.2. Current debtors, deposits and prepayments

Current debtors, deposits and prepayments consist of the following financial and non-financial positions:

HK\$ million	As at 31 December 2023	As at 31 December 2022
Trade debtors	645	552
Less: provision for impairment of trade debtors	(129)	(80)
Net trade debtors	516	472
Deposits	37	27
Prepayments	106	114
Right-of-return assets	71	112
Other debtors and receivables	102	159
Total	832	884

The carrying amounts of debtors, deposits and prepayments approximate their fair values.

The following table provides information about the exposure to credit risk and expected credit losses for trade debtors:

As at 31 December 2023 HK\$ million	Trade debtors gross carrying amount by overdue	Provision for credit- impaired trade debtors	Provision for non credit- impaired trade debtors	Expected credit losses total
To 0 days	288	7	-	7
1-30 days	162	2	2	4
31-60 days	44	8	4	12
61-90 days	29	2	12	14
Over 90 days	122	60	32	92
Total	645	79	50	129

As at 31 December 2022 HK\$ million	Trade debtors gross carrying amount by overdue	Provision for credit- impaired trade debtors	Provision for non credit- impaired trade debtors	Expected credit losses total
To 0 days	341	6	-	6
1-30 days	92	3	-	3
31-60 days	19	3	1	4
61-90 days	6	3	1	4
Over 90 days	94	48	15	63
Total	552	63	17	80

Provisions for doubtful debts have been measured at an amount equal to lifetime expected credit losses.

2.7. Current assets (Continued)

2.7.2. Current debtors, deposits and prepayments (Continued)

Loss rates are based on actual credit loss experience over the past five years. These rates have been multiplied by country-specific scalar factors to reflect differences between economic conditions during the year over which the historical data has been collected, current conditions and the Group's view of economic conditions over the expected lives of the trade receivables.

The carrying amounts of debtors, deposits and prepayments approximate their fair values.

The Group applies the IFRS 9 simplified approach to measure expected credit losses which uses a lifetime expected loss allowance for all trade debtors.

The aging analysis by invoice date of trade debtors net of provision for impairment are as follows:

HK\$ million	As at 31 December 2023	As at 31 December 2022
0-30 days	278	308
31-60 days	119	90
61-90 days	53	31
Over 90 days	66	43
Total	516	472

The Group's sales to retail customers are made in cash, bank transfer or by credit card. The Group also grants credit period, which is usually 30 to 60 days, to certain wholesale and franchise customers.

Movements in provision for impairment of trade debtors are as follows:

HK\$ million	As at 31 December 2023	As at 31 December 2022
Balance at beginning of year	80	194
Utilization	(17)	(76)
Provision/(write-back of provision) for impairment of trade debtors, net	64	(25)
Exchange translation	2	(13)
Balance at end of year	129	80

2.7.3. Cash, bank balances and deposits

Cash, bank balances and deposits include the following for the purposes of the consolidated statement of cash flows:

HK\$ million	As at 31 December 2023	As at 31 December 2022
Bank balances and cash	389	1,700
Bank deposits with maturities within three months	45	311
Bank deposits with maturities of more than three months	1	1
Total	435	2,012

The effective interest rate on cash, bank balances and deposits for the year was determined to be 1.3% (for the year ended 31 December 2022: 0.2%) per annum.

2.8. Current liabilities

2.8.1. Creditors and accrued charges

HK\$ million	As at 31 December 2023	As at 31 December 2022
Trade creditors	374	497
Accruals	474	522
Return liabilities	168	236
Other creditors and payables	291	357
Total	1,307	1,612

The aging analysis by invoice date of trade creditors is as follows:

HK\$ million	As at 31 December 2023	As at 31 December 2022
0-30 days	249	346
31-60 days	84	137
61-90 days	18	7
Over 90 days	23	7
Total	374	497

The carrying amounts of creditors and accrued charges approximate their fair values.

2.8. Current liabilities (Continued)

2.8.2. Current lease liabilities

HK\$ million	As at 31 December 2023	As at 31 December 2022
Current lease liabilities	766	474

The maturity analysis is included in note 3.2.3.

2.8.3. Provisions

Provisions consist of the following:

HK\$ million	As at 31 December 2023	As at 31 December 2022
Restructuring	38	4
Reinstatement	107	89
Legal cost	30	52
Total	175	145

Reinstatement provision of HK\$107 million (31 December 2022: HK\$89 million) is accounted by the estimated cost for reinstating the status of lease property. Restructuring provision of HK\$38 million (31 December 2022: HK\$4 million) represent the costs associated with restructuring measures taken in order to preserve the solvency and liquidity of the Group and its ongoing operations that have been negatively affected by the Pandemic. Estimated restructuring costs are based on the terms of the relevant contracts and mainly include costs for employee termination benefits that are based on a detailed plan agreed between management and employee representatives.

Movements in provisions are as follows:

HK\$ million	As at 31 December 2023	As at 31 December 2022
Balance at beginning of year	145	132
Amounts used during the year	(21)	(11)
Additions	62	42
Releases	(18)	(13)
Reclassified from accruals	_	1
Exchange translation	7	(6)
Balance at end of year	175	145

2.9. Non-current liabilities

2.9.1. Bank loans

As at 31 December 2023 there are no outstanding bank loans (31 December 2022: nil).

2.9.2. Non-current lease liabilities

HK\$ million	As at 31 December 2023	As at 31 December 2022
Non-current lease liabilities	1,189	1,578

The maturity analysis is included in note 3.2.3.

2.9.3. Retirement defined benefit obligations

The Group's subsidiaries in Switzerland participate in a defined benefit plan which defines the pension benefit that an employee will receive on retirement as a lump-sum or annuity, which depends on several factors such as age of the employee, years of services and salary. The subsidiaries have obligations to provide participating employees with the benefit.

The subsidiaries meet their obligations via entering into contracts with an insurance provider, who is responsible for the investments of the assets and guarantees vested benefit amount to members. Any asset-liability matching strategies are the responsibility of the insurance provider. Risks such as actuarial risk and investment risk are covered by the insurance. The subsidiaries face counterparty risk which occurs when the insurer is unable to meet its obligations and also the risk of insurance contract being cancelled.

The retirement benefit plans accounted for as defined benefit plans are valued using the Projected Unit Credit Cost Method to determine the present value of the defined benefit obligation and the related service costs. Under this method, the determination is based on actuarial calculations which include assumptions about demographics, salary increases as well as interest and inflation rates. The plans are valued by independent qualified actuaries, Willis Towers Watson Switzerland at 31 December 2023.

2.9. Non-current liabilities (Continued)

2.9.3. Retirement defined benefit obligations (Continued)

(a) The amounts recognized in the consolidated balance sheet are as follows:

HK\$ million	As at 31 December 2023	As at 31 December 2022
Present value of funded obligations	90	84
Fair value of plan assets	(79)	(79)
Net defined benefit obligations	11	5

The latest actuarial valuations indicate a funding level of 87.8% (31 December 2022: 94.1%).

(b) The movements in the net defined benefit obligations over the year are as follows:

HK\$ million	Present value of obligations	Fair Value of plan assets	Total
At 1 January 2023	84	(79)	5
Current service cost	3	1	4
Interest expense/(income)	2	(2)	-
	5	(1)	4
Remeasurements:			
Loss from change in financial assumptions or other	5	1	6
Exchange translation	7	(7)	0
Contributions:			
Employers	3	(4)	(1)
Participants	-	(3)	(3)
Payment from plans:			
Benefit payments	(14)	14	0
At 31 December 2023	90	(79)	11

HK\$ million	Present value of obligations	Fair Value of plan assets	Total
At 1 January 2022	89	(71)	18
Current service cost	4	-	4
Interest expense/(income)	-	-	-
	4	-	4
Remeasurements:			
Gain from change in financial assumptions	(13)	_	(13)
Exchange translation	4	(1)	3
Contributions:			
Employers	-	(4)	(4)
Payment from plans:			
Benefit payments	_	(3)	(3)
At 31 December 2022	84	(79)	5

There were no plan amendments, curtailments or settlements during the year.

2.9. Non-current liabilities (Continued)

2.9.3. Retirement defined benefit obligations (Continued)

The fair value of the plan assets comprises:

		As at 31 Dec	ember 2023			As at 31 Dec	ember 2022	
	Quoted	Unquoted	Total	% of Total	Quoted	Unquoted	Total	% of Total
Insurance Contracts	-	79	79	100%	-	79	79	100%

The weighted average duration of retirement defined benefit obligations is **15 years** (31 December 2022: 15 years).

The sensitivity of the defined benefit obligations to changes in actuarial assumptions is:

Employer and employee saving contributions are defined in terms of an age-related sliding scale of percentage of the insured salary. The subsidiaries expect to make contributions of HK\$4 million to their retirement defined benefit plan in 2023 (HK\$3 million to their retirement defined benefit plan in 2022).

The significant actuarial assumptions are as follows:

	As at 31 December 2023	As at 31 December 2022
Discount rate	1.35%	2.20%
Expected future salary increases	1.25%	1.25%

	Asa	at 31 December 2	023	
	(Decrease)/increase in defined benefit obligations			
	Change in assumption	Increase in assumption	Decrease in assumption	
		HK\$ million	HK\$ million	
Discount rate	0.25%	(2)	2	
Expected future salary increases	0.25%	1	_	

	Asa	at 31 December 2	.022		
		(Decrease)/increase in defined benefit obligations			
	Change in assumption	Increase in assumption	Decrease in assumption		
		HK\$ million	HK\$ million		
Discount rate	0.25%	(1)	1		
Expected future salary increases	0.25%				

The above sensitivity analyses are based on a change in an assumption while holding all other assumptions constant. In practice, this is unlikely to occur, and changes in some of the assumptions may be correlated. When calculating the sensitivity of the defined benefit obligations to significant actuarial assumptions the same method has been applied as when calculating the pension liability recognized within the balance sheet.

Number of

2,831

2.10. Equity

2.10.1. Share Capital

	shares of HK\$0.10 each million	HK\$ million
Authorized:		
At 1 January 2023 and 31 December 2023	30,000	3,000
At 1 January 2022 and 31 December 2022	30,000	3,000
	Number of shares of HK\$0.10 each million	Nominal value HK\$ million
Issued and fully paid:		
At 1 January 2023 and 31 December 2023	2.831	283

At 1 January 2022 and

2.10.2. Reserves

31 December 2022

A description of the nature and purpose of each reserve is provided below.

Employee share-based payments reserve

The share-based payments reserve is used to recognize:

- the grant date fair value of options issued to employees but not exercised
- the grant date fair value of shares issued to employees
- the grant date fair value of deferred shares granted to employees but not yet vested

Remeasurement of retirement defined benefit obligations

Remeasurements of retirement defined benefit obligations comprise:

- actuarial gains and losses
- the return on plan assets, excluding amounts included in net interest on the net defined benefit liability/(asset) and
- any change in the effect of the asset ceiling, excluding amounts included in net interest on the net defined benefit liability/(asset).

For further information refer to note 2.9.3.

Contributed surplus

The contributed surplus of the Company represents the difference between the underlying net tangible assets of the subsidiaries acquired by the Company and the nominal amount of the share capital issued by the Company arising from the Group reorganization which became effective on 17 November 1993 and the excess of the value of the shares acquired over the nominal value of the shares issued for the acquisition of Esprit Far East Limited and its subsidiaries on 10 January 1997. Contributed surplus is available for distribution to shareholders under the laws of Bermuda.

Translation reserve

Exchange differences arising on translation of the foreign controlled entity are recognized in other comprehensive income and accumulated in a separate reserve within equity. The cumulative amount is reclassified to profit or loss when the net investment is disposed of.

Capital reserve

283

The capital reserve of the Group represents a non-distributable reserve set aside by a subsidiary according to relevant statutory requirements.

No dividends have been declared and paid by the Company during the year (for the year ended 31 December 2022: nil).

2.11. Notes to consolidated statement of cash flows

Reconciliation of loss before taxation to cash (used in)/ generated from operations:

For the For the year ended year ended 31 December 31 December **HK\$ million** 2023 2022 Loss before taxation (683) (2,583)Adjustments for: Interest income (14)(5) Finance costs 46 45 Depreciation of property, plant and equipment 109 102 557 569 Depreciation of right-of-use assets Impairment loss on property, plant and equipment 15 3 Impairment loss on right-of-use 344 65 assets Impairment loss on trademark 396 Impairment loss on goodwill 61 -Loss on disposal of property, plant and equipment1 4 Loss on derecognition of 5 right-of-assets _ Provision/(write-back of provision) 66 (296)for inventories, net Provision/(write-back of provision) for impairment of trade debtors, net 64 (25)4 Share of losses from joint venture 1 Loss on the change of fair value of financial assets 1 Amortization of customer relationships 17 33 14 Amortization of software 10 Loss before taxation after adjustments (899)(176)Change in working capital Decrease/(increase) in inventories 411 (68)Decrease in debtors, deposits and 10 prepayments 557 (Decrease)/increase in creditors and accrued charges (299)21 Effect of foreign exchange rate 23 changes (99)Cash (used in)/generated from (754)235 operations

In the consolidated statement of cash flows, proceeds from disposal of property, plant and equipment comprised:

HK\$ million	For the year ended 31 December 2023	For the year ended 31 December 2022
Net book value	2	5
Loss on disposal of property, plant and equipment	-	(4)
Proceeds from disposal of property, plant and equipment	2	1

Cash flow from financing activities

The table below shows the reconciliation of movements of liabilities to cash flows arising from financing activities:

HK\$ million	Lease liabilities	Total
Balance at 1 January 2023	2,052	2,052
Repayment of lease liabilities	(702)	(702)
- repayments of lease liabilities	(658)	(658)
- interests	(44)	(44)
Exchange translation	92	92
Other changes	513	513
- Additions	627	627
- Interest expense	44	44
- Disposals	(158)	(158)
Balance at 31 December 2023	1,955	1,955

HK\$ million	Lease liabilities	Total
Balance at 1 January 2022	2,632	2,632
Repayment of lease liabilities	(709)	(709)
- repayments of lease liabilities	(669)	(669)
- interests	(40)	(40)
Exchange translation	(137)	(137)
Other changes	266	266
- Additions	450	450
- Interest expense	40	40
- Disposals	(224)	(224)
Balance at 31 December 2022	2,052	2,052

2.12. Balance sheet and reserve movement of the Company

2.12.1. Balance sheet of the Company

HK\$ million	As at 31 December 2023	As at 31 December 2022
Non-current assets		
Investments in subsidiaries	1,141	1,335
	1,141	1,335
Current assets		
Amounts due from subsidiaries	480	2,977
Cash, bank balances and deposits	2	36
	482	3,013
Current liabilities		
Amounts due to subsidiaries	208	103
Accrued charges	13	11
	221	114
Net current assets	261	2,899
Total assets less current liabilities	1,402	4,234
Equity		
Share capital	283	283
Reserves	1,119	3,951
	1,402	4,234

Approved by the Board of Directors on 27 March 2024.

CHIU Christin Su Yi Executive Director

PAK William Eui Won
Executive Director

2.12.2. Reserve movement of the company

HK\$ million	Share premium	Employee share-based payment reserve	Contributed surplus	Accumulated losses	Total Equity
At 1 January 2023	8,583	902	474	(6,008)	3,951
Loss attributable to shareholders	-	-	-	(2,832)	(2,832)
At 31 December 2023	8,583	902	474	(8,840)	1,119
At 1 January 2022	8,583	902	474	(5,125)	4,834
Loss attributable to shareholders	_			(883)	(883)
At 31 December 2022	8,583	902	474	(6,008)	3,951

3. CRITICAL ESTIMATES AND JUDGEMENTS

The Group makes estimates and assumptions concerning the future. The resulting accounting estimates will, by definition, seldom equal the related actual results. The estimates and assumptions that have a significant risk of causing a material adjustment to the carrying amounts of assets and liabilities within the next year are discussed below.

3.1. Estimates and judgements

3.1.1. Going concern assumption

As mentioned in note 1.2.1, the directors of the Company have prepared the consolidated financial statements for the year ended 31 December 2023 based on a going concern basis. The assessment of the going concern assumption involves making judgements by the directors of the Company at a particular point of time, about the future outcome of events or conditions which are uncertain. The Board has reviewed the Group's Cash Flow Forecast prepared by Management covering a period of twelve months from 31 December 2023 and concluded that there will be sufficient operating cash flows and additional equity funds to settle existing financial obligations, commitments, and future operating and capital expenditures. Accordingly, the directors of the Company consider that the Group has the capability to continue as a going concern in the year ending 31 December 2024.

3.1.2. Useful life and impairment of trademarks Indefinite useful life

The Group's acquired ESPRIT trademarks are classified as an indefinite-lived intangible asset in accordance with IAS 38 "Intangible Assets". This conclusion is supported by the fact that ESPRIT trademark legal rights are capable of being renewed indefinitely at insignificant cost and therefore are perpetual in duration, relate to a well-known and long-established fashion brand since 1968, and based on the future financial performance of the Group, they are expected to generate positive cash flows indefinitely. This view was supported by an independent professional appraiser, who was appointed by the Group to perform an assessment of the useful life of ESPRIT trademarks in accordance with the requirements set out in IAS 38. Having considered the factors specific to the Group, the appraiser opined that ESPRIT trademarks should be regarded as an intangible asset with an indefinite

useful life. Under IAS 38, the Group re-evaluates the useful life of ESPRIT trademarks each year to determine whether events and circumstances continue to support the view of indefinite useful life for this asset. Having considered the current circumstances, relevant legal and regulatory factors and business plan, management considers the classification of the trademark as indefinite-lived intangible asset is appropriate.

Impairment

Goodwill and intangible assets that have an indefinite useful life are not subject to amortisation and are tested annually for impairment, or more frequently if events or changes in circumstances indicate that they might be impaired. Other assets are tested for impairment whenever events or changes in circumstances indicate that the carrying amount may not be recoverable. An impairment loss is recognized for the amount by which the asset's carrying amount exceeds its recoverable amount. The recoverable amount is the higher of an asset's fair value less costs of disposal and value in use. For the purposes of assessing impairment, assets are grouped at the lowest levels for which there are separately identifiable cash inflows which are largely independent of the cash inflows from other assets or groups of assets (cash-generating units). Non-financial assets other than goodwill that suffered an impairment are reviewed for possible reversal of the impairment at the end of each reporting period.

In accordance with IAS 36 "Impairment of Assets", the Group completed its annual impairment test for ESPRIT trademarks by comparing their recoverable amount to their carrying amount as at 31 December 2023 (see note 2.6.1).

3.1.3. Impairment of right-of-use assets

In accordance with IAS 36 "Impairment of Assets", the Group assesses annually whether right-of-use assets have any indication of impairment. The Group estimates the recoverable amount of the asset if any such indication exists. The recoverable amount is the higher of an asset's fair value less costs of disposal and value in use. The value in use calculation involves estimating the future cash inflows and outflows for a leasing contract to be derived from continuing use of the right-of-use asset and applying the appropriate discount rate to those future cash flows. The estimation of future cash flows and selection of discount rate require the use of judgments and estimates (note 2.3.3).

3.1. Estimates and judgements (Continued)

3.1.4. Net realizable value of inventories

In accordance with IAS 2 "Inventories", the Group estimates annually the net realizable value of inventories. Net realizable value is the estimated selling price in the ordinary course of business, less applicable variable selling expenses. These estimates are based on the current market condition and the historical experience of selling products of similar nature. It could change significantly as a result of changes in customer taste and competitor actions in response to changes in market conditions. Management reassesses these estimates at the end of each reporting period.

3.1.5. Impairment of goodwill

In accordance with IAS 36 "Impairment of Assets", the Group completed its annual impairment test for goodwill allocated to the Group's various CGUs by comparing their recoverable amount to their carrying amount as at the date of the balance sheet (note 2.6.1).

3.1.6. Impairment of property, plant and equipment

In accordance with IAS 36 "Impairment of Assets", the Group assesses annually whether property, plant and equipment have any indication of impairment. The Group estimates the recoverable amount of the asset if any such indication exists. The recoverable amount is the higher of an asset's fair value less costs of disposal and value in use. The value in use calculation involves estimating the future cash inflows and outflows to be derived from continuing use of the asset and from its ultimate disposal and applying the appropriate discount rate to those future cash flows. The estimation of future cash flows and selection of discount rate require the use of judgments and estimates.

3.1.7. Determination of lease terms

The lease term is a significant component in the measurement of both the right-of-use asset and lease liability. Judgement is exercised in determining whether there is reasonable certainty that an option to extend the lease or purchase the underlying asset will be exercised, or an option to terminate the lease will not be exercised when ascertaining the periods to be included in the lease term. In determining the lease term, all facts and circumstances that create an economical incentive to exercise an extension option, or not to exercise a termination option, are considered at the lease commencement date. Factors considered may include the importance of the asset to the Group's operations; comparison of terms and conditions to prevailing market rates; incurrence of significant penalties; existence of significant leasehold improvements; and the costs and disruption to replace the asset. The Group reassesses whether it is reasonably certain to exercise an extension option, or not exercise a termination option, if there is a significant event or significant change in circumstances.

3.1.8. Income and other taxes

The Group is subject to income and other taxes in numerous jurisdictions. Significant judgment is required in determining the worldwide provision for income and other taxes. There are many transactions and calculations for which the ultimate tax determination is uncertain during the ordinary course of business. The Group recognizes, as current liabilities, liabilities for anticipated tax audit issues based on estimates of whether additional taxes will eventually be due. Where the final tax outcome of these matters is different from the amounts that were initially recorded, such differences will impact the income and other taxes and deferred tax provisions in the year in which such determination is made.

3.1. Estimates and judgements (Continued)

3.1.9. Provisions

Provisions for restructuring, reinstatement and legal costs

Provisions for restructuring represent the costs associated with restructuring measures taken in order to preserve the solvency and liquidity of the Group and its ongoing operations that have been negatively affected by the Pandemic. Estimated restructuring costs are based on the terms of the relevant contracts and mainly include costs for employee termination benefits that are based on a detailed plan agreed between management and employee representatives.

Provisions for reinstatement and legal costs are recognized when the Group has a present legal or constructive obligation as a result of past events, it is probable that an outflow of resources will be required to settle the obligation, and the amount can be reliably estimated. Provisions are not recognized for future operating losses.

Where there are a number of similar obligations, the likelihood that an outflow will be required in settlement is determined by considering the class of obligations as a whole. A provision is recognized even if the likelihood of an outflow with respect to any one item included in the same class of obligations may be small.

Provisions are measured at the present value of management's best estimate of the expenditure required to settle the present obligation at the end of the reporting period. The discount rate used to determine the present value is a pre-tax rate that reflects current market assessments of the time value of money and the risks specific to the liability. The increase in the provision due to the passage of time is recognized as interest expense.

3.2. Financial risk management

3.2.1. Foreign Exchange risk

As at 31 December 2023, the Group has not entered in any financial derivative transaction.

The Group operates internationally and is exposed to foreign exchange risk arising from various currency exposures, primarily with respect to the Euro, US Dollar and Renminbi. Foreign exchange risk primarily arises from future commercial transactions and recognized monetary assets and liabilities that are denominated in currencies that are not the functional currencies of the Group's entities.

The Group's exposure to currency risk as reported to the management of the Group is as follows:

	As a	As at 31 December 2023			As at 31 December 2022			
million	USD	EUR	RMB	USD	EUR	RMB		
Trade receivables	_	-	-	_	-	_		
Trade payables	(23)	-	-	(38)	_	_		
Foreign exchange exposure	(23)	-	_	(38)	-	-		

The following significant exchange rates have been applied.

	As 31 Decem		As at 31 December 2022		
	Average Rate	Spot rate	Average Rate	Spot rate	
USD	7.8288	7.8140	7.8303	7.7962	
EUR	8.4686	8.6428	8.2534	8.3122	
RMB (CNY)	1.1064	1.0991	1.1660	1.1192	

The impact on the Group's post-tax profit or loss and total comprehensive income in response to a 1.0% strengthening in Euro against US Dollar in relation to monetary items and derivative financial instruments in existence at the date of the balance sheet, with all other variables held constant, would have been:

HK\$ million	As at 31 December 2023	As at 31 December 2022	
Euro against US Dollar			
Impact on post-tax profit; gain	1	2	

3.2. Financial risk management (Continued)

3.2.2. Credit risk

The Group's credit risk is primarily attributable to trade and other debtors and deposits with banks.

There is no significant concentration of credit risk with respect to trade debtors as the Group has a large number of internationally dispersed customers. The Group has policies in place to ensure that wholesale sales of products are made to customers with an appropriate credit history. Sales to retail customers are made in cash, bank transfer or by credit card. The Group grants credit for a period which is usually 30 to 60 days to certain wholesale and franchise customers. The Group holds securities as collaterals over the trade debtors. The Group manages the credit risk mainly by purchasing credit guarantee insurance and arranging the trade debtors to be covered by letters of credit or bank guarantees. Individual risk limits are set based on internal ratings in accordance with limits set by management. The utilization of credit limits is regularly monitored.

The Group has a "Group Credit Control Policy" in place to promote good practice in credit control procedures across the Group and protect and limit the Group's overall exposure to credit risks. This policy provides the general principle to guide the credit management process by setting forth the general acceptable practices for limiting credit exposures and in particular, the establishment of the regional and country credit limit for control of credit.

The Group applies the simplified approach to providing for expected credit losses prescribed by IFRS 9, which permits the use of lifetime expected loss provision for all trade debtors. To measure the expected credit losses, trade debtors have been grouped based on shared credit risk characteristics and the days past due.

The Group considers the probability of default upon initial recognition of asset and whether there has been significant increase in credit risk on an ongoing basis during the year. To assess whether there is a significant increase in credit risk, the Group compares risk of a default occurring on the assets as at year end date with the risk of default as at the date of initial recognition.

The Group reviews regularly the recoverable amount of each other debtor to ensure that adequate impairment losses are made for irrecoverable amounts. Over the term of the financial assets, the Group accounts for its credit risk by appropriately providing for expected credit losses on a timely basis. In calculating the expected credit loss rates, the Group considers historical loss rates for each category of debtors. The historical loss rates are based on the payment profiles of sales over the last five years and the corresponding historical credit losses experienced within this period. The historical loss rates are adjusted by a scalar factor to reflect differences between economic conditions during the period over which the historical data has been collected, current conditions and the Group's view of economic conditions over the expected lives of the receivables. Scalar factors are based on projected non-performing loans ("NPL") ratios for all countries in which the Group sells its goods and services. Expected changes of NPL ratios due to the Pandemic are based on macroeconomic scenario projections from the International Monetary Fund.

The credit risk on deposits with banks is limited because the Group mainly places the deposits in banks with high credit rating and management does not expect any losses from non-performance by banks.

3.2. Financial risk management (Continued)

3.2.3. Liquidity risk

The Group manages liquidity risk by continuously monitoring forecast and actual cash flows, by keeping sufficient available cash on the bank accounts. The Group's liquidity needs have been funded through internal resources, using a Cash Pooling scheme and intercompany loans. Bank facilities have been in place only for guarantees and letter of credits which were already backed by cash collaterals since February 2019. No major overdraft or term loans with the banks were in place. Due to the above mentioned funding through internal resources there was no material impact on the business except that further cash collaterals for outstanding bank guarantees had to be provided to the banks.

During the year ended 31 December 2023, the Group recorded a net loss attributable to shareholders of the Company of HK\$2,339 million and a net cash outflow of HK\$1,596 million. Whilst the Group had net current assets of HK\$105 million and no interest-bearing external borrowings as at 31 December 2023, its cash, bank balances and deposits amounted to HK\$435 million only as at the same date. The Group

is experiencing recurring losses and challenging retail conditions in Europe, including weak consumer sentiment, inflationary concerns, declining sales, and increasing cost and liquidity pressures. The Group has decided to voluntarily apply for the commencement of insolvency proceeding in respect of an indirect whollyowned subsidiary of the Company in Switzerland and the insolvency filing was made in March 2024.

The above events or conditions indicate the existence of a material uncertainty which may cast significant doubt on the Group's ability to continue as a going concern.

For the purpose of assessing going concern, the directors of the Company have prepared the Cash Flow Forecast take into account the Plans and Measures to mitigate the liquidity pressure and to improve its financial position. Those Plans and Measures have been or will be taken by the directors of the Company as summarized in note 1.2.1.

The table below analyzes the Group's financial liabilities into relevant maturity groupings based on the remaining period at the date of the balance sheet to the contractual maturity date. The amounts disclosed in the table are the contractual undiscounted cash flows.

HK\$ million	Less than 1 year	Between 1 and 2 years	Between 2 and 5 years	Over 5 years	Total contractual cash flows	Carrying amount
At 31 December 2023						
Trade creditors	374	-	-	-	374	374
Lease liabilities	843	404	640	217	2,104	1,955
At 31 December 2022						
Trade creditors	497				497	497
Lease liabilities	663	480	833	281	2,257	2,052

3.2. Financial risk management (Continued)

3.2.4. Interest rate risk

The interest rate profile of the Group's interest-bearing financial instruments is as follows:

	As at 31 Dec	ember 2023	As at 31 December 2022		
HK\$ million	Carrying amount	Interest rate (%)	Carrying amount	Interest rate (%)	
Fixed-rate instruments					
Cash, bank balances and deposits	435	1.3	2,012	0.2	
Lease liabilities	1,955	5.7	2,052	2.1	

There are no variable-rate instruments for the period (31 December 2022: nil).

Fair value sensitivity analysis for fixed-rate instruments

A change of 100 basis points in interest rates would have increased or decreased equity by HK\$32 million (31 December 2022: increase and decrease of 100 basis points interest rates would have increased equity by HK\$12 million and HK\$11 million). This analysis assumes that all other variables, in particular foreign currency exchange rates, remain constant.

The Group monitors closely its interest rate risk exposure.

3.2.5. Net gains and losses from financial instruments

The following table shows net gains and losses by category of financial instruments including gains and losses from leases.

HK\$ million	For the year ended 31 December 2023	For the year ended 31 December 2022
Interest income from instruments at amortized costs and leases	14	5
From bank deposits	14	4
Others	-	1
Total interest income	14	5

HK\$ million	For the year ended 31 December 2023	For the year ended 31 December 2022
Interest expense from instruments at amortized costs and leases	46	45
From leases	44	40
Others	2	5
Total finance costs	46	45
Change in fair value of financial assets at fair value through profit or loss	-	(1)

3.3. Capital management

3.3.1. Risk management

The Group's objectives when managing capital are to safeguard the Group's ability to continue as a going concern in order to provide returns for shareholders and benefits for other stakeholders and to maintain an optimal capital structure to reduce the cost of capital.

The Group's capital structure consists of equity as shown in the consolidated balance sheet.

As at 31 December 2023 there are no bank loans outstanding for the Group (31 December 2022: nil).

3.3.2. Dividends

The Board of Directors did not declare and recommend the distribution of any dividend for the year ended 31 December 2023 (for the year ended 31 December 2022: nil).

3.4. Acquisition of Assets

On 4 November 2022, the Group, through its wholly-owned subsidiary, entered into a deed of gift agreement with a donor, a company that is wholly-owned by a shareholder of the Company, to receive the entire issued share capital of Keen Champ Investments Limited" ("Keen Champ") and its net assets, at zero consideration. 漢華(四川)農林有限 公司, a wholly-owned subsidiary of Keen Champ, is incorporated in the People's Republic of China and holds the title estate right to the forest (the "forest") situated at 中國四川省巴中市南江縣 (Sichuan Province) in the People's Republic of China). The purpose of holding the title estate right to the forest is to manage the preservation of the forest which would in turn contribute to the betterment of the environment that is aligned to the Company's objective to support global environmental conservation. The Group did not incur any cost in relation to the transfer which was completed on 4 November 2022. This transfer is a de minimis transaction under the Listing Rule and is exempted from the connected transaction requirement.

The above transfer has been accounted for by the Group as acquisitions of assets as the entities transferred to the Group do not constitute a business.

The assets and liabilities arising from the transfer is as follows:

HK\$ million	Title estate rights to the forest
Net assets and liabilities	-
Purchase consideration	-
Cash and cash equivalents acquired	_
Cash outflow on transfer	-

4. FURTHER DETAILS

4.1. Related party transactions

Save as disclosed within note 4.1 and elsewhere in these consolidated financial statements, the Group had no other material related party transactions during the year.

4.1.1. Directors' and senior management's emoluments

The directors' and senior management's emoluments for the year ended 31 December 2023 and 2022 are included in the tables below:

For the year ended 31 December 2023

HK\$ thousand	Fees ⁷	Basic salaries, allowance and benefits in kind	Bonuses ⁸	Inducement fee	Employee share-based compensation benefits	Provident fund contributions/ retirement benefit costs	Compensation for loss of office	Total emoluments
CHIU Christin Su Yi 1,4,5	2,400	16	-	-	-	-	-	2,416
PAK William Eui Won 1,4,5	-	1,816	-	-	-	18	-	1,834
SCHLANGMANN Wolfgang Paul Josef 1	-	1,501	-	-	-	-	-	1,501
WRIGHT Bradley Stephen 1,6	-	1,256	-	-	-	18	-	1,274
LO Kin Ching Joseph ^{23,4}	735	-	-	-	-	-	-	735
CHUNG Kwok Pan 2,3,5,6	480	-	-	-	-	-	-	480
GILES William Nicholas 23,4,5,6	480	-	-	-	-	-	-	480
LIU Hang so ^{2,4,5}	480	-	-	-	-	-	-	480
HA Kee Choy Eugene 2,3,6	480	-	-	-	-	-	-	480
Total	5,055	4,589	-	-	-	36	-	9,680

4.1. Related party transactions (Continued)

4.1.1. Directors' and senior management's emoluments (Continued)

For the year ended 31 December 2022

		Basic salaries, allowance			Employee share-based	Provident fund contributions/	Compensation	
HK\$ thousand	Fees ⁷	and benefits in kind	Bonuses ⁸	Inducement fee	compensation benefits	retirement benefit costs	for loss of office	Total emoluments
CHIU Christin Su Yi 1,4,5	2,400	18	-	-	-	-	-	2,418
PAK William Eui Won 1,4,5	-	1,819	-	-	-	18	-	1,837
SCHLANGMANN Wolfgang Paul Josef 1	-	1,500	-	-	-	-	-	1,500
WRIGHT Bradley Stephen 1,6	-	1,181	-	-	-	18	-	1,199
LO Kin Ching Joseph ^{2,3,4}	735	-	-	-	-	-	-	735
CHUNG Kwok Pan 23,5,6	480	-	-	-	-	-	-	480
GILES William Nicholas 2,3,4,5,6	480	-	-	-	-	-	-	480
LIU Hang so ^{2,4,5}	480	-	-	-	-	-	-	480
HA Kee Choy Eugene ^{2,3,6}	480	-	-	-	-	-	-	480
Total	5,055	4,518	-	-	-	36	-	9,609

- Executive Director
- Independent Non-executive Director
- Members of the Audit Committee
- Members of the Nomination Committee
- ⁵ Members of the Remuneration Committee
- Members of the Risk Management Committee
- The amount includes directors' fees of HK\$2.7 million paid to Independent Non-executive Directors during the year ended 31 December 2023 (for the year ended 31 December 2022: HK\$2.7 million).
- There was no discretionary bonus paid to the directors during the year ended 31 December 2023 (for the year ended 31 December 2022: nil).

Directors' retirement benefits

No retirement benefits were provided to or receivable by any director during the year ended 31 December 2023 (for the year ended 31 December 2022: nil).

Directors' termination benefits

No termination benefits were provided to or receivable by any director as compensation for the early termination of appointment during the year ended 31 December 2023 (for the year ended 31 December 2022: nil).

Consideration provided to third parties for making available directors' services

No consideration was provided to or receivable by third parties for making available directors' services during the year ended 31 December 2023 (for the year ended 31 December 2022: nil).

Information about loans, quasi-loans and other dealings in favor of directors, controlled bodies corporate by and connected entities with such directors

There are no loans, quasi-loans or other dealings in favor of the directors, their controlled bodies corporate and connected entities during the year ended 31 December 2023 (for the year ended 31 December 2022: nil).

Directors' material interests in transactions, arrangements or contracts

No significant transactions, arrangements and contracts in relation to the Group's business to which the Company was a party and in which a director of the Company had a material interest, whether directly or indirectly, subsisted as at 31 December 2023 or at any time during the year.

4.1. Related party transactions (Continued)

4.1.1. Directors' and senior management's emoluments (Continued)

Five highest paid individuals

The five individuals whose emoluments were the highest in the Group for the year ended 31 December 2023 included nil (for the year ended 31 December 2022: nil) directors whose emoluments are reflected in the analysis presented in note 4.1.1. The emoluments payable to five (for the year ended 31 December 2022: five) individuals during the year ended 31 December 2023 are as follows:

HK\$ thousand	For the year ended 31 December 2023	For the year ended 31 December 2022
Salaries, housing and other allowances and benefits in kind	17,724	13,739
Bonuses	1,048	3,084
Write back of employee share-based compensation benefits	-	(9)
Pensions costs of defined contribution plans	82	187
Compensation for loss of office	2,023	13,205
Total	20,877	30,206

During the year ended 31 December 2023 as well as prior period, the Group did not pay the aforementioned five (for the year ended 31 December 2022: five) individuals any inducement to join or upon joining the Group.

The emoluments fell within the following bands:

	Number of individuals	
Emoluments band	For the year ended 31 December 2023	For the year ended 31 December 2022
HK\$2,500,001 - HK\$3,000,000	1	1
HK\$3,000,001 - HK\$3,500,000	1	2
HK\$4,000,001 - HK\$4,500,000	1	
HK\$4,500,001 - HK\$5,000,000	1	
HK\$5,500,001 - HK\$6,000,000	1	1
HK\$14,500,001 - HK\$15,000,000	_	1

4.1.2. Transactions with related party

Filen Limited ("Filen"), as the landlord, and Esprit Regional Distribution Limited ("ERDL"), an indirectly wholly-owned subsidiary of the Company, as the tenant, entered into a tenancy agreement dated 18 January 2023 in respect of renewal of tenancy of the whole floor of 13th Floor of China United Centre, No. 28 Marble Road, North Point, Hong Kong ("13/F Premises") for a term of two years commencing from 1 February 2023 and expiring on 31 January 2025 (both days inclusive) at a monthly rental of HK\$296,001.

CUCNP Holdings ("CUCNP"), and Esprit Regional Distribution Limited ("ERDL"), an indirectly wholly-owned subsidiary of the Company, as the tenant, entered into a tenancy agreement dated 18 January 2023 in respect of renewal of tenancy of the whole floor of 27th Floor of China United Centre, No. 28 Marble Road, North Point, Hong Kong ("27/F Premises") for a term of two years commencing from 1 February 2023 and expiring on 31 January 2025 (both days inclusive) at a monthly rental of HK\$302,049.

As at the date of this report, Ms. LO indirectly holds 82.19% equity interests in Filen & CUCNP. Ms. LO is a substantial shareholder of the Company, hence a connected person of the Company. Therefore, each of Filen & CUCNP is an associate of Ms. LO and is a connected person of the Company. Details of the above connected transactions were disclosed in the Company's announcement dated 18 January 2023.

4.2. Share-based payments

HK\$ million	For the year ended 31 December 2023	For the year ended 31 December 2022
Employee share-based compensation benefits	-	-

4.2.1. Share option scheme

The Company adopted a share option scheme on 10 December 2009 (the "2009 Share Option Scheme"). The 2009 Share Option Scheme was terminated on 5 December 2018, notwithstanding that the share options which have been granted and remained outstanding shall continue to be valid and exercisable subject to and in accordance with the terms on which the share options were granted, the provisions of the 2009 Share Option Scheme and the Listing Rules.

4.2. Share-based payments (Continued)

4.2.1. Share option scheme (Continued)

The Company adopted a new share option scheme on 5 December 2018 (the "2018 Share Option Scheme"). The option mandate limit of the 2018 Share Option Scheme has been refreshed upon the shareholders' approval at the special general meeting of the Company held on 6 July 2021, the details of which were disclosed in the circular of the Company dated 15 June 2021. During the year ended 31 December 2023, no share options were granted.

Summary of the major terms of the Share Option Schemes

The following is a summary of the major terms of the 2009 Share Option Scheme and the 2018 Share Option Scheme (collectively the "Share Option Schemes") as required to be disclosed in accordance with the Listing Rules.

Purpose of the Share Option Schemes

The Share Option Schemes are share incentive schemes and are established to recognize and acknowledge the contributions that eligible persons have made or may make to the Group.

The Share Option Schemes provide eligible persons with an opportunity to have a personal stake in the Company with a view to:

- motivating eligible persons to optimize their performance and efficiency for the benefit of the Group; and
- (ii) attracting and retaining or otherwise maintaining ongoing business relationships with eligible persons whose contributions are or will be beneficial to the long-term growth of the Group.

Participants of the Share Option Schemes

The Board of Directors may at its discretion grant share options to:

- (i) any director, employee, consultant, customer, supplier, agent, partner or adviser of or contractor to the Group or a company in which the Group holds an interest or a subsidiary of such company ("Affiliate"); or
- (ii) the trustee of any trust the beneficiary of which or any discretionary trust the discretionary objects of which include any director, employee, consultant, customer, supplier, agent, partner or adviser of or contractor to the Group or an Affiliate; or

(iii) a company beneficially owned by any director, employee, consultant, customer, supplier, agent, partner, adviser of or contractor to the Group or an Affiliate.

Total number of shares available for issue under the Share Option Schemes and percentage of issued share capital as at 31 December 2023

The total number of shares available for issue upon exercise of all outstanding share options already granted under the Share Option Schemes is 10,859,758 shares (the 2009 Share Option Scheme: 8,703,583 shares and the 2018 Share Option Scheme: 2,156,175 shares), representing 0.38% (31 December 2022: 0.82%) of the issued share capital of the Company as at 31 December 2023.

The maximum number of shares available for issue upon exercise of share options not yet granted under the Share Option Schemes is 283,081,734 shares (the 2009 Share Option Scheme: Nil and the 2018 Share Option Scheme: 283,081,734 shares), representing 10% (31 December 2022: 10%) of the issued share capital of the Company as at 31 December 2023.

Maximum entitlement of each participant under the Share Option Schemes

The maximum entitlement of each participant under the Share Option Schemes shall not exceed any limits that may be imposed under the Listing Rules from time to time as amended and in force.

No share options may be granted to any eligible persons which, if exercised in full, would result in the total number of shares issued and to be issued upon exercise of the share options already granted or to be granted to such eligible person under the Share Option Schemes or any other schemes of the Company (including exercised, canceled and outstanding share options) in the 12-month period up to and including the date of such new grant exceeding 1% of the issued share capital of the Company at the date of such new grant. Any grant of further share options above this limit is subject to certain requirements as stipulated in the Listing Rules.

4.2. Share-based payments (Continued)

4.2.1. Share option scheme (Continued)

Period within which the shares must be taken up under a share option under the Share Option Schemes

A share option is exercisable, subject to certain restrictions contained in the Share Option Schemes and the terms on which the share option is granted at any time during the applicable share option period which may be determined by the Board of Directors but which shall in no event be more than 10 years from the date of grant of the share option.

Minimum period for which a share option must be held before it can be exercised under the Share Option Schemes

There is no general requirement on the minimum period for which a share option must be held or the performance targets which must be achieved before a share option can be exercised under the Share Option Schemes. At the time of granting a share option, however, the Board of Directors may, on a case by case basis, make such grant subject to such conditions, restrictions or limitations in relation thereto, including the minimum period for which the share option must be held and/or the performance targets to be achieved, additional to those expressly set forth in the Share Option Schemes as the Board of Directors may in its absolute discretion determine.

Amount payable on application or acceptance of the share option and the period within which payments or calls must or may be made or loans for such purposes must be repaid under the Share Option Schemes

There is no amount payable on application or acceptance of the share option and the period within which payments or calls must or may be made or loans for such purposes must be repaid.

Vesting requirement of the options granted under the Share Option Schemes shall be subject to the terms on which the share options were granted, the provisions of the respective Share Option Schemes and the Listing Rules.

Basis of determining the subscription price under the Share Option Schemes

The price per share at which a grantee may subscribe for shares upon the exercise of a share option is determined by the Board of Directors and shall not be less than the highest of:

- the closing price of the Company's shares as stated in the daily quotations sheet of the Stock Exchange on the date of grant of the relevant share option, which must be a business day (as defined in the Listing Rules);
- (ii) the average closing price of the Company's shares as stated in the Stock Exchange's daily quotations sheets for the five business days immediately preceding the date of grant of the relevant share option; and
- (iii) the nominal value of the Company's share.

The remaining life of the 2009 Share Option Scheme

On 5 December 2018, the shareholders of the Company approved at the annual general meeting of the Company the termination of the 2009 Share Option Scheme and no further share options may be granted under the 2009 Share Option Scheme with effect thereof.

Details of the share options movement during the period and outstanding share options as at 31 December 2023 under the 2009 Share Option Scheme are as follows:

	As at 31 December 2023		As at 31 December 2022	
	Average exercise price	Number of share options	Average exercise price	Number of share options
Balance at beginning of year	7.274	20,194,420	7.318	23,717,925
Lapsed during the year	-	(9,019,124)	-	(473,307)
Forfeited during the year	9.149	(2,471,713)	7.574	(3,050,198)
Balance at end of year	4.798	8,703,583	7.274	20,194,420

4.2. Share-based payments (Continued)

4.2.1. Share option scheme (Continued)

The remaining life of the 2009 Share Option Scheme (Continued)

Share options outstanding at the end of the relevant periods have the following terms:

	Exercise price (Note 1)	Number of share options outstanding	
Expiry date	НК\$	As at 31 December 2023	As at 31 December 2022
Employees			
11 March 2023 *	10.040 (9.550 Note 1)	-	157,769
4 November 2023 *	14.180 (13.480 Note 1)	-	499,602
30 June 2024 *	11.000 (10.460 Note 1)	-	315,537
31 October 2024 *	10.124 (9.630 Note 1)	709,960	1,130,677
13 October 2025 *	6.550 (6.230 Note 1)	788,845	1,051,793
31 October 2026 *	6.870 (6.530 Note 1)	1,051,793	1,104,383
7 November 2027*	4.650 (4.420 Note 1)	946,614	999,204
25 June 2028 *	2.660 (2.530 Note 1)	1,104,382	1,209,562
28 September 2028 *	1.884 (1.790 Note 1)	-	1,051,793
		4,601,594	7,520,320

	Exercise price (Note 1)	Number of share options outstanding	
Expiry date	нк\$	As at 31 December 2023	As at 31 December 2022
Others (Note 2)			
11 March 2023 *	10.040 (9.550 Note 1)	-	7,730,677
4 November 2023 *	14.180 (13.480 Note 1)	-	841,434
31 October 2024 *	10.124 (9.630 Note 1)	946,613	946,613
13 October 2025 *	6.550 (6.230 Note 1)	105,179	105,179
31 October 2026 *	6.870 (6.530 Note 1)	105,179	105,179
7 November 2027 *	4.650 (4.420 Note 1)	105,179	105,179
25 June 2028 *	2.660 (2.530 Note 1)	210,358	210,358
28 September 2028 *	1.884 (1.790 Note 1)	2,629,481	2,629,481
		4,101,989	12,674,100
Total		8,703,583	20,194,420
Weighted average remain	•		
of share options outstand year	ing at end of the	3.3 years	2.4 years

^{*} The share options listed above are vested as of the respective dates of the balance sheet

Note1: Adjustment for exercise price as a result of the rights issue with effect from 21 April 2021

Note 2: Former employees/directors of the Group who were the employees/directors of the Group at the time of the relevant grants

4.2. Share-based payments (Continued)

4.2.1. Share option scheme (Continued)

The remaining life of the 2018 Share Option Scheme

Share options may be granted to eligible persons under the 2018 Share Option Scheme for the period until 4 December 2028, unless there is early termination pursuant to the rules of 2018 Share Option Scheme.

Details of the share options movement during the period and outstanding share options as at 31 December 2023 under the 2018 Share Option Scheme are as follows:

	For the year ended 31 December 2023			ne year ended cember 2022
	Average exercise price	Number of share options	Average exercise price	Number of share options
Balance at beginning of year	1.530	2,892,429	1.530	3,891,633
Forfeited during the year	1.530	(736,254)	1.530	(999,204)
Balance at end of year	1.530	2,156,175	1.530	2,892,429

Share options outstanding at the end of the period have the following terms:

	Exercise price		hare options anding
Expiry date	нк\$	As at 31 December 2023	As at 31 December 2022
Employees			
10 December 2029*	1.604 (1.530 Note 1)	1,630,279	2,366,533
Others (Note 2)			
10 December 2029*	1.604 (1.530 Note 1)	525,896	525,896
		2,156,175	2,892,429
Weighted average rem	•		
of the year		5.9 years	6.9 years

* The share options listed above are vested as of the respective dates of the balance sheet

Note 1: Adjustment for exercise price as a result of the rights issue with effect from 21 April 2021

Note 2: Former employees/directors of the Group who were the employees/directors of the Group at the time of the relevant grants

4.2.2. Share Award Scheme

The Company adopted a share award scheme on 6 July 2021 (the "Share Award Scheme") There were no outstanding awarded shares under the Share Award Scheme as at 31 December 2023. As no approval for refreshment of annual limit under the Share Award Scheme was sought at the annual general meeting of the Company held on 19 June 2023, no share awards were available for grant under the Share Award Scheme as at 31 December 2023.

Summary of the major terms of the Share Award Schemes

The following is a summary of the major terms of the Share Award Schemes.

Purpose of the Share Award Schemes

The purpose of the Share Award Scheme is to recognize the contributions by certain eligible participants (including any employee, consultant, executive of officers, directors and senior management of any member of the Group), and to provide them incentives; and to attract suitable personnel with relevant experience in the Group's business. The details of the Share Award Scheme were disclosed in the circular of the Company dated 15 June 2021.

Participants of the Share Award Schemes

Pursuant to the rules relating to the Share Award Scheme, the Board of Directors may at its discretion grant awarded shares to any employee, consultant, executive or officers, directors and senior management of any member of the Group who has contributed or may contribute to the growth and development of the Group.

Total number of shares available for award under the Share Award Schemes and percentage of issued share capital as at 31 December 2023

The total number of shares available for award under the Share Award Scheme is 283,081,734 shares, representing 10% of the issued shares of the Company as at 31 December 2023 (31 December 2022: 10%), subject to an annual limit equal to 3% of the Company's issued shares as at the adoption date of the Share Award Scheme and the Listing Rules.

4.2. Share-based payments (Continued)

4.2.2. Share Award Scheme (Continued)

Maximum entitlement of each participant under the Share Award Schemes

The maximum entitlement of each eligible participant under the Share Award Scheme shall not exceed 1% of the issued share capital of the Company as at the date of grant of the award.

Vesting requirement of the awarded shares granted under the Share Award Schemes shall be subject to the terms on which the awarded shares were granted, the provisions of the respective Share Award Schemes and the Listing Rules.

Vesting period and condition(s) of awards granted under the Share Award Scheme

The Board is entitled to impose any condition(s) as it deems appropriate in its absolute discretion with respect to the vesting of the awarded shares on eligible participants selected by the Board under the Share Award Scheme (the "Selected Grantees") (including without limitation the vesting period within which the shares awarded may be exercised by the Selected Grantee under the Share Award Scheme, the vesting period of the shares granted under the Share Award Scheme.)

Amount payable on application or acceptance of the share award and the period within which payments or calls must or may be made or loans for such purposes must be repaid under the Share Award Scheme

Selected Grantees are not required to make any payment to accept an award and the relevant subscription price will be paid by the Company.

Basis of determining the purchase price of shares awarded, if any, under the Share Award Scheme

As no payment is required to be made by the Selected Grantees, the basis of determining the purchase price of share awarded in the Share Award Scheme is not applicable herein.

Remaining life of the Share Award Scheme

Share may be granted to eligible persons under the Share Award Scheme for the period until 6 July 2031, unless there is early termination pursuant to the rules of Share Award Scheme.

During the year end 31 December 2023, there is no movement for the Share Award Scheme (31 December 2022: nil). There was no outstanding awarded shares under the Share Award Scheme as at 31 December 2023.

The Share Award Scheme shall be subject to the administration of the Board in accordance with the rules of the Share Award Scheme, the Company does not hold any awarded shares pending the vesting date so no trustee has been appointed in respect of the Share Award Scheme's administration.

4.3. Loss per share

4.3.1. Basic

Basic loss per share is calculated by dividing the loss attributable to shareholders of the Company by the weighted average number of ordinary shares in issue during the year less shares held for Share Award Scheme.

	For the year ended 31 December 2023	For the year ended 31 December 2022
Loss attributable to shareholders of the Company (HK\$ million)	(2,339)	(664)
Number of ordinary shares in issue at 1 January (million)	2,831	2,831
Weighted average number of ordinary shares in issue less shares held for Share Award Scheme (million)	2,831	2,831
Basic loss per share (HK\$ per share)	(0.83)	(0.23)

4.3.2. Diluted

Diluted loss per share is calculated based on dividing the loss attributable to shareholders of the Company by the weighted average number of ordinary shares in issue during the year (less shares held for Share Award Scheme) adjusted by the dilutive effect of share options and awarded shares.

	For the year ended 31 December 2023	For the year ended 31 December 2022
Loss attributable to shareholders of the Company (HK\$ million)	(2,339)	(664)
Weighted average number of ordinary shares in issue less shares held for Share Award Scheme (million)	2,831	2,831
Adjustments for share options and awarded shares (million)	-	-
Weighted average number of ordinary shares for diluted earnings per share (million)	2,831	2,831
Diluted loss per share (HK\$ per share)	(0.83)	(0.23)

4.3. Loss per share (Continued)

4.3.2. Diluted (Continued)

Diluted loss per share for the year ended 31 December 2023 and year ended 31 December 2022 was the same as the basic loss per share since the share options and awarded shares had anti-dilutive effect.

4.4. Auditor's remuneration

HK\$ million	For the year ended 31 December 2023	For the year ended 31 December 2022
Nature of the services		
Audit services	17	16
Non-audit services	1	5
Auditor's remuneration total	18	21

5. UNRECOGNIZED ITEMS

5.1. Commitments

HK\$ million	As at 31 December 2023	As at 31 December 2022
Intangible assets		
Contracted but not provided for	-	4
Property, plant and equipment		
Contracted but not provided for	12	-

Note: Committed borrowing to joint venture is contracted but not provided for and is disclosed in note 2.6.5.

5.2. Events occurring after the reporting period

Change of Directors of the Company and Composition of the Committee Members of the Board

(i) Mr. STRIPPOLI Anthony Nicola has been appointed as an Executive Director of the Company and a member of the General Committee of the Board with effect from 20 February 2024. He is the Chief Operations Officer, Americas, of the Group since January 2024. For further details, please refer to the announcement of the Company dated 20 February 2024. (ii) Mr. SCHLANGMANN Wolfgang Paul Josef has resigned as an Executive Director of the Company and a member of the General Committee of the Board with effect from 25 March 2024. For further details, please refer to the announcement of the Company dated 25 March 2024.

Insolvency Filing by a Switzerland Subsidiary

The directors (the "ESRA Board") of Esprit Switzerland Retail AG ("ESRA") (an indirect wholly-owned subsidiary of the Company) resolved, after due and careful consideration, (i) to apply for the commencement of the insolvency proceeding over ESRA's assets (the "Switzerland Insolvency Filing") at the competent court of Switzerland; (ii) to approve the Switzerland Insolvency Filing; and (iii) subsequently, the Switzerland Insolvency Filing was made on 25 March 2024.

ESRA, a company incorporated in Switzerland, is an indirectly wholly-owned subsidiary of the Company and is primarily engaged in retail distribution of apparel and accessories in Switzerland. The Company is now focusing on a comprehensive reorganization and on strengthening its business with wholesale and franchise partners, as well as generating new momentum in E-commerce. The insolvency of ESRA and the closure of the stores belonging to ESRA was unavoidable.

The overall economic slowdown in combination with the sharp rise in energy and logistics costs, negative consumer sentiment in Europe and the long-term legacy high rents for the unsuitably sized stores ultimately made it unviable financially to continue the retail business as it is currently structured in Switzerland. In light of the aforementioned reasons, which leads to the tight liquidity situation of ESRA under the Europe retail business. The ESRA Board reported to the Board that ESRA has become cash flow insolvent and it is in the best interests of the Group to proceed with the Switzerland Insolvency Filing.

The Switzerland Insolvency Filing shall have no direct material adverse impact on the Group and the business and operations of the Group remain normal. The Group will continue to evaluate all restructuring options and contingency plans in order to preserve value of the Group's business. For further details, please refer to the announcement of the Company dated 25 March 2024 and the clarification announcement of the Company dated 26 March 2024.

6. SUMMARY OF SIGNIFICANT ACCOUNTING POLICIES

6.1. Principles of consolidation

6.1.1. Subsidiaries

Subsidiaries are all entities over which the Group has control. The Group controls an entity where the Group is exposed to, or has rights to, variable returns from its involvement with the entity and has the ability to affect those returns through its power to direct the activities of the entity. Subsidiaries are fully consolidated from the date on which control is transferred to the Group. They are deconsolidated from the date that control ceases.

The acquisition method of accounting is used to account for business combinations by the Group.

The consideration transferred for the acquisition of a subsidiary is the fair values of the assets transferred, the liabilities incurred and the equity interests issued by the Group. The consideration transferred includes the fair value of any asset or liability resulting from a contingent consideration arrangement. Acquisition-related costs are expensed as incurred. Identifiable assets acquired and liabilities and contingent liabilities assumed in a business combination are measured initially at their fair values at the acquisition date. On an acquisition-by-acquisition basis, the Group recognizes any non-controlling interest in the acquiree either at fair value or at the non-controlling interest's proportionate share of the acquiree's net assets. When a business combination is achieved in stages, the Group remeasures its previously held interest in the acquiree at its fair value at the date when control is obtained, with any resulting gain or loss recognized in the statement of profit or loss.

The excess of the consideration transferred, the amount of any non-controlling interest in the acquiree and the acquisition-date fair value of any previously held equity interest in the acquiree over the fair value of the identifiable net assets acquired is recorded as goodwill. If this is less than the fair value of the net assets of the subsidiary acquired in the case of a bargain purchase, the difference is recognized directly in the statement of profit or loss.

Intercompany transactions, balances and unrealized gains on transactions between Group companies are eliminated. Unrealized losses are also eliminated unless the transaction provides evidence of an impairment of the transferred asset. Accounting policies of subsidiaries have been changed where necessary to ensure consistency with the policies adopted by the Group.

6.1.2. Separate Financial Statements

Investments in subsidiaries are accounted for at cost less impairment. Cost includes direct attributable costs of investment. The results of the subsidiaries are accounted for by the Company on the basis of dividends received and receivable. In addition, the contribution to the Company's Share Award Scheme Trust, a controlled entity, is stated at cost in "Contribution to Share Award Scheme Trust" first, and then will be transferred to the "Shares held for Share Award Scheme" under equity when the contribution is used for the acquisition for the shares of the Company.

Impairment testing of the investments in subsidiaries is required upon receiving dividends from these investments if the dividend exceeds the total comprehensive income of the subsidiaries in the year the dividend is declared or if the carrying amount of the investment in the separate financial statements exceeds the carrying amount in the consolidated financial statements of the investee's net assets including goodwill.

6.1.3. Segment reporting

Operating segments are reported in a manner consistent with the internal reporting provided to the chief operating decision maker. The chief operating decision maker, who is responsible for allocating resources and assessing performance of the operating segments, have been identified as the executive directors that make strategic decisions.

6.1.4. Interest in at equity interests in associates

Interests in equity-accounted investees are part of non-controlling interests ("associates"). Associates are all entities over which the Group has significant influence but not control. This is generally the case where the Group holds between 20% and 50% of the voting rights, but also in those cases where the major shareholder lost control (e.g. due to insolvency proceedings).

6.1. Principles of consolidation (Continued)

6.1.4. Interest in at equity interests in associates (Continued)

Interests in associates are accounted for using the equity method. They are initially recognized at cost. Subsequent to initial recognition, the consolidated financial statements include the Group's share of the profit or loss and OCI of equity-accounted investees, until the date on which significant influence or joint control ceases.

6.1.5. Foreign currency translation

Functional and presentation currency

The consolidated financial statements are presented in Hong Kong Dollar (HK\$), which is Group's presentation currency.

Transactions and balances

Foreign currency transactions are translated into the presentation currency using the exchange rates at the dates of the transactions. Foreign exchange gains and losses resulting from the settlement of such transactions, and from the translation of monetary assets and liabilities denominated in foreign currencies at 6 months end exchange rates, are generally recognized in profit or loss.

Foreign exchange gains and losses that relate to borrowings are presented in the statement of profit or loss, within finance costs. All other foreign exchange gains and losses are presented in the statement of profit or loss on a net basis within other operating costs.

6.1.6. Group companies

The results and financial position of foreign operations (none of which has the currency of a hyperinflationary economy) that have a functional currency different from the presentation currency are translated into the presentation currency as follows:

 assets and liabilities for each balance sheet presented are translated automatically in the system with the closing rate at the date of that balance sheet,

- income and expenses for each statement of profit or loss and statement of comprehensive income are translated automatically in the system at monthly average exchange rates (unless this is not a reasonable approximation of the cumulative effect of the rates prevailing on the transaction dates, in which case income and expenses are translated at the dates of the transactions), and
- all resulting exchange differences are recognized in other comprehensive income.

On consolidation, exchange differences arising from the translation of any net investment in foreign entities are recognized in other comprehensive income. When a foreign operation is sold or any borrowings forming part of the net investment are repaid, the associated exchange differences are reclassified to profit or loss, as part of the gain or loss on sale. When an inter-company loan balance which forms part of the net investment in a foreign entity is repaid, such exchange differences are transferred to the statement of profit or loss.

Goodwill and fair value adjustments arising on the acquisition of a foreign operation are treated as assets and liabilities of the foreign operation and translated at the closing rate. Exchange differences arising are recognized in equity.

6.2. Rounding of amounts

All amounts disclosed in the financial statements and notes have been rounded off to the nearest million currency units unless otherwise stated.

6.3. Revenue recognition

Revenue comprises the fair value of the consideration received or receivable for the sale of goods and services, net of value-added tax, returns, rebates and discounts and after eliminating sales within the Group. Goods and services are transferred to customers at a point in time. Revenue is recognized as follows:

6.3.1. Sales of goods - wholesale

Sales of goods are recognized on the transfer of control of a product to the customer, which generally coincides with the time when the goods are delivered to the customer and title has been passed that the customer has the ability to direct the use of and obtain the benefit of the product.

6.3. Revenue recognition (Continued)

6.3.2. Sales of goods - retail including e-shop

Sales of goods are recognized on sale of a product transferred to the customer in store or upon delivery. Retail sales are mainly paid by cash or by credit card.

Payment of the transaction price is due immediately when the customer purchases the products and takes delivery in store. It is the Group's policy to sell its products to the end customer with a right of return. Therefore, a refund liability (included in creditors and accrued charges) and a right to the returned goods (included in current debtors, deposits and prepayments) are recognized for the products expected to be returned. Accumulated experience is used to estimate such returns at the time of sale at a portfolio level (expected value method). Because the number of products returned has been steady for years, it is highly probable that a significant reversal in the cumulative revenue recognized will not occur. The validity of this assumption and the estimated amount of returns are reassessed at each reporting date.

6.3.3. Customers loyalty program

The Group runs customer loyalty programs which award credit points upon sales of products to the loyal customers who have joined the programs. Portion of the consideration received from the sale of products is allocated to the credit points. Revenue of this portion of the consideration is deferred and will be recognized when the points are redeemed, expired or forfeited.

6.3.4. Licensing income

Licensing income is recognized on an accrual basis in accordance with the substance of the relevant agreements.

6.4. Interest income

Interest income is recognized on a time proportion basis using the effective interest method.

6.5. Income Tax

The income tax expense or income for the year is the tax payable on the current year's taxable income, based on the applicable income tax rate for each jurisdiction, adjusted by deferred tax income or expenses resulting from changes in deferred tax assets and liabilities attributable from temporary differences and from unused tax losses.

The current income tax charge is calculated on the basis of the tax laws enacted or substantively enacted at the end of the reporting period in the countries where the company and its subsidiaries and associates operate and generate taxable income. Management periodically evaluates positions taken in tax returns with respect to situations in which applicable tax regulation is subject to interpretation. It accounts for liabilities, where appropriate, on the basis of amounts expected to be paid to the tax authorities.

Deferred tax expense is provided in full, using the liability method, on temporary differences arising between the tax bases of assets and liabilities and their carrying amounts in the consolidated financial statements. However, deferred tax liabilities are not recognized if they arise from the initial recognition of goodwill. Deferred tax expense is also not accounted for if it arises from initial recognition of an asset or liability in a transaction other than a business combination that, at the time of the transaction, affects neither accounting nor taxable profit or loss. Deferred tax income and expense are determined using tax rates (and laws) that have been enacted or substantially enacted by the end of the reporting period and are expected to apply when the related deferred tax asset is realized or the deferred tax liability is settled.

Deferred tax assets are recognized only if it is probable that future taxable amounts will be available to utilize those temporary differences and losses.

Deferred tax liabilities and assets are not recognized for temporary differences between the carrying amount and tax bases of investments in foreign operations where the company is able to control the timing of the reversal of the temporary differences and it is probable that the differences will not reverse in the foreseeable future.

6.5. Income Tax (Continued)

Deferred tax assets and liabilities are offset where there is a legally enforceable right to offset current tax assets and liabilities and where the deferred tax balances relate to the same taxation authority. Current tax assets and tax liabilities are offset where the entity has a legally enforceable right to offset and intends either to settle on a net basis, or to realize the asset and settle the liability simultaneously.

Current and deferred tax income or expense is recognized in statement of profit or loss, except to the extent that it relates to items recognized in other comprehensive income or directly in equity. In this case, the tax is also recognized in other comprehensive income or directly in equity, respectively.

6.6. Impairment

6.6.1. Impairment of receivables

The Group assesses on a forward-looking basis the expected credit losses associated with its debt instruments carried at amortized cost and fair value through other comprehensive income (FVTOCI). The impairment methodology applied depends on whether there has been a significant increase in credit risk.

Furthermore, the Group assessed at the end of each reporting period whether there was objective evidence that the Group will not be able to collect all the amounts due according to the original terms of receivables. A provision for impairment of trade receivables is established when the impact on the estimated future cash flows of the financial asset could be reliably estimated.

For trade receivables, the Group applies the simplified approach permitted by IFRS 9, which requires expected lifetime losses to be recognized from initial recognition of the receivables, see note 2.7.2 for further details.

Expected credit losses are a probability-weighted estimate of credit losses. Credit losses are estimated based on the present value of the cash shortfalls between the cash flow receivable in accordance with the terms of the contract and the cash flow expected to receive. In measuring the expected credit losses, the Group takes into account reasonable and supportable information that is available without undue cost or effort. This includes information about past events, current conditions and forecasts of future economic conditions.

For all other financial assets measured at amortized cost and at FVTOCI, the Group recognizes a loss allowance equal to twelve month expected credit loss unless there has been a significant increase in credit risk of the financial instrument since initial recognition, in which case the loss allowance is measured at an amount equal to lifetime expected credit losses.

When there is a significant increase in credit risk or the proceeds receivables are not settled in accordance with the terms stipulated in the agreements, management consider these receivables as underperforming or non-performing and impairment is measured as lifetime expected credit loss.

6.6.2. Impairment of non-financial assets

Assets that have an indefinite useful life are not subject to amortization and are tested for impairment annually or whenever events or changes in circumstances indicate that the carrying amount may not be recoverable. Assets that are subject to amortization are reviewed for impairment whenever events or changes in circumstances indicate that the carrying amount may not be recoverable. An impairment loss is recognized immediately for the amount by which the asset's carrying amount exceeds its recoverable amount. The recoverable amount is the higher of an asset's fair value less costs of disposal and value in use.

For the purposes of assessing impairment, assets other than goodwill are grouped at the lowest levels for which there are separately identifiable cash flows (cash-generating units ("CGUs")). Goodwill is allocated to CGUs for the purposes of impairment testing. The allocation is made to those CGUs or groups of CGUs that are expected to benefit from the business combination in which the goodwill arose.

6.6. Impairment (Continued)

6.6.2. Impairment of non-financial assets (Continued)

An impairment loss recognized in prior years for an asset other than goodwill is reversed if there has been a change in the estimates used to determine the recoverable amount. An impairment loss is reversed only to the extent that the assets' carrying amount does not exceed the carrying amount that would have been determined if no impairment loss had been recognized. Any goodwill impairment is recognized immediately as an expense and is not subsequently reversed.

6.7. Intangible assets

6.7.1. Goodwill

Goodwill represents the excess of the consideration transferred, the amount of any non-controlling interest in the acquiree and the acquisition-date fair value of any previously held equity interest in the acquiree over the fair value of the identifiable net assets acquired. Goodwill on acquisitions of subsidiaries is included in intangible assets.

Goodwill included in intangible assets is tested annually for impairment and carried at cost less accumulated impairment losses. Gains and losses on the disposal of an entity include the carrying amount of goodwill relating to the entity sold.

Goodwill is allocated to cash-generating units for the purpose of impairment testing. The allocation is made to those cash-generating units or groups of cash-generating units that are expected to benefit from the business combination in which the goodwill arose. The units or groups of units are identified at the lowest level at which goodwill is monitored for internal management purposes (note 2.1).

6.7.2. Trademarks and licenses

Separately acquired trademarks and licenses are shown at historical cost. Trademarks with indefinite useful lives are carried at cost less accumulated impairment losses, if any. They are not amortized but are tested for impairment (note 2.6.1).

6.7.3. Software

Software is stated at cost less any impairment losses and is amortized on the straight-line basis over the shorter of the estimated economic life.

6.7.4. Customer relationships

Customer relationships acquired in a business combination are recognized at fair value at the acquisition date. The customer relationships have an expected life of 2 years and are carried at cost less accumulated amortization. Amortization is calculated using the straight-line method over the expected life of the customer relationships.

6.8. Leases, right-of-use assets

Group as lessee

The Group leases various offices, warehouses, retail stores, equipment and motor vehicles. Rental contracts are typically made for fixed periods, but may have extension options as described below.

Contracts may contain both lease and non-lease components. The Group allocates the consideration in the contract to the lease and non-lease components based on their relative stand-alone prices. However, for leases of real estate for which the Group is a lessee, it has elected not to separate lease and non-lease components and instead accounts for these as a single lease component.

Lease terms are negotiated on an individual basis and contain a wide range of different terms and conditions. The lease agreements in which the Group act as a lessee do not impose any covenants other than the security interests. Leased assets are not used as security for borrowing purposes.

Leases are recognized as a right-of-use asset and a corresponding liability at the date at which the leased asset is available for use by the Group.

Assets and liabilities arising from a lease are initially measured on a present value basis. Lease liabilities include the net present value of the following lease payments:

- fixed payments (including in-substance fixed payments), less any lease incentives receivable;
- variable lease payment that are based on an index or a rate, initially measured using the index or rate as at the commencement date;

6.8. Leases, right-of-use assets (Continued) Group as lessee (Continued)

- amounts expected to be payable by the Group under residual value guarantees;
- the exercise price of a purchase option if the Group is reasonably certain to exercise that option; and
- payments of penalties for terminating the lease, if the lease term reflects the Group exercising that option.

Lease payments to be made under reasonably certain extension options are also included in the measurement of the liability.

The lease payments are discounted using the interest rate implicit in the lease. If that rate cannot be readily determined, which is generally the case for leases in the Group, the lessee's incremental borrowing rate is used, being the rate that the individual lessee would have to pay to borrow the funds necessary to obtain an asset of similar value to the right-of-use asset in a similar economic environment with similar terms, security and conditions.

To determine the incremental borrowing rate, the Group:

- where possible, uses recent third-party financing received by the individual lessee as a starting point, adjusted to reflect changes in financing conditions since third party financing was received;
- uses a build-up approach that starts with a risk-free interest rate adjusted for credit risk for leases held by the Group, which does not have recent third-party financing; and
- makes adjustments specific to the lease, e.g. term, country, currency and security.

The Group is exposed to potential future increases in lease payments based on an index or rate, which are not included in the lease liability until they take effect. When adjustments to lease payments based on an index or rate take effect, the lease liability is reassessed and adjusted against the right-of-use asset.

Lease payments are allocated between principal and finance cost. The finance cost is charged to profit or loss over the lease period so as to produce a constant periodic rate of interest on the remaining balance of the liability for each year.

Right-of-use assets are measured at cost comprising the following:

- the amount of the initial measurement of lease liability:
- any lease payments made at or before the commencement date less any lease incentives received:
- any initial direct costs; and
- restoration costs.

Right-of-use assets are generally depreciated over the shorter of the asset's useful life and the lease term on a straight-line basis. If the Group is reasonably certain to exercise a purchase option, the right-of-use asset is depreciated over the underlying asset's useful life.

Extension and termination options

Extension and termination options are included in a number of property and equipment leases across the Group. These are used to maximize operational flexibility in terms of managing the assets used in the Group's operations. The majority of extension and termination options held are exercisable only by the Group and not by the respective lessor.

The Group assesses at lease commencement date whether it is reasonably certain to exercise the extension options. If there is a significant event or significant changes in circumstances within its control the Group also reassesses whether it is reasonably certain to exercise the option.

6.9. Property, plant and equipment

Property, plant and equipment, other than freehold land, are stated at historical cost less accumulated depreciation and accumulated impairment losses (if any). Historical cost includes expenditure that is directly attributable to the acquisition of the items.

6.9. Property, plant and equipment (Continued)

Subsequent costs are included in the asset's carrying amount or recognized as a separate asset, as appropriate, only when it is probable that future economic benefits associated with the item will flow to the Group and the cost of the item can be measured reliably. The carrying amount of any component accounted for as a separate asset is derecognized when replaced. All other repairs and maintenance are charged to the statement of profit or loss during the reporting period in which they are incurred.

The depreciation methods and periods used by the Group are the following:

The principal annual rates are

Buildings	3.3% - 5.0%
Plant and machinery	30.0%
Furniture and office equipment	10.0% - 33.3%
Motor vehicles	25.0% - 30.0%

- Freehold land is not depreciated. Leasehold land and leasehold improvements are depreciated over the initial lease terms. Fixtures are depreciated over the shorter of five years and their estimated useful lives on a straight-line basis. Depreciation on other assets is calculated using the straight-line method to write down their cost to their residual values over their estimated useful lives.
- No depreciation is provided for construction in progress until it is completed and ready for use.

The assets' residual values and useful lives are reviewed, and adjusted if appropriate, at the end of each reporting period.

An asset's carrying amount is written down immediately to its recoverable amount if the asset's carrying amount is greater than its estimated recoverable amount (note 3.1.6).

Gains and losses on disposals are determined by comparing proceeds with carrying amount. These are included in statement of profit or loss.

6.10. Investments and other financial assets6.10.1. Classification

The Group classifies its financial assets in the following measurement categories:

- those to be measured subsequently at fair value (either through OCI or through profit or loss), and
- those to be measured at amortized cost.

The classification depends on the entity's business model for managing the financial assets and the contractual terms of the cash flows.

For assets measured at fair value, gains and losses will either be recorded in profit or loss or OCI. For investments in equity instruments that are not held for trading, this will depend on whether the Group has made an irrevocable election at the time of initial recognition to account for the equity investment at fair value through other comprehensive income (FVTOCI).

The Group reclassifies debt investments when and only when its business model for managing those assets changes.

6.10.2. Recognition and derecognition

Regular way purchases and sales of financial assets are recognized on trade date, being the date on which the Group commits to purchase or sell the asset. Financial assets are derecognized when the rights to receive cash flows from the financial assets have expired or have been transferred and the Group has transferred substantially all the risks and rewards of ownership.

6.10.3. Measurement

At initial recognition, the Group measures a financial asset at its fair value plus, in the case of a financial asset not at fair value through profit or loss (FVTPL), transaction costs that are directly attributable to the acquisition of the financial asset. Transaction costs of financial assets carried at FVTPL are expensed in profit or loss.

Financial assets with embedded derivatives are considered in their entirety when determining whether their cash flows are solely payment of principal and interest.

6.10. Investments and other financial assets (Continued)

6.10.3. Measurement (Continued)

Debt instruments

Subsequent measurement of debt instruments depends on the Group's business model for managing the asset and the cash flow characteristics of the asset. There are three measurement categories into which the Group classifies its debt instruments:

- Amortized cost: Assets that are held for collection of contractual cash flows, where those cash flows represent solely payments of principal and interest, are measured at amortized cost. Interest income from these financial assets is included in finance income using the effective interest rate method. Any gain or loss arising on derecognition is recognized directly in profit or loss and presented in other operating costs together with foreign exchange gains and losses. Impairment losses are presented as separate line item in the statement of profit or loss.
- FVTOCI¹: Assets that are held for collection of contractual cash flows and for selling the financial assets, where the assets' cash flows represent solely payments of principal and interest, are measured at FVTOCI. Movements in the carrying amount are taken through OCI, except for the recognition of impairment gains or losses, interest income and foreign exchange gains and losses, which are recognized in profit or loss. When the financial asset is derecognized, the cumulative gain or loss previously recognized in OCI is reclassified from equity to profit or loss and recognized in other operating costs. Interest income from these financial assets is included in finance income using the effective interest rate method. Foreign exchange gains and losses are presented in other operating costs and impairment expenses are presented as separate line item in the statement of profit or loss.
- FVTPL: Assets that do not meet the criteria for amortized cost or FVTOCI are measured at FVTPL. A gain or loss on a debt investment that is subsequently measured at FVTPL is recognized in profit or loss and presented net within other operating costs in the reporting period in which it arises.

Equity instruments

The Group subsequently measures all equity investments at fair value. Where the Group's management has elected to present fair value gains and losses on equity investments in OCI, there is no subsequent reclassification of fair value gains and losses to profit or loss following the derecognition of the investment. Dividends from such investments continue to be recognized in profit or loss as other income when the Group's right to receive payments is established.

Changes in the fair value of financial assets at FVTPL are recognized in other operating costs in the statement of profit or loss as applicable. Impairment losses (and reversal of impairment losses) on equity investments measured at FVTOCI are not reported separately from other changes in fair value.

6.11. Inventories

Inventories are stated at the lower of cost and net realizable value with cost being determined on a weighted average basis. Cost comprises the direct costs of merchandise and charges that have been incurred in bringing inventories to their current location and condition. Net realizable value is the estimated selling price in the ordinary course of business, less applicable variable selling expenses.

6.12. Trade receivables

Receivables are recognized initially at fair value and subsequently measured at amortized cost using the effective interest method, less provision for impairment. If collection of receivables is expected in one year or less (or in the normal operating cycle of the business if longer), they are classified as current assets. If not, they are classified as non-current assets.

Currently, debt or equity instruments classified as FVOCI are not held.

6.12. Trade receivables (Continued)

For trade receivables, the Group applies the simplified approach permitted under IFRS 9 which requires expected lifetime losses to be recognized from initial recognition of the receivables. Expected credit losses are estimated using a provision matrix based on the Group's historical credit loss experience, adjusted for factors that are specific to the debtors and an assessment of both the current and forecast economic conditions at the reporting date. Significant financial difficulties of the debtor, probability that the debtor will enter bankruptcy or financial reorganization, and default or delinquency in payments are considered for the estimation of the expected credit losses. Expected credit losses are remeasured at each reporting date to reflect changes in the financial asset's credit risk. Any change in the expected credit loss amount is recognized as an impairment loss or reversal of impairment loss in the statement of profit or loss, with corresponding adjustment to the carrying amount through a loss allowance account. The amount of the provision is the difference between the asset's carrying amount and the present value of estimated future cash flow, discounted at the original effective interest rate. The carrying amount of the assets is reduced through the use of an allowance account, and the amount of provision is recognized in the statement of profit or loss. When a trade receivable is uncollectible, it is written off against the allowance account for trade receivables. Subsequent recoveries of amounts previously written off are credited to the statement of profit or loss.

Trade receivables are written off where there is no reasonable expectation of recovery. Indicators that there is no reasonable expectation of recovery include, amongst others, the failure of a debtor to engage in a repayment plan with the Group, and a failure to make contractual payments for a period of greater than 120 days past due. Impairment losses on trade receivables are presented as net impairment losses within operating profit or loss. Subsequent recoveries of amounts previously written off are credited against the same line item.

6.13. Cash and cash equivalents

Cash and cash equivalents include cash on hand, deposits held at call with financial institutions, other short-term, highly liquid investments with original maturities of three months or less that are readily convertible to known amounts of cash and which are subject to an insignificant risk of changes in value, and bank overdrafts. Bank overdrafts are shown within borrowings in current liabilities in the balance sheet.

6.14. Trade creditors

These amounts represent liabilities for goods and services provided to the Group prior to the end of the financial year which are unpaid. The amounts are unsecured. Invoices are issued on a monthly basis and are usually payable within 30 days. Trade and other payables are presented as current liabilities unless payment is not due within twelve months after the reporting period. Payables denominated in foreign currencies are translated at the year-end exchange rates. The resulting gains or losses are recorded in the consolidated statement of profit or loss, with the exception of the gains or losses resulting from the translation of inter-company long-term loans. The impacts of translation of these items have been reflected in other comprehensive income. They are recognized initially at fair value and subsequently measured at amortized cost using the effective interest method.

6.15. Provisions

Provisions for legal claims, reinstatements and make good obligations are recognized when the Group has a present legal or constructive obligation as a result of past events, it is probable that an outflow of resources will be required to settle the obligation, and the amount can be reliably estimated. Provisions are not recognized for future operating losses.

Where there are a number of similar obligations, the likelihood that an outflow will be required in settlement is determined by considering the class of obligations as a whole. A provision is recognized even if the likelihood of an outflow with respect to any one item included in the same class of obligations may be small.

6.15. Provisions (Continued)

Provisions are measured at the present value of management's best estimate of the expenditure required to settle the present obligation at the end of the reporting period. The discount rate used to determine the present value is a pre-tax rate that reflects current market assessments of the time value of money and the risks specific to the liability. The increase in the provision due to the passage of time is recognized as interest expense.

A provision for restructuring is recognized when the Group has approved a detailed and formal restructuring plan and the restructuring either has commenced or has been announced publicly. Future operating losses are not provided for.

6.16. Fair value estimation

IFRS 7 requires disclosure for financial instruments that are measured at fair value by level of the following fair value measurement hierarchy:

Level 1	Level 2	Level 3		
quoted prices (unadjusted) in active markets for identical assets or liabilities.	inputs other than quoted prices included within Level 1 that are observable for the asset or liability, either directly (i.e. as prices) or indirectly (i.e. derived from prices).	observable market data (unobservable		

The fair value of financial instruments traded in active markets is based on quoted market prices at the date of the balance sheet. A market is regarded as active if quoted prices are readily and regularly available from an exchange, dealer, broker, industry group, pricing service, or regulatory agency, and those prices represent actual and regularly occurring market transactions on an arm's length basis. These instruments are included in Level 1.

The fair value of financial instruments that are not traded in an active market (for example, over-the-counter derivatives) is determined by using valuation techniques. These valuation techniques maximize the use of observable market data where it is available and rely as little as possible on entity specific estimates. If all significant inputs required to fair value an instrument are observable, the instrument is included in Level 2.

If one or more of the significant inputs is not based on observable market data, the instrument is included in Level 3.

6.17. Financial guarantee contracts

A financial guarantee contract is a contract that requires the Company to make specified payments to reimburse the holder for a loss. It incurs because a specified debtor fails to make payments when due in accordance with the original or modified terms of a debt instrument.

Financial guarantee contracts are initially recognized at fair value on the date the guarantee was given. Subsequently, the liabilities under such guarantees are measured at the higher of the best estimate of the expenditure required to settle any financial obligation arising at the date of the balance sheet and the initial measurement. These estimates are determined based on debtors' payment history, supplemented by the judgment of management of the Group.

6.18. Employee benefits

6.18.1. Pension obligations

The Group principally participates in defined contribution plans and pays contributions to publicly or privately administered pension plans on a mandatory, contractual or voluntary basis. The Group has no further payment obligations once the contributions have been paid. The contributions are recognized as employee benefit expense when they are due and if applicable, are reduced by contributions forfeited by those employees who leave the scheme or the plan prior to vesting fully in the contributions.

The Group also participates in defined benefit pension plan in a country in Europe. The asset or liability recognized in the balance sheet in respect of the defined benefit pension plan is the present value of the defined benefit obligations at the end of the reporting period less the fair value of plan assets. The defined benefit obligations are calculated annually by independent actuaries using the projected unit credit method. The present value of the defined benefit obligations is determined by discounting the estimated future cash outflows using interest rates of government bonds and high-quality corporate bonds.

6.18. Employee benefits (Continued)

6.18.1. Pension obligations (Continued)

The current service cost of the defined benefit plan, recognized in the statement of profit or loss in employee benefit expense, except where included in the cost of an asset, reflects the increase in the defined benefit obligations results from employee service in the current year, benefit changes, curtailments and settlements.

Past-service costs are recognized immediately in the statement of profit or loss. Changes in the present value of the defined benefit obligations resulting from plan amendments or curtailments are recognized immediately in the statement of profit or loss as past service costs.

The net interest cost is calculated by applying the discount rate to the net balance of the defined benefit obligations and the fair value of plan assets. This cost is included in employee benefit expense in the statement of profit or loss.

Remeasurement arising from experience adjustments and changes in actuarial assumptions are charged or credited to equity in other comprehensive income in the reporting period in which they arise.

6.18.2. Share options

The Group operates an equity-settled, share-based compensation plan to grant share options to directors, employees and consultants of the Group in exchange for their services provided to the Group. The cost of equity-settled transactions with directors, employees and consultants is measured by reference to the fair value at the date at which they are granted. The fair value of the share options granted is recognized as an expense over the relevant period of the service (the vesting period of the share options). The total amount to be expensed over the vesting period is determined by reference to the fair value of the share options granted, excluding the impact of any non-market vesting conditions. Non-market vesting conditions are included in assumptions about the number of share options that are expected to be vested. The Group recognizes the impact of the revision of original estimates, if any, in the statement of profit or loss, and a corresponding adjustment to equity.

When the share options are exercised, the proceeds received net of any directly attributable transactions cost are credited to share capital and share premium.

The grant of share options by the Company over its equity instruments to the employees of subsidiaries is treated as a capital contribution. The fair value of employee services received, measured by reference to the fair value at the date of grant, is recognized over the vesting period as an increase to investment in subsidiaries with a corresponding credit to equity.

6.18.3. Awarded shares

The Group operates an equity-settled, share-based compensation plan to grant awarded shares to directors and employees of the Group in exchange for their services provided to the Group. The cost of equity-settled transactions with directors and employees is measured by reference to the fair value at the date at which they are granted. The fair value of the awarded shares granted is recognized as an expense over the relevant period of the service (the vesting period of awarded shares). The total amount to be expensed over the vesting period is determined by reference to the fair value of the awarded shares granted; excluding the impact of any non-market vesting conditions. Non-market vesting conditions are included in assumptions about the number of awarded shares that are expected to be vested. The Group recognizes the impact of the revision of original estimates, if any, in the statement of profit or loss, and a corresponding adjustment to equity. The consideration paid by the Company through the Share Award Scheme trustee for purchasing the Company's shares from the market, including any directly attributable incremental cost, is presented as "Shares held for Share Award Scheme" and the amount is deducted from total equity.

When the Share Award Scheme trustee transfers the Company's shares to the awardees upon vesting, the related costs of the awarded shares vested are credited to "Shares held for Share Award Scheme", with a corresponding adjustment to equity.

The grant of awarded shares by the Company over its equity instruments to the employees of subsidiaries is treated as a capital contribution. The fair value of employee services received, measured by reference to the fair value at the date of grant, is recognized over the vesting period as an increase to investment in subsidiaries with a corresponding credit to equity.

6.18. Employee benefits (Continued)

6.18.4. Employee leave entitlements

Employee entitlements to annual leave are recognized when they accrue to employees. A provision is made for the estimated liability for annual leave as a result of services rendered by employees up to the date of the balance sheet.

6.18.5. Bonus plans

The Group recognizes a liability and an expense for bonuses where contractually obliged or where there is a past practice that has created a constructive obligation.

6.19. Dividends

Dividend distributions to the Company's shareholders are recognized as a liability in the Group's and the Company's financial statements in the reporting period in which the dividends are approved by the Company's shareholders.

6.20. Share Capital

Ordinary shares are classified as equity.

Incremental costs directly attributable to the issue of new shares or share options are shown in equity as a deduction, net of tax, from the proceeds.

6.21. Loss/profit per share

6.21.1. Basic loss/profit per share

Basic loss/profit per share is calculated by dividing:

- the loss/profit attributable to owners of the company, excluding any costs of servicing equity other than ordinary shares.
- by the weighted average number of ordinary shares outstanding during the financial year, adjusted for bonus elements in ordinary shares issued during the year and excluding treasury shares (note 4.3).

6.21.2. Diluted loss/profit per share

Diluted loss/profit per share adjusts the figures used in the determination of basic loss/profit per share to take into account:

- the after-income tax effect of interest and other financing costs associated with dilutive potential ordinary shares, and
- the weighted average number of additional ordinary shares that would have been outstanding assuming the conversion of all dilutive potential ordinary shares.

6.22. Government Grants

Grants from the government are recognized at their fair value where there is a reasonable assurance that the grant will be received and the Group will comply with all attached conditions.

7. PRINCIPAL SUBSIDIARIES

The following are the principal subsidiaries as at 31 December 2023 which, in the opinion of the Directors, principally affect the results and net operating assets of the Group. To give details of other subsidiaries would in the opinion of the Directors result in particulars of excessive length. None of the subsidiaries had issued any debt securities at the end of the year.

Place of incorporation/ operation	Name of subsidiary	Attributable equity interest to the Group (note a)	Currency	Issued and fully paid share capital/ registered capital (note b)	Principal activities
Austria	Esprit Handelsgesellschaft mbH	100%	EUR	100,000	Wholesale and retail distribution of apparel and accessories
Belgium	Esprit Belgie Retail N.V.	100%	EUR	960,313	Retail distribution of apparel and accessories
Belgium	Esprit Belgie Wholesale N.V.	100%	EUR	100,000	Wholesale distribution of apparel and accessories
British Virgin Islands/ Hong Kong	Esprit Corporate Services Limited	100%	USD	200	Financial services
British Virgin Islands/ Hong Kong	Esprit Far East (Sourcing) Limited	100%	USD	100	Provision of the services to Esprit Group
British Virgin Islands/ Hong Kong	Esprit Global Limited	100%	USD	500	Investment holding
British Virgin Islands/ Hong Kong	Esprit IP Limited	100%	USD	1	Holding and licensing of trademarks
British Virgin Islands/ Hong Kong	Esprit Assets Limited	100%	USD	1	Financial services
British Virgin Islands	Esprit China Distribution Limited	100%	USD	100	Investment holding
British Virgin Islands	Esprit EILP Limited	100%	USD	1	General partner of Esprit International, a California Limited Partnership
The People's Republic of China (note c)	思環貿易(上海)有限公司	100%	USD	35,000,000	Wholesale, retail, and e-commerce distribution of apparel and accessories
Denmark	Esprit de Corp. Danmark A/S	100%	DKK	12,000,000	Wholesale and retail distribution of apparel and accessories
France	Esprit de Corp. France SAS	100%	EUR	5,201,760	Wholesale and retail distribution of apparel and accessories
Germany	Esprit Europe GmbH	100%	EUR	5,112,919	Management and control function; render of services to Esprit Group
Germany	Esprit Retail B.V. & Co. KG (limited partnership)	100%	EUR	5,000,000	Retail and e-commerce distribution of apparel and accessories
Germany	Esprit Wholesale GmbH	100%	EUR	5,000,000	Wholesale distribution of apparel and accessories
Germany	Esprit Europe Services GmbH	100%	EUR	2,700,000	Sourcing, purchase and sale of merchandise, distribution of merchandise and other logistic functions, including customs dealing and quality control; holding and licensing of trademarks; and treasury services to European group subsidiaries
Germany	Esprit Design & Product Development GmbH	100%	EUR	100,000	Provision of services to the worldwide Esprit Group in relation to the development of designs, styles and prototypes for the sales line of ESPRIT products
Germany	Esprit Card Services GmbH	100%	EUR	25,000	Issuance, accounting of and service in connection with Gift Card, as provided to certain European group subsidiaries and distribution partners in Europe

7. PRINCIPAL SUBSIDIARIES (CONTINUED)

Place of incorporation/ operation	Name of subsidiary	Attributable equity interest to the Group (note a)	Currency	Issued and fully paid share capital/ registered capital (note b)	Principal activities
Germany	Esprit Global Image GmbH	100%	EUR	25,000	Design and image directions; conceptualization and development of global uniform image; conceptualization and development of global image direction within product development
Hong Kong	Esprit Retail (Hong Kong) Limited	100%	HKD	10,000	Retail distribution of apparel and accessories
Hong Kong	Esprit Regional Distribution Limited	100%	HKD	10,000	Wholesale and e-commerce distribution of apparel and accessories and provision of services
Hong Kong	Esprit de Corp (Far East) Limited	100%	HKD	1,200,000	Sourcing of apparel and accessories
Hong Kong	Million Success Resources Limited	100%	HKD	2	Provision of the services to Esprit Group
Italy	Esprit Italy Distribution S.R.L.	100%	EUR	12,750	Wholesale distribution of apparel and accessories
Luxembourg	Esprit Luxembourg S.à r.l.	100%	EUR	250,000	Retail distribution of apparel and accessories
The Netherlands	Esprit Europe Holdings B.V.	100%	EUR	30,000,000	Investment holding
The Netherlands	Esprit Europe B.V.	100%	EUR	1,500,000	Investment holding, wholesale and retail distribution of apparel and accessories, and licensing of trademarks
The Netherlands	Esprit Nederland B.V.	100%	EUR	250,000	Investment holding
The Netherlands	Esprit (Holdings II) B.V.	100%	EUR	414,000	Investment holding
Norway	Esprit (Norway) AS	100%	NOK	30,001	Wholesale distribution of apparel and accessories
Poland	Esprit Poland Retail Sp. z o.o.	100%	PLN	5,147,200	Retail distribution of apparel and accessories
Singapore	Esprit Retail Pte Ltd	100%	SGD	3,000,000	Retail distribution of apparel and accessories
South Korea	Esprit Seoul Limited	100%	KRW	100,000,000	Retail and e-commerce distribution of apparel and accessories
Spain	Esprit de Corp (Spain) S.L.	100%	EUR	10,000	Wholesale distribution of apparel and accessories
Sweden	Esprit Sweden AB	100%	SEK	500,000	Wholesale and retail distribution of apparel and accessories
Switzerland	Esprit Switzerland Retail AG	100%	CHF	500,000	Retail distribution of apparel and accessories
Switzerland	Esprit Switzerland Distribution AG	100%	CHF	100,000	Wholesale distribution of apparel and accessories
United Kingdom	Esprit GB Limited	100%	GBP	1	Wholesale distribution of apparel and accessories
United States	Esprit International, a California Limited Partnership	100%	N/A	N/A	Holding and licensing of trademarks
United States	Esprit International (GP), Inc.	100%	USD	1,000	General partner of Esprit International, a California Limited Partnership
United States	Esprit US Retail Inc.	100%	USD	1	Retail and e-commerce distribution of apparel and accessories
United States	Esprit US Distributions Limited	100%	USD	1	Wholesale distribution of apparel and accessories and provision of services

note a): All subsidiaries were held indirectly by the Company (Esprit Holdings Limited), except Esprit Global Limited.

note b): All are ordinary share capital unless otherwise stated.

note c): Wholly foreign owned enterprise.

BALANCE SHEET

HK\$ million	As at 31 December 2023	As at 31 December 2022	As at 31 December 2021	As at 31 December 2020	
Non-current assets					
Intangible assets	1,296	1,595	1,727	1,878	
Property, plant and equipment	177	317	368	509	
Right-of-use assets	1,280	1,630	2,033	2,262	
Investment properties	_	_	_	_	
Financial assets at fair value through profit or loss	3	3	4	11	
Interest in joint venture	47	2	_	_	
Other investments	_	_	_	_	
Debtors, deposits and prepayments	344	365	416	392	
Deferred tax assets	27	62	42	51	
Net current assets	105	2,231	3,009	1,623	
Total assets less current liabilities	3,279	6,205	7,599	6,726	
Equity					
Share capital	283	283	283	189	
Reserves	1,683	3,952	4,834	4,050	
Total equity	1,966	4,235	5,117	4,239	
Non-current liabilities					
Bank loans	-	_	_	9	
Lease Liabilities	1,189	1,578	2,066	2,010	
Retirement defined benefit obligations	11	5	18	31	
Deferred tax liabilities	113	387	398	437	
Total non-current liabilities	1,313	1,970	2,482	2,487	
Total equity and non-current liabilities	3,279	6,205	7,599	6,726	

Notes:

- On 28 December 2020, the Board announced that the financial year end date of the Company has been changed from 30 June to 31 December commencing from the financial period ended 31 December 2020 in order to align its financial year end date with that of other global fashion brands and companies and to symbolize a new beginning of the Company, subsequent to the termination of the Protective Shield Proceedings of its six German Subsidiaries.
- The Group adopted IFRS 16 with effect from 1 July 2019 and has changes its accounting policies in relation to lease liabilities. Under the transition methods chosen, the Group recognizes the cumulative effect of the initial application of IFRS 16 as an adjustment to the opening balance at equity at 1 July 2019. Comparative information in years earlier than 2020 is not restated and in accordance with the policies applicable in those years.
- The Group adopted IFRS 9 and IFRS 15 with effect from 1 July 2018 and has changed its accounting policies in relation to financial instruments and revenue recognition. Under the transition methods chosen, the Group recognizes the cumulative effect of the initial application of IFRS 9 and IFRS 15 as an adjustment to the opening balance of equity at 1 July 2018. Comparative information in years earlier than 2019 is not restated and in accordance with the policies applicable in those years.

As at 30 June 2020	As at 30 June 2019	As at 30 June 2018	As at 30 June 2017	As at 30 June 2016	As at 30 June 2015
1,641	2,050	2,063	2,851	2,902	3,031
530	1,128	1,571	1,900	2,159	2,835
2,206	-	-	-	_	_
-	27	24	23	19	17
10	12	-	-	-	_
-	-	-	-	_	_
-	-	7	7	7	7
345	120	140	174	220	240
32	559	524	822	745	649
712	3,101	5,005	6,091	5,829	5,718
5,476	6,997	9,334	11,868	11,881	12,497
189	189	189	194	194	194
2,581	6,524	8,837	11,349	11,203	11,704
2,770	6,713	9,026	11,543	11,397	11,898
8	_	_	_	_	-
2,467				_	_
26	31	26	-	-	_
205	253	282	325	484	599
2,706	284	308	325	484	599
5,476	6,997	9,334	11,868	11,881	12,497
 - 					· .

STATEMENT OF PROFIT OR LOSS

HK\$ million	For the year ended 31 December 2023	For the year ended 31 December 2022	For the year ended 31 December 2021	For the six months ended 31 December 2020	
Revenue	5,912	7,063	8,316	886	
Operating (loss)/profit	(2,547)	(642)	416	(2,253)	
Share of results from a joint venture	(4)	(1)	_	_	
Share of results from associates	-	-	_	1,939	
Loss on remeasurement	-	-	_	(69)	
Interest income	14	5	2	2	
Finance costs	(46)	(45)	(32)	(15)	
(Loss)/profit before taxation	(2,583)	(683)	386	(396)	
Taxation credit/(charge)	244	19	(5)	(18)	
(Loss)/profit attributable to shareholders of the Company	(2,339)	(664)	381	(414)	

Notes:

On 28 December 2020, the Board announced that the financial year end date of the Company has been changed from 30 June to 31 December commencing from the financial period ended 31 December 2020 in order to align its financial year end date with that of other global fashion brands and companies and to symbolize a new beginning of the Company, subsequent to the termination of the Protective Shield Proceedings of its six German Subsidiaries.

For the year ended 30 June 2020	For the year ended 30 June 2019	For the year ended 30 June 2018	For the year ended 30 June 2017	For the year ended 30 June 2016	For the year ended 30 June 2015
9,874	12,932	15,455	15,942	17,788	19,421
(3,447)	(2,080)	(2,253)	(102)	(596)	(3,683)
_	- [-	- [- [_
-	-	-	-	-	-
-	-	-	-	-	-
54	49	58	44	40	45
(100)	(35)	(31)	(48)	(29)	(29)
(3,493)	(2,066)	(2,226)	(106)	(585)	(3,667)
(499)	(78)	(328)	173	606	(29)
(3,992)	(2,144)	(2,554)	67	21	(3,696)

Glossary of Terms

Α

ADR

American Depositary Receipt

AGM

Annual General Meeting

В

Board

The Board of Directors

C

CAPEX

Capital expenditure

CG Code

The Corporate Governance Code as set out in Appendix C1 of the Listing Rules

CGUs

Cash-generating units

Company or ESPRIT Esprit Holdings Limited

Constant Exchange Rate

Exchange rate for the Corresponding Period

Corresponding Year

The year ended 31 December 2022

Cover Ratio Before Provision

The amount of insured and guaranteed gross trade debtors including value-added tax over total gross trade debtors including value-added tax

Е

E-shop

Online store

ESG

Environmental, Social and Governance

F

FTE

Full time equivalent staff

FVTOCI

Fair Value through other comprehensive income

FVTPL

Fair value through profit or loss

FX

Foreign exchange

G

Group

Esprit Holdings Limited and its subsidiaries

H

HKCO

Hong Kong Companies Ordinance

IAS

International Accounting Standards

IASB

International Accounting Standards Board

IESBA Code

International Ethics Standards Board of Accountants

IFRS

International Financial Reporting Standards

Inventory Turnover Days

Calculated as average inventory (excluding consumables) over average daily cost of goods sold

ISAs

International Standards on Auditing

L

Listing Rules

The Rules Governing the Listing of Securities on the Stock Exchange of Hong Kong Limited

M

Management

The management team of the Group

Model Code

The Model Code for Securities Transaction by Directors of Listed Issuers

0

OCI

Other comprehensive income

P

Pandemic

COVID-19 pandemic

Protective Shield Proceedings

Protective Shield Proceedings, a restructuring proceeding in self-administration, applied by the six German subsidiaries

S

SFO

The Securities and Futures Ordinance (Chapter 571 of the laws of Hong Kong)

Share Award Scheme

Employees' share award scheme of the Company adopted on 6 July 2021

Share(s)

Ordinary share(s) in the share capital of the Company with a par value of HK\$0.1 each

Share Option Schemes

The 2009 Share Option Scheme and the 2018 Share Option Scheme

Stock Exchange

The Stock Exchange of Hong Kong Limited

The Year

The year ended 31 December 2023

2009 Share Option Scheme

Share option scheme of the Company adopted at an annual general meeting of the Company held on 10 December 2009 and terminated on 5 December 2018

2018 Share Option Scheme

Share option scheme of the Company adopted at an annual general meeting of the Company held on 5 December 2018 and refreshed at a special general meeting of the Company held on 6 July 2021 IIIS DO



