



SYMPHONY HOLDINGS LIMITED (Incorporated in Bermuda with limited liability) Stock Code : 01223 ANNUAL REPORT



Contents

Corporate Information	2
Chairman's Statement	3
Management Discussion and Analysis	5
Biographies of Directors and Senior Management	10
Directors' Report	15
Corporate Governance Report	28
Environmental, Social and Governance Report	41
Independent Auditor's Report	74
Consolidated Statement of Profit or Loss	80
Consolidated Statement of Comprehensive Income	82
Consolidated Statement of Financial Position	83
Consolidated Statement of Changes in Equity	85
Consolidated Statement of Cash Flows	87
Notes to the Consolidated Financial Statements	89
Five-Year Financial Summary	218
Particulars of Major Properties and Property Interests	220
Glossary	223

Corporate Information

BOARD OF DIRECTORS

Executive Directors

Mr. Cheng Tun Nei *(Chairman & Chief Executive Officer)* Mr. Chan Kar Lee Gary Mr. Lee Cheung Ming

Independent Non-executive Directors

Mr. Shum Pui Kay Mr. Wah Wang Kei Jackie Mr. Chow Yu Chun Alexander

BOARD COMMITTEES Audit Committee

Mr. Chow Yu Chun Alexander *(Chairman)* Mr. Shum Pui Kay Mr. Wah Wang Kei Jackie

Remuneration Committee

Mr. Wah Wang Kei Jackie *(Chairman)* Mr. Shum Pui Kay Mr. Chow Yu Chun Alexander

Nomination Committee

Mr. Cheng Tun Nei *(Chairman)* Mr. Shum Pui Kay Mr. Wah Wang Kei Jackie

COMPANY SECRETARY

Mr. Tam Sik Wai

AUDITOR

BDO Limited 25th Floor, Wing On Centre 111 Connaught Road Central Hong Kong

REGISTERED OFFICE

Clarendon House 2 Church Street Hamilton HM 11 Bermuda

HEADQUARTERS AND PRINCIPAL PLACE OF BUSINESS IN HONG KONG

10/F., Island Place Tower 510 King's Road North Point Hong Kong

PRINCIPAL SHARE REGISTRAR AND TRANSFER OFFICE

Conyers Corporate Services (Bermuda) Limited Clarendon House 2 Church Street Hamilton HM 11 Bermuda

HONG KONG BRANCH SHARE REGISTRAR AND TRANSFER OFFICE

Tricor Tengis Limited 17/F., Far East Finance Centre 16 Harcourt Road Hong Kong

PRINCIPAL BANKERS

Hang Seng Bank Limited The Bank of East Asia, Limited First Commercial Bank Limited Bank of China (Hong Kong) Limited

WEBSITE

www.symphonyholdings.com

STOCK CODE

1223

Chairman's Statement

Dear Shareholders,

On behalf of the Board, I hereby present the audited consolidated final results of the Group for the Year together with comparative figures for the Comparable Year.

In 2023, the economy in the mainland has achieved its full-year target, with the total retail sales of consumer goods recording a significant growth; however, there are still many hidden concerns in the overall business environment with the slow pace of economic recovery. In the face of opportunities and difficulties, Symphony Group is engaged in operations with a prudent and stable attitude.

The Group mainly runs "Park Outlets", its retail business, on the model of "Outlets + Community Malls" in the mainland. The outlets, located in Xiamen, Shenyang and Anyang, offer a variety of luxurious fashionable, outdoor and sports brands for shopping and leisure. Community malls, located in Tianjin and Chongging, provide residents with daily necessities. "Park Outlets" has capitalized on the opportunities brought by the internal circulation and recorded double-digit growth in the number of visitors and purchases compared with the same period last year in both Xiamen and Shenyang in 2023. During the period, the number of membership of the two "Park Outlets" increased significantly by more than 50%, and the consumption contribution of membership accounted for more than half of the total. A number of fashion and restaurant chains chose to set up their first outlet stores at Xiamen "Park Outlets" in Fujian Province. In order to cultivate an environment that stimulates consumption, outlets re-planned the space inside the venue with an addition of more shops and large cross-floor stores, to enrich the shopping experience for visitors. The results of online promotion were remarkable, with the number of fans of Douyin increased four times over the number of the previous year, and the registration number of WeChat Mall increased by more than 80% over the number of the previous year. The performance of the community shopping mall remained stable during the year, and the policy of positioning itself as a "residents' lifestyle square" brought stable income for the business. The merchant combination of supermarkets, educational clubs, specialty restaurants, etc. created a scenario of "daily one-stop consumption" for residents and continued to attract nearby family customers with high consumption capacity.

The Group owns diversified brand business and currently operates SKINS, the world's first compression sportswear brand, health care business of Supremium Bio-technology Limited ("**SBT**") and Hakuryu, the Japanese sake. SKINS formed a joint venture with ITOCHU Corporation ("**ITOCHU**"), one of the largest general trading companies in Japan, to conduct joint operation. After several years of operation, a stable sales network has been established. Last year, the Group acquired more interests in the joint ventures, which promoted further improvement of operating efficiency. Although the competition in the global compression garment market becomes fierce, the Group adjusted its business strategies in a timely manner, and actively developed a network of partners available in various regions to seek for the healthy development of the brands.

For SBT, which focuses on the local health care market, is mainly engaged in R & D, production and distribution of health care products. At present, it has 40 own brands and 80 customer brands, and its products are available in 700 pharmacies and duty-free shops in Hong Kong. Benefited from the full resumption of normal travel and the simultaneous optimization of sales network, the demand for major products has increased significantly, and annual sales have recorded observable growth.

In addition, the Group developed the Japanese sake business in the early years, invested in Yoshida Brewery, which has a history of 200 years and launched two products with different orientations. Despite the difficult business environment in the retail and catering industry, brands plan step by step, with a gradual increasing in market share.

Chairman's Statement

The Group's financial business has been well established in Hong Kong for many years, mainly providing margin financing, underwriting and placing, consultancy services and lending. Over the past year, the capital market environment in Hong Kong has been rife with uncertainties, such as reduced capital inflows, high interest rates and weak turnover in the capital market. In the face of the fast-changing market, the Group demonstrates the well management of risks, continues to serve customers in a professional spirit, and maintains the healthy and steady development of its business.

The Group is firmly rooted and will plan for the future in a pragmatic manner, maximizing value for stakeholders in the pursuit of success while maintaining stability. On behalf of the Board of Directors, I would like to express my sincere gratitude to our shareholders, employees, banks, customers and business partners for their consistent trust and support.

Cheng Tun Nei *Chairman*

Hong Kong, 28 March 2024

FINANCIAL REVIEW

Overview of Annual Results

During the Year, the Group's overall revenue increased by approximately 9.2% to approximately HKD304.7 million (2022: approximately HKD279.2 million).

Gross profit for the Year amounted to approximately HKD275.6 million, representing an increase of approximately HKD23.9 million or approximately 9.5% as compared with approximately HKD251.7 million for the Comparable Year. Gross profit margin for the Year was approximately 90.4% (2022: approximately 90.2%).

The Group recorded loss for the year attributable to owners of the Company of approximately HKD205.9 million for the Year, compared with loss of approximately HKD81.3 million for the Comparable Year, representing an increase in loss of approximately 153.3% or approximately HKD124.6 million. The loss for the year attributable to owners of the Company for the Year was mainly attributable to (i) the decrease in fair value of investment properties; (ii) the fair value loss on financial assets at fair value through profit or loss; (iii) the increase in finance costs due to the rise in Hong Kong Interbank Offered Rate; and (iv) the absence of an one-off gain on the disposal of "PONY" business which was recorded in the Comparable Year.

Overall, the Group recorded basic and diluted loss per share of approximately HK6.92 cents for the Year, as compared with basic and diluted loss per share of approximately HK2.73 cents for the Comparable Year.

Revenue and operating results

Segment information

Branding

The branding segment comprised of: (i) development and management of "SKINS" trademarks; (ii) sourcing, manufacturing and trading of healthcare products in Hong Kong; and (iii) distribution of Japanese wine. Revenue for the Year amounted to approximately HKD61.1 million (2022: approximately HKD59.9 million), representing an increase of approximately 2.0%.

The segment gross profit margin decreased to approximately 51.3% for the Year (2022: approximately 54.0%). The reportable segment loss of the branding segment was approximately HKD39.4 million for the Year (2022: reportable segment profit of approximately HKD109.0 million). The decrease in reportable segment profit was mainly due to the absence of an one-off gain on the disposal of "PONY" business which was included in other income and gains for the Comparable Year.

Retailing

The retailing segment comprised of: (i) management and operation of outlet malls located in Xiamen, Shenyang and Anyang of the PRC; and (ii) investment properties including commercial premises located in Hong Kong, Beijing and Shanghai of the PRC and community malls located in Chongqing and Tianjin of the PRC. The investment properties are held either medium or long-term leases and for the purpose of either earning rental income or capital appreciation.

Revenue for the Year amounted to approximately HKD223.9 million (2022: approximately HKD197.3 million), representing an increase of approximately 13.4%. The segment gross profit margin was 100.0% for the Year (2022: 100.0%). The reportable segment loss of the retailing segment was approximately HKD81.4 million for the Year (2022: reportable segment loss of approximately HKD49.1 million). The increase in reportable segment loss was mainly due to the decrease in fair value of investment properties.

Financial Services

The financial services segment continues to generate service income or interest income from the provisions of securities brokerage, margin financing, money lending, underwriting and placing of listed securities and financial consultancy services in Hong Kong.

Revenue for the Year amounted to approximately HKD19.8 million (2022: approximately HKD21.9 million). The segment gross profit margin was 100.0% for the Year (2022: 100.0%). The reportable segment loss was approximately HKD22.0 million for the Year (2022: reportable segment loss of approximately HKD10.3 million). The increase in reportable segment loss was mainly due to the fair value loss on financial assets at fair value through profit or loss.

Other income and gains

Other income and gains mainly comprised of the reimbursement income of outlet malls and interest income. Other income and gains decreased from approximately HKD174.1 million for the Comparable Year to approximately HKD26.6 million for the Year, representing a decrease of approximately 84.7%. The decrease was due to the absence of an one-off gain on the disposal of "PONY" business which was recorded in the Comparable Year.

Distribution and selling expenses

Distribution and selling expenses mainly comprised of the advertising and promotion expenses and employees' costs. Distribution and selling expenses increased from approximately HKD77.6 million for the Comparable Year to approximately HKD78.4 million for the Year, representing a slight increase of approximately 1.0%.

Administrative expenses

Administrative expenses mainly comprised of employees' costs, PRC tax surcharges and levies, professional fees and utilities expenses. Administrative expenses decreased from approximately HKD153.1 million for the Comparable Year to approximately HKD148.1 million for the Year, representing a decrease of approximately 3.3%. The decrease was due to the cost control measures implemented during the Year.

Finance costs

Finance costs mainly comprised of interest expenses on bank borrowings. Finance costs increased from approximately HKD74.8 million for the Comparable Year to approximately HKD104.0 million for the Year, representing an increase of approximately 39.0%. The increase was primarily due to the rise in Hong Kong Interbank Offered Rate during the Year.

Provision of impairment loss on financial assets

Provision of impairment loss on financial assets for the Year amounted to approximately HKD6.5 million, as compared with approximately HKD0.7 million for the Comparable Year. Impairment loss on financial assets comprised of impairment loss on trade and other receivables and loans receivable.

Decrease in fair value of investment properties

Decrease in fair value of investment properties for the Year amounted to approximately HKD65.0 million, as compared with decrease of approximately HKD7.0 million for the Comparable Year. The increase in fair value loss of investment properties was due to the continued downtrend in the commercial property market of Hong Kong and the PRC during the Year.

Fair value loss on financial assets at fair value through profit or loss

Fair value loss on financial assets at fair value through profit or loss for the Year amounted to approximately HKD23.7 million, as compared with loss of approximately HKD102.8 million for the Comparable Year. The decrease was primarily attributable to the fair value loss of approximately HKD85.4 million incurred by a listed security disposed during the Comparable Year.

Income tax expense

Income tax expense for the Year amounted to approximately HKD0.5 million, representing a decrease of approximately 89.5% as compared with the income tax expense of approximately HKD5.2 million for the Comparable Year. The decrease was due to the drop in taxable profits during the Year.

Loss for the year attributable to owners of the Company

The Group reported loss for the year attributable to owners of the Company of approximately HKD205.9 million for the Year as compared with loss of approximately HKD81.3 million for the Comparable Year. This was mainly attributable to (i) the decrease in fair value of investment properties; (ii) the fair value loss on financial assets at fair value through profit or loss; (iii) the increase in finance costs due to the rise in Hong Kong Interbank Offered Rate; and (iv) the absence of an one-off gain on the disposal of "PONY" business which was recorded in the Comparable Year.

MARKET INFORMATION

During the Year, revenue from the PRC, Hong Kong and other Asian countries comprised of approximately 93.3% (2022: approximately 91.3%) of the total revenue and the remaining of approximately 6.7% (2022: approximately 8.7%) shared between the United States of America and other countries.

LIQUIDITY AND FINANCIAL RESOURCES

As at 31 December 2023, the Group had bank balances and cash amounted to approximately HKD132.6 million (2022: approximately HKD98.1 million). The Group was offered banking facilities amounted to approximately HKD1,731.1 million (2022: approximately HKD1,473.6 million).

As at 31 December 2023, the Group's bank borrowings amounted to approximately HKD1,386.8 million (2022: approximately HKD1,444.0 million). The Group had variable interest-rate bank borrowings carried at interest rates from approximately 1.92% to 7.87% (2022: approximately 2.51% to 7.40%) per annum. The weighted average effective interest-rate was approximately 6.2% (2022: approximately 6.2%) per annum. The Group's gearing ratio was expressed as a percentage of total outstanding net debt (being the total bank borrowings less bank balances and cash) to total equity was approximately 49.4% (2022: approximately 47.3%). Bank borrowings of approximately HKD813.8 million (2022: approximately HKD549.8 million) must be repaid within one year, while the remaining balance must be repaid from two to nineteen years (2022: two to twenty years).

As at 31 December 2023, the Group's current assets and current liabilities were approximately HKD1,547.9 million (2022: approximately HKD1,084.6 million) and approximately HKD1,259.1 million (2022: approximately HKD880.8 million) respectively. Accordingly, the Group's current ratio that expressed as current assets to current liabilities was approximately 1.23 (2022: approximately 1.23).

PLEDGE OF ASSETS

As at 31 December 2023, the Group pledged: (i) certain of its leasehold land and buildings, outlet mall buildings, investment properties, right-of-use assets, asset classified as held for sale and restricted bank deposits, with the respective carrying amounts of approximately HKD250.0 million, HKD1,532.9 million, HKD493.9 million, HKD428.3 million, HKD759.8 million and HKD51.0 million as at 31 December 2023 (2022: HKD277.2 million, HKD1,573.7 million, HKD825.5 million, HKD454.3 million, HKD261.5 million and HKD42.8 million); (ii) shares of certain of the Company's subsidiaries; (iii) corporate guarantees provided by the Company and certain of its subsidiaries and a related party; and (iv) personal guarantee provided by a director of the Company, to secure the banking facilities offered to the Group.

CAPITAL COMMITMENTS

As at 31 December 2023, the Group's capital commitments amounted to approximately HKD9.1 million in respect of construction costs of outlet mall buildings located in Shenyang of the PRC and construction costs of brewery located in Japan (2022: approximately HKD39.4 million).

CAPITAL EXPENDITURE

Capital expenditure including purchases of property, plant and equipment and construction costs of brewery located in Japan was approximately HKD52.9 million for the Year (2022: approximately HKD79.8 million).

CONTINGENT LIABILITIES

Details of potential tax liabilities in connection with the potential tax penalty arising from the late filing of the PRC tax returns for reporting the PRC Enterprise Income Tax to the PRC tax authority are disclosed in Note 9 to the consolidated financial statements.

EMPLOYEES AND REMUNERATION POLICY

As at 31 December 2023, the Group's total number of employees was 206 (2022: 193). Employees' costs (excluding directors' emoluments) comprise of salaries, welfare and other expenses and contribution to defined contribution retirement plans amounted to approximately HKD64.4 million (2022: approximately HKD68.7 million).

In addition to competitive remuneration packages, discretionary bonus and employee share options are offered to the Group's eligible staff based on their performance and individual merits. The Group also provides other benefits including insurance, medical scheme and retirement plans to its employees.

TREASURY POLICY

Several principal subsidiaries of the Group are exposed to foreign currency risk primarily through sales and purchases which give rise to monetary assets and monetary liabilities that are denominated in Renminbi and United States Dollars. During the Year, the Group did not enter into any financial derivatives for hedging purpose. However, the management monitors foreign exchange exposure from time to time. Appropriate measures would be undertaken by the management when the exchange rate fluctuations become significant.

MATERIAL ACQUISITIONS AND DISPOSALS OF SUBSIDIARIES, ASSOCIATES AND JOINT VENTURES, SIGNIFICANT INVESTMENTS AND FUTURE PLANS OF MATERIAL INVESTMENT Disposal of 50% interest in a joint venture

On 5 July 2023, the Company entered into a share sale and purchase agreement with Luxembourg Pony Holdings S.à r.l. ("**Luxembourg Pony**") (a company incorporated in Luxembourg with limited liability and is a wholly-owned subsidiary of Iconix International, Inc.) in relation to the 50% equity interest in Wisdom Class International Limited ("**Wisdom Class**"), pursuant to which the Company conditionally agreed to sell, and the Purchaser conditionally agreed to purchase the 50% equity interest in Wisdom Class (the "**Disposal**"). Before completion of the Disposal, Wisdom Class was owned as to 50% by the Company and 50% by Luxembourg Pony. Upon completion of the Disposal, the Company ceased to have any interest in Wisdom Class.

All conditions had been fulfilled and completion of the Disposal had taken place on 5 July 2023.

Connected transaction in relation to the acquisition of 25% interest in a non-wholly owned subsidiary

On 5 December 2023, the Company (as purchaser) and ITOCHU Textile Prominent (Asia) Limited ("**IPA**") (as seller) entered into a share sale and purchase agreement pursuant to which the Company agreed to purchase, and IPA agreed to sell, 1,000,000 shares of SYM ITO Sales and Distribution Company Limited ("**SYM ITO**", a non-wholly owned subsidiary of the Company), representing 25% of the total issued shares of SYM ITO for a consideration of USD1,000,000 (equivalent to approximately HKD7,800,000) (the "**Acquisition**"). Upon completion of the Acquisition on 12 December 2023, the Company holds 85% interest in SYM ITO and SYM ITO remains as a non-wholly owned subsidiary of the Company.

As IPA is a connected person of the Company at the subsidiary level by virtue of being a substantial shareholder of SYM ITO, the Acquisition constitutes a connected transaction for the Company under Chapter 14A of the Listing Rules. The connected transaction under the Acquisition falls within the de minimis threshold under Rule 14A.76(2) of the Listing Rules and therefore is only subject to the reporting and announcement requirements, but exempt from the circular, independent financial advice and independent shareholders' approval requirements contemplated under Chapter 14A of the Listing Rules.

Please refer to the announcement of the Company dated 5 December 2023 for further details.

Save as disclosed above, the Group had no material acquisitions and disposals of subsidiaries, associates and joint ventures, significant investments and future plans of material investment during the Year.

EVENT AFTER THE REPORTING PERIOD

Save as disclosed in this report, there was no other significant event affecting the Group that had occurred after 31 December 2023 and up to date of this report.

FUTURE PROSPECTS

Looking ahead, the external environment is still full of challenges, such as the continued weakness of China's property market and the pressure in Consumer Price Index. However, the Group is convinced that the economic resilience of the nation is strong and the risks in all aspects can be adjusted and controlled. At the same time, the government in the mainland emphsizes the nation's domestic circulation economy, further develops "The Year of Consumption Promotion", expands domestic demand and deepen supply and continues to implement policies to improve the consumption potential. Besides, the Group will seize policy opportunities and deepen the development of "Park Outlets" with merchants engaged in more internationally renowned young fashion brands, the cooperation with existing high-quality brands promoted and the mutual value created. At the promotion level, traffic is diverted through social platforms and converted into physical consumption. Hardware facilities are regularly upgraded and optimized to provide visitors with a new shopping experience.

Regarding the brand outlook, the Group believes that market competition will remain fierce. The compressed closing business will actively control costs and improve operating efficiency. At the same time, we will launch more new products to enhance the brand image; deepen key markets and develop suitable partners. In healthcare business, we will further enrich our product lines, increase promotion to target audiences, and seek domestic and foreign partners. The Japanese sake business launches new products in a timely manner and expands sales channels. In addition, the market expects that the interest rate hike cycle has entered its final stage, which is believed to bring some positive factors to the Hong Kong capital market. The Group is cautiously optimistic about the financial business.

EXECUTIVE DIRECTORS

Mr. Cheng Tun Nei, aged 60, has been appointed as an Executive Director since 15 December 2014 and was further appointed as the chairman of the Board and the Chief Executive Officer on 23 December 2014 and 30 September 2015 respectively. He is the chairman of the Nomination Committee. Mr. Cheng is mainly responsible for the formulation of development strategies of the Group, as well as giving guidance to the Group's project investment, financing and investment. He is also a director of certain subsidiaries of the Company.

He is an experienced investor in securities and also a seasoned businessman engaging in securities and financing, consultancy, hotel investment, real estate investment and development, import and export of cigarettes, perfume and cosmetic products business for many years. He is also a director of Goldsilk Capital Limited, a substantial shareholder of the Company under the Securities and Futures Ordinance.

Mr. Cheng is the father of Mr. Cheng Chun Lung, the vice president for Business Development of the Company, and the brother-in-law of Mr. Lee Cheung Ming, an Executive Director.

Mr. Chan Kar Lee, aged 68, has been appointed as an Executive Director on 2 January 2014. He was further appointed as the Chief Operating Officer of the Group on 1 November 2014. From January 2019, he has been in-charge of branding business and other general operations of the Group. Since January 2021, he has also been appointed as the chief executive officer of SYM ITO Sales & Distribution Company Limited, a joint venture between the Company and ITOCHU Corporation. He is a director of certain subsidiaries of the Company as well.

Mr. Chan possesses over 40 years of professional experience in marketing, sales, distribution and management in fastmoving consumer goods with multi-national corporations such as LVMH, British American Tobacco and Imperial Tobacco Group.

He holds an EMBA degree awarded jointly by the Business School of The Hong Kong University of Science and Technology and the Kellogg School of Management of Northwestern University. He has also attended management courses at Stanford Law School, Harvard Business School and the Wharton School.

Mr. Lee Cheung Ming, aged 52, joined the Group in September 2014 and was appointed as an Executive Director on 1 January 2019. He is responsible for the property development and investment in the PRC of the Group. He is also a director of certain subsidiaries of the Group.

Mr. Lee possesses around 20 years of experience in hotel and real estate development cum investment in the PRC. He completed a business administration course with the Beijing Economy Management Distance Learning College.

Mr. Lee is the brother-in-law of Mr. Cheng Tun Nei, the chairman of the Board and substantial Shareholder, and the uncle of Mr. Cheng Chun Lung, the vice president for Business Development of the Company.

INDEPENDENT NON-EXECUTIVE DIRECTORS

Mr. Chow Yu Chun Alexander, aged 77, has been appointed as an Independent Non-executive Director since 15 December 2014 and is the chairman of the Audit Committee and a member of the Remuneration Committee.

Mr. Chow possesses over 40 years of experience in commercial, financial and investment management in Hong Kong and mainland China. He is currently also an independent non-executive director of CSC Holdings Limited (formerly known as China Strategic Holdings Limited) (HKSE: 235). Furthermore, he was also an independent non-executive director of Aquis Entertainment Limited (ASX: AQS), a company listed on Australian Securities Exchange, since 2015 and retired from the position in April 2022. He was also an independent non-executive director of Playmates Toys Limited (HKSE: 869) from 11 July 2007 to 19 May 2023.

Mr. Shum Pui Kay, aged 75, has been appointed as an Independent Non-executive Director since 27 November 2013 and is a member of each of the Audit Committee, the Remuneration Committee and the Nomination Committee.

Mr. Shum possesses over 30 years of experience in the retailing and distribution of luxurious goods. He was instrumental in the establishment and expansion of the renowned French leather good brand Longchamp in the Asia Pacific region and has served as the Chairman of the Asia Pacific region of the brand Longchamp since 1978.

Mr. Wah Wang Kei Jackie, aged 57, has been appointed as an Independent Non-executive Director since 27 November 2013 and is a member of each of the Audit Committee and the Nomination Committee and the chairman of the Remuneration Committee.

Mr. Wah graduated from The University of Hong Kong in 1990 and was qualified as a solicitor in 1992. Up until 1997, he was a partner of a Hong Kong law firm. He was previously an executive director and the company secretary of CST Group Limited (formerly known as NetMind Financial Holdings Limited) (HKSE: 985) before his resignation on 30 June 2023.

SENIOR MANAGEMENT

Ms. Fung Kim Wan Ewim, aged 60, joined the Group in July 2014 and is currently responsible for overseeing the financial services business of the Group.

With over 35 years of experience in business administration, operational and customer relationship management, Ms. Fung has been one of the key management members of a leading tobacco company in Hong Kong. Her main responsibilities include supervising and managing the distribution of products for the duty-free business. She graduated from the City College of Commerce in the discipline of business studies.

Mr. Chan Chun Yeung Darren, aged 42, joined the Group as financial controller in June 2020, currently serves as the chief financial officer of the Company.

Previously, Mr. Chan has held positions of executive director, financial controller, company secretary, authorised representative and compliance officer in two different Hong Kong listed companies. He has over 15 years of working experience in accounting and finance. He is also knowledgeable in corporate governance and company secretarial matters. He is a fellow member of Hong Kong Institute of Certified Public Accountants, The Hong Kong Chartered Governance Institute ("**HKCGI**") and The Chartered Governance Institute. He graduated from the University of British Columbia earlier with a Bachelor of Commerce degree and later from the Hong Kong Polytechnic University with a Master of Corporate Governance degree.

Ms. Liu Li-jun, aged 53, joined the Group in December 2014, currently serves as the general manager of Shenyang Park Outlets and Xiamen Park Outlets.

Ms. Liu has 33 years of experience in business operation and management. She possesses extensive experience and practical skills in luxury product distribution and management, administration, property and human resources management. Since 2016, she has been responsible for the overall operation of Shenyang Park Outlets. Under her stewardship, Shenyang Park Outlets was awarded various honours. She graduated from the School of Continuing Education, Northeastern University major in financial management.

Mr. Cheng Chun Lung, aged 24, joined the Group in August 2020, currently serves as vice president for Business Development. He overlooks the Group's Investment and Business Development projects worldwide and heads the Group's Japanese sake brewery's sales and operations. Prior to joining the group, he has gained experience in the garment manufacturing industry with ITOCHU Corporation as well as FMCG sales and marketing with Japan Tobacco International.

Mr. Cheng graduated with a Bachelor of Science degree in Physics with Theoretical Physics from Imperial College London in the United Kingdom. He is the son of Mr. Cheng Tun Nei, the Chairman and an Executive Director, and the nephew of Mr. Lee Cheung Ming, an Executive Director.

Mr. Yeh Tung-ming, aged 58, joined the Group in September 2017, currently serves as the general manager of Chongqing Metro No. 3 Mall.

Mr. Yeh has over 35 years of experience in business operation and management. He possesses extensive experience in retail management, including department stores, shopping malls and commercial properties. He graduated from China Maritime College in the discipline of ocean science.

Ms. Xu Qiang, aged 46, joined the Group in March 2018, currently serves as the general manager of Tianjin Metro No. 9 Mall.

Ms. Xu has been engaged in commercial services and management for 20 years, possessing extensive experience in approaching clients for and operation of shopping malls, marketing and property management. She graduated from Liaoning University major in business administration.

Mr. Tsui Shing Lung Eric, aged 47, joined the Group in February 2011 and is currently the general manager of Supremium Bio-Technology Limited under the Group.

Mr. Tsui possesses over 20 years of operations and management experience in retail, wholesale, manufacturing and business development across various industries including consumer electronics, duty-free goods and healthcare products in the PRC, Taiwan and Hong Kong. He holds a Diploma of Business Management from Hong Kong Baptist College (now known as Hong Kong Baptist University).

Mr. Toshiya Shimada, aged 58, joined the Group in February 2021, currently serves as the chief strategy officer of SYM ITO Sales & Distribution Company Limited (a joint venture between the Company and ITOCHU Corporation), mainly responsible for the overall strategies and manufacturing functions for "SKINS".

He graduated from Kobe University of Commerce and started his career with ITOCHU Corporation in 1988. For over 35 years he has been specialising in garment manufacturing and brand marketing aspects, Mr. Shimada had been working as heads of different sections/branches of ITOCHU companies in Japan, the United States and Korea.

Mr. Chan Chuk Hei, aged 45, joined the Group in October 2019, currently serves as the head of sales for "SKINS" operation.

Mr. Chan has over 15 years of experience in the sporting goods industry, focusing on product and brand management. He worked previously with Belle International Holdings Limited, Swire Resources Limited and Win Hanverky Holdings Limited. He graduated with a Bachelor of Science degree from the University of Hong Kong.

Mr. Wan Shing Lung, aged 48, joined the Group in January 2020, currently serves as the General Manager of China Rise Securities Asset Management Company Limited ("**China Rise Securities Asset Management**", a subsidiary of the Company). Mr. Wan is also one of the licensed responsible officers in respect of Type 1 (Dealing in securities), Type 4 (Advising on securities) and Type 9 (Asset management) regulated activities under the SFO for China Rise Securities Asset Management.

Mr. Wan possesses over 20 years of management and operation experience in finance industry, as well as acting as representatives and responsible officers in respect of regulated activities under the SFO for various securities firms. He graduated with a Bachelor of Business degree in Finance and Economics from The University of Wollongong in Australia.

Mr. Fung Wang Yuen, aged 43, joined the Group in September 2019, currently serves as the Chief Investment Officer of China Rise Securities Asset Management. Mr. Fung is also one of the licensed responsible officers in respect of Type 1 (Dealing in securities), Type 4 (Advising on securities) and Type 9 (Asset management) regulated activities under the SFO for China Rise Securities Asset Management.

Mr. Fung possesses over 15 years of working experience in financial analysis, as well as acting as representatives in respect of regulated activities under the SFO for securities firms. He graduated with a Bachelor of Science degree in Applied Chemistry from Hong Kong Baptist University.

Mr. Tam Sik Wai, aged 28, joined the Group in January 2023 and is currently the company secretary of the Company.

Mr. Tam holds a degree of Master of Corporate Governance from The Open University of Hong Kong (currently known as Hong Kong Metropolitan University). Mr. Tam is an associate member of each of The Chartered Governance Institute and HKCGI. Mr. Tam is also a holder of the Practitioner's Endorsement issued by HKCGI. Prior to joining the Group, he worked in a professional firm providing regulatory compliance, corporate governance and company secretarial services to listed and non-listed corporations and served as the company secretary of a company listed on the Stock Exchange.

The Directors would like to present the Annual Report together with the audited consolidated financial statements of the Group for the year ended 31 December 2023.

PRINCIPAL ACTIVITIES

The Company is an investment holding company. The principal activities of the Group mainly consist of:

- Branding: (i) development and management of "SKINS" trademarks; and (ii) sourcing, manufacturing and trading of healthcare products in Hong Kong; and (iii) distribution of Japanese wine;
- Retailing: (i) property investment and holding; and (ii) management and operation of outlet malls; and
- Financial services: provisions of securities brokerage, margin financing, money lending, underwriting and placing of listed securities and financial consultancy services.

The principal activities of the Company's principal subsidiaries are set out in Note 45 to the consolidated financial statements and an analysis of the performance of the Group for the Year by operating segments is set out in Note 6 to the consolidated financial statements.

BUSINESS REVIEW

A fair review of the business of the Group including the challenges faced and ways to tackle them together with a discussion of the Group's future development are provided in the Chairman's Statement on pages 3 to 4 and Management Discussion and Analysis on pages 5 to 9 of the Annual Report. An analysis of the Group's performance during the Year is included in the Management Discussion and Analysis on pages 5 to 9. A description of the financial risks including but not limited to foreign currency risk, interest rate risk, credit risk, liquidity risk, equity price risk could be found in the Management Discussion and Analysis on pages 5 to 9 and Note 38 to the consolidated financial statements. A discussion of the Group's environmental policies and performance is provided in the ESG Report on pages 41 to 73 of this Annual Report. The above sections form part of the Report of Directors.

RESULTS AND DIVIDENDS

The results of the Group for the Year are set out in the consolidated statement of profit or loss and the consolidated statement of comprehensive income on pages 80 to 82 of the Annual Report.

The Board recommended the payment of a final dividend of HKD0.005 (2022: HKD0.005) per Share to the Shareholders in respect of the Year, in total of approximately HKD14,871,000 (2022: approximately HKD14,871,000). The final dividend proposed after the end of reporting period was not reflected as dividend payable in the consolidated financial statements as at 31 December 2023 and 2022.

The proposed final dividend is expected to be paid on or about 4 September 2024 to the Shareholders whose names appear on the register of members of the Company at the close of business on 12 August 2024. The payment of dividend is subject to the approval of Shareholders at the Annual General Meeting to be held on 28 June 2024.

To the knowledge of the Company, as at 31 December 2023, there was no arrangement under which a Shareholder had waived or agreed to waive any dividends.

Directors' Report

PROPERTY, PLANT AND EQUIPMENT

The Group's leasehold land and buildings were revalued at 31 December 2023. The revaluation resulted in a surplus of approximately HKD34.7 million which was credited directly to the properties revaluation reserve.

Details of movements during the Year in property, plant and equipment of the Group are set out in Note 14 to the consolidated financial statements.

FINANCIAL SUMMARY

A summary of the Group's results, assets and liabilities for the last five financial years is set out on pages 218 to 219 of the Annual Report.

INVESTMENT PROPERTIES

The Group's investment properties as at 31 December 2023 were fair valued by an independent firm of professional property valuers. The net decrease in fair value of approximately HKD65.0 million was debited directly to profit or loss.

Details of movements in the investment properties of the Group during the Year are set out in Note 15 to the consolidated financial statements.

SHARE CAPITAL

Details of movements in share capital of the Company during the Year are set out in Note 34 to the consolidated financial statements.

BONUS WARRANT

On 18 March 2016, the Company announced a proposed bonus issue of warrants on the basis of one warrant for every five shares held on the record date (i.e. 17 June 2016). On 6 July 2016, approximately 539,733,000 units of warrants were issued. Each warrant entitles the holder thereof to subscribe in cash for one share at the initial subscription price of HKD1.00 per share subject to adjustments. The warrants are exercisable at any time during a period of three years commencing from the date of issue of the warrants (i.e. 6 July 2016). Details of the bonus warrants are disclosed in the Company's circular dated 29 April 2016.

On 5 July 2019, the subscription right to exercise the warrants for subscribing the shares of the Company granted to its qualifying shareholders was expired.

RESERVES

Details of movements in the reserves of the Company during the Year are set out in the consolidated statement of changes in equity on pages 85 to 86 of this Annual Report and Note 36 of the consolidated financial statements.

DISTRIBUTABLE RESERVES OF THE COMPANY

The reserves of the Company available for distribution to the Shareholders as at 31 December 2023 and 2022 were as follows:

	2023	2022
	HKD'000	HKD'000
Share premium	1,071,657	1,071,657
Contributed surplus	586,774	586,774
Accumulated loss	(245,895)	(214,918)
	1,412,536	1,443,513

Under the Companies Act 1981 of Bermuda (as amended), the balances in a company's contributed surplus and share premium accounts are available for distribution. However, the company cannot declare or pay a dividend, or make a distribution out of contributed surplus, if there are reasonable grounds for believing that:

- (a) the Company is, or would after the payment be, unable to pay its liabilities as they become due; or
- (b) the realisable value of the assets of the Company would thereby be less than the aggregate of its liabilities and its issued share capital and share premium accounts.

The Company's share premium account may be applied to pay up unissued Shares to be issued to the Shareholders as fully paid bonus shares.

PURCHASE, SALE OR REDEMPTION OF THE COMPANY'S LISTED SECURITIES

During the Year, neither the Company nor any of its subsidiaries has purchased, sold or redeemed any of the Company's listed securities.

SHARE OPTION SCHEME

2021 Scheme

A share option scheme (the "**2021 Scheme**") was adopted by the Company on 25 June 2021 to provide incentives and/ or rewards to the participants, by way of granting options. The 2021 Scheme shall remain in force for a period of 10 years commencing from the adoption date to give participants with the opportunity to acquire proprietary interests in the Company and to encourage them to work towards enhancing the value of the Company and its shares for the benefit of the Company and the shareholders as a whole. Under the 2021 Scheme, the Directors may at their discretion grant options to eligible participants including all Directors and employees of the Group and any other persons including consultants, advisors, agents, customers, suppliers, service providers, contractors, shareholders of the Group or any entity in which the Group holds any equity interest to subscribe for shares in the Company.

The maximum number of shares issued and to be issued upon exercise of the options granted to each eligible participant in the 2021 Scheme (including exercised, cancelled and outstanding options) within any 12-month period is limited to 1% of the Shares in issue. Any further grant of options in the 12-month period up to and including the date of such further grant in excess of this limit is subject to the Shareholders' approval in a general meeting of the Company with such participant and his or her close associates (or his or her associates if the participant is a connected person (within the meaning under the Listing Rules)) abstaining from voting.

SHARE OPTION SCHEME (Continued)

2021 Scheme (Continued)

The offer of a grant of options may be accepted within 14 days from the date of offer, upon payment of a nominal consideration of HK\$1 in total by the grantee. The exercise period of the options granted is determined by the Board, save that such a period shall not be more than 10 years from the date of offer of the options subject to the provisions for early termination as set out in the 2021 Scheme. Unless otherwise determined by the Board at its sole discretion, there is no requirement of minimum period for which an option must be held or a performance target which must be achieved before an option can be exercised.

The exercise price of the options is determinable by the Board, but shall not be less than the highest of:

- (i) the closing price of the Shares as stated in the Stock Exchange's daily quotations sheet on the date of offer of the options which must be a trading day;
- (ii) the average closing price of the Shares as stated in the Stock Exchange's daily quotations sheets for the five trading days immediately preceding the date of offer; and
- (iii) the nominal value of the Shares.

No options have been granted under the 2021 Scheme since its adoption. The 2021 Scheme was terminated by the Shareholders at the annual general meeting held on 23 June 2023. No Shares shall be available for issue and no further options shall be granted under the 2021 Scheme upon its termination.

During the Year and the Comparable Year, no share option was granted, exercised, cancelled, or lapsed and as at the date of this Annual Report, there was no outstanding share option under the 2021 Scheme adopted by the Company.

The number of options available for grant under the scheme mandate of the 2021 Scheme as at 1 January 2023 and 31 December 2023 were 297,422,523 and nil respectively.

2023 Scheme

A share option scheme (the "**2023 Scheme**") was adopted by the Company on 23 June 2023 to continue to provide incentives and/or rewards to the participants, by way of granting options. The 2023 Scheme will remain in force for a period of 10 years commencing from the adoption date to give participants with the opportunity to acquire proprietary interests in the Company and to encourage them to work towards enhancing the value of the Company and its shares for the benefit of the Company and the shareholders as a whole.

Under the 2023 Scheme, the Directors may at their discretion grant options to eligible participants ("**Eligible Participants**") including:

- (i) the directors, chief executive and employees of the Company or any of its subsidiaries;
- (ii) the directors, chief executive and employees of the holding companies, fellow subsidiaries or associated companies of the Company; and



SHARE OPTION SCHEME (Continued)

2023 Scheme (Continued)

(iii) any person(s) (whether a natural person, a corporate entity or otherwise) who provide services to the Group on a continuing and recurring basis in its ordinary and usual course of business which are in the interest of the long-term growth of the Group, including (a) suppliers of services to any member of the Group; and (b) advisors (professional or otherwise) or consultants to any area of business or business development of any member of the Group, but for the avoidance of doubt excludes placing agents or financial advisers providing advisory services for fundraising, mergers or acquisition, professional service providers such as auditors or valuers who provide assurance, or are required to perform their services with impartiality and objectivity ("Service Providers").

As at the date of this Annual Report, the total number of Shares which may be issued upon the exercise of all options to be granted under the 2023 Scheme and all options and awards to be granted under any other share option scheme(s) and share award scheme(s) of the Company shall not exceed 297,422,523, representing approximately 10.0% of the issued Shares ("**Scheme Mandate Limit**"). Within the Scheme Mandate Limit, the total number of Shares which may be issued upon exercise of all options to be granted to Service Providers shall not exceed 29,742,252 Shares, representing approximately 1.0% of the total issued Shares ("**Service Provider Sublimit**").

The total number of Shares issued and to be issued upon exercise of the options and awards granted to each Eligible Participant or grantee (including exercised and outstanding options but excluding any options and awards lapsed in accordance with the terms of such schemes) in any twelve 12-month period up to the date of grant shall not exceed 1% of the total issued Shares at the date of grant ("**Individual Limit**"). Where it is proposed that any offer is to be made to an Eligible Participant (or where approximate, an existing grantee) which would result in the Shares issued and to be issued upon exercise of all options and awards granted and to be granted to such person (including exercised, cancelled and outstanding options and awards) in the 12-month period up to and including the relevant date of grant to exceed his, her or its Individual Limit, such offer and any acceptance thereof must be conditional upon approval by the Shareholders in the general meeting with such Eligible Participant (or where appropriate, an existing grantee) and his, her or its associates abstaining from voting.

The offer of a grant of options may be accepted within 30 days from the date of offer, upon payment of a nominal consideration of HK\$1 in total by the grantee. The exercise period of the options granted is determined by the Board, save that such a period shall not be more than 10 years from the date of offer of the options subject to the provisions for early termination as set out in the 2023 Scheme.

Unless otherwise determined by the Board at its sole discretion, an option must be held by the Option Holder for at least 12 months before the Option can be exercised.

The exercise price of the options is determinable by the Board, but shall not be less than the highest of:

- (i) the closing price of the Shares as stated in the Stock Exchange's daily quotations sheet on the date of offer of the options which must be a trading day; and
- (ii) the average closing price of the Shares as stated in the Stock Exchange's daily quotations sheets for the five trading days immediately preceding the date of offer.

No options have been granted under the 2023 Scheme since its adoption. The remaining life of the scheme is 9 years.

SHARE OPTION SCHEME (Continued)

2023 Scheme (Continued)

During the Year and the Comparable Year, no share option was granted, exercised, cancelled, or lapsed and as at the date of this Annual Report, there was no outstanding share option under the 2023 Scheme adopted by the Company.

The number of options available for grant under the Scheme Mandate Limit of the 2023 Scheme as at 1 January 2023 and 31 December 2023 were nil and 297,422,523 respectively. The number of options available for grant under the Service Provider Sublimit of the 2023 Scheme as at 1 January 2023 and 31 December 2023 were nil and 29,742,252 respectively.

PRE-EMPTIVE RIGHTS

There is no provision for pre-emptive rights under the Bye-laws, or the laws of Bermuda, which would oblige the Company to offer new shares on a pro-rata basis to existing shareholders.

TAX RELIEF

As at 31 December 2023, according to the laws of Bermuda, holders of listed securities of the Company are not entitled to tax relief for their status as the holder of such securities.

EQUITY-LINKED AGREEMENTS

Other than the 2021 Scheme and the 2023 Scheme, no equity-linked agreements that will or may result in the Company issuing shares or requiring the Company to enter into an agreement that will or may result in the Company issuing shares was entered into by the Company during the Year or subsisted at the end of the Year.

Details of the 2021 Scheme and the 2023 Scheme are set out in the section headed "Share Option Scheme" in this Annual Report.

DIRECTORS

The Directors of the Company during the Year and up to the date of the Annual Report were:

Executive Directors

Mr. Cheng Tun Nei *(Chairman & Chief Executive Officer)* Mr. Chan Kar Lee Gary Mr. Lee Cheung Ming

Independent Non-executive Directors

Mr. Shum Pui Kay Mr. Wah Wang Kei Jackie Mr. Chow Yu Chun Alexander

The Directors' biographical details are set out in the section headed "Biographies of Directors and Senior Management" in this Annual Report.

Information regarding Directors' emoluments is set out in Note 11 to the consolidated financial statements. An annual confirmation of independence pursuant to Rule 3.13 of the Listing Rules has been received from each of the Independent Non-executive Directors. The Company considered that all the Independent Non-executive Directors were independent, and that no family, material or other relevant relationships existed between any of them. In addition, save as disclosed in the Directors' biographies, none of the Directors was related to any of the others.

DIRECTORS' SERVICE CONTRACT

All the Executive Directors have respectively entered into a service contract with the Company for a term of two years unless terminated by not less than three months' notice in writing served by either party on the other.

None of the Directors who are proposed for re-election at the Annual General Meeting has a service contract with the Company or any of its subsidiaries which is not determinable within one year without payment of compensation, other than statutory compensation.

MANAGEMENT CONTRACTS

During the Year, no contract concerning the management and administration of the whole or any substantial part of the Company's business was entered into or existed.

PERMITTED INDEMNITY PROVISION

Pursuant to the Bye-laws, every Director shall be entitled to be indemnified and secured harmless out of the assets of the Company from and against all actions, costs, charges, losses, damages and expenses which he/she shall or may incur or sustain in or about the execution of the duties of his/her office or otherwise in relation thereto, provided that the indemnity shall not extend to any matter in respect of their own fraud or dishonesty.

The Company has arranged appropriate directors' and officers' liability insurance coverage for the Directors and officers of the Group during the Year and up to the date of this Annual Report.

DIRECTORS' AND CHIEF EXECUTIVES' INTERESTS AND SHORT POSITIONS IN SHARES AND UNDERLYING SHARES

As at 31 December 2023, the interests and short positions of the Directors and chief executives and their associates of the Company in the shares, underlying shares and debentures of the Company and its associated corporations (within the meaning of Part XV of the SFO) which (a) were required to be notified to the Company and Stock Exchange pursuant to Divisions 7 and 8 of Part XV of the SFO (including interests and short positions which they are taken or deemed to have under such provisions of the SFO); or (b) were required, pursuant to section 352 of the SFO, to be entered in the register referred to therein; or (c) were required, pursuant to the Model Code to be notified to the Company and the Stock Exchange were as follows:

Long positions in the Shares

Director	Capacity/ Nature of interest	Number of ordinary shares held	Total number of ordinary shares held	Approximate percentage of the issued share capital
Cheng Tun Nei (" Mr. Cheng ")	Beneficial owner Interest in a controlled corporation	167,040,000 1,124,190,000	1,291,230,000 (Note 1)	43.41%
Chan Kar Lee Gary	Beneficial owner	11,000,000	11,000,000	0.37%
Lee Cheung Ming (" Mr. Lee ")	Beneficial owner Interest of spouse	91,050,000 2,000,000	93,050,000 (Note 2)	3.13%
Shum Pui Kay	Beneficial owner	10,000,000	10,000,000	0.34%

Directors' Report

DIRECTORS' AND CHIEF EXECUTIVES' INTERESTS AND SHORT POSITIONS IN SHARES AND UNDERLYING SHARES (Continued)

Long positions in the Shares (Continued)

Notes:

- 1. Mr. Cheng owned the entire issued share capital of Goldsilk Capital Limited ("**Goldsilk**"). As at 31 December 2023, Goldsilk was directly interested in 1,124,190,000 Shares. Together with his direct interest as beneficial owner of 167,040,000 Shares, Mr. Cheng was deemed to be interested in 1,291,230,000 Shares in total.
- 2. Mr. Lee was directly interested in 91,050,000 Shares and he was deemed to be interested in 2,000,000 Shares held by his spouse. He was thus deemed to be interested in 93,050,000 Shares in total.

Save as disclosed above, (1) none of the Directors or chief executives of the Company or their associates had or was deemed to have any interests or short positions in the shares of the Company, underlying shares or debentures of the Company or any of its associated corporations as recorded in the register which were required to be kept by the Company under section 352 of the SFO or as otherwise notified to the Company and the Stock Exchange pursuant to the Model Code; and (2) none of the Directors of the Company or their spouses or children under the age of 18, had been granted any right to subscribe for the equity or debt securities of the Company or any of its associated corporations, or had exercised any such right during the Year.

DIRECTORS' RIGHTS TO ACQUIRE SHARES OR DEBENTURES

Save as disclosed in this Annual Report, neither the Company nor any of its subsidiaries was a party to any arrangements to enable the Directors to acquire benefits by means of the acquisition of shares in, or debentures of, the Company or any other body corporate at any time during the Year or at the end of the Year.

DIRECTORS'/CONTROLLING SHAREHOLDERS' MATERIAL INTERESTS IN TRANSACTIONS, ARRANGEMENTS OR CONTRACTS

Save as disclosed in this Annual Report, no transactions, arrangements or contracts that are significant to the Group's business to which any of its subsidiaries was a party and in which a Director or controlling shareholder of the Company or his/her/its connected person had a material interest, whether directly or indirectly, subsisted at the end of the Year or at any time during the Year.

DIRECTORS' INTERESTS IN COMPETING BUSINESSES

None of the Directors and their respective close associates has any competing interests which need to be disclosed pursuant to Rule 8.10 of the Listing Rules.

SUBSTANTIAL SHAREHOLDERS' AND OTHER PERSONS' INTERESTS AND SHORT POSITIONS IN SHARES AND UNDERLYING SHARES

As at 31 December 2023, the following interests and short positions of 5% or more of the issued share capital and underlying shares of the Company were recorded in the register of interests required to be kept by the Company pursuant to section 336 of the SFO:

Long positions in the Shares

Shareholder	Capacity/ Nature of interest	Number of ordinary shares held	Total number of ordinary shares held	Approximate percentage of the issued share capital
Mr. Cheng	Beneficial owner Interest in a controlled corporation	167,040,000 1,124,190,000	1,291,230,000 (Note 1)	43.41%
Goldsilk	Beneficial owner	1,124,190,000	1,124,190,000 <i>(Note 1)</i>	37.80%
Or Ching Fai (" Mr. Or ")	Beneficial owner Interest held jointly with another person	350,000,000 120,000,000	470,000,000 (Note 2)	15.80%
Wong Lai Ning (" Madam Wong ")	Interest held jointly with another person Interest of spouse	120,000,000 350,000,000	470,000,000 (Note 2)	15.80%

Notes:

1. As at 31 December 2023, Goldsilk was directly interested in 1,124,190,000 Shares and Goldsilk is wholly owned by Mr. Cheng. Together with his direct interest as beneficial owner of 167,040,000 Shares, Mr. Cheng was thus deemed to be interested in 1,291,230,000 Shares.

2. As at 31 December 2023, Mr. Or was directly interested in 350,000,000 Shares and he also held 120,000,000 Shares jointly with his spouse, Madam Wong. Therefore, Mr. Or and Madam Wong were deemed to be interested in 470,000,000 Shares.

Save as disclosed above, no other parties were recorded in the register of the Company required to be kept under section 336 of the SFO as having interests or short positions in the Shares or underlying shares of the Company as at 31 December 2023.

CHARITABLE DONATIONS

During the Year, the Group made charitable and other donations totaling approximately HKD108,000 (2022: approximately HKD102,000).

EMOLUMENT POLICY

The emolument policy regarding the employees of the Group is based on their merit, qualifications and competence. The emoluments of the Executive Directors are reviewed by the Remuneration Committee and determined by the Board, having regard to the Group's operating results, individual performance and prevailing market condition. The emoluments of the Independent Non-executive Directors are reviewed by the Remuneration Committee and determined by the Board.

No Director or any of his or her associates was involved in deciding his or her own remuneration.

PUBLIC FLOAT

From information publicly available to the Company and within the knowledge of the Directors, the Company has maintained a sufficient public float throughout the Year and up to the date of this Annual Report.

CORPORATE GOVERNANCE

The Company's corporate governance principles and practices are set out in the Corporate Governance Report on pages 28 to 40 of the Annual Report.

MAJOR CUSTOMERS, SUPPLIERS AND DISTRIBUTORS

During the Year, sales to the Group's five largest customers accounted for approximately 11% (2022: approximately 6%) of the total sales for the Year and sales to the largest customer included therein amounted to approximately 3% (2022: approximately 6%). The Group's five largest suppliers accounted for approximately 69% (2022: approximately 89%) of the Group's total purchases and amount which approximately 43% (2022: approximately 75%) is attributed to the largest supplier for the Year.

The Group's largest supplier that accounts for approximately 43% of the total purchases is ITOCHU Textile Prominent (Asia) Limited ("**IPA**") (a shareholder of SYM ITO Sales & Distribution Company Limited ("**SYM ITO**") (a direct non-wholly owned subsidiary of the Company) before 12 December 2023). For details, please refer to the section "Continuing Connected Transaction" in Directors' Report.

To the best knowledge of the Directors, none of the Directors or any of their close associates or any Shareholders who holds more than 5% of the Shares has any interests in the customers and suppliers disclosed above.

We are committed to offer a broad and diverse range of life-style, value-for-money and good quality products with our brands to our customers. We stay connected with our customers through maintaining VIP database, ongoing communications, telephone, emails, marketing materials and social media. Training are also provided to sales personnel to provide quality and value-added customer services.

In addition, the Group will continue to widen the customer base by utilizing and maximizing current network.

We have developed long-standing relationships with our suppliers and take great care to ensure that they share our commitment to quality and ethics. We carefully select and assess our suppliers through track record, experience, reputation and ability to provide quality products.

We distribute certain products to end customers through third-party distributors. We work with our distributors like business partners and ensure that they also share our view for upholding brand value and customer services, specifically focusing on attracting and retaining customers in order to drive sales growth. We also monitor regularly the financial position and repayment history of these distributors and their sales performance.



During the Year, the Group entered into the following transactions which constituted continuing connected transactions for the Company under Chapter 14A of the Listing Rules:

(i) On 29 December 2021, a margin financing agreement was entered into between Mr. Cheng Tun Nei ("Mr. Cheng") (a director and a substantial shareholder of the Company) together with Goldsilk Capital Limited ("Goldsilk") (a company wholly-owned by Mr. Cheng) and China Rise Securities Asset Management Company Limited ("China Rise") (an indirect wholly-owned subsidiary of the Company), pursuant to which China Rise agreed to grant Mr. Cheng (together with Goldsilk) the margin loan amount of up to HKD17,000,000 for a fixed term of three years commencing from 1 January 2022 to 31 December 2024. Details of which are disclosed in the Company's announcement dated 29 December 2021.

The maximum outstanding balance of margin loans provided by China Rise to Mr. Cheng (together with Goldsilk) during the Year was approximately HKD16.6 million;

(ii) On 29 December 2021, a margin financing agreement was entered into between Ms. Fung Kim Wan Ewim ("Ms. Fung") (a director of certain subsidiaries of the Company) and China Rise, pursuant to which China Rise agreed to grant Ms. Fung the margin loan amount of up to HKD10,000,000 for a fixed term of three years commencing from 1 January 2022 to 31 December 2024. Details of which are disclosed in the Company's announcement dated 29 December 2021.

The maximum outstanding balance of margin loans provided by China Rise to Ms. Fung during the Year was approximately HKD4.2 million;

(iii) On 29 December 2021, a margin financing agreement was entered into between Mr. Lee Cheung Ming ("Mr. Lee") (a director of the Company) and China Rise, pursuant to which China Rise agreed to grant Mr. Lee the margin loan amount of up to HKD15,000,000 for a fixed term of three years commencing from 1 January 2022 to 31 December 2024. Details of which are disclosed in the Company's announcement dated 29 December 2021.

The maximum outstanding balance of margin loans provided by China Rise to Mr. Lee during the Year was approximately HKD11.6 million;

The transactions disclosed under paragraphs (i) to (iii) adhere to the margin financing policy of a subsidiary of the Company, which is defined as per guidance from the SFC. All transactions (including but not limited to exposure limit and margin loan outstanding) are subject to review and monitoring on a daily basis by the responsible officer of such subsidiary, whereby margin calls if any shall be followed up with remedial action accordingly.

(iv) On 20 December 2021, the Company, SYM ITO and IPA entered into a master manufacturing and licensing agreement for the provision of services in sourcing, engaging and managing manufacturers to manufacture "SKINS" products and purchase a variety of products from IPA from 20 December 2021 to 31 December 2023. The annual caps should be USD6,200,000, USD9,400,000 and USD11,000,000 for the years ending 31 December 2021, 2022 and 2023 respectively. Details of which are disclosed in the Company's announcement dated 20 December 2021.

During the Year, SYM ITO has purchased approximately USD1.4 million of products from IPA.

Save as disclosed above, the Company has complied with the disclosure requirements in accordance with Chapter 14A of the Listing Rules.

Directors' Report

CONTINUING CONNECTED TRANSACTIONS (Continued)

The Independent Non-executive Directors have reviewed the above continuing connected transactions and have confirmed that the continuing connected transactions have been entered into (i) in the ordinary and usual course of business of the Group; (ii) on normal commercial terms; and (iii) in accordance with the relevant agreement governing them on terms that are fair and reasonable and are in the interests of the Shareholders as a whole.

BDO Limited, the Company's auditor, was engaged to report on the Group's disclosed continuing connected transactions in accordance with Hong Kong Standard on Assurance Engagements 3000 (Revised) "Assurance Engagements Other Than Audits or Reviews of Historical Financial Information" and with reference to Practice Note 740 (Revised) "Auditor's Letter on Continuing Connected Transactions under the Hong Kong Listing Rules" issued by the Hong Kong Institute of Certified Public Accountants. BDO Limited has issued its unqualified letter containing its findings and conclusions in respect of the continuing connected transactions disclosed above by the Group in accordance with Rule 14A.56 of the Listing Rules.

RELATED PARTY TRANSACTIONS

With respect to the related party transactions as disclosed in Note 43 to the consolidated financial statements, all transactions (save as disclosed) which also constitute connected transactions or continuing connected transactions are fully exempted connected transactions or continuing connected transactions of the Company under Chapter 14A of the Listing Rules. The Company has complied with the applicable disclosure requirements under Chapter 14A of the Listing Rules in relation to any connected transactions and continuing connected transactions.

MARKET CAPITALISATION

As at the end of the Year, the market capitalisation of the listed securities of the Company was approximately HK\$2,528,091,448.05 based on the total number of 2,974,225,233 issued shares of the Company and the closing price of HK\$0.85 per share on 29 December 2023 (the last trading day of the Year).

BORROWINGS

Particulars of borrowings of the Group as at 31 December 2023 are set out in Note 30 to the consolidated financial statements.

PLEDGE OF ASSETS

Details of the pledge of assets of the Group are set out in Note 30 to the consolidated financial statements.

RETIREMENT BENEFITS PLANS

Details of the Group's retirement benefits plans are set out in Note 42 to the consolidated financial statements.

CLOSURE OF REGISTER OF MEMBERS

- (1) The Annual General Meeting is scheduled to be held on Friday, 28 June 2024. For determining the entitlement to attend and vote at the Annual General Meeting, the register of members of the Company will be closed from Monday, 24 June 2024 to Friday, 28 June 2024 (both days inclusive), during which period no transfer of shares of the Company will be registered. Shareholders whose names appear on the register of members of the Company on 28 June 2024 will be entitled to attend and vote at the Annual General Meeting. In order for a Shareholder to be eligible to attend and vote at the Annual General Meeting, all transfer forms accompanied by the relevant share certificates must be lodged with the branch share registrar of the Company in Hong Kong, Tricor Tengis Limited, at 17/F., Far East Finance Centre, 16 Harcourt Road, Hong Kong for registration not later than 4:30 p.m. on 21 June 2024.
- (2) For determining the entitlement to the final dividend for the Year, the register of members of the Company will be closed from Thursday, 8 August 2024 to Monday, 12 August 2024 (both days inclusive), during which period no transfer of shares of the Company will be registered. In order for a shareholder of the Company to qualify for the final dividend, all transfer forms accompanied by the relevant share certificates must be lodged with the branch share registrar of the Company in Hong Kong, Tricor Tengis Limited, at 17/F., Far East Finance Centre, 16 Harcourt Road, Hong Kong for registration not later than 4:30 p.m. on 7 August 2024.

AUDITOR

The financial statements have been audited by BDO Limited who will retire, and being eligible, offer themselves for reappointment. A resolution will be proposed at the Annual General Meeting to re-appoint BDO Limited as auditor of the Company.

On behalf of the Board

Cheng Tun Nei Chairman

Hong Kong, 28 March 2024

The Company firmly believes in the value and importance of achieving high standard of corporate governance through transparency, independence and accountability, as well as an effective risk and internal control system. With the merger and acquisition of new businesses, the corporate governance system is constantly reviewed, meticulously re-assessed and necessarily updated at appropriate time, by the Board to ensure that shareholders' and stakeholders' interests are safeguarded.

CORPORATE GOVERNANCE PRACTICE

The Company has complied with the code provisions of the CG Code as set out in Appendix C1 to the Listing Rules throughout the Year except for the following deviations:

- Under code provision C.2.1 of the CG Code, the roles of chairman and chief executive should be separated and should not be performed by the same individual. Mr. Cheng Tun Nei ("Mr. Cheng") currently serves as both the Chairman and Chief Executive Officer of the Company. In view of the evolving business environment in which the Group operates, the Board is of the view that vesting the roles of both the Chairman and Chief Executive Officer of the Group with strong and consistent leadership while enabling more effective and timely business planning and decision-making process.
- Pursuant to code provision B.2.4(b) of the CG Code, if all the independent non-executive directors of an issuer have served more than nine years on the board, the issuer should appoint a new independent non-executive director on the board at the forthcoming annual general meeting for the financial year commencing on or after 1 January 2023. Starting from 15 December 2023, all Independent Non-executive Directors have served on the Board for more than nine years. Therefore, the Company should appoint a new Independent Non-executive Director on the Board. As at the date of this report, the Company is still in the process of identifying suitable candidate and will use its best endeavours to ensure that suitable candidate be appointed as soon as practicable in order to comply with code provision B.2.4(b) of the CG Code. Further announcement will be made by the Company as and when appropriate.
- During the period from 8 July 2022 (the date of the resignation of Mr. Yeung King Hang, the former company secretary of the Company) to 1 March 2023, the Company did not comply with the requirement under Rule 3.28 of the Listing Rules and the relevant code provisions of the CG Code. On 1 March 2023, Mr. Tam Sik Wai was appointed as the company secretary of the Company and the Company re-complied with such requirement and the relevant code provisions hereafter.

SECURITIES TRANSACTIONS

The Company has adopted the Model Code as set out in Appendix C3 to the Listing Rules. Having made specific enquiry of all Directors, each of them confirmed his compliance with the required standard set out in the Model Code for the Year.

Relevant employees who are likely to be in possession of unpublished price-sensitive information of the Group are also subject to compliance with guidelines on no less exacting terms than the Model Code.

DIRECTORS AND OFFICERS LIABILITY INSURANCE

Promoting good corporate governance and managing enterprise-wide risk is a priority of the Company. The Company is convinced that corporate governance and Directors and Officers Liability Insurance (the "**D&O Insurance**") complement each other. The Company has arranged appropriate D&O Insurance coverage on Directors' and officers' liabilities in respect of legal actions against directors and senior management arising out from corporate activities. The D&O Insurance will be reviewed and renewed annually.

BOARD OF DIRECTORS

Board Composition

The Board currently comprises six members, consisting of three Executive Directors and three Independent Non-executive Directors. They include persons with a wealth of practical experiences in securities and financing, investment, business management, sales, distribution and management in fast-moving consumer goods, properties management and legal profession. There is a balance of skills and experiences appropriate for the requirements of the business of the Company. The composition of the Board complies with Rules 3.10 and 3.10A of the Listing Rules. The current composition of the Board is set out as follows:

Executive Directors

Mr. Cheng Tun Nei *(Chairman & Chief Executive Officer)* Mr. Chan Kar Lee Gary Mr. Lee Cheung Ming

Independent Non-Executive Directors

Mr. Shum Pui Kay Mr. Wah Wang Kei Jackie Mr. Chow Yu Chun Alexander

Mr. Lee Cheung Ming, an Executive Director, is the brother-in-law of Mr. Cheng Tun Nei, the Chairman of the Board. The biographical details of the Directors are set out in the section of "Biographies of Directors and Senior Management" on pages 10 to 14 of this Annual Report.

Roles and Responsibilities

The Board is responsible for leading, directing and supervising the Group's affairs to enable the long-term success of the Group. It sets strategic objectives with focus on value creation and risk management. It also ensures the adequacy of resources, staff qualifications and experience for achieving internal control and transparency requirements.

The Board has established a set of board diversity policy setting out the approach to achieve diversity on the Board aiming at enhancing its effectiveness and corporate governance as well as achieving our business objectives and sustainable development. Board diversity has been considered from a number of aspects, including but not limited to age, cultural and educational background, ethnicity, professional experience, skills, knowledge and length of service. The current Board consists of a diverse mix of Board members appropriate to the requirement of the business of the Company.

Executive Directors are involved in the day-to-day operations of the Group. Independent Non-executive Directors are involved in scrutinising the Group's performance in achieving agreed corporate goals and objectives and monitor performance reporting process. As they are not involved in the daily management of the Group, they bring an independent judgment to bear on issues of strategy, policy, performance, accountability, resources, key appointments and standards of conduct. Their presence helps to enhance the Board's balance of skills, experience and diversity of perspectives.

BOARD OF DIRECTORS (Continued) Roles and Responsibilities (Continued)

The Board has delegated the authority and responsibility for implementing business strategy and managing day-to-day administration and operations of the Group's business to the Chief Operating Officer and the senior management. While granting management with substantial autonomy to run and develop the business, the Board is proactive in reviewing the results of the delegated functions and work tasks on an ongoing basis.

All Board members have separate and independent access to the Company's management to fulfil their duties, and upon reasonable request, to seek independent professional advice under appropriate circumstances and at the Company's expenses. All Directors also have access to the company secretary who is responsible for ensuring that the Board procedures, and all applicable rules and regulations, are followed. Board meetings are structured so as to encourage open discussion, frank debate and active participation by Directors in meetings. The Company provides the Board with such information and explanations as are necessary to enable Directors to make an informed assessment of the financial and other information put before the Board. Queries raised by Directors are answered fully and promptly. Meeting agenda accompanied by the relevant Board/committee papers are distributed to the Directors/committee members with reasonable notice in advance of a Board meeting. Minutes of board meetings and meetings of board committees, which recorded in sufficient detail the matters considered by the Board and decisions reached thereat, including any concerns raised or dissenting views expressed by any Director, are kept by the company secretary and open for inspection by the Directors.

Attendance Records

Details of the attendance of the Board members are as follows:

		Number of meetings attended			
Directors	Board Meeting	Annual General Meeting	Audit Committee Meeting	Renumeration Committee Meeting	Nomination Committee Meeting
Executive Directors					
Cheng Tun Nei	4/4	1/1	N/A	N/A	1/1
Chan Kar Lee Gary	4/4	1/1	N/A	N/A	N/A
Lee Cheung Ming	4/4	1/1	N/A	N/A	N/A
Independent Non-executive Dire	ectors				
Shum Pui Kay	4/4	1/1	2/2	1/1	1/1
Wah Wang Kei Jackie	4/4	1/1	2/2	1/1	1/1
Chow Yu Chun Alexander	4/4	1/1	2/2	1/1	N/A

BOARD OF DIRECTORS (Continued) Continuous Professional Development

Every newly appointed Director will receive briefing and professional development so as to ensure that he has appropriate understanding of the Group's business and of his duties and responsibilities under the Listing Rules and the relevant statutory and regulatory requirements.

The Company also provides regular updates and presentation on the business development of the Group. The Directors are regularly briefed on the latest development of the Listing Rules and other applicable statutory requirements to ensure compliance and upkeep of good corporate governance practices. All Directors are encouraged by the Company to participate in continuous professional development to develop and refresh their professional knowledge and skills.

To enable them to be kept abreast of the latest changes in the business, legal and regulatory environment in which the Group conducts its business, the Company provides continuous professional training to Directors through circulating Stock Exchange and regulatory updates to Directors.

Directors	Directors' Training*
Executive Directors	
Cheng Tun Nei	1
Chan Kar Lee Gary	1
Lee Cheung Ming	1
Independent Non-executive Directors	
Shum Pui Kay	1
Wah Wang Kei Jackie	1
Chow Yu Chun Alexander	1

* including regular information updates and reading materials relating to regulatory updates

Independence of Non-executive Directors

The Company confirms that the Board has received from each of the Independent Non-executive Directors, namely, Mr. Shum Pui Kay, Mr. Wah Wang Kei Jackie and Mr. Chow Yu Chun Alexander, an annual confirmation of his independence pursuant to Rule 3.13 of the Listing Rules, and, having taken into account the factors as set out in Rule 3.13 of the Listing Rules in assessing the independence of Independent Non-executive Directors, the Company considers that all Independent Non-executive Directors are independent.

Appointment and Re-election of Directors

Under the Bye-laws of the Company, at each annual general meeting, one-third of the Directors for the time being, or if their number is not three or a multiple of three, then the number nearest to but not less than one-third, shall retire from office by rotation provided that every Director (including those appointed for a specific term) shall be subject to retirement by rotation and re-election at least once every three years.

Each of the executive Directors, Mr. Cheng Tun Nei, Mr. Chan Kar Lee Gary and Mr. Lee Cheung Ming, has entered into a service contract with the Company for a term of two years commencing from 1 January 2023. Either party may terminate the service contract by not less than three months' notice in writing served on the other.

All Independent Non-executive Directors of the Company were not appointed for a specific term but are subject to the requirement to retire by rotation at least once every three years.

CHAIRMAN AND CHIEF EXECUTIVE

The Chairman is responsible for the management of the Board and external corporate communication whereas the chief executive is responsible for the day-to-day operation, among other matters, the implementation of overall strategy and direction set by the Board.

Mr. Cheng Tun Nei currently serves as both the Chairman and Chief Executive Officer of the Company. In view of the evolving business environment in which the Group operates, the Board is of the view that vesting the roles of both the Chairman and Chief Executive Officer of the Company on Mr. Cheng will provide the Group with strong and consistent leadership while enabling more effective and timely business planning and decision-making process.

BOARD COMMITTEES

The Board has established three committees namely the Audit Committee, the Remuneration Committee and the Nomination Committee with defined terms of reference, which are in line with the CG Code, for overseeing the respective aspects of the Company's affairs. All committees comprise a majority of Independent Non-executive Directors.

Audit Committee

The Audit Committee was established in accordance with written terms of reference accessible on the websites of the Company and the Stock Exchange.

The Audit Committee oversees the audit process and provides an independent review of the effectiveness of the financial reporting process and the internal control procedures. The chairman of the Audit Committee possesses appropriate accounting or related financial management expertise as required under the Listing Rules.

The Audit Committee currently consists of three Independent Non-executive Directors. The chairman of the committee is Mr. Chow Yu Chun Alexander and the members are Mr. Shum Pui Kay and Mr. Wah Wang Kei Jackie.

For the Year, the Audit Committee held two meetings and by way of the written resolutions to discuss and review with the external auditor and senior management for, inter alia, the interim and annual results of the Group and approve the appointment of internal audit and its scope of services. The work performed by the Audit Committee during the Year included: (i) discuss of the accounting principles and practices being adopted together with auditing and financial reporting matters; (ii) discuss of the nature and scope of the audit and determined the scope and extent of the interim review with the external auditor; (iii) review of the interim and annual financial statements of the Group, including true and fairness, integrity and significant financial reporting judgements contained therein; and (iv) review of and recommendations to the Board on the re-appointment of the external auditor after considering on the terms of engagement of the external auditor.

The Audit Committee also reviewed the risk management and internal control systems of the Group with an independent internal audit service provider for the Year. No material findings had been identified.

BOARD COMMITTEES (Continued)

Audit Committee (Continued)

Auditor's Remuneration

A summary of remuneration paid to the external auditor of the Company, BDO Limited, for the audit services and non-audit services for the Year is as follows:

	2023 HKD'000
Nature of services	
Audit services	2,100
Non-audit services	340

The Group's external auditor is BDO Limited, their independence is a fundamental governance principle. The lead audit partner of BDO Limited is subject to rotation every seven years pursuant to the International Federation of Accountants rules on independence of external auditors. As part of the rotation, the current lead audit partner was first appointed for the 2021 financial year end audit. Significant non-audit services during the Year provided by external auditors included interim review.

Remuneration Committee

The Remuneration Committee was set up with written terms of reference posted on the websites of the Company and the Stock Exchange to assist the Board in achieving its objectives of attracting, retaining and motivating the highest calibre and experience needed to shape and execute the business strategies across the Group in order to maximise the shareholder value.

The Remuneration Committee currently consists of three Independent Non-executive Directors. The chairman of the Remuneration Committee is Mr. Wah Wang Kei Jackie and the members are Mr. Shum Pui Kay and Mr. Chow Yu Chun Alexander.

During the Year, the Remuneration Committee held one meeting and by way of written resolutions to consider and approve the following matters: (i) reviewed and recommended the remuneration packages of individual Executive Directors, considering the experience, qualifications, business performance, market practices and competitive market conditions, which the recommended remuneration package is performance-based and includes salaries, discretionary bonus and share options; (ii) made recommendations to the Board on the remuneration of Non-executive Directors. The Non-executive Directors are compensated fairly with reference to their effort and time dedicated to the Board; and (iii) reviewed and approved matters relating to share schemes under Chapter 17 of the Listing Rules.

Details of Director's and the five highest paid individuals (including the Directors) during the Year are set out in Note 11 to the consolidated financial statements.

During the Year, the remuneration of the senior management by band is set out below:

Remuneration Band	Number of persons
HKD500,000 or below	2
HKD500,001 to HKD1,000,000	8
HKD1,000,001 to HKD1,500,000	2
	Symphony Holdings Limited Annual Report 2023

BOARD COMMITTEES (Continued) Nomination Committee

The Nomination Committee was established with written terms of reference accessible on the websites of the Company and the Stock Exchange and responsible for reviewing and providing recommendations to the Board on the nomination policy, evaluate and assess the optimal composition of the Board, considering the Group's strategies and objectives and take up a key role in recruitment of board members.

The Nomination Committee currently consists of one Executive Director and two Independent Non-executive Directors. The Nomination Committee is chaired by Mr. Cheng Tun Nei while Mr. Shum Pui Kay and Mr. Wah Wang Kei Jackie are the members.

During the Year, the Nomination Committee held one meeting and by way of written resolutions to consider and approve the following matters: (i) reviewed the structure, size and composition of the Board; (ii) assessed the independence of Independent Non-executive Directors; (iii) made recommendations to the Board on the renewal of service terms of individual Executive Directors; and (iv) made recommendations to the Board for the re-election of the retiring Directors at the annual general meeting of the Company held on 23 June 2023.

Nomination and Appointment of Directors

The nomination policy for the Directors is embedded in the Nomination Committee's terms of reference. The policy stipulates the nomination, appointment, re-appointment of Directors and the nomination procedures of the Company, which provides that in evaluating and selecting any candidate for directorship, the Nomination Committee shall consider the candidates' high ethical character with reputation for integrity, professional qualifications, skills, knowledge and experience, independence, diversity on the Board, willingness to devote adequate time to discharge the director's duties, any potential contributions the candidate can bring to the Board and such other perspectives that are appropriate to the Company's business.

During the Year, the Board reviewed its composition, the retirement and re-appointment of Directors. No new Director was appointed.

COMPANY SECRETARY

Mr. Tam Sik Wai ("Mr. Tam") has been appointed as the company secretary of the Company since 1 March 2023.

Mr. Tam confirms that he has complied with the requirements under Rule 3.29 of the Listing Rules.

CORPORATE GOVERNANCE FUNCTION

In order to achieve enhanced corporate governance of the Company, the Board has committed to constantly review the Company's policies and practices on corporate governance, the training and continuous professional development of Directors and senior management, the Company's policies and practices on compliance with legal and regulatory requirements, the code of conduct and compliance manual applicable to employees and the Directors, and the Company's compliance with the CG Code and disclosure in this Corporate Governance Report. During the Year, the Board performed the duties relating to corporate governance matters as aforementioned.

RISK MANAGEMENT AND INTERNAL CONTROLS

Risk identification and control is the Board's responsibility. When the Board pursues the Group's long-term strategic objectives, it also deals with internal control issues including the Group's risk appetite, risk and return trade-offs, risk management and internal control systems.

The processes used to identify, evaluate and manage significant risks by the Group are summarised as follows:

Risk Identification

- Identifies risks that may potentially affect the Group's business and operations, the category of risks include but not limited to compliance risk, operational risk, media risk, legal risk, health, safety and environmental risk, market risk, financial risk and climate changes; and
- Through the daily communication between the Management and the business units, from bottom to top, and paying
 attention to the development and change of international and domestic political and economic situation, identify
 other risks that may have a potential impact on the Group's business and operation.

Risk Assessment

- Assesses the risks identified by using the assessment criteria developed by the management; and
- Considers the impact on the business and the likelihood of risk occurrence.

Risk Response

- Prioritises the risks by comparing the results of the risk assessment;
- Determines the risk management strategies and internal control procedures to prevent, avoid or mitigate the risks;
- Strengthens the monitoring and warning function of the internal control and risk management systems continuously based on the result of risk assessment, including providing business with risk control rules and standards, businessbased risk scenarios and coping strategies, customised solutions; and
- Provides different trainings according to the needs of different groups of people, including anti-fraud/anti-corruption training for key personnel, etc., promotion of compliance culture and enhance risk prevention awareness and risk alert capability of all staff.

Risk Monitoring and Reporting

- Establishes hierarchical supervisory responsibilities in the Group to ensure that risk monitoring is objective and effective;
- Performs ongoing and periodic monitoring of the risk and ensures that appropriate internal control procedures are in place;
- Revises the risk management strategies and internal control procedures in case of any significant change of situation; and
- Reports the results of risk monitoring to the management and the Board regularly.

RISK MANAGEMENT AND INTERNAL CONTROLS (Continued)

Procedures are designed to identify and manage risks that might adversely impact the Group's business operations. Through the establishment of policies and internal guidelines such as the approval of detailed operational and financial reports, budgets and plans provided by the management of the business operations; inhouse code for the approval and control of expenditures; periodic review of actual results against budget or forecast; annual review by the Audit Committee of the ongoing work of the Group's internal audit and risk management functions, the effectiveness of the internal control systems is ensured.

An independent service provider was appointed to assist the Board to monitor the effectiveness of the risk management and internal control system of the Group. The service provider performed annual risk management and internal control review of the procedures, systems and controls of the Company in accordance with "Internal Control Integrated Framework". A risk management and internal control review report was submitted to the Audit Committee and the Board on a half-yearly basis so that remedial actions can be taken by formalizing management policies to manage external and internal risks in a systematic and timely manner.

Compliance procedures are in place to ensure adherence to the applicable laws, rules and regulations in particular, those with significant impact on the Group. As far as the Company is aware of, the Group has complied, in material respect, with the relevant rules and regulations promulgated by the relevant regulatory bodies to which the Group operates its business in and holds the relevant required licences for conducting certain licensed activities.

The Company is committed to achieving and maintaining the highest corporate cultures of openness, probity and accountability. Whistleblowing policy and anti-corruption policy are in place to create a system for the employees and business partners to report directly to the management in confidence for any serious concerns of the Company about suspected fraud, corruption and bribery and other improprieties. Investigations will be conducted according to procedures and the identity of whistleblower will be kept confidential. The Group will take accountability into practice according to the investigation results.

All Directors and those employees who could have access to, and monitor, the information of the Group, are responsible for making appropriate precautions to prevent abuse or misuse of such information. Employees of the Group are prohibited from using inside information for their own benefit. The Board is also vested with the responsibility to disseminate to the Shareholders and the public any inside information in the form of announcements, in accordance with the Listing Rules.

Internal Control Procedures for the Money Lending Business

Business model of the Money Lending Business

The money lending business of the Group (the "**Money Lending Business**") offers both secured and unsecured loans to borrowers comprising individuals and corporations. The Money Lending Business generates revenue and profit by way of providing loans in returns to earn interest income from the borrowers. The key business processes are as follows:

(i)	Customer assessment:	_	Verification of borrower information, perform know-your-client procedures and preliminary loan assessment
(ii)	Loan approval:	_	Assessment of borrowers' creditability, recoverability and value of collateral (if any) Approval of loan applications in accordance to internal guidelines
(iii)	Loan repayment follow-up:	_	Monitoring of repayment status and update of internal records

RISK MANAGEMENT AND INTERNAL CONTROLS (Continued) Internal Control Procedures for the Money Lending Business (Continued)

Major terms of loans granted, size and diversity of clients and concentration of loans on major clients

To diversify the clients and lower the concentration of loans portfolio, the borrowers of the Money Lending Business included individuals and corporations from different industries. As at 31 December 2023, approximately 51% of the borrowers of the Money Lending Business was corporate borrowers and approximately 49% was individual borrowers. These borrowers mostly were acquired through referrals and introductions from the senior management of the Company.

As at 31 December 2023, all loans were secured by collateral, among which approximately 48% of the total loan receivables was due from the largest borrower.

Internal Control Procedures

The Money Lending Business has adopted a credit risk policy which includes compliance with the applicable laws and regulations, credit assessment on potential borrower and his/its assets, the credibility of the potential borrower, the necessity in obtaining collaterals, assessment for the use of proceeds and the source of repayment.

The following summary sets out the general guidelines to assess the credit worthiness and repayment ability of potential borrowers:

(A)	Identity proof	-	such as identity card and passport (for individuals) and business registration certificate, certificate of incorporation and the constitutional documents (for corporations) must be provided for verification;
(B)	Address proof	-	such as utility bills, bank/credit card statements or formal correspondence issued by a government or statutory body is required to be produced;
(C)	Repayment ability assessment	_	to assess and justify the repayment ability of the borrower, criteria such as availability of guarantor, the financial background of the borrower, and guarantor, where applicable and any other relevant information are to be considered; and
(D)	Credit worthiness assessment	_	For all borrowers, their creditability would be assessed before and after the loans are granted. Factors including but not limited to the applicant's background information, purpose of the loan, age of the applicant, encumbrances on the collateral, employment status and financial information of the applicant, liquidity and marketability of the collateral, shall be considered when conducting credit assessment. For corporations, online searches from data available from on the Companies Registry shall be conducted. For loans secured by properties, land search from data available from on the Hong Kong Land Registry shall be arranged as appropriate.

Based on the above procedures, the Group considers that the credit risk and the risk of breaching the relevant laws and regulations in connection with anti-money laundering or anti-terrorist financing of the Money Lending Business is relatively low. Nonetheless, the Money Lending Business has in place measures to mitigate the risk of money laundering or terrorist financing risk of potential borrowers' businesses, such as the nature and details of the business/occupation/employment of the potential borrower; the anticipated level and nature of the activity that is to be undertaken through the relationship, location of potential borrower; the expected source and origin of the funds to be used in the relationship; and the initial and ongoing source(s) of wealth or income.

RISK MANAGEMENT AND INTERNAL CONTROLS (Continued) Internal Control Procedures for the Money Lending Business (Continued)

Internal Control Procedures (Continued)

At each month end, the designated loan officer will check if there is overdue balances or late payment and perform a review on the loans portfolio and closely monitor the status and report to the senior management.

There would be internal discussions on a case-by-case basis on what recovery actions to be taken so that the Group could recover the most in a timely manner. Means like phones calls, seizure of collaterals, statutory demand letter and further legal actions would be discussed. Reminder letter and statutory demand letter will be issued to the borrower when consider appropriately if there is overdue repayment. Where appropriate, legal action would be initiated against the borrower for the recovery of the amount due and taking possession of the collateral pledged. Seizure of collaterals and realization of underlying collaterals would also be taken if necessary. Where appropriate, the Company will also petition to the court for winding-up of the borrower and/or guarantor.

DIRECTORS' RESPONSIBILITY FOR THE FINANCIAL STATEMENTS

The Directors are responsible for the preparation of the consolidated financial statements which give a true and fair view of the state of affairs of the Group, in accordance with accounting principles generally accepted in Hong Kong. The statement by the auditors of the Company about their responsibilities for the consolidated financial statements is set out in the "Independent Auditors' Report" contained in this Annual Report.

SHAREHOLDERS' COMMUNICATION

The Board recognises the importance of maintaining an effective two-way communication with its stakeholders. The Company has adopted a shareholders communication policy (the "**Shareholders Communication Policy**") setting out the principles of the Company in relation to shareholders' communications, with the objectives of ensuring a transparent and timely communication with the Shareholders and the investment community via various means including but not limited to, publication of financial reports and announcements.

Information in relation to the Group is disseminated to the Shareholders in a timely manner through a number of formal channels, which include interim and annual reports, announcements and circulars. Such published documents together with the latest corporate information and news are also made available on the websites of the Stock Exchange and the Company at www.symphonyholdings.com.

The Company's general meetings are a valuable forum for the Board to communicate directly with the Shareholders and to answer questions that Shareholders may raise. Shareholders are encouraged to participate in general meetings or to appoint proxies to attend and vote at meetings for and on their behalf if they are unable to attend the meetings.

To solicit and get feedback from Shareholders, the Company provides Shareholders with channels to express their views on matters affecting the Company including the Hong Kong Branch Share Registrar of the Company, Tricor Tengis Limited, for enquiries on shareholdings and the company secretary of the Company for direct questions, request for publicly available information and provide comments and suggestions.

Investor/analysts briefings and media interviews, marketing activities for investors and specialist industry forums etc. will be attended (where necessary) in order to facilitate communication between the Company, Shareholders and the investment community.

The Board has reviewed the implementation and effectiveness of the Shareholders Communication Policy including steps taken at the general meetings, the handling of queries received (if any) and the multiple channels of communication and engagement in place, and considered that the Shareholders Communication Policy has been properly implemented during the Year and is effective.

CONSTITUTIONAL DOCUMENTS

On 31 March 2023, the Board proposed to adopt the amended and restated Bye-Laws which consolidated certain amendments in order to, amongst others, (i) conform to the requirements in the Core Shareholder Protection Standards as set out in Appendix A1 to the Listing Rules; and (ii) incorporate certain housekeeping amendments. The amended and restated Bye-Laws has become effective upon the approval by the Shareholders by way of a special resolution at the annual general meeting of the Company held on 23 June 2023. For details, please refer to the announcements of the Company dated 31 March 2023 and 23 June 2023 and the circular of the Company dated 28 April 2023. An up-to-date version of the Bye-laws is also available on the Company's website and the Stock Exchange's website.

Save as disclosed herein, during the Year, no change was made to the constitutional documents of the Company.

ENVIRONMENTAL POLICIES AND PERFORMANCE

The Group realises the importance of environmental protection in pursuing long-term sustainability. In particular, the Group promotes water and energy saving, recycling of materials at its offices such as putting up notices in the restrooms and pantry reminding staff members to save water, switching off idle lightings, air-conditioning and electrical appliances. The Group also encourages the use of recycle papers and two-sided printing. The Group is committed to improving environmental sustainability and will closely monitor the performance. The ESG Report of the Company is included on pages 41 to 73 of the Annual Report.

DIVERSITY

Board Diversity Policy

The Board has established a set of board diversity policy (the "**Board Diversity Policy**") setting out the approach to achieve diversity on the Board aiming at enhancing its effectiveness and corporate governance as well as achieving our business objectives and sustainable development.

Selection of candidates will be based on a range of diversity perspectives, including but not limited to gender, age, cultural and educational background, nationality, professional experience, skills, knowledge and length of services. All board appointments will be based on meritocracy, and candidates will be considered against objective criteria, having due regards for the benefits of diversity on the board.

The Nomination Committee shall review the Board's composition under diversified perspectives, and monitor the implementation of the Board Diversity Policy annually.

Board Gender Diversity

The current Board consists of a diverse mix of Board members appropriate to the requirement of the business of the Company. In respect of the gender diversity of the Board, as at the date of this report, all Directors are male. The Company recognizes and embraces the benefits of having a diverse Board to enhance the quality of its performance, and sees increasing diversity at the Board level as an essential element in supporting the attainment of its strategic objectives and its sustainable development. The Company is conscious of gender diversity when considering potential successors to the Board to achieve gender diversity and will use its best endeavours to appoint at least one female Director by December 2024 through active nomination of suitable candidates.

Workforce Gender Diversity

As at 31 December 2023, the Company maintained the workforce (including senior management of the Company) gender ratio at approximately 9 male per 10 female. The Company has already achieved gender diversity and will timely review the gender diversity of the workforce in accordance with the business development of the Group because workforce gender diversity is associated with resources that can provide a sustained competitive advantage to the Company, which include market insight, and creativity and innovation. Male's and female's different experiences may provide insights into the different needs of male and female customers. Although there may be some mitigating circumstances where gender diversity can be very hard to achieve (for instance, male workers are more commonly seen regarding physical labour and female workers are more often seen on positions that require creativity and innovation such as marketing), the Company will keep focusing on the workforce gender diversity to maintain its current strength as well as to further improve its competitiveness in the future.

SHAREHOLDERS' RIGHTS

Procedures for Convening Special General Meetings by Shareholders

Pursuant to bye-law 58 of the Bye-laws, the Board may whenever it thinks fit call special general meetings.

Special general meetings shall also be convened on the requisition of one or more Shareholders holding, at the date of deposit of the requisition, not less than one-tenth of the paid-up capital of the Company having the right of voting at general meetings.

Such requisition shall be made in writing to the Board or the company secretary of the Company by mail at 10/F., Island Place Tower, 510 King's Road, North Point, Hong Kong for the purpose of requiring a special general meeting to be called by the Board for the transaction of any business specified in such requisition. Such meeting shall be held within two months after the deposit of such requisition. If within 21 days of such deposit, the Board fails to proceed to convene such meeting, the requisitionist(s) himself (themselves) may do so in accordance with the provision of section 74(3) of the Companies Act 1981 of Bermuda.

Procedures for Putting Forward Proposals at Shareholders' Meeting

Shareholders are requested to follow bye-law 58 of the Bye-laws for including a resolution at a special general meeting. The requirements and procedures are set out above in the paragraph headed "Procedures for Convening Special General Meetings by Shareholders".

DIVIDEND POLICY

The Company aims to provide stable and sustainable dividends to the Shareholders, linked to the earning performance of its business. The Board considers the Company's future business funding need and the Company's financial position when deciding the dividend amount to be paid.

To give flexibility to the Board in making payout decisions after having regard to the circumstances then pertaining, the dividend policy does not specify any payout ratio, the form of dividends shall take. The policy will be subject to review by the Board from time to time and be updated as and when considered necessary.

INTRODUCTION Purpose of the Report

Symphony Holdings Limited ("**Symphony Holdings**" or the "**Company**") and its subsidiaries (collectively, the "**Group**", "we" or "us") are pleased to publish the Environmental, Social and Governance Report (the "**Report**") in 2023. The Report aims to allow our stakeholders to have a better understanding of and greater confidence in the Group through the disclosure of the Group's progress and achievements in environmental, social and governance aspects during the period from 1 January to 31 December 2023 (the "**Reporting Period**" or "**2023**") and presentation of the sustainable development vision of the Group. In addition, the Group hopes to improve our environmental, social and governance ("**ESG**") performance through sustainable development.

Reporting Scope

Unless otherwise stated, the reporting scope of the Report covers the principal operation of the Group, including:

- Hong Kong group companies;
- China Rise Securities Asset Management Company Limited ("China Rise Securities");
- Shenyang Park Outlets ("Shenyang Park Outlets");
- Xiamen Park Outlets ("Xiamen Park Outlets"); and
- the business of retailing and sourcing services of compression sportswear brand (the "Brand Business").

The Brand Business during the Year mainly involves "SKINS", a sportswear brand in China. We believe the above activities represent the Group's major impact on economic, environmental and social aspects during the Reporting Period. The reporting scope of this Report is consistent with the previous year.

Basis of the Report

This Report has been prepared in accordance with the Environmental, Social and Governance Reporting Guide (the "**ESG Reporting Guide**") contained in Appendix C2 of the Rules Governing the Listing of Securities on The Stock Exchange of Hong Kong Limited (the "**Stock Exchange**").

Reporting Principles

The Report has been prepared in accordance with the following four reporting principles contained in the ESG Reporting Guide.

We take into account the nature of our business and concerns and engage consultants to conduct stakeholder surveys to identify and assess important sustainability issues. Please refer to the "Communication with Stakeholders" section for details. We collect data systematically where practicable, disclose key environmental and social performance indicators in a quantitative manner, and specify the basis for the calculation method.

The Report uses the same methodology as that of last year and provides necessary explanations on any changes in methodology and reporting scope to ensure that readers can compare our performance with that of last year. This report should reflect the Group's positive and negative information on an unbiased and objective basis, including current achievements and present and future challenges, and continuously review aspects that can be improved.

INTRODUCTION (Continued)

Access to the Report

This Report forms a part of the Annual Report of the Group and has been prepared in Chinese and English, both of which can be accessed at the website of the Company http://www.symphonyholdings.com/tc/report. In case of any discrepancy between the Chinese and English versions, the Chinese version prevails.

Opinions and Feedback

We highly value feedback from stakeholders on our sustainability performance and this Report. You are welcome to send your opinions and suggestions on the contents of this Report, the reporting method or the sustainability performance of the Group as a whole, by email at investor@symphonyholdings.com.

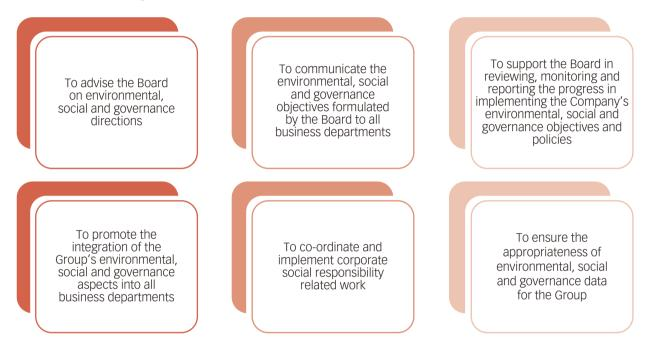
SUSTAINABILITY GOVERNANCE STRUCTURE OF SYMPHONY HOLDINGS

To demonstrate the Group's commitment to sustainable development, we have established a governance framework for sustainable development, which clearly defines the roles and responsibilities of the various departments, ensuring the effective implementation and development of matters and issues related to sustainable development.



SUSTAINABILITY GOVERNANCE STRUCTURE OF SYMPHONY HOLDINGS (Continued)

The Board is responsible for decision making, review and approval of the ESG-related matters, which include the Group's ESG strategies, assessment of ESG materiality issues, identification of and response to ESG-related risks, progress to ESG-related targets and indicators, and review of ESG report. Besides, the Board has also established the Environmental, Social and Governance Working Group ("**ESG Working Group**") to assist in the planning and implementation of ESG-related matters. The ESG Working Group consists of 4 key department members and the Corporate Social Responsibility Director with the following functions:



Internal Control and Risk Management

We believe that risk management and internal control have a significant and far-reaching impact on sustainable development. Therefore, we have incorporated relevant concepts into our daily operations. The Group's risk management structure consists of the management and business departments, in order to ensure that we can comprehensively identify and manage risks. In addition, the Audit Committee reviews the Group's risk management and internal control systems annually with an independent internal review consultant. For details of the Group's risk management and internal control system, please refer to the section headed "Risk Management and Internal Control" under the "Corporate Governance Report" in the 2023 Annual Report of the Group.

COMMUNICATION WITH STAKEHOLDERS

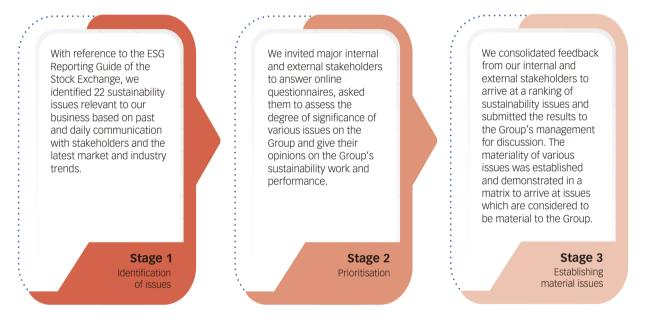
The Group attaches great importance to the valuable opinions of stakeholders. We maintain close communications with major stakeholders including customers, shareholders, employees, suppliers, business partners, government departments and regulators through various channels, so to collect their opinions and suggestions on the Group and enable us to make continuous improvements with regard to sustainability. The relevant channels for communication are set out as follows:

Stakeholders	Means of communication
Employees	 Performance evaluation Departmental briefings Training and workshops Safety meetings Regular union activities Questionnaires
Customers	 Communication in daily operations WeChat official account Customer interviews and feedback collection Public events
Suppliers	 Suppliers performance evaluation Business meetings Site visits Questionnaires
Shareholders and investors	 Annual general meetings Announcements and circulars Group website Financial reports Results announcements Questionnaires
Government authorities and regulators	Work reportsApplication approval and responseCommunication in meetings
Other business partners	 Communication in daily operations Regular meetings

MATERIALITY ASSESSMENT

By conducting a materiality assessment, we are able to identify certain sustainability issues relating to the Group which are of greater concern to our stakeholders. In addition to the above communication channels, we also engaged an independent third-party consultant to conduct a materiality assessment on stakeholders during the Reporting Period, and arranged an online questionnaire to understand the concerns of our stakeholders, thus ensuring that such topics and reflects can be covered in our sustainability focus and disclosure, reflecting our commitment towards minimising any negative environmental and social impacts.

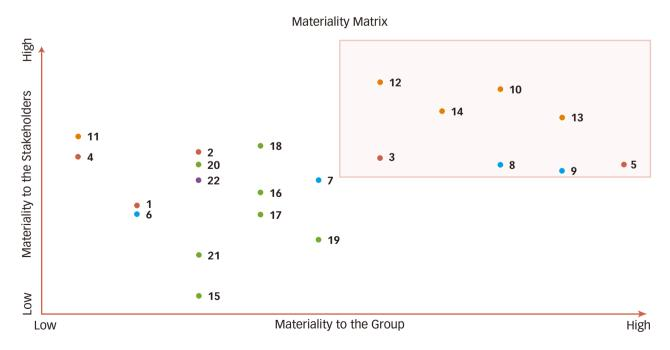
In order to provide a more concise overview of the Group's ESG-related issues, we have incorporated some of the materiality issues from last year and identified other issues which are of more importance to the Group, with reference to the ESG Reporting Guides of the Stock Exchange of Hong Kong and the latest industry trends, to formulate a list of the ESG issues for this year. The materiality assessment process is shown in the charts below:



MATERIALITY ASSESSMENT (Continued) ESG Issues

	Product and Service Responsibility	Operational Practices
1) 2) 3) 4) 5)	Product and service quality Customer services Management of intellectual properties Marketing and advertisements Data protection and network security	 Social risks in the supply chain Anti-corruption Economic performance Business expansion
	Working Environment	Environmental Protection and Green Operation
10) 11) 12) 13) 14)	Employee Benefits Equal opportunities, diversity, anti-discrimination Occupational health and safety Staff development and training Employment compliance	 Air emissions Waste management Carbon emission and energy Water resource management Climate change risks Green purchasing Environmental risks in the supply chain
	Community Contribution	
22)	Community investment	

The Group conducted a questionnaire in relation to the materiality assessment from September to December 2023. Through the online questionnaire, we identified the ESG issues of concern to our stakeholders and their feedback on the ESG report for the previous year. The results of the materiality assessment are presented in the following materiality matrix:



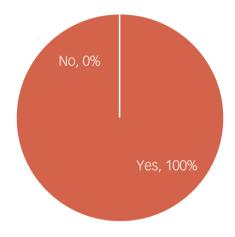
The 8 issues in the upper right quadrant are identified through the assessment to be of greatest concern to our stakeholders, and will be the focus of our disclosures in this Report.

MATERIALITY ASSESSMENT (Continued) Stakeholders' Feedback on the ESG Report for the Previous Year

1. Average score for the Group's ESG performance in 2022 given by stakeholders:

9.3/10

2. Stakeholders' feedback on whether the Group has sufficient channels to share the approach, policies and achievements of our ESG work to internal and external stakeholders:



MATERIALITY ASSESSMENT (Continued)

Stakeholders' Feedback on the ESG Report for the Previous Year (Continued)

3. Stakeholders' opinions on the Group's specific approach and information disclosure:

Since we're working longer hours now, staff benefits should get a boost too. Overtime work should be voluntary and not obligatory. Less routine talk and more tangible actions please.

Stakeholder feedback

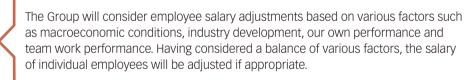


The Group firmly believes that employees are vital to business development. The Group's general human resource approach is retention and promotion of talent. The management team regularly reviews the market environment and our own business, adjusting employee benefits and remuneration in a timely manner. Over the past year, the Group has added examination leave in the Hong Kong office, encouraging professional development for employees, and introduced a new blood donation leave. The feedback on these new benefits has been positive. In the future, we will continue to closely examine various factors, providing more activities or measures that benefit the physical and mental well-being of employees in a timely manner.

Good environment, good reputation, good management, hope for a raise.

Stakeholder feedback

Group response



Our company continues to practice corporate culture, maintaining the Group's credibility and influence in society.





Over the years of our business development, the Group has always been committed to making a positive impact on the industry and society. In terms of business operations, the Group strictly complies with regulations, establishes long-term relationships of mutual trust with our partners, and values the voices of our stakeholders. In terms of social welfare, the Group actively participates in and supports various events for the welfare of the community. In future, we will maintain our commitment to delivering positive messages to our employees, partners, customers, and the community in the course of our business development.

PROVIDING CUSTOMERS WITH QUALITY SERVICES AND PRODUCTS

The Group values customer support and opinions as an important driving force for our long-term development. Therefore, we are committed to providing our customers with quality and reliable services, building partnerships with mutual trust and benefit. The Group strives to gain a deep understanding of the opinions and demands of the market through various channels, so as to provide product and services with higher quality to our customers. In addition, the Group has developed a comprehensive management system in product responsibility aspects such as product and service quality, health and safety, advertising, labelling and privacy, in order to regulate our daily operations.

To ensure business compliance, the Group also complies with all relevant local laws and regulations in places where we operate, including but not limited to the Law of the People's Republic of China on Protection of Consumer Rights and Interests (《中華人民共和國消費者權益保護法》), Product Quality Law of the People's Republic of China (《中華人民共和國 產品質量法》), Advertisement Law of the People's Republic of China (《中華人民共和國 方 the Administration of Internet Advertisement (《互聯網廣告管理暫行辦法》). During the Reporting Period, the Group did not experience any product recall due to safety and health reasons, nor any breach of laws and regulations relevant to product safety and health, advertising and labelling issues.

Operations Management

Outlet Business

Currently, the Group has established partnerships with more than 300 renowned international brands in our Shenyang and Xiamen Park Outlets to satisfy the diverse shopping needs of our visitors. In addition, we provide ancillary services to visitors with dining, children's playground and recreational facilities, ensuring that our visitors can enjoy quality one-stop leisure and entertainment services.

We seek to demonstrate our operation philosophy of "people-first, ethical business, strict management, service excellence", through patient and active engagement and communication with various customer groups such as outlet tenants and visitors on a regular basis, in order to collect their valuable opinions and in turn provide quality services. To enhance the leisure, entertainment and shopping experience of our customers, we strive to maintain the quality of our brand tenants and pay close attention to the environment of our outlets. We conduct a comprehensive and detailed review of prospective tenants by examining their business permits, brand registration certificates, licensing certificates and other supporting documents, before allowing any new tenants to join us. We have also established policies to ensure that all products sold have been approved and licensed by the relevant regulatory authorities, offering our visitors peace of mind and quality service experience. Meanwhile, we have adequate and experienced staff stationed in the outlets, to render customer service to tenants and visitors and deal with any on-site emergencies or accidents if necessary.

PROVIDING CUSTOMERS WITH QUALITY SERVICES AND PRODUCTS (Continued)

Operations Management (Continued)

Outlet Business (Continued)

During the Reporting Period, we remain committed to providing visitors with a welcoming leisure and shopping experience, and hosted a variety of activities, including but not limited to family events, outdoor concerts, and carnivals.



Family event – Spreading Romance with Love

Outdoor concert



Ocean Day Carnival

TrendWave x11: Your Wave of Fortune Draw



Crab Festival

Park Outlet spring recruitment drive

PROVIDING CUSTOMERS WITH QUALITY SERVICES AND PRODUCTS (Continued)

Operations Management (Continued)

Brand Business

The Group currently manages the world-renowned compression sportswear brand "SKINS". As the owner of internationally renowned brands, we are committed to providing customers with quality products by ensuring that all products sold are safe and reliable and are approved by the relevant authorities, so as to cater to the needs of different customer groups and strengthen the position of our brands as international market leaders.

Securities Business

China Rise Securities of Symphony Holdings is principally engaged in securities business, and is currently licensed by the Securities and Futures Commission of Hong Kong to carry out Type 1 (Securities Dealing), Type 4 (Securities Advisory) and Type 9 (Asset Management) regulated activities. We are able to provide our customers with services in securities trading, margin financing, placing, underwriting, project investment, corporate consultancy, investment consultancy and asset management. We have established an effective set of internal control procedures to protect the Group, customers and employees from financial loss as a result of theft or fraud and other dishonest acts, professional misconduct or negligence. The coverage of our internal control procedures includes without limitation to account opening procedures, account closing procedures, customer risk assessment, customer due diligence, transaction monitoring, payment process, trading system security, phone records, suspicious transaction monitoring and reporting, and record retention. In addition, we also provide our staff with regular training to allow them to be familiar with regulations and standard operating procedures, so as to protect the interests of both the Group and our customers.

Sincerity in Customer Service

Whether in brand promotion, retail or financial services, we have always believed that customer feedback is vital to continuous improvement and understanding of market demand. Accordingly, we have established a variety of communication channels to maintain two-way communication with our customers and visitors.



The Group has established a comprehensive complaint handling system and a policy for handling customer complaints, in order to enhance customer experience and to ensure our service quality. In doing so, we ensure that our relevant departments will handle all customer complaints or comments on a timely basis and resolve any issues raised by our customers as far as possible and in a sincere manner.

During the Reporting Period, the Group's outlet business, other brand business and securities business did not receive any customer complaints.

PROVIDING CUSTOMERS WITH QUALITY SERVICES AND PRODUCTS (Continued) Privacy Protection

The Group highly values the protection of customer data and information privacy. We strictly comply with the relevant requirements of the Personal Data (Privacy) Ordinance (《個人資料(私隱)條例》) in Hong Kong. The Group has formulated the Confidentiality Policy, which provides for the confidentiality of data. Employees are prohibited from disclosure of any information, technical data or other information to any third parties without the written consent of the Group. Furthermore, the Group has also taken precautionary measures to protect the data collected in its business, such as restricting the processing of customer data to persons with such authority to prevent any illicit access to or disclosure of customer data.

Advertisement and Promotion

The Group believes in the importance of advertisement and promotion of products and services. We are committed to providing customers with transparent and accurate information to protect their rights and interests in order to gain the trust of our customers. To ensure that the Group strictly complies with the Advertisement Law of the People's Republic of China (《中華人民共和國廣告法》), Interim Measures for the Administration of Internet Advertisement (《互聯網廣告 管理暫行辦法》), Law of the PRC on Protection of Consumer Rights and Interests (《中華人民共和國消費者權益保護法》) and other relevant laws and regulations, the management of the Group is responsible for monitoring and approving the promotion materials for our outlet business and brand business. We have also engaged external professionals to review the promotion materials and content of our projects before publication to ensure their accuracy and compliance with the legal requirements, so that our advertising and promotion materials are free from misleading information or rights infringement.

Supply Chain Management

A supply chain with high quality and efficiency has a direct impact on the quality of our finished products and customer satisfaction. Accordingly, we place a strong emphasis on supply chain management. We continuously monitor and review the supplier selection process and strive to build long-term partnerships with suppliers who share our environmental and social values and standards and actively fulfil our corporate social responsibilities together.

We currently work with a total of 344 suppliers in mainland China, joining efforts to reduce greenhouse gas emissions generated from logistics and transportation. Before establishing partnerships with our suppliers, we will communicate with them and brief them on the Group's sustainability philosophy and expectations, in order to ensure that our suppliers are capable of committing to our principles of sustainability in their operations.

In addition, the Company has established green procurement guidelines for administrative departments to give priority to enterprises using environment-friendly materials or recycled materials when selecting office equipment suppliers, in order to further promote green operations. We will also continue to explore the feasibility of incorporating environmental and social factors into our supply chain risk assessment or to review our supplier management guidelines.

Given the increasingly strong market emphasis on supply chain transparency, it is of paramount importance for the Group to ensure the environmental and social standards of its suppliers. We believe sustainability is not a solo effort of the Group, and the joint efforts of the Group and our partners are essential. Therefore, we have established product procurement policies and procedures to purchase products from qualified suppliers only. In addition, we will also carry out spot checks on product quality to ensure that the quality of purchased products meets our specifications and expectations.

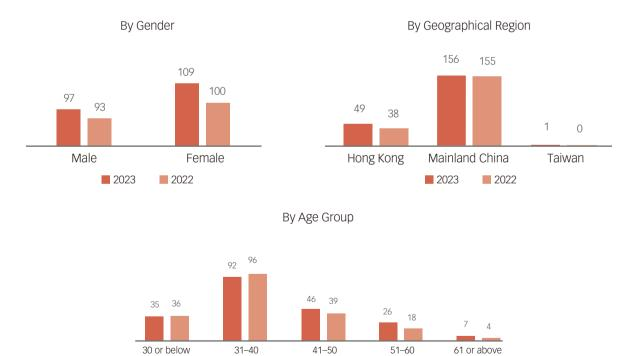
PEOPLE-FIRST APPROACH

We believe that having talents in our workforce is an important cornerstone for the business development of the Group and consider them to be our valuable assets. To enhance employees' job satisfaction and sense of belonging, we strive to create a harmonious and inclusive working environment, thus building a professional business team to drive the sustainable business growth of our enterprise. The Group strictly complies with applicable laws and regulations in relation to employment, including but not limited to the Labour Law of the People's Republic of China (《中華人民共和國勞動法》), Labour Contract Law of the People's Republic of China (《中華人民共和國勞動合同法》), Regulation on the Implementation of the Employment Contract Law of the People's Republic of China (《中華人民共和國勞動合同法實施條例》), Law of the People's Republic of China on Protection of Minors (《中華人民共和國未成年人保護法》), Regulations on the Prohibition of the Use of Child Labour (《禁止使用童工規定》), and Hong Kong's Employment Ordinance (《僱傭條例》) (Cap. 57 of the Laws of Hong Kong).

During the Reporting Period, the Group was not aware of any serious violations of employment-related laws and regulations.

Employee Statistics

As at 31 December 2023, we had a total of 206 employees, including 203 full-time employees and 3 part-time employees (2022: 193 full-time employees). A breakdown of the number of employees by gender, age and geographic region during the Reporting Period and 2022 is as follows:



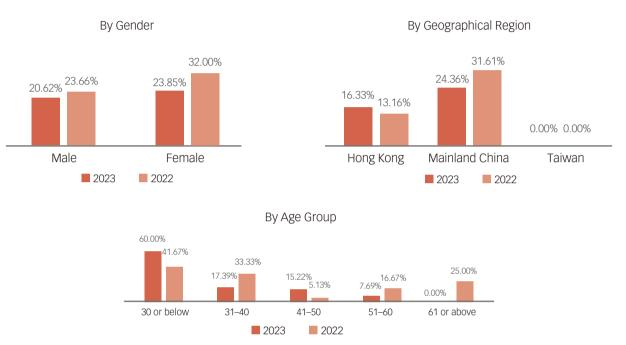
2023

2022

PEOPLE-FIRST APPROACH (Continued)

Employee Statistics (Continued)

Our employee turnover rate was 22%¹ (2022: 28%). A breakdown of the employee turnover rate by gender, age group and geographical region is as follows:



Employment Compliance

The Group takes a zero tolerance stance towards the employment of child labour and forced labour. During the recruitment process, the Human Resources Department will verify the identification of the candidates before official employment to prevent use of child labour and forced labour. The Group will immediately terminate any contract with illegal labour and make reasonable compensation for any violation of laws. In addition, we provide employees who work overtime with overtime pay and other related benefits in accordance with relevant laws, regulations and internal policies. The Group was not aware of any serious violations of child labour and forced labour laws and regulations during the Reporting Period.

Employee turnover rate was calculated based on the number of employees as of the end of the Reporting Period.

PEOPLE-FIRST APPROACH (Continued) Employee Welfare

High-calibre employees can help drive business growth and maintain quality services. We recognise the importance of attracting and retaining talented employees. In terms of recruitment, we invite talents from different backgrounds through online recruitment, on-site recruitment, job fair, internal recommendation and other channels, and provide open and equal employment opportunities. The Group is committed to the principles of "openness, fairness and equity" and ensures that no one is discriminated against on the basis of age, nationality, race, religion, gender, marital status, pregnancy or disability, so as to maintain a harmonious and diverse working environment and culture.

In addition, we offer attractive remuneration packages and benefits to attract and retain talents, and strive to be the best employer by providing competitive remuneration packages and various welfare and benefits to our employees. Furthermore, we regularly review our remuneration packages to ensure that it is sufficiently competitive with our peers in the market and commensurate with the work experience and performance of employees. Besides, the Group conducts regular employee performance evaluations annually and the evaluation results are used as a fair and objective benchmark to award annual salary increases and discretionary bonuses to high-performance employees. Besides remuneration, we also promote work-life balance, and we are committed to creating a harmonious culture and working conditions for our employees. To enhance employee engagement and strengthen their sense of belonging, we arranged a wide variety of activities and a range of benefits for our employees, including but not limited to:

Leave

.

- Annual leave
- Sick leave
- Personal leave
- Wedding leave
- Bereavement leave
- Prenatal check-up leave

Incentives

.

- Year-end bonus
- Red envelop on the first working day after Chinese New Year
- First Prize
- Second Prize
- Commendation
- Merit

- Breastfeeding leave Companionship leave
- Miscarriage leave
- Examination leave

Wedding gift

Childbirth gift

Birthday gift

Hospitalisation/

surgical benefit

Movie tickets

- Allowance for high
- temperature
- Allowance for holidays
- Mobile phone
 allowance
- Meal allowance

Employee activities

Subsidies

•

•

.

- HikingTangvuan feast at
- Lantern Festival
- Giving flowers on Women's Day
- Fun and Sports Day
- New Year celebration

Medical insurance

Annual body checkup

Free shuttle bus

Overtime pay

- Mooncake party on Mid-Autumn Festival
- Birthday party for employees
- Tug-of-war competition

PEOPLE-FIRST APPROACH (Continued) Employee Welfare (Continued)





The Group conducted staff events during the Chinese New Year festive season, distributing red packets and playing games Tug-of-war staff competition

Employee Relations and Team Building

The Group believes that continuous engagement with our employees and listening to their concerns helps to improve work morale and efficiency. Therefore, we strongly value interaction with our employees, seeking to understand their views through diversified and regular communication channels, in order to facilitate dialogue between the management and general employees. Currently, our employees can communicate with each other in our WeChat group and make constructive suggestions to the Group. Our Hong Kong office has established an "employee bulletin board" where employees are invited to post their suggestions. We publish a quarterly internal newsletter for our staff, in order to ensure unified dissemination of corporate information and allow each department to be aware of the Company's latest updates. The Group also posts internal communications on a regular basis. In addition, employees of Xiamen Park Outlets can communicate with the general manager through an electronic version of the "general manager's mailbox", and the general manager would provide feedback on the last Friday of each month to strengthen engagement and exchange of opinions between the management and employees.



Internal newsletter for our staff

PEOPLE-FIRST APPROACH (Continued) Supporting Employee Development and Training

We believe that improving the skills of our employees helps create more value to our business. Therefore, we conduct regular review on the learning and development needs of our employees and provide diversified internal and external trainings and development opportunities to our employees to enable them mastering new knowledge and skills. We will provide employees with various types of appropriate internal and external training courses according to the training needs of each department and the Group's business objectives. Internal training courses include working procedures, management knowledge and specific skills. At the same time, we also provide training incentives to encourage employees to attend external training courses so that they can continue to absorb various professional knowledge and skills and give back to the Company. During the Reporting Period, the training courses we arranged for our employees included but were not limited to:

- New employee orientation
- Store specifications
- Project marketing and promotion
- Performance plan
- Cashier system

- Employees internal assessment
 - Store examination and acceptance
- Fire safety
- Shopping centre design
- Procedures for maintenance
- Pandemic prevention and safety
- Software operation skills
- Etiquette training
- First aid
- Anti-money laundering training

The Group conducted over 4,790 (2022: over 1,500) hours of training during the Reporting Period and the average number of training hours per employee was approximately 19.02 (2022: 6.42) hours. The following is a breakdown of the percentage of training and the average number of training hours by gender and employee category for the Group during the Reporting Period and 2022:

Percentage of training received by gender			Percentage of training received by employee category		
	2023	2022		2023	2022
Male	44.31%	43.90%	Senior management	2.76%	1.63%
Female	55.69%	43.90% 56.10%	Mid-level management General and technical staff	26.21% 71.03%	28.86% 69.51%

Average training hours by gender (hours)			Average training hours by employee category (hours)		
	2023	2022		2023	2022
Male Female	8.67 27.99	6.33 6.49	Senior management Mid-level management General and technical staff	2.70 6.94 25.15	3.35 2.86 8.19

Since 2023, we have also greatly increased examination leave to 10 days, allowing employees to apply for examination leave for up to three subjects in a year, in order to encourage their professional development and skills upgrading.

PEOPLE-FIRST APPROACH (Continued) Protection of Employees' Health and Safety

The Group is committed to provide a safe workplace for its employees. To maintain strict compliance with the Law of the People's Republic of China on the Prevention of Occupational Diseases (《中華人民共和國職業病防治法》) and the Occupational Safety and Health Ordinance (《職業安全及健康條例》) of Hong Kong and other relevant laws and regulations, we have put in place comprehensive and detailed health and safety measures to shoulder the responsibility for the well-being of our employees and to minimise potential safety hazards in the working environment. Of which, the occupational health and safety measures implemented by the Group include:

- Arrange body check-ups for eligible employees
- Establish the Fire Evacuation Drill Plan (《消防疏散演習預案》), regularly conduct fire drills and training so that employees can learn how to use firefighting equipment and enhance their ability to respond to fire and other emergencies
- Regularly inspect fire pump rooms and facilities to ensure they are in good condition
- Formulate the Flood Emergency Plan (《防汛應急預案》) to clarify the process and initiatives for prevention, response and follow-up of extreme weather to protect the lives and properties of the customers and employees of the shopping centres. We require our engineering staff to check the facilities and equipment of the shopping centres before any extreme weather, properly implement waterproofing, check the outdoor drainage system, and reinforce the outdoor advertising facilities, landscape lights and other lighting equipment
- Put up fire prevention education information in the office to enhance staff awareness of fire safety

For the last three years, including the Reporting Period, the Group had no work-related casualty. Besides, during the Reporting Period, the Group was not aware of any serious violations of occupational health and safety regulations and there was no report of any work injury or lost working days as a result of work injury.

ANTI-CORRUPTION

The Group strives to create an honest, open and virtuous working atmosphere. We adopt a zero tolerance stance to bribery, extortion, fraud and money-laundering, and we maintain strict compliance with all applicable laws and regulations, which include but not limited to the Anti-Unfair Competition Law of the People's Republic of China (《中華人民共和國反不正當競爭法》), Criminal Law (《刑法》) and Interim Provisions on Banning Commercial Bribery (《關於禁止商業賄賂行為的暫行規定》). We have formulated relevant policies, including anti-corruption, whistle-blowing and investigation handling mechanisms, prevention of channelling of interests, etc.. Any employee who discovers any suspected cases of corruption or other irregularities should immediately notify the head of department or human resources and administrative manager or make anonymous reports through other channels. During the Reporting Period, the Company had circulated the Directors' Guide to Honest Practices and Practical Guide on Corruption Prevention System for Listed Companies to the Board and all staff to enhance their awareness of corruption prevention. The Company also reviews the state of implementation at regular meetings with the ESG Working Group to further ensure a clean working environment.

The securities business of the Group involves money laundering and terrorist financing risks. Accordingly, we have appointed a compliance officer to review and manage money laundering and terrorist financing risks and strictly comply with laws and regulations on money laundering, bribery, extortion, fraud and corruption, including:

- Drug Trafficking (Recovery of Proceeds) Ordinance;
- Organized and Serious Crimes Ordinance;
- Code of Conduct for Persons Licensed by or Registered with the Securities and Futures Commission;
- United Nations (Anti-Terrorism Measures) Ordinance;
- Anti-Money Laundering and Counter-Terrorist Financing Ordinance;
- Guideline on Anti-Money Laundering and Counter-Financing of Terrorism (For Licensed Corporations) of the Securities
 and Futures Commission; and
- Law on Anti-money Laundering of China (《中國反洗錢法》).

During the Reporting Period, neither the Group nor its employees were involved in any complaints or litigation relating to corruption, bribery, extortion, fraud, and money laundering.

BUILDING A GREEN ENTERPRISE TO PROTECT THE ENVIRONMENT

Environmental protection is one of the core policies of the government. In recent years, the PRC government has increased emphasis on promoting policies regarding green enterprises. A range of policies such as the Comprehensive Work Plan for Energy Conservation and Emission Reduction for the "14th Five-Year Plan" Period (《"十四五"節能減排綜合工作方案》) have been implemented to promote the development of green enterprises. The Group has taken different measures to strike a balance between environmental protection and business sustainability and strictly complied with applicable environmental laws and regulations, including but not limited to the Environmental Protection Law of the People's Republic of China (《中華人民共和國環境保護法》), Law of the People's Republic of China on the Prevention and Control of Environmental Pollution by Solid Waste (《中華人民共和國固體廢物污染環境防治法》), and the Water Pollution Control Ordinance (《水污染 管制條例》) and Waste Disposal Ordinance (《廢物處置條例》). During the Reporting Period, the Group was not aware of any serious violations of relevant environmental laws and regulations.

Environmental Targets

The Group aims to save energy, water and other resource consumption and reduce greenhouse gas emissions, air pollutant emissions and waste generation by implementing a series of measures, and strives to ensure green production, green operations and green development. Our ESG Working Group reviews the implementation and progress of our goals and reports to the Board on a regular basis.

To effectively demonstrate our dedication to environmental sustainability, the Group has set environmental targets for its Park Outlet business during the Reporting Period, and will actively implement various energy saving and water saving measures, with an aim to maintain the level of, or gradually reduce the percentage increase in electricity consumption and water use. The Group will further improve various energy and water resource management measures in order to achieve the targets. We will also review the performance of relevant management measures from time to time and adjust our policies accordingly to facilitate target achievement. For relevant management measures, please refer to the sections headed "Energy, Air and Greenhouse Gas Emissions Management" and "Water Management".

Energy, Air Emissions and Greenhouse Gas Emissions Management

The Group strives to save energy during its course of operations to reduce energy and fuel expenditures and the corresponding carbon footprint, in an effort to contribute to environmental protection. Air emissions, energy consumption and greenhouse gas emissions mainly comes from fuel consumption of the Company's vehicles and purchased electricity consumed for our daily operations. We have formulated a series of measures and achieved a certain level of success for increasing the awareness of energy saving and emission reduction of our employees, including:

- Installing automatic lighting sensors in our offices
- Setting air-conditioners to a specific temperature to improve electricity consumption
- Turning off idle appliances including computers, printers and lights when leaving the office
- Encouraging employees to switch off the lights when eating out to prevent unnecessary waste of electricity
- Regular vehicle maintenance and monitoring of the usage of vehicles
- Using electrical appliance with high energy efficiency, e.g. electrical appliances with grade 1 energy label
- Increasing employees' environmental awareness through promotions

BUILDING A GREEN ENTERPRISE TO PROTECT THE ENVIRONMENT (Continued) Energy, Air Emissions and Greenhouse Gas Emissions Management (Continued)



The Company was awarded a Certificate of Appreciation by Reminders placed on the Company's printers and scanners the E-waste Recycle Campaign 2023

BUILDING A GREEN ENTERPRISE TO PROTECT THE ENVIRONMENT (Continued) Energy, Air Emissions and Greenhouse Gas Emissions Management (Continued)

During the Reporting Period, we set our energy saving targets for Park Outlets for the next year and reduce unnecessary energy consumption through the following measures:

- Adjust night lighting time of public areas based on the season
- Regularly clean the cooling towers, main unit and filters of air conditioners on a quarterly basis
- Flexibly adjust the operating time of air conditioners based on the weather
- Closely monitor the electricity consumption of brand tenants
- Advise brand tenants to take appropriate energy-saving initiatives

Waste Management

The Group has always been dedicated to reduce office waste and prevent unnecessary waste and consumption. During the Reporting Period, our operations did not produce significant hazardous waste nor consume packaging materials for finished products.





Reminders have been put up at various locations in our offices





Recycling bins for resources

BUILDING A GREEN ENTERPRISE TO PROTECT THE ENVIRONMENT (Continued) Water Management

The Group believes that water is a limited and valuable resource and is indispensable to us as well as to society and the environment. Therefore, we are committed to conforming with principles of water conservation in our business operations. During the Reporting Period, we have not encountered any problems in sourcing water that is fit for purpose. We provide our employees with proper training and put up water conservation reminders in the canteen and toilets to raise awareness of water conservation among our employees. In addition, we regularly inspect water tanks to identify potential leaks or risk of overflows and repair dripping faucets in a timely manner to avoid wastage.

We set out the water conservation goal for the next year for Park Outlet business during the Reporting Period and implemented a series of regular water conservation measures, such as putting up water conservation posters and conducting regular checking of water facilities. We also carried out pilots and implementation of "Water Conservation Leading Group" ("**Leading Group**") in Shenyang Park Outlets. Headed by the general manager of Shenyang Park Outlets, the Leading Group strictly carries out various water conservation tasks, and expects to work together with all employees to achieve the goal of effectively reducing water consumption. During the Reporting Period, the Leading Group completed the following tasks:

- Made use of water conservation appliances
- Promoted water conservation awareness among employees and visitors by organising various promotion activities during water conservation promotion week and on World Day for Water
- Established a computer-aided management model in each department to monitor water consumption in real time
- Recycled waste water, such as encouraging employees to collect waste water with a bucket for floor cleaning
- Replaced single pipe constant temperature water supply system with double pipe water supply system
- No musical fountain shows on rainy days

Green Park Outlets

To demonstrate the Group's responsibility as an industry leader, we are committed to reducing any negative environmental impacts from the operations of our outlets, while hoping to leverage its influence to lead our partners and brand tenants in achieving sustainable development goals together. Therefore, we prefer to partner with brands conforming to ISO 14001 Environmental Management System and require all brand tenants to comply with the environmental protection clauses set out in our cooperation agreements.

BUILDING A GREEN ENTERPRISE TO PROTECT THE ENVIRONMENT (Continued) Addressing Climate Change

Climate change has become a significant environmental challenge facing humanity in the 21st century, and has drawn global attention due to its impact including rising sea levels and extreme storms, posing potential risks which could threaten the Group's operations. Therefore, we have formulated various environmental protection measures such as collecting, sorting and recycling waste and installing automatic lighting sensors in our offices to reduce energy consumption and greenhouse gas emissions. In addition, the Group has formulated countermeasures against physical risks and transition risks. Details are as follows:

Physical risk	Possible Impact on the Group	Mitigation measures
Extreme weather	 Employee safety issues caused by extreme weather Park Outlets could be severely damaged by extreme weather events 	 Guidelines for work arrangements under extreme weather events have been formulated Arrangements for staff members to strengthen inspection and monitoring of various facilities has been made
Transition risk	Possible Impact on the Group	Mitigation measures
Policies and regulations	• Failure to comply with the latest disclosure requirements may resu in legal problems and financial burden	 A professional third party has been entrusted to carry out relevant consultancy Regular review of relevant legislation by staff has been arranged

BUILDING A GREEN ENTERPRISE TO PROTECT THE ENVIRONMENT (Continued) **Overview of Environmental Performance Data**²

Key environmental indicator	2023	2022	Unit
Greenhouse Gas (GHG)			
Total emissions ³ Direct emissions (Scope 1) Indirect emissions (Scope 2) ^{4,5} GHG reduction (Scope 1) ⁶ GHG emissions per square metre of floor area (Scope 1 and Scope 2) ⁷	5,879.61 69.53 5,810.08 – 46.23	4,599.58 ² 59.80 ² 4,539.78 – 48.92 ²	tCO_2e tCO_2e tCO_2e tCO_2e tCO_2e/m^2
Air Emissions ⁷			
Nitrogen oxides (NO _x) Sulphur oxides (SO _x) Particulate Matter (PM)	160.86 0.29 18.81	136.43 0.25 16.00	kg kg kg
Non-hazardous waste			
Total non-hazardous waste Non-hazardous waste disposed Non-hazardous waste recycled Non-hazardous waste per square metre of floor area	1,521.82 1,517.50 ⁸ 4.32 11.97	1,151.74 1,151.49 0.25 12.25 ⁸	tonnes tonnes tonnes kg/m²
Energy			
Total consumption Purchased electricity Petrol Diesel Ethanol fuel Energy consumption per square metre of floor area ⁷	9,685.45 9,505.91° 84.41 46.96 48.17 76.15	7,573.37 ² 7,417.39 63.87 ² 40.13 51.98 ² 80.55 ²	MWh MWh MWh MWh MWh kWh/m²
Water			
Total water consumption Water consumption per square metre of floor area	106,852.00 ¹⁰ 0.84	89,689.30 0.96	m ³ m ³ /m ²

² Data for energy, air emissions and GHG in 2022 has been recalculated due to adjustments in vehicle fuel in the previous year.

³ According to The Greenhouse Gas Protocol – A Corporate Accounting and Reporting Standards Revised Edition by the World Business Council for Sustainable Development and the World Resources Institute, Scope 1 (direct emissions) covers the greenhouse gas emissions directly from operations owned or controlled by the Group, while Scope 2 (indirect emissions) covers "indirect energy" greenhouse gas emissions from the Group's internal consumption (purchased or acquired) of electricity.

⁴ Such data only cover the electricity consumption known to the subsidiaries controlled by the Group as well as the indirect greenhouse gas emissions caused by electricity consumption, which include the part of lighting electricity publicly consumed by our offices and warehouses in Hong Kong and Shanghai as well as Shenyang Park Outlets and Xiamen Park Outlets. In 2022, the warehouse in Shanghai was included in our reporting scope.

⁵ Indirect emissions (Scope 2) for the Reporting Period are calculated using the relevant emission factors in Appendix 2: Reporting Guidance on Environmental KPIs in the latest edition of How to prepare an ESG Report published by the Hong Kong Stock Exchange.

⁶ GHG reduction (Scope 1) represents reduction of green house gas emission through tree planting. As there was no tree planting activity in 2023, the GHG reduction was zero.

⁷ The warehouse in Shanghai was included in 2022 such that the overall floor area included the offices and warehouses in Hong Kong and Shanghai and the malls at Shenyang Park Outlets and Xiamen Park Outlets.

⁸ As the Hong Kong Special Administrative Region government is expected to implement municipal solid waste charging in 2024, our office in Hong Kong conducted a one-off spring cleaning exercise in 2023 to save on future waste disposal costs, resulting in a greater increase of non-hazardous waste disposed in 2023.

⁹ The significant increase in electricity usage during the year was due to the following factors. In 2022, Shenyang Park Outlets and Xiamen Park Outlets were closed for 26 days due to the impact of the pandemic, and only resumed full normal operations in mid January 2023. Operating hours have been extended since June 2023. In addition, there were longer periods of high temperatures in 2023 and air conditioning units were increased from 2 units to 4 units while operating time was also increased, which accounted for a greater share of electricity usage. Moreover, event equipment was needed for store celebrations and other festive and holiday events and electricity usage for such events also increased as compared to 2022.

¹⁰ The overall increase in water consumption in 2023 was due to pandemic control in Mainland China in 2022 while normal operations had resumed for most of 2023, moreover visitors to Shenyang Park Outlets in 2023 increased by 46% as compared to the same period in 2022.

COMMUNITY CARE

Interest and support from across society is integral to the dynamic development of the Group. Accordingly, we are always giving back to the communities where we operate in, as we strive to contribute our humble efforts to the well-being of the society as a whole. In addition, the Group adheres to our vision of "social harmony and harmonious neighbourliness" to build a more harmonious community in collaboration with our employees. Even in the face of an energy crisis and economic downturn, we continue to devote our best efforts to contribute to the community through various channels. During the Reporting Period, the resources invested by the Group in communities were mainly used for charitable donations.

To encourage our employees in Hong Kong to demonstrate our care for community and support for blood donation to save lives, the Group newly established a blood donation leave in 2023, which entitles any employees who donate blood to enjoy half-day paid leave twice a year.

Caring for the Disabled and Impoverished Communities

During the Reporting Period, the Group organised various activities including "Love Care Supermarket in Shenbei New District", a large-scaled, warehouse styled supermarket aiming for donation of supplies led by the government of Shenbei District, and other charitable activities such as "Celebration of Chinese New Year with Heart Warming Love Across the Country".

Charitable Donations

The Group has always been concerned with community welfare. We actively participate in social welfare services, including without limitation volunteer services, donations and fund-raising activities. We fully leverage our social network and influence to promote the development of social welfare services. Children suffering from disabilities are our primary assistance targets. During the Reporting Period, we actively participated in charitable work assisting disabled children, including purchasing charity raffle tickets from The Society for the Relief of Disabled Children, Gift for Love cookies from the Hong Kong Federation of Handicapped Youth and continuing to support and participate in activities organized by Yan Chai Hospital.



Gift for Love cookies from the Hong Kong Federation of Handicapped Youth

COMMUNITY CARE (Continued) **Charitable Donations** (Continued)



Charity raffle tickets from the Society for the Relief of Disabled Children



Charity raffle tickets from Yan Chai Hospital

REMAINING TRUE TO OUR ORIGINAL ASPIRATION AND EMBRACING THE FUTURE

During the past year, we were faced with unprecedented challenges resulting from an energy crisis and economic downturn, which put us to severe test in terms of our fundamental strengths and adaptability to changes. Nevertheless, through our perseverance and the concerted effort of all employees, we have adhered to the Group's principles and fulfilled expectations, while continuing to pay attention and listen to the opinions of the stakeholders, thus facilitating the sustainable development of the Group.

Looking ahead, the Group will further strengthen our role in creating a positive impact on our environment and society while strengthening our capability to cope with future economic and market changes. We will devote maximum efforts and leverage the Group's business strength to contribute to the community, in order to build a sustainable community for all stakeholders.

The Group would like to take this opportunity to express our heartfelt gratitude all of our stakeholders, business partners and our valuable customers for their trust, support and sincere cooperation. We will maintain our commitment to our vision of sustainable development and perform corporate social responsibilities, as we dedicate ourselves to create a better social environmental for next generation.

CONTENT INDEX FOR ESG REPORTING GUIDE

Subject Areas	s, Aspects, General Disclosures and KPIs	Chapter/Statement	Page			
A. Environmental						
Aspect A1: Er	missions					
 (a) the policies; and (b) compliance with relevant laws and regulations that have a significant impact on the issuer 			P. 60			
KPI A1.1	Types of emissions and respective emissions data.	Overview of Environmental	P. 65			
KPI A1.2	Total greenhouse gas emissions and intensity.	Performance Data	P. 65			
KPI A1.3	Total hazardous waste produced and intensity.		P. 65			
KPI A1.4	Total non-hazardous waste produced and intensity.		P. 65			
KPI A1.5	Description of measures to mitigate emissions and results achieved.	Energy, Air Emissions and Greenhouse Gas Emissions	P. 60			
KPI A1.6	Description of how hazardous and non-hazardous wastes are handled, reduction initiatives and results achieved.		P. 62			
Aspect A2: Us	se of Resources					
raw materials.	sure e efficient use of resources including energy, water and other may be used in production, in storage, transportation, in buildings, electronic	Management	P. 60			
equipment,		Water Management	P. 63			
KPI A2.1	Direct and/or indirect energy consumption by type in total and intensity.	Overview of Environmental Performance Data	P. 65			
KPI A2.2	Water consumption in total and intensity.		P. 65			
KPI A2.3	Description of energy use efficiency target(s) set and steps taken to achieve them.	Energy, Air Emissions and Greenhouse Gas Emissions Management	P. 60			
KPI A2.4	Description of whether there is any issue in sourcing water that is fit for purpose, water efficiency target(s) set and steps taken to achieve them.	_	P. 63			
KPI A2.5	Total packaging material used for finished products and with reference to per unit produced.	Not applicable to the Group	Not applicab			

Subject Areas,	, Aspects, General Disclosures and KPIs	Chapter/Statement	Page
Aspect A3: The	e Environment and Natural Resources		
General Disclosu Policies on mini natural resource	mising the issuer's significant impact on the environment and	Green Park Outlets	P. 63
KPI A3.1	Description of the significant impacts of activities on the environment and natural resources and the actions taken to manage them.	-	P. 63
Aspect A4: Cli	mate Change		
	ure ntification and mitigation of significant climate-related issues acted, and those which may impact, the issuer.	Addressing Climate Change	P. 64
KPI A4.1	Description of the significant climate-related issues which have impacted, and those which may impact, the issuer, and the actions taken to manage them.	Addressing Climate Change	P. 64
B. Social			
Employment a	and Labour Practices		
Aspect B1: Em	ployment	,	
impact on relating to comp	es; and ce with relevant laws and regulations that have a significant the issuer pensation and dismissal, recruitment and promotion, working ods, equal opportunity, diversity, anti- discrimination, and other	People-first Approach	P. 53
KPI B1.1	Total workforce by gender, employment type (e.g. fulltime or part-time), age group and geographical region.	Employee Statistics	P. 53
KPI B1.2	Employee turnover rate by gender, age group and geographical region.		P. 54

Environmental, Social and Governance Report

ects, General Disclosures and KPIs	Chapter/Statement	Page
and Safety		
th relevant laws and regulations that have a significant ssuer a safe working environment and protecting employees	Protection of Employees' Health and Safety	P. 58
Number and rate of work-related fatalities occurred in each of the past three years including the reporting year.	No work-related fatalities were noted during the Reporting Period.	P. 58
Lost days due to work injury.	No loss days due to work injury were noted during the Reporting Period.	P. 58
		P. 58
pment and Training		
	Supporting Employee Development and Training	P. 57
The percentage of employees trained by gender and employee category.		P. 57
The average training hours completed per employee by gender and employee category.		P. 57
Standards		
th relevant laws and regulations that have a significant	Employment Compliance	P. 54
Description of measures to review employment practices to avoid child and forced labour.		P. 54
Description of steps taken to eliminate such practices when discovered.		P. 54
	 each of the past three years including the reporting year. Lost days due to work injury. Description of occupational health and safety measures adopted, and how they are implemented and monitored. pment and Training g employees' knowledge and skills for discharging duties of training activities. The percentage of employees trained by gender and employee category. The average training hours completed per employee by gender and employee category. Standards d th relevant laws and regulations that have a significant ssuer relating to preventing child and forced labour. Description of steps taken to eliminate such practices 	d Protection of Employees' Health and Safety d th relevant laws and regulations that have a significant ssuer a safe working environment and protecting employees avards. Number and rate of work-related fatalities occurred in each of the past three years including the reporting year. No work-related fatalities were noted during the Reporting Period. Lost days due to work injury. No loss days due to work injury were noted during the Reporting Period. No loss days due to work injury were noted during the Reporting Period. Description of occupational health and safety measures adopted, and how they are implemented and monitored. Protection of Employees' Health and Safety g employees' knowledge and skills for discharging duties of training activities. Supporting Employee Development and Training The percentage of employees trained by gender and employee category. Supporting Employee Development and Training d th relevant laws and regulations that have a significant suer relating to preventing child and forced labour. Employment Compliance d th relevant laws and regulations that have a significant suer relating to preventing child and forced labour. Employment Compliance

Environmental, Social and Governance Report

Subje	ect Areas, Asp	pects, General Disclosures and KPIs	Chapter/Statement	Page	
Opera	ating Practice	S			
Aspe	ct B5: Supply	Chain Management			
	ral Disclosure es on managing	genvironmental and social risks of the supply chain.	Supply Chain Management	P. 52	
KPI B5	5.1	Number of suppliers by geographical region.	Supply Chain Management	P. 52	
KPI B5	5.2	Description of practices relating to engaging suppliers, number of suppliers where the practices are being implemented, how they are implemented and monitored.	Supply Chain Management	P. 52	
KPI B5	5.3	Description of practices used to identify environmental and social risks along the supply chain, and how they are implemented and monitored.	Supply Chain Management	P. 52	
pre su		Description of practices used to promote environmentally preferable products and services when selecting suppliers, and how they are implemented and monitored.	Supply Chain Management	P. 52	
Aspe	ct B6: Produc	t Responsibility			
(a) (b) relatir	impact on the i ng to health and	d th relevant laws and regulations that have a significant	Providing Customers with Quality Services and Products	P. 49	
KPI B6		Percentage of total products sold or shipped subject to recalls for safety and health reasons.	Not applicable to the Group	Not applicable	
KPI Bé	5.2	Number of products and service in relation to complaints received and how they are dealt with.	Sincerity in Customer Service	P. 51	
KPI Bé	5.3	Description of practices relating to observing and protecting intellectual property rights.	Not applicable to the Group	Not applicable	
KPI B&	5.4	Description of quality assurance process and recall procedures.	Not applicable to the Group	Not applicable	
KPI Bé	5.5	Description of consumer data protection and privacy policies, and how they are implemented and monitored.	Privacy Protection	P. 52	

Environmental, Social and Governance Report

Subject Areas, As	pects, General Disclosures and KPIs	Chapter/Statement	Page
Aspect B7: Anti-c	orruption		
impact on the	nd vith relevant laws and regulations that have a significant	Anti-corruption	P. 59
KPI B7.1	Number of concluded legal cases regarding corrupt practices brought against the issuer or its employees during the Reporting Period and the outcomes of the cases.		P. 59
KPI B7.2 Description of preventive measures and whistle-blow procedures, how they are implemented and monitore			P. 59
KPI B7.3	Description of anti-corruption training provided to directors and staff.		P. 59
Community			
Aspect B8: Comm	unity Investment		
communities where	nunity engagement to understand the needs of the the issuer operates and to ensure its activities takes into ommunities' interests.	Community Care	P. 66
KPI B8.1 Focus areas of contribution.]	P. 66
KPI B8.2	Resources contributed to the focus area.		P. 66

Independent Auditor's Report



Tel: +852 2218 8288 Fax: +852 2815 2239 www.bdo.com.hk

電話:+852 2218 8288 傳真:+852 2815 2239 www.bdo.com.hk 25th Floor Wing On Centre 111 Connaught Road Central Hong Kong

香港干諾道中111號 永安中心25樓

INDEPENDENT AUDITOR'S REPORT TO THE SHAREHOLDERS OF SYMPHONY HOLDINGS LIMITED (incorporated in Bermuda with limited liability)

OPINION

We have audited the consolidated financial statements of Symphony Holdings Limited (the "**Company**") and its subsidiaries (together the "**Group**") set out on pages 80 to 217, which comprise the consolidated statement of financial position as at 31 December 2023, and the consolidated statement of profit or loss, the consolidated statement of comprehensive income, the consolidated statement of changes in equity and the consolidated statement of cash flows for the year then ended, and notes to the consolidated financial statements, including material accounting policy information.

In our opinion, the consolidated financial statements give a true and fair view of the consolidated financial position of the Group as at 31 December 2023, and of its consolidated financial performance and its consolidated cash flows for the year then ended in accordance with Hong Kong Financial Reporting Standards issued by the Hong Kong Institute of Certified Public Accountants ("**HKICPA**") and have been properly prepared in compliance with the disclosure requirements of the Hong Kong Companies Ordinance.

BASIS FOR OPINION

We conducted our audit in accordance with Hong Kong Standards on Auditing ("**HKSAs**") issued by the HKICPA. Our responsibilities under those standards are further described in the "Auditor's Responsibilities for the Audit of the Consolidated Financial Statements" section of our report. We are independent of the Group in accordance with the HKICPA's "Code of Ethics for Professional Accountants" (the "**Code**"), and we have fulfilled our other ethical responsibilities in accordance with the Code. We believe that the audit evidence we have obtained is sufficient and appropriate to provide a basis for our opinion.

KEY AUDIT MATTERS

Key audit matters are those matters that, in our professional judgement, were of most significance in our audit of the consolidated financial statements of the current period. These matters were addressed in the context of our audit of the consolidated financial statements as a whole, and in forming our opinion thereon, and we do not provide a separate opinion on these matters.

Key audit matters identified in our audit are summarised as follows:

- Fair value of investment properties, leasehold land and buildings and outlet mall buildings classified as level 3 recurring fair value measurements;
- Impairment assessment of trade and other receivables and loans receivable; and
- Impairment assessment of goodwill and intangible assets.

KEY AUDIT MATTERS (Continued)

Fair value of investment properties, leasehold land and buildings and outlet mall buildings classified as level 3 recurring fair value measurements

Refer to Notes 15 and 14 to the consolidated financial statements and the accounting policies and critical accounting judgement and key sources of estimation uncertainty set out in Notes 4(h), 4(g) and 5(b)(vi) to the consolidated financial statements.

At 31 December 2023, the Group's investment properties (including investment properties in assets classified as held for sale), leasehold land and buildings and outlet mall buildings, with the carrying amounts of approximately HKD1,417,388,000, HKD260,731,000 and HKD1,532,925,000, were measured at fair values respectively. The fair values of these assets were classified as level 3 recurring fair value measurements under the definition of HKFRS 13 "Fair Value Measurement" because certain key inputs used for determining the fair values of properties were not largely based on observable market data and involved management significant judgement and high level of estimation uncertainty.

Management has engaged independent qualified professional valuers to assist with the fair value measurements of these assets.

We identified the fair value of investment properties (including investment properties in assets classified as held for sale), leasehold land and buildings and outlet mall buildings classified as level 3 recurring fair value measurements as a key audit matter because of the significant judgement and high level of estimation uncertainty involved in the valuation of these assets and the carrying amounts thereof are significant to the consolidated financial statements.

Our key audit procedures in relation to this key audit matter included:

- Evaluating the competence, capabilities and objectivity of the independent qualified professional valuers used by the management;
- Assessing the appropriateness of valuation methodologies and the reasonableness of key inputs and assumptions used in the valuation;
- Evaluating the accuracy, completeness and relevance of the data used in the valuation provided by the management to the independent qualified professional valuers; and
- Evaluating the reasonableness of disclosures relating to the fair value of investment properties, leasehold land and buildings and outlet mall buildings.

Independent Auditor's Report

KEY AUDIT MATTERS (Continued)

Impairment assessment of trade and other receivables and loans receivable

Refer to Notes 22 and 24 to the consolidated financial statements and the accounting policies and critical accounting judgement and key sources of estimation uncertainty set out in Notes 4(p) and 5(b)(viii) to the consolidated financial statements.

At 31 December 2023, the Group had trade and other receivables, net of loss allowance, and related loss allowance of approximately HKD226,367,000 and HKD9,074,000 respectively. In addition, the Group had loans receivable, net of loss allowance, and related loss allowance of approximately HKD56,537,000 and HKD2,714,000 respectively.

The expected credit loss ("**ECL**") calculations of financial assets at amortised cost under HKFRS 9 "Financial Instruments" ("**HKFRS 9**") involved management's significant judgement and high level of estimation uncertainty. It includes key assumptions such as probability of default rates, expected recovery rates in the event of loss-given default and forward-looking information specific to the debtors and the macroeconomic environment where the debtors are located.

We identified the impairment assessment of trade and other receivables and loans receivable as a key audit matter because of the significant judgement and high level of estimation uncertainty involved in the ECL calculations and the carrying amounts thereof are significant to the consolidated financial statements.

Our key audit procedures in relation to this key audit matter included:

- Assessing the appropriateness of the ECL models by challenging the reasonableness of key assumptions and inputs used by the management in estimating the ECL, including evaluating the accuracy and relevance of the historical default rates and whether they are properly adjusted based on the recent credit loss experience and forward-looking information specific to the debtors and the macroeconomic environment where the debtors are located; and
- Evaluating the reasonableness of disclosures relating to impairment assessment of trade and other receivables and loans receivable.

Impairment assessment of goodwill and intangible assets

Refer to Notes 20 and 17 to the consolidated financial statements and the accounting policies and critical accounting judgement and key sources of estimation uncertainty set out in Notes 4(e), 4(j), 4(q) and 5(b)(v) to the consolidated financial statements.

At 31 December 2023, the Group's goodwill, net of impairment loss, and intangible assets with indefinite useful lives, with the carrying amounts of approximately HKD141,401,000 and HKD93,527,000, were required to be tested for impairment at the end of reporting period, irrespective of whether there is any indication of impairment.

KEY AUDIT MATTERS (Continued)

Impairment assessment of goodwill and intangible assets (Continued)

At 31 December 2023, the Group's intangible assets with finite useful lives, with the carrying amount of approximately HKD18,063,000, were required to be tested for impairment when there is an indication of impairment.

The management concluded that except for the impairment loss on goodwill arising from the acquisition of healthcare products business recognised in the prior years, there was no impairment loss in respect of the rest of goodwill and intangible assets at 31 December 2023. This conclusion was based on the assessment of recoverable amounts of the cash-generating units allocated in the value-in-use calculations performed by independent qualified professional valuers. The assessment of recoverable amounts required management's significant judgement and high level of estimation uncertainty, including long-term growth rates, gross profit margins and discount rates.

We identified the impairment assessment of goodwill and intangible assets as a key audit matter because of the significant judgement and high level of estimation uncertainty involved in the assessment of recoverable amounts and the carrying amounts thereof are significant to the consolidated financial statements.

Our key audit procedures in relation to this key audit matter included:

- Evaluating the competence, capabilities and objectivity of the independent qualified professional valuers used by the management;
- Checking the arithmetic accuracy of the cash flow projections used in the impairment assessment of goodwill and intangible assets;
- Assessing the reasonableness of key inputs used in the cash flow projections, including long-term growth rates, gross
 profit margins and discount rates; and
- Evaluating the reasonableness of disclosures relating to the impairment assessment of goodwill and intangible assets.

OTHER INFORMATION IN THE ANNUAL REPORT

The directors are responsible for the other information. The other information comprises the information included in the Company's annual report, but does not include the consolidated financial statements and our auditor's report thereon.

Our opinion on the consolidated financial statements does not cover the other information and we do not express any form of assurance conclusion thereon.

In connection with our audit of the consolidated financial statements, our responsibility is to read the other information and, in doing so, consider whether the other information is materially inconsistent with the consolidated financial statements or our knowledge obtained in the audit or otherwise appears to be materially misstated. If, based on the work we have performed, we conclude that there is a material misstatement of this other information, we are required to report that fact. We have nothing to report in this regard.

Independent Auditor's Report

DIRECTORS' RESPONSIBILITIES FOR THE CONSOLIDATED FINANCIAL STATEMENTS

The directors are responsible for the preparation of the consolidated financial statements that give a true and fair view in accordance with Hong Kong Financial Reporting Standards issued by the HKICPA and the disclosure requirements of the Hong Kong Companies Ordinance, and for such internal control as the directors determine is necessary to enable the preparation of consolidated financial statements that are free from material misstatement, whether due to fraud or error.

In preparing the consolidated financial statements, the directors are responsible for assessing the Group's ability to continue as a going concern, disclosing, as applicable, matters related to going concern and using the going concern basis of accounting unless the directors either intend to liquidate the Group or to cease operations, or have no realistic alternative but to do so.

The directors are also responsible for overseeing the Group's financial reporting process. The Audit Committee assists the directors in discharging their responsibility in this regard.

AUDITOR'S RESPONSIBILITIES FOR THE AUDIT OF THE CONSOLIDATED FINANCIAL STATEMENTS

Our objectives are to obtain reasonable assurance about whether the consolidated financial statements as a whole are free from material misstatement, whether due to fraud or error, and to issue an auditor's report that includes our opinion. This report is made solely to you, as a body, in accordance with Section 90 of the Bermuda Companies Act 1981, and for no other purpose. We do not assume responsibility towards or accept liability to any other person for the contents of this report.

Reasonable assurance is a high level of assurance, but is not a guarantee that an audit conducted in accordance with HKSAs will always detect a material misstatement when it exists. Misstatements can arise from fraud or error and are considered material if, individually or in the aggregate, they could reasonably be expected to influence the economic decisions of users taken on the basis of these consolidated financial statements.

As part of an audit in accordance with HKSAs, we exercise professional judgement and maintain professional skepticism throughout the audit. We also:

- identify and assess the risks of material misstatement of the consolidated financial statements, whether due to fraud
 or error, design and perform audit procedures responsive to those risks, and obtain audit evidence that is sufficient
 and appropriate to provide a basis for our opinion. The risk of not detecting a material misstatement resulting from
 fraud is higher than for one resulting from error, as fraud may involve collusion, forgery, intentional omissions,
 misrepresentations, or the override of internal control.
- obtain an understanding of internal control relevant to the audit in order to design audit procedures that are appropriate in the circumstances, but not for the purpose of expressing an opinion on the effectiveness of the Group's internal control.
- evaluate the appropriateness of accounting policies used and the reasonableness of accounting estimates and related disclosures made by the directors.

AUDITOR'S RESPONSIBILITIES FOR THE AUDIT OF THE CONSOLIDATED FINANCIAL STATEMENTS (Continued)

- conclude on the appropriateness of the directors' use of the going concern basis of accounting and, based on
 the audit evidence obtained, whether a material uncertainty exists related to events or conditions that may cast
 significant doubt on the Group's ability to continue as a going concern. If we conclude that a material uncertainty
 exists, we are required to draw attention in our auditor's report to the related disclosures in the consolidated financial
 statements or, if such disclosures are inadequate, to modify our opinion. Our conclusions are based on the audit
 evidence obtained up to the date of our auditor's report. However, future events or conditions may cause the Group
 to cease to continue as a going concern.
- evaluate the overall presentation, structure and content of the consolidated financial statements, including the disclosures, and whether the consolidated financial statements represent the underlying transactions and events in a manner that achieves fair presentation.
- obtain sufficient appropriate audit evidence regarding the financial information of the entities or business activities within the Group to express an opinion on the consolidated financial statements. We are responsible for the direction, supervision and performance of the group audit. We remain solely responsible for our audit opinion.

We communicate with the Audit Committee regarding, among other matters, the planned scope and timing of the audit and significant audit findings, including any significant deficiencies in internal control that we identify during our audit.

We also provide the Audit Committee with a statement that we have complied with relevant ethical requirements regarding independence, and to communicate with them all relationships and other matters that may reasonably be thought to bear on our independence, and where applicable, actions taken to eliminate threats or safeguards applied.

From the matters communicated with the directors, we determine those matters that were of most significance in the audit of the consolidated financial statements of the current period and are therefore the key audit matters. We describe these matters in our auditor's report unless law or regulation precludes public disclosure about the matter or when, in extremely rare circumstances, we determine that a matter should not be communicated in our report because the adverse consequences of doing so would reasonably be expected to outweigh the public interest benefits of such communication.

BDO Limited *Certified Public Accountants* **Lau Kin Tat, Terry** Practising Certificate no. P07676

Hong Kong, 28 March 2024

Consolidated Statement of Profit or Loss

For the year ended 31 December 2023

	Notes	2023 HKD'000	2022 HKD'000
	NULES	HKD 000	
Continuing operations			
Revenue	7	304,725	279,153
Cost of sales		(29,128)	(27,484)
Gross profit		275,597	251,669
Other income and gains	10(a)	26,612	174,087
Distribution and selling expenses		(78,370)	(77,615)
Administrative expenses		(148,058)	(153,133)
Depreciation and amortisation expenses		(92,895)	(95,615)
Finance costs	8	(104,000)	(74,831)
Other expenses	10(b)	(3,469)	(2,925)
Provision of impairment loss on financial assets		(6,533)	(666)
Impairment loss on amount due from an associate	19	-	(979)
Decrease in fair value of investment properties	15	(65,041)	(7,023)
Share of results of joint ventures	18	6,764	2,602
Share of results of associates	19	(306)	(272)
Fair value loss on financial assets at fair value through profit or loss	25	(23,724)	(102,832)
Loss before income tax expense		(213,423)	(87,533)
Income tax expense	9	(543)	(5,185)
Loss for the year from continuing operations	10(c)	(213,966)	(92,718)
Discontinued operation	10(4)		0 757
Profit for the year from discontinued operation	10(d)	-	3,757
Loss for the year		(213,966)	(88,961)
(Loss)/profit for the year attributable to:			
Owners of the Company			
- From continuing operations		(205,913)	(85,392)
 From discontinued operation 		-	4,114
		(205,913)	(81,278)
Non-controlling interests		(200,710)	(01,270)
– From continuing operations		(8,053)	(7,326)
– From discontinued operation		_	(357)
		(8,053)	(7,683)
		1040.044	
Loss for the year		(213,966)	(88,961)

Consolidated Statement of Profit or Loss

For the year ended 31 December 2023

		2023	2022
	Notes	HKD'000	HKD'000
Loss per share for loss from continuing and discontinued operations:			
Basic and diluted	13	HK(6.92) cents	HK(2.73) cents
Loss per share for loss from continuing operations:			
Basic and diluted	13	HK(6.92) cents	HK(2.87) cents
Earnings per share for profit from discontinued operation:			
Basic and diluted	13	N/A	HK0.14 cent

Consolidated Statement of Comprehensive Income For the year ended 31 December 2023

	Notes	2023 HKD'000	2022 HKD'000
Loss for the year		(213,966)	(88,961)
Other comprehensive income for the year, net of tax			
Items that will not be reclassified to profit or loss:			
Fair value changes arising on revaluation of properties	14	34,734	35,305
Deferred tax charge arising on revaluation of properties	29	(10,060)	(8,283)
		24,674	27,022
		2 1/07 1	
Items that may be reclassified subsequently to profit or loss:			
Share of other comprehensive income of a joint venture	18	(975)	(2,778)
Share of other comprehensive income of an associate	19	(17)	5
Exchange differences arising on translation of foreign operations		(67,335)	(225,297)
Release of translation reserve upon disposal of a subsidiary		-	(67)
		(68,327)	(228,137)
Other comprehensive income for the year net of tay.		(42 (52)	(201 115)
Other comprehensive income for the year, net of tax		(43,653)	(201,115)
Total comprehensive income for the year		(257,619)	(290,076)
Total comprehensive income for the year attributable to:			
– Owners of the Company		(248,669)	(281,150)
– Non-controlling interests		(8,950)	(8,926)
		(257,619)	(290,076)

Consolidated Statement of Financial Position

As at 31 December 2023

	Notes	2023 HKD'000	2022 HKD'000
Non-current assets			
Property, plant and equipment	14	1,895,364	1,945,912
Investment properties	15	657,623	1,241,285
Right-of-use assets	16	429,093	454,420
Intangible assets	17	111,590	113,597
Interests in joint ventures	18	44,613	75,086
Interests in associates	19	6,379	6,702
Goodwill	20	141,401	141,401
Deferred tax assets	29	14,411	17,166
Club debenture		1,876	1,876
Restricted bank deposits	26(a)	30,994	55,816
Statutory deposits for financial services business		200	200
Total non-current assets		3,333,544	4,053,461
Current assets			
Inventories	21	47,852	48,694
Trade and other receivables	22	226,367	252,294
Amount due from a related party	32	2,089	-
Amounts due from joint ventures	18	38,935	39,170
Amount due from an associate	19	1,453	-
Advances to customers in margin financing	23	135,334	177,161
Loans receivable	24	56,537	56,247
Financial assets at fair value through profit or loss	25	103,022	127,294
Restricted bank deposits	26(a)	20,021	3,390
Bank balances and cash – held on behalf of customers	26(b)	23,927	20,745
Bank balances and cash	26(c)	132,594	98,131
		788,131	823,126
Assets classified as held for sale	27	759,765	261,500
Total current assets		1,547,896	1,084,626
Current liabilities			
Trade and other payables	28	337,100	266,772
Amount due to a joint venture	18	-	534
Amount due to a related party	32	-	113
Amounts due to directors	33	59,892	21,989
Lease liabilities	31	17,255	11,484
Bank borrowings	30	813,760	549,790
Tax payable		31,079	30,133
Total current liabilities		1,259,086	880,815
Net current assets		288,810	203,811
Total assets less current liabilities		3,622,354	4,257,272

Consolidated Statement of Financial Position

As at 31 December 2023

	Notes	2023 HKD'000	2022 HKD'000
Non-current liabilities			
Lease liabilities	31	173,225	178,666
Bank borrowings	30	573,086	894,255
Deferred tax liabilities	29	336,745	338,757
		4 000 05 4	
Total non-current liabilities		1,083,056	1,411,678
NET ASSETS		2,539,298	2,845,594
Equity			
Share capital	34	297,422	297,422
Reserves	36	2,233,587	2,527,640
Total equity attributable to owners of the Company		2,531,009	2,825,062
Non-controlling interests		8,289	20,532
TOTAL EQUITY		2,539,298	2,845,594
		2,337,270	2,040,074

The consolidated financial statements on pages 80 to 217 were approved and authorised for issue by the board of directors on 28 March 2024 and were signed on its behalf by:

Cheng Tun Nei Director Chan Kar Lee Gary Director

Consolidated Statement of Changes in Equity For the year ended 31 December 2023

-	Attributable to owners of the Company									
	Share capital HKD'000 (Note 34)	Contributed surplus HKD'000 (Note 36)	Share premium HKD'000 (Note 36)	Properties revaluation reserve HKD'000 (Note 36)	Translation reserve HKD'000 (Note 36)	Other reserve HKD'000 (Note 36)	Retained profits HKD'000 (Note 36)	Subtotal HKD'000	Non- controlling interests HKD'000	Total HKD'000
Balance at 1 January 2022	297,422	523,213	1,071,657	739,773	131,317	61,749	319,434	3,144,565	25,706	3,170,271
Loss for the year	-	-	-	-	-	-	(81,278)	(81,278)	(7,683)	(88,961)
Fair value changes arising on revaluation of properties Deferred tax charge arising on revaluation of	-	-	-	35,305	-	-	-	35,305	-	35,305
properties Share of other comprehensive income of joint ventures	-	-	-	(8,283)	- (2,778)	-	-	(8,283) (2,778)	-	(8,283) (2,778)
Share of other comprehensive income of an associate	-	-	-	-	(2,776)	-	_	(2,776)	_	(2,778)
Exchange differences arising on translation of foreign operations Release of translation reserve upon disposal of a	-	-	-	-	(224,054)	-	-	(224,054)	(1,243)	(225,297)
subsidiary	-	-	-	-	(67)	-	-	(67)	-	(67)
Other comprehensive income for the year, net of tax	-	-	-	27,022	(226,894)	-	-	(199,872)	(1,243)	(201,115)
Total comprehensive income for the year	-	-	-	27,022	(226,894)	-	(81,278)	(281,150)	(8,926)	(290,076)
Capital contribution from non-controlling shareholders	_	_	-	_	_	_	-	-	16,067	16,067
Acquisition of further interests in a subsidiary (Note 45)	-	-	-	-	-	(23,482)	-	(23,482)	(1,818)	(25,300)
Disposal of a subsidiary (Note 46) Dividend paid (Note 12)	-	-	-	-	-	-	- (14,871)	- (14,871)	(10,497) _	(10,497) (14,871)
Balance at 31 December 2022	297,422	523,213	1,071,657	766,795	(95,577)	38,267	223,285	2,825,062	20,532	2,845,594

Consolidated Statement of Changes in Equity For the year ended 31 December 2023

	Attributable to owners of the Company									
	Share capital HKD'000 (Note 34)	Contributed surplus HKD'000 (Note 36)	Share premium HKD'000 (Note 36)	Properties revaluation reserve HKD'000 (Note 36)	Translation reserve HKD'000 (Note 36)	Other reserve HKD'000 (Note 36)	Retained profits HKD'000 (Note 36)	Subtotal HKD'000	Non- controlling interests HKD'000	Total HKD'000
Balance at 1 January 2023	297,422	523,213	1,071,657	766,795	(95,577)	38,267	223,285	2,825,062	20,532	2,845,594
Loss for the year	-	-	-	-	-	-	(205,913)	(205,913)	(8,053)	(213,966)
Fair value changes arising on revaluation of properties Deferred tax charge arising on revaluation of	-	-	-	34,734	-	-	-	34,734	-	34,734
properties Share of other comprehensive income of a joint	-	-	-	(10,060)	-	-	-	(10,060)	-	(10,060)
venture Share of other comprehensive income of an associate	-	-	-	-	(975) (17)	-	-	(975)	-	(975) (17)
Exchange differences arising on translation of foreign operations	_	-	_	_	(66,438)	-	_	(66,438)	(897)	(67,335)
Other comprehensive income for the year, net of tax	-	-	-	24,674	(67,430)	-	-	(42,756)	(897)	(43,653)
Total comprehensive income for the year	-	-	-	24,674	(67,430)	-	(205,913)	(248,669)	(8,950)	(257,619)
Acquisition of further interests in subsidiaries (<i>Note 45</i>) Forfeiture of unclaimed dividends Dividend paid (<i>Note 12</i>)	- - -	- - -	- - -	-	- - -	(30,518) - -	- 5 (14,871)	(30,518) 5 (14,871)	(3,293) - -	(33,811) 5 (14,871)
Balance at 31 December 2023	297,422	523,213	1,071,657	791,469	(163,007)	7,749	2,506	2,531,009	8,289	2,539,298

Consolidated Statement of Cash Flows

For the year ended 31 December 2023

	2023 HKD'000	2022 HKD'000
Cash flows from operating activities		
(Loss)/profit before income tax expense		
- Continuing operations	(213,423)	(87,533)
– Discontinued operation	-	2,119
	(213,423)	(85,414)
Adjustments for:		(0,007)
Interest income	(6,692)	(2,337)
Dividend income	(69)	(55)
Finance costs	104,000	74,838
Share of results of joint ventures	(6,764)	(2,602)
Share of results of associates	306	272
Loss on revaluation of property, plant and equipment	2,225	-
Gain on disposal of intangible assets	-	(144,269)
Loss on disposal of interests in joint ventures	996	1,907
Depreciation of property, plant and equipment	76,721	78,964
Depreciation of right-of-use assets	14,167	15,096
Amortisation of intangible assets	2,007	2,007
Write off of property, plant and equipment	113	4
Decrease in fair value of investment properties	65,041	7,023
Fair value loss on financial assets at fair value through profit or loss Bad debts written off	23,724	102,832
	- (522	640
Provision of impairment loss on financial assets Impairment loss on amount due from an associate	6,533	666 979
Write off of obsolete inventories	-	872
Provision/(reversal) of allowance of inventories	6,709	(12,704)
	0,707	
Operating cash flows before movements in working capital	75,594	38,719
Increase in inventories	(6,048)	(23,642)
Decrease in trade and other receivables	30,494	4,523
Decrease/(increase) in advances to customers in margin financing	41,827	(28,753)
(Increase)/decrease in loans receivable	(19,727)	28,706
Decrease in financial assets at fair value through profit or loss	681	32,012
(Increase)/decrease in bank balances and cash – held on behalf of customers	(3,182)	44,151
Increase in trade and other payables	65,946	14,386
Oach concreted from an eventions		440.400
Cash generated from operations	185,585	110,102
Overseas tax (paid)/refund	(93)	1,014
Hong Kong Profits Tax paid	(2,137)	(3,851)
Net cash from operating activities	183,355	107,265
		- ,

Consolidated Statement of Cash Flows

For the year ended 31 December 2023

	Notes	2023 HKD'000	2022 HKD'000
Cash flows from investing activities			
Disposal of subsidiaries, net of cash disposed	46	_	4,754
Acquisition of an associate		_	3,483
Advance to joint ventures		(660)	-
Repayments from joint ventures		494	2,083
Advance to a joint ventures partner		(1,099)	_
Repayment from a joint ventures partner		711	628
Advance to an associate		(1,468)	_
Repayment from an associate		15	2,469
Advance to a related party		(2,199)	_
Purchases of property, plant and equipment		(26,211)	(50,303)
Proceeds from disposal of intangible assets		_	134,914
Additions to buildings		_	(25,332)
Placement in restricted bank deposits		16,391	
Withdrawal in restricted bank deposits		(8,200)	(14,942)
Interest received		4,137	2,271
Dividend received from financial assets at fair value through profit or loss		69	55
Net cash (used in)/from investing activities		(18,020)	60,080
Cash flows from financing activities	47(b)		
Capital contribution from a non-controlling shareholder		-	3,119
Repayment to a non-controlling shareholder		-	(3,390)
Acquisition of further interests in subsidiaries	45	(10,511)	(25,300)
Proceeds from bank borrowings		162,957	256,180
Repayments of bank borrowings		(212,215)	(400,790)
Advance from a joint venture		-	534
Repayment to a joint venture		(534)	-
Advance from directors		36,355	15,208
Repayments of lease liabilities		(8,241)	(10,136)
Dividend paid		(14,871)	(14,871)
Forfeiture of unclaimed dividends		5	-
Interest paid		(89,077)	(61,438)
Net cash used in financing activities		(136,132)	(240,884)
Net increase/(decrease) in cash and cash equivalents		29,203	(73,539)
Cash and cash equivalents at the beginning of the year	47(a)	98,131	174,278
Effect of foreign exchange rate changes on cash and cash equivalents		5,260	(2,608)
Cash and cash equivalents at the end of the year	47(a)	132,594	98,131
		.02,074	,0,101

For the year ended 31 December 2023

1. GENERAL INFORMATION

Symphony Holdings Limited (the "**Company**") was incorporated in Bermuda on 24 November 1993 as an exempted company with limited liability under the Companies Act 1981 of Bermuda (as amended) and its shares have been listed on the Main Board of The Stock Exchange of Hong Kong Limited (the "**Stock Exchange**") since 1 March 1995. Its ultimate controlling party is Mr. Cheng Tun Nei who is the chairman and a director of the Company. The addresses of the Company's registered office is Clarendon House, 2 Church Street, Hamilton HM11, Bermuda and its principal place of business is 10th Floor, Island Place Tower, 510 King's Road, North Point, Hong Kong.

The Company is an investment holding company. The principal activities of the Company and its subsidiaries (together the "**Group**") are mainly consisted of:

- Branding: (i) development and management of "SKINS" trademarks; (ii) sourcing, manufacturing and trading of healthcare products in Hong Kong; and (iii) distribution of Japanese wine;
- Retailing: (i) management and operation of outlet malls; and (ii) property investment and holding; and
- Financial services: provisions of securities brokerage, margin financing, money lending, underwriting and placing of listed securities and financial consultancy services.

The principal activities of the Company's principal subsidiaries are set out in Note 45 to the consolidated financial statements.

2. ADOPTION OF HONG KONG FINANCIAL REPORTING STANDARDS ("HKFRSs")

(a) Adoption of new and amendments to HKFRSs – effective 1 January 2023

The Group has adopted the following new and amendments to HKFRSs, which included Hong Kong Financial Reporting Standards, Hong Kong Accounting Standards ("**HKASs**") and Interpretations (hereinafter collectively referred to as the "**HKFRSs**") issued by the Hong Kong Institute of Certified Public Accountants ("**HKICPA**") relevant to the Group's accounting policies and business operations adopted for the first time prepared and presented on the consolidated financial statements for the annual period beginning on or after 1 January 2023:

HKFRS 17	Insurance Contracts and the related Amendments
Amendments to HKAS 1 and HKFRS	Disclosure of Accounting Policies
Practice Statement 2	
Amendments to HKAS 8	Definition of Accounting Estimates
Amendments to HKAS 12	Deferred Tax related to Assets and Liabilities arising from a Single Transaction
Amendments to HKAS 12	International Tax Reform – Pillar Two Model Rules

The application of the new and amendments to HKFRSs in the current period has no material impact on the Group's performance and financial positions for the current and prior years and/or on the disclosures set out in the consolidated financial statements.

For the year ended 31 December 2023

2. ADOPTION OF HONG KONG FINANCIAL REPORTING STANDARDS ("HKFRSs") (Continued)

(a) Adoption of new and amendments to HKFRSs – effective 1 January 2023 (Continued) HKFRS 17 "Insurance Contracts"

The new standard establishes the principles for the recognition, measurement, presentation and disclosure of insurance contracts and supersedes HKFRS 4 "Insurance Contracts". The standard outlines a "General Model", which is modified for insurance contracts with direct participation features, described as the "Variable Fee Approach". The General Model is simplified if certain criteria are met by measuring the liability for remaining coverage using the Premium Allocation Approach.

The new standard has no impact on the consolidated financial statements of the Group.

Amendments to HKAS 1 and HKFRS Practice Statement 2 "Disclosure of Accounting Policies"

The amendments change the requirements in HKAS 1 "Presentation of Financial Statements" ("**HKAS 1**") with regard to disclosure of accounting policies. The amendments replace all instances of the term "significant accounting policies" with "material accounting policy information". Accounting policy information is material if, when considered together with other information included in an entity's financial statements, it can reasonably be expected to influence decisions that the primary users of general purpose financial statements make on the basis of those financial statements.

The supporting paragraphs in HKAS 1 are also amended to clarify that accounting policy information that relates to immaterial transactions, other events or conditions is immaterial and need not be disclosed. Accounting policy information may be material because of the nature of the related transactions, other events or conditions, even if the amounts are immaterial. However, not all accounting policy information relating to material transactions, other events or conditions is itself material.

The HKICPA has also developed guidance and examples to explain and demonstrate the application of the 'fourstep materiality process' described in HKFRS Practice Statement 2 "Making Materiality Judgements".

The application of the amendments has no material impact on the Group's financial positions and performance but has affected the disclosure of the Group's accounting policies set out in Note 4 to the consolidated financial statements.

Amendments to HKAS 8 "Definition of Accounting Estimates"

The amendments clarify how companies should distinguish changes in accounting policies from changes in accounting estimates. That distinction is important because changes in accounting estimates are applied prospectively only to future transactions and other future events, but changes in accounting policies are generally also applied retrospectively to past transactions and other past events.

These amendments has no impact on the consolidated financial statements of the Group.

For the year ended 31 December 2023

2. ADOPTION OF HONG KONG FINANCIAL REPORTING STANDARDS ("HKFRSs") (Continued)

(a) Adoption of new and amendments to HKFRSs – effective 1 January 2023 (Continued)

Amendments to HKAS 12 "Deferred Tax related to Assets and Liabilities arising from a Single Transaction"

In specified circumstances, companies are exempt from recognising deferred tax when they recognise assets or liabilities for the first time. Previously, there had been some uncertainty about whether the exemption applied to transactions such as leases and decommissioning obligations – transactions for which companies recognise both an asset and a liability. The amendments clarify that the exemption does not apply and that companies are required to recognise deferred tax on such transactions. The aim of the amendments is to reduce diversity in the reporting of deferred tax on leases and decommissioning obligations.

These amendments has no impact on the consolidated financial statements of the Group.

Amendments to HKAS 12 "International Tax Reform – Pillar Two Model Rules"

The amendments introduce a temporary mandatory exception from deferred tax accounting for the income tax arising from tax laws enacted or substantively enacted to implement the Pillar Two model rules published by the Organisation for Economic Co-operation and Development (OECD) (income tax arising from such tax laws is hereafter referred to as "**Pillar Two income taxes**"), including tax laws that implement qualified domestic minimum top-up taxes described in those rules. The amendments also introduce disclosures requirements about such tax, including the estimated exposure to Pillar Two income taxes. The recognition exception and disclosure about such exception are effective immediately upon issuance of the amendments.

These amendments has no impact on the consolidated financial statements of the Group.

(b) Change in accounting policy

Change in accounting policy on offsetting arrangement in long service payment scheme in Hong Kong

In June 2022, the Hong Kong Government enacted the Employment and Retirement Schemes Legislation (Offsetting Arrangement) (Amendment) Ordinance 2022 (the "**Amendment Ordinance**") which will be effective from 1 May 2025 (the "**Transition Date**"). Under the Amendment Ordinance, any accrued benefits attributable to the employer's mandatory contributions under mandatory provident fund scheme ("**MPF Benefits**") of an entity would no longer be eligible to offset against its obligations on long service payment ("**LSP**") for the portion of the LSP accrued on or after the Transition Date. There is also a change in the calculation basis of last monthly wages for the portion of the LSP accrued before the Transition Date.

Prior to 1 January 2023, the Group applied practical expedient in HKAS 19 "Employment Benefit" ("**HKAS 19**") paragraph 93(b) (the "**practical expedient**") to account for the offsetable MPF Benefits as deemed employee contributions to reduce the current service costs in the period in which the related services were rendered.

In July 2023, the HKICPA published "Accounting implications of the abolition of the MPF-LSP offsetting mechanism in Hong Kong" (the "**Guidance**") which provides clarified and detailed guidance on the accounting considerations relating to the abolition of the offsetting mechanism. The Guidance clarified that following the enactment of the Amendment Ordinance, LSP is no longer a "simple type of contributory plans" to which the practical expedient had been intended to apply.

For the year ended 31 December 2023

ADOPTION OF HONG KONG FINANCIAL REPORTING STANDARDS ("HKFRSS") (Continued) (b) Change in accounting policy (Continued)

Change in accounting policy on offsetting arrangement in long service payment scheme in Hong Kong (*Continued*)

By following the Guidance, the Group has therefore changed its accounting policy and ceased to apply the practical expedient and reattribute the deemed employee contributions on a straight-line basis from the date when services by employees first lead to their benefits in terms of the LSP legislation in accordance with HKAS 19 paragraph 93(a). This change in accounting policy upon the cessation in applying the practical expedient has resulted in a catch-up adjustment for past service costs and a corresponding increase in the Group's LSP obligations in the year of enactment of the Amendment Ordinance (i.e. year ended 31 December 2022).

Based on management's assessment, the change has no material impact on the Group's financial positions and performance.

(c) Amendments to HKFRSs that have been issued but are not yet effective

The following amendments to HKFRSs, potentially relevant to the Group's accounting policies and business operations, have been issued, but are not yet effective and have not been early adopted by the Group:

Amendments to HKAS 1	Classification of Liabilities as Current or Non-current (the "2020	
Amendments") ^{1,4}		
Amendments to HKAS 1	Non-current Liabilities with Covenants (the "2022	
Amendments") ^{1,4}		
Amendments to HKFRS 16	Lease Liability in a Sale and Leaseback ¹	
Amendments to HKAS 7 and HKFRS 7	Supplier Finance Arrangements ¹	
Amendments to HKAS 21	Lack of Exchangeability ²	
Amendments to HKFRS 10 and HKAS 28	Sale or Contribution of Assets between an Investor and its Associate	
	or Joint Venture ³	

¹ Effective for the annual period beginning on or after 1 January 2024

- ² Effective for the annual period beginning on or after 1 January 2025
- ³ Effective for the annual period beginning on or after a date to be determined
- ⁴ As a consequence of the 2022 Amendments, the effective date of the 2020 Amendments was deferred to annual periods beginning on or after 1 January 2024. In addition, as a consequence of the 2020 Amendments and 2022 Amendments, Hong Kong Interpretation 5 Presentation of Financial Statements – Classification by the Borrower of a Term Loan that Contains a Repayment on Demand Clause was revised to align the corresponding wording with no change in conclusion.

The Directors of the Company (the "**Directors**") do not anticipate that the adoption of the amendments to HKFRSs that have been issued but not yet effective will have any material impact on these consolidated financial statements.

For the year ended 31 December 2023

2. ADOPTION OF HONG KONG FINANCIAL REPORTING STANDARDS ("HKFRSs") (Continued)

(c) Amendments to HKFRSs that have been issued but are not yet effective (Continued)

Amendments to HKAS 1 "Classification of Liabilities as Current or Non-current" (the "2020 Amendments")

The amendments clarify that the classification of liabilities as current or non-current is based on rights that are in existence at the end of reporting period, specify that classification is unaffected by expectations about whether an entity will exercise its right to defer settlement of a liability and explain that rights are in existence if covenants are complied with at the end of reporting period. The amendments also introduce a definition of "settlement" to make clear that settlement refers to the transfer to the counterparty of cash, equity instruments, other assets or services.

Amendments to HKAS 1 "Non-current Liabilities with Covenants" (the "2022 Amendments")

This update relates to the publication of Non-current Liabilities with Covenants (Amendments to HKAS 1) ("**2022 Amendments**"). The 2022 Amendments deal with the classification of long-term loan arrangements with covenants by specifying that covenants to be complied with after the reporting date do not affect the classification of loan arrangements as current or non-current at the reporting date. Instead, companies are required to disclose information about these covenants in the notes to the financial statements.

Amendments to HKFRS 16 "Lease Liability in a Sale and Leaseback"

The amendments add subsequent measurement requirements for a sale and leaseback transaction, where the transfer of the asset satisfies the requirements in HKFRS 15 "Revenue from Contracts with Customers" ("**HKFRS** 15") to be accounted for as a sale.

HKFRS 16 "Lease" ("**HKFRS 16**") includes requirements on how to account for a sale and leaseback at the date the transaction takes place. However, HKFRS 16 had not specified how to measure the transaction when reporting after that date. The amendments add to the sale and leaseback requirements in HKFRS 16, thereby supporting the consistent application of the accounting standard.

Amendments to HKAS 7 and HKFRS 7 "Supplier Finance Arrangements"

The amendments introduce disclosure requirements to enhance transparency of supplier finance arrangements and their effects on an entity's liabilities, cash flows and exposure to liquidity risk.

Amendments to HKFRS 10 and HKAS 28 "Sale or Contribution of Assets between an Investor and its Associate or Joint Venture"

The amendments clarify with situations where there is a sale or contribution of assets between an investor and its associate or joint venture. When the transaction with an associate or joint venture that is accounted for using the equity method, any gains or losses resulting from the loss of control of a subsidiary that does not contain a business are recognised in the profit or loss only to the extent of the unrelated investors' interests in that associate or joint venture. Similarly, any gains or losses resulting from the remeasurement of retained interest in any former subsidiary (that has become an associate or a joint venture) to fair value are recognised in the profit or loss only to the extent of the unrelated investors' interests in the profit or loss only to the extent of the unrelated investors' interests in the profit or loss only to the extent of the unrelated investors' interests in the new associate or joint venture.

For the year ended 31 December 2023

3. BASIS OF PREPARATION

(a) Statement of compliance

The consolidated financial statements have been prepared in accordance with all applicable HKFRSs issued by the HKICPA and the disclosure requirements of the Hong Kong Companies Ordinance. In addition, the consolidated financial statements include applicable disclosures required by the Rules Governing the Listing of Securities on The Stock Exchange of Hong Kong Limited (the "**Listing Rules**").

(b) Basis of measurement

The consolidated financial statements have been prepared under the historical cost basis except for certain properties and financial instruments, which are measured at fair values as explained in the Group's accounting policies set out in Note 4 to the consolidated financial statements.

(c) Use of critical accounting judgement and estimation

The preparation of consolidated financial statements in conformity with HKFRSs requires the management to make critical accounting judgement, estimation and assumptions based on historical experience and various factors that are believed to be reasonable in the application of the Group's accounting policies, which involved key sources of estimation uncertainty and significant risks of causing material adjustments to the carrying amounts of assets and liabilities presented in the consolidated financial statements when those areas have high degree of judgement or complexity of estimation since the actual results may differ from these judgement and estimation when it is not readily apparent from other sources.

As a result, the management review, on an ongoing basis, to revise for any changes of these critical accounting judgement and estimation, and recognise in the period when it is revised or in the period of the revision and the future periods as if the revision affects both periods. For details of the critical accounting judgement and estimation that have significant impact on the consolidated financial statements are further discussed in Note 5 to the consolidated financial statements.

(d) Functional and presentation currency

The consolidated financial statements are presented in Hong Kong dollars ("**HKD**"), which is the same as the functional currency of the Company.

4. MATERIAL ACCOUNTING POLICY INFORMATION

(a) Business combination and basis of consolidation

The consolidated financial statements comprise the financial statements of the Group. Inter-company transactions and balances between group companies together with unrealised profits are eliminated in full in preparing the consolidated financial statements. Unrealised losses are also eliminated unless the transaction provides evidence of impairment on the asset transferred, in which case the loss is recognised in profit or loss.

The results of subsidiaries acquired or disposed of during the year are included in the consolidated statement of profit or loss and the consolidated statement of comprehensive income from the dates of acquisition or up to the dates of disposal, as appropriate. Where necessary, adjustments are made to the financial statements of subsidiaries to bring their accounting policies in line with those used by other members of the Group.

For the year ended 31 December 2023

4. MATERIAL ACCOUNTING POLICY INFORMATION (Continued)

(a) Business combination and basis of consolidation (Continued)

The carrying amount of non-controlling interests that represent present ownership interests in the subsidiary is the amount of those interests at initial recognition plus such non-controlling interest's share of subsequent changes in equity. Non-controlling interests are presented in the consolidated statement of financial position within equity, separately from equity attributable to owners of the Company. Profit or loss and each component of other comprehensive income are attributable to owners of the Company and to the non-controlling interests. Total comprehensive income is attributed to such non-controlling interests even if this results in those non-controlling interests having a deficit balance.

Changes in the Group's interests in a subsidiary that do not result in a loss of control of the subsidiary are accounted for as equity transactions. The carrying amount of the Group's interests and the non-controlling interests are adjusted to reflect the changes in their relative interests in the subsidiaries. Any difference between the amount by which the non-controlling interests are adjusted and the fair value of the consideration paid or received is recognised directly in equity and attributed to owners of the Company.

(b) Subsidiaries

A subsidiary is an investee over which the Company is able to exercise control. The Company controls an investee if all three of the following elements are present: (i) power over the investee, (ii) exposure, or rights, to variable returns from the investee, and (iii) the ability to use its power to affect those variable returns. Control is reassessed whenever facts and circumstances indicate that there may be a change in any of these elements of control.

In the Company's statement of financial position, investments in subsidiaries are stated at costs less impairment loss, if any. The results of subsidiaries are accounted for by the Company on the basis of dividend received and receivable.

(c) Associates

An associate is an entity over which the Group has significant influence and that is neither a subsidiary nor a joint arrangement. Significant influence is the power to participate in the financial and operating policy decisions of the investee but is not control or joint control over those policies.

Associates are accounted for using the equity method whereby they are initially recognised at cost and thereafter, their carrying amount are adjusted for the Group's share of the post-acquisition change in the associates' net assets except that losses in excess of the Group's interest in the associate are not recognised unless there is an obligation to make good those losses.

Profits and losses arising on transactions between the Group and its associates are recognised only to the extent of unrelated investors' interests in the associate. The investor's share in the associate's profits and losses resulting from these transactions are eliminated against the carrying amount of the associate. Where unrealised losses provide evidence of impairment of the asset transferred, they are recognised immediately in profit or loss.

For the year ended 31 December 2023

4. MATERIAL ACCOUNTING POLICY INFORMATION (Continued)

(d) Joint arrangements

The Group is a party to a joint arrangement where there is a contractual arrangement that confers joint control over the relevant activities of the arrangement to the Group and at least one other party. Joint control is assessed under the same principles as control over subsidiaries.

The Group accounts for its interests in joint ventures in the same manner as interests in associates (i.e. using the equity method – see Note 4(c) to the consolidated financial statements).

(e) Goodwill

Goodwill represents the excess of the aggregate of the fair value of the consideration transferred, the amount of any non-controlling interest in the acquiree and the fair value of the Group's previously held equity interest in the acquiree over the fair value of the identifiable assets and liabilities measured as at the acquisition date.

Where the fair value of identifiable assets and liabilities exceed the aggregate of the fair value of consideration paid, the amount of any non-controlling interest in the acquiree and the acquisition-date fair value of the acquirer's previously held equity interest in the acquiree, the excess is recognised in profit or loss on the acquisition date, after reassessment.

Goodwill is measured at cost less impairment losses, if any. For the purpose of impairment testing, goodwill arising from an acquisition is allocated to each of the relevant cash-generating units that are expected to benefit from the synergies of the acquisition. A cash-generating unit is the smallest identifiable group of assets that generates cash inflows that are largely independent of the cash inflows from other assets or groups of assets. A cash-generating unit to which goodwill has been allocated is tested for impairment annually, by comparing its carrying amount with its recoverable amount (see Note 4(q) to the consolidated financial statements), and whenever there is an indication that the unit may be impaired.

When the recoverable amount of the cash-generating unit is less than the carrying amount of the unit, the impairment loss is first allocated to reduce the carrying amount of any goodwill allocated to the unit, and then to the other assets of the unit on a pro-rata basis on the carrying amount of each asset in the unit. However, the loss allocated to each asset will not reduce the individual asset's carrying amount to below its fair value less cost of disposal (if measurable) or its value-in-use (if determinable), whichever is the higher. Any impairment loss for goodwill is recognised in profit or loss and is not reversed in subsequent periods.

For the year ended 31 December 2023

4. MATERIAL ACCOUNTING POLICY INFORMATION (Continued)

(f) Revenue recognition

Revenue from contracts with customers is recognised when control of goods or services is transferred to the customers at an amount that reflects the consideration to which the Group expects to be entitled in exchange for those goods or services, excluding those amounts collected on behalf of third parties. Revenue excludes value-added taxes or other sales-related taxes and is after deduction of any trade discounts, volume rebates, rights of return or allowances.

Depending on the terms of the contract and the laws that apply to the contract, control of the goods or services may be transferred over time or at a point in time. Control of the goods or services is transferred over time if the Group's performance included the following criteria:

- provides all of the benefits received and consumed simultaneously by the customer;
- creates or enhances an asset that the customer controls as the Group performs; or
- does not create an asset with an alternative use to the Group and the Group has an enforceable right to payment for performance completed to date.

If control of the goods or services transfers over time, revenue is recognised over the period of the contract with reference to the progress towards complete satisfaction of that performance obligation. Otherwise, revenue is recognised at a point in time when the customer obtains control of the goods or services.

(i) Sales of goods

Revenue from sales of goods directly to customers is recognised at a point in time when the control of goods have been passed to customers, which is primarily upon the underlying goods are delivered to and have been accepted by customers. There is generally one performance obligation for sales of goods for all categories of customers. For goods sold to wholesales customers, payment is normally due from 30 to 60 days. For goods sold to retail customers, payment is normally due immediately when customers purchase goods in retail shops. For goods sold to e-trading customers, payment is normally due within 30 days when customers place orders in online platform.

Invoice amounts are net of value-added taxes or other sales-related taxes. Sales contracts normally provide no trade discounts, volume rebates, rights of return or allowances that may give rise to variable consideration in the sales contracts.

(ii) Commission income from concessionaire sales

Commission income from concessionaire sales is recognised over time when the underlying services are provided to the relevant retail shops located in the outlet malls based on commission rates charged for concessionaire sales generated from retail shops in accordance with the agreed terms and conditions of the underlying services contracts. There is no minimum guarantee income restricted on retail shops to generate concessionaire sales during the contractual period. Invoices are issued on a monthly basis to the retail shops and are normally due from 30 to 60 days.

For the year ended 31 December 2023

4. MATERIAL ACCOUNTING POLICY INFORMATION (Continued)

(f) Revenue recognition (Continued)

(iii) Royalty income

Royalty income represents licence fees received from the licensees who are granted to access the intellectual property right, not limited to design, manufacture, package, sales, distribution and marketing of "PONY" and "SKINS" branded products in foreign licensed territories. All of licensing agreements including minimum guarantee plus sales-based royalty payments. The management considers that the intellectual property right is significantly affected by the activities committed by the Group. As a result, the minimum guarantee element is recognised over time rateably over licensing periods, any additional sales-based element in excess of the minimum guarantee element would be subject to the royalty exception and recognised in the period accordingly when the usage occurs.

(iv) Securities brokerage commission

Securities brokerage income is recognised at a point in time based on the execution date of trade charged at an agreed commission rate of transaction volume of the trade executed in accordance with the terms and conditions specified in account opening agreements. Invoices are issued on a monthly basis to customers and payment is normally due within 30 days.

(v) Financial consultancy income

Financial consultancy income is recognised over time as the customers simultaneously receive and consume benefits whenever they request for consultancy services, not limited to, legal and compliance, corporate finance, and merger and acquisition advisory services from the Group. The services performed are normally charged at a fixed monthly fee regardless of any services performed. Invoices are issued on a monthly basis to customers and payment is normally due from 30 to 60 days.

The Group provides asset management and investment advisory services on diversified and comprehensive investment products to customers. The customers simultaneously receive and consume the benefit provided by the Group, hence the revenue is recognised as a performance obligation satisfied over time. Asset management fee income is charged at a fixed percentage of the net asset value of the managed accounts under management of the Group. The Group is also entitled to a performance fee when there is a positive performance for the relevant performance period and it is recognized at the end of the relevant performance period, when it is highly probable that a significant reversal in the amount of cumulative revenue recognised will not occur and when the uncertainty associated with the variable consideration is subsequently resolved.

(vi) Other services income

Other services income is recognised over time when the underlying services are rendered to customers. Invoices are issued on a monthly basis to customers and payment is normally due from 30 to 60 days.

(vii) Rental income

Rental income under operating leases is recognised on a straight-line basis over the relevant lease terms, except where an alternative basis is more representative of the pattern of benefits to be derived from the use of the leased asset. Lease incentives granted are recognised in profit or loss as an integral part of the aggregate net lease payments receivable. Variable lease payments that do not depend on an index or a rate are recognised as income in the accounting period in which they are incurred.

For the year ended 31 December 2023

4. MATERIAL ACCOUNTING POLICY INFORMATION (Continued)

(f) Revenue recognition (Continued)

(viii) Interest income

Interest income is recognised on a time-proportion basis using the effective interest method. Interest income is recognised as it accrues by using the effective interest method. For financial assets measured at amortised cost that are not credit-impaired, the effective interest rate is applied to the gross carrying amount of the asset. For credit-impaired financial assets, the effective interest rate is applied to the amortised cost, i.e. the gross carrying amount, net of loss allowance of the asset.

(g) Property, plant and equipment

Owner-occupied leasehold land and buildings are stated at revaluation less accumulated depreciation. Revaluation is performed with sufficient regularity to ensure that the carrying amount does not differ materially from which would be determined by using fair values at the end of reporting period. Increases in value arising on revaluation are recognised in other comprehensive income and accumulated in equity under the heading of "properties revaluation reserve". Decreases in value arising on revaluation are first offset against increases on earlier revaluation in respect of the same property and thereafter recognised in profit or loss. Any subsequent increases are recognised in profit or loss up to the amount previously charged and thereafter to the properties revaluation reserve. When the use of a property changes from owner-occupied to investment property, the property is also remeasured to fair value prior to the reclassification.

Upon disposal, the relevant portion of the properties revaluation reserve realised in respect of the previous revaluation is released from the properties revaluation reserve to accumulated losses/retained profits on the date of disposal of properties.

Apart from properties and construction in progress, other property, plant and equipment are stated at cost less accumulated depreciation and accumulated impairment losses, if any. The cost of property, plant and equipment includes its purchase price and the costs directly attributable to the acquisition of the items.

Subsequent costs are included in the asset's carrying amount or recognised as a separate asset, as appropriate, only when it is probable that future economic benefits associated with the item will flow to the Group and the cost of the item can be measured reliably. The carrying amount of the replaced part is derecognised. All other repairs and maintenance are recognised as an expense in profit or loss during the financial period in which they are incurred.

Apart from construction in progress, other property, plant and equipment are depreciated so as to write off their cost or revaluation, net of expected residual value, over their estimated useful lives on a straight-line basis. The useful lives, residual value and depreciation method are reviewed, and adjusted, if appropriate, at the end of each reporting period.

For the year ended 31 December 2023

4. MATERIAL ACCOUNTING POLICY INFORMATION (Continued)

(g) Property, plant and equipment (Continued)

The below items of property, plant and equipment, other than construction in progress, are depreciated over their estimated useful lives and after taking into account of their estimated residual value, using the straight-line method, their annual depreciation rates are listed as follows:

Leasehold land and buildings in Hong Kong and the People's Republic of China (the " PRC ")	Shorter of expected useful lives and remaining lease terms
Buildings	Shorter of expected useful lives and remaining lease terms
Leasehold improvements	Shorter of expected useful lives and remaining lease terms
Plant and machinery	9%–45%
Furniture, fixtures and equipment	9%–20%
Motor vehicles	16%–20%
Vessel	10%

Construction in progress is stated at cost less impairment losses, if any. Cost comprises direct costs of construction as well as borrowing costs capitalised during the periods of construction and installation. Capitalisation of these costs ceases and the construction in progress is transferred to the appropriate class of property, plant and equipment when substantially all the activities necessary to prepare the assets for their intended use are completed. No depreciation is provided for in respect of construction in progress until it is completed and ready for its intended use.

If an item of property, plant and equipment becomes an investment property because its usage has changed as evidenced by the end of owner-occupation, any difference between the carrying amount and the fair value of that item, at the date of transfer, is recognised in other comprehensive income and accumulated in properties revaluation reserve. On the subsequent sales or retirement of the asset, the relevant properties revaluation reserve will be transferred directly to accumulated losses/retained profits on the date of sales or retirement.

An item of property, plant and equipment is written down immediately to its recoverable amount if its carrying amount is higher than the asset's estimated recoverable amount. For details of the determination of recoverable amount is set out in Note 4(q) to the consolidated financial statements.

An item of property, plant and equipment is derecognised upon disposal or when no future economic benefit is expected to arise from continuous usage of the asset. Any gain or loss arising from disposal or retirement of the asset is the difference between the net sales proceeds and the carrying amount of the asset, which is recognised in profit or loss on the date of disposal or determined as no future economic benefit.

For the year ended 31 December 2023

4. MATERIAL ACCOUNTING POLICY INFORMATION (Continued)

(h) Investment properties

Investment properties are properties held either to earn rentals or for capital appreciation or for both, but not held-for-sales in the ordinary course of business, use in the production or supply of goods or services or for administrative purposes. These include land held for undetermined future use and properties that are constructed or under development for future use as an investment property.

When the Group holds a property interest under an operating lease to earn rental income, which has met the definition of an investment property, the Group should classify the property interest as an investment property by using the fair value model.

Investment properties are initially measured at cost, including any directly attributable expenditure. Subsequent to initial recognition, investment properties are measured at their fair values by using the fair value models.

If an investment property becomes an item of property, plant and equipment because of its usage has been changed as evidenced by the commencement of owner-occupation, the property's deemed cost for subsequent accounting is determined with reference to its fair value at the date of change in use.

An investment property is derecognised upon disposal or when the investment property is permanently withdrawn from use and no future economic benefits are expected from its disposal. Any gain or loss arising on derecognition of the investment property, calculated as the difference between the net disposal proceeds and the carrying amount of the investment property, which is included in profit or loss for the period in which the investment property is derecognised or determined as no future economic benefit.

(i) Leases

Accounting as lessee

At the inception of a contract, the Group assesses whether the contract is, or contains, a lease. A contract is, or contains, a lease if the contact conveys the right to control the use of an identified asset for a period of time in exchange for consideration. Control is conveyed where the customer has both the right to direct the use of the identified asset and to obtain substantially all of the economic benefits from that use.

All leases (irrespective of they are operating leases or finance leases) are required to be capitalised in the consolidated statement of financial position as right-of-use assets and lease liabilities, but accounting policy choices exist for an entity to choose not to capitalise when leases which are short-term leases. The Group has elected not to recognise right-of-use assets and lease liabilities for leases for which at the commencement date have a lease term less than 12 months. The lease payments associated with those leases have been expensed on a straight-line basis over the lease term.

For the year ended 31 December 2023

4. MATERIAL ACCOUNTING POLICY INFORMATION (Continued)

(i) Leases (Continued)

Accounting as lessee (Continued)

Right-of-use asset

The right-of-use asset is initially recognised at cost and would comprise: (i) the amount of the initial measurement of the lease liability (see below for the accounting policy to account for lease liability); (ii) any lease payments made at or before the commencement date, less any lease incentives received; (iii) any initial direct costs incurred by the lessee and (iv) an estimate of costs to be incurred by the lessee in dismantling and removing the underlying asset to the condition required by the terms and conditions of the lease, unless those costs are incurred to produce inventories.

Except for right-of-use asset that meets the definition of an investment property the Group measures the rightof-use assets by applying a cost model. Under the cost model, the Group measures the right-to-use at cost, less any accumulated depreciation and any impairment losses (see Note 4(q) to the consolidated financial statements for the impairment assessment of right-of-use assets), and adjusted for any remeasurement of lease liability.

The Group accounts for leasehold land and buildings that are held for rental or capital appreciation purpose under HKAS 40 "Investment Property" ("**HKAS 40**") and are carried at fair value (see Note 4(h) to the consolidated financial statements). The Group accounts for leasehold land interests and buildings which is held for own use under HKAS 16 "Property, Plant and Equipment" ("**HKAS 16**") and are carried at cost less accumulated depreciation and any impairment losses (see Note 4(g) to the consolidated financial statements).

Lease liability

The lease liability is recognised at the present value of the lease payments that are not paid at the date of commencement of the lease. The lease payments are discounted by using the interest rate implicit in the lease, if that rate can be readily determined. If that rate cannot be readily determined, the Group uses the Group's incremental borrowing rate as an alternative.

In the consolidated statement of financial position, the current portion of long-term lease liability is determined as the present value of lease payments that are due to be settled within twelve months after the end of reporting period.

After the initial recognition, the lease liability is measured at amortised cost and interest expenses is calculated by using the effective interest method.

Subsequent to the commencement date, the Group measures the lease liability by: (i) increasing the carrying amount to reflect interest on the lease liability; (ii) reducing the carrying amount to reflect the lease payments made; and (iii) remeasuring the carrying amount to reflect any reassessment or lease modification, e.g. a change in future lease payments arising from change in an index or a rate, a change in the lease term, a change in the in-substance of fixed lease payments or a change in assessment to purchase the underlying asset.

For the year ended 31 December 2023

4. MATERIAL ACCOUNTING POLICY INFORMATION (Continued)

(i) Leases (Continued)

Accounting as a lessor

When the Group acts as a lessor, it determines at the lease inception whether each of the lease is a finance lease or an operating lease. A lease is classified as a finance lease if it transfers substantially all the risks and rewards incidental to the ownership of an underlying asset to the lessee. If this is not the case, the lease is classified as an operating lease.

The Group has leased out its investment properties to a number of tenants. Rental income from operating leases is recognised in profit or loss on a straight-line basis over the term of the relevant lease. Initial direct costs incurred in negotiating and arranging an operating lease are added to the carrying amount of the leased asset and recognised as an expense on the straight-line basis over the lease term.

When the Group is an intermediate lessor, it accounts for the head lease and the sub-lease as two separate leases. The sub-lease is classified as a finance lease or an operating lease with reference to the right-of-use asset arising from the head lease. If the head lease is a short-term lease to which the Group applies the exemption criteria as aforementioned, then the Group classifies the sub-lease as an operating lease.

(j) Intangible assets (other than goodwill)

(i) Acquired intangible assets

Intangible assets acquired separately are initially recognised at cost. The cost of intangible assets acquired in a business combination is the fair value at the date of acquisition. Subsequently, intangible assets with finite useful lives are carried at cost less accumulated amortisation and any accumulated impairment losses and intangible assets with indefinite useful lives are carried at cost less any accumulated impairment losses (see Note 4(q) to the consolidated financial statements for the impairment assessment of intangible assets).

Intangible assets with finite useful lives

For intangible assets with finite useful lives, amortisation is provided on a straight-line basis over their useful lives, and the amortisation expenses is recognised in profit or loss. The following intangible assets with finite useful lives are amortised from the date when they are available for use and their estimated useful lives are as follows:

Customer relationships

5–15 years

Both of the estimated useful lives and method of amortisation are reviewed at the end of each reporting period.

For the year ended 31 December 2023

4. MATERIAL ACCOUNTING POLICY INFORMATION (Continued)

(j) Intangible assets (other than goodwill) (Continued)

(i) Acquired intangible assets (Continued)

Intangible assets with indefinite useful lives

For intangible assets with indefinite useful lives comprise of: (i) intellectual property right, not limited to design, manufacture, package, sales, distribution and marketing of "PONY" and SKINS" branded products, with licensing periods from 7 to 15 years granted by the local government agencies in the foreign licensed territories; (ii) rights to manufacture, market, distribute and sell of healthcare products under patents and trademarks in Hong Kong, with licensing periods from 1 to 2 years; (iii) trading rights granted by Hong Kong Exchanges and Clearing Limited, which allows the Group to trade securities on or through the Stock Exchange and The Hong Kong Futures Exchange Limited; and (iv) trading right of liquor retail business license in Japan acquired in prior year.

Intangible assets are not amortised while their useful lives are assessed to be indefinite. Any conclusion that the useful life of an intangible asset is indefinite is reviewed at the end of each reporting period to determine whether events and circumstances continue to support the indefinite useful life assessment for that asset. If not, the change in the useful life assessment from indefinite to finite is accounted for prospectively from the date of change and in accordance with the policy for amortisation of intangible assets with finite useful lives as set above.

(ii) Subsequent expenditure

Subsequent expenditure is capitalised only when it increases the future economic benefits embodied in the specific asset to which it relates. All other expenditure is recognised in profit or loss as it incurred.

(iii) Derecognition of intangible assets

An intangible asset is derecognised on disposal, or when no future economic benefits are expected from use or disposal. Gains or losses arising from derecognition of an intangible asset, measured as the difference between the net disposal proceeds and the carrying amount of the asset, are recognised in profit or loss when the asset is derecognised.

(iv) Impairment of intangible assets

Intangible assets with finite useful lives are tested for impairment when there is an indication that an asset may be impaired. Intangible assets with indefinite useful lives and intangible assets not yet available for use are tested for impairment at the end of each reporting period, irrespective of whether there is any indication that they may be impaired. Intangible assets are tested for impairment by comparing their carrying amounts with their recoverable amounts (see Note 4(q) to the consolidated financial statements).

If the recoverable amount of an asset is estimated to be less than its carrying amount, the carrying amount of the asset is reduced to its recoverable amount. An impairment loss is recognised as an expense immediately.

When an impairment loss subsequently reverses, the carrying amount of the asset is increased to the revised estimate of its recoverable amount; however, the carrying amount should not be increased above the lower of its recoverable amount and the carrying amount that would have resulted had no impairment loss been recognised for the asset in the prior years. All reversals are recognised in the profit or loss immediately.

For the year ended 31 December 2023

4. MATERIAL ACCOUNTING POLICY INFORMATION (Continued)

(k) Foreign currencies

In preparing the financial statements of each individual group entity, transactions entered into by group entities in currencies other than the currency of the primary economic environment in which they operate (the "**functional currency**") are recorded at the exchange rates ruling when the transactions occur. Foreign currency monetary assets and liabilities are translated at the exchange rates ruling at the end of each reporting period. Non-monetary assets and liabilities carried at fair value that are denominated in foreign currencies are retranslated at the exchange rates prevailing on the date when the fair value was determined. Non-monetary assets and liabilities that are measured in terms of historical cost in a foreign currency are not retranslated.

Exchange differences arising on the settlement of monetary assets and liabilities, and on the translation of monetary assets and liabilities, are recognised in profit or loss in the period in which they arise. Exchange differences arising on the retranslation of non-monetary assets and liabilities carried at fair value are included in profit or loss for the period, except for exchange differences arising on the retranslation of non-monetary assets and liabilities in respect of which gains and losses are recognised in other comprehensive income, in which cases, the exchange differences are also recognised in other comprehensive income.

On consolidation, income and expense items of foreign operations are translated into the presentation currency of the Group, i.e. Hong Kong dollars at the average exchange rates for the year, unless exchange rates fluctuate significantly during the period, in which case, the exchange rates approximating to those ruling when the transactions took place are used. All assets and liabilities of foreign operations are translated at the exchange rate ruling at the end of reporting period. Exchange differences arising, if any, are recognised in other comprehensive income and accumulated in equity as "translation reserve" and attributable to non-controlling interests, as appropriate. Exchange differences recognised in profit or loss of group entities' separate financial statements on the translation of long-term monetary assets and liabilities forming part of the Group's net investments in the foreign operations concerned are reclassified to other comprehensive income and accumulated.

On disposal of a foreign operation, the cumulative exchange differences recognised in the translation reserve relating to that foreign operation up to the date of disposal are reclassified to profit or loss as part of the profit or loss on disposal.

Goodwill and fair value adjustments on identifiable assets acquired arising on an acquisition of a foreign operation on or after 1 January 2005 are treated as assets and liabilities of that foreign operation and translated at the rate of exchange prevailing at the end of reporting period. Exchange differences arising are recognised in the translation reserve.

For the year ended 31 December 2023

4. MATERIAL ACCOUNTING POLICY INFORMATION (Continued)

(I) Employee benefits

(i) Short-term employee benefits

Short-term employee benefits are employee benefits (other than termination benefits) that are expected to be settled wholly before twelve months after the end of the annual reporting period in which the employees render the related service. Short-term employee benefits are recognised in the year when the employees rendered to related service.

(ii) Defined contribution retirement plans

Mandatory provident fund scheme set up and operated under the Mandatory Provident Fund Schemes Ordinance, Cap. 485 ('the MPF Schemes Ordinance') is categorised as a defined contribution plan.

Contributions to defined contribution plan are charged to the consolidated statement of comprehensive income when the related services are recognised.

(m) Income tax

Income tax for the year comprises current tax and movements in deferred tax assets and liabilities. Current tax and movements in deferred tax assets and liabilities are recognised in profit or loss except to the extent that they relate to items recognised in other comprehensive income or directly in equity, in which case the relevant amounts of tax are recognised in other comprehensive income or directly in equity, respectively.

Current tax balances and deferred tax balances, and movements therein, are presented separately from each other and are not offset. Current tax assets are offset against current tax liabilities, and deferred tax assets against deferred tax liabilities, if the Group has the legally enforceable right to set off current tax assets against current tax liabilities and the following additional conditions are met: (i) in the case of current tax assets and liabilities, the Group intends either to settle on a net basis, or to realise the asset and settle the liability simultaneously; or (ii) in the case of deferred tax assets and liabilities, if they relate to income taxes levied by the same taxation authority on either the same taxable entity or different taxable entities, which, in each future period in which significant amounts of deferred tax liabilities or assets that are expected to be settled or recovered, intend to realise the current tax assets and settle the current tax assets and settle simultaneously.

Current tax

Current tax is based on the profit or loss from ordinary activities adjusted for items that are non-assessable or disallowable for income tax purposes and is calculated by using tax rates that have been enacted or substantively enacted at the end of reporting period. The amount of current tax payable or receivable is the best estimate of the tax amount expected to be paid or received that reflects any uncertainty related to income tax.

Additional income taxes that arise from the distribution of dividend are recognised when the liability to pay the related dividend is recognised.

For the year ended 31 December 2023

4. MATERIAL ACCOUNTING POLICY INFORMATION (Continued)

(m) Income tax (Continued)

Deferred tax

Deferred tax is recognised in respect of temporary differences between the carrying amounts of assets and liabilities for financial reporting purposes and the corresponding amounts used for tax purposes. Except for goodwill not deductible for tax purposes and initial recognition of assets and liabilities that are not part of the business combination which affect neither accounting nor taxable profits, taxable temporary differences arising from investments in subsidiaries or interests in joint ventures and associates where the Group is able to control the reversal of the temporary difference and it is probable that the temporary differences. Deferred tax assets are recognised to the extent that it is probable that taxable profits will be available against which deductible temporary differences can be utilised, provided that the deductible temporary differences are not arises from initial recognition of assets and liabilities in a transaction other than in a business combination that affects neither taxable profit. Deferred tax is measured at the tax rates appropriate to the expected manner in which the carrying amount of the asset or liability is realised or settled and that have been enacted or substantively enacted at the end of reporting period, and reflects any uncertainty related to income taxes.

Deferred tax assets and liabilities are offset when there is a legally enforceable right to set off current tax assets against current tax liabilities and when they relate to income tax levied by the same taxation authority and the Group intends to settle its current tax assets and liabilities on a net basis.

The carrying amount of deferred tax assets is reviewed at the end of each reporting period and reduced to the extent that it is no longer probable that sufficient taxable profits will be available to allow all or part of the assets to be recovered.

An exception to the general requirement in determining the appropriate tax rate used in measuring deferred tax amount is when an investment property is carried at fair value under HKAS 40. Unless the presumption is rebutted, the deferred tax amounts on these investment properties are measured by using the tax rates that would apply on sales of these investment properties at their carrying amounts at the reporting date. The presumption is rebutted when the investment property is depreciable and is held within a business model whose objective is to consume substantially all of the economic benefits embodied in the property over time, rather than through sales. In other cases, the amount of deferred tax recognised is measured based on the expected manner of realisation or settlement of the carrying amount of the assets and liabilities by using tax rates enacted or substantively enacted at the end of reporting period. Deferred tax assets and liabilities are not discounted.

Income taxes are recognised in profit or loss except when they relate to items recognised in other comprehensive income in which case the taxes are also recognised in other comprehensive income or when they relate to items recognised directly in equity in which case the taxes are also recognised directly in equity.

For the year ended 31 December 2023

4. MATERIAL ACCOUNTING POLICY INFORMATION (Continued)

(n) Club debenture

Club debenture acquired is measured on the initial recognition at cost and its useful life is assessed to be indefinite. The club debenture is tested for impairment at the end of each reporting period and not to be amortised. Its useful life is also reviewed at the end of each reporting period to determine whether the indefinite life assessment continues to be supportable. If not, the change in the useful life assessment from indefinite to finite is accounted for on a prospective basis.

(o) Inventories

Inventories are initially recognised at cost, and subsequently at the lower of cost and net realisable value. Cost comprises all costs of purchase, costs of conversion and other costs incurred in bringing the inventories to their present locations and conditions. Cost is calculated by using the weighted average method. Net realisable value represents the estimated selling price in the ordinary course of business less the estimated costs of completion and the estimated costs necessary to make the sales.

When the inventories are sold, the carrying amount of inventories is recognised as expenses in the period in which the related revenue is recognised.

The amount of any written down of inventories to net realisable value and all loss of inventories are recognised as an expense in the period when the written down occurs. The amount of any reversal of any written down of inventories is recognised as a reduction in the amount of inventories recognised as an expense in the period in which the reversal occurs.

The amount of any written down of inventories to net realisable value and all losses of inventories are recognised as expenses in the period in which the written down or loss incurred. The amount of any reversal of any written down of inventories is recognised as a reduction in the amount of inventories recognised as an expense in the period in which the reversal incurred.

(p) Financial instruments

(i) Financial assets

A financial asset (unless it is a trade receivable without a significant financing component) is initially measured at fair value plus, for an item not at fair value through profit or loss ("**FVTPL**"), transaction costs that are directly attributable to its acquisition or issue. A trade receivable without a significant financing component is initially measured at the transaction price.

All regular way purchases and sales of financial assets are recognised on the trade date, that is, the date that the Group commits to purchase or sell the asset. Regular way purchases or sales are purchases or sales of financial assets that require delivery of assets within the period generally established by regulation or convention in the marketplace.

Financial assets with embedded derivatives are considered in their entirely when determining whether their cash flows are solely payment of principal and interest, if applicable.

For the year ended 31 December 2023

4. MATERIAL ACCOUNTING POLICY INFORMATION (Continued)

(p) Financial instruments (Continued)

(i) Financial assets (Continued)

Debt instruments

Subsequent measurement of debt instruments depends on the Group's business model for managing the asset and the cash flow characteristics of the asset. There are two measurement categories into which the Group classifies its debt instruments:

Amortised cost

Assets that are held for collection of contractual cash flows where those cash flows represent solely payments of principal and interest are measured at amortised cost. Financial assets at amortised cost are subsequently measured using the effective interest method. Interest income, foreign exchange gains and losses and impairment are recognised in profit or loss. Any gain on derecognition is recognised in profit or loss.

FVTPL

Financial assets at FVTPL include financial assets held for trading, financial assets designated upon initial recognition at FVTPL, or financial assets mandatorily required to be measured at fair value. Financial assets are classified as held for trading if they are acquired for the purpose of selling or repurchasing in the near term. Derivatives, including separated embedded derivatives, are also classified as held for trading unless they are designated as effective hedging instruments. Financial assets with cash flows that are not solely payments of principal and interest are classified and measured at FVTPL, irrespective of the business model. Notwithstanding the criteria for debt instruments to be classified at amortised cost as described above, debt instruments may be designated at FVTPL on initial recognition if doing so eliminates, or significantly reduces, an accounting mismatch.

Equity instruments

On initial recognition of an equity investment that is not held for trading, the Group could irrevocably elect to present subsequent changes in the investment's fair value in other comprehensive income. This election is made on an investment-by-investment basis. Equity investments at fair value through other comprehensive income are measured at fair value. Dividend income are recognised in profit or loss unless the dividend income clearly represents a recovery of part of the cost of the investments. Other net gains and losses are recognised in other comprehensive income and are not reclassified to profit or loss. All other equity instruments are classified as FVTPL, whereby changes in fair value, dividend and interest income are recognised in profit or loss.

For the year ended 31 December 2023

4. MATERIAL ACCOUNTING POLICY INFORMATION (Continued)

(p) Financial instruments (Continued)

(ii) Impairment loss on financial assets

The Group recognises loss allowance for expected credit loss ("**ECL**") on trade receivables and other financial assets measured at amortised cost. The ECLs are measured on either of the following bases: (1) 12-months ECLs: these are ECLs that result from possible default events within the 12 months after the reporting date; and (2) lifetime ECLs: these are ECLs that result from all possible default events over the expected life of a financial instrument. The maximum period considered when estimating ECLs is the maximum contractual period over which the Group is exposed to credit risk.

ECLs are a probability-weighted estimate of credit losses. Credit losses are measured as the difference between all contractual cash flows that are due to the Group in accordance with the contract and all the cash flows that the Group expects to receive. The shortfall is then discounted at an approximation to the assets' original effective interest rate.

The Group measured loss allowance for trade receivables using HKFRS 9 simplified approach and has calculated ECLs based on lifetime ECLs. The Group has established a provision matrix that is based on the Group's historical experience, adjusted for forward-looking factors specific to the debtors and the macroeconomic environment where the debtors located.

For other debt financial assets, the ECLs are based on the 12-months ECLs. However, when there has been a significant increase in credit risk since initial recognition, the loss allowance will be based on the lifetime ECLs.

When determining whether the credit risk of a financial asset has increased significantly since initial recognition and when estimating the ECLs, the Group considers reasonable and supportable information that is relevant and available without undue costs or effort. This includes both quantitative and qualitative information analysis, based on the Group's historical experience and informed credit assessment and including forward-looking information.

In particular, the following information has taken into account of when assessing whether credit risk has increased significantly since initial recognition:

- failure to make payments of principal or interest on their contractually due dates;
- an actual or expected significant deterioration in a financial instrument's external or internal credit rating (if available);
- an actual or expected significant deterioration in the operating results of the debtor; and
- existing or forecast changes in the technological, market, economic or legal environment that have a significant adverse effect on the debtor's ability to meet its obligation to the Group.

For the year ended 31 December 2023

4. MATERIAL ACCOUNTING POLICY INFORMATION (Continued)

(p) Financial instruments (Continued)

(ii) Impairment loss on financial assets (Continued)

For loan commitments, the date of initial recognition for the purpose of assessing ECLs is considered to be the date that the Group becomes a party to the irrevocable commitment. In assessing whether there has been a significant increase in credit risk since initial recognition of a loan commitment, the Group considers changes in the risk of default occurring on the loan to which the loan commitment relates.

Depending on the nature of the financial instruments, the assessment of a significant increase in credit risk is performed on either an individual or a collective basis. When the assessment is performed on a collective basis, the financial instruments are grouped based on shared credit risk characteristics, such as past due status and credit risk ratings.

The Group considers a financial asset to be in default when the debtor is unlikely to pay its credit obligations to the Group in full, without recourse by the Group to action such as realising security (if any is held); or the financial asset is more than 90 days past due.

The Group considers a financial asset to be credit-impaired when: (i) the borrower is unlikely to pay its credit obligations to the Group in full, without recourse by the Group to actions such as realising securities collateral, if applicable; or (ii) the financial asset is more than 180 days past due; or (iii) significant financial difficulty of the issuer or the counterparty; or (iv) a breach of contract, such as a default or past due event; or (v) the lender(s) of the counterparty, for economic or contractual reasons relating to the counterparty's financial difficulty, having granted to the counterparty a concession(s) that the lender(s) would not otherwise consider; or (vi) it is becoming probable that the counterparty will enter bankruptcy or other financial reorganisation; or (vii) the disappearance of an active market for that financial asset because of financial difficulties.

ECLs are remeasured at the end of each reporting period to reflect changes in the financial asset's credit risk since initial recognition. Any change in the ECLs is recognised as provision or reversal of loss allowance in profit or loss. The Group recognises provision or reversal of loss allowance for financial assets measured at amortised cost with a corresponding adjustment to their carrying amount through the usage of loss allowance account.

Interest income on credit-impaired financial assets is calculated based on the amortised cost, i.e. the gross carrying amount less loss allowance of the financial assets. For non-credit-impaired financial assets, interest income is calculated based on the gross carrying amount of financial assets.

Write off policy

The Group writes off a financial asset when there is information indicating that the debtor is in severe financial difficulty and there is no realistic prospect of recovery, i.e. when the debtor has been placed under liquidation or has entered into bankruptcy proceedings, or in the case of trade receivables, when the amounts are over one year past due, whichever occurs sooner. Financial assets written off may still be subject to enforcement activities under the Group's recovery procedures, taking into account of legal advice where appropriate. Subsequent recoveries of an asset that was previously written off are recognised as a reversal of impairment in profit or loss in the period in which the recovery occurs.

For the year ended 31 December 2023

4. MATERIAL ACCOUNTING POLICY INFORMATION (Continued)

(p) Financial instruments (Continued)

(iii) Financial liabilities

The Group classifies its financial liabilities, depending on the purpose for which the liabilities were incurred. Financial liabilities at FVTPL are initially measured at fair value and financial liabilities at amortised cost are initially measured at fair value, net of directly attributable costs incurred.

Financial liabilities at amortised cost

Financial liabilities at amortised cost including trade and other payables, amounts due to a joint venture, a related party and directors and bank borrowings are subsequently measured at amortised cost, using the effective interest method. The related interest expenses is recognised in profit or loss.

Gains or losses are recognised in profit or loss when the financial liabilities are derecognised as well as through the amortisation process.

(iv) Effective interest method

The effective interest method is a method of calculating the amortised cost of a financial asset or financial liability and of allocating interest income or interest expenses over the relevant period. The effective interest rate is the rate that exactly discounts estimated future cash receipts or payments through the expected life of the financial asset or liability, or where appropriate, a shorter period.

(v) Equity instruments

Equity instruments issued by the Company are recorded at the proceeds received, net of direct issue costs.

(vi) Derecognition

The Group derecognises a financial asset when the contractual rights to the future cash flows in relation to the financial asset expire or when the financial asset has been transferred and the transfer meets the criteria for derecognition in accordance with HKFRS 9. On derecognition of a financial asset, the difference between the carrying amount of the financial asset and the sum of the consideration received and receivable and the cumulative gain or loss that had been recognised in other comprehensive income and accumulated in equity is recognised in profit or loss when the financial asset is derecognised.

Financial liabilities are derecognised when the obligation specified in the relevant contract is either discharged, cancelled or expired. The difference between the carrying amount of the financial liabilities derecognised and the consideration paid and payable is recognised in profit or loss when the financial liabilities is derecognised.

(vii) Offsetting of financial instruments

Financial assets and financial liabilities are offset and the net amount is reported in the consolidated statement of financial position if there is a currently enforceable legal right to offset the recognised amounts and there is an intention to settle on a net basis, or to realise the assets and settle the liabilities simultaneously.

For the year ended 31 December 2023

4. MATERIAL ACCOUNTING POLICY INFORMATION (Continued) (g) Impairment of assets (other than financial assets)

At the end of each reporting period, the Group reviews the carrying amounts of the following non-financial assets to determine whether there is any indication that those assets have suffered an impairment loss or an impairment loss previously recognised no longer exists or may have decreased:

- property, plant and equipment under cost model;
- intangible assets with definite useful lives;
- right-of-use assets;
- investments in subsidiaries and interests in associates and joint ventures; and
- club debenture

If the recoverable amount, i.e. the greater of the fair value less costs of disposal and value-in-use of an asset is estimated to be less than its carrying amount, the carrying amount of the asset is reduced to its recoverable amount. An impairment loss is recognised as an expense immediately, unless the relevant asset is carried at a revalued amount under another HKFRS, in which case the impairment loss is treated as a revaluation decrease under that HKFRS.

Value-in-use is based on the estimated future cash flows expected to be derived from the asset or cashgenerating unit in Note 4(e) to the consolidated financial statements, discounted to their present value using a pre-tax discount rate that reflects current market assessment of the time value of money and the risks specific to the asset or cash-generating unit. Where an asset does not generate cash inflows largely independent of those from other assets, the recoverable amount is determined for the smallest group of assets that generates cash inflows independently, i.e. a cash-generating unit.

Except for goodwill, where an impairment loss subsequently reverses, the carrying amount of the asset is increased to the revised estimate of its recoverable amount, to the extent that the increased carrying amount does not exceed the carrying amount that would have been determined had no impairment loss been recognised for the asset in the prior years. A reversal of an impairment loss is recognised in profit or loss immediately, unless the relevant asset is carried at a revalued amount under another HKFRS, in which case the reversal of the impairment loss is treated as a revaluation increase under that HKFRS.

For the year ended 31 December 2023

4. MATERIAL ACCOUNTING POLICY INFORMATION (Continued)

(r) Provisions and contingent liabilities

Provisions are recognised for liabilities of uncertain timing or amount when the Group has a legal or constructive obligation arising as a result of a past event, which it is probable to result in an outflow of economic benefits that can be reasonably estimated.

Where it is not probable that an outflow of economic benefits will be required, or the amount cannot be estimated reliably, the obligation is disclosed as a contingent liability, unless the probability of outflow of economic benefits is remote. Possible obligations, the existence of which will only be confirmed by the occurrence or non-occurrence of one or more future events, are also disclosed as contingent liabilities unless the probability of outflow of economic benefits is remote.

(s) Government grants

Government grants are not recognised until there is reasonable assurance that the Group will comply with the conditions attaching to them and that the grants will be received.

Government grants are recognised in profit or loss on a systematic basis over the periods in which the Group recognises as expenses of the related costs for which the grants are intended to compensate.

Government grants that are receivable as compensation for expenses or losses already incurred or for the purpose of giving immediate financial support to the Group with no future related costs are recognised in profit or loss in the period in which they become receivable and are recognised as other income, rather than reducing the related expense.

(t) Related parties

- (a) A person or a close member of that person's family is related to the Group if that person:
 - (i) has control or joint control over the Group;
 - (ii) has significant influence over the Group; or
 - (iii) is a member of key management personnel of the Group or the Company's parent.
- (b) An entity is related to the Group if any of the following conditions apply:
 - (i) The entity and the Group are members of the same group (which means that each parent, subsidiary and fellow subsidiary is related to the others).
 - (ii) One entity is an associate or joint venture of the other entity (or an associate or joint venture of a member of a group of which the other entity is a member).
 - (iii) Both entities are joint ventures of the same third party.
 - (iv) One entity is a joint venture of a third entity and the other entity is an associate of the third entity.

For the year ended 31 December 2023

4. MATERIAL ACCOUNTING POLICY INFORMATION (Continued)

(t) Related parties (Continued)

- (b) (Continued)
 - (v) The entity is a post-employment benefit plan for the benefit of the employees of the Group or an entity related to the Group.
 - (vi) The entity is controlled or jointly-controlled by a person identified in (a).
 - (vii) A person identified in (a)(i) has significant influence over the entity or is a member of key management personnel of the entity (or of a parent of the entity).
 - (viii) The entity, or any member of a group of which it is a part, provides key management personnel services to the Group or to the Company's parent.

Close members of the family of a person are those family members who may be expected to influence, or be influenced by, that person in their dealings with the entity and include: (i) that person's children and spouse or domestic partner; (ii) children of that person's spouse or domestic partner; and (iii) dependents of that person or that person's spouse or domestic partner.

(u) Cash and cash equivalents

Cash and cash equivalents comprise of cash balances, short-term deposits and highly liquid investments with maturities of three months or less from the date of acquisition that are subject to an insignificant risk of changes in their fair value, and are used by the Group in the management of its short-term commitments. For the purpose of the consolidated statement of cash flows that are repayable on demand and that form an integral part of the Group's cash management are included in cash and cash equivalents.

Bank balances held on behalf of customers

The Group maintains trust and segregated accounts with authorised financial institutions to hold clients' deposits arising from normal business transactions. The Group has classified the clients' monies as "bank balances and cash – held on behalf of customers" under the current assets presented in the consolidated statement of financial position as the Group is allowed to retain some or all of the interest income on the clients' monies and recognised the corresponding amount of trade payables to the respective customers under the current liabilities payable to clients on the grounds that it is liable for any loss or misappropriation of clients' monies. Under the Hong Kong Securities and Futures Ordinance (Cap. 571), the Group is not allowed to use the clients' monies to settle its own financial obligations.

(v) Segment reporting

Operating segments are reported in a manner consistent with the internal reporting provided to the chief operating decision-maker (the "**CODM**"). The CODM who is responsible for allocating resources and assessing performance of the operating segments, has been identified as the Executive Directors of the Company that make strategic decisions.

(w) Assets classified as held for sale

Assets are classified as held-for-sale when their carrying amount is to be recovered principally through a sale transaction and a sale is considered highly probable. The investment properties, which are classified as held-for-sale, would continue to be measured in accordance with the policies set out in note 4(h) to the consolidated financial statements.

For the year ended 31 December 2023

5. CRITICAL ACCOUNTING JUDGEMENT AND KEY SOURCES OF ESTIMATION UNCERTAINTY

In the application of the Group's accounting policies, the directors are required to make judgement, estimates and assumptions about the carrying amounts of assets and liabilities that are not readily apparent from other sources. The estimates and associated assumptions are based on historical experience and other factors that are considered to be relevant.

The estimates and underlying assumptions are reviewed on an ongoing basis. Revisions to accounting estimates are recognised in the period in which the estimate is revised if the revision affects only that period or in the period of the revision and future periods if the revision affects both current and future periods.

(a) Critical judgement in applying accounting policies

(i) Classification between investment properties and owner-occupied properties

The Group has developed criteria required management significant judgement and estimation to determine whether a property qualifies as an investment property. According to the accounting policies set out in Notes 4(g) and 4(h) to the consolidated financial statements, investment property is a property held to earn rentals or for capital appreciation or both. Therefore, the management considers whether a property generates cash flows largely independent of the other assets held by the Group. Some properties comprise a portion that is held to earn rentals or for capital appreciation and another portion that is held for use in the production or supply of goods or services or for administrative purposes. If these portions could be sold separately or leased out separately under a finance lease, the Group accounts for the portions separately. If the portions could not be sold separately, the property is an investment property only if an insignificant portion is held-for-use in the production or supply of goods or services to the occupants of properties it holds. The management significant judgement is made on an individual property basis to determine whether ancillary services are significant that a property does not qualify as an investment property. The property is an investment property only if the ancillary services are insignificant to the arrangement as a whole.

At 31 December 2023, the carrying amounts of right-of-use assets and outlet mall buildings of approximately HKD428,258,000 and HKD1,532,925,000 (2022: HKD454,292,000 and HKD1,573,708,000) related to the leasehold land and building interests of outlet malls, where located in Shenyang and Xiamen, the PRC. Regarding the operation models, the concessionaire sales generated is largely dependent on the sales performance of the retail shops located in the outlet malls, which the Group has the power to exercise significant operating and financing decisions on daily operations of the outlet malls. As a result, the directors are in the opinion of the outlet malls are in the nature of owner-occupied properties and should follow the accounting policies as set out in Note 4(g) to the consolidated financial statements.

For the year ended 31 December 2023

5. CRITICAL ACCOUNTING JUDGEMENT AND KEY SOURCES OF ESTIMATION UNCERTAINTY (Continued)

(a) Critical judgement in applying accounting policies (Continued)

(ii) Deferred tax on investment properties

For the purposes of measuring deferred tax liabilities or deferred tax assets arising from investment properties that are measured using the fair value model, the directors have reviewed the Group's investment property portfolios and concluded that the Group's investment properties are held under a business model whose objective is to consume substantially all of the economic benefits embodied in the investment properties over time, rather than through sale. Therefore, in measuring the Group's deferred taxation on investment properties, the directors have determined that the presumption that the carrying amounts of investment properties measured using the fair value model are recovered entirely through sale is rebutted. As at 31 December 2023, the Group has recognised deferred taxes on revaluation of investment properties amounted to approximately HKD62,036,000 (2022: approximately HKD74,756,000).

(b) Key sources of estimation uncertainty

In addition to information disclosed elsewhere in the consolidated financial statements, other key sources of estimation uncertainty that have a significant risk of resulting a material adjustment to the carrying amounts of assets and liabilities within the next financial year are as follows:

(i) Impairment of interests in joint ventures

The management determines whether interests in joint ventures has any impairment indicators with reference to the requirements under HKFRS 11 "Joint Arrangements" ("**HKFRS 11**") and HKAS 36 "Impairment of Assets" involved significant judgement and estimation at the end of each reporting period.

In order to identify the impairment indicators, the management particularly in assessing: (i) whether the carrying amount of the interests can be supported by the recoverable amount, being the higher of fair value less cost of disposal or value-in-use; and (ii) the appropriate key assumptions of inputs to be applied in preparing cash flow projections including whether the projections is discounted by an appropriate rate and projected by an appropriate growth rate. The cash flow projections is therefore used as the value-in-use calculation to estimate the share of future cash flows expected to arise from the business operations held by the joint venture companies with an appropriate discount rate to calculate the share of present value of the interests in joint ventures. The calculation of fair value less cost of disposal of the interests may require the assistance by the independent qualified professional valuer particularly when the joint venture companies and unage an outlet mall located in Anyang, the PRC.

Where the actual cash flows are less than the expected cash flow projections, impairment loss may arise in the profit or loss to the extent when the recoverable amounts exceed the carrying amounts of the interests in joint ventures.

For the year ended 31 December 2023

5. CRITICAL ACCOUNTING JUDGEMENT AND KEY SOURCES OF ESTIMATION UNCERTAINTY (Continued)

(b) Key sources of estimation uncertainty (Continued)

(ii) Useful lives of property, plant and equipment

The management determines the estimated useful lives, residual values and related depreciation expenses for the Group's property, plant and equipment based on the historical experience and expectations of the actual useful lives and residual values of property, plant and equipment with similar nature and functions. The management will revise the depreciation expenses where the useful lives and residual values are different to those previously estimated, or it will write off or write down as if there is any technological obsolescence, changes in market demand or service outputs that has been reduced significantly to abandon or sell the assets.

(iii) Useful lives of intangible assets

According to the past experience, all of intangible assets with indefinite useful lives comprising of the intellectual property right of "PONY" and "SKINS" trademarks, patents and trademarks of healthcare product business, trading rights of securities and trading right of liquor retail business can be renewed indefinitely at little or even no cost and are expected to generate net cash inflow in an indefinite manner.

For "PONY" and "SKINS" trademarks, the management also considers that a relatively significant amount of marketing and promotion support has been spent providing that the trademarks have considerable and stable economic benefits to the Group. The Group has demonstrated its financial ability to protect the legal rights in the absence of any regulatory, economic or competitive factors that may truncate the useful life assessment. However, the management is aware of any changes of strategic decision, not limited to withdrawal of marketing support or weakening of customers' preference may result changes in the assessment of useful lives from indefinite to finite. If an intangible asset is defined as having a finite useful life, annual amortisation expenses will be recognised to reduce both operating profits and the carrying amount of intangible asset.

The useful lives of intangible assets are reviewed at the end of each reporting period to determine whether the indefinite useful life assessment continue to be supportable. If not, the change in the useful life assessment from indefinite to definite is accounted for prospectively from the date of change.

(iv) Impairment of non-financial assets (other than goodwill and intangible assets)

The Group assesses whether there are any indicators of impairment for all categories of non-financial assets at the end of each reporting period. Non-financial assets are tested for impairment when there are indicators that the carrying amounts may not be recoverable. For the purpose of impairment testing, a non-financial asset is allocated to its cash-generating unit. It requires management significant judgement and estimation in the area of impairment testing, particularly in assessing: (i) whether the carrying amount of a non-financial asset can be supported by the recoverable amount, being the higher of fair value less cost of disposal or value-in-use; and (ii) the appropriate key assumptions of inputs to be applied in preparing cash flow projections including whether the projection is discounted by an appropriate rate. The cash flow projections is therefore used as the value-in-use calculation to estimate the future cash flows expected to arise from the cash-generating unit with an appropriate discount rate to calculate the present value of a non-financial asset. The calculation of fair value less cost of disposal of a non-financial asset is based on binding sales transactions or market prices less incremental costs for disposing the asset with reference to market data.

For the year ended 31 December 2023

5. CRITICAL ACCOUNTING JUDGEMENT AND KEY SOURCES OF ESTIMATION UNCERTAINTY (Continued)

(b) Key sources of estimation uncertainty (Continued)

(v) Impairment of goodwill and intangible assets

Goodwill and intangible assets are tested for impairment when indicators exist and irrespective of whether there is any indication of impairment, goodwill is required to be tested annually for impairment. For the purpose of impairment testing, goodwill has been allocated to the cash-generating units operating in financial services and healthcare product businesses.

Determining whether goodwill and intangible assets is impaired requires an estimation an estimation of the recoverable amount of the cash-generating unit to which goodwill or intangible assets has been allocated. For the purpose of impairment testing, goodwill and intangible assets are allocated to their respective cash-generating units. The assessment of recoverable amounts required management's significant judgement and high level of estimation uncertainty, including long-term growth rates, gross profit margins and discount rates.

The management has also taken into account of past performance, future market development, exit prices, marketing costs and related economic parameters affecting the goodwill and intangible assets when preparing cash flow projections. The significant judgement and high level of estimation uncertainty are involved in the assessment of recoverable amounts. These significant assumptions and estimation reflect the management best understanding and prediction to the business but involve inherent uncertainty outside the control by the management.

(vi) Fair value measurement of properties and financial instruments

For the leasehold land and buildings, outlet mall buildings, investment properties and unlisted investment are carried at fair at the end of each reporting period. In determining the fair value, the valuers use the most relevant valuation techniques involving certain estimates of market conditions and utilisation of market observable inputs and data as far as possible. The key inputs used in the fair value measurement are categorised into different levels based on how observable of the key inputs used in the valuation techniques are: (i) Level 1: Quoted prices in active markets for identical items (unadjusted); (ii) Level 2: Observable direct or indirect inputs other than Level 1 inputs; and (iii) Level 3: Unobservable inputs (i.e. not derived from market data). The classification of an item into the above levels is based on the lowest level of the key inputs used that has a significant effect on the fair value measurement. Transfer of items between levels are recognised in the period as they occur. Changes to key assumptions and inputs used in the valuation techniques would result in changes in the fair and the corresponding adjustments to the amount of gain or loss are reported in profit or loss or other comprehensive income respectively.

The significant judgement and high level of estimation uncertainty involved in the valuation of these assets. Information of the valuation techniques and key inputs used in determining the fair value of properties and financial instruments are set out in Notes 14, 15 and 38(c) to the consolidated financial statements.

For the year ended 31 December 2023

5. CRITICAL ACCOUNTING JUDGEMENT AND KEY SOURCES OF ESTIMATION UNCERTAINTY (Continued)

(b) Key sources of estimation uncertainty (Continued)

(vii) Provision of allowance of inventories

At the end of each reporting period, the management reviews the inventories ageing analysis and provides allowance for slow-moving and obsolete inventory items which are identified as no longer suitable for consumption and saleable. Management significant judgement and estimation is required in determining such allowance. If there is any condition which have an impact on the net realisable value of inventories to be deteriorated, additional allowance of inventories may be required. The management estimates the net realisable value based on the latest invoice amounts and current market conditions on similar inventories. When the actual outcome is different from the original estimation, such difference will impact the provision of allowance to be recognised or reversed in the period when such estimation is changed.

(viii) ECL assessment of financial assets measured at amortised cost

The management measures loss allowance of financial assets measured at amortised cost based on 12-months or lifetime ECL assessment. For trade receivables, the loss allowance using HKFRS 9 simplified approach is calculated by lifetime ECL assessment. For other financial assets (including loan commitments issued), the loss allowance is calculated by 12-month ECL assessment. However, when there has been a significant increase in credit risk since initial recognition, the loss allowance will be calculated by lifetime ECL assessment.

When determining whether the credit risk of a financial asset (including a loan commitment) has increased significantly since initial recognition and when estimating the loss allowance, it involves management significant judgement and high level of estimation uncertainty for the management to consider reasonable and supportable information that is relevant and available without undue costs or effort. This includes key assumptions such as probability of default rates, expected recovery rates in the event of loss-given default and forward-looking information specific to the debtors and the macroeconomic environment where the debtors are located.

In order to determine the most appropriate ECL models in estimating the loss allowance, the significant judgement and high level of estimation uncertainty are involved in the ECL calculations. The management identifies appropriate key drivers of credit risks as well as future movement of different economic drivers and how these drivers affect each other in the contractual period of the financial assets. When the actual outcome is different from the original estimation, such difference will impact the loss allowance to be recognised or reversed in the period when such estimation is changed.

For the year ended 31 December 2023

5. CRITICAL ACCOUNTING JUDGEMENT AND KEY SOURCES OF ESTIMATION UNCERTAINTY (Continued)

(b) Key sources of estimation uncertainty (Continued)

(ix) Estimation of income taxes and deferred taxes

The Group is subject to taxation exposures mainly in Hong Kong, the PRC and foreign tax jurisdictions. Management significant judgement and estimation is required in determining the anticipated amounts of provisions of taxes and the timing of the related payments. There is a certain extent of transactions and calculations for which the ultimate tax determination is uncertain arising from the ordinary course of business. The Group recognises provisions of taxes only to the extent for the anticipated tax amounts based on prevailing tax regulations and the best estimates whether additional taxes to be due particularly on uncertain tax items. Where the final tax outcome of these matters is different from the tax amounts that were initially recorded, such differences will impact on the provisions of taxes in the period when such determination is made.

Providing that the Group recognised deferred tax assets related to unused tax losses to the extent that it is probable that future taxable profits will be available against which the unused tax losses can be utilised in accordance with business plans and budgets formed in the prior years. Management significant judgement and estimation is required to determine an appropriate amount of deferred tax assets to be recognised based on the likelihood of timing and level of future taxable profits to be generated, together with the consideration of future tax planning strategies. Where the expectation is different from the original estimation, such differences will impact the recognition of deferred tax assets in the period when such estimation is changed.

6. SEGMENT INFORMATION

In accordance with the Group's internal financial reporting process to both directors and key management personnel of the Company (together the "**Chief Operating Decision Maker**"), the Group's operating segments are broadly classified into different reportable segments based on the categories of products or services provided in different geographical locations with reference to the requirements under HKFRS 8 "Operating Segments" ("**HKFRS 8**").

The classification of reportable segments is determined by the Chief Operating Decision Maker to monitor the results individually for the purpose of making decisions of resources allocation and performance assessment of the reportable segments. Financial information of the reportable segments is disaggregated into segment revenue and results, segment assets, segment liabilities, other segment information, geographical information and information about major customers, which is regularly provided to the Chief Operating Decision Maker to serve the above purpose.

A summary of the reportable segments under HKFRS 8 is classified as follows:

- Branding: (i) development and management of "SKINS" trademarks; (ii) sourcing, manufacturing and trading of healthcare products in Hong Kong; and (iii) distribution of Japanese wine;
- Retailing: (i) management and operation of outlet malls and (ii) property investment and holding; and
- Financial services: provisions of securities brokerage, margin financing, money lending, underwriting and placing of listed securities and financial consultancy services.

For the year ended 31 December 2023

6. SEGMENT INFORMATION (Continued)

(a) Segment revenue and results (Business segment)

The following table provides an analysis of the reportable segment revenue and reportable segment (loss)/profit of different reportable segments recognised during the year:

For the year ended 31 December 2023

	Continuing operations				
	Branding HKD'000	Retailing HKD'000 <i>(Note)</i>	Financial services HKD'000	Inter- segment elimination HKD'000	Consolidated HKD'000
Revenue from external customers Inter-segment revenue*	61,123 74	223,850 5,441	19,752 -	- (5,515)	304,725
Reportable segment revenue	61,197	229,291	19,752	(5,515)	304,725
Reportable segment loss	(39,394)	(81,417)	(22,008)	-	(142,819)
Reconciliation: Interest income Central administrative expenses Share of results of joint ventures Share of results of associates					6,692 (83,754) 6,764 (306)
Loss before income tax expense					(213,423)

Note:

Revenue from commission income from concessionaire sales included in retailing segment is analysed as follows:

Gross revenue from concessionaire sales	1,068,280
Commission income from concessionaire sales	166,513

For the year ended 31 December 2023

6. SEGMENT INFORMATION (Continued)

(a) Segment revenue and results (Business segment) (Continued) For the year ended 31 December 2022

		Cont	inuing operation	IS	
	Branding HKD'000	Retailing HKD'000 <i>(Note)</i>	Financial services HKD'000	Inter- segment elimination HKD'000	Consolidated HKD'000
Revenue from external customers Inter-segment revenue*	59,901 11	197,330 4,114	21,922	- (4,125)	279,153
Reportable segment revenue	59,912	201,444	21,922	(4,125)	279,153
Reportable segment profit/(loss)	108,963	(49,123)	(10,292)		49,548
Reconciliation: Interest income Central administrative expenses Fair value loss on financial assets at fair value					2,323 (55,335)
through profit or loss Share of results of joint ventures Share of results of associates Impairment loss on amount due from an associate					(85,420) 2,602 (272)
Loss before income tax expense					(979) (87,533)

Note:

Revenue from commission income from concessionaire sales included in retailing segment is analysed as follows:

Gross revenue from concessionaire sales	870,941
Commission income from concessionaire sales	131,276

* Inter-segment revenue transactions are priced with reference to prices charged to external parties for similar orders based on similar terms and conditions of sales agreements entered.

The accounting policies across different reportable segments are the same as the Group's accounting policies. The segment results is evaluated based on different reportable segment profit/(loss), which is a common measure of profit or loss incurred in different reportable segments, with the adjustments of profit/(loss) before income tax expense. The adjusted profit/(loss) before income tax expense of each reportable segment is measured consistently with the Group's loss before income tax expense except for the corporate income and expenses, including interest income, central administrative expenses, fair value loss on certain financial assets at fair value through profit or loss, share of results of joint ventures and associates and impairment loss on amount due from an associate which are managed by the headquarter for daily monitoring of working capital purpose.

For the year ended 31 December 2023

6. SEGMENT INFORMATION (Continued)

(b) Segment revenue and results (Disaggregation of revenue)

The following table provides an analysis of reportable segment revenue recognised during the year is disaggregated by primary geographical markets, major products and services lines and timing of revenue recognition. The following table also includes a reconciliation of disaggregated revenue of different reportable segments recognised during the year, mainly into two categories: (i) revenue from contracts with customers within the scope of HKFRS 15; and (ii) revenue from other sources not within the scope of HKFRS 15:

For the year ended 31 December 2023

Revenue from contracts with customers within the scope of HKFRS 15

	Continuing operations						
			Financial				
	Branding	Retailing	services	Consolidated			
	HKD'000	HKD'000	HKD'000	HKD'000			
Primary geographical markets:							
The PRC	8,421	167,029	_	175,450			
Hong Kong (Place of domicile)	24,301	25	4,001	28,327			
United States of America	4,443		-	4,443			
Other Asian countries (Note)	8,123	_	-	8,123			
Others (Note)	15,835	-	-	15,835			
Total	61,123	167,054	4,001	232,178			
Major products and services:							
Sales of goods	58,643	25	-	58,668			
Commission income from							
concessionaire sales	_	166,513	-	166,513			
Royalty income	2,473	-	-	2,473			
Securities brokerage commission	-	-	1,021	1,021			
Financial consultancy income	Ξ.		2,980	2,980			
Other services income	7	516	-	523			
Total	61,123	167,054	4,001	232,178			
Timing of revenue recognition:							
At a point in time	58,643	25	1,021	59,689			
Transferred over time	2,480	167,029	2,980	172,489			
Total	61,123	167,054	4,001	232,178			

For the year ended 31 December 2023

6. SEGMENT INFORMATION (Continued)

(b) Segment revenue and results (Disaggregation of revenue) (Continued)

For the year ended 31 December 2023 (Continued)

Revenue from other sources not within the scope of HKFRS 15

	Continuing operations					
			Financial			
	Branding	Retailing	services	Consolidated		
	HKD'000	HKD'000	HKD'000	HKD'000		
Primary geographical markets:						
The PRC	_	49,563	_	49,563		
Hong Kong (Place of domicile)	-	7,233	15,751	22,984		
Total	-	56,796	15,751	72,547		
Major products and services:						
Rental income	_	56,796	_	56,796		
Interest income	-		15,751	15,751		
Total	-	56,796	15,751	72,547		

For the year ended 31 December 2023

6. SEGMENT INFORMATION (Continued)

(b) Segment revenue and results (Disaggregation of revenue) (Continued)

For the year ended 31 December 2022

Revenue from contracts with customers within the scope of HKFRS 15

	Continuing operations						
	Financial						
	Branding	Retailing	services	Consolidated			
	HKD'000	HKD'000	HKD'000	HKD'000			
Primary geographical markets:							
The PRC	9,879	131,664	_	141,543			
Hong Kong (Place of domicile)	13,251	-	3,742	16,993			
United States of America	8,405	_	_	8,405			
Other Asian countries (Note)	12,350	-	_	12,350			
Others (Note)	16,016	_		16,016			
Total	59,901	131,664	3,742	195,307			
Major products and services:							
Sales of goods	57,932	_	_	57,932			
Commission income from							
concessionaire sales	_	131,276	_	131,276			
Royalty income	1,531	_	_	1,531			
Securities brokerage commission	_	_	2,798	2,798			
Financial consultancy income	-	-	944	944			
Other services income	438	388	_	826			
Total	59,901	131,664	3,742	195,307			
Timing of volume vocognition.							
Timing of revenue recognition:	E7 000		0 709	(0.700			
At a point in time Transferred over time	57,932 1,969	121 ((4	2,798 944	60,730			
	1,707	131,664	744	134,577			
Total	59,901	131,664	3,742	195,307			

For the year ended 31 December 2023

6. SEGMENT INFORMATION (Continued)

(b) Segment revenue and results (Disaggregation of revenue) (Continued)

For the year ended 31 December 2022 (Continued)

Revenue from other sources not within the scope of HKFRS 15

		Continuing operations					
		Financial					
	Branding	Retailing	services	Consolidated			
	HKD'000	HKD'000	HKD'000	HKD'000			
Primary geographical markets:							
The PRC	_	58,433	-	58,433			
Hong Kong (Place of domicile)	_	7,233	18,180	25,413			
Total	-	65,666	18,180	83,846			
Major products and services:							
Rental income	_	65,666	_	65,666			
Interest income	_	_	18,180	18,180			
Total	-	65,666	18,180	83,846			

Note: The geographical information for the revenue attributed to each country recognised during the year is not available as the associated costs to capture such information would be excessive.

For the year ended 31 December 2023

6. SEGMENT INFORMATION (Continued)

(c) Segment assets

The following table provides an analysis of reportable segment assets of different reportable segments recognised as at 31 December 2023 and 2022:

	2023 HKD'000	2022 HKD'000
Branding	315,515	276,120
Retailing	3,135,617	3,860,713
Financial services	377,176	442,417
Total reportable segment assets	3,828,308	4,579,250
Unallocated	293,367	297,337
Assets classified as held for sale	759,765	261,500
Consolidated total assets	4,881,440	5,138,087

The segment assets is evaluated based on different reportable segment assets, which is a common measure of assets held by different reportable segments. The consolidated total assets are allocated to different reportable segments which are measured consistently with the Group's assets except for the corporate assets held by headquarter or inactive subsidiaries, including interests in joint ventures, interests in associates, deferred tax assets, club debenture, amounts due from a related party, joint ventures and an associate, restricted bank deposits, bank balances and cash and assets classified as held for sale.

For the year ended 31 December 2023

6. SEGMENT INFORMATION (Continued)

(d) Segment liabilities

The following table provides an analysis of reportable segment liabilities of different reportable segments recognised as at 31 December 2023 and 2022:

	2023 HKD'000	2022 HKD'000
Branding	53,714	37,693
Retailing	448,280	390,112
Financial services	25,576	29,103
Total reportable segment liabilities	527,570	456,908
Unallocated	1,814,572	1,835,585
Consolidated total liabilities	2,342,142	2,292,493

The segment liabilities is evaluated based on different reportable segment liabilities, which is a common measure of liabilities held by different reportable segments. The consolidated total liabilities are allocated to different reportable segments which are measured consistently with the Group's liabilities except for the corporate liabilities held by headquarter or inactive subsidiaries, including amounts due to a related party, directors and a joint venture, bank borrowings, tax payable, deferred tax liabilities and dividend payable.

For the year ended 31 December 2023

6. **SEGMENT INFORMATION** (Continued)

(e) Other segment information

For the year ended 31 December 2023

		Cont	tinuing operati	ons	
	Branding	Retailing	Financial services	Corporate and other unallocated	Consolidated
	HKD'000	HKD'000	HKD'000	HKD'000	HKD'000
Amounts included in the measures of segment results, segment assets and segment liabilities:					
Capital expenditure (Note)	49,897	3,024	3	-	52,924
Depreciation of property, plant and equipment	1,686	73,400	1,635	-	76,721
Depreciation of right-of-use assets	293	13,874	_	-	14,167
Amortisation of intangible assets	2,007	-	-	-	2,007
Loss on revaluation of property, plant and					
equipment	-	2,225	-	-	2,225
Write off of property, plant and equipment	104	9	-	-	113
Decrease in fair value of investment properties	-	65,041	-	-	65,041
Fair value loss on financial assets at fair value					
through profit or loss	-	-	23,724	-	23,724
Impairment loss on financial assets	1,497	3,784	1,252	-	6,533
Provision of allowance of inventories	6,709	-	-	-	6,709
Dividend income	-	-	(69)	-	(69)
Interest income	-	-	(15,751)	(6,692)	(22,443)
Interest expenses	1,298	102,702	-	-	104,000

For the year ended 31 December 2023

6. SEGMENT INFORMATION (Continued)

(e) Other segment information (Continued)

For the year ended 31 December 2022

	Continuing operations					
—				Corporate		
			Financial	and other		
	Branding	Retailing	services	unallocated	Consolidated	
	HKD'000	HKD'000	HKD'000	HKD'000	HKD'000	
Amounts included in the measures of segment results, segment assets and segment liabilities:						
Capital expenditure (Note)	21,385	58,416	35	_	79,836	
Depreciation of property, plant and equipment	935	75,939	1,638	-	78,512	
Depreciation of right-of-use assets	405	14,691	_	_	15,096	
Amortisation of intangible assets	2,007	_	_	_	2,007	
Gain on disposal of intangible assets	(144,269)	_	_	_	(144,269)	
Write off of property, plant and equipment	-	4	_	_	4	
Decrease in fair value of investment properties	-	7,023	-	_	7,023	
Fair value loss on financial assets at fair value						
through profit or loss	-	-	17,412	85,420	102,832	
Impairment loss on financial assets	(105)	431	340	_	666	
Bad debts written off	187	453	-	_	640	
Write off of obsolete inventories	22	_	_	_	22	
Reversal of allowance of inventories	(12,935)	-	-	_	(12,935)	
Dividend income	_	_	(55)	_	(55)	
Interest income	_	_	(18,180)	(2,323)	(20,503)	
Interest expenses	30	74,796	5	-	74,831	

Note: Capital expenditure including purchases of property, plant and equipment and construction costs of outlet malls located in Shenyang and Xiamen, the PRC.

For the year ended 31 December 2023

6. SEGMENT INFORMATION (Continued)

(f) Geographical information

The following table provides an analysis of revenue from external customers by geographical locations based on the services locations or delivery destinations and non-current assets by geographical locations based on the physical locations of the assets operated ("**Specified non-current assets**"):

	Continuing	operations		
	Revenue from external customers		Specified non-current assets (Note)	
	2023	2022	2023	2022
	HKD'000	HKD'000	HKD'000	HKD'000
The PRC	225,013	199,976	2,682,971	3,353,718
Hong Kong (Place of domicile)	51,311	42,406	444,441	512,204
United States of America	4,443	8,405	42,091	42,091
Other Asian countries	8,123	12,350	72,483	26,162
Others	15,835	16,016	46,153	46,304
Total	304,725	279,153	3,288,139	3,980,479

Note: Non-current assets located in different geographical locations excluding deferred tax assets and restricted bank deposits which are located across different geographical locations and the costs of capturing such information will be excessive.

(g) Information about major customers

No revenue from transactions with a single external customer, in aggregate, representing 10% or more of the Group's total revenue for the year ended 31 December 2023 and 2022.

For the year ended 31 December 2023

7. REVENUE

Revenue from external customers including net invoiced amounts of goods sold, commission income from concessionaire sales, royalty income, securities brokerage commission, financial consultancy income, other services income, rental income and interest income. The amounts of each significant categories of revenue recognised during the year are disaggregated as follows:

	2023 HKD'000	2022 HKD'000
Continuing encretions		
Continuing operations Revenue from contracts with customers within the scope of HKFRS 15:		
Sales of goods	58,668	57,932
Commission income from concessionaire sales	166,513	131,276
Royalty income	2,473	1,531
Securities brokerage commission	1,021	2,798
Financial consultancy income	2,980	944
Other services income	523	826
	232,178	195,307
Revenue from other sources not within the scope of HKFRS 15:		
Rental income	56,796	65,666
Interest income	15,751	18,180
	72,547	83,846
Total	304,725	279,153
Discontinued operation		
Revenue from contracts with customers within the scope of HKFRS 15:		F0 704
Sales of goods	-	58,784

All contracts with customers within the scope of HKFRS 15 are for periods of one year or less. As permitted under HKFRS 15, the transaction price allocated to these unsatisfied contracts is not disclosed.

For the year ended 31 December 2023

8. FINANCE COSTS

An analysis of finance costs recognised during the year is as follows:

	2023 HKD'000	2022 HKD'000
Continuing operations		
Interest expenses on bank borrowings	89,076	61,426
Interest expenses on bank overdrafts	1	5
Interest expenses on lease liabilities	12,790	13,400
Interest expenses on amounts due to directors	2,133	
	104,000	74,831
Discontinued encretion		
Discontinued operation		_
Interest expenses on loan from non-controlling interests	-	7

For the year ended 31 December 2023

9. INCOME TAX EXPENSE

The amount of income tax expense recognised in the consolidated statement of profit or loss during the year is as follows:

	Continuing	operations	Discontinued operation		Total	
	2023	2022	2023	2022	2023	2022
	HKD'000	HKD'000	HKD'000	HKD'000	HKD'000	HKD'000
• •						
Current tax:						
Hong Kong – Profits Tax						
– Provision for the year	(495)	(520)	_	_	(495)	(520)
– Under provision in respect of prior years	(475)	(320)	_	_	(475)	(320)
	(170)	(00)			(170)	(00)
	(670)	(550)	_	_	(670)	(550)
The PRC and other jurisdictions						
– PRC Enterprise Income Tax						
– Provision for the year	(3,106)	(3,469)	-	-	(3,106)	(3,469)
– (Under)/over provision in respect of prior		(0)		4.050		4.040
years	-	(9)	-	1,258	-	1,249
		(0.170)		4.050	(0.404)	(0.000)
	(3,106)	(3,478)	-	1,258	(3,106)	(2,220)
– Foreign Tax						
– Provision for the year	(62)	(171)	_	_	(62)	(171)
– Over provision in respect of prior years	103	72	-	_	103	72
	41	(99)	_	-	41	(99)
Deferred tax: (Note 29)		. ,				
Hong Kong and the PRC						
– Profits Tax and PRC Enterprise Income Tax						
– Reversal/(provision) for the year	3,192	(1,058)	-	-	3,192	(1,058)
Income tax (expense)/credit	(543)	(5,185)	-	1,258	(543)	(3,927)

For the year ended 31 December 2023

9. INCOME TAX EXPENSE (Continued) Hong Kong Profits Tax

The provision for Hong Kong Profits Tax was calculated by applying the statutory tax rate of 16.5% on the estimated taxable profits arising in Hong Kong for both current and prior year. According to the definition of "connected entity" under the Two-tiered Profits Tax Regime, the management has elected one of the Company's subsidiaries to apply for the two-tiered profits tax rates to calculate the provision for Hong Kong Profits Tax for both current and prior year in the following manner.

For this elected subsidiary, the first HKD2,000,000 of the estimated taxable profits arising in Hong Kong was taxed at 8.25% and the remaining estimated taxable profits was taxed at 16.5%. The provision for Hong Kong Profits Tax for this elected subsidiary was calculated on the same basis for the prior year.

PRC Enterprise Income Tax

All of the group entities operating in the PRC were calculated by applying the statutory tax rate of 25% on the estimated taxable profits arising in the PRC for both current and prior year, except for one of the Company's subsidiary incorporated in Hong Kong engaged in the property investment business in the PRC, which is subject to the withholding tax rate of 10% on its gross rental income, net of value-added tax, earned in the PRC for both current and prior year, based on the existing tax legislation, interpretation and practices in respect thereof.

Up to the date of approval and authorisation for issuance of the consolidated financial statements, the above subsidiary engaged in the property investment business in the PRC has not filed any tax returns for reporting its PRC Enterprise Income Tax in respect of its rental income earned in the PRC. The PRC tax authority has the right to levy penalty for any late filing of tax returns. The amount of such potential penalty cannot be reliably estimated as the range of which is wide. However, for all newly signed tenancy agreements between the Group and the tenants since the financial year of 2016, a new clause has been added in the agreements to require the tenants to pay the PRC Enterprise Income Tax based on 10% of its gross rental income, net of value-added tax, earned in the PRC on behalf of the Group, based on the existing tax legislation, interpretation and practices in respect thereof. According to the management experience and the above measures adopted, the amount of such potential penalty, if any, will not be material to the consolidated financial statements. In addition, pursuant to the signed sales and purchase agreement in respect of the acquisition of the above subsidiary in the financial year of 2014, both of the vendor and the guarantor have undertaken to indemnify the Group for any tax liability arising from the late filing of tax returns prior to the completion date of the acquisition.

Foreign tax

Taxation arising in other jurisdictions was calculated by applying the statutory tax rates that were expected to be applicable in the relevant jurisdictions, where those overseas subsidiaries operate, on the estimated taxable profits for both current and prior year.

For the year ended 31 December 2023

9. INCOME TAX EXPENSE (Continued)

The amount of income tax expense recognised during the year can be reconciled to (loss)/profit before income tax expense in the consolidated statement of profit or loss as follows:

	2023 HKD'000	2022 HKD'000
(Loss)/profit before income tax expense		
- Continuing operations	(213,423)	(87,533)
– Discontinued operation	-	2,119
	(213,423)	(85,414)
Tax credit calculated at the statutory tax rate	35,215	14,093
Tax effect of expenses not deductible for tax purpose	(17,501)	(29,409)
Tax effect of revenue not taxable for tax purpose	4,551	36,894
Tax effect of share of results of joint ventures	1,116	430
Tax effect of share of results of associates	(51)	(45)
Tax effect of tax losses not recognised	(38,647)	(41,621)
Tax effect of deductible temporary difference not recognised	(1,003)	(385)
Tax effect of utilisation of tax losses previously not recognised	11,821	9,486
Effect of different tax rates of subsidiaries operating in other jurisdictions	4,028	5,339
(Under)/over provision in respect of prior years	(72)	1,291
A second s	·/	
Income tax expense	(543)	(3,927)

In addition to the amount charged to the profit or loss, deferred tax liability relating to deferred tax charge arising on revaluation of properties of approximately HKD10,060,000 (2022: HKD8,283,000) has been charged to other comprehensive income during the year as set out in Note 29 to the consolidated financial statements.

For the year ended 31 December 2023

10. LOSS FOR THE YEAR

(a) Other income and gains

	2023 HKD'000	2022 HKD'000
Continuing operations		
Dividend income	69	55
Gain on disposal of intangible assets (Note (i))	07	144,269
Interest income	6,692	2,323
Government grants (<i>Note (ii)</i>)	3,142	8,306
Reimbursement income of operating outlet malls	13,098	13,362
Others	3,611	5,772
	3,011	5,772
	26,612	174,087
Discontinued operation		
Interest income	_	14
Government grants	_	155
Others	-	39
	-	208

Notes:

- (i) On 6 May 2022, the Group sold the intangible assets held by the Group related to the "PONY" trademark. The total consideration for the disposal was HKD218,400,000 (equivalent to approximately USD28,000,000) and the gain on disposal of approximately HKD144,269,000 was recognised in profit or loss.
- (ii) For the year ended 31 December 2023 and 2022, government grants were received from the PRC local authorities which provide financial support on the retailing business in the PRC. In addition, the Group received financial support from the Japan local authorities in 2023 in respect of the Sake business in Japan. There was no unfulfilled condition to receive both government grants at the end of reporting period.

For the year ended 31 December 2023

10. LOSS FOR THE YEAR (Continued) (b) Other expenses

	2023 HKD'000	2022 HKD'000
Continuing operations		
Bad debts written off	_	640
Loss on revaluation of property, plant and equipment	2,225	-
Loss on disposal of interests in joint ventures	996	1,907
Write off of property, plant and equipment	113	4
Penalty expense	17	249
Others	118	125
	3,469	2,925

For the year ended 31 December 2023

10. LOSS FOR THE YEAR (Continued)

(c) Loss for the year is arrived at:

	2023 HKD'000	2022 HKD'000
Continuing operations		
After charging:		
Directors' emoluments (<i>Note 11(a</i>))	7,203	7,202
Employees' costs (excluding directors' emoluments) comprise:	7,203	7,202
- Salaries	54,819	57,681
– Welfare and other expenses	1,914	2,043
 Contributions to defined contribution retirement plans 	7,656	8,942
	7,000	0,742
	71,592	75,868
Auditor's remuneration	2,100	2,100
Amortisation of intangible assets	2,007	2,007
Cost of inventories recognised as expenses	29,128	27,484
Depreciation of property, plant and equipment	76,721	78,512
Depreciation of right-of-use assets	14,167	15,096
Decrease in fair value of investment properties	65,041	7,023
Write off of obsolete inventories	-	22
Provision of allowance of inventories (Note (i))	6,709	-
Bad debts written off	-	640
Short-term leases expenses	3,111	4,875
After crediting:		
Reversal of allowance of inventories (Note (i))	-	(12,935)
Gross rental income from investment properties	(56,796)	(65,666)
Less: Direct operating expenses related to:		
– Investment properties that generate rental income	13,605	15,580
 Investment properties that did not generate rental income 	96	87
	(43,095)	(49,999)

For the year ended 31 December 2023

10. LOSS FOR THE YEAR (Continued)

(c) Loss for the year is arrived at: (Continued)

	2023 HKD'000	2022 HKD'000
Interest income from:		
– Bank deposits	(2,204)	(977)
– Loans receivable and advances to customers in margin financing	(15,751)	(18,180)
– Others	(4,488)	(1,346)
Dividend income	(69)	(55)
Reimbursement income of operating outlet malls	(13,098)	(13,362)
Discontinued operation		
Employees' costs (excluding directors' emoluments) comprise:		
– Salaries	_	4,343
– Welfare and other expenses	_	37
- Contributions to defined contribution retirement plans	-	1,154
	-	5,534
Cost of inventorios recognized as evenences		21.175
Cost of inventories recognised as expenses	-	31,165
Depreciation of property, plant and equipment Write off of obsolete inventories	-	452 850
	-	
Provision of allowance for inventories	_	231
Short-term leases expenses Interest income from bank deposits	-	3,093 (14)
		(14)

Note:

(i) The provision/(reversal) of allowance of inventories arising from decrease/(increase) in net realisable value caused by the decrease/ (increase) in estimated scrap value.

For the year ended 31 December 2023

10. LOSS FOR THE YEAR (Continued)

(d) Discontinued operation

On 7 January 2022, Tian Feng (Shanghai) Apparel and Accessory Trading Co., Ltd.* (添峯(上海)服飾貿易有限 公司, a wholly owned subsidiary of the Company) ("**Tian Feng (Shanghai)**"), the Company, Descente, Ltd (the "**Purchaser**") and Shanghai Descente Commercial Co., Ltd entered into the share purchase agreement, pursuant to which Tian Feng (Shanghai) has conditionally agreed to sell, and the Purchaser has conditionally agreed to purchase, the entire 70% of the equity interests in the registered capital of Arena Shanghai industrial Co., Limited ("**Arena Shanghai**"), which was principally engaged in branding, retailing and provisions of sourcing services for "arena" swimwear and accessories in the PRC.

The disposal was completed on 27 June 2022, the date on which the control of Arena Shanghai was passed to the acquirer.

Details of the above transaction were disclosed in the Company's announcements and circular dated 7 January 2022, 27 January 2022, 24 February 2022, 28 April 2022 and 27 June 2022 respectively.

		From 1 January to 27 June 2022
	Notes	HKD'000
Discontinued operation		
Discontinued operation Revenue	7	58,784
Cost of sales	,	(31,165)
Gross profit		27,619
Other income and gains	10(a)	208
Distribution and selling expenses		(23,155)
Administrative expenses Depreciation expenses		(2,094) (452)
Finance costs	8	(452)
Profit before income tax expense from discontinued operation		2,119
Income tax credit	9	1,258
Profit after tax		3,377
Gain on disposal of a subsidiary	46	380
Profit for the year from discontinued operation		3,757
Profit for the year attributable to:		
Owners of the Company		4,114
Non-controlling interests		(357)
		3,757
Operating cash flows		2,749
Investing cash flows		(357)
Financing cash flows		(3,690)
		(1,298)

For the year ended 31 December 2023

10. LOSS FOR THE YEAR (Continued)

(d) **Discontinued operation** (Continued)

The carrying amounts of the assets and liabilities of Arena Shanghai at the date of disposal are disclosed in Note 46 to the consolidated financial statements.

A gain of approximately HK\$380,000 arose for the year ended 31 December 2022 on the disposal of Arena Shanghai, being the proceeds of disposal less the carrying amount of the subsidiary group's net assets and associated transaction costs. No tax charge or credit arose from the disposal.

11. DIRECTORS' AND EMPLOYEES' EMOLUMENTS

(a) Directors' and Chief Executive's emoluments

Directors' and Chief Executive's emoluments paid or payable by the Group during the year is disclosed as follows:

For the year ended 31 December 2023

	Executive Directors			Indeper	kecutive		
	Cheng Tun Nei HKD'000 (Note a)	Chan Kar Lee Gary HKD'000	Lee Cheung Ming HKD'000	Shum Pui Kay HKD'000	Wah Wang Kei Jackie HKD'000	Chow Yu Chun Alexander HKD'000	Total HKD'000
Directors' fees Other emoluments:	-	-	-	168	170	170	508
Salaries, welfare and other expenses	2,400	1,980	1,794	-	-	-	6,174
Discretionary bonus (<i>Note b</i>) Contributions to defined contribution	200	165	120	-	-	-	485
retirement plans	18	-	18	-	-	-	36
Total emoluments	2,618	2,145	1,932	168	170	170	7,203

For the year ended 31 December 2023

11. DIRECTORS' AND EMPLOYEES' EMOLUMENTS (Continued)

(a) Directors' and Chief Executive's emoluments (Continued)

For the year ended 31 December 2022

	Evo	ecutive Director	(C	Indepe			
	EXE						
		Chan	Lee		Wah	Chow	
	Cheng	Kar Lee	Cheung	Shum	Wang Kei	Yu Chun	
	Tun Nei	Gary	Ming	Pui Kay	Jackie	Alexander	Total
	HKD'000	HKD'000	HKD'000	HKD'000	HKD'000	HKD'000	HKD'000
	(Note a)	(Note a)					
Directors' fees	_	-	-	160	170	170	500
Other emoluments:							
Salaries, welfare and other expenses	2,400	1,980	1,801	-	-	-	6,181
Discretionary bonus (Note b)	200	165	120	-	-	-	485
Contributions to defined contribution							
retirement plans	18	-	18	_	-	-	36
Total emoluments	2,618	2,145	1,939	160	170	170	7,202

Notes:

(a) Mr. Cheng Tun Nei acts as Chairman and Chief Executive Officer of the Company.

(b) The distribution amounts of discretionary bonus was determined based on the individual's performance during the year after the review and approval from the remuneration committee of the Company.

No actual or accrued compensation was recognised for any loss of office as a director in connection with the management of affairs towards the Group for both current and prior year.

No actual or accrued payment to any of the director in respect of an inducement to accept office as the director or paid as the consideration to any third parties for making available of directors' services for both current and prior year.

No loans, quasi-loans and other dealing arrangements in favour of the directors, controlled bodies corporate by or connected entities with any of the directors at 31 December 2023 and 2022.

Except for the contributions to defined contribution retirement plans, no other retirement benefits was paid or payable to and received or receivable by the directors for the management of affairs towards the Group. None of the director was waived for emoluments for both current and prior year.

Salaries, welfare and other expenses paid or payable to the Executive Directors of the Company is general emoluments in respect of their services rendered in connection with the management of affairs towards the Group.

For the year ended 31 December 2023

11. DIRECTORS' AND EMPLOYEES' EMOLUMENTS (Continued)

(b) Employees' emoluments

Among the five individuals of the Group with the highest emoluments during the year, which included the Chief Executive Officer and two directors (2022: the Chief Executive Officer and two directors) of the Company. Their emoluments are disclosed in Note 11(a) to the consolidated financial statements. The emoluments of the remaining two (2022: two) individuals during the year is disclosed as follows:

	2023 HKD'000	2022 HKD'000
Salaries, welfare and other expenses Contributions to defined contribution retirement plans	1,980 44	2,890 418
	2,024	3,308

The aggregate of the emoluments in respect of the remaining two (2022: two) individuals with the highest emoluments paid or payable during the year were within the following bands:

	2023 No. of employees	2022 No. of employees
Below HKD1,000,000	1	-
HKD1,000,001 to HKD1,500,000	1	1
HKD1,500,001 to HKD2,000,000	-	1

No actual or accrued compensation was recognised for any loss of office in connection with the management of affairs towards the Group for both current and prior year.

No actual or accrued payment to any of the individuals in respect of an inducement to accept office or paid as the consideration to any third parties for making available of individuals' services for both current and prior year.

12. DIVIDEND

	2023 HKD'000	2022 HKD'000
2022 final dividend of HKD0.005 (2022: 2021 final dividend of HKD0.005) per ordinary share declared and paid	14,871	14,871

No interim dividend was declared and paid to the shareholders of the Company for both current and prior year.

The board of directors recommended the payment of a final dividend to the shareholders of the Company in respect of the financial year ended 31 December 2023 of HKD0.005 (2022: HKD0.005) per ordinary share of the Company, in total of approximately HKD14,871,000 (2022: HKD14,871,000). The final dividend proposed after the end of reporting period was not reflected as dividend payable in the consolidated financial statements as at 31 December 2023 and 2022.

For the year ended 31 December 2023

13. (LOSS)/EARNINGS PER SHARE

From continuing and discontinued operations

The calculation of the basic and diluted (loss)/earnings per share attributable to owners of the Company is based on the following data:

	2023 HKD'000	2022 HKD'000
Loss:		
Loss for the year attributable to owners of the Company	(205,913)	(81,278)
	2023	2022
	Number of	Number of
	shares ('000)	shares ('000)
Number of shares:		
Weighted average number of ordinary shares for the purpose of calculating the basic and diluted loss per share	2,974,225	2,974,225
	HK cents	HK cents
Loss per share:		
Basis and diluted	(6.92)	(2.73)

The Company did not have any dilutive potential ordinary shares for the year ended 31 December 2023 and 2022. Accordingly, the diluted loss per share from continuing and discontinued operations are the same as the basic loss per share from continuing and discontinued operations.

From continuing operations

	2023 HKD'000	2022 HKD'000
Loss: Loss for the year attributable to owners of the Company	(205,913)	(85,392)

For the year ended 31 December 2023

13. (LOSS)/EARNINGS PER SHARE (Continued)

From continuing operations (Continued)

	2023 Number of shares ('000)	2022 Number of shares ('000)
Number of shares: Weighted average number of ordinary shares for the purpose of calculating the basic and diluted loss per share	2,974,225	2,974,225
	HK cents	HK cents
Loss per share: Basic and diluted	(6.92)	(2.87)

From discontinued operation

	2023	2022
	HKD'000	HKD'000
Profit:		
Profit for the year attributable to owners of the Company	-	4,114
	2023	2022
	Number of	Number of
	shares	shares
	('000)	('000)
Number of shares:		
Weighted average number of ordinary shares for the purpose of calculating the	0 074 005	0.074.005
basic and diluted earnings per share	2,974,225	2,974,225
	HK cent	HK cent
Earnings per share:		
Basic and diluted	N/A	0.14

For the year ended 31 December 2023

14. PROPERTY, PLANT AND EQUIPMENT

	Leasehold land and buildings in Hong Kong HKD'000	Leasehold land and buildings in the PRC HKD'000	Outlet mall buildings HKD'000	Leasehold improvements HKD'000	Construction in progress HKD'000	Plant and machinery HKD'000	Furniture, fixtures and equipment HKD'000	Motor vehicles HKD'000	Vessel HKD'000	Total HKD'000
At cost or revaluation:										
At 1 January 2022	282,000	29,467	1,696,062	134,647	-	2,338	30,284	4,327	16,164	2,195,289
Additions Fair value changes arising on revaluation of	-	-	54,589	3,452	18,995	306	2,317	165	12	79,836
properties	(4,800)	-	(22,026)	-	-	-	-	-	-	(26,826)
Disposal of a subsidiary (Note 46) Write off Exchange realignment	- -	(2,342)	- (154,917)	(2,392) – (10,291)	- - 122	- - (13)	(4,012) (90) 1,589	_ _ (246)	- -	(6,404) (90) (166,098)
At 31 December 2022	277,200	27,125	1,573,708	125,416	19,117	2,631	30,088	4,246	16,176	2,075,707
Representing : At cost At revaluation	- 277,200	- 27,125	1,573,708	125,416	19,117 _	2,631	30,088	4,246	16,176 _	197,674 1,878,033
	277,200	27,125	1,573,708	125,416	19,117	2,631	30,088	4,246	16,176	2,075,707

For the year ended 31 December 2023

14. PROPERTY, PLANT AND EQUIPMENT (Continued)

	Leasehold land and buildings in Hong Kong HKD'000	Leasehold land and buildings in the PRC HKD'000	Outlet mall buildings HKD'000	Leasehold improvements HKD'000	Construction in progress HKD'000	Plant and machinery HKD'000	Furniture, fixtures and equipment HKD'000	Motor vehicles HKD'000	Vessel HKD'000	Total HKD'000
At cost or										
revaluation:	277 200	07 405	4 572 700	405 444	40 447	0.704	20.000	4.947	47 477	0.075.707
At 1 January 2023	277,200	27,125	1,573,708	125,416	19,117	2,631	30,088	4,246	16,176	2,075,707
Additions Fair value changes arising on revaluation of	-	-	-	3,512	47,562	97	1,753	-	-	52,924
properties Transfer from investment	(27,200)	(2,378)	2,199	-	-	-	-	-	-	(27,379)
properties Transfer to investment	-	13,610	-	-	-	-	-	-	-	13,610
properties Transfer from construction in	-	(27,403)	-	-	-	-	-	-	-	(27,403)
progress	_	_	_	42,593	(60,989)	18,039	358	_	_	1
Write off	_	_	_	(125)	-	-	(182)	_	-	(307)
Exchange realignment	-	(223)	(42,982)	(1,484)	(5,690)	920	(1,002)	(96)	-	(50,557)
At 31 December 2023	250,000	10,731	1,532,925	169,912	-	21,687	31,015	4,150	16,176	2,036,596
Representing:										
At cost	-	-	-	169,912	-	21,687	31,015	4,150	16,176	242,940
At revaluation	250,000	10,731	1,532,925	-	-	-	-	-	-	1,793,656
	250,000	10,731	1,532,925	169,912	-	21,687	31,015	4,150	16,176	2,036,596

For the year ended 31 December 2023

14. PROPERTY, PLANT AND EQUIPMENT (Continued)

Leasehold land and buildings in Hong Kong HKD'000	Leasehold land and buildings in the PRC HKD'000	Outlet mall buildings HKD'000	Leasehold improvements HKD'000	Construction in progress HKD'000	Plant and machinery HKD'000	Furniture, fixtures and equipment HKD'000	Motor vehicles HKD'000	Vessel HKD'000	Total HKD'000
-	-	-	92,470	-	2,029	23,662	3,506	2,690	124,357
11,169	477	50,994	11,262	-	152	2,826	466	1,618	78,964
(11,169)	(464)	(50,498)	-	-	-	-	-	-	(62,131)
-	-	-	(1,872)	-	-	(3,336)	-	-	(5,208)
-	-	-	-	-	-		-	-	(86)
-	(13)	(496)	(7,292)	-	(6)	1,918	(212)	-	(6,101)
-	-	-	94,568	-	2,175	24,984	3,760	4,308	129,795
11,011	270	49,585	11,310	-	413	2,199	315	1,618	76,721
(11,011)	(153)	(48,724)	-	-	-	-	-	-	(59,888)
-	(118)	-	-	-	_	-	-	-	(118)
-	-	-	(21)	-	-	(173)	-	-	(194)
-	1	(861)	(3,113)	-	(44)	(992)	(75)	-	(5,084)
-	-	-	102,744	-	2,544	26,018	4,000	5,926	141,232
250,000	10,731	1,532,925	67,168	-	19,143	4,997	150	10,250	1,895,364
277,200	27,125	1,573,708	30,848	19,117	456	5,104	486	11,868	1,945,912
	Iand and buildings in HKD'000 -	Iand and buildings in HKD'000 Iand and buildings in the PRC HKD'000 HKD'000 11,169 477 11,169 477 (11,169) (464) - - 11,169 (477) (11,169) (464) - - 11,161 270 (11,011) 1133 (11,011) (118) - - 11,011 1133 - - 11,011 1133 - - 11,011 - 11,011 1133 - - - - - - - - - - - - - - - - - - - - - - - - - - - -	Iand and buildings in HOP KONg Iand and buildings in the PRC Outlet mall buildings HKD'000 HKD'000	Iand and buildings in HOP KONG HED000 Iand and the PRC HED000 Outlet mail buildings HED000 Leasehold improvements HED000	land and buildings in HNDY000 land and buildings HNDY000 land and buildings HNDY000 land and buildings HNDY000 land and buildings HNDY000 construction in progress HNDY000 HNDY000 HNDY000 HNDY000 HNDY000 HNDY000 HNDY000 HNDY000 HNDY000 HNDY000 HNDY000 - - 92,470 - - 11,169 477 50,994 11,262 - (11,169) (464) (50,498) - - - - - - - - (11,169) (464) (50,498) - - - - - - - - - - - <t< td=""><td>Iand and buildings in HKD'000 Iand and buildings in HKD'000 Iand and buildings in HKD'000 Outlet mail buildings HKD'000 Leasehold improvements HKD'000 Construction in progress HKD'000 Plant and machinery HKD'000 -</td><td>Iand and buildings in HOTODO Iand and the PRC Outlet mail buildings improvements Construction in progress HKOTODO Plant and machinery Furniture, fixtures and equipment HKOTODO -</td><td>Iand and buildings in HO700Outlet mail buildings improvementsLeasehold inprovementsPlant and machinery (HX000)Furniture, fotures and machinery (HX000)Motor vehicles</td><td>Iand and buildings in HOTOMO Iand and buildings in buildings in buildings in HOTOMO Leasehold improvements Construction in progress Paint and machinery HRDTOMO Furniture, fistures and machinery HRDTOMO Motor Vessel HRDTOMO - - - - 20.27 23.642 3.506 2.690 11,169 - - 92,470 - 20.27 23.642 3.506 2.690 11,169 - - 92,470 - - - - - 11,169 - - 92,470 -</td></t<>	Iand and buildings in HKD'000 Iand and buildings in HKD'000 Iand and buildings in HKD'000 Outlet mail buildings HKD'000 Leasehold improvements HKD'000 Construction in progress HKD'000 Plant and machinery HKD'000 -	Iand and buildings in HOTODO Iand and the PRC Outlet mail buildings improvements Construction in progress HKOTODO Plant and machinery Furniture, fixtures and equipment HKOTODO -	Iand and buildings in HO700Outlet mail buildings improvementsLeasehold inprovementsPlant and machinery (HX000)Furniture, fotures and machinery (HX000)Motor vehicles	Iand and buildings in HOTOMO Iand and buildings in buildings in buildings in HOTOMO Leasehold improvements Construction in progress Paint and machinery HRDTOMO Furniture, fistures and machinery HRDTOMO Motor Vessel HRDTOMO - - - - 20.27 23.642 3.506 2.690 11,169 - - 92,470 - 20.27 23.642 3.506 2.690 11,169 - - 92,470 - - - - - 11,169 - - 92,470 -

For the year ended 31 December 2023

14. PROPERTY, PLANT AND EQUIPMENT (Continued)

In 2022, the carrying amount of construction in progress of approximately HKD19,117,000 related to the construction work located in Japan, was reclassified when the construction work was completed. Additions of HKD47,562,000 was related to interest expenses capitalised and direct cost attributable to the construction during 2023.

For the year ended 31 December 2023, there was a commencement of owned-occupation for a property and resulted in a change in use of the property from leasing for rental income to self use. The net book value of approximately HKD13,610,000 was transferred from investment properties to property, plant and equipment.

At 31 December 2023 and 2022, the Group's leasehold land and buildings and outlet mall buildings were valued by independent qualified professional valuers. The management will have discussions with the valuers regarding the key assumptions and methodologies when the fair value measurements is performed at the end of each reporting period. Except for the loss on revaluation of a property that was recognised in profit or loss, all of the remaining revaluation surplus/deficit net of applicable deferred taxes was credited/charged to the properties revaluation reserve for both current and prior year.

The following table provides the fair value of the leasehold land and buildings and outlet mall buildings held by the Group as at 31 December 2023 and 2022:

	2023 HKD'000	2022 HKD'000
Fair value:		
Leasehold land and buildings located in Hong Kong	250,000	277,200
Leasehold land and buildings located in the PRC	10,731	27,125
Outlet mall buildings	1,532,925	1,573,708
At 31 December	1,793,656	1,878,033

The fair values of the above properties were based on the highest and best use, which did not differ from their actual usage for both current and prior year.

For the year ended 31 December 2023

14. PROPERTY, PLANT AND EQUIPMENT (Continued)

Reconciliations of the opening and closing fair values of the leasehold land and buildings and outlet mall buildings at Level 3 recurring fair value measurements are provided as follows:

	2023 HKD'000	2022 HKD'000
Level 3 recurring fair value:		
At 1 January	1,878,033	2,007,529
Additions	-	54,589
Transfer from investment properties	13,610	-
Transfer to investment properties	(27,285)	-
Fair value changes arising on revaluation of properties	32,509	35,305
Depreciation	(60,866)	(62,640)
Exchange realignment	(42,345)	(156,750)
At 31 December	1,793,656	1,878,033

At 31 December 2023 and 2022, all of the fair values of leasehold land and buildings and outlet mall buildings of approximately HKD1,793,656,000 (2022: HKD1,878,033,000) were classified as Level 3 recurring fair value measurements in accordance with the definition set out in Note 5(b)(vi) to the consolidated financial statements. There was no transfer between different levels of the fair value hierarchy for both current and prior year as the key inputs used by the independent qualified professional valuers were remained as unobservable with significant adjustments before deriving the appropriate fair values of the properties.

For the year ended 31 December 2023

14. PROPERTY, PLANT AND EQUIPMENT (Continued) Information about fair value measurements using significant unobservable inputs

				Range of estimates		
Properties	Valuation approach	Notes	Significant unobservable inputs	2023	2022	
Hong Kong	Direct comparison	(i)	(Discount)/premium on characteristics	-6%6%	-12%–12%	
	approach		of the properties Average market price of similar properties (HKD/sq. feet)	18,100	21,097	
Shanghai, the PRC	Capitalisation of rental receivables approach	(ii)	Term yield Reversionary yield Market unit rent per month (RMB/sq. metre)	N/A N/A N/A	4.5% 5% 158	
Shanghai, the PRC	Capitalisation of rental receivables approach	(ii)	Term yield Reversionary yield Market unit rent per month (RMB/sq. metre)	5.3% 6.3% 70	N/A N/A N/A	
Shenyang, the PRC	Discount of rental income approach	(iii)	Rental yield Market unit rent per month (RMB/sq. metre)	6% 83–103	6.5% 71–101	
Xiamen, the PRC	Discount of rental income approach	(iii)	Rental yield Market unit rent per month (RMB/sq. metre)	4% 107–178	4% 109–182	

Notes:

(i) The direct comparison approach takes into account of the characteristics of the properties, which included the location, size, timing, floor level, view, age and quality against comparable sales evidence available in the market nearby.

A significant increase/(decrease) in the discount on characteristics of the properties, or a significant (decrease)/increase in the premium on characteristics of the properties or market prices of similar properties, would result in a significant (decrease)/increase in the fair value of leasehold land and buildings.

(ii) The capitalisation of rental receivables approach takes into account of the rental receivables outstanding during the residual period of the existing tenancy, which is then capitalised at an appropriate capitalisation rate with due allowance for the reversionary interests after the expiry of the tenancy.

A significant increase/(decrease) in both term yield and reversionary yield of the property, or a significant (decrease)/increase in the average market unit rent of the property would result in a significant (decrease)/increase in the fair value of the leasehold land and buildings.

(iii) The discount of rental income approach takes into account of the future rental income arising from the retail shops located in the outlet mall buildings located in Shenyang and Xiamen, the PRC for the remaining lease terms. This approach also consider different factors, such as rental yield and market unit rent of comparable properties available for rental purposes nearby.

A significant increase/(decrease) in rental yield and market unit rent of the property, would result in a significant increase/(decrease) in the fair value of the outlet mall buildings.

For the year ended 31 December 2023

14. PROPERTY, PLANT AND EQUIPMENT (Continued)

There was no changes in the valuation techniques of level 3 fair value measurements during the year.

Had the leasehold land and buildings and outlet mall buildings not been revalued and stated at historical cost less accumulated depreciation and impairment loss, if any, their net book value would have been approximately HKD904,897,000 (2022: HKD869,739,000).

	2023 HKD'000	2022 HKD'000
Leasehold land and buildings located in Hong Kong	76,273	77,619
Leasehold land and buildings located in the PRC	12,935	20,804
Buildings located in the PRC	815,689	771,316
	904,897	869,739

At 31 December 2023, the leasehold land and buildings located in Hong Kong and outlet mall buildings located in Shenyang and Xiamen, the PRC with total carrying amount of approximately HKD1,782,925,000 (2022: HKD1,850,908,000) were pledged to secure banking facilities granted to the Group as set out in Note 30 to the consolidated financial statements.

15. INVESTMENT PROPERTIES

	HKD'000
At fair value:	
At 1 January 2022	1,618,066
Decrease in fair value	(7,023)
Exchange realignment	(108,258)
Transfer to assets classified as held for sale (Note 27)	(261,500)
At 31 December 2022	1,241,285
Decrease in fair value	(40,541)
Transfer from property, plant and equipment	27,285
Transfer to property, plant and equipment	(13,610)
Exchange realignment	(34,031)
Transfer to assets classified as held for sale (Note 27)	(522,765)
At 31 December 2023	657,623

The Group's investment properties located in Hong Kong, Beijing, Shanghai, Chongqing and Tianjin, the PRC are held either medium or long-term leases and for the purpose of either earning rental income or capital appreciation.

For the year ended 31 December 2023, there was property incepted of an operating lease and resulted in a change in use of the property from self use to leasing for rental income. The net book value of approximately HKD27,285,000 was transferred from property, plant and equipment to investment properties.

For the year ended 31 December 2023

15. INVESTMENT PROPERTIES (Continued)

The Group classified the operating lease arrangement related to the community mall located in Tianjin, the PRC as an investment property under the definition of HKAS 40, i.e. held for the purpose of earning rental income.

At 31 December 2023 and 2022, the Group's investment properties were valued by independent qualified professional valuers. The management will have discussions with the valuers regarding the key assumptions and methodologies when the fair value measurements is performed at the end of each reporting period. All of the changes in fair value net of applicable deferred taxes was recognised in profit or loss for both current and prior year.

The fair values of the above properties were based on the highest and best use, which did not differ from their actual usage for both current and prior year.

Reconciliations of the opening and closing fair values of the investment properties at Level 3 recurring fair value measurements are provided as follows:

	2023 HKD'000	2022 HKD'000
At Level 3 recurring fair value:		
At 1 January	1,241,285	1,618,066
Decrease in fair value	(40,541)	(7,023)
Transfer from property, plant and equipment	27,285	(7,020)
Transfer to property, plant and equipment	(13,610)	_
Exchange realignment	(34,031)	(108,258)
Transfer to asset classified as held for sale (Note 27)	(522,765)	(261,500)
At 31 December	657,623	1,241,285

At 31 December 2023 and 2022, all of the fair values of investment properties of approximately HKD657,623,000 (2022: HKD1,241,285,000) were classified as Level 3 recurring fair value measurements in accordance with the definition set out in Note 5(b)(vi) to the consolidated financial statements. There was no transfer between different levels of the fair value hierarchy for both current and prior year as the key inputs used by the independent qualified professional valuers were remained as unobservable with significant adjustments before deriving the appropriate fair values of the properties.

For the year ended 31 December 2023

15. INVESTMENT PROPERTIES (Continued)

Information about fair value measurements using significant unobservable inputs

				Range of estimates		
Properties	Valuation approach	Notes	Significant unobservable inputs	2023	2022	
Beijing, the PRC	Capitalisation of rental receivables approach	(ii)	Term yield Reversionary yield Market unit rent per month (RMB/sq. metre)	4.5% 5% 328	4.5% 5% 300	
Shanghai, the PRC	Capitalisation of rental receivables approach	(ii)	Term yield Reversionary yield Market unit rent per month (RMB/sq. metre)	N/A N/A N/A	4.5% 5% 158	
Shanghai, the PRC	Capitalisation of rental receivables approach	(ii)	Term yield Reversionary yield Market unit rent per month (RMB/sq. metre)	5.3% 6.3% 70	N/A N/A N/A	
Chongqing, the PRC	Direct comparison approach	(i)	Average market prices of similar properties (RMB/sq. metre)	N/A (Commercial) N/A (Carpark)	19,910 (Commercial) 1,950 (carpark)	
	Capitalisation of rental receivables approach	(ii)	Term yield Reversionary yield Market unit rent per month (RMB/sq. metre)	2%–4% 3%–5% 84 to 280 (Commercial) 595 (Carpark)	N/A N/A (Commercial) N/A (Carpark)	
Tianjin, the PRC	Capitalisation of rental receivables approach	(ii)	Term yield Reversionary yield Market unit rent per month (RMB/sq. metre)	2.5%–5% 3.0%–5.5% 36 to 90 (Commercial) 190 (Carpark)	2.5%–5% 3.0%–5.5% 40 to 99 (Commercial) 190 (Carpark)	
Hong Kong	Direct comparison approach	(i)	(Discount)/premium on characteristics of the properties Average market prices of similar properties (HKD/sq. feet)	-1%-6% 3,550 (warehouse) 17,100 (office)	-10%–10% 3,729 (warehouse) 14,533 (office)	

For the year ended 31 December 2023

15. INVESTMENT PROPERTIES (Continued)

Information about fair value measurements using significant unobservable inputs (Continued) Notes:

(i) The direct comparison approach takes into account of the characteristics of the properties, which included the location, size, timing, floor level, view, age and quality against comparable sales evidence available in the market nearby.

A significant increase/(decrease) in the discount on characteristics of the properties, or a significant (decrease)/increase in the premium on characteristics of the properties or market prices of similar land or properties, would result in a significant (decrease)/increase in the fair value of the investment properties.

(ii) The capitalisation of rental receivables approach takes into account of the rental receivables outstanding during the residual period of the existing tenancy, which is then capitalised at an appropriate capitalisation rate with due allowance for the reversionary interests after the expiry of the tenancy.

A significant increase/(decrease) in both term yield and reversionary yield of the property, or a significant (decrease)/increase in the average market unit rent of the property would result in a significant (decrease)/increase in the fair value of the investment properties.

There were changes in the valuation techniques during the year as disclosed in the above table. In the opinion of the directors, the changes can better reflect how the market perceive the fair value of the properties based on the market data available.

At 31 December 2023, the investment properties (including investment properties classified as held for sale) located in Hong Kong, Beijing and Chongqing, the PRC with total carrying amount of approximately HKD1,253,643,000 (2022: HKD1,333,346,000) were pledged to secure banking facilities granted to the Group as set out in Note 30 to the consolidated financial statements.

For the year ended 31 December 2023

16. RIGHT-OF-USE ASSETS

The analysis of the net book value of right-of-use assets categorised by class of underlying assets at 31 December 2023 and 2022 was as follows:

	Leasehold land interests HKD'000	Properties leased for own use HKD'000	Motor vehicles HKD'000	Total HKD'000
At 1 January 2022	508,770	405	283	509,458
Depreciation	(14,536)	(405)	(155)	(15,096)
Exchange realignment	(39,942)			(39,942)
At 31 December 2022	454,292	_	128	454,420
Additions	-	1,128	_	1,128
Depreciation	(13,746)	(293)	(128)	(14,167)
Exchange realignment	(12,288)	-	_	(12,288)
At 31 December 2023	428,258	835	_	429,093

The right-of-use assets comprise of: (i) upfront lease payments paid for acquiring leasehold land interests located in Shenyang and Xiamen, the PRC under medium lease terms; (ii) right-to-use of office premises and warehouses, where located in Hong Kong under non-cancellable tenancy agreements, with lease terms from one to two years (2022: one to three years); (iii) a motor vehicle held under a finance lease.

The Group does not have any options to renew or terminate the existing tenancy agreements and no major lease incentives was received from the lessors or landlords for both current and prior year.

At 31 December 2023, the leasehold land interests located in Shenyang and Xiamen, the PRC with total carrying amount of approximately HKD428,258,000 (2022: HKD454,292,000) were pledged to secure banking facilities granted to the Group as set out in Note 30 to the consolidated financial statements.

For the year ended 31 December 2023

16. RIGHT-OF-USE ASSETS (Continued)

The analysis of expense items in relation to leases recognised in profit or loss during the year is as follows:

	2023 HKD'000	2022 HKD'000
Depreciation charge of right-of-use assets by class of underlying assets:		
- Leasehold land interests	13,746	14,536
– Properties leased for own use	293	405
– Motor vehicles	128	155
	14,167	15,096
Interest expenses on lease liabilities (Note 8)	12,790	13,400
Short-term leases expenses	3,111	7,968
Variable lease payments not included in the measurement of lease liabilities	1,132	4,038

Details of the total cash outflows for leases and the maturity analysis of lease liabilities (including fixed and variable lease payments) are set out in Notes 47(c) and 31 to the consolidated financial statements.

17. INTANGIBLE ASSETS

	Trading rights HKD'000	Trademarks HKD'000	Customer relationships HKD'000	Total HKD'000
Cost:	500	101111	50.04/	
At 1 January 2022	599	194,141	53,946	248,686
Additions	2,514	-	-	2,514
Disposal		(103,727)		(103,727)
At 31 December 2022 and 2023	3,113	90,414	53,946	147,473
Accumulated amortisation:				
At 1 January 2022	-	-	31,869	31,869
Provided for the year	-	-	2,007	2,007
At 31 December 2022	_	_	33,876	33,876
Provided for the year	_	-	2,007	2,007
At 31 December 2023	_	-	35,883	35,883
Net book value:				
At 31 December 2023	3,113	90,414	18,063	111,590
At 31 December 2022	3,113	90,414	20,070	113,597

For the year ended 31 December 2023

17. INTANGIBLE ASSETS (Continued)

As at 31 December 2023 and 2022, the intangible assets consisted of the "PONY" and "SKINS" trademarks, patents and trademarks of healthcare products and trading rights, which are considered by the management as having indefinite useful lives required to be tested for impairment at the end of each reporting period, plus the customer relationships of healthcare products business which is considered by the management as having estimated useful lives of 5–15 years (2022: 5–15 years).

For the impairment testing, the intangible assets have been allocated to their respective cash-generating units. Their recoverable amounts are determined based on the higher of fair value less costs of disposal or value-in-use. The value-in-use calculations are derived from the most recent financial budgets approved by the management. The key inputs implemented in the value-in-use calculations reflect the best estimate of the past performance, expectation of market development and specific risks encountered in the underlying businesses.

For the "PONY" trademark, it covers a detailed budget plan, plus an extrapolated cash flow projection by applying a long-term growth rate subsequent to the budget plan, with a pre-tax discount rate of 22.8% (2022: 16%).

The key assumptions used in the budget plan are:

- i. Cash flows beyond the budget plan are extrapolated by using an estimated 2.1% (2022: 3%) long-term growth rate; and
- ii. Gross profit margins will be maintained at its current level throughout the budget plan.

For the "SKINS" trademark, it covers a detailed budget plan, plus an extrapolated cash flow projection by applying a long-term growth rate subsequent to the budget plan, with a pre-tax discount rate of 18.4% (2022: 18.6%).

The key assumptions used in the budget plan are:

- i. Cash flows beyond the budget plan are extrapolated by using an estimated 2.5% (2022: 3%) long-term growth rate; and
- ii. Gross profit margins will be maintained at its current level throughout the budget plan.

For the patents and trademarks of healthcare products, it covers a detailed budget plan, plus an extrapolated cash flow projection by applying a long-term growth rate subsequent to the budget plan, with a pre-tax discount rate of 18.5% (2022: 20.3%).

For the year ended 31 December 2023

17. INTANGIBLE ASSETS (Continued)

The key assumptions used in the budget plan are:

- i. Cash flows beyond the budget plan are extrapolated by using an estimated 2.5% (2022: 3%) long-term growth rate; and
- ii. Gross profit margins will be maintained at its current level throughout the budget plan.

The management concluded that all of the cash-generating units identified in their respective business operations were sufficiently demonstrated, in any reasonable changes in key inputs used in the value-in-use calculations, the recoverable amounts exceeded the carrying amounts of the cash-generating units. As a result, no provision of impairment was recognised for both current and prior year.

18. INTERESTS IN JOINT VENTURES/AMOUNTS DUE FROM/(TO) JOINT VENTURES

	2023 HKD'000	2022 HKD'000
At 1 January	75,086	75,766
Addition	-	36,304
Share of results for the year	6,764	2,602
Disposal	(36,262)	(36,808)
Exchange realignment	(975)	(2,778)
At 31 December	44,613	75,086

Details of the Company's interests in joint ventures at 31 December 2023 and 2022 are as follows:

Name of joint	Place of incorporation/	Particulars of registered	Effective interest in registered/share capital indirectly hel by the Company		
ventures	registration and operation	share capital	2023	2022	Principal activities
武漢喬尚實業發展有限公司 ("武漢喬尚 ")	The PRC (natural person investment or holding)	Registered paid-up shares of RMB50,000,000	25%	25%	Investment holding
安陽喬尚尚柏奧萊商業管理 有限公司("安陽喬尚")	The PRC (Taiwan, Hong Kong or Macau and domestic joint venture)	Registered paid-up shares of RMB10,000,000	25%	25%	Operation and management of outlet malls
安陽國旅尚柏奧萊置業有限 公司("安陽國旅")	The PRC (domestic and foreign joint venture)	Registered paid-up shares of RMB60,000,000	25%	25%	Property investment
Wisdom Class International Limited (" Wisdom Class "	The British Virgin Islands)	Ordinary paid-up USD100	N/A	50%	Development and management of "PONY" trademarks

For the year ended 31 December 2023

18. INTERESTS IN JOINT VENTURES/AMOUNTS DUE FROM/(TO) JOINT VENTURES (Continued)

The above joint venture companies are unlisted entities whose quoted market prices are not available to the Group.

The contractual arrangements provide the Group joint controls in the joint arrangements with the rights to the net assets to share the net income generated by the business operations from the joint ventures, whereas the rights to the assets and obligations for the liabilities under the joint arrangements rested primarily on the joint ventures. Under the requirement of HKFRS 11, the equity interests in these joint arrangements are classified as interests in joint ventures and accounted for using the equity method in the consolidated financial statements at 31 December 2023 and 2022.

At 31 December 2022, the Company directly held 50% of the equity interests in Wisdom Class; and indirectly held 25% of the equity interests in 安陽喬尚, 安陽國旅 and 武漢喬尚 and its wholly-owned subsidiary.

On 5 July 2023, the Company entered into a share sale and purchase agreement with Luxembourg Pony Holdings S.à r.l ("**Luxembourg Pony**") (a company incorporated in Luxembourg with limited liability and is a wholly-owned subsidiary of Iconix International, Inc.) in relation to the entire 50% equity interest in Wisdom Class (a joint venture company incorporated in the British Virgin Islands with limited liability, and is owned as to 50% by the Company and 50% by Luxembourg Pony), pursuant to which the Company conditionally agreed to sell, and the Purchaser conditionally agreed to purchase the entire 50% equity interest in Wisdom Class. All conditions had been fulfilled and completion of the transfer of ownership of the 50% equity interest in Wisdom Class had taken place on 5 July 2023.

At 31 December 2023, the Company indirectly held 25% of the equity interests in 安陽喬尚, 安陽國旅 and 武漢喬尚 and its wholly-owned subsidiary.

Aggregate financial information of the joint ventures that are not individually material

	2023 HKD'000	2022 HKD'000
Share of results for the year	6,764	2,602
Share of other comprehensive income for the year	(975)	(2,778)
Share of total comprehensive income for the year	5,789	(176)
	2023 HKD'000	2022 HKD'000
Amounts due from joint ventures	38,935	39,170
Amount due to a joint venture	-	(534)

For the year ended 31 December 2023

18. INTERESTS IN JOINT VENTURES/AMOUNTS DUE FROM/(TO) JOINT VENTURES (Continued) Aggregate financial information of the joint ventures that are not individually material (Continued)

The above summarised financial information has been adjusted for any differences in accounting policies between the Group and the joint ventures. There are no contingent liabilities nor capital commitments to be shared with the joint ventures at 31 December 2023 and 2022.

At 31 December 2023, the carrying amount of the amounts due from joint ventures of approximately HKD38,935,000 (2022: HKD39,170,000) and the amount due to a joint venture of approximately HKD nil (2022: HKD534,000) were unsecured, interest-free and repayable on demand.

Movements of loss allowance of amounts due from joint ventures during the year were as follows:

	2023 HKD'000	2022 HKD'000
At 1 January	126	
Provision of loss allowance	2,405	126
At 31 December	2,531	126

19. INTERESTS IN ASSOCIATES/AMOUNT DUE FROM AN ASSOCIATE

	2023 HKD'000	2022 HKD'000
At 1 January	6,702	_
Additions	-	6,549
Share of results for the year	(306)	(272)
Unrecognised share of loss of an associate for the year	-	420
Exchange realignment	(17)	5
At 31 December	6,379	6,702

Notes to the Consolidated

For the year ended 31 December 2023

19. INTERESTS IN ASSOCIATES/AMOUNT DUE FROM AN ASSOCIATE (Continued)

Details of the Company's interests in associates at 31 December 2023 and 2022 are as follows:

	Place of incorporation	Effective interest in share capital indirectly held Particulars of by the Company		Particulars of	
Name of associates	and operation	share capital	2023	2022	Principal activities
Just Dawn Limited	The British Virgin Islands	Ordinary paid-up shares of USD30	45%	30%	Investment holding
Yoshida Brewery Limited	Japan	Ordinary paid-up shares of JPY85,000,000	20%	20%	Manufacturing, developing and retailing of sake

The above associate companies are unlisted entities and the directors considered that the Group has the ability to exercise significant influence in accordance with the rights stated in the articles of association. Therefore, the associate companies are accounted for using the equity method in the consolidated financial statements at 31 December 2023 and 2022.

Aggregate financial information of the associates that are not individually material

	2023 HKD'000	2022 HKD'000
Share of results for the year Share of other comprehensive income for the year	(306) (17)	(272) 5
Share of total comprehensive income for the year	(323)	(267)
	2023 HKD'000	2022 HKD'000
Unrecognised share of loss of an associate for the year	-	(420)
Accumulative unrecognised share of loss of an associate	(4,817)	(4,817)
Amount due from an associate	1,453	-

At 31 December 2023, the carrying amount of amount due from an associate of approximately HKD1,453,000 (2022: HKD nil) was unsecured, interest-free and repayable on demand. During the year, provision of loss allowance on the amount due from an associate was recognised of approximately HKD nil (2022: HKD979,000).

For the year ended 31 December 2023

20. GOODWILL

	2023 HKD'000	2022 HKD'000
Cost:		
At 1 January and 31 December	147,501	147,501
Accumulated impairment loss:		
At 1 January and 31 December	6,100	6,100
Net book value:		
At 31 December	141,401	141,401

At 31 December 2023 and 2022, the carrying amount of goodwill is allocated to the business combinations of financial services business and healthcare products business under the branding segment of approximately HKD33,796,000 and HKD107,605,000 respectively.

For the impairment testing, the goodwill has been allocated to the respective cash-generating units of financial services business and healthcare products business separately. Their recoverable amounts are determined based on the higher of fair value less costs of disposal or value-in-use. The value-in-use calculations are derived from the most recent financial budgets approved by the management. The key inputs implemented in the value-in-use calculations reflect the best estimate of the past performance, expectation of market development and specific risks encountered in the underlying businesses.

The management assessed the recoverable amount of cash-generating units and as a result the carrying amount was written down to the recoverable amount, with an impairment loss of approximately HKD6,100,000 was recognised in profit or loss in prior years.

(i) Financial services business

For the financial services business, it covers a detailed budget plan, plus an extrapolated cash flow projection by applying a long-term growth rate subsequent to the budget plan, with a pre-tax discount rate of 19.5% (2022: 19.5%).

The key assumptions used in the budget plan are:

- i. Cash flows beyond the budget plan are extrapolated by using an estimated 0% (2022: 0%) long-term growth rate; and
- ii. Gross profit margins will be maintained at its current level throughout the budget plan.

For the year ended 31 December 2023

20. GOODWILL (Continued)

(ii) Healthcare products business

For the healthcare products business, it covers a detailed budget plan, plus an extrapolated cash flow projection by applying a long-term growth rate subsequent to the budget plan, with a pre-tax discount rate of 18.5% (2022: 20.3%).

The key assumptions used in the budget plan are:

- i. Cash flows beyond the budget plan are extrapolated by using an estimated 2.5% (2022: 3%) growth rate; and
- ii. Gross profit margins will be maintained at its current level throughout the budget plan.

Except as described above in respect of the impairment of the goodwill of the healthcare product business in prior years, the management concluded that for all of the cash-generating units for both financial services and healthcare products business were sufficiently demonstrated, in any reasonable changes in key inputs used in the value-in-use calculations, the recoverable amounts exceeded the carrying amounts of the cash-generating units, and no provision of impairment was recognised for both current and prior year.

21. INVENTORIES

	2023 HKD'000	2022 HKD'000
Raw materials	4,026	2,035
Work-in-progress	870	717
Finished goods	46,100	36,505
Goods-in-transit	8,225	14,224
	59,221	53,481
Provision of allowance	(11,369)	(4,787)
	47,852	48,694

For the year ended 31 December 2023

21. INVENTORIES (Continued)

Movements of provision of allowance of inventories during the year were as follows:

	2023 HKD'000	2022 HKD'000
At 1 January	4,787	28,415
Provision/(reversal) of allowance	6,709	(12,704)
Write off	-	(3,627)
Disposal of a subsidiary	-	(6,489)
Exchange realignment	(127)	(808)
At 31 December	11,369	4,787

A provision of allowance of inventories of approximately HKD6,709,000 (2022: reversal of allowance of approximately HKD12,704,000) was recognised in profit or loss during the year due to the decrease (2022: increase) in estimated net realisable value of certain categories of inventories as a result of decrease (2022: increase) in estimated scrap value.

22. TRADE AND OTHER RECEIVABLES

	2023 HKD'000	2022 HKD'000
Trade receivables arising from:		
– Other than financial services segment	35,570	32,036
– Financial services segment	8,494	8,708
Total gross carrying amount	44,064	40,744
Less: Loss allowance	(3,015)	(1,034)
Total net carrying amount after loss allowance	41,049	39,710
Prepayments, deposits and other receivables:		
Total gross carrying amount	191,377	217,325
Less: Loss allowance	(6,059)	(4,741)
Total net carrying amount after loss allowance	185,318	212,584
Total trade and other receivables	226,367	252,294

For the year ended 31 December 2023

22. TRADE AND OTHER RECEIVABLES (Continued)

The following is an ageing analysis of trade receivables, net of loss allowance, which is presented based on the invoice date or transaction date, where applicable, at the end of reporting period:

	2023 HKD'000	2022 HKD'000
0 to 30 days	26,678	19,583
31 to 60 days	1,737	3,254
61 to 90 days	787	1,579
Over 90 days	11,847	15,294
	41,049	39,710

The management measures the loss allowance of trade receivables through HKFRS 9 simplified approach by assuming all of the trade debtors share a similar credit risk characteristic under the lifetime ECL calculation. Provision matrix is used to measure the loss allowance of trade receivables. The default rates are based on the past due days by grouping of customers arising from different reportable segments with similar loss patterns. The ECL calculation reflects the probability-weighted outcome based on the Group's historical experience, adjusted for forward-looking factors specific to the debtors and the macroeconomic environment where the trade debtors located. Generally, the balance of trade receivables is written off in full if it is past due more than one year without any credit enhancement.

Trade receivables arising from other than financial services segment

The Group allows an average credit period ranged from 60 to 90 days (2022: 60 to 90 days) for its trade debtors arising from other than financial services segment.

Movements of loss allowance of trade receivables arising from other than financial services segment during the year were as follows:

	2023 HKD'000	2022 HKD'000
At 1 January	845	3,388
Provision/(reversal) of loss allowance	1,557	(465)
Write off	(187)	(1,761)
Disposal of a subsidiary	-	(217)
Exchange realignment	(5)	(100)
At 31 December	2,210	845

For the year ended 31 December 2023

22. TRADE AND OTHER RECEIVABLES (Continued)

Trade receivables arising from financial services segment

	2023 HKD'000	2022 HKD'000
Trade receivables arising from the ordinary course of business of		
dealing in securities:		
– Cash clients	1,173	236
– Clearing house	94	-
– Others	-	1,239
	1,267	1,475
Trade receivables arising from the ordinary course of business of the provision of:		
– Money lending	7,227	7,233
Total grace carping amount	9 404	0 700
Total gross carrying amount	8,494	8,708
Less: Loss allowance	(805)	(189)
Total net carrying amount after loss allowance	7,689	8,519

Movements of loss allowance of trade receivables arising from financial services segment during the year were as follows:

	2023 HKD'000	2022 HKD'000
At 1 January	189	162
Provision of loss allowance	616	27
At 31 December	805	189

Save for the credit period allowed by the Group, the settlement terms of trade receivables arising from the ordinary course of business of dealing in securities are either one or two trading days after the trade date depending on the categories of the underlying securities transactions are executed. The Group did not hold any securities collateral or other credit enhancement over the cash clients. In the view of the fact that those receivables related to a number of diversified cash clients and clearing house and there is no significant increase in credit risk since initial recognition and not credit-impaired at the end of reporting period, the amount of loss allowance under lifetime ECL assessment was immaterial to be recognised for both current and prior year.

For the year ended 31 December 2023

22. TRADE AND OTHER RECEIVABLES (Continued) Prepayments, deposits and other receivables

Movements of loss allowance of other receivables during the year were as follows:

	Stage 1 HKD'000	Stage 2 HKD'000	Stage 3 HKD'000	Total HKD'000
Loss allowance:				
At 1 January 2022	-	_	4,077	4,077
Provision of allowance, net	664		_	664
At 31 December 2022	664	_	4,077	4,741
Provision of allowance, net	1,318	_	_	1,318
At 31 December 2023	1,982	_	4,077	6,059

The loss allowance of other receivables recognised during the year was limited to 12-month ECL calculation, except for those classified as stage 3 under the lifetime ECL calculation as described below, given that there is no significant increase in credit risk since initial recognition and are not credit-impaired at the end of reporting period. Therefore, the gross carrying amount of other receivables of approximately HKD153,741,000 (2022: HKD165,053,000) was classified as stage 1, and the lifetime ECL calculation was approximately HKD1,982,000 (2022: HKD664,000).

The definition of stages of default is set out in Note 24 to the consolidated financial statements.

The loss allowance of other receivables is related to certain counterparties who are slow in settlement and none of the balances are expected to be recovered in the remaining lifetime of the balances. At 31 December 2023, the gross carrying amount of credit-impaired receivables classified as stage 3 under the lifetime ECL calculation was approximately HKD4,077,000 (2022: HKD4,077,000).

For the year ended 31 December 2023

23. ADVANCES TO CUSTOMERS IN MARGIN FINANCING

	2023 HKD'000	2022 HKD'000
Directors and their associates Other margin clients	16,011 119,323	25,946 151,215
	135,334	177,161

At 31 December 2023 and 2022, the carrying amount of advances to customers in margin financing arising from the margin financing business in Hong Kong was secured by listed equity securities, carried at average interest rates from Hong Kong Dollar Prime Rate ("**Prime Rate**") to Prime Rate plus 3% per annum and repayable on demand.

The amounts of credit facilities granted to the margin clients are determined by the discounted market value of listed equity securities accepted by the Group. The Group maintains a list of approved stocks for margin lending at certain specified loan-to-collateral ratios. Any excess in the ratios will trigger margin calls for the margin clients to settle the margin shortfalls.

At 31 December 2023, the total undiscounted market value of listed equity securities pledged in respect of the margin lending to the margin clients was approximately HKD516,427,000 (2022: HKD518,162,000). According to the client account opening agreements signed between the Group and margin clients, the Group is allowed to dispose of the listed equity securities pledged by the margin clients to settle their outstanding loan balances due to the Group.

Based on the result of the ECL calculation with reference to the discounted market value of listed equity securities, no provision of loss allowance was recognised for both current and prior year given that no significant default events of failure to repay the margin calls from any margin clients and the discounted market value of listed equity securities pledged were sufficiently covered the outstanding loan balances as at 31 December 2023 and 2022.

No ageing analysis is disclosed for advances to customers in margin financing, as in the opinion of the directors, an ageing analysis is not meaningful in the view of the business nature of margin financing. The maximum exposure of credit risk against the Group is the carrying amount at the end of reporting period.

For the year ended 31 December 2023

24. LOANS RECEIVABLE

	2023 HKD'000	2022 HKD'000
Secured:		
Total gross carrying amount	59,251	58,324
Less: Loss allowance	(2,714)	(2,077)
	56,537	56,247

Movement of loss allowance of loans receivable during the year is as follows:

	2023 HKD'000	2022 HKD'000
At 1 January Provision of loss allowance	2,077 637	1,727 350
At 31 December	2,714	2,077

At 31 December 2023 and 2022, the carrying amount of loans receivable arising from the money lending business in Hong Kong was secured by mortgages over the borrowers' properties and listed equity securities in Hong Kong, carried at interest rates from 12% to 18% (2022: 12% to 18%) per annum and repayable within one year from the dates of advances to the borrowers or on demand.

For the year ended 31 December 2023

24. LOANS RECEIVABLE (Continued)

Analysis of the gross carrying amount and loss allowance of loans receivable under different stages of default as at 31 December 2023 and 2022 were as follows:

	Stage 1 HKD'000	Stage 2 HKD'000	Stage 3 HKD'000	Total HKD'000
Gross carrying amount:				
At 1 January 2022	41,857	-	45,135	86,992
Proceeds from new loans	1,046	-	_	1,046
Repayments of loans	(29,692)	_	(22)	(29,714
At 31 December 2022	13,211	_	45,113	58,324
Transfer to Stage 2	(1,100)	1,100	_	-
Proceeds from new loans	986	_	_	986
Repayments of loans	(38)	-	(21)	(59)
At 31 December 2023	13,059	1,100	45,092	59,251
Loss allowance:				
At 1 January 2022	74	_	1,653	1,727
(Reversal)/provision of allowance, net	(6)	_	356	350
At 31 December 2022	68	_	2,009	2,077
Transfer to Stage 2	(68)	68	-	-
Provision of allowance, net		130	507	637
At 31 December 2023	_	198	2,516	2,714

Loans receivable with aggregate gross carrying amount of approximately HKD13,059,000 (2022: HKD13,211,000) was classified as stage 1 due to limited exposure of credit risk and there is no significant increase in credit risk since initial recognition and not credit-impaired at the end of reporting period. Therefore, the provision of loss allowance was limited to 12-month ECL calculation of approximately HKD nil (2022: reversal of loss allowance of approximately HKD6,000) was recognised in profit or loss for the year.

Loans receivable with aggregate gross carrying amount of approximately HKD1,100,000 (2022: HKD nil) was classified as stage 2 due to significant increase in credit risk since initial recognition but not deemed to be credit-impaired at the end of reporting period. The loss allowance that subject to the lifetime ECL calculation of provision of allowance of approximately HKD130,000 (2022: HKD nil) was recognised in profit or loss during the year.

Loans receivable with aggregate gross carrying amount of approximately HKD45,092,000 (2022: HKD45,113,000) was classified as stage 3 due to significant increase in credit risk since initial recognition and credit-impaired at the end of reporting period. The loss allowance that subject to the lifetime ECL calculation of provision of allowance of approximately HKD356,000) was recognised in profit or loss during the year.

For the year ended 31 December 2023

24. LOANS RECEIVABLE (Continued)

Definition of stage 1, stage 2 and stage 3, collectively known as "stages of default" under the requirement of HKFRS 9 is as follows:

Stage 1: Exposure where the outstanding balance has not been recorded a significant increase in credit risk since the initial recognition and is not deemed to be credit-impaired at the end of reporting period, the proportion of lifetime ECL calculation associated with the probability of default events occurring within the next 12-months after the end of reporting period is recognised in profit or loss when it incurred.

Stage 2: Exposure where the outstanding balance has been recorded a significant increase in credit risk since the initial recognition but is not deemed to be credit-impaired at the end of reporting period, the lifetime ECL calculation which reflects the remaining lifetime of the associated balance is recognised in profit or loss when it incurred.

Stage 3: Exposure where the outstanding balance is deemed to be credit-impaired at the end of reporting period, the lifetime ECL calculation is implemented when there is one or more events identified that has/have a detrimental impact against the repayment of interest and/or principal in the remaining lifetime of the associated balance, being the net amount after loss allowance, is recognised in profit or loss when it incurred.

25. FINANCIAL ASSETS AT FAIR VALUE THROUGH PROFIT OR LOSS

	2023 HKD'000	2022 HKD'000
Listed equity securities in Hong Kong Unlisted investment	31,926 71,096	54,455 72,839
	103,022	127,294

Both of the listed equity securities in Hong Kong and unlisted investment are classified as financial assets at FVTPL under the requirement of HKFRS 9. The key inputs of fair value measurements are disclosed in Note 38(c) to the consolidated financial statements.

During the year, fair value loss on financial assets at FVTPL of approximately HKD23,724,000 (2022: HKD102,832,000) was recognised in profit or loss.

For the year ended 31 December 2023

26. RESTRICTED BANK DEPOSITS/BANK BALANCES AND CASH

(a) Restricted bank deposits

At 31 December 2022, a restricted bank deposit of approximately HKD3,390,000 was classified as current asset, denominated in RMB and carried at a fixed interest rate of 0.25% per annum. The bank deposit was restricted to access the amount on demand by one of the retail shop in the outlet mall located in Shenyang, the PRC.

At 31 December 2022, a restricted bank deposit of approximately HKD13,000,000 classified as non-current asset, denominated in HKD and carried at a fixed interest rate of 4.50% per annum. The bank deposit was restricted to access the amount on demand to secure a banking facility of HKD150,000,000 granted to the Group.

At 31 December 2023 and 2022, a restricted bank deposit of HKD20,000,000 (2022: HKD20,000,000) was classified as non-current asset, denominated in HKD and carried at a fixed interest rate of 4.14% (2022: 4.82%) per annum. The bank deposit was restricted to access the amount on demand to secure a banking facility of USD26,900,000 (equivalent to approximately HKD210,121,000) (2022: USD26,900,000 (equivalent to approximately HKD210,121,000) (2022: USD26,900,000 (equivalent to approximately HKD209,739,000)) granted to the Group.

At 31 December 2023 and 2022, a restricted bank deposit of approximately HKD10,994,000 (2022: HKD22,816,000) was classified as a non-current asset, and HKD20,021,000 (2022: HKD nil) was classified as a current asset denominated in RMB and carried at a fixed interest rate of 1.25% (2022: 1.25%) per annum. The bank deposit was restricted to access the amount on demand to secure a banking facility of RMB350,000,000 (equivalent to approximately HKD384,790,000) (2022: RMB350,000,000) (equivalent to approximately HKD395,570,000) granted to the Group.

(b) Bank balances and cash – held on behalf of customers

The Group maintains trust and segregated account with a bank to hold bank balances on behalf of cash and margin clients arising from the regulated activities governed under the Securities and Futures Commission (the "**SFC**"). The Group has recognised the related bank balances as "bank balances and cash – held on behalf of customers" in the current assets and the related payables due to timing difference between trade date and settlement date as "trade payables" in the current liabilities (refer to Note 28 to the consolidated financial statements) given that the Group is liable for any loss or misappropriation of clients' bank balances under the "Securities and Futures Ordinance (Cap. 571)" (the "**SFO**") governed by the SFC.

At 31 December 2023, the balance of bank balances and cash held on behalf of customers was approximately HKD23,927,000 (2022: HKD20,745,000).

(c) Bank balances and cash

At 31 December 2023, the bank balances and cash comprised of time deposits with original maturity date less than 3 months with banks of approximately HKD32,093,000 (2022: HKD 4,535,000), which carried at fixed interest rates from 5.34% to 5.80% (2022: 3.88% to 4.50%) per annum, and were withdrawn upon their respective dates of maturities. At 31 December 2023, the bank balances of approximately HKD132,594,000 (2022: HKD98,131,000) carried at market interest rates from 0.50% to 6.00% (2022: 0.09% to 4.82%) per annum.

At 31 December 2023, the bank balances and cash and restricted bank deposits held in the bank accounts located in the PRC and denominated in RMB were approximately HKD98,735,000 (2022: HKD57,833,000). RMB is not freely convertible into any of the foreign currencies in the PRC. Under the "Foreign Exchange Control Regulations and Administration of Settlement, Sales and Payment of Foreign Exchange Regulations" governed by the State Administration of Foreign Exchange in the PRC, the Group is permitted to exchange RMB into foreign currencies through the respective bank authorisation to conduct the foreign exchange businesses.

Notes to the Consolidated

For the year ended 31 December 2023

27. ASSETS CLASSIFIED AS HELD FOR SALE

	2023 HKD'000	2022 HKD'000
Investment properties		
Hong Kong (Note (i))	237,000	261,500
Beijing (Note (ii))	522,765	-
	759,765	261,500

Notes:

- (i) As at 31 December 2022, the Group had committed a plan of disposal of an investment property in Hong Kong. As at 31 December 2023, the carrying value of the investment property was HKD237,000,000 (2022: HKD261,500,000). The Group had actively solicited but yet received reasonable offer. In response, the Group further reduced the price so that the investment property continued to be actively marketed at a price that was reasonable. As at 31 December 2023, the sale of the property was not yet completed and as a result, it was presented as assets classified as held for sale in the consolidated financial statements. As a result of the valuation, a decrease in fair value of the investment property, net of tax, of approximately HKD24,500,000, and deferred tax charge thereon, of approximately HKD4,043,000, have been recognised in profit or loss included in "decrease in fair value of investment properties" during the year.
- (ii) During the year ended 31 December 2023, the Group had committed another plan of disposal of the investment property in Beijing with carrying value of HKD522,765,000. As at 31 December 2023, the sale of the property was not yet completed and as a result, it was presented as assets classified as held for sale in the consolidated financial statements.

28. TRADE AND OTHER PAYABLES

	2023 HKD'000	2022 HKD'000
Trade payables arising from:		
– Other than financial services segment	148,519	118,540
– Financial services segment	23,979	27,682
Total trade payables	172,498	146,222
Accruals, receipts in advance, temporary receipts and other payables	164,602	120,550
Total trade and other payables	337,100	266,772

For the year ended 31 December 2023

28. TRADE AND OTHER PAYABLES (Continued)

The following is an ageing analysis of trade payables arising from other than financial services segment, which is presented based on the invoice date or transaction date, where applicable, at the end of reporting period:

	2023 HKD'000	2022 HKD'000
0 to 30 days	121,248	74,016
31 to 60 days	21,940	35,496
61 to 90 days	3,239	4,233
Over 90 days	2,092	4,795
	148,519	118,540

The average credit period granted by the suppliers or service providers arising from other than financial services segment is approximately 90 days (2022: 90 days).

Trade payables arising from financial services segment

	2023 HKD'000	2022 HKD'000
Trade payables arising from the ordinary course of business of dealing in securities:		
– Cash clients	22,671	18,626
– Margin clients	1,308	1,976
– Clearing house	-	7,080
	23,979	27,682

The balances of trade payables arising from financial services segment represented the outstanding balance due to cash and margin clients in respect of the bank balances temporarily received in the trust and segregated account held on behalf of cash and margin clients arising from the regulated activities governed under the SFC (refer to Note 26(b) to the consolidated financial statements). At 31 December 2023, the balance of the trust and segregated account was approximately HKD23,927,000 (2022: HKD20,745,000).

The settlement terms of trade payables arising from the ordinary course of business of dealing in securities are either one or two trading days after the trade date depending on the categories of the underlying securities transactions are executed. No ageing analysis is disclosed for the trade payables arising from financial services segment, as in the opinion of the directors, an ageing analysis is not meaningful in the view of the business nature of dealing in securities and margin financing.

For the year ended 31 December 2023

29. DEFERRED TAXATION

For the purpose of presentation in the consolidated statement of financial position, deferred tax assets and liabilities are offset when there is a legally enforceable right to offset under the same tax authorities. The following table is the analysis of the deferred tax balances for financial reporting purpose at 31 December 2023 and 2022:

	2023 HKD'000	2022 HKD'000
Deferred tax assets Deferred tax liabilities	(14,411) 336,745	(17,166) 338,757
	322,334	321,591

The components of deferred tax (assets)/liabilities recognised in the consolidated statement of financial position and the related movements during the year were as follows:

	Revaluation of leasehold land and buildings HKD'000	Revaluation of investment properties HKD'000	Accelerated tax depreciation HKD'000	Undistributed profits of the PRC subsidiaries HKD'000		Fair value adjustment on intangible	Total
					Tax loss	assets	
					HKD'000	HKD'000	HKD'000
At 1 January 2022	259,443	80,037	9,528	73	(36,974)	15,673	327,780
Charged to profit or loss	-	(289)	1,373	-	(26)	-	1,058
Charged to other comprehensive							
income	8,283	-	-	-	-	-	8,283
Exchange realignment	(11,143)	(4,992)	(2)	-	607	-	(15,530)
At 31 December 2022	256,583	74,756	10,899	73	(36,393)	15,673	321,591
Charged to profit or loss	(556)	(11,104)	5,813	-	2,986	(331)	(3,192)
Charged to other comprehensive							
income	10,060	-	-	-	-	-	10,060
Exchange realignment	(4,682)	(1,616)	7	-	166	-	(6,125)
At 31 December 2023	261,405	62,036	16,719	73	(33,241)	15,342	322,334

At 31 December 2023, a total amount of unused tax losses of approximately HKD995,985,000 (2022: HKD1,248,187,000) arising from different group entities is available to be offset against the future taxable profits available in the relevant tax jurisdictions. To the extent of approximately HKD191,493,000 (2022: HKD435,462,000) in respect of the unused tax losses was recognised as deferred tax assets at 31 December 2023 due to the future taxable profits and tax planning opportunities can be foreseen. For the year ended 31 December 2023, the Group had utilised the deferred tax asset arising from the unused tax losses of approximately HKD2,986,000 (2022: recognised deferred tax asset arising from the unused tax losses of approximately HKD2,000) and did not write off or impair the balance of deferred tax assets for both current and prior year.

For the year ended 31 December 2023

29. DEFERRED TAXATION (Continued)

Deferred tax assets not recognised

In accordance with the Group's accounting policy as set out in Note 4(m) to the consolidated financial statements, the Group has not recognised deferred tax assets in respect of the remaining unused tax losses of approximately HKD804,492,000 (2022: HKD812,725,000) due to the unpredictability of future taxable profits against the unused tax losses that can be utilised in the relevant tax jurisdictions. All of the unused tax losses can be carried forward indefinitely under the tax regulations, except for those arising from the PRC subsidiaries of approximately HKD220,528,000 (2022: HKD435,109,000), which can be carried forward only for five years from the recognition date of unused tax losses.

30. BANK BORROWINGS

	2023 HKD'000	2022 HKD'000
Current portion:		
Secured with variable interest-rate bank borrowings that are repayable: – within one year	813,760	549,790
Non-current portion:		
Secured with variable interest-rate bank borrowings that are repayable:		
– over one year but within two years	306,483	710,535
– over two years but within five years	229,721	183,720
– over five years	36,882	-
	573,086	894,255
Total bank borrowings	1,386,846	1,444,045

At 31 December 2023, the Group had secured with variable interest-rate bank borrowings, carried at interest rates from approximately 1.92% to 7.87% (2022: 2.51% to 7.40%) per annum. The weighted average effective interest rate charged during the year was approximately 6.20% (2022: 6.20%) per annum.

At 31 December 2023, the Group's borrowings were secured by: (i) mortgages over the leasehold land and buildings, outlet mall buildings, investment properties (including investment properties in assets classified as held for sale), right-of-use assets and restricted bank deposits, with the respective carrying amounts of approximately HKD250,000,000, HKD1,532,925,000, HKD1,253,643,000, HKD428,258,000 and HKD51,015,000 (2022: HKD277,200,000, HKD1,573,708,000, HKD1,333,346,000, HKD454,292,000 and HKD42,816,000); (ii) shares of certain of the Company's subsidiaries; (iii) corporate guarantees provided by the Company and certain of its subsidiaries and a related party; and (iv) personal guarantee provided by directors of the Group, to secure the banking facilities offered to the Group.

At 31 December 2023 and 2022, all of the bank borrowings are repayable in accordance with the agreed repayment schedules subject to the fulfilment of covenants. If the Group breaches any of the covenants, the associated bank borrowings will become repayable on demand. Further details of the liquidity risk management is set out in Note 38(b)(iv) to the consolidated financial statements. At 31 December 2023 and 2022, none of the covenants had been breached.

For the year ended 31 December 2023

30. BANK BORROWINGS (Continued)

At 31 December 2023, the Group was offered a total amount of banking facilities of approximately HKD1,731,123,000 (2022: HKD1,473,606,000) for the usage of bank borrowings available to the Group. At 31 December 2023, the Group had utilised bank borrowings of approximately HKD1,386,846,000 (2022: HKD1,444,045,000).

31. LEASE LIABILITIES

The following table shows the remaining future minimum lease payments under non-cancellable tenancy agreements recognised as lease liabilities at 31 December 2023 and 2022, which were fall due as follows:

	202	23	2022	
	Present		Present	
	value of	Total	value of	Total
	minimum	minimum	minimum	minimum
	lease	lease	lease	lease
	payments	payments	payments	payments
	HKD'000	HKD'000	HKD'000	HKD'000
Within one year	17,255	18,168	11,484	12,264
Over one year but within two years	12,981	14,820	12,257	13,994
Over two years but within five years	41,650	54,451	38,517	50,379
Over five years	118,594	229,601	127,892	256,558
	470.005	000 070		000.004
	173,225	298,872	178,666	320,931
	400 400	247.040	400.450	222.405
	190,480	317,040	190,150	333,195
Less: Total future interest expenses		(126,560)		(143,045)
		(120,000)		(140,040)
Present value of lease liabilities		190,480		190,150

For the year ended 31 December 2023

31. LEASE LIABILITIES (Continued)

The analysis of the carrying amount of lease liabilities at 31 December 2023 and 2022 was as follows:

	Investment property HKD'000	Properties leased for own use HKD'000	Motor vehicles HKD'000	Total HKD'000
At 1 January 2022	204,575	444	272	205,291
Interest expenses	13,360	30	10	13,400
Repayments	(9,513)	(474)	(149)	(10,136)
Exchange realignment	(18,405)	-	-	(18,405)
At 31 December 2022	190,017	_	133	190,150
Additions	_	1,128	_	1,128
Interest expenses	12,747	40	3	12,790
Repayments	(7,782)	(323)	(136)	(8,241)
Exchange realignment	(5,347)		_	(5,347)
At 31 December 2023	189,635	845	_	190,480

The present value of the remaining future minimum lease payments under non-cancellable tenancy agreements is analysed as follows:

	2023 HKD'000	2022 HKD'000
Current liabilities Non-current liabilities	17,255 173,225	11,484 178,666
	190,480	190,150

32. AMOUNT DUE FROM/(TO) A RELATED PARTY

	2023 HKD'000	2022 HKD'000
Amount due from a related party	2,089	_
Amount due to a related party	-	(113)

The related party is an entity commonly controlled by Mr. Cheng Tun Nei, who acts as Chairman, Chief Executive Officer and a substantial shareholder of the Company. At 31 December 2023 and 2022, the balance of amount due from/(to) a related party was unsecured, interest-free and repayable on demand.

For the year ended 31 December 2023

32. AMOUNT DUE FROM/(TO) A RELATED PARTY (Continued)

Particulars of amount due from a related party disclosed pursuant to the Hong Kong Companies Ordinance are as follows:

	As at 1 January 2022 HKD'000	Maximum outstanding balance during the period HKD'000	As at 31 December 2022 HKD'000	Maximum outstanding balance during the period HKD'000	As at 31 December 2023 HKD'000
Amount due from a related party	-	_	_	2,089	2,089

33. AMOUNTS DUE TO DIRECTORS

	2023 HKD'000	2022 HKD'000
Amounts due to directors	59,892	21,989

At 31 December 2023 and 2022, the balance of amounts due to directors was unsecured, interest bearing and repayable on demand.

34. SHARE CAPITAL

	Number of shares ′000	Nominal value HKD'000
Authorised:		
Ordinary shares of HKD0.10 (2022: HKD0.10) each		
At 1 January 2022 and 2023, 31 December 2022 and 2023	20,000,000	2,000,000
Issued and fully paid: (Note (i))		
Ordinary shares of HKD0.10 (2022: HKD0.10) each		
At 1 January 2022 and 2023, 31 December 2022 and 2023	2,974,225	297,422

Note:

(i) All of the ordinary shares issued by the Company and credited as fully paid ranked pari passu with the issued ordinary shares of the Company in all respects, except for not entitled to any distribution of dividend.

For the year ended 31 December 2023

35. SHARE OPTION SCHEME

On 25 June 2021, shareholders of the Company have approved and adopted a share option scheme (the "**2021 Scheme**") for the purpose of providing eligible participants with the opportunity to acquire proprietary interests in the Company and to encourage participants to work towards enhancing the value of the Company and its shareholders as a whole. All Directors, full-time employees and any other persons who, at the sole discretion of the board of directors, have contributed to the Group are eligible to participate in the 2021 Scheme.

At the annual general meeting of the Company held on 23 June 2023, shareholders of the Company have approved the termination of the 2021 scheme and adopted a new share option scheme (the "**2023 Scheme**").

Pursuant to the 2021 and the 2023 Schemes, shares which may be issued upon exercise of all options to be granted under the two schemes or any other share option scheme adopted by the Company must not in aggregate exceed 10% of the shares of the Company in issue on the date of adoption. The Company may renew this 10% limit with shareholders' approval provided that each such renewal may not exceed 10% of shares in the Company in issue as at the date of the shareholders' approval.

Under the 2023 Scheme, the Directors may at their discretion grant options to eligible participants ("**Eligible Participants**") including: (i) the directors, chief executive and employees of the Company or any of its subsidiaries; (ii) the directors, chief executive and employees of the holding companies, fellow subsidiaries or associated companies of the Company; and (iii) any person(s) (whether a natural person, a corporate entity or otherwise) who provide services to the Group on a continuing and recurring basis in its ordinary and usual course of business which are in the interest of the long-term growth of the Group, including (a) suppliers of services to any member of the Group; and (b) advisors (professional or otherwise) or consultants to any area of business or business development of any member of the Group, but for the avoidance of doubt excludes placing agents or financial advisers providing advisory services for fundraising, mergers or acquisition, professional service providers such as auditors or valuers who provide assurance, or are required to perform their services with impartiality and objectivity ("**Service Providers**").

The total number of Shares which may be issued upon the exercise of all options to be granted under the 2023 Scheme and all options and awards to be granted under any other share option scheme(s) and share award scheme(s) of the Company shall not exceed 297,422,523, representing approximately 10.0% of the issued Shares ("**Scheme Mandate Limit**"). Within the Scheme Mandate Limit, the total number of Shares which may be issued upon exercise of all options to be granted to Service Providers shall not exceed 29,742,252 Shares, representing approximately 1.0% of the total issued Shares ("**Service Provider Sublimit**").

The total number of Shares issued and to be issued upon exercise of the options and awards granted to each Eligible Participant or grantee (including exercised and outstanding options but excluding any options and awards lapsed in accordance with the terms of such schemes) in any twelve 12-month period up to the date of grant shall not exceed 1% of the total issued Shares at the date of grant ("**Individual Limit**"). Where it is proposed that any offer is to be made to an Eligible Participant (or where approximate, an existing grantee) which would result in the Shares issued and to be issued upon exercise of all options and awards granted and to be granted to such person (including exercised, cancelled and outstanding options and awards) in the 12-month period up to and including the relevant date of grant to exceed his, her or its Individual Limit, such offer and any acceptance thereof must be conditional upon approval by the Shareholders in the general meeting with such Eligible Participant (or where appropriate, an existing grantee) and his, her or its associates abstaining from voting.

Unless approved by the shareholders of the Company in a general meeting with the issue of a circular to the shareholders specifying the identity of the eligible participants, the number and terms of the share options to be granted or previously granted to the eligible participants, the board of directors shall not grant any share options to any eligible participants which, if exercised, would result the eligible participants becoming entitled to subscribe for such number of shares as, when aggregated with the total number of shares of the Company already issued or to be issued upon the exercise of the share options granted to the eligible participants (including those exercised or unexercised share options) under the Scheme or any other share option scheme adopted by the Company in any 12-month period shall not exceed 1% of the shares of the Company for issue on the date of approval.

For the year ended 31 December 2023

35. SHARE OPTION SCHEME (Continued)

The period within the share options must be exercised will be specified by the Company when the share options was granted. The offer of a grant of options may be accepted within 30 days from the date of offer, upon payment of a nominal consideration of HK\$1 in total by the grantee. The exercise period of the options granted is determined by the Board, save that such a period shall not be more than 10 years from the date of offer of the options subject to the provisions for early termination as set out in the 2023 Scheme.

The subscription price of the shares of the Company to be issued upon the exercise of share options shall be no less than the higher of: (i) the closing price of the shares of the Company as stated in the daily quotation sheets issued by the Stock Exchange on the date of offer of the options which must be a trading day; and (ii) the average closing price of the shares of the Company as stated in the daily quotation sheets issued by the Stock Exchange for the five trading days immediate preceding the date of offer. The subscription price of the shares of the Company will be approved by the board of directors at the time when the share options is offered to the eligible participants.

The details of the principal terms and conditions of the 2023 Scheme were summarised in the circular of the Company dated 28 April 2023.

No options have been granted under the 2021 Scheme since its adoption. The 2021 Scheme was terminated by the Shareholders at the annual general meeting held on 23 June 2023. No Shares shall be available for issue and no further options shall be granted under the 2021 Scheme upon its termination.

No share option was granted, exercised, cancelled, or lapsed and, there was no outstanding share option under the 2021 Scheme adopted by the Company.

The number of options available for grant under the scheme mandate of the 2021 Scheme as at 1 January 2023 and 31 December 2023 were 297,422,523 and nil respectively.

No options have been granted under the 2023 Scheme since its adoption. The remaining life of the scheme is 9 years.

No share option was granted, exercised, cancelled, or lapsed and, there was no outstanding share option under the 2023 Scheme adopted by the Company.

The number of options available for grant under the Scheme Mandate Limit of the 2023 Scheme as at 1 January 2023 and 31 December 2023 were nil and 297,422,523 respectively. The number of options available for grant under the Service Provider Sublimit of the 2023 Scheme as at 1 January 2023 and 31 December 2023 were nil and 29,742,252 respectively.

36. RESERVES

The Company level	Share premium HKD'000	Contributed surplus HKD'000	Accumulated losses HKD'000	Total HKD'000
At 1 January 2022	1,071,657	586,774	(160,505)	1,497,926
Loss for the year	-	_	(39,542)	(39,542)
Dividend paid (Note 12)		-	(14,871)	(14,871)
At 31 December 2022	1,071,657	586,774	(214,918)	1,443,513
Loss for the year	-	-	(16,111)	(16,111)
Forfeiture of unclaimed dividends	-	-	5	5
Dividend paid (Note 12)		_	(14,871)	(14,871)
At 31 December 2023	1,071,657	586,774	(245,895)	1,412,536

For the year ended 31 December 2023

36. RESERVES (Continued)

The following describes the nature and purpose of each reserve within the equity attributable to owners of the Company:

Name of reserve	Nature and purpose of reserve
Contributed surplus	Contributed surplus of approximately HKD63,561,000 represents the excess of fair value of shares of the subsidiaries acquired and the nominal value of the shares of the Company issued for the acquisition at the time of the group reorganisation on 9 February 1995. The remaining balance of approximately HKD523,213,000 represents the implementation of capital reduction in the prior year of 2012 in connection with the par value of each existing share as if HKD0.50 each in the issued capital of the Company was reduced by HKD0.40 each.
Share premium	A premium amount subscribed for the shares of the Company in excess of the nominal value of the shares of the Company and any excess of consideration shares of the Company issued over the carrying amount of the acquired non-controlling interests, less the amount of expenses incurred in connection with the issue.
Properties revaluation reserve	Fair value gains/(losses) arising on revaluation of properties (other than investment properties) and the accumulated balance is not distributable.
Translation reserve	Foreign exchange gains/(losses) arising from translation of net assets of foreign operations into the presentation currency of the Company at the end of reporting period.
Other reserve	Other reserves represent the difference between the consideration and the carrying amount of the net assets attributable to the additional and reduction of interests in subsidiaries being acquired from and disposed to non-controlling equity holders respectively.
Accumulated losses	Accumulated net gains/(losses) recognised in profit or loss.

The above reserves cannot be used for any purpose other than those for which they are created. Details of the movements of the Group's reserves are disclosed in the consolidated statement of changes in equity.

For the year ended 31 December 2023

37. CAPITAL RISK MANAGEMENT

The Group's primary objectives when managing capital are to safeguard the Group's ability to continue as a going concern in order to provide returns for its shareholders and benefits for other stakeholders, by pricing products and services commensurately with the level of risk and by securing access to finance at a reasonable cost.

The Group actively and regularly reviews and manages its capital structure to maintain a balance between the higher shareholders' return that might be possible with higher levels of borrowings and the advantages and security afforded by a sound capital position, and makes adjustments to the capital structure to reduce cost of capital and risks associated with each class of capital, including the amount of dividend paid to shareholders, return capital to shareholders, issue new shares, raising new debts or sell assets to reduce debts in light of changes in economic conditions. The Group's overall strategy and capital structure remained similar against the prior year of 2022.

The Group monitors its capital structure on the basis of an adjusted net debt-to-equity ratio. For this purpose, the adjusted net debt is defined as total debt (which includes trade and other payables, amounts due to a joint venture, a related party and directors, lease liabilities and bank borrowings), less bank balances and cash and restricted bank deposits. The total equity attributable to owners of the Company comprised of share capital and reserves.

	2023 HKD'000	2022 HKD'000
Trade and other payables	337,100	266,772
Amount due to a joint venture	-	534
Amount due to a related party	-	113
Amounts due to directors	59,892	21,989
Lease liabilities	190,480	190,150
Bank borrowings	1,386,846	1,444,045
Total debt	1,974,318	1,923,603
Less:		
– Bank balances and cash	(132,594)	(98,131)
 Restricted bank deposits 	(51,015)	(59,206)
Net debt	1,790,709	1,766,266
Total equity attributable to owners of the Company	2,531,009	2,825,062
Net debt-to-equity ratio	71%	63%

The adjusted net debt-to-equity ratio at 31 December 2023 and 2022 were as follows:

One of the Company's subsidiaries is registered with the SFC to conduct regulated activities governed under the SFC. The subsidiary is required to comply with the minimum liquid capital requirement under the Securities and Futures (Financial Resources) Rules (the "**SF(FR)R**") of the SFO. Under the SF(FR)R, the subsidiary must maintain at a certain level of liquid capital, being calculated by the assets and liabilities adjusted as determined by the SF(FR)R, in excess of the statutory floor requirement of HKD3,000,000 or 5% of the total adjusted liabilities, whichever is higher, and also maintain a 20% buffer of the required liquid capital. The directors monitor, on a daily basis, the required liquid capital of the subsidiary to ensure that it satisfies the minimum liquid capital requirement for both current and prior year.

For the year ended 31 December 2023

38. FINANCIAL INSTRUMENTS

(a) Categories of financial instruments

The following table provides the carrying amounts and fair values of the financial instruments, comprised of financial assets and financial liabilities, at 31 December 2023 and 2022:

	202	3	2022	
	Carrying	Fair	Carrying	Fair
	amount	value	amount	value
	HKD'000	HKD'000	HKD'000	HKD'000
Financial assets:				
At fair value through profit or loss:				
– Listed equity securities in Hong Kong	31,926	31,926	54,455	54,455
- Unlisted investment	71,096	71,096	72,839	72,839
At amortised cost: – Trade and other receivables	192,809	(Note)	206,987	(Note)
– Amounts due from joint ventures	38,935	(Note)	39,170	(Note)
– Amount due from an associate	1,453	(Note)	-	(Note)
– Amount due from a related party	2,089	(Note)	_	(Note)
– Advances to customers in margin financing	135,334	(Note)	177,161	(Note,
– Loans receivable	56,537	(Note)	56,247	(Note,
 Restricted bank deposits 	51,015	(Note)	59,206	(Note,
– Bank balances and cash	156,521	(Note)	118,876	(Note,
Financial liabilities:				
At amortised cost:				
 Trade and other payables 	332,196	(Note)	262,798	(Note
– Amount due to a joint venture	_	(Note)	534	(Note
– Amount due to a related party	-	(Note)	113	(Note
– Amounts due to directors	59,892	(Note)	21,989	(Note,
– Bank borrowings	1,386,846	(Note)	1,444,045	(Note,
Financial instrument:				
– Lease liabilities	190,480	(Note)	190,150	(Note)

Note: The directors consider the carrying amounts of financial instruments measured at amortised cost were approximate to their fair values on the grounds that either of their maturity periods are short or their effective interest rates for interest-bearing financial instruments as disclosed in Note 38(b)(ii) to the consolidated financial statements were approximate to the relevant discount rates used to reflect the credit risks of the borrowers or the Group at 31 December 2023 and 2022.

For the year ended 31 December 2023

38. FINANCIAL INSTRUMENTS (Continued)

(b) Financial risk management objectives and policies

The Group's financial instruments as defined in Note 4(p) to the consolidated financial statements included financial assets at FVTPL, trade and other receivables, amounts due from a related party, joint ventures and associates, advances to customers in margin financing, loans receivable, restricted bank deposits, bank balances and cash, trade and other payables, amounts due to a related party, directors and a joint venture, bank borrowings and lease liabilities.

Details of these financial instruments are disclosed in the respective notes to the consolidated financial statements. The risks associated with these financial instruments mainly include foreign currency risk, interest rate risk, credit risk, liquidity risk and equity price risk. The policies on how to mitigate these risks are further disclosed as below. The management regularly reviews these exposures to ensure appropriate policies are implemented on a timely and effective manner to minimise the potential adverse impact on the financial position and financial performance of the Group.

(i) Foreign currency risk

At 31 December 2023 and 2022, there were subsidiaries of the Company exposed to foreign currency risk primarily through sales and purchases which give rise to monetary assets and liabilities that are denominated in a foreign currency, i.e. a currency other than the functional currency of the operations to which they relate. The currencies giving rise to this risk are primarily those monetary assets and liabilities denominated in RMB and USD.

The Group did not enter into any financial derivatives to hedge against its foreign currency risk, as in the view of the directors, the associated foreign currency risk is not significant to the Group based on the result of the sensitivity analysis for both current and prior year.

For the foreign currency risk exposure arising from the possible movement of exchange rate between HKD and USD on those monetary assets and liabilities denominated in USD was insignificant since HKD is pegged to USD for both current and prior year.

At 31 December 2023 and 2022, the carrying amounts of monetary assets and liabilities that were denominated in RMB mainly exposed the Group to foreign currency risk were as follows:

	Liabilities		Ass	iets
	2023 HKD'000	2022 HKD'000	2023 HKD'000	2022 HKD'000
RMB	28,540	39,580	32,795	49,197

For the year ended 31 December 2023

38. FINANCIAL INSTRUMENTS (Continued)

(b) Financial risk management objectives and policies (Continued)

(i) Foreign currency risk (Continued)

Sensitivity analysis

The following table details the sensitivity analysis of RMB/HKD. 5% is the sensitivity rate used when reporting the foreign currency risk internally to key management personnel and represents the management best estimate of the possible change of RMB/HKD in the foreseeable future. The sensitivity analysis includes only the monetary assets and liabilities that are denominated in RMB exposed the Group to foreign currency risk, with the adjustments arising from the translation of RMB/HKD at the end of each reporting period for a 5% change determined in the possible change of RMB/HKD. A positive (2022: positive) number below indicates a decrease in loss (2022: a decrease in loss) for the year, net of tax, and an increase (2022: an increase) in retained profits when RMB strengthens 5% against HKD at the end of reporting period. For a 5% weakening of RMB against HKD, there would be an equal and opposite impact against net loss (2022: net loss) for the year, net of tax, and retained profits, and the balances below would be negative (2022: negative).

For the purpose of presentation, the amount of foreign currency risk exposure are shown in HKD, being translated by using the spot rate of RMB/HKD at the end of reporting period.

	2023 HKD'000	2022 HKD'000
Decrease in loss for the year, net of tax	213	481

The above sensitivity analysis was determined by assuming that the possible change of RMB/HKD had been occurred at the end of reporting period and applied to those subsidiaries with foreign currency risk exposure in existence, and all other risk variables, in particular the market interest rate remained constant for both current and prior year.

The stated changes represent the best estimate by the management on the possible change of RMB/HKD over the period until the next annual reporting date. In this respect, it is assumed that the pegged USD/ HKD would be materially unaffected by any changes in movement of RMB/HKD. The sensitivity analysis represents an aggregation of the effect on the affected subsidiaries during the year, being translated into HKD from RMB at the prevailing exchange rate at the end of reporting period for the purpose of presentation.

The key assumptions used in the sensitivity analysis is performed on the same basis for the prior year of 2022.

For the year ended 31 December 2023

38. FINANCIAL INSTRUMENTS (Continued)

(b) Financial risk management objectives and policies (Continued)

(ii) Interest rate risk

Interest rate risk is the risk that the fair value or future cash flows of a financial instrument will be fluctuated under the changes in market interest rate.

The Group is exposed to fair value interest rate risk mainly arises from fixed interest-rate bank deposits, loans receivable and lease liabilities. The directors consider that the associated fair value interest rate risk is insignificant due to the bank deposits and loans receivable are within short maturity periods for both current and prior year.

The Group is also exposed to cash flow interest rate risk mainly arises from variable interest-rate bank deposits, advances to customers in margin financing, cash clients including in trade receivables and bank borrowings. It is the Group's policy to keep certain of the bank deposits at floating interest rates in order to minimise the associated fair value interest rate risk for both current and prior year.

The Group's cash flow interest rate risk is mainly concentrated on the possible change of Hong Kong Interbank Offered Rate ("**HIBOR**"), Loan Prime Rate and the PBOC benchmark interest rate arising from the bank borrowings denominated in HKD, USD and RMB.

The Group did not enter into any financial derivatives to hedge against its exposure to interest rate risk. The management monitors the interest rate risk exposure on an ongoing basis.

Sensitivity analysis

The following details the sensitivity analysis for the possible change in net loss (2022: net loss) for the year, net of tax, and retained profits that would arise by assuming that the possible changes in the interest rates had been occurred at the end of reporting period and applied to remeasure the interestbearing financial instruments held by the Group which expose to fair value interest rate risk at the end of reporting period. In respect of the cash flow interest rate risk arising from variable interest-rate financial instruments held by the Group, the impact on net loss (2022: net loss) for the year, net of tax, and retained profits is estimated as an annualised impact on interest expenses or income of such a change of interest rates.

The key assumptions used in the sensitivity analysis is performed on the same basis for the prior year of 2022.

A 50 basis point increase or decrease used when reporting the interest rate risk internally to key management personnel and represents the management best estimate of the possible change of interest rates in the foreseeable future.

For the year ended 31 December 2023

38. FINANCIAL INSTRUMENTS (Continued)

(b) Financial risk management objectives and policies (Continued)

(ii) Interest rate risk (Continued)

Sensitivity analysis (Continued)

If the interest rates on bank deposits, advances to customers in margin financing and cash clients including in trade receivables were 50 basis points (2022: 50 basis points) higher/lower, with all other variables held constant, the net loss (2022: net loss) for the year, net of tax, would decrease/increase and retained profits would increase/decrease by approximately HKD1,143,000 (2022: HKD1,261,000) attributable to the cash flow interest rate risk exposure on variable interest-rate bank deposits, advances to customers in margin financing and cash clients including in trade receivables.

In addition, if the interest rates on bank borrowings were 50 basis points (2022: 50 basis points) higher/ lower, with all other variables held constant, the net loss (2022: net loss), net of tax, would increase/ decrease and retained profits would decrease/increase by approximately HKD5,790,000 (2022: HKD6,029,000) attributable to the cash flow interest rate risk exposure on variable interest-rate bank borrowings.

The stated changes represent the best estimate by the management on the possible changes of interest rates over the period until the next annual reporting date.

(iii) Credit risk

Credit risk refers to the risk that a counterparty will default on its contractual obligations resulting in a financial loss to the Group.

The Group's credit risk is primarily attributable to trade and other receivables, advances to customers in margin financing and loans receivable. The Group does not provide any financial guarantee which would expose the Group to credit risk for both current and prior year. The management has an appropriate credit policy and monitors the credit risk exposure on an ongoing basis.

In order to minimise the credit risk, the management has delegated a team who is responsible for determination of credit limits, credit approvals and other monitoring procedures on trade debtors who required individual credit evaluation to ensure that follow-up actions are taken immediately to recover overdue trade debts. To be specific, the evaluation focuses on the trade debtors' past history of making repayments when due and current ability to pay, market value of pledged securities, and taken into account of information specific to the trade debtors as well as pertaining to the macroeconomic environment where the trade debtors located. Ongoing credit evaluation is performed on the financial condition of trade debtors. Trade debtors with balances that are more than a reasonable period of past due are requested to settle all outstanding balances before any further credit is granted.

Except for the balance of advances to customers in margin financing and loans receivable, the Group does not obtain any securities collateral from trade debtors. However, the Group regularly reviews the recoverable amount of each individual trade debts at the end of each reporting period to ensure that adequate loss allowance is made for irrecoverable amounts.

For the year ended 31 December 2023

38. FINANCIAL INSTRUMENTS (Continued)

(b) Financial risk management objectives and policies (Continued)

(iii) Credit risk (Continued)

Concentration of credit risk

(a) Other than financial services segment

The Group had a concentration of credit risk in relation to trade receivables arising from the trade debtors located in other than financial services segment was approximately 42% (2022: 15%) and 62% (2022: 48%) of total trade receivables of these segments were due from the largest customer and top five customers respectively. These trade receivables were mainly for those trade debtors with sounded credit standing or with whom the Group had no default repayment history. The credit risk of trade debtors was limited because they are with good repayment history and the default risk arising from the market and geographical location where the trade debtors located has an influence on the credit risk but to a lesser extent.

(b) Financial services segment

Financial services segment has put in place a well-established credit policy governing the credit limits granted to customers. Customers were generally required to deposit listed equity securities, properties or other appropriate assets with the Group for securing their borrowings. The credit risks arising from these customers are regularly monitored by the management with reference to the realisable values of the securities collateral and individual credit risk assessments. For the default risk of the market and geographic location where the customers located also has an influence on the credit risk but to a lesser extent. For the trade receivables arising from the clearing house is at a high credit standing and the management does not expect the clearing house will fail to meet any of its obligations.

The Group had a concentration of credit risk in relation to advances to customers in margin financing and loans receivable was 15% (2022: 15%) and 58% (2022: 56%) of total receivables of this segment were due from the largest customer and top five customers respectively. These trade receivables were mainly for those customers with sounded credit standing or with whom the Group possessed the ownership over their securities collateral. Details of the credit quality and the maximum exposure to credit risk in terms of the advances to customers in margin financing and loans receivable are set out in Notes 23 and 24 to the consolidated financial statements, respectively.

For the year ended 31 December 2023

38. FINANCIAL INSTRUMENTS (Continued)

(b) Financial risk management objectives and policies (Continued)

(iii) Credit risk (Continued)

Loss allowance calculation of trade receivables

The Group adopted the simplified approach to provide for ECLs prescribed by HKFRS 9, which permits the use of the lifetime ECLs for all of the trade receivables balances. At 31 December 2023, the loss allowance of trade receivables was determined in the following provision matrix on the basis of the ageing analysis as disclosed in Note 22 to the consolidated financial statements. The ECLs below also incorporated forward-looking information and groupings of various customers' segments with similar loss patterns in the ECLs calculations, which reflected the probability-weighted outcome, time value of money and reasonable and supportable information that is available at the reporting date.

	Weighted average expected loss rate %	Gross carrying amount HKD'000	Loss allowance HKD'000
Gross carrying amount of trade debtors subject to provision matrix:			
0 to 30 days	1.2	27,008	330
31 to 60 days	11.0	1,951	214
61 to 90 days	12.6	900	113
91 to 180 days	16.6	1,406	233
More than 180 days	16.6	12,799	2,125
At 31 December 2023		44,064	3,015

For the year ended 31 December 2023

38. FINANCIAL INSTRUMENTS (Continued)

(b) Financial risk management objectives and policies (Continued)

(iii) Credit risk (Continued)

Loss allowance calculation of trade receivables (Continued)

		Weighted
	Gross	average
Loss	carrying	expected
allowance	amount	loss rate
HKD'000	HKD'000	%

Gross carrying amount of trade debtors subject to provision matrix:

0 to 30 days	1.8	20,043	362
31 to 60 days	2.2	3,378	74
61 to 90 days	2.4	1,619	39
91 to 180 days	2.6	1,178	31
More than 180 days	3.6	14,526	528
At 31 December 2022		40,744	1,034

Loss allowance calculation of other financial assets at amortised cost

Except for the loss allowance recognised on the amounts due from joint ventures, an associate and loans receivable that was calculated under the lifetime ECL calculations being classified as stage 2 or stage 3 as set out in Notes 18, 19 and 24 to the consolidated financial statements, the loss allowance of other receivables and advances to customers in margin financing was immaterial under 12-months ECL calculations being classified as stage 1 for both current and prior year. The credit risks on restricted bank deposits and bank balances and cash are limited because they are placed with reputable banks.

(iv) Liquidity risk

Liquidity risk is the risk that the Group will encounter difficulty in meeting of its obligations associated with its financial liabilities that are settled by delivering cash or other financial asset. Liquidity risk arises from mismatches in the timing and amounts of cash flows, which is inherent to the business operations and investments.

In the management of the liquidity risk, the management regularly monitors and maintains an optimal level of cash and cash equivalents and undrawn borrowing facilities deemed adequate by the management to finance the Group's business operations for meeting its liquidity requirement and mitigate the effects of fluctuations in cash flows at all times.

In addition, there is a minimum liquid capital requirement under the SF(FR)R and a constant need of funding for the financial services segment. The management aims to maintain flexibility in funding for the settlement of securities transactions, margin financing and loans to customers.

For the year ended 31 December 2023

38. FINANCIAL INSTRUMENTS (Continued)

(b) Financial risk management objectives and policies (Continued)

(iv) Liquidity risk (Continued)

The following table details the Group's remaining contractual maturities for its non-derivative financial liabilities based on their agreed repayment terms. The table illustrated below is based on the undiscounted cash flows of financial liabilities according to the earliest date on which the Group can be required to pay. The table includes both principals and interests cash flows:

	Weighted average interest rate %	On demand or less than 1 month HKD'000	1–3 months HKD'000	3–12 months HKD'000	More than 1 year HKD'000	Total undiscounted cash flows HKD'000	Carrying amount at 31.12.2023 HKD'000
2023							
Non-derivative financial liabilities							
Trade and other payables	-	332,196	-	-	-	332,196	332,196
Amounts due to directors	1.8	60,940	-	-	-	60,940	59,892
Bank borrowings	6.2	51,613	81,430	748,374	694,281	1,575,698	1,386,846
Lease liabilities	6.9	99	199	17,870	298,872	317,040	190,480
		444,848	81,629	766,244	993,153	2,285,874	1,969,414
	Weighted	On demand				Total	Carrying
	average	or less than			More than	undiscounted	amount at
	interest rate %	1 month HKD'000	1–3 months HKD'000	3–12 months HKD'000	1 year HKD'000	cash flows HKD'000	31.12.2022 HKD'000
2022							
Non-derivative financial liabilities							
Trade and other payables	-	262,798	-	-	-	262,798	262,798
Amount due to a joint venture	-	534	-	-	-	534	534
Amount due to a related party	-	113	-	-	-	113	113
Amount due to a director	-	21,989	-	-	-	21,989	21,989
Bank borrowings	6.2	10,203	179,802	405,835	1,047,052	1,642,892	1,444,045
Lease liabilities	6.9	1,022	2,044	9,198	320,931	333,195	190,150
		296,659	181,846	415,033	1,367,983	2,261,521	1,919,629

For the year ended 31 December 2023

38. FINANCIAL INSTRUMENTS (Continued)

(b) Financial risk management objectives and policies (Continued)

(v) Equity price risk

Equity price risk is the risk that the fair values of financial assets at FVTPL decrease as a result of the adverse changes of market prices.

The Group's listed equity securities in Hong Kong are listed in the Stock Exchange. Decisions to buy or sell the securities are based on daily monitoring of their performance compared to that of the Hang Seng Index, other market factors and the liquidity needs of the Group.

The Group's unlisted investment was held for trading purposes. The performance of the Group's unlisted investment is assessed regularly against the performance of investment.

The following table demonstrates the sensitivity analysis to every 10% (2022: 10%) change in the fair values of which the directors expect the possible changes of financial assets at FVTPL, with all other variables held constant and before tax, based on their carrying amounts at the end of reporting period.

	Increase/ (decrease) in fair value %	Decrease/ (increase) in loss before income tax expense HKD'000	Increase/ (decrease) in retained profits HKD'000
2023 Listed equity securities in Hong Kong Unlisted Investment	10 10	3,193 7,110	3,193 7,110
		Decrease/ (increase) in loss	Increase/
	Increase/ (decrease) in fair value %	before income tax expense HKD'000	(decrease) in retained profits HKD'000
2022 Listed equity securities in Hong Kong Unlisted investment	10 10	5,446 7,284	5,446 7,284

For the year ended 31 December 2023

38. FINANCIAL INSTRUMENTS (Continued)

(b) Financial risk management objectives and policies (Continued)

(vi) Offsetting financial assets and financial liabilities

The following tables represent details of the Group's financial assets and liabilities subject to offsetting, restricted by the enforceable master netting arrangements or similar agreements between the Group and Hong Kong Securities Clearing Company Limited ("**HKSCC**") at 31 December 2023 and 2022.

		Financial assets subject to offsetting				
		Gross amount of recognised financial liabilities	Net amount of financial assets presented	Related amounts not offset in the consolidated statement of financial position		
	Gross amount of recognised financial assets HKD'000	offset in the consolidated statement of financial position HKD'000	in the consolidated statement of financial position HKD'000	Financial instruments other than cash collateral HKD'000	Cash collateral received HKD'000	Ne amoun HKD'000
At 31 December 2023 Trade receivables from HKSCC	10,983	(10,889)	94	-	-	94
At 31 December 2022 Trade receivables from HKSCC	14,722	(14,722)	_		_	
		Fin	ancial liabilities s	subject to offsettir	Ig	
		Gross amount of recognised financial assets offset	Net amount of financial liabilities presented	Related amo offset i consolidated s financial p	1 the tatement of	
	Gross amount of recognised financial liabilities HKD'000	in the consolidated statement of financial position HKD'000	in the consolidated statement of financial position HKD'000	Financial instruments other than cash collateral HKD'000	Cash collateral received HKD'000	Ne amoun HKD'00
At 31 December 2023	10,889	(10,889)				

For the year ended 31 December 2023

38. FINANCIAL INSTRUMENTS (Continued)

(b) Financial risk management objectives and policies (Continued)

(vi) Offsetting financial assets and financial liabilities (Continued)

The tables below reconcile the amounts of trade and other receivables, and trade and other payables as presented in the consolidated statement of financial position as at 31 December 2023 and 2022:

	2023 HKD'000	2022 HKD'000
Trade and other receivebles		
Trade and other receivables Net amount of trade receivables from HKSCC	94	_
Trade and other receivables not within the scope of offsetting	/-	
disclosure	226,273	252,294
Trade and other receivables as disclosed in the consolidated	00/ 0/7	252.204
statement of financial position	226,367	252,294
	2023	2022
	HKD'000	HKD'000
Trade and other payables		
Net amount of trade payables to HKSCC	-	7,080
Trade and other payables not within the scope of offsetting disclosure	337,100	259,692
Trade and other payables as disclosed in the		
consolidated statement of financial position	337,100	266,772

(c) Fair value measurements

The following table presents the fair value of the Group's financial instruments measured at the end of reporting period on a recurring basis, categorised into the three-level fair value hierarchy as defined in HKFRS 13 "Fair Value Measurement". The level into which a fair value measurement is classified is determined with reference to the observability and significance of the key inputs used in the respective valuation techniques by the Group as follows:

- Level 1 valuation: Fair value measured using only Level 1 key inputs, i.e. unadjusted quoted prices in active markets for identical assets or liabilities at the measurement date.
- Level 2 valuation: Fair value measured using Level 2 inputs, i.e. observable inputs which fail to meet Level 1, and not using significant unobservable inputs. Unobservable inputs are inputs for which market data are not available.
- Level 3 valuation: Fair value measured using significant unobservable inputs.

For the year ended 31 December 2023

38. FINANCIAL INSTRUMENTS (Continued)

(c) Fair value measurements (Continued)

The directors consider that the carrying amounts of financial instruments measured at amortised cost at 31 December 2023 and 2022 approximated to their fair values on the grounds that either of their maturity periods are short or their effective interest rates approximated to the relevant discount rates.

There was no change in the valuation techniques and transfers between Level 1 and Level 2, or transfers into or out of Level 3 fair value hierarchy for both current and prior year. The Group's accounting policy is to recognise transfers between levels of fair value hierarchy at the end of reporting period in which they occur.

The following table provides an analysis of financial instruments measured at fair value. The listed equity securities in Hong Kong was classified as Level 1 and the unlisted investment was classified as Level 3. The classification is based on the degree to which the key inputs used in the fair value measurements are observable and the significance of adjustments to the key inputs used in the fair value measurements.

	2023 HKD'000	2022 HKD'000
Level 1 – Listed equity securities in Hong Kong	31,926	54,455
Level 3 – Unlisted investment	71,096	72,839

Information about Level 1 fair value measurements

For the listed equity securities in Hong Kong classified as Level 1, the Group's management uses the closing market prices of the identical securities as at 31 December 2023 and 2022 to perform the fair value measurement.

Information about Level 3 fair value measurements

In April 2018, the Group entered into an agreement with a third party investor for the purpose of forming two special purpose acquisition companies (the "SPAC 1" and "SPAC 2") by raising sizeable capital to acquire potential business targets through listing on NASDAQ. According to the agreement, the Group will share the proceeds from the disposal equally with the third party investor. The SPAC 1 was successfully listed on NASDAQ and had completed the lock-up period in prior years. In 2021, the third party investor had exchanged the underlying SPAC 1 investment into a security listed in Hong Kong. Up to date of approval and authorisation for issuance of the consolidated financial statements, the SPAC 2 has not yet launched.

For the year ended 31 December 2023

38. FINANCIAL INSTRUMENTS (Continued)

(c) Fair value measurements (Continued)

Information about Level 3 fair value measurements (Continued)

The fair value of the investment was previously determined by adjusting the closing market price with certain significant unobservable inputs, including risk-free rate and discount of lack of marketability ("**DLOM**") before the completion of the lock-up period. The fair value was negatively correlated to both risk-free rate and DLOM. After the lock-up period, the risk-free rate and DLOM inputs no longer exist. As at 31 December 2023 and 2022, the probability of default of this investment is considered to be minimal. The Group's management estimated that with other variables held constant, an increase in probability of default in 5% would have decreased the fair value of the investment by approximately HKD3,555,000 for the year ended 31 December 2023 (2022: HKD3,642,000).

Reconciliations of the opening and closing balance of financial instruments classified as level 3 fair value hierarchy are provided as follows:

	2023 HKD'000	2022 HKD'000
Unlisted investment		
At 1 January	72,839	76,942
Decrease in fair value	(1,743)	(4,103)
At 31 December	71,096	72,839

The fair value loss of the unlisted investment of approximately HKD1,743,000 (2022: HKD4,103,000) was mainly attributable to a reduction of market price of the underlying investment.

39. CONTINGENT LIABILITIES

Except for the potential tax liabilities with respect to the potential tax penalty arising from the late filing of the PRC tax returns for reporting the PRC Enterprise Income Tax to the PRC tax authority as disclosed in Note 9 to the consolidated financial statements, the Group had no other contingent assets or contingent liabilities required to be recognised or disclosed in the consolidated financial statements at 31 December 2023 and 2022.

For the year ended 31 December 2023

40. OPERATING LEASES COMMITMENTS

As a lessee

During the year, the Group incurred minimum and contingent lease payments in respect of its office premises, staff quarters, warehouses and retail shops under non-cancellable tenancy agreements for those qualified under the recognition exemptions of HKFRS 16, which were recognised as short-term leases expenses in profit or loss disclosed as follows:

	2023 HKD′000	2022 HKD'000
Operating lease expenses comprised of:		
Minimum lease payments		
– Office premises	1,309	1,961
– Staff quarters	151	210
– Warehouses	519	1,760
– Retail shops	248	272
	2,227	4,203
Contingent lease payments	884	3,765
	3,111	7,968

Among the contingent lease payments, the Group leased a number of retail shops which contain contingent lease payment terms that are calculated based on the relevant shops' revenue generated and minimum lease payment terms that are fixed for both current and prior year. The amount of such contingent lease payments to be incurred in the future cannot be readily estimated in advance and is excluded in the calculation of lease commitment as disclosed above.

For the year ended 31 December 2023

40. OPERATING LEASES COMMITMENTS (Continued)

As a lessor

Rental income generated by leasing the investment properties held by the Group during the year was approximately HKD56,796,000 (2022: HKD65,666,000). Tenants who located in those investment properties were committed with the Group for leasing the properties for the next one to fourteen years (2022: one to fifteen years). Rental income arising from the sub-leasing of retail shops in the community mall located in Tianjin, the PRC, during the year was approximately HKD10,712,000 (2022: HKD10,770,000).

The Group had the following future minimum lease receivables under non-cancellable tenancy agreements, which were entitled to be received at 31 December 2023 and 2022:

	2023 HKD'000	2022 HKD'000
Within 1 year	36,563	46,572
After 1 year but within 2 years	20,114	23,885
After 2 years but within 3 years	15,970	14,992
After 3 years but within 4 years	9,398	10,200
After 4 years but within 5 years	7,737	8,019
After 5 years	46,645	55,499
	136,427	159,167

41. CAPITAL COMMITMENTS

At 31 December 2023 and 2022, the Group had the following material contractual capital commitments not provided for in the consolidated financial statements:

	2023 HKD'000	2022 HKD'000
Contracted for but not provided		
 Construction costs of outlet mall buildings located in Shenyang, the PRC 	7,662	15,828
 Construction costs of brewery located in Japan 	1,428	23,552
	9,090	39,380

For the year ended 31 December 2023

42. RETIREMENT BENEFITS SCHEME

The Group operates a defined contribution retirement plan under the Mandatory Provident Fund Scheme (the "**MPF Scheme**") applied for all of its qualifying employees in Hong Kong, who are eligible to participate. The MPF Scheme is registered with the Mandatory Provident Fund Schemes Authority under the Hong Kong Mandatory Provident Fund Schemes Ordinance. The assets of the MPF Scheme are held separately from those of the Group under the control of the independent trustees. Under the rules of the MPF Scheme, both employer and its employees are required to contribute for the MPF Scheme on a specific percentage of the qualifying employees' basic salaries. The only obligation of the Group with respect to the MPF Scheme, which is to contribute 5% of the employees' basic salaries or HKD1,500 per month in maximum under the MPF Scheme and charged to profit or loss.

The Company's subsidiaries operate in the PRC are the members of the state-managed retirement benefits scheme, namely the Central Provident Fund operated by the relevant PRC tax authorities. The related contributions are determined based on a certain percentage of the monthly salaries of the relevant subsidiaries' employees, and charged to profit or loss once the amount of contributions become payable by these subsidiaries with the rules specified in the scheme. The Group has no other obligations under the scheme other than the contributions to the Central Provident Fund for both current and prior year.

In addition, the Group also participates in defined contribution retirement schemes organised by the relevant local government authorities in other jurisdictions where the Group operates. Certain employees of the Group are eligible for participating in the retirement benefits schemes are entitled to the retirement benefits from the relevant schemes. As a result, the Group is required to contribute to the retirement schemes upon the retirement of the eligible employees, excluding those employees who resigned before their respective retirements, at a percentage that is specified by the local governments.

During the year of 2023 and 2022, no forfeited contributions made by the Group on behalf of employees who leave the scheme prior to vesting fully in such contributions may be used by the Group, as the employer, to reduce existing level of contributions. As at 31 December 2023 and 2022, the Group had no significant obligation apart from the contributions as stated above.

Notes to the Consolidated

For the year ended 31 December 2023

43. RELATED PARTY DISCLOSURES

(a) Related party transactions

During the year, the Group had entered into the following transactions with the related parties:

	2023 HKD'000	2022 HKD'000
Mr. Chang Tun Nei and his appaciates		
Mr. Cheng Tun Nei and his associates: Commission income from securities brokerage	2	20
Interest income from margin financing	2 1,222	1,248
Motor vehicle expenses	78	78
Total amount of margin financing facilities granted (<i>Note (i</i>))	17,000	17,000
Maximum outstanding balance of margin loans issued	16,628	16,242
Mr. Lee Cheung Ming and his associates:		
Interest income from margin financing	965	803
Total amount of margin financing facilities granted (<i>Note (i</i>))	15,000	15,000
Maximum outstanding balance of margin loans issued	11,583	10,128
Mr. Chan Karl on Cong		
Mr. Chan Kar Lee Gary: Commission income from securities brokerage	3	-
Other related parties:		
Interest income from a joint venture	2,913	_
Interest expenses of loan from non-controlling interests	_	7
Purchase of goods from an associate	687	-
Sales of goods to an associate	385	-
Provision of services in sourcing, engaging and managing manufacturers to manufacture "SKINS" products and purchase a variety of products from		
IPA (Note (ii))	11,192	34,504

Notes:

(i) Mr. Lee Cheung Ming ("Mr. Lee") who is the Executive Director of the Company entered into a margin financing agreement with the Group, with a facility amount of HKD15,000,000 (2022: HKD15,000,000) granted to Mr. Lee for securities trading transaction. The balance of margin financing granted to Mr. Lee was secured by a cash deposit of HKD15,000,000 (2022: HKD15,000,000) or assets of equivalent value in his securities account maintained with the Group, interest-bearing at Prime Rate plus 3% (2022: Prime Rate plus 3%) per annum.

Margin financing agreement granted to Mr. Cheng Tun Nei ("**Mr. Cheng**") and a company wholly-owned by Mr. Cheng, which is secured by a cash deposit of HKD17,000,000 (2022: HKD17,000,000) or assets of equivalent value in their securities accounts in aggregate maintained with the Group, interest-bearing at Prime Rate plus 3% (2022: Prime Rate plus 3%) per annum.

(ii) On 20 December 2021, the Company, the subsidiary of the Company, SYM ITO Sales & Distribution Company Limited and ITOCHU Textile Prominent (Asia) Limited ("IPA") entered into a Master Manufacturing and Licensing Agreement for the provision of services in sourcing, engaging and managing manufacturers to manufacture "SKINS" products and purchase a variety of products from IPA, including but not limited to "SKINS" products and other branded products sourced by IPA.

For the year ended 31 December 2023

43. RELATED PARTY DISCLOSURES (Continued)

(a) Related party transactions (Continued)

The related party transactions disclosed in Notes (i) and (ii) above are constituted as continuing connected transactions as defined in Chapter 14A of the Listing Rules. The disclosures required by Chapter 14A of the Listing Rules are provided in the section headed "Continuing Connected Transactions" of the Directors' Report for both current and prior year.

(b) Key management personnel's emoluments

Regarding to Note 11 to the consolidated financial statements, the emoluments of the directors and the senior management are defined as the key management personnel during the year were as follows:

	2023 HKD'000	2022 HKD'000
Salaries, welfare and other expenses Contributions to defined contribution retirement plans	11,344 152	10,397 116
	11,496	10,513

The emoluments of the directors and the senior management was reviewed and approved by the remuneration committee of the Company after taken into account of their relevant experience, qualifications, business performance, market practices and competitive market conditions as further disclosed in the Directors' Report and Corporate Governance Report.

For the year ended 31 December 2023

44. HOLDING COMPANY STATEMENT OF FINANCIAL POSITION

	Notes	2023 HKD'000	2022 HKD'000
Non-current assets			
Investments in subsidiaries	45	27,430	19,619
Intangible assets	40	45,613	45,613
Amounts due from subsidiaries		2,384,842	2,449,214
Restricted bank deposits		20,000	33,000
		20,000	55,000
Total non-current assets		2,477,885	2,547,446
Current assets			
Other receivables		1,008	1,064
Bank balances and cash		33,480	6,085
		00,400	0,000
Total current assets		34,488	7,149
Current liabilities			
Other payables		5,207	1 222
Amounts due to directors			4,272
Bank borrowings		36,399 411,997	-
Dalik Dulowings		411,777	371,159
Total current liabilities		453,603	375,431
			(2/ 0.202
Net current liabilities		(419,115)	(368,282
Total assets less current liabilities		2,058,770	2,179,164
Non ourront liabilition			
Non-current liabilities Bank borrowings		348,812	438,229
NET ASSETS		1,709,958	1,740,935
	24	207 422	207 400
RESEI VES	36	1,412,536	1,443,513
TOTAL EQUITY		1,709,958	1,740,935
Equity Share capital Reserves TOTAL EQUITY	34 36	297,422 1,412,536 1,709,958	297,4 1,443,5 1,740,9

Approved and authorised for issue by the board of directors and were signed on its behalf by:

Cheng Tun Nei Director Chan Kar Lee Gary Director

For the year ended 31 December 2023

45. INVESTMENTS IN SUBSIDIARIES

Details of the Company's principal subsidiaries at 31 December 2023 and 2022 were as follows:

Name of subsidiary	Place of incorporation/ registration and operation	Particulars of issued share capital/ registered capital paid up	Effective interest in issued share capital/ registered capital paid up held by the Company				Principal activities	
			2	023	20	22		
			Directly	Indirectly	Directly	Indirectly		
Cosmo Group Holdings Limited	The British Virgin Islands	Ordinary paid-up shares of USD10,000	100%	-	100%	-	Investment holding	
Tak Jin Management Services Limited	Hong Kong	Ordinary paid-up share of HKD1	-	100%	-	100%	Provision of accountancy, secretarial and management services	
Kwan Tai Resources Limited	Hong Kong	Ordinary paid-up shares of HKD10	-	100%	-	100%	Property investment	
Yue Hing Holdings Limited	Hong Kong	Ordinary paid-up shares of HKD2	-	100%	-	100%	Property investment	
新羚步(上海)國際貿易有限公司	The PRC (wholly-owned foreign enterprise)	Registered paid-up capital of USD2,885,0000 (2022: USD3,000,000)	-	100%	-	100%	Property investment	
Worldwide Properties Limited	Hong Kong	Ordinary paid-up shares of HKD10,000	-	100%	-	100%	Property investment	
SYM Development Limited	Hong Kong	Ordinary paid-up shares of HKD2	-	100%	-	100%	Property investment	
Chung Wah Elite Company Limited	Hong Kong	Ordinary paid-up shares of HKD100	-	100%	-	100%	Investment holding	
Premier Ever Group Limited	The British Virgin Islands	Ordinary paid-up shares of USD63,068,127	-	100%	-	100%	Investment holding	
Frontlead Holdings Limited	The British Virgin Islands	Ordinary paid-up share of USD1	-	100%	-	100%	Investment holding	
Rivergold International Limited	The British Virgin Islands	Ordinary paid-up shares of USD78,364,080	-	100%	-	100%	Investment holding	

For the year ended 31 December 2023

45. INVESTMENTS IN SUBSIDIARIES (Continued)

Name of subsidiary	Place of incorporation/ registration and operation	Particulars of issued share capital/ registered capital paid up	Effective interest ir registered o held by tl	ital/ Principal activities	
			2023	2022	
			Directly Indirectly	Directly Indirectly	
Orton Holdings Limited	Hong Kong	Ordinary paid-up share of HKD1	- 100%	- 100%	Investment holding
Good Developments Limited	Hong Kong	Ordinary paid-up shares of HKD2	- 100%	- 100%	Investment holding
瀋陽奧特萊斯房地產開發 有限公司	The PRC (wholly-owned foreign enterprise)	Registered paid-up capital of USD70,766,000	- 100%	- 100%	Property investment
瀋陽尚柏百貨有限公司	The PRC (wholly-owned foreign enterprise)	Registered paid-up capital of USD12,000,000	- 100%	- 100%	Operation and management of outlet malls
China Rise Finance Group Company Limited	Hong Kong	Ordinary paid-up shares of HKD10,000	- 100%	- 100%	Investment holding
China Rise Securities Asset Management Company Limited	Hong Kong	Ordinary paid-up shares of HKD143,000,000 (2022: HKD135,000,000)	- 100%	- 100%	Provisions of securities brokerage, underwriting and placing of listed securities, margin financing and financial consultancy services
China Rise Finance Co., Limited	Hong Kong	Ordinary paid-up shares of HKD10,000	- 100%	- 100%	Provision of money lending service
Giant Fortune International Limited	The British Virgin Islands	Ordinary paid-up share of USD1	- 100%	- 100%	Investment in unlisted investment
China Rise Capital Co., Limited	Hong Kong	Ordinary paid-up share of HKD1	- 100%	- 100%	Investment holding

For the year ended 31 December 2023

45. INVESTMENTS IN SUBSIDIARIES (Continued)

Name of subsidiary	Place of incorporation/ registration and operation	share capital/ Effective interest in issued share capital/ registered capital registered capital paid up	registered capital paid up			registered capital registered capital	Principal activities
				023	20	22	
			Directly	Indirectly	Directly	Indirectly	
JFT Holdings Limited	Hong Kong	Ordinary paid-up shares of HKD316,000,000	-	100%	-	100%	Provision of information technology, corporate services and portfolio management and investment of listed equity securities
Profit Guaranteed Assets Limited	Hong Kong	Ordinary paid-up shares of HKD2	-	100%	-	100%	Provisions of accountancy, legal, secretarial and cruiser services
JFT China Limited	The PRC (wholly-owned foreign enterprise)	Registered paid-up capital of RMB23,611,365	-	100%	-	100%	Trading, retailing and distribution of swimming apparel and accessories
上海尚柏體育發展有限公司	The PRC (wholly-owned foreign enterprise)	Registered paid-up capital of RMB1,000,000	-	100%	-	100%	Trading, retailing and distribution of swimming apparel and accessories
杭州朗旌網絡科技有限公司	The PRC (wholly-owned foreign enterprise)	Registered paid-up capital of RMB2,000,000	-	100%	-	100%	Trading, retailing and distribution of swimming apparel and accessories
Yifeng (Xiamen) Trading Limited	The PRC (wholly-owned foreign enterprise)	Registered paid-up capital of USD1,000,000	-	100%	-	100%	Operation and management of fashion stores
Pony International Limited	Hong Kong	Ordinary paid-up shares of HKD2	-	100%	-	100%	Sublicensing of trademark rights, trading and wholesales of sportswear
Super Jumbo Holdings Limited	The British Virgin Islands	Ordinary paid-up share of USD1	-	100%	-	100%	Development and management of "PONY" trademarks
Symphony Trademark Inc.	The United States	Ordinary paid-up share of USD1	-	100%	-	100%	Sublicensing of trademark rights

Symphony Holdings Limited Annual Report 2023 209

For the year ended 31 December 2023

45. INVESTMENTS IN SUBSIDIARIES (Continued)

Name of subsidiary	Place of incorporation/ registration and operation	Particulars of issued share capital/ registered capital paid up	Effective interest in issued share capital/ registered capital paid up held by the Company			Principal activities	
				023)22	
			Directly	Indirectly	Directly	Indirectly	
Symphony Singapore Enterprise Pte. Ltd.	Singapore	Ordinary paid-up shares of SGD100	-	100%	-	100%	Sublicensing of trademark rights
Aggressive Resources Limited (" Aggressive Resources ") (Note (iii))	The British Virgin Islands	Ordinary paid-up shares of USD50,000	-	85.65%	-	71.30%	Investment holding
Supremium Bio-Technology Limited	Hong Kong	Ordinary paid-up shares of HKD10,000	-	85.65%	-	71.30%	Manufacturing, developing and retailing of healthcare products
Kingxin International Investment Limited	The British Virgin Islands	Ordinary paid-up shares of USD50,000	-	100%	-	100%	Investment holding
HK Asia Gain International Investment Limited	Hong Kong	Ordinary paid-up shares of HKD28,000,000	-	100%	-	100%	Investment holding
重慶雲太美每家商業運營管理有 限公司	The PRC (wholly-owned foreign enterprise)	Registered paid- up shares of RMB260,000,000	-	100%	_	100%	Property investment
Majestic City Group Limited	The British Virgin Islands	Ordinary paid-up share of USD1	-	100%	-	100%	Investment holding
Majestic City (Hong Kong) Limited	Hong Kong	Ordinary paid-up share of HKD1	-	100%	-	100%	Investment holding

For the year ended 31 December 2023

45. INVESTMENTS IN SUBSIDIARIES (Continued)

Name of subsidiary	Place of incorporation/ registration and operation	Particulars of issued share capital/ registered capital paid up	Effective interest in issued share capital/ registered capital paid up held by the Company			Principal activities	
				023 Indinesthy)22	
			Directly	Indirectly	Directly	Indirectly	
Xiamen Park Outlets Property Co., Ltd.	The PRC (wholly-owned foreign enterprise)	Registered paid- up shares of USD75,000,000 (2022: USD53,000.000)	-	100%	-	100%	Property investment
廈門尚柏奧萊商業管理有限公司	The PRC (wholly-owned foreign enterprise)	Registered paid- up shares of RMB50,000,000	-	100%	-	100%	Operation and management of outlet malls
Grand Galatica Limited	The British Virgin Islands	Ordinary paid-up shares of USD100	-	100%	-	100%	Holding of club debenture
State Glory (Hong Kong) Trading Limited	Hong Kong	Ordinary paid-up share of HKD1	-	100%	-	100%	Trading and wholesales of "SKINS" products
SYM ITO Sales & Distribution Company Limited (" SYM ITO") (Note (iv))	Hong Kong	Ordinary paid-up shares of USD4,000,000	85%	-	60%	-	Trading and wholesales of "SKINS" products
State Glory (UK) Trading Limited	United Kingdom (wholly owned foreign enterpris	Ordinary paid-up share of e) GBP1	-	85%	-	60%	Trading and wholesales of "SKINS" products
State Glory (Aus) Trading Pty Ltd	Australia (wholly owned foreign enterprise)	Ordinary paid-up share of AUD1	-	85%	-	60%	Trading and wholesales of "SKINS" products
Symphony Yoshida Brewery Co., Ltd.	Japan (wholly-owned foreign enterprise)	Registered paid- up shares of JPY10,000,000	-	52.15%	-	52.15%	Manufacture and sale of alcoholic beverages and food

For the year ended 31 December 2023

45. INVESTMENTS IN SUBSIDIARIES (Continued)

Notes:

- (i) None of the Company's principal subsidiaries listed above issued or had any debt securities outstanding at the end of reporting period.
- (ii) The Company's principal subsidiaries listed above of which, in the opinion of the directors, principally affected either the Group's financial position or financial performance for the year. In addition, in order to give details of other subsidiaries of the Company will be, in the opinion of the directors, resulted in excessive length of particulars to be shown after an extensive level of efforts exerted.
- (iii) During the year ended 31 December 2023, the Group acquired 14.35% equity interest in Aggressive Resources from an independent third party at a consideration of HKD26,000,000, with outstanding payable amounting to HKD4,500,000. The Group's equity interest in Aggressive Resource increased from 71.30% to 85.65%.

During the year ended 31 December 2022, the Group acquired 14.35% equity interest in Aggressive Resources from an independent third party at a consideration of HKD25,300,000. The Group's equity interest in Aggressive Resource increased from 56.95% to 71.30%.

The transaction was accounted for as transaction within the shareholders of Aggressive Resources in their capacity as equity holder. The difference between the consideration paid and the carrying value of net assets acquired of in an equity transaction with non-controlling interest resulted from the change in the Group's ownership interest in a subsidiary, amounting to approximately HKD23,278,000 (2022: HKD23,482,000) was charged in equity of other reserve and a decrease of approximately HKD2,722,000 (2022: HKD1,818,000) was recognised in non-controlling interest.

(iv) During the year ended 31 December 2023, the Group acquired 25% equity interest in SYM ITO from a connected party at a consideration of USD1,000,000 (equivalent to approximately HKD7,811,000). The Group's equity interest in SYM ITO increased from 60% to 85%.

The transaction was accounted for as transaction within the shareholders of SYM ITO in their capacity as equity holder. The difference between the consideration paid and the carrying value of net assets acquired of in an equity transaction with non-controlling interest resulted from the change in the Group's ownership interest in a subsidiary, amounting to approximately HKD7,240,000 was charged in equity of other reserve and a decrease of approximately HKD571,000 was recognised in non-controlling interest. Details of which were disclosed in the announcement of the Company dated 5 December 2023.

During the year ended 31 December 2022, the Group injected USD600,000 (equivalent to approximately HKD4,678,000) in SYM ITO, while the non-controlling interest injected USD400,000 (equivalent to approximately HKD3,119,000) in SYM ITO. The Group remains its equity interest in SYM ITO of 60%.

For the year ended 31 December 2023

46. DISPOSAL OF A SUBSIDIARY IN PRIOR YEAR

As refer to Note 10(d) to the consolidated financial statements, on 27 June 2022, the Group disposed the entire 70% of the equity interests in the registered capital of Arena Shanghai, which was principally engaged in branding, retailing and provisions of sourcing services for "arena" swimwear and accessories in the PRC.

The net assets of Arena Shanghai at the date of disposal were as followed:

	As at 27 June 2022 HKD'000
Property, plant and equipment	1,944
Inventories	67,990
Trade and other receivables	17,716
Amount due from a fellow subsidiary	76
Cash and bank balances	20,776
Trade and other payables	(72,788)
	35,714
Non-controlling interests	(10,497)
	25,217
Reclassification of cumulative exchange differences from translation reserve to profit or loss Gain on disposal of a subsidiary, included in profit for the period from discontinued operation	(67) 380
Transaction cost	524
Total consideration	26,054
Total consideration satisfied by:	
Cash	26,054
Less: Transaction cost	(524)
Net consideration	25,530
Net cash inflow arising on disposal:	
Cash received	25,530
Cash and cash equivalents disposed of	(20,776)
	4,754

For the year ended 31 December 2023

47. NOTES TO THE CONSOLIDATED STATEMENT OF CASH FLOWS

(a) Cash and cash equivalent comprised of:

	2023 HKD'000	2022 HKD'000
Bank balances and cash available on demand	26,427	65,891
Bank balances and cash restricted in the PRC	74,074	27,705
Time deposits	32,093	4,535
	132,594	98,131
Significant non-cash transactions arising from:		
Investing activities		
Consideration receivable from disposal of interests in a joint venture	35,266	_
Additions of right-of-use assets arising from entering into new tenancy		
agreement	1,128	-
Financing activity		
Acquisition of further interests in a subsidiary	(4,500)	-

For the year ended 31 December 2023

47. NOTES TO THE CONSOLIDATED STATEMENT OF CASH FLOWS (Continued)

(b) Reconciliation of liabilities arising from financing activities

The table below details changes in the Group's liabilities arising from financing activities, including both cash and non-cash changes. Liabilities arising from financing activities are those for which cash flows were, or future cash flows will be, classified in the consolidated statement of cash flows as cash flows from financing activities.

	Bank borrowings HKD'000 (Note 30)	Amount due to a joint venture HKD'000 (Note 18)	Amount due to a related party HKD'000 (Note 32)	Amount due to directors HKD'000 (Note 33)	Lease liabilities HKD'000 (Note 31)	Total HKD'000
At 1 January 2023	1,444,045	534	113	21,989	190,150	1,656,831
Changes from financing cash flows:						
Repayment to a joint venture	-	(534)	-	-	-	(534)
Proceeds from bank borrowings	162,957	-	-	-	-	162,957
Repayments of bank borrowings	(212,215)	-	-	-	-	(212,215)
Advance from directors	-	-	-	36,355	-	36,355
Repayments of lease liabilities	-	-	-	-	(8,241)	(8,241)
Interest paid	(89,076)	-	-	-	-	(89,076)
Total changes from financing cash flows	(138,334)	(534)	-	36,355	(8,241)	(110,754)
Other changes:						
Exchange realignment	(7,941)	-	(3)	(585)	(5,347)	(13,876)
Interest expenses	89,076	-	-	2,133	12,790	103,999
Increase in lease liabilities from entering into new						
tenancy agreement	-	-	-	-	1,128	1,128
Reclassify to amount due from a related party	-	-	(110)	-	-	(110)
Total other changes	81,135	-	(113)	1,548	8,571	91,141
At 31 December 2023	1,386,846	-	-	59,892	190,480	1,637,218

For the year ended 31 December 2023

47. NOTES TO THE CONSOLIDATED STATEMENT OF CASH FLOWS (Continued) (b) Reconciliation of liabilities arising from financing activities (Continued)

	Bank borrowings HKD'000 (Note 30)	Loan from non- controlling interests HKD'000	Amount due to a joint venture HKD'000 (Note 18)	Amount due to a related party HKD'000 (Note 32)	Amount due to a director HKD'000 (Note 33)	Lease liabilities HKD'000 (Note 31)	Total HKD'000
At 1 January 2022	1,622,156	3,683	-	123	7,367	205,291	1,838,620
Changes from financing cash flows:							
Repayment to loan from a non-controlling							
shareholder	-	(3,390)	-	-	-	-	(3,390)
Proceeds from bank borrowings	256,180	-	-	-	-	-	256,180
Repayments of bank borrowings	(400,790)	-	-	-	-	-	(400,790)
Advance from a joint venture	-	-	534	-	-	-	534
Advance from a director	-	-	-	-	15,208	-	15,208
Repayments of lease liabilities	-	-	-	-		(10,136)	(10,136)
Interest paid	(61,426)	(7)	-	-	-	-	(61,433)
Total changes from financing cash flows	(206,036)	(3,397)	534	-	15,208	(10,136)	(203,827)
Other changes:							
Exchange realignment	(33,501)	(293)	-	(10)	(586)	(18,405)	(52,795)
Interest expenses	61,426	7	-	-	-	13,400	74,833
Total other changes	27,925	(286)	-	(10)	(586)	(5,005)	22,038
At 31 December 2022	1,444,045	-	534	113	21,989	190,150	1,656,831

For the year ended 31 December 2023

47. NOTES TO THE CONSOLIDATED STATEMENT OF CASH FLOWS (Continued)

(c) Total cash outflows for leases

Included in the consolidated statement of cash flows, the total cash outflows for leases comprised the following activities:

	2023 HKD'000	2022 HKD'000
Within cash flows used in operating activities Within cash flows used in financing activities	3,111 8,241	7,968 10,136
Total net cash outflows for leases	11,352	18,104

The total cash outflows for leases also related to the following items:

	2023 HKD'000	2022 HKD'000
Operating lease expenses paid	11,352	18,104

48. APPROVAL OF THE CONSOLIDATED FINANCIAL STATEMENTS

The consolidated financial statements were approved and authorised for issue by the board of directors on 28 March 2024.

A summary of the results and of the assets and liabilities of the Group for the last five financial years is set out below:

	For the year ended 31 December					
	2023	2022	2021	2020	2019	
	HKD'000	HKD'000	HKD'000	HKD'000	HKD'000	
			(re-presented)	(re-presented)	(re-presented)	
OPERATING RESULTS Continuing operations						
Revenue	304,725	279,153	323,498	243,781	216,602	
(Loss)/profit before income tax expense	(213,423)	(87,533)	37,061	(217,506)	70,892	
Income tax (expense)/credit	(213,423)	(5,185)	(10,638)	(217,300)	1,248	
	(040)	(0,100)	(10,000)	(1,0++)	1,240	
(Loss)/profit for the year from continuing operations	(213,966)	(92,718)	26,423	(218,850)	72,140	
Discontinued operation						
Profit for the year from discontinued						
operation	-	3,757	9,299	1,764	9,765	
(Loss)/profit for the year	(213,966)	(88,961)	35,722	(217,086)	81,905	
(Loss)/profit for the year attributable to: Owners of the Company						
– From continuing operations	(205,913)	(85,392)	26,612	(218,776)	63,579	
– From discontinued operation	-	4,114	9,889	2,448	8,126	
	(205,913)	(81,278)	36,501	(216,328)	71,705	
Non-controlling interests – From continuing operations	(8,053)	(7,326)	(189)	(74)	8,561	
 From discontinued operations 	(8,053)	(7,320) (357)	(189)	(74)	8,501 1,639	
		(007)	(370)	(004)	1,037	
	(8,053)	(7,683)	(779)	(758)	10,200	

Five-Year Financial Summary

	As at 31 December						
	2023	2022	2021	2020	2019		
	HKD'000	HKD'000	HKD'000	HKD'000	HKD'000		
ASSETS AND LIABILITIES							
Total assets	4,881,440	5,138,087	5,769,797	5,318,508	5,160,413		
Total liabilities	(2,342,142)	(2,292,493)	(2,599,526)	(2,421,679)	(2,232,088)		
Net assets	2,539,298	2,845,594	3,170,271	2,896,829	2,928,325		
Total equity attributable to owners of							
the Company	2,531,009	2,825,062	3,144,565	2,885,715	2,917,487		
Non-controlling interests	8,289	20,532	25,706	11,114	10,838		
Total equity	2,539,298	2,845,594	3,170,271	2,896,829	2,928,325		

Particulars of Major Properties and Property Interests

(A) PROPERTIES HELD AS PROPERTY, PLANT AND EQUIPMENT/RIGHT-OF-USE ASSETS

					Effective % held by the
Location	Lease term	Area	Site area	Use	Group
		(sq.m.)	(sq.m.)		
Units 1 to 10 on 10th Floor, Island Place Tower, No. 510 King's Road, North Point, Hong Kong	Medium	1,283 (saleable)	N/A	Commercial	100
Nos. 98-1, 98-2 and 98-3, Puhe Road, Shenbei New District, Shenyang, Liaoning Province, PRC	Medium	92,798 (gross floor)	100,146	Commercial	100
No. 99, Pufeng Road, Shenbei New District, Shenyang, Liaoning Province, PRC	Medium	N/A	45,166	Industrial	100
Unit 2 on 7th Floor, Jiuge Business Centre, No. 2301 Yi Shan Lu, Minhang District, Shanghai, PRC	Long	374 (gross floor)	N/A	Commercial	100
North crossroad of Haixiang Avenue and Tianshui Road, Jimei District, Xiamen, Fujian Province, PRC	Medium	104,411 (gross floor)	60,273	Wholesale and retail (commercial)	100

(B) PROPERTIES HELD AS INVESTMENT PROPERTIES

					Effective % held by the
Location	Lease term	Area	Site area	Use	Group
		(sq.m.)	(sq.m.)		
Unit C on 2nd Floor, Hop Ming Factory Building, No. 8 On Yip Street, Chai Wan, Hong Kong	Long	381 (saleable)	N/A	Industrial	100
Units 1 and 2 on 6th Floor, Jiuge Business Centre, No. 2301 Yi Shan Lu, Minhang District, Shanghai, PRC	Long	748 (gross floor)	N/A	Commercial	100
Various retail units, car parking spaces and ancillary facilities of "Meiyue Xingdao", No. 70 Shancha Road, Yubei District, Chongqing City, PRC	Medium	39,548 (gross floor)	N/A	Commercial	100
Various retail units, car parking spaces and ancillary facilities of "Supermarket CO4", No. 91 Second Street, Economic- Technological Development Area, Tianjin, PRC	Medium	33,287 (gross floor)	N/A	Commercial	100

Particulars of Major Properties and Property Interests

(C) PROPERTIES HELD AS ASSETS CLASSIFIED AS HELD FOR SALE

Location	Lease term	Area (sq.m.)	Site area (sq.m.)	Use	Effective % held by the Group
Units 1 to 10 on 3rd Floor, Island Place Tower, No. 510 King's Road, North Point, Hong Kong	Medium	1,283 (saleable)	N/A	Commercial	100
12th, 14th, 16th and 18th Floors, Central Tower, Beijing Junefield Plaza, 10th Building, Nos. 6, 8, 10, 12, 16, 18 Xuan Wu Men Outer Street, Xi Cheng District, Beijing, PRC	Medium	10,472 (gross floor)	N/A	Commercial	100



"Annual General Meeting"	the annual general meeting of the Company to be held on Friday, 28 June 2024 at 11:00 a.m. or any adjournment thereof
"Annual Report"	the annual report of the Company for the Year
"Audit Committee"	the audit committee of the Company
"Board"	the board of Directors of the Company
"Bye-laws"	the bye-laws of the Company
"CG Code"	Corporate Governance Code as set out in Appendix C1 to the Listing Rules
"Chairman"	the chairman of the Board
"Chief Executive Officer"	the chief executive officer of the Company
"Chief Operating Officer"	the chief operating officer of the Company
"Company"	Symphony Holdings Limited, a company incorporated in Bermuda on 24 November 1993 as an exempted company with limited liability under the Companies Act 1981 of Bermuda and its shares have been listed on the Main Board of the Stock Exchange (Stock code: 1223)
"Comparable Year"	the financial year ended 31 December 2022
"Director(s)"	the director(s) of the Company
"ESG Report"	the environmental, social and governance report of the Company
"Executive Director(s)"	the executive Director(s)
"Group" or "Symphony Group"	the Company and its subsidiaries
"HKD" or "HK\$"	Hong Kong dollar, the lawful currency of Hong Kong
"Hong Kong"	the Hong Kong Special Administrative Region of the PRC
"Independent Non-executive Director(s)"	the independent non-executive Director(s)
"Listing Rules"	the Rules Governing the Listing of Securities on the Stock Exchange
"Model Code"	the Model Code for Securities Transactions by Directors of Listed Issuers as set out in Appendix C3 to the Listing Rules



"Nomination Committee"	the nomination committee of the Company
"PRC"	The People's Republic of China excluding Hong Kong, Macau Special Administrative Region and Taiwan
"Remuneration Committee"	the remuneration committee of the Company
"RMB"	Renminbi, the lawful currency of the PRC
"SFC"	Securities and Futures Commission
"SFO"	the Securities and Futures Ordinance (Cap. 571 of the Laws of Hong Kong)
"Share(s)"	ordinary share(s) of HKD0.10 each in the share capital of the Company
"Shareholder(s)"	holder(s) of the issued share(s) of the Company
"Stock Exchange"	The Stock Exchange of Hong Kong Limited
"US\$" or "USD" or "US Dollars"	United States Dollars, the lawful currency of the United States of America
"Year"	the financial year ended 31 December 2023
"%"	per cent