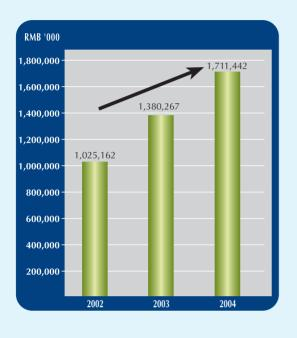
Financial Highlights

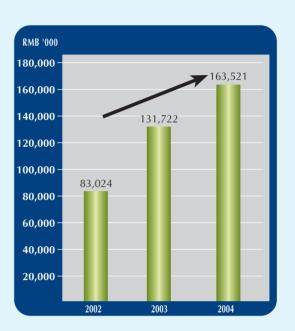
	For the years ended 31 March 2004 2003	
	RMB' 000	RMB' 000
Operating results		
Turnover	1,711,442	1,380,267
Gross profit	284,417	248,467
Profit attributable to shareholders	163,521	131,722
Basic earnings per share (RMB cents)	23.07	21.95
Final dividend per share (HK\$ cents)	2.4	_
Dividend payout ratio	30%	_
Financial position		
Shareholders' funds	746,067	309,804
Total assets	1,146,735	717,251
Debt	260,000	310,000
Financial ratio		
Gross profit margin	16.6%	18.0%
Net profit margin	9.6%	9.5%
Current Ratio	2.31	1.76
Net asset value per share (RMB)	1.053	0.516

Financial Highlights

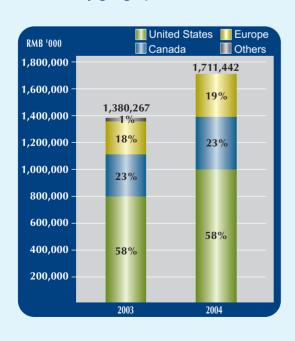
Turnover



Net profit



Turnover by geographical location



Turnover by products

