

# **Hon Kwok Land Investment Company, Limited**

Stock Code: 160



## **CONTENTS**

·	Page(s)
Corporate Information	. 2
Financial Highlights	. 3
Location of Property Projects in Mainland China	. 4
Chairman's Statement	. 5
Biographical Details of Directors and Senior Management	. 11
Corporate Governance Report	. 14
Report of the Directors	. 24
Independent Auditor's Report	. 37
Consolidated Statement of Profit or Loss	. 42
Consolidated Statement of Comprehensive Income	. 43
Consolidated Statement of Financial Position	. 44
Consolidated Statement of Changes in Equity	. 46
Consolidated Statement of Cash Flows	. 47
Notes to the Financial Statements	. 49
Five Year Financial Summary	. 129
Particulars of Properties	. 130
Notice of Annual General Meeting	. 135

Cover Photo: The Botanica project – full view

封面圖片: 寶翠園項目全景

### CORPORATE INFORMATION

### **DIRECTORS**

James Sai-Wing Wong (Chairman)
Herman Man-Hei Fung (Vice-Chairman)
Zuric Yuen-Keung Chan
Xiao-Ping Li
Emily Yen Wong
Daniel Chi-Wai Tse\*
Zuo Xiang\*
William Kwan-Lim Chu\*

### **AUDIT COMMITTEE**

William Kwan-Lim Chu Daniel Chi-Wai Tse Zuo Xiang

#### **REMUNERATION COMMITTEE**

Daniel Chi-Wai Tse William Kwan-Lim Chu Herman Man-Hei Fung

### **SECRETARY**

Thomas Hang-Cheong Ma

### **PRINCIPAL BANKERS**

The Bank of East Asia, Limited
Chong Hing Bank Limited
Hang Seng Bank Limited
The Hongkong and Shanghai Banking
Corporation Limited
Industrial and Commercial Bank of
China Limited
Industrial and Commercial Bank of
China (Asia) Limited
Shanghai Commercial Bank Limited
Wing Lung Bank, Limited

### **AUDITOR**

Ernst & Young

#### **REGISTRARS**

Tricor Tengis Limited Level 22 Hopewell Centre 183 Queen's Road East Hong Kong

### **REGISTERED OFFICE**

23rd Floor Wing On Centre 111 Connaught Road Central Hong Kong

Tel : (852) 2523 7177 Fax : (852) 2845 1629

E-mail: general@chinneyhonkwok.com

### STOCK CODE

**SEHK 160** 

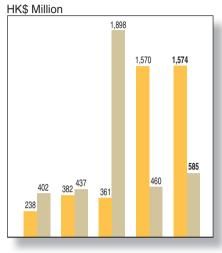
### **WEBSITE**

http://www.honkwok.com.hk

<sup>\*</sup> Independent non-executive directors

### FINANCIAL HIGHLIGHTS

### **Turnover / Net Profit**

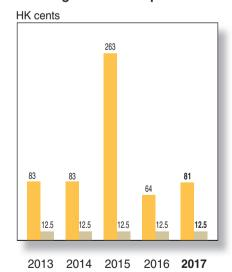


2013 2014 2015 2016 2017

Turnover

Net profit attributable to shareholders

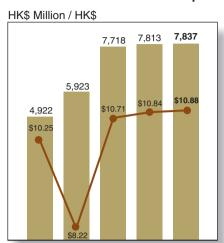
### Earnings / Dividend per Share



Earnings per share

Dividend per share

### Shareholders' Funds / Net Assets per Share



2013 2014 2015 2016 **2017** 

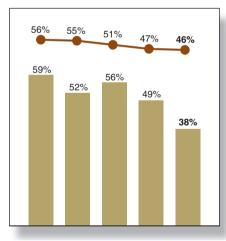
■ Shareholders' funds

Net assets per share (HK\$)

(Number of shares in issue – 2013: 480,286,201

2014: 720,429,301 after 2 for 1 rights issue in January 2014 2015 to 2017: 720,429,301)

### **Gearing / Equity Funding**



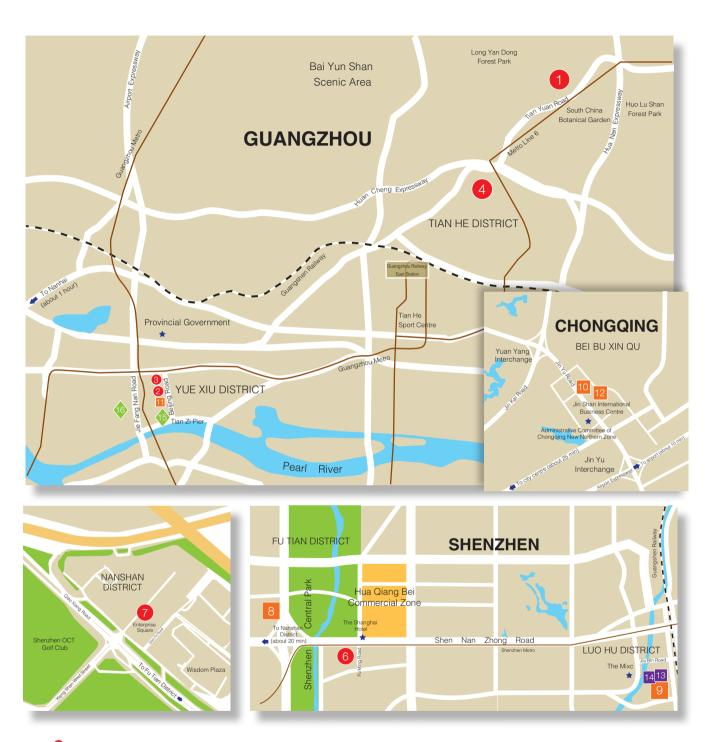
2013 2014 2015 2016 2017

■ Gearing ratio (\*)

% of total assets financed by equity

(\*) Representing ratio of "bank borrowings – bank balances" to "shareholders' funds + non-controlling interests".

### LOCATION OF PROPERTY PROJECTS IN MAINLAND CHINA



### Projects under Development

- Projects under Development Botanica 寶翠園 Adjacent site to No. 5 Residence 北京路5號公館 Second adjacent site to No. 5 Residence 北京路5號公館 Dong Guan Zhuan 東莞莊 project Metropolitan Oasis 雅瑤綠洲, Nanhai (not shown above) Hon Kwok City Commercial Centre 漢國城市商業中心 Enterprise Square 僑城坊
- 6 7

#### **Completed Projects**

- Millennium Oasis 城市綠洲花園 Phase I [2001], Phases II & III [2002] City Square 城市天地廣場 [2005] Chongqing Hon Kwok Centre 重慶漢國中心 [2009], held as investment property No. 5 Residence 北京路5號公館 [2009] Chongqing Jinshan Shangye Zhongxin 重慶金山商業中心 [2016], held as investment property 10
- held as investment property

### Hotel/Serviced Apartments

- City Suites 寶軒公寓
- The Bauhinia Hotel (Shenzhen) 寶軒酒店 (深圳)

- Ganghui Dasha 港滙大廈, held as investment property
  - Jie Fang Building 解放大廈, held as investment property

### CHAIRMAN'S STATEMENT

### **FINANCIAL RESULTS**

For the year ended 31 March 2017, the Group's consolidated turnover was HK\$1,574 million (2016: HK\$1,570 million) and net profit attributable to shareholders amounted to HK\$585 million (2016: HK\$460 million), inclusive of property revaluation gain of HK\$522 million, net of deferred tax (2016: HK\$423 million). Basic earnings per share were HK\$0.81 (2016: HK\$0.64). As at 31 March 2017, the shareholders' equity amounted to HK\$7,837 million (as at 31 March 2016: HK\$7,813 million) and net assets per share attributable to shareholders were HK\$10.88 (as at 31 March 2016: HK\$10.84).

#### **DIVIDEND**

The Directors recommend the payment of a final dividend of 12.5 Hong Kong cents per ordinary share for the year ended 31 March 2017 (2016: 12.5 Hong Kong cents) to shareholders whose names appear on the Company's register of members on 4 September 2017. Subject to the approval by the shareholders at the forthcoming annual general meeting, the dividend cheques are expected to be despatched to shareholders on or before 19 September 2017.

#### CLOSURE OF REGISTER OF MEMBERS FOR ANNUAL GENERAL MEETING

The annual general meeting of the Company is scheduled to be held on 25 August 2017. For determining the entitlement to attend and vote at the annual general meeting, the register of members of the Company will be closed from 22 August 2017 to 25 August 2017 (both days inclusive), during which period no share transfers will be registered. In order to be eligible to attend and vote at the annual general meeting, all transfer forms accompanied by relevant share certificates must be lodged with Tricor Tengis Limited at Level 22, Hopewell Centre, 183 Queen's Road East, Hong Kong not later than 4:30 p.m. on 21 August 2017.

### **CLOSURE OF REGISTER OF MEMBERS FOR DIVIDEND**

The proposed final dividend for the year ended 31 March 2017 is subject to the approval by the shareholders at the annual general meeting. For determining the entitlement to the proposed final dividend, the register of members of the Company will be closed from 1 September 2017 to 4 September 2017 (both days inclusive), during which period no share transfers will be registered. The last day for dealing in the Company's shares cum entitlements to the proposed final dividend will be 29 August 2017. In order to qualify for the proposed final dividend, all transfer forms accompanied by relevant share certificates must be lodged with Tricor Tengis Limited at Level 22, Hopewell Centre, 183 Queen's Road East, Hong Kong not later than 4:30 p.m. on 31 August 2017.

Annual Report 2016/17

5

#### **BUSINESS REVIEW**

### **Disposal of Properties**

### Dong Guan Zhuan Road 東莞莊路 project in Guangzhou

On 19 January 2017, the Group entered into a sale and purchase agreement with Yango City Group Co., Ltd. (listed in Shenzhen Stock Exchange) in relation to the disposal of 75% interests of a bare site at Dong Guan Zhuan Road 東莞莊路 in Guangzhou, PRC via sale of its offshore holding company together with the assignment of related companies' loans for a total cash consideration of Hong Kong dollar equivalent of RMB3,181,241,120 (approximately HK\$3,581,269,000), subject to adjustments. The transaction is scheduled to be completed in August 2017 subject to fulfillment of certain conditions precedent. This constituted a very substantial disposal transaction for the Company and is subject to the reporting, announcement and shareholders' approval requirements under Chapter 14 of the listing rules. The above transaction were approved by the shareholders in the extraordinary general meeting held on 25 May 2017. For details, please refer to the Company's joint announcement dated 24 January 2017, circular dated 9 May 2017 and announcement dated 25 May 2017.

### Car parking spaces in Hong Kong

In December 2016, grasping the opportunity of an uptrend in selling price of car parking spaces, the Group had realized all the car park units being held for investment at Lido Garden, Sham Tseng and Shining Court, Cheung Sha Wan as well as majority of those at Provident Centre, North Point at a reasonable return.

### **Property Development and Investment**

### Guangzhou, PRC

The **Botanica** 寶翠園, comprises 39 blocks of high-rise residential building with a total gross floor area of approximately 229,000 sq.m., is situated in the greenery zone of Tian He District near the Botanical Garden. It is scheduled for development by phases. In the prior financial years, **Botanica Phases 1 and 2** 寶翠園一及二期, with a total 16 blocks of over 750 units, had been sold out and the relevant profits had been recognized in the previous financial statements. **Botanica Phase 3** 寶翠園三期, comprises 12 blocks of about 530 units, have also been sold out and eight blocks of which had been delivered in the prior financial year. The remaining four blocks have been delivered to individual purchasers



The Botanica project – full view

during the year under review and the relevant profits were recognized in the current statement of profit or loss. Internal finishing works of **Botanica Phase 4** 寶翠園四期, comprises 11 blocks of about 550 units, are well in progress and the delivery of individual units of four blocks to purchasers have been commenced earlier this month with the remaining blocks expected to be delivered commencing last quarter of this year. Up to the date of this report, nearly all units of **Botanica Phase 4** 寶翠園四期 have been sold and total contracted sales exceeding RMB2,000 million.

**BUSINESS REVIEW** (Continued)

**Property Development and Investment** (Continued)

Guangzhou, PRC (Continued)

**Ganghui Dasha** 港滙大廈, a 20-storey commercial/office building, is situated at the junction of Beijing Road, Nanti Er Road and Baqi Er Road, Yue Xiu District. Its current occupancy rate is about 80%.

The newly acquired **Jie Fang Building** 解放大廈, a completed 15-storey commercial and office building situated at Jiefang Road South, Yue Xiu District, is being held by the Group for recurrent rental income and/or investment potential.

Foundation works of the project site at **45-107 Beijing Nan Road**, Yue Xiu District are expected to be commenced by the end of this year.

### Nanhai, Foshan, PRC



Metropolitan Oasis project - full view

Metropolitan Oasis 雅瑤綠洲, situated in Da Li District, Nanhai with a total gross floor area of approximately 273,000 sq.m., is also scheduled for development by phases. Phase I of the project comprises 71 units of 3-storey town houses and 24 blocks of high-rise apartments of about 900 units. Up to the date of this report, over 95% of the above phase has been sold and generated sale proceeds exceeding RMB1,200 million and majority of the above apartment units have been delivered to individual purchasers. Phase 2 of the project comprises 192 units of 3-storey town houses of which finishing works are in progress

and expected to be completed by stages commencing last quarter of this year through second quarter of next year. Portion of the town houses has been launched to the market for pre-sale and up to the date of this report, total contracted sales exceeding RMB370 million.

Annual Report 2016/17

7

**BUSINESS REVIEW** (Continued)

**Property Development and Investment** (Continued)

Shenzhen, PRC



Hon Kwok City Commercial Centre – completion works in progress

Construction works of Hon Kwok City Commercial Centre 漢國城市商業中心, with a total gross floor area of 128,000 sq.m. and situated at the junction of Shen Nan Zhong Road and Fu Ming Road, Futian District, are in progress and expected to be completed by end of this year. Thereafter, this 80-storey (including 5 storeys underground) commercial/office tower will be held by the Group for recurrent rental income.

City Square 城市天地廣場, situated at Jia Bin Road, Luo Hu District, is a 5-storey commercial podium. All the retail shops at ground level and the entire first floor of the podium are fully let. The Bauhinia Hotel (Shenzhen) 寶軒酒店(深圳), a 162-room hotel at upper three floors of the above podium, maintained average occupancy and room rates at a satisfactory level. The average occupancy rate of City Suites 寶軒公寓, a 64-unit serviced apartments on top of the podium, is closed to 100%.

Enterprise Square 僑城坊, situated at Qiaoxiang Road North, Nanshan District, measures a site area of 48,764 sq.m. and with a total gross floor area of approximately 224,500 sq.m. It is being developed in two phases into 12 blocks of buildings for composite use in which the Group has 20% interest. Finishing works are well in progress and expected to be completed in last quarter of this year through third quarter of next year. Gross floor area of about 50,000 sq.m. of office nature have been pre-sold and generated sale proceeds amounting to approximately RMB2,000 million. It is the current intention that



Enterprise Square – finishing works in progress

certain portion of the project of commercial/office nature to be retained for recurring rental income upon completion of construction.

#### **BUSINESS REVIEW** (Continued)

### **Property Development and Investment** (Continued)

### Chongqing, PRC

The occupancy rate of **Chongqing Hon Kwok Centre** 重慶漢國中心, a 21-storey twin-tower office building atop of a 4-storey retail/commercial podium and situated at Bei Bu Xin Qu, is currently over 95%.

Chongqing Jinshan Shangye Zhongxin 重慶金 山商業中心, a twin-tower project, is also situated at Bei Bu Xin Qu and adjacent to the above Chongqing Hon Kwok Centre 重慶漢國中心. It comprises a 41-storey grade A office tower and



Left: Chongqing Hon Kwok Centre Right: Chongqing Jinshan Shangye Zhongxin

a 42-storey 5-star hotel plus office tower with respective 4-storey retail/commercial podium. The occupancy of the completed office tower has been progressed smoothly and renovation works of the hotel/office tower are scheduled to be completed in last quarter of this year.

#### Hong Kong - Property Investment

Foundation works of the bare site at **Kin Chuen Street**, **Kwai Chung**, **New Territories** acquired via government public tender in prior years have been commenced and are expected to be completed in next year followed by superstructure works. It will be developed for non-residential use with a total gross floor area of approximately 228,000 sq.ft. for recurrent rental income.

The average occupancy rate of **The Bauhinia Hotel (Central)** 寶軒酒店(中環), a 42-room boutique hotel situated at four podium floors of the hotel/apartment building at Connaught Road Central and Des Voeux Road Central, is above 95% with encouraging room rates whilst that of **The Bauhinia** 寶軒, a 171-room serviced apartments atop of the above hotel, is about 85%. The retail areas at street level of the aforesaid building are fully let.

The average occupancy and room rates of **The Bauhinia Hotel (TST)** 寶軒酒店(尖沙咀), a 98-room boutique hotel occupying total 20 floors of a 23-storey commercial/office building at Observatory Court, Tsim Sha Tsui, are both satisfactory. All the remaining floors of the above building have been leased out for commercial use including a restaurant.

The current occupancy rate of **Hon Kwok Jordan Centre** 漢國佐敦中心, a 23-storey commercial/office building situated at Hillwood Road, Tsim Sha Tsui, exceeds 95%.

Annual Report 2016/17

9

### **OUTLOOK**

In the United States, the recent interest rate hike is as expected and that a move to begin reduction, albeit slowly, of the Fed's balance sheet may start sooner than previously anticipated. On the other hand, political risks for Europe persist following the outcome of the recent UK election and the subsequent Brexit negotiations seem to be a lengthy political volatility but cyclical recovery remains intact.

In Mainland China, both residential property prices and transactions slowed down in major cities which impose tightened property measures such as raising down payment requirement for second home purchasers and buyers with past mortgage records. However, it is expected that the central bank may tend to keep monetary conditions fairly accommodative in order to support the growth recovery in the remaining of the year.

In Hong Kong, even though further tightened policy on property mortgages has been implemented, launches from major developers are expected to continue to attract most buyers' attention to the primary market with favourable payment terms. Moreover, it looks that the existing low interest rate environment coupled with the ample liquidity may support the property market over the near term, and the stable local currency may continue to attract PRC, local and foreign funds to invest in the local property market. Nevertheless, rising interest rate could not be ruled out and is expected to have a gradual impact on the property market.

Finally, I would like to thank my fellow directors for their valuable advice and all staff members for their efforts during the year under review.

James Sai-Wing Wong
Chairman

Hong Kong, 29 June 2017

### BIOGRAPHICAL DETAILS OF DIRECTORS AND SENIOR MANAGEMENT

#### **DIRECTORS**

### James Sai-Wing Wong

Aged 79, was appointed as the Managing Director of the Company in 1985 and became the Chairman in 1990. He is the Chairman of Chinney Investments, Limited ("Chinney Investments"), a director of Chinney Holdings Limited ("Chinney Holdings") and Lucky Year Finance Limited ("Lucky Year"), all being substantial shareholders of the Company, and a director of Chinney Capital Limited ("Chinney Capital") which is a shareholder of the Company. He is also the Chairman of Chinney Alliance Group Limited ("Chinney Alliance"). Both Chinney Investments and Chinney Alliance are listed on the Main Board of The Stock Exchange of Hong Kong Limited (the "Stock Exchange"). He was appointed a Justice of the Peace for Hong Kong in 1987.

#### Herman Man-Hei Fung

Aged 79, was appointed as the General Manager of the Company in 1986, a director of the Company in 1988 and Managing Director in 1991. Mr. Fung stepped down from the executive post of Managing Director on 31 October 2002 and became Vice-Chairman of the Company since 1 November 2002. He is also the director of certain subsidiaries of the Company. He is the Managing Director of Chinney Investments, a director of Chinney Holdings and Lucky Year, all being substantial shareholders of the Company, and a director of Chinney Capital which is a shareholder of the Company. He is also a non-executive director of Chinney Alliance and the Chairman of Chinney Kin Wing Holdings Limited ("Chinney Kin Wing"). Chinney Investments, Chinney Alliance and Chinney Kin Wing are all listed on the Main Board of the Stock Exchange. He has actively participated in the property investment and development business for the past 46 years and has extensive experience in finance, marketing, construction and general administration of the real estate business. Mr. Fung was appointed a member of the Board of Review (Inland Revenue Ordinance) Hong Kong from November 1996 to June 2005.

### **Zuric Yuen-Keung Chan**

Aged 62, was appointed as a director of the Company in December 2003 and re-designated as an Executive Director of the Company in January 2007. He is also the Vice-Chairman and Managing Director of Chinney Alliance and a director and Vice Chairman of Chinney Kin Wing, both of which are listed on the Main Board of the Stock Exchange. He has 43 years of experience in the construction industry. He is a member of the Chartered Institute of Building.

### Xiao-Ping Li

Aged 65, joined the Group in 1999 and was appointed as an Executive Director of the Company in December 2009. He has over 38 years of experience in economics and management in the People's Republic of China ("PRC"). He has obtained a senior economist qualification certificate of PRC. He is a member of the Plant Maintenance Association of Chinese Mechanical Engineering Society.

### BIOGRAPHICAL DETAILS OF DIRECTORS AND SENIOR MANAGEMENT (Continued)

#### **DIRECTORS** (Continued)

### **Emily Yen Wong**

Aged 51, was appointed as an alternate director of the Company in November 2011 and re-designated as a non-executive director of the Company in June 2013. Dr. Emily Wong holds a Doctor of Medicine degree and an Executive Masters of Health Administration degree from University of Washington and is a Diplomate of the American Board of Internal Medicine.

Dr. Emily Wong serves on the Executive Committee of Qiu Shi Science & Technologies Foundation. She is currently an Honorary Associate Professor of Department of Family Medicine and Primary Care in The University of Hong Kong Faculty of Medicine and is the Past Chief of Medical Staff at the University of Washington Medical Center.

Dr. Emily Wong is a director of Lucky Year and Chinney Holdings, both of which are substantial shareholders of the Company. She is the daughter of Dr. James Sai-Wing Wong, Chairman and substantial shareholder of the Company.

### INDEPENDENT NON-EXECUTIVE DIRECTORS

### Daniel Chi-Wai Tse

Aged 82, was appointed as an independent non-executive director of the Company in 1993. He is a member of the Assembly of the University of Macao, the Vice-chair of the University of Macao Development Foundation and the President Emeritus of the Hong Kong Baptist University. He was the President and Vice-Chancellor of the Hong Kong Baptist University for 30 years and retired in June 2001. He holds a Ph.D. in Physics from the University of Pittsburgh, USA. He was appointed a Justice of the Peace for Hong Kong in 1977 and was awarded Gold Bauhinia Star in 1998 and Medal for Higher Education by the Macao SAR in 2014.

### **Zuo Xiang**

Aged 53, was appointed as an independent non-executive director of the Company in April 2015. He has about 30 years of experience in principal investment, structured finance, opportunistic investment, real estate finance and investment banking in the PRC and Asia Pacific. He previously served a key position in JPMorgan Global Special Opportunities Group and a senior role in The Royal Bank of Scotland and GE Capital Group. Mr. Xiang holds a Bachelor's Degree in Philosophy from Sichuan University, Chengdu, PRC, a Master's Degree in Sociology from Morehead State University, Kentucky, USA and also a Master of Business Administration Degree in Corporate Finance from Fairleigh Dickinson University, New Jersey, USA.

### William Kwan-Lim Chu

Aged 56, was appointed as an independent non-executive director of the Company in June 2015. He had worked with one of the leading local banks in Hong Kong for 27 years and was the General Manager and Head of Corporate Banking Division when he left in 2012. He subsequently joined the Hong Kong branch of a newly incorporated Chinese bank as Deputy Chief Executive Officer. Mr. Chu has wide and good experience in the business of banking and finance. He graduated from the Hong Kong Polytechnic (now known as Hong Kong Polytechnic University) and holds a Master of Science Degree from the University of Salford.

### BIOGRAPHICAL DETAILS OF DIRECTORS AND SENIOR MANAGEMENT (Continued)

#### SENIOR MANAGEMENT

#### Jason Chi-Kit Tso

Aged 52, joined the Company in 1998 and is the Executive Director of Hon Kwok Land Investment (China) Limited. He has 29 years of experience in the field of architecture, project management and property development. He is an Authorised Person under the list of architects. He holds a Bachelor's Degree in Architecture from The University of Hong Kong and is a member of the Hong Kong Institute of Architects.

### Thomas Hang-Cheong Ma

Aged 51, joined the Company in 1994 and is the Director of Finance and Company Secretary of the Company. He has 28 years of experience in the accounting field. He holds a Bachelor's Degree in Accountancy from the City University of Hong Kong and is a fellow member of the Hong Kong Institute of Certified Public Accountants and the Association of Chartered Certified Accountants.

### Calvin Ming-Yui Ng

Aged 45, joined the Company in 2009 and is the Director – Corporate Finance of the Company. He has 22 years of experience in investment banking and accounting sectors. He graduated from The University of Hong Kong with a Bachelor of Business Administration degree and obtained a Master of Science (Financial Management) degree from the University of London. He is a member of the Hong Kong Institute of Certified Public Accountants and a fellow member of the Association of Chartered Certified Accountants

### Chi-Kin Lam

Aged 62, joined the Company in 2003 and is the Assistant General Manager – Asset Management of the Company. He has 32 years of experience in large scale parking facilities and property services management. He is a chartered member of the Chartered Institute of Logistics and Transport.

### Stephen Chun-Piu Lee

Aged 50, joined the Company in 1990 and is the Senior Property Manager of the Company in charge of investment properties in Hong Kong. He has 27 years of experience in property investment and development.

### CORPORATE GOVERNANCE REPORT

The board of directors of the Company (the "Board") is committed to maintain and ensure high standards of corporate governance and is continuously reviewing and improving the corporate governance practices and standards of the Group to ensure that business activities and decision making processes are regulated in a proper manner.

In the opinion of the Board, the Company has complied with the applicable code provisions of the Corporate Governance Code (the "CG Code") as set out in Appendix 14 of the Rules Governing the Listing of Securities on the Stock Exchange (the "Listing Rules") for the year under review, except for the deviations as disclosed in this report.

#### **DIRECTORS' SECURITIES TRANSACTIONS**

The Company has adopted the Model Code for Securities Transactions by Directors of Listed Issuers (the "Model Code") as set out in Appendix 10 of the Listing Rules as its own code of conduct for directors' securities transactions. Having made specific enquiry, all the directors have confirmed that they have complied with the required standard as set out in the Model Code throughout the year.

#### **BOARD OF DIRECTORS**

The directors of the Company during the year and up to the date of this report were:

### **Executive Directors**

James Sai-Wing Wong *(Chairman)*Zuric Yuen-Keung Chan
Xiao-Ping Li

### **Non-Executive Directors**

Herman Man-Hei Fung (Vice-Chairman) Emily Yen Wong

### **Independent Non-Executive Directors**

Daniel Chi-Wai Tse Zuo Xiang William Kwan-Lim Chu

Details of background and qualifications of each director are set out in the section headed "Biographical Details of Directors and Senior Management" on pages 11 to 13 of this annual report.

### **BOARD OF DIRECTORS** (Continued)

The Board is responsible for the overall strategic development of the Group. It also monitors the financial performance and the internal controls of the Group's business operations. Executive directors are responsible for running the Group and executing the strategies adopted by the Board. The day-to-day operation of the Group is delegated to the management with department heads responsible for different aspects of the business and functions.

Non-executive directors (including the independent non-executive directors) serve the relevant function of bringing independent judgement on the development, performance and risk management of the Group through their contributions in board meetings.

The Board considers that each independent non-executive director of the Company is independent in character and judgement. The Company has received from each independent non-executive director a written confirmation of his independence pursuant to Rule 3.13 of the Listing Rules.

The Board meets at least twice each year at approximately half a year interval to discuss the Group's business development, operation and financial performance. Notice of at least 14 days is given to all directors for all regular board meetings to give all directors an opportunity to attend. All regular board meetings adhere to a formal agenda in which a schedule of matters is addressed to the Board. All directors have access to board papers and related materials, and are provided with adequate information which enable the Board to make an informed decision on the matters to be discussed and considered at the board meetings. Minutes of board meetings are kept by the Company Secretary and are open for inspection by any director at any reasonable time.

To the best knowledge of the directors, there is no financial, business and family relationships among the members of the Board except that Emily Yen Wong is the daughter of James Sai-Wing Wong.

During the year under review, two full board meetings were held. As business operations were under the management and supervision of the executive directors of the Company, who had from time to time held meetings to resolve all material business or management issues, thus only two full board meetings were held for the year ended 31 March 2017.

### **CHAIRMAN AND CHIEF EXECUTIVE OFFICER**

The roles of the chairman and chief executive officer were not performed by separate individuals as stipulated in CG Code provision A.2.1. James Sai-Wing Wong, Chairman of the Company, assumes the role of the Chairman and also the chief executive officer who is responsible for overseeing the function of the Board and formulating overall strategies of and organising the implementation structure for the Company as well as managing the Group's overall business operations. Given the nature of the Group's businesses which require considerable market expertise, the Board believes that the vesting of the two roles for the time being provides the Group with stable and consistent leadership and allows for more effective planning and implementation of long term business strategies. The Board will continuously review the effectiveness of the structure to balance the power and authority of the Board and the management.

### **NON-EXECUTIVE DIRECTORS**

The non-executive directors of the Company are not appointed for a specific term as stipulated in CG Code provision A.4.1, but are subject to retirement by rotation and re-election at the annual general meeting in accordance with the articles of association of the Company (the "Articles of Association"). The Articles of Association do not require the directors to retire by rotation at least once every three years. However, in accordance with article 104 of the Articles of Association, at each annual general meeting of the Company, one-third of the directors for the time being (or, if their number is not three or a multiple of three, then the number nearest one-third), other than the one who holds the office as executive chairman or managing director, shall retire from office by rotation. The Board will ensure the retirement of each director, other than the one who holds the office as executive chairman or managing director, by rotation at least once every three years in order to comply with the CG Code provisions.

The Chairman will not be subject to retirement by rotation as stipulated in CG Code provision A.4.2 as the Board considers that the continuity of office of the Chairman provides the Group with a strong and consistent leadership and is of great importance to the smooth operations of the Group.

All directors appointed to fill a casual vacancy is subject to re-election by shareholders at the next following annual general meeting of the Company instead of at the first general meeting after their appointment as stipulated in CG Code provision A.4.2.

At the forthcoming annual general meeting, in accordance with article 104 of the Articles of Association, Herman Man-Hei Fung, Daniel Chi-Wai Tse and Zuo Xiang shall retire by rotation and, being eligible, offer themselves for re-election.

### INDUCTION AND CONTINUOUS PROFESSIONAL DEVELOPMENT

The Company Secretary updates directors on the latest developments and changes to the Listing Rules and the applicable legal and regulatory requirements as well as the business environment regarding subjects necessary in the discharge of their duties. All directors are encouraged to participate in continuous professional development to develop and refresh their knowledge and skills.

Directors are required to submit to the Company annually details of training sessions undertaken by them in each financial year for the Company to maintain a training record for its directors. According to the training records maintained by the Company, the training received by each of the directors during the year ended 31 March 2017 is summarised as follows:

Name of director	Type of training
Executive Directors	
James Sai-Wing Wong	В
Zuric Yuen-Keung Chan	A, B
Xiao-Ping Li	В
Non-Executive Directors	
Herman Man-Hei Fung	В
Emily Yen Wong	В
Independent Non-Executive Directors	
Daniel Chi-Wai Tse	В
Zuo Xiang	A, B
William Kwan-Lim Chu	A, B

A: attending seminars/conferences/forums

B: reading newspapers, journals and updates relating to the economy, general business, real estate, corporate governance and director's duties and responsibilities

#### CORPORATE GOVERNANCE FUNCTION

The Board is collectively responsible for performing the corporate governance duties including:

- (a) to develop, review and update the Company's policy and practices on corporate governance;
- (b) to review and monitor the training and continuous professional development of directors and senior management;
- (c) to review and monitor the Company's policies and practices in compliance with legal and regulatory requirements;
- (d) to review the Company's compliance with the CG Code and disclosure in the "Corporate Governance Report"; and
- (e) to perform such other corporate governance duties and functions set out in the CG Code (as amended from time to time) for which the Board is responsible.

#### REMUNERATION OF DIRECTORS

The Remuneration Committee was established in December 2005. The Remuneration Committee currently comprises three members, namely Daniel Chi-Wai Tse, William Kwan-Lim Chu and Herman Man-Hei Fung. The Chairman of the Remuneration Committee is Daniel Chi-Wai Tse.

The Remuneration Committee's function is to review and recommend to the Board on the remuneration packages of the executive directors. CG Code provision B.1.2 stipulates that the terms of reference of the remuneration committee should include, as a minimum, those specific duties as set out in the CG Code provisions. The Company has adopted the revised terms of reference of the Remuneration Committee on 30 March 2012 with certain deviations from the CG Code provisions. Pursuant to the revised terms of reference, the Remuneration Committee should review and make recommendations to the Board on the remuneration packages of directors (as opposed to directors and senior management).

During the year under review, the Remuneration Committee held one meeting, during which the existing remuneration of all directors have been reviewed individually.

### **AUDIT COMMITTEE**

The Audit Committee was established in 2001. The Audit Committee currently comprises three members, namely William Kwan-Lim Chu, Daniel Chi-Wai Tse and Zuo Xiang and they are all independent non-executive directors of the Company. The Chairman of the Audit Committee is William Kwan-Lim Chu. The Board considers that each Audit Committee member has broad commercial experience and there is a suitable mix of expertise in business, accounting and financial management in the Audit Committee.

The Audit Committee's functions include:

- to review and monitor financial reporting and the reporting judgement contained in them; and
- to review financial and internal controls, accounting policies and practices with management and external auditor.

The Audit Committee held two meetings during the year under review, which were attended by the external auditor, Ernst & Young and the work performed by the Audit Committee included the review of the following:

- the half-yearly and annual results and the related financial reporting matters;
- the financial and accounting policies and practices of the Group;
- the relationships with external auditor, including remuneration, independence, objectivity and effectiveness of the audit process; and
- the effectiveness of the Group's financial and internal controls and risk management system.

Draft minutes of the Audit Committee meetings are circulated to members of Audit Committee for comments and the signed minutes are kept by the Company Secretary.

# ATTENDANCE AT MEETINGS OF THE BOARD, REMUNERATION AND AUDIT COMMITTEES AND GENERAL MEETINGS

				Annual	Extraordinary	Extraordinary
				General	General	General
				Meeting	Meeting	Meeting
		Remuneration	Audit	held on	held on	held on
	Board	Committee	Committee	25 August	6 July	7 November
	Meetings	Meeting	Meetings	2016	2016	2016
Number of meetings held during the year ended 31 March 2017	2	1	2	1	1	1

N/A

2

0

1

1

N/A

N/A

2

2

0

0

0

0

0

1

0

0

1

N/A

N/A

N/A

N/A

N/A

1

1

2

2

2

1

1

Number of meetings attended during the year ended 31 March 2017

### **NOMINATION OF DIRECTORS**

James Sai-Wing Wong

Herman Man-Hei Fung

Zuric Yuen-Keung Chan

Xiao-Ping Li

Zuo Xiana

Emily Yen Wong

Daniel Chi-Wai Tse

William Kwan-Lim Chu

The Board is responsible for considering the suitability of a candidate to act as a director, and collectively approving and terminating the appointment of a director as this allows a more informed and balanced decision to be made. During the year under review, the Company has not established a nomination committee. In view of his expertise in property industry, the Chairman is mainly responsible for identifying suitable candidates for members of the Board when there is a vacancy or an additional director is considered necessary. The Chairman will propose the appointment of such candidates to the Board for consideration and the Board will determine the suitability of the relevant candidates on the basis of their gender, age, professional qualifications and experience as well as educational background.

### **AUDITOR'S REMUNERATION**

During the year under review, the Group had engaged its external auditor, Ernst & Young, to provide the following services and their respective fees charged are set out as below.

	Fees paid/payable <i>HK\$'000</i>
Types of services	
Audit services	2,360
Non-audit services (tax compliance services and other services)	32
	2,392

### DIRECTORS' AND AUDITOR'S RESPONSIBILITIES FOR THE ACCOUNTS

The directors' responsibilities for the accounts and the responsibilities of the external auditor to the shareholders are set out in the Independent Auditor's Report on pages 37 to 41 of this annual report.

#### INTERNAL CONTROL AND RISK MANAGEMENT

The Board has overall responsibilities for maintaining the Group's systems of internal control and reviewing their effectiveness. The internal control systems of the Group are designed to provide reasonable assurance to minimize risk of failure in operational systems, and to assist in the achievement of the Group's goals. The systems are also structured to safeguard the Group's assets, to ensure the maintenance of proper accounting records and compliance with applicable laws, rules and regulations. The systems are designed to provide reasonable, but not absolute, assurance against material misstatement or loss, and to manage rather than eliminate risks of failure in the Group's operational systems and in the achievement of the Group's business objectives. The Group has dedicated internal audit function which reviews the effectiveness of the risk management and internal control systems from time to time in order to ensure that they meet with the dynamic and ever changing business environment.

During the year, the Audit Committee has reviewed the Group's internal control system and considered the internal audit report with the Group's executive directors and finance executive. The review covers all material controls, including financial, operational and compliance controls and risk management of the Group and such systems have been considered reasonably effective and adequate.

The Group regularly reminds the directors and relevant employees for the compliance of policies regarding the inside information, and provide them with updates on the appropriate guidelines or policies to ensure the compliance with regulatory requirements.

21

### **COMPANY SECRETARY**

The Company Secretary is responsible for advising the Board on corporate governance and other related matters as well as ensuring good information flow within the Board.

During the year ended 31 March 2017, the Company Secretary undertook no less than 15 hours of relevant professional training.

### CONSTITUTIONAL DOCUMENTS

During the year, there is no change in the Company's constitutional documents.

#### SHAREHOLDERS' RIGHTS

### 1. Convening of extraordinary general meeting on requisition by shareholders

Pursuant to Section 566 of the Companies Ordinance (Chapter 622 of the Laws of Hong Kong) (the "CO"), shareholders representing at least 5% of the total voting rights of all the shareholders are entitled to send a request to the Company to convene an extraordinary general meeting. Such request must state the general nature of the business to be dealt with at the meeting and may include the text of a resolution that may properly be moved and is intended to be moved at the meeting. A request may be sent to the Company in hard copy form or in electronic form and must also be authenticated by the person or persons making it.

### 2. Procedures for sending enquiries to the Board

Shareholders may send their enquiries and concerns in writing to the Board by addressing them to the Company Secretary at the registered office of the Company and the Company Secretary shall then forward the same to the appropriate executives of the Company or members of the Board for further handling.

### 3. Procedures for putting forward proposals at an annual general meeting by shareholders

Pursuant to Section 615 of the CO, shareholders representing at least 2.5% of the total voting rights of all the shareholders or at least 50 shareholders can request the Company to give notice of a resolution that may properly be moved and is intended to be moved at an annual general meeting. A request may be sent to the Company in hard copy form or in electronic form and must identify the resolution of which notice is to be given. It must be authenticated by the person or persons making it and be received by the Company not later than 6 weeks before the annual general meeting to which the requests relate; or if later, the time at which notice is given of that meeting.

### **COMMUNICATIONS WITH SHAREHOLDERS**

The Board recognises the importance of good communications with all shareholders and is committed to maintaining a policy of open and timely disclosure of relevant information on its attributes to shareholders and other stakeholders through the publication of interim and annual reports, public announcements and other public circulars, all of which are available on the Company's website.

The annual general meeting provides a useful forum for shareholders to exchange views with the Board. Shareholders are encouraged to attend the annual general meeting for which at least 20 clear business days' prior notice is given. The Chairman of the Board as well as the chairman of the board committees (or in their absence, other members of the committees) together with the external auditor are available to answer shareholders' questions at the meeting. At the general meeting, each substantially separate issue will be considered by a separate resolution, including the election of individual directors, and the poll procedures will be clearly explained.

### REPORT OF THE DIRECTORS

The directors herein present their report and the audited financial statements for the year ended 31 March 2017.

### PRINCIPAL ACTIVITIES

The Company acts as an investment holding company and provides management services to its subsidiaries. Its subsidiaries are mainly engaged in property development, property investment and property related activities. There have been no changes in the nature of the Group's principal activities during the year. Further details of the Company's principal subsidiaries are set out in note 1 to the financial statements.

### **FINANCIAL RESULTS**

The Group's profit for the year ended 31 March 2017 and the Group's financial position at that date are set out in the financial statements on pages 42 to 128.

#### **BUSINESS REVIEW**

The Group is principally engaged in the businesses of property development and property investment and mainly focused on three major cities in Mainland China, namely Shenzhen, Guangzhou and Chongqing while focused mainly on property investment in Hong Kong. The long term strategy of the Group aims to generate recurring rental income sufficient to cover its operating overheads including administration expenses, finance costs plus dividends with project sales supplement the Group's additional cash inflows. Please refer to the Chairman's Statement on pages 5 to 10 of this annual report for business review of the Group in details.

One of the principal risks and uncertainties facing property developers is the adverse change in value of properties. The Group consistently maintains the asset-backed borrowings at reasonable loan-to-value ratios to weather any hard time during economic downturn. For details of management of financial risks and capital by the Group, please refer to note 38 to the financial statements on pages 121 to 126 of this annual report.

In the years ahead, the Group is prepared to further enhance the investment property portfolios for generating recurring rental income through acquisition of potential development land bank and/or completed properties should opportunities arise.

The Group is committed to build an environmental-friendly corporation with the aim to conserve natural resources. The Group has taken initiatives to reduce energy consumption and encourage recycle of office supplies and other materials. The Group will continue to review and promote its environmental policies.

During the year ended 31 March 2017, there were no material breach of or non-compliance with applicable laws and regulations by the Group that have significant impact on the business and operations of the Group.

### RELATIONSHIP WITH EMPLOYEES, CUSTOMERS AND SUPPLIERS

The Group's relationships with its employees are set out in the section headed "Management Discussion and Analysis" below.

The Group recognises the importance of maintaining good relationships with business partners, customers, suppliers and sub-contractors to achieve its long-term business growth and development. Accordingly, the Group has kept good communications and shared business updates with them when appropriate.

#### MANAGEMENT DISCUSSION AND ANALYSIS

### Liquidity and financial resources

The total interest-bearing debts of the Group amounted to approximately HK\$5,410 million as at 31 March 2017 (2016: HK\$5,820 million), of which approximately 31% (2016: 50%) of the debts were classified as current liabilities. Included therein were debts of HK\$148 million (2016: HK\$163 million) related to bank loans with repayable on demand clause and HK\$1,203 million related to project or term loans which will be refinanced during the forthcoming financial year. Based on the repayment schedules pursuant to the related loan agreements and assuming that the aforesaid refinancing will be completed on schedule, the current portion of the total interest-bearing debts was approximately 6%.

Total cash and bank balances including time deposits were approximately HK\$2,269 million as at 31 March 2017 (2016: HK\$1,841 million). Included in cash and bank balances are restricted bank deposits of HK\$750 million (2016: HK\$623 million) which can only be applied in the designated property development projects prior to their completion of construction. The Group had committed but undrawn banking facilities of a total of approximately HK\$1,394 million at year end available for its working capital purpose.

Total shareholders' funds as at 31 March 2017 were approximately HK\$7,837 million (2016: HK\$7,813 million). The increase was mainly due to current year's profit attributable to shareholders offset by depreciation in value of assets less liabilities denominated in Renminbi.

The gearing ratio of the Group, as measured by the net interest-bearing debts of approximately HK\$3,141 million (2016: HK\$3,979 million) over the shareholders' funds plus non-controlling interests totalling of approximately HK\$8,244 million (2016: HK\$8,120 million), was 38% as at 31 March 2017 (2016: 49%).

#### MANAGEMENT DISCUSSION AND ANALYSIS (Continued)

### Funding and treasury policies

The Group adopts prudent funding and treasury policies. Surplus funds are primarily maintained in the form of cash deposits with leading banks.

Acquisition and development of properties are financed partly by internal resources and partly by bank loans. Repayments of bank loans are scheduled to match asset lives and project completion dates. Bank loans are mainly denominated in Hong Kong dollars and Renminbi and bear interest at floating rates.

Foreign currency exposure is closely monitored by management and hedged to the extent desirable. As at 31 March 2017, the Group had no material exposure under foreign exchange contracts or any other hedging instruments.

### Pledge of assets

Properties with an aggregate carrying value of approximately HK\$12,626 million as at 31 March 2017 were pledged to secure certain banking facilities of the Group.

### **Contingent liabilities**

Particulars of the contingent liabilities of the Group are set out in note 31 to the financial statements.

### **Employees and remuneration policies**

The Group, not including its joint venture and an associate, employed approximately 350 employees as at 31 March 2017. Remuneration is determined by reference to market terms and the qualifications and experience of the staff concerned. Salaries are reviewed annually with discretionary bonuses being paid depending on individual performance. The Group also provides other benefits including medical cover, provident fund, personal accident insurance and educational subsidies to all eligible staff.

#### DIVIDEND

The Directors recommend the payment of a final dividend of 12.5 Hong Kong cents per ordinary share for the year ended 31 March 2017 (2016: 12.5 Hong Kong cents) to shareholders whose names appear on the Company's register of members on 4 September 2017. Subject to the approval by the shareholders at the forthcoming annual general meeting, the dividend cheques are expected to be despatched to shareholders on or before 19 September 2017.

### CLOSURE OF REGISTER OF MEMBERS FOR ANNUAL GENERAL MEETING

The annual general meeting of the Company is scheduled to be held on 25 August 2017. For determining the entitlement to attend and vote at the annual general meeting, the register of members of the Company will be closed from 22 August 2017 to 25 August 2017 (both days inclusive), during which period no share transfers will be registered. In order to be eligible to attend and vote at the annual general meeting, all transfer forms accompanied by relevant share certificates must be lodged with Tricor Tengis Limited at Level 22, Hopewell Centre, 183 Queen's Road East, Hong Kong not later than 4:30 p.m. on 21 August 2017.

### **CLOSURE OF REGISTER OF MEMBERS FOR DIVIDEND**

The proposed final dividend for the year ended 31 March 2017 is subject to the approval by the shareholders at the annual general meeting. For determining the entitlement to the proposed final dividend, the register of members of the Company will be closed from 1 September 2017 to 4 September 2017 (both days inclusive), during which period no share transfers will be registered. The last day for dealing in the Company's shares cum entitlements to the proposed final dividend will be 29 August 2017. In order to qualify for the proposed final dividend, all transfer forms accompanied by relevant share certificates must be lodged with Tricor Tengis Limited at Level 22, Hopewell Centre, 183 Queen's Road East, Hong Kong not later than 4:30 p.m. on 31 August 2017.

### **SUMMARY FINANCIAL INFORMATION**

A summary of the published results and assets, liabilities and non-controlling interests of the Group for the last five financial years, as extracted from the published audited financial statements, is set out on page 129. This summary does not form part of the audited financial statements.

### **SHARE CAPITAL**

There were no movements in the share capital of the Company during the year.

### PURCHASE, SALE OR REDEMPTION OF LISTED SECURITIES OF THE COMPANY

There were no purchases, sales or redemptions of the Company's listed securities by the Company or any of its subsidiaries during the year ended 31 March 2017.

### **DISTRIBUTABLE RESERVES**

At 31 March 2017, the Company's reserves available for distribution, calculated in accordance with the provisions of Sections 291, 297 and 299 of the Hong Kong Companies Ordinance, amounted to HK\$623,677,000, of which HK\$90,054,000 has been proposed as a final dividend for the year.

#### **MAJOR CUSTOMERS AND SUPPLIERS**

During the year under review, purchases from the Group's five largest suppliers accounted for 72% of the total purchases for the year. Purchases from the Group's largest supplier included therein totalled 50%. Sales to the Group's five largest customers accounted for less than 30% of the total sales for the year.

None of the directors of the Company or its associate or any shareholders (which, to the best knowledge of the directors, own more than 5% of the Company's issued shares) had any beneficial interest in the Group's five largest customers and suppliers.

#### **DIRECTORS**

The directors of the Company during the year and up to the date of this report were:

James Sai-Wing Wong Herman Man-Hei Fung Zuric Yuen-Keung Chan Xiao-Ping Li Emily Yen Wong Daniel Chi-Wai Tse\* Zuo Xiang\* William Kwan-Lim Chu\*

In accordance with article 104 of the Articles of Association, Herman Man-Hei Fung, Daniel Chi-Wai Tse and Zuo Xiang will retire by rotation at the forthcoming annual general meeting and, being eligible, will offer themselves for re-election.

Dr. Daniel Chi-Wai Tse has served as an independent non-executive director of the Company for more than nine years. He satisfies the independence criteria set out in Rule 3.13 of the Listing Rules. Dr. Tse has extensive knowledge and experience in the academic sector and provide valuable independent advice to the Board. He is free from any business or other relationship with the Company which could interfere with his exercise of independent judgment. The Board believes that Dr. Tse is still independent and his re-election is in the best interests of the Company and the shareholders as a whole.

The Company has received from each of its independent non-executive directors an annual confirmation of independence pursuant to Rule 3.13 of the Listing Rules and still considers them as independent.

The persons who were directors of the subsidiaries of the Company during the year (not including those directors listed above) were Joseph Hung-Leung Chan, Hai-Ou Gao, Ying-Hua Guo, Xiao-Wen Hong, Yiu Hong, Chi-Kin Lam, Stephen Chun-Piu Lee, Thomas Hang-Cheong Ma, Calvin Ming-Yui Ng, Louisa Kai-Nor Siu, Jason Chi-Kit Tso, James Sing-Wai Wong, Pei-Kun Zhu, Tim Bermingham and Julie Di Lorenzo.

<sup>\*</sup> Independent non-executive directors

### **DETAILS OF RETIRING DIRECTORS TO BE RE-ELECTED**

### (a) Herman Man-Hei Fung

Aged 79, was appointed as a director of the Company in 1988 and is currently the Vice-Chairman of the Company. Mr. Fung was not appointed for a specific term but is subject to retirement by rotation and re-election at the Company's annual general meeting.

Mr. Fung has actively participated in the property investment and development business for the past 46 years and has extensive experience in finance, marketing, construction and general administration of the real estate business. Mr. Fung is the Managing Director of Chinney Investments, a director of Chinney Holdings and Lucky Year, all being substantial shareholders of the Company, and a director of Chinney Capital which is a shareholder of the Company. He is also a non-executive director of Chinney Alliance and the Chairman of Chinney Kin Wing. Chinney Investments, Chinney Alliance and Chinney Kin Wing are all listed on the Main Board of the Stock Exchange. Mr. Fung was appointed a member of the Board of Review (Inland Revenue Ordinance) Hong Kong from November 1996 to June 2005.

At the date of this report, Mr. Fung was interested in 1,100,000 shares of the Company within the meaning of Part XV of the Securities and Futures Ordinance (Chapter 571 of Laws of Hong Kong) (the "SFO"). He also acts as director of various subsidiaries and associates of the Company and Chinney Investments. Save as disclosed above, Mr. Fung does not have any relationship with any directors, senior management or substantial or controlling shareholders of the Company.

No service contract has been signed between the Company and Mr. Fung and no remuneration has been paid to Mr. Fung during the year.

Save as disclosed above, there is no other information relating to Mr. Fung which is required to be disclosed pursuant to paragraphs (h) to (v) of Rule 13.51(2) of the Listing Rules and there is no other matter that need to be brought to the attention of the shareholders of the Company.

### (b) Daniel Chi-Wai Tse

Aged 82, was appointed as an independent non-executive director of the Company in 1993. Dr. Tse was not appointed for a specific term but is subject to retirement by rotation and re-election at the Company's annual general meeting.

Dr. Tse is a member of the Assembly of the University of Macao, the Vice-chair of the University of Macao Development Foundation and the President Emeritus of the Hong Kong Baptist University. He was the President and Vice-Chancellor of the Hong Kong Baptist University for 30 years and retired in June 2001. He holds a Ph.D. in Physics from the University of Pittsburgh, USA. He was appointed a Justice of the Peace for Hong Kong in 1977 and was awarded Gold Bauhinia Star in 1998 and Medal for Higher Education by the Macao SAR in 2014.

### **DETAILS OF RETIRING DIRECTORS TO BE RE-ELECTED** (Continued)

### (b) Daniel Chi-Wai Tse (Continued)

At the date of this report, Dr. Tse did not have any interests in the shares of the Company within the meaning of Part XV of the SFO. Save as disclosed above, Dr. Tse does not hold any other positions in the Company or any members of the Group, and did not hold any directorships in any listed public companies in the past three years. He does not have any relationship with any directors, senior management or substantial or controlling shareholders of the Company.

No service contract has been signed between the Company and Dr. Tse. He is entitled to a director's fee of HK\$100,000 per annum.

Save as disclosed above, there is no other information relating to Dr. Tse which is required to be disclosed pursuant to paragraphs (h) to (v) of Rule 13.51(2) of the Listing Rules and there is no other matter that need to be brought to the attention of the shareholders of the Company.

### (c) Zuo Xiang

Aged 53, was appointed as an independent non-executive director of the Company in April 2015. Mr. Xiang was not appointed for a specific term but is subject to retirement by rotation and re-election at the Company's annual general meeting.

Mr. Xiang has about 30 years of experience in principal investment, structured finance, opportunistic investment, real estate finance and investment banking in the PRC and Asia Pacific. He previously served a key position in JPMorgan Global Special Opportunities Group and a senior role in The Royal Bank of Scotland and GE Capital Group. Mr. Xiang holds a Bachelor's Degree in Philosophy from Sichuan University, Chengdu, PRC, a Master's Degree in Sociology from Morehead State University, Kentucky, USA and also a Master of Business Administration Degree in Corporate Finance from Fairleigh Dickinson University, New Jersey, USA.

At the date of this report, Mr. Xiang did not have any interests in the shares of the Company within the meaning of Part XV of the SFO. Save as disclosed above, Mr. Xiang does not hold any other positions in the Company or any members of the Group, and did not hold any directorships in any listed public companies in the past three years. He does not have any relationship with any directors, senior management or substantial or controlling shareholders of the Company.

No service contract has been signed between the Company and Mr. Xiang. He is entitled to a director's fee of HK\$100,000 per annum.

Save as disclosed above, there is no other information relating to Mr. Xiang which is required to be disclosed pursuant to paragraphs (h) to (v) of Rule 13.51(2) of the Listing Rules and there is no other matter that need to be brought to the attention of the shareholders of the Company.

### **DIRECTORS' AND SENIOR MANAGEMENT'S BIOGRAPHIES**

Biographical details of the directors of the Company and the senior management of the Group are set out on pages 11 to 13 of this annual report.

### **DIRECTORS' SERVICE CONTRACTS**

No director proposed for re-election at the forthcoming annual general meeting has a service contract with the Company which is not determinable by the Company within one year without payment of compensation, other than statutory compensation.

### **DIRECTORS' REMUNERATION**

The directors' fees are subject to shareholders' approval at general meetings. Other emoluments are determined by the Board with reference to directors' duties, responsibilities and performance and the results of the Group.

The remuneration of the directors of the Company is reviewed by the Remuneration Committee having regard to the Company's operating results, individual performance of the directors and comparable market statistics.

### DIRECTORS' INTERESTS IN TRANSACTIONS, ARRANGEMENTS OR CONTRACTS

Except as disclosed in note 35 to the financial statements, no director nor a connected entity of a director had a material interest, either directly or indirectly, in any transactions, arrangements or contracts of significance to the business of the Group to which any of the Company's holding companies, subsidiaries or fellow subsidiaries was a party during the year.

### DIRECTORS' INTERESTS AND SHORT POSITIONS IN SHARES AND UNDERLYING SHARES

As at 31 March 2017, the interests and short positions of the directors of the Company in the share, underlying shares and debentures of the Company or any of its associated corporations (within the meaning of Part XV of the SFO) as recorded in the register required to be kept under Section 352 of the SFO, or as otherwise notified to the Company and the Stock Exchange pursuant to the Model Code, were as follows:

### (a) Directors' interests in the ordinary shares of the Company

		Capacity and	Number of ordinary	Percentage of the Company's
Name of director	Notes	nature of interest	shares held	issued shares
James Sai-Wing Wong	1 & 2	Through controlled corporations	502,262,139	69.72
Herman Man-Hei Fung	1	Beneficially owned	1,100,000	0.15

Percentage of

### (b) Directors' interests in the ordinary shares of associated corporations

Name of director	Notes	Name of associated corporation	Capacity and nature of interest	Number of ordinary shares/ amount of paid-up registered capital held	the associated corporation's issued shares/ paid-up registered capital
Maine of uncetor	740103	Corporation	nature of interest	capital liciu	registered capital
James Sai-Wing Wong	1 & 3	Chinney Investments	Through controlled corporation	348,763,324	63.25
	1	Chinney Investments	Beneficially owned	480,000	0.09
	1 & 4	Chinney Holdings	Through controlled corporation	9,900,000	99.00
	1	Chinney Holdings	Beneficially owned	100,000	1.00
	1	Lucky Year	Beneficially owned	20,000	100.00
	1 & 5	Guangzhou Honkwok Fuqiang Land Development Ltd.	Through controlled corporations	RMB185,000,000	100.00
	1 & 6	Chinney Trading Company Limited	Through controlled corporations	10,400	80.00

# DIRECTORS' INTERESTS AND SHORT POSITIONS IN SHARES AND UNDERLYING SHARES (Continued)

#### Notes:

- 1. All the interests stated above represent long positions.
- Out of the 502,262,139 shares, 490,506,139 shares are beneficially held by Chinney Investments, which is a subsidiary of Chinney Holdings. More than one-third of the equity capital of Chinney Holdings is owned by Lucky Year of which James Sai-Wing Wong is a director and has beneficial interests therein. The remaining 11,756,000 shares are held by Chinney Capital of which James Sai-Wing Wong is a director and has beneficial interests therein.
- 3. These shares are beneficially held by Chinney Holdings. By virtue of note 2, James Sai-Wing Wong is deemed to be interested in these shares.
- 4. These shares are beneficially held by Lucky Year. By virtue of note 2, James Sai-Wing Wong is deemed to be interested in these shares.
- Out of the RMB185,000,000 paid-up registered capital, RMB111,000,000 is held by a wholly-owned subsidiary of the Company and RMB74,000,000 is held by a company controlled by James Sai-Wing Wong. By virtue of note 2, James Sai-Wing Wong is deemed to be interested in this company.
- 6. Out of the 10,400 shares, 2,600 shares are held by a wholly-owned subsidiary of the Company and the remaining 7,800 shares are held by a company controlled by James Sai-Wing Wong. By virtue of note 2, James Sai-Wing Wong is deemed to be interested in this company.

Save as disclosed herein, as at 31 March 2017, none of the directors of the Company had any interests or short positions in the shares, underlying shares or debentures of the Company or any of its associated corporations (within the meaning of Part XV of the SFO) which are required to be recorded in the register kept by the Company under Section 352 of the SFO, or which are required to be notified to the Company and the Stock Exchange pursuant to the Model Code.

### **DIRECTORS' RIGHTS TO ACQUIRE SHARES OR DEBENTURES**

At no time during the year were rights to acquire benefits by means of the acquisition of shares in or debentures of the Company granted to any director or their respective spouses or minor children, or were any such rights exercised by them; or was the Company, or any of its holding companies, subsidiaries or fellow subsidiaries a party to any arrangement to enable the directors to acquire such rights in any other body corporate.

### **MANAGEMENT CONTRACTS**

The Company has entered into a management contract with Chinney Investments for the provision of general corporate management services. The contract is for an unspecified duration and may be terminated by either party by giving the other party two-month written notice.

During the year, the Company paid a management fee of HK\$12,000,000 to Chinney Investments (2016: HK\$10,000,000). James Sai-Wing Wong and Herman Man-Hei Fung, the directors of the Company, are also the directors of Chinney Investments.

# SUBSTANTIAL SHAREHOLDERS' AND OTHER PERSONS' INTERESTS AND SHORT POSITIONS IN SHARES AND UNDERLYING SHARES

As at 31 March 2017, so far as is known to the directors of the Company, the following substantial shareholders and other persons had interests or short positions in the shares and underlying shares of the Company as recorded in the register required to be kept under Section 336 of the SFO:

		Capacity and	Number of ordinary	Percentage of the Company's
Name	Notes	nature of interest	shares held	issued shares
James Sai-Wing Wong	1, 2, 3	Through controlled corporations	502,262,139	69.72
Lucky Year	1 & 2	Through controlled corporation	490,506,139	68.09
Chinney Holdings	1 & 2	Through controlled corporation	490,506,139	68.09
Chinney Investments	1 & 2	Directly beneficially owned	490,506,139	68.09

#### Notes:

- 1. All the interests stated above represent long positions.
- 2. James Sai-Wing Wong, Lucky Year, Chinney Holdings and Chinney Investments are deemed to be interested in the same parcel of 490,506,139 shares by virtue of Section 316 of the SFO.
- 3. 11,756,000 shares are held by Chinney Capital of which James Sai-Wing Wong is a director and has beneficial interests therein.

Save as disclosed herein, as at 31 March 2017, none of the substantial shareholders or other persons had any interests or short positions in the shares or underlying shares of the Company as recorded in the register required to be kept under Section 336 of the SFO.

### **CONNECTED TRANSACTIONS**

- (a) On 9 May 2016, True Light Enterprises Limited ("True Light"), an indirect wholly-owned subsidiary of the Company, entered into a sale and purchase agreement with Rich Fate Limited ("Rich Fate"), pursuant to which True Light conditionally agreed to acquire and Rich Fate conditionally agreed to sell the entire issued share capital of Right Colour Limited ("Right Colour") and the assignment of related shareholder's loan to True Light for an aggregate cash consideration of HK\$68,795,000, net of PRC tax which Rich Fate was required to pay in connection with the sale of the entire issued share capital of Right Colour. Right Colour indirectly holds 50% interest in an investment property in Guangzhou, PRC. As Rich Fate was beneficially owned by James Sai-Wing Wong, Chairman and substantial shareholder of the Company, the related transaction constituted a connected transaction of the Company under the Listing Rules and the approval of the independent shareholders had been obtained at the extraordinary general meeting held on 6 July 2016. The above transaction was completed on 12 July 2016.
- (b) On 20 September 2016, Chinney Investments, the Company, Chinney Alliance and Chinney Kin Wing jointly announced that a wholly-owned subsidiary of the Company conditionally agreed to engage and a wholly-owned subsidiary of Chinney Kin Wing conditionally agreed to carry out foundation construction works on the vacant site at K.C.T.L. 495, Kin Chuen Street, Kwai Chung, New Territories, Hong Kong for a contract sum of HK\$210,000,000. James Sai-Wing Wong is the controlling shareholder of each of Chinney Investments, the Company, Chinney Alliance and Chinney Kin Wing and thus, the above companies are connected persons to one another under the Listing Rules. The related transactions constituted a connected transaction of each of the above companies under the Listing Rules and the approval of the respective independent shareholders had been obtained at the respective extraordinary/special general meetings held on 7 November 2016.

### DISCLOSURE PURSUANT TO RULE 13.18 OF THE LISTING RULES

In March 2015, Hon Kwok Treasury Limited, a wholly-owned subsidiary of the Company, as borrower, entered into a facility agreement (the "Facility Agreement") relating to a HK\$1,000 million transferable term and revolving loan facilities (the "Loan Facilities") with a syndicate of banks. The Loan Facilities have a term of 48 months commencing from the date of the Facility Agreement and to be used for refinancing the previous syndicated loans with outstanding balance of HK\$402 million and financing the general working capital requirements of the Group.

Pursuant to the Facility Agreement, it shall be an event of default if (i) Chinney Investments ceases to be the single largest shareholder of the Company or ceases to hold (whether directly or indirectly) at least 30% of the effective shareholding in the Company or ceases to maintain management control of the Company; or (ii) James Sai-Wing Wong, Chairman of both the Company and Chinney Investments, ceases to remain as the largest beneficial ultimate shareholder of Chinney Investments.

If an event of default under the Facility Agreement occurs, the agent acting for the lending banks may, and shall if so requested by a majority of the lending banks, terminate the Loan Facilities and/or declare all outstanding amounts together with all interest accrued under the Loan Facilities to be immediately due and payable.

REPORT OF THE DIRECTORS (Continued)

SUFFICIENCY OF PUBLIC FLOAT

Based on the information that is publicly available to the Company and within the knowledge of the directors, at least 25% of the Company's total number of issued shares was held by the public as at

the date of this report.

**DIRECTORS' INTERESTS IN COMPETING BUSINESS** 

During the year, James Sai-Wing Wong, Chairman of the Company, has deemed interests and holds directorships in companies engaged in the businesses of property investment. In this respect,

James Sai-Wing Wong is regarded as being interested in businesses which might compete with the

Group.

As the Board is independent from the board of those entities and maintains sufficient number of

independent non-executive directors, the Group is therefore capable of carrying on its businesses

independently of, and at arm's length with, the businesses of those entities.

PERMITTED INDEMNITY PROVISION

Subject to the applicable laws, every director of the Company shall be entitled to be indemnified out of the assets of the Company against all losses or liabilities which he/she may sustain or incur in or

about the execution of the duties of his/her office or otherwise in relation thereto. The Company has arranged appropriate directors' and officers' liability insurance coverage for the directors and officers

of the Group throughout the year.

**AUDITOR** 

Ernst & Young retire and a resolution for their re-appointment as auditor of the Company will be

proposed at the forthcoming annual general meeting.

On behalf of the Board

Herman Man-Hei Fung

Vice-Chairman

Hong Kong, 29 June 2017

### INDEPENDENT AUDITOR'S REPORT



Ernst & Young 22/F, CITIC Tower 1 Tim Mei Avenue Central, Hong Kong 安永會計師事務所 香港中環添美道1號 中信大廈22樓 Tel 電話: +852 2846 9888 Fax 傳真: +852 2868 4432 ev.com

### To the members of Hon Kwok Land Investment Company, Limited

(Incorporated in Hong Kong with limited liability)

#### **OPINION**

We have audited the consolidated financial statements of Hon Kwok Land Investment Company, Limited (the "Company") and its subsidiaries (the "Group") set out on pages 42 to 128, which comprise the consolidated statement of financial position as at 31 March 2017, and the consolidated statement of profit or loss, the consolidated statement of comprehensive income, the consolidated statement of changes in equity and the consolidated statement of cash flows for the year then ended, and notes to the consolidated financial statements, including a summary of significant accounting policies.

In our opinion, the consolidated financial statements give a true and fair view of the consolidated financial position of the Group as at 31 March 2017, and of its consolidated financial performance and its consolidated cash flows for the year then ended in accordance with Hong Kong Financial Reporting Standards ("HKFRSs") issued by the Hong Kong Institute of Certified Public Accountants ("HKICPA") and have been properly prepared in compliance with the Hong Kong Companies Ordinance.

#### **BASIS FOR OPINION**

We conducted our audit in accordance with Hong Kong Standards on Auditing ("HKSAs") issued by the HKICPA. Our responsibilities under those standards are further described in the *Auditor's responsibilities for the audit of the consolidated financial statements* section of our report. We are independent of the Group in accordance with the HKICPA's *Code of Ethics for Professional Accountants* (the "Code"), and we have fulfilled our other ethical responsibilities in accordance with the Code. We believe that the audit evidence we have obtained is sufficient and appropriate to provide a basis for our opinion.

### **KEY AUDIT MATTERS**

Key audit matters are those matters that, in our professional judgement, were of most significance in our audit of the consolidated financial statements of the current period. These matters were addressed in the context of our audit of the consolidated financial statements as a whole, and in forming our opinion thereon, and we do not provide a separate opinion on these matters. For each matter below, our description of how our audit addressed the matter is provided in that context.

We have fulfilled the responsibilities described in the *Auditor's responsibilities for the audit of the consolidated financial statements* section of our report, including in relation to these matters. Accordingly, our audit included the performance of procedures designed to respond to our assessment of the risks of material misstatement of the consolidated financial statements. The results of our audit procedures, including the procedures performed to address the matters below, provide the basis for our audit opinion on the accompanying consolidated financial statements.

Annual Report 2016/17 37

### **KEY AUDIT MATTERS** (Continued)

### Key audit matter

### How our audit addressed the key audit matter

### Estimation of fair value of investment properties

As at 31 March 2017, the Group's investment properties (including completed investment properties and investment properties under construction) measured at fair value amounted to approximately HK\$11,745 million, with net gains arising from fair value change recognised in the statement of profit or loss of approximately HK\$645 million. The valuation process is inherently subjective, and dependent on a number of estimates such as market rent, market yield, market price per unit, developer's profit margin, stabilised growth rate, etc. To support management's determination of the fair value, the Group has engaged an independent professionally qualified valuer to perform the valuation of investment properties.

The significant accounting judgements and estimates and disclosures about the fair value measurement of investment properties are included in notes 3 and 15 to the financial statements.

Among our audit procedures, we evaluated the objectivity, independence and competence of the valuer by examining the valuer's qualification and assessed the valuation methodologies and assumptions adopted by the valuer with assistance from our internal valuation expert. For completed investment properties, we evaluated the data used as inputs for the valuation, which included reference to the market unit selling price of comparable properties nearby and the rental value of existing tenancies, by benchmarking against market values of comparable properties and checking the relevant tenancy agreements.

For investment properties under construction, we evaluated the cost to completion by checking management's budget and contracts entered into with contractors.

### **KEY AUDIT MATTERS** (Continued)

### Key audit matter

### How our audit addressed the key audit matter

# Impairment assessment for properties held for sale under development and completed properties held for sale

As at 31 March 2017, the Group has recorded properties held for sale under development and completed properties held for sale of approximately HK\$2,224 million in aggregate. Properties held for sale under development and completed properties held for sale are stated at the lower of cost and net realisable value. Management's impairment assessment is significant to our audit, considering the degree of judgement involved in estimating the sales proceeds and selling expenses, and level of complexity involved in making those assumptions in estimation.

The significant accounting judgements and estimates and disclosures about the balances of properties held for sale under development and completed properties held for sale are included in notes 3 and 18 to the financial statements.

Our audit procedures included the understanding and review of management's impairment assessment process and assumptions adopted with reference to externally available industry and market data and actual sales transactions of properties during the year and subsequent to the end of the reporting period. For properties held for sale under development, we also reviewed the costs incurred to date and future costs to completion against the latest project development cost budgets prepared by management to assess the total costs of properties for impairment assessment purpose. We tested the basis of preparing those budgets taking into account the accuracy of previous budgets of similar projects and the construction quotations, agreements or invoices and historical data supporting the underlying assumptions.

### OTHER INFORMATION INCLUDED IN THE ANNUAL REPORT

The directors of the Company are responsible for the other information. The other information comprises the information included in the Annual Report, other than the consolidated financial statements and our auditor's report thereon.

Our opinion on the consolidated financial statements does not cover the other information and we do not express any form of assurance conclusion thereon.

In connection with our audit of the consolidated financial statements, our responsibility is to read the other information and, in doing so, consider whether the other information is materially inconsistent with the consolidated financial statements or our knowledge obtained in the audit or otherwise appears to be materially misstated. If, based on the work we have performed, we conclude that there is a material misstatement of this other information, we are required to report that fact. We have nothing to report in this regard.

### RESPONSIBILITIES OF THE DIRECTORS FOR THE CONSOLIDATED FINANCIAL STATEMENTS

The directors of the Company are responsible for the preparation of the consolidated financial statements that give a true and fair view in accordance with HKFRSs issued by the HKICPA and the Hong Kong Companies Ordinance, and for such internal control as the directors determine is necessary to enable the preparation of consolidated financial statements that are free from material misstatement, whether due to fraud or error.

In preparing the consolidated financial statements, the directors of the Company are responsible for assessing the Group's ability to continue as a going concern, disclosing, as applicable, matters related to going concern and using the going concern basis of accounting unless the directors of the Company either intend to liquidate the Group or to cease operations or have no realistic alternative but to do so.

The directors of the Company are assisted by the Audit Committee in discharging their responsibilities for overseeing the Group's financial reporting process.

# AUDITOR'S RESPONSIBILITIES FOR THE AUDIT OF THE CONSOLIDATED FINANCIAL STATEMENTS

Our objectives are to obtain reasonable assurance about whether the consolidated financial statements as a whole are free from material misstatement, whether due to fraud or error, and to issue an auditor's report that includes our opinion. Our report is made solely to you, as a body, in accordance with section 405 of the Hong Kong Companies Ordinance, and for no other purpose. We do not assume responsibility towards or accept liability to any other person for the contents of this report.

Reasonable assurance is a high level of assurance, but is not a guarantee that an audit conducted in accordance with HKSAs will always detect a material misstatement when it exists. Misstatements can arise from fraud or error and are considered material if, individually or in the aggregate, they could reasonably be expected to influence the economic decisions of users taken on the basis of these consolidated financial statements.

As part of an audit in accordance with HKSAs, we exercise professional judgement and maintain professional scepticism throughout the audit. We also:

- Identify and assess the risks of material misstatement of the consolidated financial statements, whether due to fraud or error, design and perform audit procedures responsive to those risks, and obtain audit evidence that is sufficient and appropriate to provide a basis for our opinion. The risk of not detecting a material misstatement resulting from fraud is higher than for one resulting from error, as fraud may involve collusion, forgery, intentional omissions, misrepresentations, or the override of internal control.
- Obtain an understanding of internal control relevant to the audit in order to design audit
  procedures that are appropriate in the circumstances, but not for the purpose of expressing an
  opinion on the effectiveness of the Group's internal control.
- Evaluate the appropriateness of accounting policies used and the reasonableness of accounting estimates and related disclosures made by the directors.

# AUDITOR'S RESPONSIBILITIES FOR THE AUDIT OF THE CONSOLIDATED FINANCIAL STATEMENTS (Continued)

- Conclude on the appropriateness of the directors' use of the going concern basis of accounting and, based on the audit evidence obtained, whether a material uncertainty exists related to events or conditions that may cast significant doubt on the Group's ability to continue as a going concern. If we conclude that a material uncertainty exists, we are required to draw attention in our auditor's report to the related disclosures in the consolidated financial statements or, if such disclosures are inadequate, to modify our opinion. Our conclusions are based on the audit evidence obtained up to the date of our auditor's report. However, future events or conditions may cause the Group to cease to continue as a going concern.
- Evaluate the overall presentation, structure and content of the consolidated financial statements, including the disclosures, and whether the consolidated financial statements represent the underlying transactions and events in a manner that achieves fair presentation.
- Obtain sufficient appropriate audit evidence regarding the financial information of the entities
  or business activities within the Group to express an opinion on the consolidated financial
  statements. We are responsible for the direction, supervision and performance of the group audit.
  We remain solely responsible for our audit opinion.

We communicate with the Audit Committee regarding, among other matters, the planned scope and timing of the audit and significant audit findings, including any significant deficiencies in internal control that we identify during our audit.

We also provide the Audit Committee with a statement that we have complied with relevant ethical requirements regarding independence and to communicate with them all relationships and other matters that may reasonably be thought to bear on our independence, and where applicable, related safeguards.

From the matters communicated with the Audit Committee, we determine those matters that were of most significance in the audit of the consolidated financial statements of the current period and are therefore the key audit matters. We describe these matters in our auditor's report unless law or regulation precludes public disclosure about the matter or when, in extremely rare circumstances, we determine that a matter should not be communicated in our report because the adverse consequences of doing so would reasonably be expected to outweigh the public interest benefits of such communication.

The engagement partner on the audit resulting in this independent auditor's report is Ki Wing Yee, Winnie.

Ernst & Young
Certified Public Accountants
Hong Kong

29 June 2017

# CONSOLIDATED STATEMENT OF PROFIT OR LOSS Year ended 31 March 2017

		2017	2016
	Notes	HK\$'000	HK\$'000
REVENUE	5	1,574,444	1,569,505
Cost of sales		(940,808)	(1,033,255)
Gross profit		633,636	536,250
Gross profit		033,030	530,250
Other income	5	18,066	13,435
Fair value gains on investment properties, net		645,452	616,316
Gain on disposal of a subsidiary	29	-	7,360
Gain on disposal of investment properties, net		541	_
Administrative expenses		(99,982)	(93,816)
Other operating expenses, net		(82,117)	(67,818)
Finance costs	6	(111,118)	(112,175)
Share of loss of an associate		(601)	(223)
PROFIT BEFORE TAX	7	1,003,877	899,329
Income tax expense	10	(303,098)	(370,091)
income tax expense	10	(303,090)	(370,091)
PROFIT FOR THE YEAR		700,779	529,238
Attributable to:			
Owners of the Company		584,879	460,100
Non-controlling interests		115,900	69,138
Non controlling interests			00,100
		700,779	529,238
EARNINGS PER SHARE ATTRIBUTABLE TO			
ORDINARY EQUITY HOLDERS OF THE COMPANY	13		
Basic and diluted	70	HK\$0.81	HK\$0.64
200.0 0 0 010000			111.40.01

### CONSOLIDATED STATEMENT OF COMPREHENSIVE INCOME

Year ended 31 March 2017

	2017	2016
	HK\$'000	HK\$'000
PROFIT FOR THE YEAR	700,779	529,238
OTHER COMPREHENSIVE LOSS		
Other comprehensive loss to be reclassified to		
profit or loss in subsequent periods:		
Share of other comprehensive loss of an associate	(7,187)	(4,742)
Exchange differences on translation of foreign operations	(479,594)	(279,149)
OTHER COMPREHENSIVE LOSS FOR THE YEAR,		
NET OF TAX	(486,781)	(283,891)
TOTAL COMPREHENSIVE INCOME FOR THE YEAR	213,998	245,347
Attributable to:		
Owners of the Company	114,358	184,480
Non-controlling interests	99,640	60,867
	040.000	045.047
	213,998	245,347

# CONSOLIDATED STATEMENT OF FINANCIAL POSITION 31 March 2017

		2017	2016
	Notes	HK\$'000	HK\$'000
NON CURRENT ACCETS			
NON-CURRENT ASSETS Property, plant and equipment	14	80,673	25,362
	15	12,462,284	
Investment properties Investment in a joint venture	15 16	12,462,284	11,832,898 199
Investment in an associate	17	356,976	364,764
investment in an associate	17	350,970	304,704
Total non-current assets		12,900,132	12,223,223
CURRENT ASSETS			
Tax recoverable		227	16,896
Properties held for sale under development and			,
completed properties held for sale	18	2,223,805	3,065,950
Trade receivables	19	19,894	14,019
Prepayments, deposits and other receivables	20	191,168	198,465
Pledged deposits	21	_	142,207
Cash and bank balances	21	2,268,570	1,698,667
		4,703,664	5,136,204
Assets of a disposal group classified as held for sale	11	482,001	_
		<del></del>	
Total current assets		5,185,665	5,136,204
CURRENT LIABILITIES			
Trade payables and accrued liabilities	22	625,445	532,754
Due to an associate	17	31,740	37,490
Interest-bearing bank borrowings	23	1,653,208	2,894,804
Customer deposits		2,335,704	1,510,460
Tax payable		110,990	93,601
		4.757.087	5,069,109
Liabilities directly associated with the assets		-, ,	2,000,000
classified as held for sale	11	120	_
Total current liabilities		4,757,207	5,069,109
Total darron nation		.,,,,,,,,,,,,,,,,,,,,,,,,,,,,,,,,,,,,,,	5,555,155
NET CURRENT ASSETS		120 150	67.005
NEI CONNENI ASSEIS		428,458	67,095
TOTAL ACCETC LECC CURRENT LIABILITIES		12 200 500	10,000,010
TOTAL ASSETS LESS CURRENT LIABILITIES		13,328,590	12,290,318

# CONSOLIDATED STATEMENT OF FINANCIAL POSITION (Continued) 31 March 2017

		2017	2016
	Notes	HK\$'000	HK\$'000
NON-CURRENT LIABILITIES			
Interest-bearing bank borrowings	23	3,756,324	2,925,285
Deferred tax liabilities	24	1,328,394	1,245,105
Total non-current liabilities		5,084,718	4,170,390
Net assets		8,243,872	8,119,928
EQUITY			
Equity attributable to owners of the Company			
Share capital	25	1,519,301	1,519,301
Reserves	26	6,317,624	6,293,320
		7,836,925	7,812,621
		-,,	,,,,,,,,,,,,,,,,,,,,,,,,,,,,,,,,,,,,,,,
Non-controlling interests		406,947	307,307
Total equity		8,243,872	8,119,928
, ,		, , , , ,	, , , , , ,

James Sai-Wing Wong

Director

Herman Man-Hei Fung
Director

### CONSOLIDATED STATEMENT OF CHANGES IN EQUITY

Year ended 31 March 2017

	Attrib	utable to owne	ers of the Cor	mpany		
		Exchange			Non-	
	Share	fluctuation	Retained		controlling	Total
	capital	reserve	profits	Total	interests	equity
	HK\$'000	HK\$'000	HK\$'000	HK\$'000	HK\$'000	HK\$'000
At 1 April 0015	1 510 001	600.010	F FCO C7C	7 710 105	046 440	7.004.605
At 1 April 2015	1,519,301	638,218	5,560,676	7,718,195	246,440	7,964,635
Profit for the year	_	_	460,100	460,100	69,138	529,238
Other comprehensive loss for the year:						
Exchange differences on translation of		(0== 000)		(077 000)	(0.074)	(000 004)
foreign operations		(275,620)		(275,620)	(8,271)	(283,891)
Total comprehensive income/(loss) for						
the year	-	(275,620)	460,100	184,480	60,867	245,347
Final 2015 dividend declared			(90,054)	(90,054)		(90,054)
At 31 March 2016 and 1 April 2016	1,519,301	362,598*	5,930,722*	7,812,621	307,307	8,119,928
Profit for the year	-	-	584,879	584,879	115,900	700,779
Other comprehensive loss for the year:						
Exchange differences on translation of						
foreign operations		_(470,521)		(470,521)	(16,260)	(486,781)
Total comprehensive income/(loss) for						
the year	-	(470,521)	584,879	114,358	99,640	213,998
Final 2016 dividend declared	-	_	(90,054)	(90,054)	_	(90,054)
At 31 March 2017	1,519,301	(107,923)*	6,425,547*	7,836,925	406,947	8,243,872

<sup>\*</sup> These reserve accounts comprise the consolidated reserves of HK\$6,317,624,000 (2016: HK\$6,293,320,000) in the consolidated statement of financial position.

### CONSOLIDATED STATEMENT OF CASH FLOWS

Year ended 31 March 2017

	Notes	2017 HK\$'000	2016 <i>HK</i> \$'000
CASH FLOWS FROM OPERATING ACTIVITIES Profit before tax		1,003,877	900 220
Adjustments for:		1,003,677	899,329
Finance costs	6	111,118	112,175
Share of loss of an associate	Ü	601	223
Interest income	5	(6,683)	(6,453)
Depreciation	7	4,679	7,930
Gain on disposal of a subsidiary	7	_	(7,360)
Gain on disposal of investment properties, net	7	(541)	_
Loss on disposal of items of property, plant and			
equipment	7	133	10,983
Fair value gains on investment properties, net	7	(645,452)	(616,316)
Decrease in properties held for sale under		467,732	400,511
development and completed properties held for sale		206,855	327,397
Increase in trade receivables		(5,875)	(2,001)
Increase in prepayments, deposits and other receivables		(5,187)	(54,973)
Increase/(decrease) in trade payables and accrued		400.000	(00.000)
liabilities		125,383	(22,026)
Decrease in an amount due to an associate		(5,750)	700 422
Increase in customer deposits		910,574	700,432
Cash generated from operations		1,693,732	1,349,340
Hong Kong profits tax refunded/(paid)		41	(38)
Overseas taxes paid		(148,188)	(147,072)
Net cash flows from operating activities		1,545,585	1,202,230
CASH FLOWS FROM INVESTING ACTIVITIES			
Interest received		6,683	6,453
Purchases of items of property, plant and equipment	14	(60,419)	(5,325)
Acquisition of subsidiaries	28	(136,455)	-
Proceeds from disposal of items of property, plant and equipment		358	419
Proceeds from disposal of investment properties		61,619	_
Additions to investment properties		(230,660)	(435,023)
Disposal of a subsidiary	29		13,442
Decrease in pledged deposits		142,207	199,252
Increase in non-pledged time deposits with original			
maturity of more than three months when acquired		(290,830)	(46,981)
Net cash flows used in investing activities		(507,497)	(267,763)

# CONSOLIDATED STATEMENT OF CASH FLOWS (Continued) Year ended 31 March 2017

	Notes	2017 HK\$'000	2016 <i>HK</i> \$'000
CASH FLOWS FROM FINANCING ACTIVITIES			
Interest paid		(210,372)	(219,263)
New bank loans		97,482	1,452,730
Repayment of bank loans		(475,709)	(954,613)
Dividend paid		(90,054)	(90,054)
Net cash flows from/(used in) financing activities		(678,653)	188,800
NET INCREASE IN CASH AND CASH EQUIVALENTS		359,435	1,123,267
Cash and cash equivalents at beginning of year		1,646,087	535,549
Effect of foreign exchange rates changes, net		(80,129)	(12,729)
CASH AND CASH EQUIVALENTS AT END OF YEAR		1,925,393	1,646,087
ANALYSIS OF BALANCES OF CASH AND CASH EQUIVALENTS			
Cash and bank balances	21	1,925,160	1,646,087
Non-pledged time deposits	21	343,410	52,580
Cash and bank balances as stated in the consolidated			
statement of financial position		2,268,570	1,698,667
Non-pledged time deposits with original maturity of more than three months when acquired Cash attributable to a disposal group classified		(343,410)	(52,580)
as held for sale	11	233	
Cash and cash equivalents at end of year		1,925,393	1,646,087

### NOTES TO THE FINANCIAL STATEMENTS

31 March 2017

### 1. CORPORATE AND GROUP INFORMATION

Hon Kwok Land Investment Company, Limited is a limited liability company incorporated in Hong Kong. The registered office of the Company is located at 23rd Floor, Wing On Centre, 111 Connaught Road Central, Hong Kong.

During the year, the Group was involved mainly in property development, property investment and property related activities.

The immediate holding company of the Group is Chinney Investments, Limited ("Chinney Investments"), a company incorporated and listed in Hong Kong.

In the opinion of the directors, the ultimate holding company of the Company is Lucky Year Finance Limited ("Lucky Year"), a company incorporated in the British Virgin Islands (the "BVI").

### Information about subsidiaries

Particulars of the Company's principal subsidiaries are as follows:

	Place of		Perce	ntage of		
	incorporation/		equity attributable to the Company			
	registration	registration Issued ordinary/				
Name	and business	registered share capital	Direct	Indirect	Principal activities	
Champion Fine International Investments Inc.*	Canada	Canadian dollar ("CAD") 1	-	100	Investment holding	
Chinney Property Management Limited	Hong Kong	HK\$100	-	100	Property management	
CP Parking Limited	Hong Kong	HK\$2,060,000	-	100	Carpark management	
Crown Honour Developments Limited	Hong Kong	HK\$2	100	-	Nominee services	
Foshan Nanhai XinDa Land Development Ltd.*#	PRC/Mainland China	HK\$300,000,000	-	100	Property development	
Full Yip Development Limited	BVI/Hong Kong	US\$1	-	100	Property holding and letting	
Gold Famous Development Limited	Hong Kong	HK\$1	-	100	Property development	
Guangzhou De Jin Land Investment Co., Ltd.**	PRC/Mainland China	Renminbi ("RMB") 1,000,000	-	100	Property holding and letting	
Guangzhou Honkwok Fuqiang Land Development Ltd.*#	PRC/Mainland China	RMB185,000,000	-	60	Property development	

31 March 2017

### 1. CORPORATE AND GROUP INFORMATION (Continued)

Information about subsidiaries (Continued)

	Place of incorporation/ registration	Percentage of equity attributable Issued ordinary/ to the Company			
Name	and business	registered share capital	Direct	Indirect	Principal activities
Guangzhou Honkwok Hengsheng Land Development Ltd.*#	PRC/Mainland China	RMB220,000,000	-	75	Property development
Guangzhou Hua Yin Land Development Co., Ltd.**	PRC/Mainland China	RMB80,000,000	-	100	Property development
Guangzhou Jian Zhao Land Investment Co., Ltd.*#	PRC/Mainland China	RMB40,000,000	-	100	Property holding and letting
Guangzhou Sheng Jin Real Estate Co., Ltd.**	PRC/Mainland China	RMB52,114,000	-	100	Property development
Guangzhou Tungfu Property Management Co., Ltd.**	PRC/Mainland China	RMB44,400,000	-	100	Property holding and letting
Hon Kwok Land Investment (China) Limited	Hong Kong	HK\$2	100	-	Investment holding
Hon Kwok Land Investment (Shenzhen) Co., Ltd.*#	PRC/Mainland China	HK\$30,000,000	-	100	Property development
Hon Kwok Project Management Limited	Hong Kong	HK\$2	-	100	Project management
Hon Kwok Treasury Limited	Hong Kong	HK\$2	-	100	Financing
Honour Well Development Limited	Hong Kong	HK\$2	-	100	Property holding and letting
Hotwin Investment (Chongqing) Co., Ltd.**	PRC/Mainland China	US\$14,300,000	-	100	Property holding and letting
Island Parking Limited	BVI/Hong Kong	US\$10	-	100	Property holding and letting
King Capital Development Limited	Hong Kong	HK\$2	-	100	Property holding and letting

### 1. CORPORATE AND GROUP INFORMATION (Continued)

Information about subsidiaries (Continued)

	Place of incorporation/		equity a	ntage of ttributable	
Name	registration and business	Issued ordinary/ registered share capital	to the Direct	Company Indirect	Principal activities
Maile	and business	registered sitale capital	Direct	illulicot	Fillicipal activities
King Champion Limited	Hong Kong	HK\$2	-	100	Property holding and letting
Lido Parking Limited	BVI/Hong Kong	US\$1	-	100	Property holding and letting
Shenzhen Guanghai Investment Co., Ltd.**	PRC/Mainland China	RMB880,000,000	-	100	Property development
Shenzhen Honkwok Huaye Development Co., Ltd.*#	PRC/Mainland China	RMB50,000,000	-	100	Property holding and letting
The Bauhinia Hotel Management Limited	Hong Kong	HK\$2	-	100	Property letting
The Bauhinia Hotel (TST) Management Limited	Hong Kong	HK\$2	-	100	Property letting
Vast Champ Investment (Chongqing) Co., Ltd.*#	PRC/Mainland China	US\$30,000,000	-	100	Property holding and letting
Wide Fame Investment Limited	Hong Kong	HK\$2	-	100	Financing
Wise Pacific Investment Limited	Hong Kong	HK\$10,000	-	100	Money lending

<sup>\*</sup> Not audited by Ernst & Young, Hong Kong or another member firm of the Ernst & Young global network.

The above table lists the subsidiaries of the Company which, in the opinion of the directors, principally affected the results for the year or formed a substantial portion of the net assets of the Group. To give details of other subsidiaries would, in the opinion of the directors, result in particulars of excessive length.

<sup>\*</sup> These subsidiaries are registered in the PRC as foreign-owned enterprises with business duration of 25 to 50 years.

31 March 2017

### 2.1 BASIS OF PREPARATION

These financial statements have been prepared in accordance with Hong Kong Financial Reporting Standards ("HKFRSs") (which include all Hong Kong Financial Reporting Standards, Hong Kong Accounting Standards ("HKASs") and Interpretations) issued by the Hong Kong Institute of Certified Public Accountants ("HKICPA"), accounting principles generally accepted in Hong Kong and the Hong Kong Companies Ordinance. They have been prepared under the historical cost convention, except for certain investment properties which have been measured at fair value, and a disposal group held for sale which has been stated at the lower of its carrying amount and fair value less cost to sell as further explained in note 2.4. These financial statements are presented in Hong Kong dollars ("HK\$") and all values are rounded to the nearest thousand except when otherwise indicated.

#### Basis of consolidation

The consolidated financial statements include the financial statements of the Company and its subsidiaries (collectively referred to as the "Group") for the year ended 31 March 2017. A subsidiary is an entity (including a structured entity), directly or indirectly, controlled by the Company. Control is achieved when the Group is exposed, or has rights, to variable returns from its involvement with the investee and has the ability to affect those returns through its power over the investee (i.e., existing rights that give the Group the current ability to direct the relevant activities of the investee).

When the Company has, directly or indirectly, less than a majority of the voting or similar rights of an investee, the Group considers all relevant facts and circumstances in assessing whether it has power over an investee, including:

- (a) the contractual arrangement with the other vote holders of the investee;
- (b) rights arising from other contractual arrangements; and
- (c) the Group's voting rights and potential voting rights.

The financial statements of the subsidiaries are prepared for the same reporting period as the Company, using consistent accounting policies. The results of subsidiaries are consolidated from the date on which the Group obtains control, and continue to be consolidated until the date that such control ceases.

Profit or loss and each component of other comprehensive income are attributed to the owners of the parent of the Group and to the non-controlling interests, even if this results in the non-controlling interests having a deficit balance. All intra-group assets and liabilities, equity, income, expenses and cash flows relating to transactions between members of the Group are eliminated in full on consolidation.

### 2.1 BASIS OF PREPARATION (Continued)

### **Basis of consolidation** (Continued)

The Group reassesses whether or not it controls an investee if facts and circumstances indicate that there are changes to one or more of the three elements of control described above. A change in the ownership interest of a subsidiary, without a loss of control, is accounted for as an equity transaction.

If the Group loses control over a subsidiary, it derecognises (i) the assets (including goodwill) and liabilities of the subsidiary, (ii) the carrying amount of any non-controlling interest and (iii) the cumulative translation differences recorded in equity; and recognises (i) the fair value of the consideration received, (ii) the fair value of any investment retained and (iii) any resulting surplus or deficit in profit or loss. The Group's share of components previously recognised in other comprehensive income is reclassified to profit or loss or retained profits, as appropriate, on the same basis as would be required if the Group had directly disposed of the related assets or liabilities.

#### 2.2 CHANGES IN ACCOUNTING POLICIES AND DISCLOSURES

The Group has adopted the following new and revised HKFRSs for the first time for the current year's financial statements.

Amendments to HKFRS 10, HKFRS 12 and HKAS 28 (2011) Amendments to HKFRS 11

HKFRS 14
Amendments to HKAS 1
Amendments to HKAS 16 and HKAS 38

Amendments to HKAS 16 and HKAS 41 Amendments to HKAS 27 (2011) Annual Improvements 2012-2014 Cycle Investment Entities: Applying the Consolidation
Exception
Accounting for Acquisitions of Interests in
Joint Operations
Regulatory Deferral Accounts
Disclosure Initiative
Clarification of Acceptable Methods of
Depreciation and Amortisation
Agriculture: Bearer Plants
Equity Method in Separate Financial Statements

Amendments to a number of HKFRSs

Annual Report 2016/17 53

31 March 2017

### 2.2 CHANGES IN ACCOUNTING POLICIES AND DISCLOSURES (Continued)

Other than as explained below regarding the impact of amendments to HKAS 1, amendments to HKAS 16 and HKAS 38 and certain amendments included in the *Annual Improvements* 2012-2014 Cycle, the adoption of the above new and revised standards has had no significant financial effect on these financial statements.

- (a) Amendments to HKAS 1 include narrow-focus improvements in respect of the presentation and disclosure in financial statements. The amendments clarify:
  - (i) the materiality requirements in HKAS 1;
  - (ii) that specific line items in the statement of profit or loss and the statement of financial position may be disaggregated;
  - (iii) that entities have flexibility as to the order in which they present the notes to financial statements; and
  - (iv) that the share of other comprehensive income of associates and joint ventures accounted for using the equity method must be presented in aggregate as a single line item, and classified between those items that will or will not be subsequently reclassified to profit or loss.

Furthermore, the amendments clarify the requirements that apply when additional subtotals are presented in the statement of financial position and the statement of profit or loss. The amendments have had no significant impact on the Group's financial statements.

(b) Amendments to HKAS 16 and HKAS 38 clarify the principle in HKAS 16 and HKAS 38 that revenue reflects a pattern of economic benefits that are generated from operating a business (of which the asset is part) rather than the economic benefits that are consumed through the use of the asset. As a result, a revenue-based method cannot be used to depreciate property, plant and equipment and may only be used in very limited circumstances to amortise intangible assets. The amendments are applied prospectively. The amendments have had no impact on the financial position or performance of the Group as the Group has not used a revenue-based method for the calculation of depreciation of its non-current assets.

### 2.2 CHANGES IN ACCOUNTING POLICIES AND DISCLOSURES (Continued)

(c) Annual Improvements 2012-2014 Cycle issued in October 2014 sets out amendments to a number of HKFRSs. Details of the amendments are as follows:

HKFRS 5 Non-current Assets Held for Sale and Discontinued Operations: Clarifies that changes to a plan of sale or a plan of distribution to owners should not be considered to be a new plan of disposal, rather it is a continuation of the original plan. Accordingly, there is no change in the application of the requirements in HKFRS 5. The amendments also clarify that changing the disposal method does not change the date of classification of the non-current assets or disposal group held for sale. The amendments are applied prospectively. The amendments have had no impact on the Group as the Group did not have any change in the plan of sale or disposal method in respect of the disposal group held for sale during the year.

#### 2.3 ISSUED BUT NOT YET EFFECTIVE HONG KONG FINANCIAL REPORTING STANDARDS

The Group has not applied the following new and revised HKFRSs, that have been issued but are not yet effective, in these financial statements.

Amendments to HKFRS 2 Classification and Measurement of Share-based

Payment Transactions<sup>2</sup>

Amendments to HKFRS 4 Applying HKFRS 9 Financial Instruments with

HKFRS 4 Insurance Contracts<sup>2</sup>

HKFRS 9 Financial Instruments<sup>2</sup>

Amendments to HKFRS 10 and Sale or Contribution of Assets between

HKAS 28 (2011) an Investor and its Associate or Joint Venture<sup>4</sup>

HKFRS 15 Revenue from Contracts with Customers<sup>2</sup>
Amendments to HKFRS 15 Clarifications to HKFRS 15 Revenue from

Contracts with Customers<sup>2</sup>

HKFRS 16 Leases<sup>3</sup>

Amendments to HKAS 7 Disclosure Initiative<sup>1</sup>

Amendments to HKAS 12 Recognition of Deferred Tax Assets for

Unrealised Losses<sup>1</sup>

Amendments to HKAS 40 Transfers of Investment Property<sup>2</sup>

Annual Improvements 2014-2016 Cycle Amendments to a number of HKFRSs<sup>5</sup>

- <sup>1</sup> Effective for annual periods beginning on or after 1 January 2017
- Effective for annual periods beginning on or after 1 January 2018
- Effective for annual periods beginning on or after 1 January 2019
- No mandatory effective date yet determined but available for adoption
- <sup>5</sup> Effective for annual periods beginning on or after 1 January 2017 or 1 January 2018, as appropriate

Annual Report 2016/17 55

31 March 2017

# 2.3 ISSUED BUT NOT YET EFFECTIVE HONG KONG FINANCIAL REPORTING STANDARDS (Continued)

Further information about those HKFRSs that are expected to be applicable to the Group is as follows:

The HKICPA issued amendments to HKFRS 2 in August 2016 that address three main areas: the effects of vesting conditions on the measurement of a cash-settled share-based payment transaction; the classification of a share-based payment transaction with net settlement features for withholding a certain amount in order to meet the employee's tax obligation associated with the share-based payment; and accounting where a modification to the terms and conditions of a share-based payment transaction changes its classification from cash-settled to equity-settled. The amendments clarify that the approach used to account for vesting conditions when measuring equity-settled share-based payments also applies to cash-settled share-based payments. The amendments introduce an exception so that a share-based payment transaction with net share settlement features for withholding a certain amount in order to meet the employee's tax obligation is classified in its entirety as an equity-settled share-based payment transaction when certain conditions are met. Furthermore, the amendments clarify that if the terms and conditions of a cash-settled share-based payment transaction are modified, with the result that it becomes an equity-settled share-based payment transaction, the transaction is accounted for as an equitysettled transaction from the date of the modification. The Group expects to adopt the amendments from 1 April 2018. The amendments are not expected to have any significant impact on the Group's financial statements.

In September 2014, the HKICPA issued the final version of HKFRS 9, bringing together all phases of the financial instruments project to replace HKAS 39 and all previous versions of HKFRS 9. The standard introduces new requirements for classification and measurement, impairment and hedge accounting. The Group expects to adopt HKFRS 9 from 1 April 2018. The Group is currently assessing the impact of the standard upon adoption and expects that the adoption of HKFRS 9 will have an impact on the classification and measurement of the Group's financial assets.

Amendments to HKFRS 10 and HKAS 28 (2011) address an inconsistency between the requirements in HKFRS 10 and in HKAS 28 (2011) in dealing with the sale or contribution of assets between an investor and its associate or joint venture. The amendments require a full recognition of a gain or loss when the sale or contribution of assets between an investor and its associate or joint venture constitutes a business. For a transaction involving assets that do not constitute a business, a gain or loss resulting from the transaction is recognised in the investor's profit or loss only to the extent of the unrelated investor's interest in that associate or joint venture. The amendments are to be applied prospectively. The previous mandatory effective date of amendments to HKFRS 10 and HKAS 28 (2011) was removed by the HKICPA in January 2016 and a new mandatory effective date will be determined after the completion of a broader review of accounting for associates and joint ventures. However, the amendments are available for application now.

# 2.3 ISSUED BUT NOT YET EFFECTIVE HONG KONG FINANCIAL REPORTING STANDARDS (Continued)

HKFRS 15 establishes a new five-step model to account for revenue arising from contracts with customers. Under HKFRS 15, revenue is recognised at an amount that reflects the consideration to which an entity expects to be entitled in exchange for transferring goods or services to a customer. The principles in HKFRS 15 provide a more structured approach for measuring and recognising revenue. The standard also introduces extensive qualitative and quantitative disclosure requirements, including disaggregation of total revenue, information about performance obligations, changes in contract asset and liability account balances between periods and key judgements and estimates. The standard will supersede all current revenue recognition requirements under HKFRSs. In June 2016, the HKICPA issued amendments to HKFRS 15 to address the implementation issues on identifying performance obligations, application guidance on principal versus agent and licences of intellectual property, and transition. The amendments are also intended to help ensure a more consistent application when entities adopt HKFRS 15 and decrease the cost and complexity of applying the standard. The Group expects to adopt HKFRS 15 on 1 April 2018 and is currently assessing the impact of HKFRS 15 upon adoption.

HKFRS 16 replaces HKAS 17 Leases, HK(IFRIC)-Int 4 Determining whether an Arrangement contains a Lease, HK(SIC)-Int 15 Operating Leases - Incentives and HK(SIC)-Int 27 Evaluating the Substance of Transactions Involving the Legal Form of a Lease. The standard sets out the principles for the recognition, measurement, presentation and disclosure of leases and requires lessees to recognise assets and liabilities for most leases. The standard includes two recognition exemptions for lessees - leases of low-value assets and short-term leases. At the commencement date of a lease, a lessee will recognise a liability to make lease payments (i.e., the lease liability) and an asset representing the right to use the underlying asset during the lease term (i.e., the right-of-use asset). The right-of-use asset is subsequently measured at cost less accumulated depreciation and any impairment losses unless the right-of-use asset meets the definition of investment property in HKAS 40. The lease liability is subsequently increased to reflect the interest on the lease liability and reduced for the lease payments. Lessees will be required to separately recognise the interest expense on the lease liability and the depreciation expense on the right-of-use asset. Lessees will also be required to remeasure the lease liability upon the occurrence of certain events, such as change in the lease term and change in future lease payments resulting from a change in an index or rate used to determine those payments. Lessees will generally recognise the amount of the remeasurement of the lease liability as an adjustment to the right-of-use asset. Lessor accounting under HKFRS 16 is substantially unchanged from the accounting under HKAS 17. Lessors will continue to classify all leases using the same classification principle as in HKAS 17 and distinguish between operating leases and finance leases. The Group expects to adopt HKFRS 16 on 1 April 2019 and is currently assessing the impact of HKFRS 16 upon adoption.

Annual Report 2016/17 57

31 March 2017

# 2.3 ISSUED BUT NOT YET EFFECTIVE HONG KONG FINANCIAL REPORTING STANDARDS (Continued)

Amendments to HKAS 7 require an entity to provide disclosures that enable users of financial statements to evaluate changes in liabilities arising from financing activities, including both changes arising from cash flows and non-cash changes. The amendments will result in additional disclosure to be provided in the financial statements. The Group expects to adopt the amendments from 1 April 2017.

Amendments to HKAS 12 were issued with the purpose of addressing the recognition of deferred tax assets for unrealised losses related to debt instruments measured at fair value, although they also have a broader application for other situations. The amendments clarify that an entity, when assessing whether taxable profits will be available against which it can utilise a deductible temporary difference, needs to consider whether tax law restricts the sources of taxable profits against which it may make deductions on the reversal of that deductible temporary difference. Furthermore, the amendments provide guidance on how an entity should determine future taxable profits and explain the circumstances in which taxable profit may include the recovery of some assets for more than their carrying amount. The Group expects to adopt the amendments from 1 April 2017.

### 2.4 SUMMARY OF SIGNIFICANT ACCOUNTING POLICIES

#### Investments in an associate and a joint venture

An associate is an entity in which the Group has a long term interest of generally not less than 20% of the equity voting rights and over which it is in a position to exercise significant influence. Significant influence is the power to participate in the financial and operating policy decisions of the investee, but is not control or joint control over those policies.

A joint venture is a type of joint arrangement whereby the parties that have joint control of the arrangement have rights to the net assets of the joint venture. Joint control is the contractually agreed sharing of control of an arrangement, which exists only when decisions about the relevant activities require the unanimous consent of the parties sharing control.

The Group's investments in an associate and a joint venture are stated in the consolidated statement of financial position at the Group's share of net assets under the equity method of accounting, less any impairment losses.

### 2.4 SUMMARY OF SIGNIFICANT ACCOUNTING POLICIES (Continued)

### Investments in an associate and a joint venture (Continued)

Adjustments are made to bring into line any dissimilar accounting policies that may exist. The Group's share of the post-acquisition results and other comprehensive income of the associate and joint venture is included in the consolidated statement of profit or loss and consolidated other comprehensive income, respectively. In addition, when there has been a change recognised directly in the equity of the associate or joint venture, the Group recognises its share of any changes, when applicable, in the consolidated statement of changes in equity. Unrealised gains and losses resulting from transactions between the Group and its associate or joint venture are eliminated to the extent of the Group's investments in an associate or a joint venture, except where unrealised losses provide evidence of an impairment of the assets transferred. Goodwill arising from the acquisition of an associate or a joint venture is included as part of the Group's investments in associate or joint venture.

If an investment in an associate becomes an investment in a joint venture or vice versa, the retained interest is not remeasured. Instead, the investment continues to be accounted for under the equity method. In all other cases, upon loss of significant influence over the associate or joint control over the joint venture, the Group measures and recognises any retained investment at its fair value. Any difference between the carrying amount of the associate or joint venture upon loss of significant influence or joint control and the fair value of the retained investment and proceeds from disposal is recognised in profit or loss.

### Business combinations and goodwill

Business combinations are accounted for using the acquisition method. The consideration transferred is measured at the acquisition date fair value which is the sum of the acquisition date fair values of assets transferred by the Group, liabilities assumed by the Group to the former owners of the acquiree and the equity interests issued by the Group in exchange for control of the acquiree. For each business combination, the Group elects whether to measure the non-controlling interests in the acquiree that are present ownership interests and entitle their holders to a proportionate share of net assets in the event of liquidation at fair value or at the proportionate share of the acquiree's identifiable net assets. All other components of non-controlling interests are measured at fair value. Acquisition-related costs are expensed as incurred.

When the Group acquires a business, it assesses the financial assets and liabilities assumed for appropriate classification and designation in accordance with the contractual terms, economic circumstances and pertinent conditions as at the acquisition date. This includes the separation of embedded derivatives in host contracts of the acquiree.

If the business combination is achieved in stages, the previously held equity interest is remeasured at its acquisition date fair value and any resulting gain or loss is recognised in profit or loss.

31 March 2017

### 2.4 SUMMARY OF SIGNIFICANT ACCOUNTING POLICIES (Continued)

### **Business combinations and goodwill** (Continued)

Any contingent consideration to be transferred by the acquirer is recognised at fair value at the acquisition date. Contingent consideration classified as an asset or liability is measured at fair value with changes in fair value recognised in profit or loss. Contingent consideration that is classified as equity is not remeasured and subsequent settlement is accounted for within equity.

Goodwill is initially measured at cost, being the excess of the aggregate of the consideration transferred, the amount recognised for non-controlling interests and any fair value of the Group's previously held equity interests in the acquiree over the identifiable net assets acquired and liabilities assumed. If the sum of this consideration and other items is lower than the fair value of the net assets acquired, the difference is, after reassessment, recognised in profit or loss as a gain on bargain purchase.

After initial recognition, goodwill is measured at cost less any accumulated impairment losses. Goodwill is tested for impairment annually or more frequently if events or changes in circumstances indicate that the carrying value may be impaired. The Group performs its annual impairment test of goodwill as at 31 March. For the purpose of impairment testing, goodwill acquired in a business combination is, from the acquisition date, allocated to each of the Group's cash-generating units, or groups of cash-generating units, that are expected to benefit from the synergies of the combination, irrespective of whether other assets or liabilities of the Group are assigned to those units or groups of units.

Impairment is determined by assessing the recoverable amount of the cash-generating unit (group of cash-generating units) to which the goodwill relates. Where the recoverable amount of the cash-generating unit (group of cash-generating units) is less than the carrying amount, an impairment loss is recognised. An impairment loss recognised for goodwill is not reversed in a subsequent period.

Where goodwill has been allocated to a cash-generating unit (or group of cash-generating units) and part of the operation within that unit is disposed of, the goodwill associated with the operation disposed of is included in the carrying amount of the operation when determining the gain or loss on the disposal. Goodwill disposed of in these circumstances is measured based on the relative value of the operation disposed of and the portion of the cash-generating unit retained.

### 2.4 SUMMARY OF SIGNIFICANT ACCOUNTING POLICIES (Continued)

#### Fair value measurement

The Group measures certain of its investment properties at fair value at the end of each reporting period. Fair value is the price that would be received to sell an asset or paid to transfer a liability in an orderly transaction between market participants at the measurement date. The fair value measurement is based on the presumption that the transaction to sell the asset or transfer the liability takes place either in the principal market for the asset or liability, or in the absence of a principal market, in the most advantageous market for the asset or liability. The principal or the most advantageous market must be accessible by the Group. The fair value of an asset or a liability is measured using the assumptions that market participants would use when pricing the asset or liability, assuming that market participants act in their economic best interest.

A fair value measurement of a non-financial asset takes into account a market participant's ability to generate economic benefits by using the asset in its highest and best use or by selling it to another market participant that would use the asset in its highest and best use.

The Group uses valuation techniques that are appropriate in the circumstances and for which sufficient data are available to measure fair value, maximising the use of relevant observable inputs and minimising the use of unobservable inputs.

All assets and liabilities for which fair value is measured or disclosed in the financial statements are categorised within the fair value hierarchy, described as follows, based on the lowest level input that is significant to the fair value measurement as a whole:

- Level 1 based on quoted prices (unadjusted) in active markets for identical assets or liabilities
- Level 2 based on valuation techniques for which the lowest level input that is significant to the fair value measurement is observable, either directly or indirectly
- Level 3 based on valuation techniques for which the lowest level input that is significant to the fair value measurement is unobservable

For assets and liabilities that are recognised in the financial statements on a recurring basis, the Group determines whether transfers have occurred between levels in the hierarchy by reassessing categorisation (based on the lowest level input that is significant to the fair value measurement as a whole) at the end of each reporting period.

31 March 2017

### 2.4 SUMMARY OF SIGNIFICANT ACCOUNTING POLICIES (Continued)

#### Impairment of non-financial assets

Where an indication of impairment exists, or when annual impairment testing for an asset is required (other than financial assets, investment properties, investment properties under construction, properties held for sale under development and completed properties held for sale), the asset's recoverable amount is estimated. An asset's recoverable amount is the higher of the asset's or cash-generating unit's value in use and its fair value less costs of disposal, and is determined for an individual asset, unless the asset does not generate cash inflows that are largely independent of those from other assets or groups of assets, in which case the recoverable amount is determined for the cash-generating unit to which the asset belongs.

An impairment loss is recognised only if the carrying amount of an asset exceeds its recoverable amount. In assessing value in use, the estimated future cash flows are discounted to their present value using a pre-tax discount rate that reflects current market assessments of the time value of money and the risks specific to the asset. An impairment loss is charged to the statement of profit or loss in the period in which it arises in those expense categories consistent with the function of the impaired asset.

An assessment is made at the end of each reporting period as to whether there is an indication that previously recognised impairment losses may no longer exist or may have decreased. If such an indication exists, the recoverable amount is estimated. A previously recognised impairment loss of an asset other than goodwill is reversed only if there has been a change in the estimates used to determine the recoverable amount of that asset, but not to an amount higher than the carrying amount that would have been determined (net of any depreciation/amortisation) had no impairment loss been recognised for the asset in prior years. A reversal of such an impairment loss is credited to the statement of profit or loss in the period in which it arises.

### 2.4 SUMMARY OF SIGNIFICANT ACCOUNTING POLICIES (Continued)

### **Related parties**

A party is considered to be related to the Group if:

- (a) the party is a person or a close member of that person's family and that person
  - (i) has control or joint control over the Group;
  - (ii) has significant influence over the Group; or
  - (iii) is a member of the key management personnel of the Group or of a parent of the Group;

or

- (b) the party is an entity where any of the following conditions applies:
  - (i) the entity and the Group are members of the same group;
  - (ii) one entity is an associate or joint venture of the other entity (or of a parent, subsidiary or fellow subsidiary of the other entity);
  - (iii) the entity and the Group are joint ventures of the same third party;
  - (iv) one entity is a joint venture of a third entity and the other entity is an associate of the third entity;
  - (v) the entity is a post-employment benefit plan for the benefit of employees of either the Group or an entity related to the Group;
  - (vi) the entity is controlled or jointly controlled by a person identified in (a);
  - (vii) a person identified in (a)(i) has significant influence over the entity or is a member of the key management personnel of the entity (or of a parent of the entity); and
  - (viii) the entity, or any member of a group of which it is a part, provides key management personnel services to the Group or to the parent of the Group.

31 March 2017

### 2.4 SUMMARY OF SIGNIFICANT ACCOUNTING POLICIES (Continued)

### Property, plant and equipment and depreciation

Property, plant and equipment are stated at cost less accumulated depreciation and any impairment losses. When an item of property, plant and equipment is classified as held for sale or when it is part of a disposal group classified as held for sale, it is not depreciated and is accounted for in accordance with HKFRS 5, as further explained in the accounting policy for "Non-current assets and disposal groups held for sale". The cost of an item of property, plant and equipment comprises its purchase price and any directly attributable costs of bringing the asset to its working condition and location for its intended use.

Expenditure incurred after items of property, plant and equipment have been put into operation, such as repairs and maintenance, is normally charged to the statement of profit or loss in the period in which it is incurred. In situations where the recognition criteria are satisfied, the expenditure for a major inspection is capitalised in the carrying amount of the asset as a replacement. Where significant parts of property, plant and equipment are required to be replaced at intervals, the Group recognises such parts as individual assets with specific useful lives and depreciates them accordingly.

Depreciation is calculated on the straight-line basis to write off the cost of each item of property, plant and equipment to its residual value over its estimated useful life. The principal annual rates used for this purpose are as follows:

Leasehold land and buildings 5% or over the unexpired terms of the leases

Leasehold improvements20%Furniture and equipment20%Motor vehicles20%

Where parts of an item of property, plant and equipment have different useful lives, the cost of that item is allocated on a reasonable basis among the parts and each part is depreciated separately. Residual values, useful lives and the depreciation method are reviewed, and adjusted if appropriate, at least at each financial year end.

An item of property, plant and equipment including any significant part initially recognised is derecognised upon disposal or when no future economic benefits are expected from its use or disposal. Any gain or loss on disposal or retirement recognised in the statement of profit or loss in the year the asset is derecognised is the difference between the net sales proceeds and the carrying amount of the relevant asset.

### 2.4 SUMMARY OF SIGNIFICANT ACCOUNTING POLICIES (Continued)

### **Investment properties**

Investment properties are interests in land and buildings held to earn rental income and/or for capital appreciation, rather than for use in the production or supply of goods or services or for administrative purposes; or for sale in the ordinary course of business. Such properties are measured initially at cost, including transaction costs. Subsequent to initial recognition, investment properties are stated at fair value, which reflects market conditions at the end of the reporting period.

Properties under construction or development for future use as investment properties are classified as investment properties under construction. If the fair value cannot be reliably determined, the investment properties under construction will be measured at cost until such time as fair value can be determined or construction is completed. The Group has concluded that the fair value of certain investment properties under construction cannot be measured reliably at the end of the reporting period, therefore, certain of the Group's investment properties under construction continue to be measured at cost.

Gains or losses arising from changes in the fair values of investment properties are included in the statement of profit or loss in the year in which they arise.

Any gains or losses on the retirement or disposal of an investment property are recognised in the statement of profit or loss in the year of the retirement or disposal.

### Non-current assets and disposal groups held for sale

Non-current assets and disposal groups are classified as held for sale if their carrying amounts will be recovered principally through a sales transaction rather than through continuing use. For this to be the case, the asset or disposal group must be available for immediate sale in its present condition subject only to terms that are usual and customary for the sale of such assets or disposal groups and its sale must be highly probable. All assets and liabilities of a subsidiary classified as a disposal group are reclassified as held for sale regardless of whether the Group retains a non-controlling interest in its former subsidiary after the sale.

Non-current assets and disposal groups (other than investment properties and financial assets) classified as held for sale are measured at the lower of their carrying amounts and fair values less costs to sell. Property, plant and equipment and intangible assets classified as held for sale are not depreciated or amortised.

Annual Report 2016/17

65

31 March 2017

### 2.4 SUMMARY OF SIGNIFICANT ACCOUNTING POLICIES (Continued)

### Properties held for sale under development and completed properties held for sale

Completed properties held for sale

Completed properties held for sale are stated at the lower of cost and net realisable value. Cost is determined by an apportionment of the total land and buildings costs attributable to unsold properties. Net realisable value is estimated by the directors based on the prevailing market prices, on an individual property basis.

Properties held for sale under development

Properties held for sale under development are intended to be held for sale after completion. Properties held for sale under development are stated at the lower of cost and net realisable value and comprise land costs, construction costs, borrowing costs, professional fees and other costs directly attributable to such properties incurred during the development period.

On completion of construction, the properties are transferred to completed properties held for sale. Properties held for sale under development are classified as current assets.

### **Operating leases**

Leases where substantially all the rewards and risks of ownership of assets remain with the lessor are accounted for as operating leases. Where the Group is the lessor, assets leased by the Group under operating leases are included in non-current assets, and rentals receivable under the operating leases are credited to the statement of profit or loss on the straight-line basis over the lease terms. Where the Group is the lessee, rentals payable under operating leases net of any incentives received from the lessor are charged to the statement of profit or loss on the straight-line basis over the lease terms.

Prepaid land lease payments under operating leases are initially stated at cost and subsequently recognised on the straight-line basis over the lease terms. When the lease payments cannot be allocated reliably between the land and buildings elements, the entire lease payments are included in the cost of the land and buildings as a finance lease in property, plant and equipment.

### 2.4 SUMMARY OF SIGNIFICANT ACCOUNTING POLICIES (Continued)

#### Investments and other financial assets

Initial recognition and measurement

Financial assets are classified, at initial recognition, as financial assets at fair value through profit or loss, loans and receivables and available-for-sale financial investments, or as derivatives designated as hedging instruments in an effective hedge, as appropriate. When financial assets are recognised initially, they are measured at fair value plus transaction costs that are attributable to the acquisition of the financial assets, except in the case of financial assets recorded at fair value through profit or loss.

All regular way purchases and sales of financial assets are recognised on the trade date, that is, the date that the Group commits to purchase or sell the asset. Regular way purchases or sales are purchases or sales of financial assets that require delivery of assets within the period generally established by regulation or convention in the market place.

Subsequent measurement

The subsequent measurement of financial assets depends on their classification as follows:

Loans and receivables

Loans and receivables are non-derivative financial assets with fixed or determinable payments that are not quoted in an active market. After initial measurement, such assets are subsequently measured at amortised cost using the effective interest rate method less any allowance for impairment. Amortised cost is calculated by taking into account any discount or premium on acquisition and includes fees or costs that are an integral part of the effective interest rate. The effective interest rate amortisation is included in other income in the statement of profit or loss. The loss arising from impairment is recognised in the statement of profit or loss in finance costs for loans and in other operating expenses for receivables.

Annual Report 2016/17 67

31 March 2017

### 2.4 SUMMARY OF SIGNIFICANT ACCOUNTING POLICIES (Continued)

### **Derecognition of financial assets**

A financial asset (or, where applicable, a part of a financial asset or part of a group of similar financial assets) is primarily derecognised (i.e., removed from the Group's consolidated statement of financial position) when:

- the rights to receive cash flows from the asset have expired; or
- the Group has transferred its rights to receive cash flows from the asset or has assumed an obligation to pay the received cash flows in full without material delay to a third party under a "pass-through" arrangement; and either (a) the Group has transferred substantially all the risks and rewards of the asset, or (b) the Group has neither transferred nor retained substantially all the risks and rewards of the asset, but has transferred control of the asset.

When the Group has transferred its rights to receive cash flows from an asset or has entered into a pass-through arrangement, it evaluates if and to what extent it has retained the risk and rewards of ownership of the asset. When it has neither transferred nor retained substantially all the risks and rewards of the asset nor transferred control of the asset, the Group continues to recognise the transferred asset to the extent of the Group's continuing involvement. In that case, the Group also recognises an associated liability. The transferred asset and the associated liability are measured on a basis that reflects the rights and obligations that the Group has retained.

Continuing involvement that takes the form of a guarantee over the transferred asset is measured at the lower of the original carrying amount of the asset and the maximum amount of consideration that the Group could be required to repay.

### 2.4 SUMMARY OF SIGNIFICANT ACCOUNTING POLICIES (Continued)

### Impairment of financial assets

The Group assesses at the end of each reporting period whether there is objective evidence that a financial asset or a group of financial assets is impaired. An impairment exists if one or more events that occurred after the initial recognition of the asset have an impact on the estimated future cash flows of the financial asset or the group of financial assets that can be reliably estimated. Evidence of impairment may include indications that a debtor or a group of debtors is experiencing significant financial difficulty, default or delinquency in interest or principal payments, the probability that they will enter bankruptcy or other financial reorganisation and observable data indicating that there is a measurable decrease in the estimated future cash flows, such as changes in arrears or economic conditions that correlate with defaults.

#### Financial assets carried at amortised cost

For financial assets carried at amortised cost, the Group first assesses whether impairment exists individually for financial assets that are individually significant, or collectively for financial assets that are not individually significant. If the Group determines that no objective evidence of impairment exists for an individually assessed financial asset, whether significant or not, it includes the asset in a group of financial assets with similar credit risk characteristics and collectively assesses them for impairment. Assets that are individually assessed for impairment and for which an impairment loss is, or continues to be, recognised are not included in a collective assessment of impairment.

The amount of any impairment loss identified is measured as the difference between the asset's carrying amount and the present value of estimated future cash flows (excluding future credit losses that have not yet been incurred). The present value of the estimated future cash flows is discounted at the financial asset's original effective interest rate (i.e., the effective interest rate computed at initial recognition).

The carrying amount of the asset is reduced through the use of an allowance account and the loss is recognised in the statement of profit or loss. Interest income continues to be accrued on the reduced carrying amount using the rate of interest used to discount the future cash flows for the purpose of measuring the impairment loss. Loans and receivables together with any associated allowance are written off when there is no realistic prospect of future recovery and all collateral has been realised or has been transferred to the Group.

If, in a subsequent period, the amount of the estimated impairment loss increases or decreases because of an event occurring after the impairment was recognised, the previously recognised impairment loss is increased or reduced by adjusting the allowance account. If a write-off is later recovered, the recovery is credited to the statement of profit or loss.

Annual Report 2016/17 69

31 March 2017

### 2.4 SUMMARY OF SIGNIFICANT ACCOUNTING POLICIES (Continued)

#### Financial liabilities

Initial recognition and measurement

Financial liabilities are classified, at initial recognition, as financial liabilities at fair value through profit or loss, loans and borrowings, or as derivatives designated as hedging instruments in an effective hedge, as appropriate.

All financial liabilities are recognised initially at fair value and, in the case of loans and borrowings, net of directly attributable transaction costs.

Subsequent measurement

The subsequent measurement of financial liabilities depends on their classification as follows:

Loans and borrowings

After initial recognition, interest-bearing loans and borrowings are subsequently measured at amortised cost, using the effective interest rate method unless the effect of discounting would be immaterial, in which case they are stated at cost. Gains and losses are recognised in the statement of profit or loss when the liabilities are derecognised as well as through the effective interest rate amortisation process.

Amortised cost is calculated by taking into account any discount or premium on acquisition and fees or costs that are an integral part of the effective interest rate. The effective interest rate amortisation is included in finance costs in the statement of profit or loss.

Financial guarantee contracts

Financial guarantee contracts issued by the Group are those contracts that require a payment to be made to reimburse the holder for a loss it incurs because the specified debtor fails to make a payment when due in accordance with the terms of a debt instrument. A financial guarantee contract is recognised initially as a liability at its fair value, adjusted for transaction costs that are directly attributable to the issuance of the guarantee. Subsequent to initial recognition, the Group measures the financial guarantee contract at the higher of: (i) the amount of the best estimate of the expenditure required to settle the present obligation at the end of the reporting period; and (ii) the amount initially recognised less, when appropriate, cumulative amortisation.

### 2.4 SUMMARY OF SIGNIFICANT ACCOUNTING POLICIES (Continued)

### **Derecognition of financial liabilities**

A financial liability is derecognised when the obligation under the liability is discharged or cancelled, or expires.

When an existing financial liability is replaced by another from the same lender on substantially different terms, or the terms of an existing liability are substantially modified, such an exchange or modification is treated as a derecognition of the original liability and a recognition of a new liability, and the difference between the respective carrying amounts is recognised in the statement of profit or loss.

### Offsetting of financial instruments

Financial assets and financial liabilities are offset and the net amount is reported in the statement of financial position if there is a currently enforceable legal right to offset the recognised amounts and there is an intention to settle on a net basis, or to realise the assets and settle the liabilities simultaneously.

### Cash and cash equivalents

For the purpose of the consolidated statement of cash flows, cash and bank balances comprise cash on hand and demand deposits, and short term highly liquid investments that are readily convertible into known amounts of cash, are subject to an insignificant risk of changes in value, and have a short maturity of generally within three months when acquired, less bank overdrafts which are repayable on demand and form an integral part of the Group's cash management.

For the purpose of the consolidated statement of financial position, cash and cash equivalents comprise cash on hand and at banks, including term deposits, and assets similar in nature to cash which are not restricted as to use.

#### Income tax

Income tax comprises current and deferred tax. Income tax relating to items recognised outside profit or loss is recognised outside profit or loss, either in other comprehensive income or directly in equity.

Current tax assets and liabilities are measured at the amount expected to be recovered from or paid to the taxation authorities, based on tax rates (and tax laws) that have been enacted or substantively enacted by the end of the reporting period, taking into consideration interpretations and practices prevailing in the countries in which the Group operates.

Annual Report 2016/17 71

31 March 2017

#### 2.4 SUMMARY OF SIGNIFICANT ACCOUNTING POLICIES (Continued)

Income tax (Continued)

Deferred tax is provided, using the liability method, on all temporary differences at the end of the reporting period between the tax bases of assets and liabilities and their carrying amounts for financial reporting purposes.

Deferred tax liabilities are recognised for all taxable temporary differences, except:

- when the deferred tax liability arises from the initial recognition of an asset or liability in a transaction that is not a business combination and, at the time of the transaction, affects neither the accounting profit nor taxable profit or loss; and
- in respect of taxable temporary differences associated with investments in subsidiaries, a
  joint venture and an associate, when the timing of the reversal of the temporary differences
  can be controlled and it is probable that the temporary differences will not reverse in the
  foreseeable future.

Deferred tax assets are recognised for all deductible temporary differences, the carryforward of unused tax credits and any unused tax losses. Deferred tax assets are recognised to the extent that it is probable that taxable profit will be available against which the deductible temporary differences, the carryforward of unused tax credits and unused tax losses can be utilised, except:

- when the deferred tax asset relating to the deductible temporary differences arises from the
  initial recognition of an asset or liability in a transaction that is not a business combination
  and, at the time of the transaction, affects neither the accounting profit nor taxable profit
  or loss; and
- in respect of deductible temporary differences associated with investments in subsidiaries,
  a joint venture and an associate, deferred tax assets are only recognised to the extent
  that it is probable that the temporary differences will reverse in the foreseeable future and
  taxable profit will be available against which the temporary differences can be utilised.

The carrying amount of deferred tax assets is reviewed at the end of each reporting period and reduced to the extent that it is no longer probable that sufficient taxable profit will be available to allow all or part of the deferred tax asset to be utilised. Unrecognised deferred tax assets are reassessed at the end of each reporting period and are recognised to the extent that it has become probable that sufficient taxable profit will be available to allow all or part of the deferred tax asset to be recovered.

#### 2.4 SUMMARY OF SIGNIFICANT ACCOUNTING POLICIES (Continued)

#### Income tax (Continued)

Deferred tax assets and liabilities are measured at the tax rates that are expected to apply to the period when the asset is realised or the liability is settled, based on tax rates (and tax laws) that have been enacted or substantively enacted by the end of the reporting period.

Deferred tax assets and deferred tax liabilities are offset if a legally enforceable right exists to set off current tax assets against current tax liabilities and the deferred taxes relate to the same taxable entity and the same taxation authority.

#### Revenue recognition

Revenue is recognised when it is probable that the economic benefits will flow to the Group and when the revenue can be measured reliably, on the following bases:

- (a) income from the sale of properties, when the significant risks and rewards of ownership have been transferred to the buyer, provided that the Group maintains neither managerial involvement to the degree usually associated with ownership, nor effective control over the properties sold;
- (b) rental income, on a time proportion basis over the lease terms;
- (c) property management income, on an accrual basis, in the period in which services are rendered; and
- (d) interest income, on an accrual basis using the effective interest method by applying the rate that exactly discounts the estimated future cash receipts over the expected life of the financial instrument or a shorter period, when appropriate, to the net carrying amount of the financial asset.

#### **Employee benefits**

#### Paid leave carried forward

The Group provides paid annual leave to its employees under their employment contracts on a calendar year basis. Under certain circumstances, such leave which remains untaken as at the end of the reporting period is permitted to be carried forward and utilised by the respective employees in the following year. An accrual is made at the end of the reporting period for the expected future cost of such paid leave earned during the year by the employees and carried forward.

Annual Report 2016/17 73

31 March 2017

#### 2.4 SUMMARY OF SIGNIFICANT ACCOUNTING POLICIES (Continued)

#### **Employee benefits** (Continued)

Pension schemes

The Group operates a defined contribution Mandatory Provident Fund retirement benefit scheme (the "MPF Scheme") under the Mandatory Provident Fund Schemes Ordinance for those employees who are eligible to participate in the MPF Scheme. Contributions are made based on a percentage of the employees' basic salaries and are charged to the statement of profit or loss as they become payable in accordance with the rules of the MPF Scheme. The assets of the MPF Scheme are held separately from those of the Group in independently administered funds. The Group's employer contributions vest fully with the employees when contributed into the MPF Scheme, except for the Group's employer voluntary contributions, which are refunded to the Group when the employee leaves employment prior to the contributions vesting fully, in accordance with the rules of the MPF Scheme.

The employees of the Group's subsidiaries which operate in Mainland China are required to participate in a central pension scheme operated by the local municipal government. These subsidiaries are required to contribute a certain percentage of their payroll costs to the central pension scheme. The contributions are charged to the statement of profit or loss as they become payable in accordance with the rules of the central pension scheme.

#### **Borrowing costs**

Borrowing costs directly attributable to the acquisition, construction or production of qualifying assets, i.e., assets that necessarily take a substantial period of time to get ready for their intended use or sale, are capitalised as part of the cost of those assets. The capitalisation of such borrowing costs ceases when the assets are substantially ready for their intended use or sale. Investment income earned on the temporary investment of specific borrowings pending their expenditure on qualifying assets is deducted from the borrowing costs capitalised. All other borrowing costs are expensed in the period in which they are incurred. Borrowing costs consist of interest and other costs that an entity incurs in connection with the borrowing of funds.

#### 2.4 SUMMARY OF SIGNIFICANT ACCOUNTING POLICIES (Continued)

#### **Dividends**

Final dividends are recognised as a liability when they are approved by the shareholders in a general meeting.

Interim dividends are simultaneously proposed and declared, because the Company's memorandum and articles of association grant the directors the authority to declare interim dividends. Consequently, interim dividends are recognised immediately as a liability when they are proposed and declared.

#### Foreign currencies

These financial statements are presented in Hong Kong dollars, which is the Company's functional currency. Each entity in the Group determines its own functional currency and items included in the financial statements of each entity are measured using that functional currency. Foreign currency transactions recorded by the entities in the Group are initially recorded using their respective functional currency rates prevailing at the dates of the transactions. Monetary assets and liabilities denominated in foreign currencies are translated at the functional currency rates of exchange ruling at the end of the reporting period. Differences arising on settlement or translation of monetary items are recognised in the statement of profit or loss.

Non-monetary items that are measured in terms of historical cost in a foreign currency are translated using the exchange rates at the dates of the initial transactions. Non-monetary items measured at fair value in a foreign currency are translated using the exchange rates at the date when the fair value was measured. The gain or loss arising on translation of a non-monetary item measured at fair value is treated in line with the recognition of the gain or loss on change in fair value of the item (i.e., translation difference on the item whose fair value gain or loss is recognised in other comprehensive income or profit or loss is also recognised in other comprehensive income or profit or loss, respectively).

Annual Report 2016/17 75

31 March 2017

#### 2.4 SUMMARY OF SIGNIFICANT ACCOUNTING POLICIES (Continued)

#### Foreign currencies (Continued)

The functional currencies of certain overseas subsidiaries, a joint venture and an associate are currencies other than the Hong Kong dollar. As at the end of the reporting period, the assets and liabilities of these entities are translated into Hong Kong dollars at the exchange rates prevailing at the end of the reporting period and their statements of profit or loss are translated into Hong Kong dollars at the weighted average exchange rates for the year. The resulting exchange differences are recognised in other comprehensive income and accumulated in the exchange fluctuation reserve. On disposal of a foreign operation, the component of other comprehensive income relating to that particular foreign operation is recognised in the statement of profit or loss.

For the purpose of the consolidated statement of cash flows, the cash flows of overseas subsidiaries are translated into Hong Kong dollars at the exchange rates ruling at the dates of the cash flows. Frequently recurring cash flows of overseas subsidiaries which arise throughout the year are translated into Hong Kong dollars at the weighted average exchange rates for the year.

#### 3. SIGNIFICANT ACCOUNTING JUDGEMENTS AND ESTIMATES

The preparation of the Group's financial statements requires management to make judgements, estimates and assumptions that affect the reported amounts of revenues, expenses, assets and liabilities, and their accompanying disclosures, and the disclosure of contingent liabilities. Uncertainty about these assumptions and estimates could result in outcomes that could require a material adjustment to the carrying amounts of the assets or liabilities affected in the future.

#### **Judgements**

In the process of applying the Group's accounting policies, management has made the following judgements, apart from those involving estimations, which have the most significant effect on the amounts recognised in the financial statements:

Operating lease commitments - Group as lessor

The Group has entered into commercial property leases on its investment property portfolio. The Group has determined, based on an evaluation of the terms and conditions of the arrangements, that it retains all the significant risks and rewards of ownership of these properties which are leased out on operating leases.

#### Revenue recognition

The Group recognises revenue from the sale of properties held for sale as disclosed in note 2.4 to the financial statements. The assessment of when an entity has transferred the significant risks and rewards of ownership associated with the properties to buyers requires the examination of the circumstances of the transactions.

#### 3. SIGNIFICANT ACCOUNTING JUDGEMENTS AND ESTIMATES (Continued)

Judgements (Continued)

Classification between investment properties and properties held for sale

The Group determines whether a property qualifies as an investment property or a property held for sale, and has developed criteria in making that judgement. Investment property is a property held to earn rentals or for capital appreciation or both.

Properties held for sale are properties held by the Group with intention for sale in the Group's ordinary course of business.

Judgement is made on an individual property basis to determine whether leased out properties are classified as properties held for sale or investment properties.

Classification between investment properties and owner-occupied properties

The Group determines whether a property qualifies as an investment property, and has developed criteria in making that judgement. Investment property is a property held to earn rentals or for capital appreciation or both. Therefore, the Group considers whether a property generates cash flows largely independently of the other assets held by the Group.

Some properties comprise a portion that is held to earn rentals or for capital appreciation and another portion that is held for use in the production or supply of goods or services or for administrative purposes. If these portions could be sold separately or leased out separately under a finance lease, the Group accounts for the portions separately. If the portions could not be sold separately, the property is an investment property only if an insignificant portion is held for use in the production or supply of goods or services or for administrative purposes.

Judgement is made on an individual property basis to determine whether ancillary services are so significant that a property does not qualify as an investment property.

Investment properties under construction

Properties under construction or development for future use as investment properties are classified as investment properties under construction. If the fair value cannot be reliably determined, the investment property under construction will be measured at cost until such time as fair value can be determined or construction is completed. Based on the construction progress, the directors have concluded that the fair value of certain investment properties under construction cannot be measured reliably and, therefore, certain investment properties under construction continue to be measured at cost until construction is substantially completed or the remaining construction cost can be accurately estimated.

Annual Report 2016/17 77

31 March 2017

#### 3. SIGNIFICANT ACCOUNTING JUDGEMENTS AND ESTIMATES (Continued)

Judgements (Continued)

Deferred taxation on investment properties

For the purposes of measuring deferred tax arising from investment properties that are measured using the fair value model, the directors of the Company have reviewed the Group's investment property portfolio and concluded that the Group's investment properties located in Hong Kong were held under a business model whose objective is to consume substantially all of the economic benefits embodied in the investment properties through sale. Therefore, in measuring the Group's deferred taxation on investment properties located in Hong Kong, the directors of the Company have determined that the presumption that the carrying values of investment properties measured using the fair value model are recovered entirely through sale is not rebutted.

For the Group's investment properties located in the PRC, the directors of the Company concluded that the Group's investment properties located in the PRC were held under a business model whose objective is to consume substantially all of the economic benefits embodied in the investment properties over time, rather than through sale. Therefore, in measuring the Group's deferred taxation on investment properties located in the PRC, the directors of the Company have determined that the presumption that the carrying values of investment properties measured using the fair value model are recovered entirely through sale is rebutted.

#### **Estimation uncertainty**

The key assumptions concerning the future and other key sources of estimation uncertainty at the end of the reporting period, that have a significant risk of causing a material adjustment to the carrying amounts of assets and liabilities within the next financial year, are described below.

Estimation of net realisable values of properties held for sale under development and completed properties held for sale

The Group considers information from a variety of sources, including recent prices of similar properties in the same location and condition, with adjustments to reflect any changes in economic conditions since the dates of transactions that occurred at those prices. Particulars of the properties held for sale under development and completed properties held for sale of the Group are set out in note 18 to the financial statements.

#### 3. SIGNIFICANT ACCOUNTING JUDGEMENTS AND ESTIMATES (Continued)

#### **Estimation uncertainty** (Continued)

Estimation of total budgeted costs and costs to completion for properties held for sale under development

Total budgeted costs for properties held for sale under development comprise (i) prepaid land lease payments; (ii) building costs; and (iii) any other direct costs attributable to the development of the properties. In estimating the total budgeted costs for properties held for sale under development, management makes reference to information such as (i) current offers from contractors and suppliers; (ii) recent offers agreed with contractors and suppliers; and (iii) professional estimation on construction and material costs.

Estimation of fair value of investment properties

In the absence of current prices in an active market for similar properties, the Group considers information from a variety of sources, including:

- (a) current prices in an active market for properties of a different nature, condition or location (or subject to different leases or other contracts), adjusted to reflect those differences;
- (b) recent prices of similar properties on less active markets, with adjustments to reflect any changes in economic conditions since the dates of the transactions that occurred at those prices; and
- (c) discounted cash flow projections based on reliable estimates of future cash flows, supported by the terms of any existing lease and other contracts and (when possible) by external evidence such as current market rents for similar properties in the same location and condition, and using discount rates that reflect current market assessments of the uncertainty in the amount and timing of the cash flows.

Further details, including the key assumptions used for fair value measurement, are given in note 15 to the financial statements.

Annual Report 2016/17 79

31 March 2017

#### 3. SIGNIFICANT ACCOUNTING JUDGEMENTS AND ESTIMATES (Continued)

#### **Estimation uncertainty** (Continued)

Current income taxes and deferred income taxes

The Group is subject to income taxes in a number of jurisdictions. Significant judgement is required in determining the amount of the provision for tax and the timing of payment of the related taxes. There are transactions and calculations for which the ultimate tax determination is uncertain during the ordinary course of business. Where the final tax outcome of these matters is different from the amounts that were initially recorded, such differences will impact on the income tax and deferred tax provisions in the periods in which such determination is made.

#### Deferred tax assets

Deferred tax assets are recognised for unused tax losses to the extent that it is probable that taxable profit will be available against which the losses can be utilised. Significant management judgement is required to determine the amount of deferred tax assets that can be recognised, based upon the likely timing and level of future taxable profits together with future tax planning strategies. Further details are contained in note 24 to the financial statements.

#### Land appreciation tax

Under the Provisional Regulations on land appreciation tax ("LAT") implemented upon the issuance of the Provisional Regulations of the PRC on 27 January 1995, all gains arising from the transfer of real estate properties in Mainland China with effect from 1 January 1994 are subject to LAT at progressive rates ranging from 30% to 60% on the appreciation of land value, being the proceeds from sales of properties less deductible expenditures including amortisation of land use rights, borrowing costs and all property development expenditures.

The subsidiaries of the Group engaging in the property development business in Mainland China are subject to LAT, which has been included in income tax. However, the implementation of Provisional Regulations on LAT varies amongst various Mainland China cities and the Group has not finalised certain of its LAT returns with various tax authorities. Accordingly, significant judgement is required in determining the amount of land appreciation and its related taxes. The ultimate tax determination is uncertain during the ordinary course of business. The Group recognises these liabilities based on management's best estimates. When the final tax outcome of these matters is different from the amounts that were initially recorded, such differences will impact on the income tax and provisions for LAT in the period in which such determination is made.

#### 4. OPERATING SEGMENT INFORMATION

For management purposes, the Group is organised into business units based on their products and services and has three reportable operating segments as follows:

- (a) the property development segment develops properties for sale;
- (b) the property investment segment holds investment properties for development and the generation of rental income; and
- (c) the "others" segment comprises, principally, the sub-leasing business and the property management service business which provides management services to residential and commercial properties.

Management monitors the results of the Group's operating segments separately for the purpose of making decisions about resources allocation and performance assessment. Segment performance is evaluated based on reportable segment profit/loss, which is a measure of adjusted profit/loss before tax. The adjusted profit/loss before tax is measured consistently with the Group's profit before tax except that interest income, finance costs, gain on disposal of a subsidiary, share of loss of an associate as well as head office and corporate expenses are excluded from such measurement.

Segment assets exclude investment in a joint venture, investment in an associate, and other unallocated head office and corporate assets, including tax recoverable, pledged deposits, and cash and bank balances and assets of a disposal group classified as held for sale, as these assets are managed on a group basis.

Segment liabilities exclude other unallocated head office and corporate liabilities, including interest-bearing bank borrowings, tax payable and deferred tax liabilities and liabilities directly associated with the assets classified as held for sale, as these liabilities are managed on a group basis.

During the current and prior years, there were no intersegment transactions.

31 March 2017

#### 4. **OPERATING SEGMENT INFORMATION** (Continued)

	Property de	velopment	Property in	nvestment	Oth	ers	To	tal
	2017	2016	2017	2016	2017	2016	2017	2016
	HK\$'000	HK\$'000	HK\$'000	HK\$'000	HK\$'000	HK\$'000	HK\$'000	HK\$'000
Segment revenue:	4 004 000	4 057 000	400 500	475.007	04 505	00.000	4 594 444	4 500 505
Sales to external customers	1,361,320	1,357,389	188,529	175,227	24,595	36,889	1,574,444	1,569,505
Segment results	432,178	357,232	753,019	720,951	354	(23,679)	1,185,551	1,054,504
Reconciliation:								
Interest income							6,683	6,453
Unallocated expenses							(76,638)	(56,590)
Finance costs							(111,118)	(112,175)
Gain on disposal of a subsidiary							-	7,360
Share of loss of an associate							(601)	(223)
Profit before tax							1,003,877	899,329
Segment assets	2,506,621	3,281,509	13,546,455	12,928,705	2,020,792	1,987,427	18,073,868	18,197,641
Reconciliation:								
Elimination of intersegment								
receivables							(3,096,044)	(3,060,947)
Investment in a joint venture							199	199
Investment in an associate							356,976	364,764
Assets of a disposal group								
classified as held for sale							482,001	-
Corporate and other								
unallocated assets							2,268,797	1,857,770
Total assets							10 005 707	17.050.407
Total assets							18,085,797	17,359,427
Segment liabilities	3,985,976	3,065,023	1,022,394	954,338	1,080,563	1,122,290	6,088,933	5,141,651
Reconciliation:								
Elimination of intersegment								
payables							(3,096,044)	(3,060,947)
Liabilities directly associated							,,,,,	,
with the assets classified								
as held for sale							120	-
Corporate and other								
unallocated liabilities							6,848,916	7,158,795
Total liabilities							9,841,925	9,239,499

#### 4. **OPERATING SEGMENT INFORMATION** (Continued)

	Property development		Property in	Property investment		Others		Total	
	2017	2016	2017	2016	2017	2016	2017	2016	
	HK\$'000	HK\$'000	HK\$'000	HK\$'000	HK\$'000	HK\$'000	HK\$'000	HK\$'000	
Other segment information:									
Fair value gains on									
investment properties, net	-	-	645,452	616,316	-	-	645,452	616,316	
Loss on disposal of items of									
property, plant and equipment	-	-	-	-	133	10,983	133	10,983	
Gain on disposal of investment									
properties, net	-	-	541	-	-	-	541	-	
Depreciation	873	923	2,030	2,208	1,776	4,799	4,679	7,930	
Capital expenditure*	2,238	449	315,039	515,390	57,467	3,099	374,744	518,938	

Capital expenditure represents additions to property, plant and equipment and investment properties.

#### Geographical information

#### Revenue (a)

	2017	2016
	HK\$'000	HK\$'000
Hong Kong	105,558	104,569
Mainland China	1,468,886	1,464,936
	1,574,444	1,569,505

The revenue information above is based on the locations of the customers.

#### (b) Non-current assets

	2017 HK\$'000	2016 <i>HK</i> \$'000
Hong Kong Mainland China	3,283,215 9,259,742	3,154,089 8,704,171
	12,542,957	11,858,260

The non-current asset information above is based on the locations of the assets and excludes investments in a joint venture and an associate.

31 March 2017

6.

#### 5. REVENUE AND OTHER INCOME

Revenue represents income from the sale of properties, gross rental income and property management income during the year.

An analysis of revenue and other income is as follows:

Interest on bank loans, overdrafts and other loans

Less: Interest capitalised under property development projects

	2017	2016
	HK\$'000	HK\$'000
Revenue		
Sale of properties	1,361,320	1,357,389
Gross rental income	211,701	210,556
Property management income	1,423	1,560
	1,574,444	1,569,505
Other income		
Bank interest income	6,683	6,453
Others	11,383	6,982
	18,066	13,435
FINANCE COSTS		
An analysis of finance costs is as follows:		
	2017	2016
	HK\$'000	HK\$'000

210,372

(99,254)

111,118

219,263

(107,088)

112,175

#### 7. PROFIT BEFORE TAX

The Group's profit before tax is arrived at after charging/(crediting):

		2017	2016
	Notes	HK\$'000	HK\$'000
Cost of properties sold		845,791	937,018
Depreciation	14	4,679	7,930
Minimum lease payments under operating leases#		20,678	25,839
Auditor's remuneration		2,360	2,220
Employee benefit expense (including directors' remuneration (note 8)):			
Wages, salaries, allowances and benefits in kind		57,207	52,298
Pension scheme contributions		1,763	1,760
			1,700
		58,970	54,058
Less: Amounts capitalised under property		33,013	0.,000
development projects		(20,800)	(18,400)
		38,170	35,658
Gross rental income		(211,701)	(210,556)
Less: Outgoing expenses*#		95,017	96,237
		(116,684)	(114,319)
Direct operating expenses (including repairs			
and maintenance) arising from rental-earning			
investment properties		72,094	58,282
Foreign exchange differences, net		(5,235)	(278)
Fair value gains on investment properties, net	15	(645,452)	(616,316)
Gain on disposal of a subsidiary	29	_	(7,360)
Gain on disposal of investment properties, net		(541)	_
Interest income		(6,683)	(6,453)
Loss on disposal of items of property,		100	10.000
plant and equipment		133	10,983

At 31 March 2017 and 2016, the amount of forfeited pension scheme contributions available to the Group for future utilisation was not significant.

Included in the amount are rental expenses for carpark operations of HK\$14,780,000 (2016: HK\$14,350,000) which are included in "Cost of sales" in the consolidated statement of profit or loss.

<sup>\*</sup> The outgoing expenses for the year are included in "Cost of sales" in the consolidated statement of profit or loss.

31 March 2017

#### 8. DIRECTORS' REMUNERATION

Directors' remuneration for the year, disclosed pursuant to the Listing Rules, section 383(1)(a), (b), (c) and (f) of the Hong Kong Companies Ordinance and Part 2 of the Companies (Disclosure of Information about Benefits of Directors) Regulation, is as follows:

	2017	2016
	HK\$'000	HK\$'000
Fees	400	381
Other emoluments:		
Salaries, allowances and benefits in kind	10,956	8,815
Discretionary performance-related bonuses*	3,500	3,500
Pension scheme contributions	36	36
	14,492	12,351
	<del></del> _	·
	14,892	12,732

<sup>\*</sup> Certain executive directors of the Company are entitled to bonus payments which are determined based on the individual performance of these directors during the year.

#### (a) Independent non-executive directors

The fees paid to independent non-executive directors during the year are as follows:

	2017	2016
	HK\$'000	HK\$'000
Daniel Chi-Wai Tse	100	94
Zuo Xiang	100	75
William Kwan-Lim Chu	100	58
Kenneth Kin-Hing Lam (retired on 27 August 2015)		60
	300	287

There were no other emoluments payable to the independent non-executive directors during the year (2016: Nil).

#### 8. DIRECTORS' REMUNERATION (Continued)

#### (b) Executive directors and non-executive directors

		Salaries, allowances	Discretionary performance-	Pension	
	F	and benefits	related	scheme	Total
	<b>Fees</b> <i>HK</i> \$'000	in kind HK\$'000	bonuses HK\$'000	contributions HK\$'000	remuneration HK\$'000
	ΤΙΚΦ 000	ΤΙΝΨ 000	ΤΙΚΦ 000	ΤΙΚΦ 000	ΤΙΝΦ ΟΟΟ
2017					
Executive directors:					
James Sai-Wing Wong	-	-	-	-	-
Zuric Yuen-Keung Chan	-	5,973	2,000	18	7,991
Xiao-Ping Li		4,983	1,500	18	6,501
		10,956	3,500	36	14,492
Non-executive directors:					
Herman Man-Hei Fung	_	_	_	_	_
Emily Yen Wong	100	_	_	_	100
	100				100
	100	10,956	3,500	36	14,592
2016					
Executive directors:					
James Sai-Wing Wong	_	_	_	-	_
Zuric Yuen-Keung Chan	-	4,822	2,000	18	6,840
Xiao-Ping Li		3,993	1,500	18	5,511
	_	8,815	3,500	36	12,351
Non-executive directors:					
Herman Man-Hei Fung	_	-	-	-	_
Emily Yen Wong	94				94
	94				94
	94	8,815	3,500	36	12,445

There was no arrangement under which a director waived or agreed to waive any remuneration during the year.

31 March 2017

#### 9. FIVE HIGHEST PAID EMPLOYEES

The five highest paid employees during the year included two (2016: two) directors, details of whose remuneration are set out in note 8 above. Details of the remuneration of the remaining three (2016: three) non-director highest paid employees are as follows:

	2017	2016
	HK\$'000	HK\$'000
Salaries, allowances and benefits in kind	9,930	8,949
Pension scheme contributions	530	478
	10,460	9,427

The number of non-director highest paid employees whose remuneration fell within the following bands is as follows:

	Number of employees		
	2017		
HK\$2,500,001 to HK\$3,000,000	-	1	
HK\$3,000,001 to HK\$3,500,000	1	2	
HK\$3,500,001 to HK\$4,000,000	2		
	3	3	

#### 10. INCOME TAX

Hong Kong profits tax has been provided at the rate of 16.5% (2016: 16.5%) on the estimated assessable profits arising in Hong Kong during the year. Taxes on profits assessable elsewhere have been calculated at the rates of tax prevailing in the jurisdictions in which the Group operates.

LAT has been calculated in conformity with the prevailing rules and practices on the Group's completed projects in Mainland China at progressive rates ranging from 30% to 60% on the appreciation of land value, being the proceeds from the sale of properties less deductible expenditures including amortisation of land use rights, borrowing costs and all property development expenditures.

#### 10. INCOME TAX (Continued)

	2017	2016
	HK\$'000	HK\$'000
Current – Hong Kong	158	52
Current - Elsewhere	104,007	81,580
LAT in Mainland China	71,818	91,279
Deferred (note 24)	127,115	197,180
Total tax charge for the year	303,098	370,091

A reconciliation of the tax expense applicable to profit before tax at the statutory rates for the jurisdictions in which the Company and the majority of its subsidiaries are domiciled to the tax expense at the effective tax rate is as follows:

	2017	2016
	HK\$'000	HK\$'000
Profit before tax	1,003,877	899,329
Tax at the statutory tax rate	236,281	249,255
Income not subject to tax	(31,251)	(1,421)
Expenses not deductible for tax	22,339	39,773
Tax losses utilised from previous periods	(2,529)	(1,065)
Tax losses not recognised	9,772	13,835
Loss attributable to an associate	149	55
LAT	71,818	91,279
Others	(3,481)	(21,620)
Tax charge at the Group's effective rate of 30.2%		
(2016: 41.2%)	303,098	370,091

There was no share of tax attributable to an associate and a joint venture during the year ended 31 March 2017 (2016: Nil).

31 March 2017

#### 11. DISPOSAL GROUP CLASSIFIED AS HELD FOR SALE

On 19 January 2017, the Company announced the decision of its board of directors to dispose of Smooth Ever Investments Limited, a wholly-owned subsidiary of the Company, and its subsidiaries ("Smooth Ever Group"). Smooth Ever Group is engaged in property development business. The disposal of Smooth Ever Group is scheduled to be completed in August 2017, subject to fulfilment of certain conditions precedent. As at 31 March 2017, as the disposal of Smooth Ever Group is still pending for completion, it was classified as a disposal group held for sale.

The major classes of assets and liabilities of Smooth Ever Group classified as held for sale as at 31 March 2017 are as follows:

	2017 HK\$'000
Assets	
Property, plant and equipment	43
Properties held for sale under development	481,586
Prepayments, deposits and other receivables	139
Cash and bank balances	233
Assets of a disposal group classified as held for sale	482,001
Liabilities	
Other payables and accrued liabilities	120
Liabilities directly associated with the assets	
classified as held for sale	120
Net assets directly associated with the disposal group	481,881

The land use right of a portion of the above properties held for sale under development with a site area of 24,067 square metres located in the PRC is subject to a freeze order by a court in the PRC for a value equivalent to approximately HK\$63 million, following a legal action taken by one of the previous interested parties of the land. In this connection, a written legal opinion was obtained from a PRC law firm which opined that the claim filed by the said previous interested party has no legal basis and is not valid. Based on external legal opinion, the directors consider that the freeze order does not have a significant impact to the financial statements of the Group.

#### 12. DIVIDEND

	2017	2016
	HK\$'000	HK\$'000
Proposed final – 12.5 HK cents (2016:12.5 HK cents)		
per ordinary share	90,054	90,054

The proposed final dividend for the year is subject to the approval of the Company's shareholders at the forthcoming annual general meeting.

# 13. EARNINGS PER SHARE ATTRIBUTABLE TO ORDINARY EQUITY HOLDERS OF THE COMPANY

The calculation of the basic earnings per share amount is based on the profit for the year attributable to ordinary equity holders of the Company of HK\$584,879,000 (2016: HK\$460,100,000) and the weighted average number of ordinary shares in issue during the year of 720,429,301 (2016: 720,429,301).

No adjustment has been made to the basic earnings per share amounts presented for the years ended 31 March 2017 and 2016 in respect of a dilution as the Group had no potential dilutive ordinary shares in issue during the years ended 31 March 2017 and 2016.

#### 14. PROPERTY, PLANT AND EQUIPMENT

	Leasehold		Furniture		
	land and	Leasehold	and	Motor	
	buildings	improvements	equipment	vehicles	Total
	HK\$'000	HK\$'000	HK\$'000	HK\$'000	HK\$'000
31 March 2017					
At 31 March 2016 and at 1 April 2016:					
Cost	31,006	2,091	16,744	9,874	59,715
Accumulated depreciation	(13,376)	(1,934)	(13,204)	(5,839)	(34,353)
Net carrying amount	17,630	157	3,540	4,035	25,362
At 1 April 2016, net of					
accumulated depreciation	17,630	157	3,540	4,035	25,362
Additions	56,734	-	644	3,041	60,419
Acquisition of subsidiaries (note 28) Assets included in a disposal group	-	-	1,348	-	1,348
classified as held for sale (note 11)	_	_	(10)	(33)	(43)
Disposals	_	_	(61)	(430)	(491)
Depreciation provided during the year	(2,360)	(46)	(1,146)	(1,127)	(4,679)
Exchange realignment	(1,002)		(129)	(112)	(1,243)
At 31 March 2017, net of					
accumulated depreciation	71,002	111	4,186	5,374	80,673
At 31 March 2017:					
Cost	85,978	2,091	17,360	9,443	114,872
Accumulated depreciation	(14,976)	(1,980)	(13,174)	(4,069)	(34,199)
Net carrying amount	71,002	111	4,186	5,374	80,673

31 March 2017

#### 14. PROPERTY, PLANT AND EQUIPMENT (Continued)

	Leasehold land and buildings HK\$'000	Leasehold improvements HK\$'000	Furniture and equipment HK\$'000	Motor vehicles HK\$'000	Total <i>HK</i> \$'000
31 March 2016					
At 1 April 2015:					
Cost	31,024	28,801	22,717	9,167	91,709
Accumulated depreciation	(12,431)	(16,012)	(16,953)	(5,577)	(50,973)
Net carrying amount	18,593	12,789	5,764	3,590	40,736
At 1 April 2015, net of					
accumulated depreciation	18,593	12,789	5,764	3,590	40,736
Additions	1,103	_	2,128	2,094	5,325
Disposals	_	(8,841)	(2,313)	(248)	(11,402)
Depreciation provided during the year	(1,394)	(3,336)	(1,895)	(1,305)	(7,930)
Exchange realignment	(672)	(455)	(144)	(96)	(1,367)
At 31 March 2016, net of					
accumulated depreciation	17,630	157	3,540	4,035	25,362
At 31 March 2016:					
Cost	31,006	2,091	16,744	9,874	59,715
Accumulated depreciation	(13,376)	(1,934)	(13,204)	(5,839)	(34,353)
Net carrying amount	17,630	157	3,540	4,035	25,362

At 31 March 2017, certain of the Group's buildings with a net carrying amount of approximately HK\$55,701,000 (2016: Nil) were pledged to secure general banking facilities granted to the Group as detailed in note 23(a)(iii).

### 15. INVESTMENT PROPERTIES

		20	17	
		Investment	Investment	
	Completed	properties	properties	
	investment	under	under	
	properties	construction	construction	
	at fair value	at fair value	at cost	Total
	HK\$'000	HK\$'000	HK\$'000	HK\$'000
At beginning of year	5,794,483	5,336,145	702,270	11,832,898
Additions	1,933	297,796	14,596	314,325
Acquisition of subsidiaries (note 28)	227,683	-	-	227,683
Disposals	(61,078)	-	-	(61,078)
Transfer	497,223	(497,223)	-	-
Net gains from				
fair value adjustments	95,833	549,619	-	645,452
Exchange realignment	(219,750)	(277,246)		(496,996)
At end of year	6,336,327	5,409,091	716,866	12,462,284
		00	40	
		20	_	
	0	Investment	Investment	
	Completed	properties	properties	
	investment	under	under	
	properties	construction	construction	
	at fair value	at fair value	at cost	Total
	HK\$'000	HK\$'000	HK\$'000	HK\$'000
At beginning of year	4,701,200	5,590,000	689,721	10,980,921
Additions	5,802	495,262	12,549	513,613
Transfer	1,271,084	(1,271,084)	_	_
Net gains/(losses) from	, , , , , , , , , , , , , , , , , , , ,	, , , , , , , , , , , , , , , , , , , ,		
fair value adjustments	(107,699)	724,015	_	616,316
Exchange realignment	(75,904)	(202,048)	_	(277,952)
J. 11. J.		( = , : : •)		
At end of year	5,794,483	5,336,145	702,270	11,832,898

31 March 2017

#### 15. INVESTMENT PROPERTIES (Continued)

The directors of the Company have determined that the Group's completed investment properties are commercial properties, based on the nature, characteristics and risks of each property. The Group's completed investment properties and certain investment properties under construction were revalued on 31 March 2017 based on valuations performed by Savills Valuation and Professional Services Limited, independent professionally qualified valuers, at an aggregate value of HK\$11,745,418,000. Each year, the Group's management decides to appoint which external valuer to be responsible for the external valuations of the Group's properties. Selection criteria include market knowledge, reputation, independence and whether professional standards are maintained. The Group's management has discussions with the valuers on the valuation assumptions and valuation results twice a year when the valuation is performed for the interim and annual financial reporting.

Certain completed investment properties are leased to third parties under operating leases, further summary details of which are included in note 33(a) to the financial statements.

Investment properties under construction included interest expense of HK\$83,664,000 (2016: HK\$78,590,000) that was incurred and capitalised during the year.

Investment properties under construction are measured at cost until such time as fair value can be determined reliably or construction is completed. Based on the construction progress and the percentage of rentable area that has been pre-leased, the Group has concluded that the fair value of these investment properties under construction cannot be measured reliably due to the construction and letting risks and they were therefore measured at cost in the consolidated statement of financial position.

At 31 March 2017, the Group's investment properties with an aggregate carrying value of HK\$12,455,684,000 (2016: HK\$11,788,698,000) were pledged to secure the banking facilities granted to the Group as detailed in note 23(a)(i) to the financial statements. In addition, certain of the Group's bank loans are secured by assignments of rental income from the leases of the Group's investment properties as detailed in note 23(a)(iv) to the financial statements.

#### 15. INVESTMENT PROPERTIES (Continued)

Based on the property ownership certificates, a portion of the completed investment properties with a total gross floor area of approximately 3,023 sq.m. is designated as non-market commodity housing which is not freely transferable in the market. As at 31 March 2017, the carrying amount of such portion was HK\$96,591,000 (2016: HK\$101,205,000).

Further particulars of the Group's investment properties are included in "Particulars of Properties" on pages 130 to 134.

#### Fair value hierarchy

The following table illustrates the fair value measurement hierarchy of the Group's completed investment properties and certain investment properties under construction at fair value:

	Quoted			
	prices in active markets (Level 1)	Significant observable inputs (Level 2)	Significant unobservable inputs (Level 3)	Total
	HK\$'000	HK\$'000	HK\$'000	HK\$'000
Recurring fair value measurement for: Commercial properties			11,745,418	11,745,418
			asurement as at 2016 using	
	Quoted	o i maion		
	prices in active markets	Significant observable inputs	Significant unobservable inputs	
	(Level 1) HK\$'000	(Level 2) HK\$'000	(Level 3) <i>HK</i> \$'000	Total <i>HK\$'000</i>
Recurring fair value measurement for:				
Commercial properties			11,130,628	11,130,628

31 March 2017

#### 15. INVESTMENT PROPERTIES (Continued)

#### Fair value hierarchy (Continued)

During the year, there were no transfers of fair value measurements between Level 1 and Level 2 and no transfers into or out of Level 3 (2016: Nil).

Reconciliation of fair value measurements categorised within Level 3 of the fair value hierarchy:

	HK\$'000
Carrying amount at 1 April 2015	10,291,200
Additions	501,064
Net gains from fair value adjustments	616,316
Exchange realignment	(277,952)
Carrying amount at 31 March 2016 and 1 April 2016	11,130,628
Additions	299,729
Acquisition of subsidiaries	227,683
Disposals	(61,078)
Net gains from fair value adjustments	645,452
Exchange realignment	(496,996)
Carrying amount at 31 March 2017	11,745,418

#### 15. INVESTMENT PROPERTIES (Continued)

#### Fair value hierarchy (Continued)

Below is a summary of the valuation techniques used and the key inputs to the valuation of completed investment properties and investment properties under construction at fair value:

	Valuation techniques Significant unobservable inputs		Range		
Commercial properties			2017	2016	
Completed	Income capitalisation	Estimated rental value			
	approach	per sq.ft. and per month (HK\$)	23 to 155	21 to 153	
		per sq.m. and per month (RMB)	52 to 417	60 to 400	
		Capitalisation rate	3.1% to 6.5%	3.1% to 6.5%	
	Direct comparison	Unit price (HK\$/unit)	1,100,000 to 2,300,000	790,000 to 1,950,000	
	approach	Unit price (RMB/unit)	80,000 to 460,000	80,000 to 440,000	
		Price per sq.ft. (HK\$)	9,400 to 11,600	8,600 to 11,000	
	Discounted cash	Room tariff (RMB)	460	460	
	flow approach	Occupancy rate	70%	72%	
		Stabilised growth rate	3%	3%	
		Terminal capitalisation rate	5.5%	5.5%	
		Discount rate	8.5%	8.5%	
Under construction	Direct comparison	Interest rate	4.35%	4.35%	
	approach and	Estimated cost to completion			
	discounted cash	per sq.m. (RMB)	1,310	1,586	
	flow approach	Developer's profit margin	3%	7%	

Annual Report 2016/17 97

31 March 2017

#### 15. INVESTMENT PROPERTIES (Continued)

Fair value hierarchy (Continued)

Income capitalisation approach

Under the income capitalisation approach, fair value is estimated on the basis of capitalisation of existing rental income and reversionary market rental income.

The market rentals of the investment properties are assessed and capitalised at market yield expected by investors for this type of properties. The market rents are assessed by reference to the rentals achieved in the investment properties as well as other lettings of similar properties in the neighbourhood. The market yield, which is the capitalisation rate adopted, is made by reference to the yields derived from analysing the sales transactions of similar properties and adjusted to take account of the valuers' knowledge of the market expectation from property investors to reflect factors specific to the Group's investment properties.

The key inputs were the market rent and the market yield, which a significant increase/decrease in the market rent in isolation would result in a significant increase/decrease in the fair value of the investment properties and a significant increase/decrease in the market yield in isolation would result in a significant decrease/increase in the fair value of the investment properties.

Direct comparison approach

Under the market approach, fair value is estimated by the direct comparison method on the assumption of the sale of the property interest with the benefit of vacant possession and by making reference to comparable sales transactions as available in the market.

The valuation takes into account the characteristics of the investment properties, which include the location, size, shape, view, floor level, year of completion and other factors collectively, to arrive at the market price per unit.

The key input was the market price per unit, which a significant increase/decrease in the market price would result in a significant increase/decrease in the fair value of the investment properties.

#### 15. INVESTMENT PROPERTIES (Continued)

Fair value hierarchy (Continued)

Discounted cash flow approach

Under the discounted cash flow method, fair value is estimated using assumptions regarding the benefits and liabilities of ownership over the asset's life including an exit or terminal value. This method involves the projection of a series of cash flows on a property interest. A market-derived discount rate is applied to the projected cash flow in order to establish the present value of the income stream associated with the asset. The exit yield is normally separately determined and differs from the discount rate.

The duration of the cash flows and the specific timing of inflows and outflows are determined by events such as rent reviews, lease renewal and related reletting, redevelopment or refurbishment. The appropriate duration is driven by market behaviour that is a characteristic of the class of property. The periodic cash flow is estimated as gross income less vacancy, non-recoverable expenses, collection losses, lease incentives, maintenance costs, agent and commission costs and other operating and management expenses. The series of periodic net operating income, along with an estimate of the terminal value anticipated at the end of the projection period, is then discounted.

The key inputs were the room tariff, the occupancy rate, the terminal capitalisation rate, the discount rate, the interest rate, the estimated cost to completion, the developer's profit margin and the stabilised growth rate, which a significant increase/decrease in the room tariff, the occupancy rate, developer's profit margin and the growth rate in isolation would result in a significant increase/decrease in the fair value of the investment properties. A significant increase/ decrease in the terminal capitalisation rate, the discount rate, the interest rate and the estimated cost of completion in isolation would result in a significant decrease/increase in the fair value of the investment properties.

Annual Report 2016/17 99

31 March 2017

#### 16. INVESTMENT IN A JOINT VENTURE

	2017	2016
	HK\$'000	HK\$'000
Share of net assets	199	199

The investment in a joint venture is indirectly held by the Company.

Particulars of the Group's joint venture are as follows:

		Place of	Per	centage of		
	Particulars of	incorporation	Ownership	Voting	Profit	Principal
Name	issued share capital	and business	interest	power	sharing	activity
Two City Hall Place Limited*	Common share capital of	Canada	50	50	50	Dormant
	CAD100					

Not audited by Ernst & Young, Hong Kong or another member firm of the Ernst & Young global network

The following table illustrates the financial information of the Group's joint venture that is not material:

	2017 HK\$'000	2016 <i>HK</i> \$'000
Share of the joint venture's profit for the year	_	_
Share of the joint venture's other comprehensive income	_	-
Share of the joint venture's total comprehensive income Carrying amount of the Group's investment	-	-
in the joint venture	199	199

#### 17. INVESTMENT IN AN ASSOCIATE/DUE TO AN ASSOCIATE

	2017	2016
	HK\$'000	HK\$'000
Goodwill on acquisition	18,374	18,374
Share of net assets	338,602	346,390
	356,976	364,764
	<del></del>	
Due to an associate	31,740	37,490

Particulars of the associate, which is held indirectly through a wholly-owned subsidiary of the Company, are as follows:

Nama	Particulars of	Place of incorporation and business	Percentage of ownership interest attributable to	Dringing activity
Name	issued share capital	and business	the Group	Principal activity
Chinney Trading Company Limited	HK\$615,425,000	Hong Kong	20	Property development

The following table illustrates the financial information of the Group's associate that is not material:

	2017 HK\$'000	2016 <i>HK</i> \$'000
Share of the associate's loss for the year	(601)	(223)
Share of the associate's other comprehensive loss	(7,187)	(4,742)
Share of the associate's total comprehensive loss	(7,788)	(4,965)
Carrying amount of the Group's investment in the associate	356,976	364,764

The amount due to the associate is unsecured, interest-free and has no fixed terms of repayment.

31 March 2017

# 18. PROPERTIES HELD FOR SALE UNDER DEVELOPMENT AND COMPLETED PROPERTIES HELD FOR SALE

	2017	2016
	HK\$'000	HK\$'000
Completed properties held for sale	836,845	1,244,366
Properties held for sale under development	1,386,960	1,821,584
	2,223,805	3,065,950
	0017	0010
	2017	2016
	HK\$'000	HK\$'000
Properties held for sale under development		
<ul><li>expected to be recovered:</li></ul>		
Within one year	610,545	604,403
After one year	426,195	364,193
<ul> <li>pending construction expected to be recovered</li> </ul>		
After one year	350,220	852,988
	1,386,960	1,821,584
	,,,,,,,,,,,,,,,,,,,,,,,,,,,,,,,,,,,,,,,	

Properties held for sale under development and completed properties held for sale included interest expense of HK\$15,590,000 (2016: HK\$28,498,000) that was incurred and capitalised during the year prior to the completion of the development of the properties.

Certain of the Group's properties held for sale under development and completed properties held for sale with an aggregate carrying value of HK\$114,837,000 (2016: HK\$488,934,000) at the end of the reporting period were pledged to secure the banking facilities granted to the Group as detailed in note 23(a)(ii) to the financial statements.

# 18. PROPERTIES HELD FOR SALE UNDER DEVELOPMENT AND COMPLETED PROPERTIES HELD FOR SALE (Continued)

The Group is subject to a risk that certain land relating to the properties held for sale under development situated in the PRC, with a carrying amount of HK\$456,776,000 (2016: HK\$319,018,000) at the end of the reporting period, could be appropriated by the relevant government authorities in the PRC as a result of the non-compliance with the requirement to complete the construction works on the land in prior years. In the opinion of the directors, the chance that the land administration bureau will appropriate the property without paying compensation is remote because the Group had fully paid the land premium in prior years and was granted approval from the relevant government authorities for the modification and application for extension of several Construction Works Planning Permits and Construction Works Commencement Permits, and the construction works on the land have already commenced. In addition, construction of certain property units of a different phase of the above development project was completed and those property units were delivered to purchasers from the financial year 2012/13.

Further particulars of the Group's properties held for sale under development and completed properties held for sale are included in "Particulars of Properties" on pages 130 to 134.

31 March 2017

#### 19. TRADE RECEIVABLES

An aged analysis of the trade receivables as at the end of the reporting period, based on the invoice/contract date, is as follows:

	2017	2016
	HK\$'000	HK\$'000
Within 30 days	2,149	1,802
31 to 60 days	1,769	1,240
61 to 90 days	1,189	851
Over 90 days	14,787	10,126
	19,894	14,019

Monthly rent in respect of leased properties is payable in advance by the tenants pursuant to the terms of the tenancy agreements. The balance of the consideration in respect of sold properties is payable by the purchasers pursuant to the terms of the sale and purchase agreements. Overdue trade debts are closely monitored by management and are provided for in full in cases of non-recoverability. In view of the aforementioned and the fact that the Group's trade receivables relate to a large number of diversified customers, there is no significant concentration of credit risk. The Group does not hold any collateral or other credit enhancements over its trade receivable balances. Trade receivables are non-interest-bearing.

The carrying amounts of the trade receivables approximate to their fair values.

The aged analysis of the trade receivables that are not considered to be impaired is as follows:

	2017	2016
	HK\$'000	HK\$'000
Neither past due nor impaired	_	_
Within 30 days past due	2,149	1,802
31 to 90 days past due	2,958	2,091
Over 90 days past due	14,787	10,126
	19,894	14,019

Receivables that were past due but not impaired relate to a number of customers that have a good track record with the Group. Based on past experience, the directors of the Company are of the opinion that no provision for impairment is necessary in respect of these balances as there has not been a significant change in credit quality and the balances are still considered to be fully recoverable.

#### 20. PREPAYMENTS, DEPOSITS AND OTHER RECEIVABLES

	2017	2016
	HK\$'000	HK\$'000
Prepayments	127,304	145,105
Deposits	8,097	13,959
Other receivables	66,291	49,925
Impairment	(10,524)	(10,524)
	191,168	198,465

None of the deposits is either past due or impaired. The provision for impairment relates to other receivables.

Included in the above provision for impairment of other receivables is a provision for an impaired other receivable of HK\$10,524,000 (2016: HK\$10,524,000) with a carrying amount before provision of HK\$10,524,000 (2016: HK\$10,524,000) whose receivable was considered by the directors to be irrecoverable. The Group does not hold any collateral or other credit enhancements over this balance.

The remaining balance of other receivables that were neither past due nor impaired relate to a large number of independent parties for whom there was no recent history of default.

#### 21. CASH AND BANK BALANCES AND PLEDGED DEPOSITS

		2017	2016
	Note	HK\$'000	HK\$'000
Cash and bank balances		1,925,160	1,646,087
Time deposits	_	343,410	194,787
		2,268,570	1,840,874
Less: Pledged time deposits:			
Pledged for short term bank loans	23(a)(vi)	<u>_</u>	(142,207)
		2,268,570	1,698,667

31 March 2017

#### 21. CASH AND BANK BALANCES AND PLEDGED DEPOSITS (Continued)

Included in cash and bank balances are restricted bank deposits of HK\$750,470,000 (2016: HK\$623,039,000) which can only be applied in the designated property development projects prior to their completion of construction.

At the end of the reporting period, the cash and bank balances including time deposits of the Group denominated in RMB amounted to HK\$1,714,625,000 (2016: HK\$1,403,255,000). The RMB is not freely convertible into other currencies, however, under Mainland China's Foreign Exchange Control Regulations and Administration of Settlement, Sale and Payment of Foreign Exchange Regulations, the Group is permitted to exchange RMB for other currencies through banks authorised to conduct foreign exchange business.

Cash at banks earns interest at floating rates based on daily bank deposit rates. Short term time deposits are made for varying periods of between three months and six months depending on the immediate cash requirements of the Group, and earn interest at the respective short term time deposit rates. The bank balances and pledged deposits are deposited with creditworthy banks with no recent history of default.

#### 22. TRADE PAYABLES AND ACCRUED LIABILITIES

Included in the trade payables and accrued liabilities are trade payables of HK\$25,174,000 (2016: HK\$70,252,000). An aged analysis of the trade payables as at the end of the reporting period, based on the invoice date, is as follows:

	2017	2016
	HK\$'000	HK\$'000
Within 30 days	25,174	70,252

The trade payables are non-interest-bearing and are normally settled on 30-day terms.

#### 23. INTEREST-BEARING BANK BORROWINGS

	2017		2016			
	Effective			Effective		
	annual			annual		
	interest			interest		
	rate (%)	Maturity	HK\$'000	rate (%)	Maturity	HK\$'000
Current						
		2017-2018			2016-2017	
Bank loans – unsecured	3.0-4.2	or on demand	167,000	2.8-4.0	or on demand	87,000
		2017-2018			2016-2017	
Bank loans - secured	1.7-5.8	or on demand	1,486,208	1.5-5.8	or on demand	2,807,804
			1 050 000			0.004.004
			1,653,208			2,894,804
Non-current						
Bank loan - unsecured	4.2	2018-2019	760,000	4.0	2017-2019	920,000
Bank loans – secured	2.3-5.8	2018-2026	2,996,324	2.0-5.8	2017-2024	2,005,285
			3,756,324			2,925,285
			5,409,532			5,820,089
					2017	2016
				н	K\$'000	HK\$'000
				7	,	
Analysed into:						
Bank loans repayable:						
Within one year or on o	demand			1,6	53,208	2,894,804
In the second year					93,505	1,249,408
In the third to fifth year	s, inclusive	)		9	11,324	1,659,432
Beyond five years					51,495	16,445
				5.40	09,532	5,820,089
						3,020,009

31 March 2017

### 23. INTEREST-BEARING BANK BORROWINGS (Continued)

Notes:

- (a) Certain of the Group's bank loans are secured by:
  - (i) mortgages over certain of the Group's investment properties, which had an aggregate carrying value at the end of the reporting period of HK\$12,455,684,000 (2016: HK\$11,788,698,000);
  - (ii) mortgages over certain of the Group's properties held for sale under development and completed properties held for sale, which had an aggregate carrying value at the end of the reporting period of HK\$114,837,000 (2016: HK\$488,934,000);
  - (iii) mortgages over certain of the Group's buildings, which had an aggregate carrying value at the end of the reporting period of approximately HK\$55,701,000 (2016: Nil);
  - (iv) assignments of rental income from the leases of certain of the Group's investment properties;
  - (v) charge over the shares of certain subsidiaries of the Group; and
  - (vi) the pledge of certain of the Group's time deposits amounting to Nil (2016: HK\$142,207,000).
- (b) Irrevocable and unconditional guarantees have been given by the Company in respect of bank borrowings of certain subsidiaries. In addition, the Company has subordinated its loans to certain subsidiaries in favour of the relevant lending banks.
- (c) Except for certain bank loans denominated in RMB equivalent to HK\$1,373,698,000 (2016: HK\$1,553,861,000), all bank borrowings at the end of the reporting period were denominated in Hong Kong dollars.

As further explained in note 38 to the financial statements, the Group's interest-bearing bank borrowings in the amount of HK\$148,000,000 (2016: HK\$163,005,000) containing a repayment on demand clause have been classified as current liabilities. For the purpose of the above analysis, the loans are included within current interest-bearing bank borrowings and analysed into bank loans repayable within one year or on demand.

Based on the maturity terms of the loans, the amounts repayable in respect of the loans are: HK\$1,505,208,000 (2016: HK\$2,731,799,000) within one year or on demand; HK\$2,805,505,000 (2016: HK\$1,264,413,000) in the second year; HK\$951,324,000 (2016: HK\$1,697,432,000) in the third to fifth years, inclusive; and HK\$147,495,000 (2016: HK\$126,445,000) beyond five years.

All bank loans of the Group bear interest at floating rates.

The carrying amounts of the Group's current and non-current bank borrowings approximate to their fair values.

### 24. DEFERRED TAX

The movements in deferred tax liabilities during the year are as follows:

		2017	
	Depreciation		
	allowance in excess of related	Revaluation of investment	
	depreciation	properties	Total
	HK\$'000	HK\$'000	HK\$'000
	777,000		11114 000
At 1 April 2016	12,677	1,232,428	1,245,105
Deferred tax charged to the statement of			
profit or loss during the year (note 10)	3,238	123,877	127,115
Acquisition of assets through acquisition			
of subsidiaries (note 28)	-	26,562	26,562
Exchange realignment		(70,388)	(70,388)
At 31 March 2017	15,915	1,312,479	1,328,394
		2016	
	Depreciation		
	allowance in	Revaluation	
	excess of related	of investment	
	depreciation	properties	Total
	HK\$'000	HK\$'000	HK\$'000
At 1 April 2015	8,967	1,077,840	1,086,807
Deferred tax charged to the statement of			
profit or loss during the year (note 10)	3,710	193,470	197,180
Exchange realignment		(38,882)	(38,882)
At 31 March 2016	12,677	1,232,428	1,245,105

31 March 2017

### 24. DEFERRED TAX (Continued)

At the end of the reporting period, the Group had unrecognised deductible temporary differences of HK\$948,000 (2016: HK\$743,000) and unrecognised tax losses of HK\$1,406,155,000 (2016: HK\$1,361,916,000) available to offset against future taxable profits. The deductible temporary differences and tax losses have not been recognised, as in the opinion of the directors, it is uncertain that there will be sufficient future taxable profits available against the utilisation of these temporary differences and tax losses.

At 31 March 2017, no deferred tax has been recognised for withholding taxes that would be payable on the unremitted earnings that are subject to withholding taxes of the Group's subsidiaries established in Mainland China and in Canada. In the opinion of the directors, it is not probable that these subsidiaries will distribute such earnings in the foreseeable future. The aggregate amount of temporary differences associated with investments in subsidiaries in Mainland China and Canada for which deferred tax liabilities have not been recognised totalled HK\$896,029,000 at 31 March 2017 (2016: HK\$492,782,000).

There are no income tax consequences attaching to the payment of dividends by the Company to its shareholders.

### 25. SHARE CAPITAL

	2017	2016
	HK\$'000	HK\$'000
Issued and fully paid:		
720,429,301 (2016: 720,429,301) ordinary shares	1,519,301	1,519,301

### 26. RESERVES

The amounts of the Group's reserves and the movements therein for the current and prior years are presented in the consolidated statement of changes in equity of the financial statements.

### 27. PARTLY-OWNED SUBSIDIARY WITH A MATERIAL NON-CONTROLLING INTEREST

Details of the Group's subsidiary that has a material non-controlling interest are set out below:

	2017	2016
Percentage of equity interest held by non-controlling interest:		
Guangzhou Honkwok Fuqiang Land Development Ltd.	40%	40%
	2017	2016
	HK\$'000	HK\$'000
Profit for the year allocated to non-controlling interest: Guangzhou Honkwok Fuqiang Land Development Ltd.	115,914	69,152
Accumulated balances of non-controlling interest at the reporting dates: Guangzhou Honkwok Fugiang Land Development Ltd.	344,848	241,432

31 March 2017

### 27. PARTLY-OWNED SUBSIDIARY WITH A MATERIAL NON-CONTROLLING INTEREST (Continued)

The following tables illustrate the summarised financial information of the above subsidiary. The amounts disclosed are before any inter-company eliminations:

Guangzhou Honkwok Fuqiang Land Development Ltd.

	2017	2016
	HK\$'000	HK\$'000
Revenue	781,252	1,163,048
Total expenses	(491,466)	(990,168)
Profit for the year	289,786	172,880
Total comprehensive income for the year	258,536	158,262
Current assets	3,137,395	2,677,869
Non-current assets	3,137,393	688
Current liabilities	(2,116,634)	(1,776,180)
Non-current liabilities	(159,091)	(298,795)
Net cash flows from operating activities	430,217	772,360
Net cash flows from investing activities	3,814	3,013
Net cash flows used in financing activities	(132,077)	(57,952)
Net increase in cash and cash equivalents	301,954	717,421

### 28. ACQUISITION OF ASSETS THROUGH ACQUISITION OF SUBSIDIARIES

On 9 May 2016, a wholly-owned subsidiary of the Company acquired 100% equity interests and the assignment of related shareholders' loan of HK\$9,360,000 of Right Colour Limited ("Right Colour") and Network Success Limited ("Network Success") from a related party and an independent third party, respectively, at a total consideration of HK\$137,590,000.

Right Colour and Network Success are investment holding companies incorporated in the British Virgin Islands. They hold 100% equity interest in Right Cheer Limited ("Right Cheer"), which directly holds the entire equity interest of Guangzhou Jian Zhao Land Investment Co., Ltd. ("Jian Zhao"). The principal asset of Jian Zhao is a completed 15-storey commercial and office building situated in Guangzhou.

The above transactions were accounted for as purchase of assets and liabilities rather than as business combination because the acquired entities and assets did not constitute the carrying on of a business. The net outflow of cash and cash equivalents from the acquisitions has been reflected in the consolidated statement of cash flows as part of the cash flow movement of the individual assets and liabilities acquired.

The net assets acquired in the above acquisitions are as follows:

		2017
	Notes	HK\$'000
Property, plant and equipment	14	1,348
Investment property	15	227,683
Prepayments, deposits and other receivables		4,480
Cash and bank balances		1,135
Due to shareholders		(9,360)
Trade payables and accrued liabilities		(4,092)
Interest-bearing bank borrowings		(56,438)
Deferred tax liabilities	24 _	(26,562)
		138,194
Assignment of shareholders' loan	-	9,360
	-	147,554
Satisfied by:		
Cash		137,590
Tax provision	_	9,964
	_	147,554

31 March 2017

29.

### 28. ACQUISITION OF ASSETS THROUGH ACQUISITION OF SUBSIDIARIES (Continued)

An analysis of the net outflow of cash and cash equivalents in respect of the acquisition of subsidiaries is as follows:

			2017
			HK\$'000
Cash consideration			(137,590)
Cash and bank balances acquired		_	1,135
Net outflow of cash and cash equivalents in res	pect of		
the acquisition of subsidiaries		=	(136,455)
DISPOSAL OF A SUBSIDIARY			
		2017	2016
	Note	HK\$'000	HK\$'000
Net assets disposed of:			
Properties held for sale		_	3,100
Due to the immediate holding company	-	<u>-</u> -	(1,845)
		-	1,255
Assignment of a shareholder's loan		_	1,845
Tax provision		_	2,982
Gain on disposal of a subsidiary	7 _		7,360

13,442

13,442

Satisfied by: Cash

### 29. DISPOSAL OF A SUBSIDIARY (Continued)

An analysis of the net inflow of cash and cash equivalents in respect of the disposal of a subsidiary is as follows:

2017	2016
HK\$'000	HK\$'000
_	13,442
_	_
_	13,442

### 30. NOTE TO THE CONSOLIDATED STATEMENT OF CASH FLOWS

### Major non-cash transactions

In the prior year, certain additions of properties held for sale under development and completed properties held for sale of HK\$426,065,000 were not paid at the end of the reporting period and were recorded as accrued liabilities.

### 31. CONTINGENT LIABILITIES

(a) At the end of the reporting period, contingent liabilities not provided for in the financial statements were as follows:

	2017	2016
	HK\$'000	HK\$'000
Guarantee given to a bank in connection		
with the facility granted to an associate	36,000	40,000

As at 31 March 2017, the banking facility guaranteed by the Group to an associate was utilised to the extent of HK\$36,000,000 (2016: HK\$40,000,000).

31 March 2017

### 31. CONTINGENT LIABILITIES (Continued)

(b) As at 31 March 2017, the Group has given guarantees of HK\$2,145,000,000 (2016: HK\$1,119,000,000) to banks for housing loans extended by the banks to the purchasers of the Group's properties for a period from the date the loans are granted to the purchasers up to the date of issuance of property ownership certificates to the purchasers.

The fair value of the guarantees is not significant and the directors of the Company consider that, in case of default in payments by the purchasers, the net realisable value of the related properties will be sufficient to cover the repayment of the outstanding mortgage principals together with the accrued interest and penalties and therefore no provision has been made in the financial statements for the years ended 31 March 2017 and 2016 for the guarantees.

### 32. PLEDGE OF ASSETS

Details of the Group's bank loans, which are secured by the assets of the Group, are included in note 23 to the financial statements.

### 33. OPERATING LEASE ARRANGEMENTS

### (a) As lessor

The Group leases certain of its investment properties (note 15 to the financial statements) under operating lease arrangements, with leases negotiated for terms ranging from one to twenty-two years. The terms of the leases generally also require the tenants to pay security deposits and provide for periodic rent adjustments according to the then prevailing market conditions.

At 31 March 2017, the Group had total future minimum lease receivables under non-cancellable operating leases with its tenants falling due as follows:

	2017	2016
	HK\$'000	HK\$'000
Within one year	109,028	136,037
In the second to fifth years, inclusive	182,977	209,867
After five years	279,333	321,538
	571,338	667,442

Certain of the Group's bank loans are secured by assignments of rental income from the leases of the Group's properties as detailed in note 23(a)(iv) to the financial statements.

### 33. OPERATING LEASE ARRANGEMENTS (Continued)

### (b) As lessee

The Group leases its properties under operating lease arrangements. Leases for properties are negotiated for terms ranging from one to five years.

At 31 March 2017, the Group had total future minimum lease payments under non-cancellable operating leases falling due as follows:

	2017	2016
	HK\$'000	HK\$'000
Within one year	17,505	22,142
In the second to fifth years, inclusive	3,722	20,298
	21,227	42,440

### 34. CAPITAL COMMITMENTS

In addition to the operating lease commitments detailed in note 33(b) above, the Group had the following capital commitments at the end of the reporting period:

	2017	2016
	HK\$'000	HK\$'000
Contracted, but not provided for:		
Property development expenditure	298,529	202,650

31 March 2017

#### 35. RELATED PARTY TRANSACTIONS

(a) In addition to those transactions disclosed elsewhere in these financial statements, the Group had the following material related party transactions during the year:

		2017	2016
	Notes	HK\$'000	HK\$'000
Management fees paid to the			
immediate holding company	(i)	12,000	10,000
Purchase of a property from			
a related company	(ii)	68,795	_

#### Notes:

- (i) The management fees were charged based on the underlying costs incurred by the immediate holding company in which James Sai-Wing Wong, a director of the Company, has beneficial interest.
- (ii) On 9 May 2016, True Light Enterprises Limited ("True Light"), an indirect wholly-owned subsidiary of the Company, entered into a sale and purchase agreement with Rich Fate Limited ("Rich Fate"), pursuant to which True Light conditionally agreed to acquire and Rich Fate conditionally agreed to sell the entire issued share capital of Right Colour and the assignment of a related shareholder's loan to True Light for an aggregate cash consideration of HK\$68,795,000, net of PRC tax which Rich Fate was required to pay in connection with the sale of the entire issued share capital of Right Colour. Right Colour indirectly holds 50% interest in an investment property in Guangzhou, PRC. As Rich Fate was beneficially owned by James Sai-Wing Wong, Chairman and substantial shareholder of the Company, the related transaction constituted a connected transaction of the Company under the Listing Rules and the approval of the independent shareholders had been obtained at the extraordinary general meeting held on 6 July 2016. The above transaction was completed on 12 July 2016.

### (b) Outstanding balances with related parties

The Group has an outstanding balance with an associate as at the end of the reporting period. Particulars of the terms of the balance with the associate are set out in note 17 to the financial statements.

#### (c) Compensation of key management personnel of the Group

	2017	2016
	HK\$'000	HK\$'000
Short term employee benefits	35,884	30,885
Post-employment benefits	1,037	1,024
	36,921	31,909

Further details of directors' emoluments are included in note 8 to the financial statements.

### 35. RELATED PARTY TRANSACTIONS (Continued)

### (d) Connected transactions

On 20 September 2016, Chinney Investments, the Company, Chinney Alliance Group Limited ("Chinney Alliance") and Chinney Kin Wing Holdings Limited ("Chinney Kin Wing") jointly announced that a wholly-owned subsidiary of the Company conditionally agreed to engage and a wholly-owned subsidiary of Chinney Kin Wing conditionally agreed to carry out foundation construction works on the vacant site at K.C.T.L 495, Kin Chuen Street, Kwai Chung, New Territories, Hong Kong for a contract sum of HK\$210,000,000. James Sai-Wing Wong is the controlling shareholder of each of Chinney Investments, the Company, Chinney Alliance and Chinney Kin Wing and thus, the above companies are connected persons to one another under the Listing Rules. The related transactions constituted a connected transaction of each of the above companies under the Listing Rules and the approval of the respective independent shareholders had been obtained at the respective extraordinary/special general meetings held on 7 November 2016.

#### 36. FINANCIAL INSTRUMENTS BY CATEGORY

The carrying amounts of each category of financial instruments as at the end of the reporting period are as follows:

### Financial assets

	Loans and receivables		
	2017		
	HK\$'000	HK\$'000	
Trade receivables	19,894	14,019	
Financial assets included in prepayments, deposits			
and other receivables	63,864	53,360	
Pledged deposits	_	142,207	
Cash and bank balances	2,268,570	1,698,667	
	2,352,328	1,908,253	

31 March 2017

### 36. FINANCIAL INSTRUMENTS BY CATEGORY (Continued)

#### Financial liabilities

	Financial liabilities at amortised cost		
	<b>2017</b> 2		
	HK\$'000	HK\$'000	
Financial liabilities included in trade payables and accrued liabilities Interest-bearing bank borrowings Financial liabilities included in customer deposits Due to an associate	621,036 5,409,532 25,060 31,740	528,004 5,820,089 23,728 37,490	
	6,087,368	6,409,311	

#### 37. FAIR VALUES OF FINANCIAL INSTRUMENTS

Management has assessed that the fair values of cash and bank balances, pledged deposits, trade receivables, financial assets included in prepayments, deposits and other receivables, financial liabilities included in customer deposit, trade payables and accrued liabilities, the current portion of interest-bearing bank borrowings and a balance with an associate approximate to their carrying amounts largely due to the short term maturities of these instruments.

The fair values of the financial assets and liabilities are included at the amount at which the instrument could be exchanged in a current transaction between willing parties, other than in a forced or liquidation sale. The following methods and assumptions were used to estimate the fair values:

The fair values of the non-current portion of interest-bearing bank borrowings have been calculated by discounting the expected future cash flows using rates currently available for instruments with similar terms, credit risk and remaining maturities. The Group's own non-performance risk for interest-bearing bank borrowings as at 31 March 2017 was assessed to be insignificant.

### 37. FAIR VALUES OF FINANCIAL INSTRUMENTS (Continued)

#### Fair value hierarchy

The Group did not have any financial assets measured at fair value as at 31 March 2017 and 31 March 2016.

The Group did not have any financial liabilities measured at fair value as at 31 March 2017 and 31 March 2016. As at 31 March 2017, the Group's financial liabilities not measured at fair value but for which fair values were disclosed included interest-bearing bank borrowings (non-current portion) of HK\$3,756,324,000 (2016: HK\$2,925,285,000). The fair values of these financial liabilities disclosed were measured based on valuation techniques for which all inputs which have a significant effect on the recorded fair value are unobservable (Level 3).

During the year, there were no transfers of fair value measurements between Level 1 and Level 2 and no transfers into or out of Level 3 for both financial assets and financial liabilities of the Group (2016: Nil).

#### 38. FINANCIAL RISK MANAGEMENT OBJECTIVES AND POLICIES

The Group's principal financial instruments comprise interest-bearing bank borrowings and cash and bank balances. The main purpose of these financial instruments is to raise finance for the Group's operations. The Group has various other financial assets and liabilities such as trade receivables and trade payables, which arise directly from its operations.

It is, and has been throughout the year under review, the Group's policy that no trading in financial instruments shall be undertaken.

The main risks arising from the Group's financial instruments are foreign currency risk, interest rate risk, credit risk and liquidity risk. Management reviews and agrees policies for managing each of these risks and they are summarised below.

### Foreign currency risk

The Group has transactional currency exposures. These exposures arise from revenue or expenses by operating units in currencies other than the units' functional currencies. The Group's monetary assets, financing and transactions are principally denominated in RMB and HK\$. The Group is exposed to the foreign exchange risk arising from changes in the exchange rate of HK\$ against RMB. At present, the Group does not intend to seek to hedge its exposure to foreign exchange fluctuations. However, the Group will constantly review the economic situation and its foreign exchange risk profile, and will consider appropriate hedging measures in future as may be necessary.

Annual Report 2016/17 121

31 March 2017

### 38. FINANCIAL RISK MANAGEMENT OBJECTIVES AND POLICIES (Continued)

### Foreign currency risk (Continued)

The following table demonstrates the sensitivity to a reasonably possible change in the RMB exchange rates at the end of the reporting period with all other variables held constant, of the Group's profit after tax and the Group's equity (due to changes in the fair value of monetary assets and liabilities).

		Increase/
		(decrease)
		in profit
	Change in	after tax
	exchange rate	and equity
	%	HK\$'000
2017		
If the Hong Kong dollar weakens against RMB	5	(221)
If the Hong Kong dollar strengthens against RMB	5	221
2016		
If the Hong Kong dollar weakens against RMB	5	(4,240)
If the Hong Kong dollar strengthens against RMB	5	4,240

#### Interest rate risk

The Group's exposure to the risk of changes in market interest rates relates primarily to the Group's long term debt obligations with floating interest rates. The interest rates and terms of repayment of the Group's borrowings are disclosed in note 23 to the financial statements. The Group's policy is to obtain the most favourable interest rates available for its borrowings. Management monitors interest rate exposure and will consider hedging significant interest rate exposures should the need arise.

The following table demonstrates the sensitivity to a reasonably possible change in interest rates at the end of the reporting period, with all other variables held constant, of the Group's profit after tax and the Group's equity (through the impact on floating rate borrowings) and after the effect of interest being capitalised under property development projects of HK\$18,527,000 (2016: HK\$19,701,000).

### 38. FINANCIAL RISK MANAGEMENT OBJECTIVES AND POLICIES (Continued)

Interest rate risk (Continued)

	Increase/ (decrease) in basis points	Increase/ (decrease) in profit after tax and equity HK\$'000
2017		
Hong Kong dollar	100	(17,799)
RMB	50	(1,235)
Hong Kong dollar	(100)	17,799
RMB	(50)	1,235
2016		
Hong Kong dollar	100	(17,956)
RMB	50	(2,397)
Hong Kong dollar	(100)	17,956
RMB	(50)	2,397

#### Credit risk

The Group trades only with recognised and creditworthy third parties. It is the Group's policy that all customers who wish to trade on credit terms are subject to credit verification procedures. In addition, receivable balances are monitored on an ongoing basis and the Group's exposure to bad debts is not significant.

The credit risk of the Group's other financial assets, which comprise other receivables and cash and bank balances, arises from default of the counterparty, with a maximum exposure equal to the carrying amounts of these instruments.

Since the Group trades only with recognised and creditworthy third parties, there is no requirement for collateral. There are no significant concentrations of credit risk within the Group as the customer bases of the Group's trade receivables are widely dispersed in different sectors.

Further quantitative data in respect of the Group's exposure to credit risk arising from trade receivables are disclosed in note 19 to the financial statements.

31 March 2017

### 38. FINANCIAL RISK MANAGEMENT OBJECTIVES AND POLICIES (Continued)

### Liquidity risk

The Group monitors its risk to a shortage of funds using a recurring liquidity planning tool. This tool considers the maturity of both its financial instruments and financial assets (e.g., trade receivables) and projected cash flows from operations.

The Group's objective is to maintain a balance between continuity of funding and flexibility through the use of interest-bearing bank borrowings and other fund raising exercises. The Group will consistently maintain a prudent financing policy and ensure that it maintains sufficient cash and credit lines to meet its liquidity requirements. 31% (2016: 50%) of the Group's debts, which comprise interest-bearing bank borrowings, would mature in less than one year as at 31 March 2017 based on the carrying value of borrowings reflected in the financial statements. If based on the maturity dates as set out in the loan agreements, 28% (2016: 47%) of the Group's debts would mature in less than one year.

The maturity profile of the Group's financial liabilities as at the end of the reporting period, based on the contractual undiscounted payments, is as follows:

	2017					
		Less than	1 to 2	Over		
	On demand	12 months	years	2 years	Total	
	HK\$'000	HK\$'000	HK\$'000	HK\$'000	HK\$'000	
Financial liabilities included in trade	)					
payables and accrued liabilities	3,784	617,252	_	_	621,036	
Due to an associate	31,740	_	_	_	31,740	
Interest-bearing bank borrowings	322,005	1,501,682	2,883,138	1,022,990	5,729,815	
Financial liabilities included in						
customer deposits	25,060	_	_	_	25,060	
Guarantee given to a bank in						
connection with the facility						
granted to an associate	36,000	_	_	_	36,000	
Guarantees given to banks in						
respect of mortgage facilities						
granted to certain purchasers						
of the Group's properties	2,145,000	=	=	=	2,145,000	
	2,563,589	2.118.934	2.883.138	1.022.990	8.588.651	
					=======================================	

### 38. FINANCIAL RISK MANAGEMENT OBJECTIVES AND POLICIES (Continued)

Liquidity risk (Continued)

			2016		
		Less than	1 to 2	Over	
	On demand	12 months	years	2 years	Total
	HK\$'000	HK\$'000	HK\$'000	HK\$'000	HK\$'000
Financial liabilities included in trade					
payables and accrued liabilities	3,753	524,251	_	_	528,004
Due to an associate	37,490	_	_	_	37,490
Interest-bearing bank borrowings	410,178	2,662,022	1,345,374	1,757,962	6,175,536
Financial liabilities included in					
customer deposits	23,728	_	_	_	23,728
Guarantee given to a bank in					
connection with the facility					
granted to an associate	40,000	_	_	_	40,000
Guarantees given to banks in					
respect of mortgage facilities					
granted to certain purchasers					
of the Group's properties	1,119,000				1,119,000
	1,634,149	3,186,273	1,345,374	1,757,962	7,923,758

In respect of interest-bearing bank borrowings of HK\$322,005,000 (2016: HK\$410,178,000), the loan agreements contain a repayment on demand clause giving the bank the unconditional right to call in the loans at any time and therefore, for the purpose of the above maturity profile, the total amount is classified as "on demand".

Notwithstanding the above clause, the directors do not believe that the loans will be called in their entirety within 12 months, and they consider that the loans will be repaid in accordance with the maturity dates as set out in the loan agreements. This evaluation was made considering: the financial position of the Group at the date of approval of the financial statements; the Group's compliance with the loan covenants; the lack of events of default; and the fact that the Group has made all previously scheduled repayments on time.

In accordance with the terms of the loans, the contractual undiscounted payments at 31 March 2017 for the interest-bearing bank borrowings in respect of the Group are HK\$1,681,866,000 (2016: HK\$2,916,518,000) within one year, HK\$2,898,000,000 (2016: HK\$1,363,112,000) in the second year, and HK\$1,170,814,000 (2016: HK\$1,919,087,000) beyond two years.

31 March 2017

### 38. FINANCIAL RISK MANAGEMENT OBJECTIVES AND POLICIES (Continued)

### Capital management

The primary objectives of the Group's capital management are to safeguard the Group's ability to continue as a going concern and to maintain healthy capital ratios in order to support its business and maximise shareholders' value.

The Group manages its capital structure and makes adjustments to it in light of changes in economic conditions and the risk characteristics of the underlying assets. To maintain or adjust the capital structure, the Group may adjust the dividend payment to shareholders, return capital to shareholders or issue new shares. No changes were made in the objectives, policies or processes for managing capital during the years ended 31 March 2017 and 2016.

The Group monitors capital using a gearing ratio, which is net interest-bearing debt divided by the equity attributable to owners of the Company plus non-controlling interests. Net interest-bearing debt includes interest-bearing bank borrowings less cash and bank balances and pledged deposits. The gearing ratios as at the end of the reporting periods were as follows:

	2017	2016
	HK\$'000	HK\$'000
Interest bearing book berrowings	E 400 E22	E 900 000
Interest-bearing bank borrowings  Less: Cash and bank balances and pledged deposits	5,409,532 (2,268,570)	5,820,089 (1,840,874)
Net interest-bearing debt	3,140,962	3,979,215
Equity attributable to owners of the Company	7,836,925	7,812,621
Non-controlling interests	406,947	307,307
Total equity	8,243,872	8,119,928
Gearing ratio	38%	49%

### 39. STATEMENT OF FINANCIAL POSITION OF THE COMPANY

Information about the statement of financial position of the Company at the end of the reporting period is as follows:

	2017	2016
	HK\$'000	HK\$'000
NON-CURRENT ASSETS		
Property, plant and equipment	105	160
Investments in subsidiaries	1	1
Amounts due from subsidiaries	491,179	750,452
Total non-current assets	491,285	750,613
CURRENT ASSETS		
Amounts due from subsidiaries	3,169,169	3,001,565
Prepayments, deposits and other receivables	2,584	2,704
Pledged deposits	-	65,073
Cash and bank balances	20,945	108,019
Total current assets	3,192,698	3,177,361
CURRENT LIABILITIES		
Amounts due to subsidiaries	1,382,085	1,489,230
Trade payables and accrued liabilities	8,273	7,809
Interest-bearing bank borrowings	150,000	208,000
Total current liabilities	1,540,358	1,705,039
NET CURRENT ASSETS	1,652,340	1,472,322
Net assets	2,143,625	2,222,935

31 March 2017

### 39. STATEMENT OF FINANCIAL POSITION OF THE COMPANY (Continued)

	2017 HK\$'000	2016 <i>HK</i> \$'000
<b>EQUITY</b> Equity attributable to owners of the Company		
Share capital Reserves (note)	1,519,301 624,324	1,519,301 703,634
Total equity	2,143,625	2,222,935

### James Sai-Wing Wong

Herman Man-Hei Fung

Director

Director

Note:

A summary of the Company's reserves is as follows:

	Capital reserve HK\$'000	Retained profits HK\$'000	Total reserves HK\$'000
At 1 April 2015	647	701,710	702,357
Total comprehensive income for the year Final 2015 dividend declared	_ 	91,331 (90,054)	91,331 (90,054)
At 31 March 2016 and 1 April 2016	647	702,987	703,634
Total comprehensive income for the year Final 2016 dividend declared	<u></u>	10,744 (90,054)	10,744 (90,054)
At 31 March 2017	647	623,677	624,324

### 40. APPROVAL OF THE FINANCIAL STATEMENTS

The financial statements were approved and authorised for issue by the board of directors on 29 June 2017.

## FIVE YEAR FINANCIAL SUMMARY

A summary of the results and of the assets, liabilities and non-controlling interests of the Group for the last five financial years, as extracted from the published audited financial statements, is set out below.

	Year ended 31 March				
	2017	2016	2015	2014	2013
	HK\$'000	HK\$'000	HK\$'000	HK\$'000	HK\$'000
RESULTS					
REVENUE	1,574,444	1,569,505	360,698	382,237	238,370
PROFIT FOR THE YEAR	700,779	529,238	1,890,570	437,533	401,262
D (1) 11 11 11					
Profit attributable to:  Owners of the Company	584,879	460,100	1,898,184	436,782	401,863
Non-controlling interests	115,900	69,138	(7,614)	751	(601)
3	,				
	700,779	529,238	1,890,570	437,533	401,262
			As at 31 March		
	2017	2016	2015	2014	2013
	HK\$'000	HK\$'000	HK\$'000	HK\$'000	HK\$'000
ASSETS, LIABILITIES AND NON-CONTROLLING INTERESTS					
TOTAL ASSETS	18,085,797	17,359,427	15,531,261	11,141,759	9,298,865
TOTAL LIABILITIES	(9,841,925)	(9,239,499)	(7,566,626)	(4,965,159)	(4,123,553)
NET ASSETS	8,243,872	8,119,928	7,964,635	6,176,600	5,175,312
NON-CONTROLLING INTERESTS	(406,947)	(307,307)	(246,440)	(254,054)	(253,279)
SHAREHOLDERS' FUNDS	7,836,925	7,812,621	7,718,195	5,922,546	4,922,033

## PARTICULARS OF PROPERTIES

31 March 2017

### **GROUP I - PROPERTIES HELD FOR DEVELOPMENT**

Loc	ation	Use	Site area (sq.m./sq.ft.)	Gross floor area (sq.m./sq.ft.)	Development progress (up to 29 June 2017)	Estimated completion date	Attributable interest of the Group (%)
MA	NLAND CHINA						
1.	Metropolitan Oasis (雅瑤綠洲) Da Li District Nanhai Guangdong Province	Low density residential	247,987 sq.m. (2,668,340 sq.ft.)	272,786 sq.m. (2,935,177 sq.ft.)	Phase 2 town houses of ~57,000 sq.m. – Finishing works in progress	2017 to 2018	100
2.	Dong Guan Zhuan Dong Guan Zhuan Road Tian He District Guangzhou Guangdong Province	Residential	95,382 sq.m. (1,026,310 sq.ft.)	265,768 sq.m. (2,859,663 sq.ft.)	Planning and design stage	-	75
3.	Botanica (寶翠園) Long Dong Cun Guang Shan Road Western Tian He District Guangzhou Guangdong Province	Residential	113,796 sq.m. (1,224,444 sq.ft.)	228,646 sq.m. (2,460,230 sq.ft.)	Phase 4 of ~63,500 sq.m.  - Internal finishing works in progress	2017	60
4.	45-65 Beijing Nan Road Yue Xiu District Guangzhou Guangdong Province	Commercial/ Residential	2,177 sq.m. (23,424 sq.ft.)	23,077 sq.m. (248,308 sq.ft.)	Foundation works to be commenced	-	100
5.	67-107 Beijing Nan Road Yue Xiu District Guangzhou Guangdong Province	Commercial/ Office	2,781 sq.m. (29,923 sq.ft.)	38,568 sq.m. (414,991 sq.ft.)	Foundation works to be commenced	-	100
6.	Hon Kwok City Commercial Centre (漢國城市商業中心) Junction of Shen Nan Zhong Road and Fu Ming Road Fu Tian District Shenzhen Guangdong Province	Commercial/ Office	7,845 sq.m. (84,412 sq.ft.)	128,000 sq.m. (1,377,280 sq.ft.)	Completion works in progress	2017	100

# PARTICULARS OF PROPERTIES (Continued) 31 March 2017

### **GROUP I – PROPERTIES HELD FOR DEVELOPMENT** (Continued)

Loc	eation	Use	Site area	Gross floor area	Development progress (up to 29 June 2017)	Estimated completion date	Attributable interest of the Group
			(sq.m./sq.ft.)	(sq.m./sq.ft.)			(%)
MA	INLAND CHINA						
7.	Enterprise Square (僑城坊) Qiaoxiang Road North Nanshan District Shenzhen Guangdong Province	Composite	48,764 sq.m. (524,700 sq.ft.)	224,500 sq.m. (2,415,620 sq.ft.)	Finishing works in progress	2017 to 2018	20
НО	NG KONG						
8.	Kwai Chung Town Lot No. 495 Kin Chuen Street Kwai Chung New Territories (New Grant No. 22041)	Non- residential	29,934 sq.ft.	228,033 sq.ft.	Foundation works in progress	-	100
9.	Lot 716 & Others in DD111, Yuen Long New Territories	-	35,386 sq.ft.	-	Temporary open storage	-	100

# PARTICULARS OF PROPERTIES (Continued)

31 March 2017

### **GROUP II - COMPLETED PROPERTIES**

Loc	cation	Use	Remaining unsold units	Gross floor area (sq.m./sq.ft.)	Car parking spaces	Attributable interest of the Group
MA	INLAND CHINA					
10.	Ganghui Huating (港滙華庭) 5 Beijing Road Yue Xiu District Guangzhou Guangdong Province	Commercial	4-storey of commercial podium	4,157 sq.m. (44,729 sq.ft.)	71	100
11.	Botanica Phases 1, 2 & 3 (寶翠園一、二及三期) Tian He District Guangzhou Guangdong Province	Commercial	5 ground floor shops	257 sq.m. (2,765 sq.ft.)	1,596	60
12.	Metropolitan Oasis Phase 1 (雅瑤綠洲第一期) Da Li District Nanhai Guangdong Province	Low density residential	11 apartment units	1,565 sq.m. (16,839 sq.ft.)	871	100

# PARTICULARS OF PROPERTIES (Continued) 31 March 2017

### **GROUP III - PROPERTIES HELD FOR INVESTMENT**

Loc	ation	Use	Gross floor area	No. of apartment/hotel rooms	Ownership status	Attributable interest of the Group
			(sq.m./sq.ft.)			(%)
MA	INLAND CHINA					
13.	City Square (城市天地廣場)/ The Bauhinia Hotel (Shenzhen) (寶軒酒店(深圳)) Jia Bin Road Luo Hu District Shenzhen Guangdong Province	5-storey of commercial podium comprising hotel and commercial	20,308 sq.m. (218,514 sq.ft.)	162 hotel rooms	Medium term lease	100
14.	City Suites (寶軒公寓) Jia Bin Road Luo Hu District Shenzhen Guangdong Province	Serviced apartments	3,692 sq.m. (39,725 sq.ft.)	64 apartment units	Medium term lease	100
15.	Chongqing Hon Kwok Centre (重慶漢國中心) Lot no. B-01-03 Jin Shan Pian Qu Jin Kai Yuan Bei Bu Xin Qu Chongqing	Commercial/ Office	107,802 sq.m. (1,159,949 sq.ft.)	-	Medium term lease	100
16.	Chongqing Jinshan Shangye Zhongxin (重慶金山商業中心) Lot no. B-01-02 Jin Shan Pian Qu Jin Kai Yuan Bei Bu Xin Qu Chongqing	Commercial/ Office/Hotel	133,502 sq.m. (1,436,481 sq.ft.)	~300 hotel rooms (under renovation)	Medium term lease	100

# PARTICULARS OF PROPERTIES (Continued)

31 March 2017

### **GROUP III – PROPERTIES HELD FOR INVESTMENT** (Continued)

Loc	ation	Use	Gross floor area (sq.m./sq.ft.)	No. of apartment/hotel rooms	Ownership status	Attributable interest of the Group (%)
MAI	INLAND CHINA					
17.	Ganghui Dasha (港滙大廈) 3 Beijing Road Yue Xiu District Guangzhou Guangdong Province	Commercial/ Office	13,053 sq.m. (140,450 sq.ft.)	-	Medium term lease	100
18.	Jie Fang Building (解放大廈) 151 Jiefang Road South Yue Xiu District Guangzhou Guangdong Province	Commercial/ Office	11,507 sq.m. (123,815 sq.ft.)	-	Medium term lease	100
НОІ	NG KONG					
19.	Hon Kwok Jordan Centre (漢國佐敦中心) 5, 7 & 7A Hillwood Road Tsim Sha Tsui Kowloon	Commercial/ Office	62,127 sq.ft.	-	Medium term lease	100
20.	The Bauhinia (寶軒)/ The Bauhinia Hotel (Central) (寶軒酒店(中環)) 119-121 Connaught Road Central & 237-241 Des Voeux Road Central Hong Kong	Serviced apartments/ Hotel/ Commercial	123,283 sq.ft.	112 apartment units and 42 hotel rooms with a total of 213 rooms	Long term lease	100
21.	The Bauhinia Hotel (TST) (寶軒酒店(尖沙咀)) 5-9 Observatory Court Tsim Sha Tsui Kowloon	Hotel/ Commercial	60,893 sq.ft.	98 hotel rooms	Medium term lease	100

### NOTICE OF ANNUAL GENERAL MEETING

**NOTICE IS HEREBY GIVEN** that the Annual General Meeting of Hon Kwok Land Investment Company, Limited (the "Company") will be held at Full Moon Shanghai Restaurant, Macau Jockey Club, 3rd Floor, East Wing, Shun Tak Centre, 200 Connaught Road Central, Hong Kong on Friday, 25 August 2017 at 3:30 p.m. for the following purposes:

- 1. To receive and consider the audited financial statements, the report of the directors and the independent auditor's report for the year ended 31 March 2017.
- 2. To declare a final dividend for the year ended 31 March 2017.
- 3. To elect directors and to authorise the directors to fix the directors' remuneration.
- 4. To re-appoint auditor and to authorise the directors to fix the auditor's remuneration.
- 5. As special business, to consider and, if thought fit, pass with or without amendments, the following resolution as an Ordinary Resolution:

"THAT the exercise by the directors during the Relevant Period (as defined below) of all the powers of the Company to allot, issue and deal with additional shares of the Company and to make or grant offers, agreements and options, including warrants to subscribe for shares, which would or might require shares to be allotted, issued or dealt with, whether during or after the end of the Relevant Period be and is hereby generally and unconditionally approved, provided that, otherwise than pursuant to: (a) a rights issue where shares of the Company are offered for a period fixed by the directors to shareholders on a fixed record date in proportion to their then holdings of shares (subject to such exclusions or other arrangements as the directors may deem necessary or expedient in relation to fractional entitlements or having regard to any legal restrictions under the laws of the relevant place, or the requirements of the relevant regulatory body or any stock exchange in that place); or (b) any scrip dividend or similar arrangement providing for the allotment of securities in lieu of the whole or part of a dividend on shares of the Company in accordance with the Articles of Association of the Company; or (c) the exercise of any options under any share option scheme of the Company or similar arrangement for the grant or issue to the employees of the Company and/or any of its subsidiaries of shares or rights to acquire shares of the Company; or (d) a specific authority granted by the shareholders of the Company in general meeting, the additional shares allotted, issued or dealt with (including shares agreed conditionally or unconditionally to be allotted, issued or dealt with, whether pursuant to an option or otherwise) shall not in aggregate exceed 20% of the number of issued shares of the Company at the date of passing this Ordinary Resolution (subject to adjustment in the case of any conversion of all or any of the shares of the Company into a larger or smaller number of shares in accordance with Section 170(2)(e) of the Companies Ordinance after the passing of this Ordinary Resolution) and the said approval shall be limited accordingly.

Annual Report 2016/17 135

### NOTICE OF ANNUAL GENERAL MEETING (Continued)

For the purpose of this Ordinary Resolution, "Relevant Period" means the period from the passing of this Ordinary Resolution until whichever is the earlier of:

- (i) the conclusion of the next annual general meeting of the Company;
- (ii) the expiration of the period within which the next annual general meeting is required by any applicable laws or the Company's Articles of Association to be held; and
- (iii) the revocation or variation of the authority given under this Ordinary Resolution by an ordinary resolution of the shareholders in general meeting.".

By Order of the Board Thomas Hang-Cheong Ma Company Secretary

Hong Kong, 27 July 2017

### Notes:

- 1. Any member entitled to attend and vote at the meeting is entitled to appoint one or more proxies to represent respectively the number of shares held by such member, to attend and to speak and vote instead of him. A proxy need not be a member of the Company.
- 2. To be valid, a proxy form, together with any power of attorney or other authority (if any) under which it is signed or a notarially certified copy thereof must be completed and deposited with the Company's share registrar, Tricor Tengis Limited at Level 22, Hopewell Centre, 183 Queen's Road East, Hong Kong not less than 48 hours before the time appointed for holding the meeting or any adjournment thereof.
- 3. In the case of joint holders of a share, any one of such holders may vote at the meeting, either personally or by proxy, in respect of such share as if he were solely entitled thereto, but if more than one of such holders be present at the above meeting personally or by proxy, that one of such holders so present whose name stands first on the register of members in respect of such share shall alone be entitled to vote in respect thereof.
- 4. All the resolutions set out in this notice will be decided by poll.