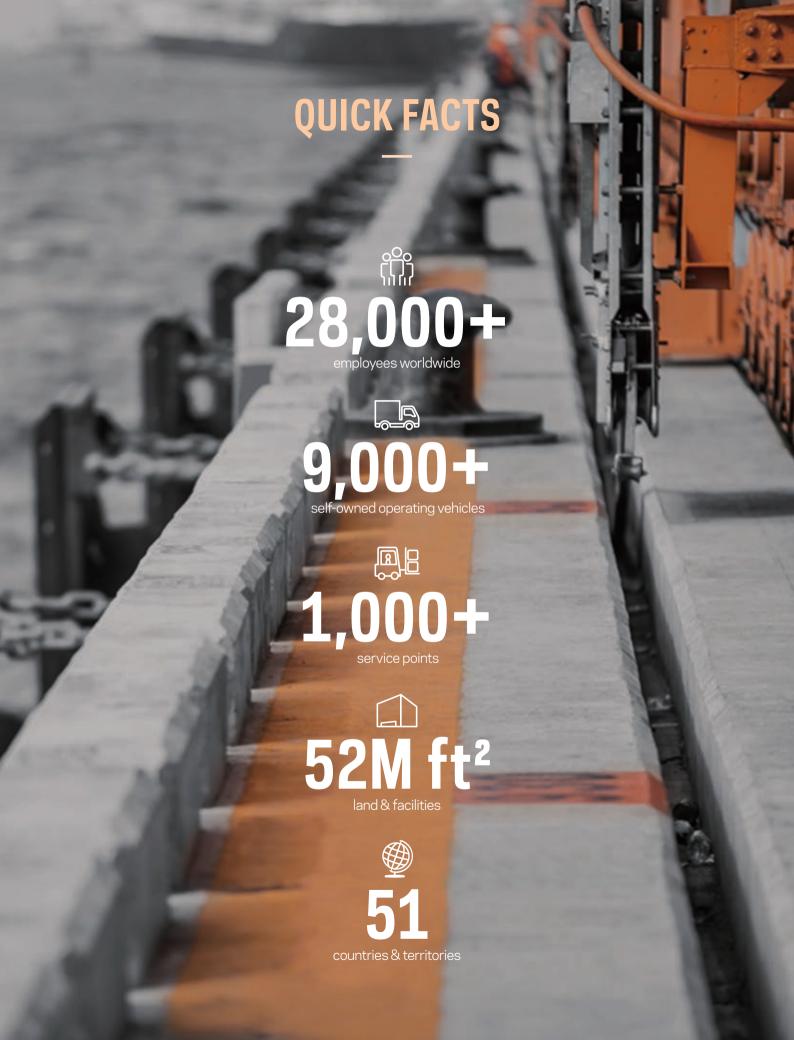
# DEEPENING AND WIDENING

ANNUAL REPORT **2017** 



Kerry Logistics Network Limited
0636.HK





# **CONTENTS**

02

Corporate Information & Key Dates

Financial Highlights

2013-2017 Financial Summary

Logistics Facilities

Chairman's Statement

Management Discussion and Analysis

14 Results Overview

15 Business Review

18 Financial Review

19 Staff and Remuneration Policies

Environmental, Social and Governance Report

Awards and Citations

Corporate Governance Report

Directors and Senior Management

70

Report of Directors

Independent Auditor's Report

Statement of Accounts

**186**Definitions

# CORPORATE INFORMATION & KEY DATES

#### **BOARD OF DIRECTORS**

Executive Directors
Mr YEO George Yong-boon (Chairman)
Mr MA Wing Kai William (Group Managing Director)
Mr ERNI Edwardo
Mr KLIOK Khoon Hua

Non-executive Director Mr CHIN Siu Wa Alfred

Independent Non-executive Directors
Ms KHOO Shulamite N K
Mr WAN Kam To
Ms WONG Yu Pok Marina
Mr YEO Philip Liat Kok
Mr 7HANG Yi Kevin

#### **AUDIT AND COMPLIANCE COMMITTEE**

Ms WONG Yu Pok Marina (Chairman) Mr CHIN Siu Wa Alfred Mr WAN Kam To Mr ZHANG Yi Kevin

#### REMUNERATION COMMITTEE

Ms KHOO Shulamite N K (Chairman) Mr YEO George Yong-boon Mr KUOK Khoon Hua Mr WAN Kam To Mr ZHANG Yi Kevin

#### NOMINATION COMMITTEE

Mr YEO George Yong-boon (Chairman) Mr KUOK Khoon Hua Ms KHOO Shulamite N K Ms WONG Yu Pok Marina Mr YEO Philip Liat Kok

#### **FINANCE COMMITTEE**

Mr YEO George Yong-boon (Chairman) Mr MA Wing Kai William Mr ERNI Edwardo

#### **RISK MANAGEMENT COMMITTEE**

Mr MA Wing Kai William (Chairman)
Mr ERNI Edwardo
(plus two members of the senior management,
who are non-members of the Board)

#### **COMPANY SECRETARY**

Ms LEE Pui Nee

#### **AUDITOR**

PricewaterhouseCoopers

#### **LEGAL ADVISER**

Davis Polk & Wardwell

#### REGISTERED OFFICE

Canon's Court, 22 Victoria Street Hamilton HM12, Bermuda

# CORPORATE HEADQUARTERS AND PRINCIPAL PLACE OF BUSINESS IN HONG KONG

16/F, Kerry Cargo Centre, 55 Wing Kei Road Kwai Chung, New Territories, Hong Kong

# PRINCIPAL SHARE REGISTRAR AND TRANSFER AGENT

Estera Management (Bermuda) Limited Canon's Court, 22 Victoria Street Hamilton HM12. Bermuda

# HONG KONG BRANCH SHARE REGISTRAR AND TRANSFER OFFICE

Tricor Investor Services Limited Level 22, Hopewell Centre 183 Queen's Road East, Hong Kong

#### INVESTOR RELATIONS

T 852 2410 3600 F 852 2480 5958 E ir@kerrylogistics.com

#### WEBSITE

www.kerrylogistics.com

#### **KEY DATES**

Annual General Meeting 29 May 2018

Closure of Registers of Members 24 to 29 May 2018 and 4 June 2018

Proposed Payment of Final Dividend 20 June 2018

# **FINANCIAL HIGHLIGHTS**



30,788
TURNOVER (HK\$M)

+12% 1,846

SEGMENT PROFIT (HK\$M)

+14%
|FF
511
SEGMENT PROFIT (HK\$M)



CORE OPERATING PROFIT (HK\$M)

+13%



+7% 1 189

1,183
CORE NET PROFIT (HK\$M)



2,116
PROFIT ATTRIBUTABLE TO THE SHAREHOLDERS (HK\$M)

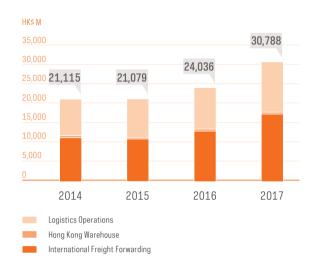


FINAL DIVIDEND 14 HK CENTS PER SHARE GROSS GEARING

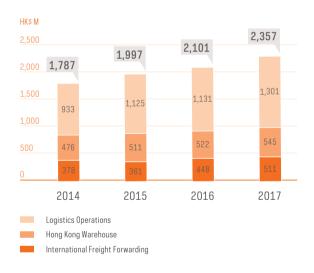
43.1%

#### **ANNUAL REPORT 2017**

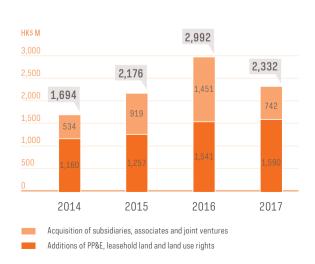
#### 1 TURNOVER BY SEGMENT



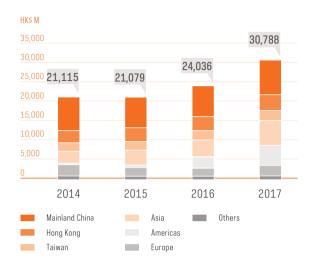
#### 3 SEGMENT PROFIT



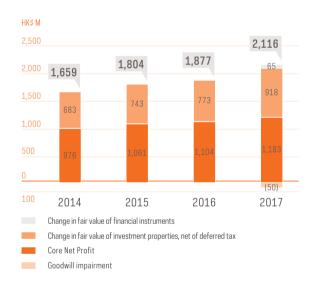
#### 5 CAPEX



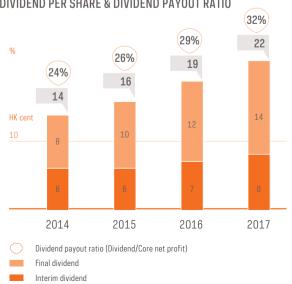
#### 2 TURNOVER BY REGION



#### 4 PROFIT ATTRIBUTABLE TO THE SHAREHOLDERS



#### **6 DIVIDEND PER SHARE & DIVIDEND PAYOUT RATIO**



# 2013 - 2017 FINANCIAL SUMMARY

Income statement	<b>2017</b> HK\$'000	<b>2016</b> HK\$'000	<b>2015</b> HK\$'000	<b>2014</b> HK\$'000	<b>2013</b> HK\$'000
Turnover	30,787,654	24,035,567	21,079,494	21,115,249	19,968,743
Operating profit	3,063,853	2,677,360	2,578,014	2,328,355	2,406,557
Finance costs	(159,825)	(145,209)	(134,650)	(102,419)	(93,668)
Share of results of associates and joint ventures	64,784	101,003	103,125	91,377	128,368
Profit before taxation	2,968,812	2,633,154	2,546,489	2,317,313	2,441,257
Taxation	(469,350)	(397,596)	(401,323)	(352,981)	(304,844)
Profit after taxation	2,499,462	2,235,558	2,145,166	1,964,332	2,136,413
Non-controlling interests	(383,565)	(358,356)	(340,721)	(305,502)	(301,891)
Profit attributable to the Shareholders	2,115,897	1,877,202	1,804,445	1,658,830	1,834,522
Represented by:  Core net profit	1,183,063	1,104,024	1,060,678	975,993	886,372
Change in fair value of investment properties, net of deferred tax	917,834	773,178	743,767	682,837	587,834
Change in fair value of financial instruments	65,000	-	-	-	-
Goodwill impairment	(50,000)	-	-	-	-
Gain from disposal of Kowloon Bay warehouse	-	-	-	-	360,316
Profit attributable to the Shareholders	2,115,897	1,877,202	1,804,445	1,658,830	1,834,522
Assets and liabilities	<b>2017</b> HK\$'000	<b>2016</b> HK\$'000	<b>2015</b> HK\$'000	<b>2014</b> HK\$'000	<b>2013</b> HK\$'000
Non-current assets	25,998,821	22,367,726	19,430,936	17,678,987	16,603,198
Net current assets	1,797,767	3,582,096	2,540,753	3,791,681	3,606,674
Total assets less current liabilities	27,796,588	25,949,822	21,971,689	21,470,668	20,209,872
Long-term liabilities and non-controlling interests	(9,972,927)	(10,649,919)	(6,542,469)	(6,799,879)	(6,783,486)

# **LOGISTICS FACILITIES**

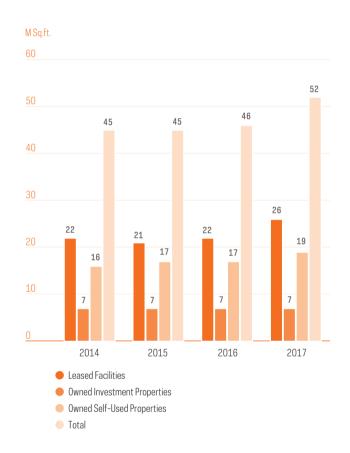
#### 1 FACILITIES BY REGION



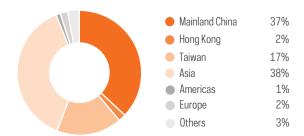
#### 2 OWNED FACILITIES BY REGION



#### 4 GFA GROWTH



#### 3 LEASED FACILITIES BY REGION



#### PARTICULARS OF MATERIAL LOGISTICS FACILITIES


		Usage type	Approximate GFA owned		
			<b>Total</b> (sq.ft.)	<b>Attributa</b> (sq.ft.)	ble (%)
Α.	Properties classified as Investment Properties				
1.	<b>Kerry Cargo Centre</b> 55 Wing Kei Road, Kwai Chung, New Territories, Hong Kong Kwai Chung Town Lot No. 455	Warehouse	1,443,356	1,443,356	100.0
2.	Song Than Logistics Centre 20 Thong Nhat Boulevard, Song Than Industrial Zone 2, Di An District, Binh Duong Province, Vietnam	Logistics centre	789,012	789,012	100.0
3.	<b>Kerry TC Warehouse 1</b> 3 Kin Chuen Street, Kwai Chung, New Territories, Hong Kong	Warehouse	659,783	659,783	100.0
4.	<b>Kerry Warehouse (Tsuen Wan)</b> 3 Shing Yiu Street, Kwai Chung, New Territories, Hong Kong Kwai Chung Town Lot No. 452	Warehouse	591,973	591,973	100.0
5.	<b>Kerry Warehouse (Chai Wan)</b> 50 Ka Yip Street, Chai Wan, Hong Kong	Warehouse	535,037	535,037	100.0
6.	<b>Kerry TC Warehouse 2</b> 35 Wing Kei Road, Kwai Chung, New Territories, Hong Kong Kwai Chung Town Lot No. 437	Warehouse	490,942	490,942	100.0
7.	<b>Kerry Warehouse (Shatin)</b> 36-42 Shan Mei Street, Shatin, New Territories, Hong Kong	Warehouse	431,530	431,530	100.0
8.	<b>Kerry Tampines Logistics Centre</b> 19 Greenwich Drive, Tampines Logistics Park, Singapore	Logistics centre	371,466	371,466	100.0
9.	<b>Kerry Kunshan Logistics Centre Phase 2</b> No. 118 Yuxi Middle Road, Qiandeng Town, Kunshan, China	Logistics centre	363,092	363,092	100.0

			Approximate GFA owned		
		Usage type	Total Attributable		ble
			(sq.ft.)	(sq.ft.)	(%)
A.	Properties classified as Investment Properties (continued)				
10.	<b>Kerry Warehouse (Sheung Shui)</b> 2 San Po Street, Sheung Shui, New Territories, Hong Kong	Warehouse	356,253	356,253	100.0
11.	<b>Kerry Warehouse (Kwai Chung)</b> 4-6 Kwai Tai Road, Kwai Chung, New Territories, Hong Kong	Warehouse	286,628	286,628	100.0
12.	<b>Kerry Warehouse (Fanling 1)</b> 39 On Lok Mun Street, On Lok Tsuen, Fanling, New Territories, Hong Kong	Warehouse	283,580	283,580	100.0
13.	Kerry Xi'an Logistics Centre North of Shihua Da Road, East of Raochengdong Fu Road, Fengdong New Town, Xian New District, China	Logistics centre	276,058	276,058	100.0
14.	Shenzhen Kerry Futian Logistics Centre No. 15 Tao Hua Road, Futian Free Trade Zone, Shenzhen, China	Logistics centre	268,656	268,656	100.0
15.	Kerry Chongqing Logistics Centre Phase 1 No. 69 Baohuan Road, Huixing Street Block, Yubei District, Chongqing, China	Logistics centre	224,976	224,976	100.0
16.	<b>Vietnam Danang Logistics Centre</b> Street No. 3, Hoa Khanh Industrial Zone, Lien Chieu District, Da Nang City, Vietnam	Logistics centre	116,444	116,444	100.0

			Approximate GFA owned		
		Usage type	Total	Attributa	ble
			(sq.ft.)	(sq.ft.)	(%)
В.	Properties classified as Warehouse, Logistics Centres and Port Facilities				
1.	<b>Kerry Siam Seaport</b> 113/1 Moo 1, Silo Road, Tungsukha sub-district, Sriracha District, Chonburi Province, Thailand	Warehouse & Port facilities	6,338,433 (site area)	5,065,676 (site area)	79.9
2.	Kerry Shanghai Fengxian Logistics Centre 12th Street, Qingcin Town, Fengxian District, Shanghai, China	Logistics centre	1,196,734	1,196,734	100.0
3.	Kerry Indev Irungattukottai Inland Container Depot Plot Numbers A11, A12,B7 & B8, SIPCOT Industrial Park, Irungattukottai, Sriperumbudur, Tamilnadu, India	Warehouse & Container depot	850,735 (site area)	425,368 (site area)	50.0
4.	Kerry Chongqing Logistics Centre Phase 2 No. 69 Baohuan Road, Huixing Street Block, Yubei District, Chongqing, China	Logistics centre	707,878	707,878	100.0
5.	Australia Adelaide Logistics Centre 4 Martin Avenue, Gillman, Adelaide, South Australia	Container terminal & logistics centre	668,817	668,817	100.0
6.	Chengdu Longquan Logistics Centre North of Line 13 and West of Guihua, Second Road, South District, Bohe Town, Chengdu, Economic & Technological Development Zone, China	Logistics centre	608,097	608,097	100.0
7.	<b>Linkou Logistics Centre</b> Number 58, Dinghu Road, Guishan District, Taoyuan City 333, Taiwan	Logistics centre	473,087	234,982	49.7
8.	Shenzhen Kerry Yantian Port Logistics Centre Lot No. 26, South Area of Yantian, Port Free Trade Zone, Shenzhen, China	Logistics centre	464,741	255,607	55.0
9.	Kerry Xiamen Logistics Centre No. 18 Haijing South Road, Export Processing Zone, Haicang District, Xiamen, China	Logistics centre	449,172	449,172	100.0
10.	Thailand Eastern Seaboard Logistics Centre Hemaraj Eastern Seaboard Industrial Estate, Land Plot B13 Tambon Tasith Amphur Plukdaeng, Rayong, Thailand	Logistics centre	374,110	374,110	100.0

			Approximate GFA owned		
		Usage type	Total Attributable		ble
			(sq.ft.)	(sq.ft.)	(%)
В.	Properties classified as Warehouse, Logistics Centres and Port Facilities (continued)				
11.	Kerry Zhengzhou Logistics Centre No. 137 Yitong Street, Zhengzhou Economic & Technological Development Zone, Zhengzhou, China	Logistics centre	358,979	358,979	100.0
12.	<b>Kerry Wuxi Logistics Centre Phase 1</b> No. 2 Xinxiang Road, Wuxi, China	Logistics centre	334,629	334,629	100.0
13.	Tai Po Product Customisation and Consolidation Centre 12 Dai Kwai Street, Tai Po Industrial Estate, Tai Po, New Territories, Hong Kong	Logistics centre	275,593	275,593	100.0
14.	<b>Kerry Chengdu Logistics Centre</b> No. 1239 Xi Hanggang Street, Wuliuda Road, Shuangliu County, Chengdu, China	Logistics centre	265,969	265,969	100.0
15.	Thailand Laem Chabang Logistics Centre Highway No. 7, (Bypass Laem Chabang) Nong-kham Sub-District, Sriracha District, Chonburi Province, Thailand	Logistics centre	213,254	213,254	100.0
16.	<b>Kerry Kunshan Logistics Centre Phase 1</b> No. 118 Yuxi Middle Road, Qiandeng Town, Kunshan, China	Logistics centre	203,990	203,990	100.0
17.	Kerry Wuxi Logistics Centre Phase 2 No. 2 Xinxiang Road, Wuxi, China	Logistics centre	198,576	198,576	100.0
18.	Kerry Bangna Logistics Centre 33/2 Moo7, Bangpla District, Bangplee, Samutprakarn 10540, Thailand	Logistics centre	190,813	190,813	100.0
19.	Changhua Logistics Centre No 3, 6 & 11, Lane 170, Zhangshui Rd., Changhua City, Changhua County 500, Taiwan	Logistics centre	168,756	83,821	49.7
20.	<b>Kerry Waigaoqiao Logistics Centre</b> No. 268 De Lin Road, Waigaoqiao Free Trade Zone, Shanghai, China	Logistics centre	153,553	153,553	100.0





economy, we continuously improve our speed of response, turning it into a competitive advantage."

# **CHAIRMAN'S STATEMENT**

### **DEEPENING AND WIDENING**

Despite a challenging start to the year, 2017 ended strong with broad-based growth. We served existing customers better and added new customers to our portfolio. We strengthened our capabilities and expanded our network.

Responding to the needs of our customers and the global economy, we continuously improve our speed of response, turning it into a competitive advantage. Every country is different; every customer is different. We are deepening our capabilities in local markets recognising that each sector has its own particular characteristics, especially in Asia. Kerry Express in Thailand, for example, has become a visible part of the country's logistics landscape.

We are also widening our network in order to serve and provide our customers with flexible total solutions. With the addition of Globalink Logistics and Lanzhou Pacific Logistics, we now have the strongest road and rail freight network across Eurasia. With the integration of APEX into our International Freight Forwarding network, our Trans-Pacific freight services are strengthening year by year. In all this, we follow closely the trade momentum generated by China's Belt and Road initiative.

The deepening and widening of our capabilities position us well for rapidly-growing cross-border e-commerce which is facilitated by better physical connectivity and greater international cooperation. Kerry Logistics has identified cross-border e-commerce as a major growth sector which plays to our strengths.

Being a 'people business', we are determined to maintain a lively entrepreneurial spirit within Kerry Logistics so that, as conditions change, we continue to innovate and put forward creative new solutions for our customers in a timely manner.

**GEORGE YEO** 

Chairman

# MANAGEMENT DISCUSSION AND ANALYSIS

## **RESULTS OVERVIEW**

The Group recorded an increase in turnover of 28% to HK\$30,788 million in 2017 (2016: HK\$24,036 million). Core operating profit went up 13% to HK\$2,128 million (2016: HK\$1,878 million). Core net profit also rose 7% year-on-year to HK\$1,183 million (2016: HK\$1,104 million). Profit attributable to the Shareholders, after taking into account the change in fair value of investment properties and financial instruments, and goodwill impairment, also increased by 13% to HK\$2,116 million (2016: HK\$1,877 million).

	<b>2017</b> HK\$M	<b>2016</b> HK\$M	
Segment profit IL			
– Logistics operations	1,301	1,131	+15%
– Hong Kong warehouse	545	522	+4%
	1,846	1,653	+12%
IFF	511	448	+14%
	2,357	2,101	
Unallocated administrative expenses	(229)	(223)	
Core operating profit	2,128	1,878	+13%
Core net profit	1,183	1,104	+7%
Change in fair value of investment properties, net of deferred tax	918	773	
Change in fair value of financial instruments	65	-	
Goodwill impairment	(50)	-	
Profit attributable to the Shareholders	2,116	1,877	+13%

### **BUSINESS REVIEW**

#### **OUR GLOBAL NETWORK**



#### MARKET OVERVIEW

The global economic growth has been on an upswing, riding on the recovery in investment, manufacturing, and trade activities. Strengthened consumer confidence in the US and Europe led to healthy global demand and increased imports. The overall performance of Asia remained robust, driven by pronounced external demand and rising domestic consumption. Factory activity was particularly strong in Mainland China, Taiwan, and India, with a surge in new orders and output.

Buoyed by the continued strength in global e-commerce, the sound performance of APEX in the Americas, and the accelerating growth of its express business in Thailand, Kerry Logistics performed better in 2017 2H when compared to 1H. The Group continued to record a positive annual growth for the eighth consecutive year, and achieved a 28% growth in turnover and a 13% increase in core operating profit in 2017.

#### IL SUSTAINED STEADY GROWTH

Generating 78% of the Group's total segment profit, the IL division achieved a 12% growth in segment profit in 2017. The increase was supported by synchronised global business growth and the lucrative performance of the Group's business in Thailand.

#### HONG KONG MAINTAINED GROWTH

In Hong Kong, new business and customer wins in various verticals brought continued growth to the logistics business, which posted an 18% growth. The warehousing business reported stable growth, supported by healthy rental income streams. As a result, the Group's Hong Kong business contributed 42% of segment profit for the IL division.

#### MAINLAND CHINA PROFIT RECEDED

The Group's business in Mainland China, which accounted for 13% of the IL segment profit, dropped due to rising competition and cost. Business restructuring has been taking place to streamline operations and lower costs.

#### TAIWAN RESUMED PROGRESS

As the impact of the new labour law lessened in 2017 2H, coupled by the Group's effort to improve operational efficiency through optimised route planning and cost management, Kerry Logistics regained positive growth in Taiwan in 2H and generated 21% of segment profit of the IL division. The change in pharmaceutical regulations in late 2017 also offered new development opportunities for the pharmaceutical logistics business.

#### ASIA REMAINED A BRIGHT SPOT

The IL division in Asia remains a bright spot, in particular the express business in Thailand. It contributed 23% of the IL segment profit. Building on its dominant position in the express sector, the Group continued to experience rapid growth driven by the e-commerce boom and margin expansion on the back of better economies of scale from rapid volume growth. Together with the improved performance of Kerry Siam Seaport driven by a pickup in volume growth, the IL segment profit of Asia rose 56% in 2017.

#### IFF POWERED GROWTH

Consistent with the Group's expectation, the IFF division delivered solid performance in 2017, with a 41% upsurge in turnover and a 14% rise in segment profit. The results were mainly fuelled by significant contributions from APEX in the US and overall volume growth. The IFF division generated 22% of the total segment profit and has become the growth driver of the Group.

#### MARGIN CONTRACTION CONTINUED

Despite a stable increase in cargo volume, the rising freight rates in 2017 due to carrier consolidation, alliance shuffle and capacity reduction compressed the profit margin of the IFF division. The situation is expected to stabilise in 2018 as market conditions begin to improve and contract renewals take place.

#### **EXTENDED COVERAGE TO CENTRAL ASIA**

The Group's IFF coverage was extended to CIS countries and Central Asia with the joining of Globalink Logistics in 2017. Capitalising on the development opportunities under the Belt and Road initiative, Kerry Logistics is poised to benefit from the increasing trade flow among Mainland China, Central Asia, and other parts of the world. The addition of another new member, Lanzhou Pacific Logistics Corporation Limited, also allowed Kerry Logistics to provide new options to its customers.

#### **EXPANDING ASSET PORTFOLIO**

To date, the Group is managing a logistics facility portfolio of 52 million square feet, of which 26 million square feet are self-owned.

Three logistics facilities in Shanghai and Wuxi, Mainland China and Phnom Penh, Cambodia were completed in 2017 1H, supplementing a total area of 1.6 million square feet of logistics facilities to the Group's portfolio.

Four other logistics facilities in Changsha and Wuhan, Mainland China; Guanyin, Taiwan; and Bangna, Thailand, are under construction.

Phase four expansion of Kerry Siam Seaport in Thailand is scheduled for completion in 2018 Q4 with construction of the berth completed in March 2018.

Phase one of the inland port in Mandalay, Myanmar is expected to complete in 2018 Q2 and the projected completion of the inland port in Yangon is in 2018 Q3.



#### UNLOCKING ASSET POTENTIAL

In Australia, the Group disposed of the rail terminal business in Adelaide in January 2018. In Hong Kong, the disposal of its entire 15% interest in Asia Airfreight Terminal Company Limited to Holistic Capital Investment Limited, a subsidiary of Hong Kong Airlines Limited, is expected to complete shortly. Disposal of another non-core asset is under discussion. The Group will continue to review different options to unlock the underlying value of its assets.

#### OUTLOOK

The Group expects the growth of the IL division in Hong Kong, Taiwan, and Thailand to remain positive. The IFF business will also continue to grow with our ever-expanding network and coverage.

#### DEEPENING IN BELT AND ROAD

Capturing opportunities arising from the Belt and Road initiative remains a key focus of the Group's global development strategy. The acquisitions in Mainland China and CIS countries completed in 2017 propel the Group's entry into new markets along the Belt and Road trade routes. With the strongest road and rail freight network in Asia, the Group has been expanding its business across Central Asia and CIS countries, and gradually synergising benefits within its global network. Kerry Logistics is well-positioned to further grow its business and volume through increased trade activities across Eurasia.

#### CAPITALISING ON E-COMMERCE BOOM

Kerry Logistics has set its sights on the strong demand momentum driven by cross-border e-commerce, particularly between Greater China and ASEAN to boost growth. In light of the outstanding performance of the express business in Thailand, the Group plans to extend the success to other ASEAN markets such as Vietnam, Malaysia and Singapore.

With its strong regional network and express capabilities, Kerry Logistics will continue to capitalise on the e-commerce boom and reap benefits of the accelerating growth in cross-border logistics activities

#### **KEEPING MOMENTUM IN IFF**

Riding on the extended coverage and strengthened capabilities in key markets and major gateways, the Group offers customers in both origin and destination countries complete end-to-end solutions on a global scale. Kerry Logistics was ranked No. 7, in terms of ocean freight volumes, on the Top 25 Global Freight Forwarders List published by Armstrong & Associates, Inc. in June 2017. As it continues to bring in catalysts to drive the scale, volume and efficiency of its global IFF network, the Group is optimistic to deliver sustainable results.

### FINANCIAL REVIEW

The Group has centralised financing policies and control over all its operations. With tight control on treasury operations, average cost of funds is lowered.

Most of the Group's assets and liabilities are denominated in different functional currencies of the overseas subsidiaries' respective countries. The Group generally does not enter into foreign exchange hedges in respect of its long-term equity investments in overseas subsidiaries and associates. For the foreign currency exposure arising from business activities, certain subsidiaries used forward contracts to hedge their foreign exchange exposure from trading transactions during the year, the amount of which was insignificant to the Group. The Group will continue to closely monitor its foreign exchange position and if necessary, hedge its foreign exchange exposure by entering into appropriate hedging

instruments. As at 31 December 2017, total foreign currency borrowings amounted to the equivalent of HK\$4,031 million (including HK\$2,553 million denominated in New Taiwan Dollar and HK\$654 million denominated in Thai Baht), which represented approximately 49% of the Group's total bank loans of HK\$8,154 million.

Out of the Group's total bank loans as at 31 December 2017, HK\$3,956 million (representing approximately 48%) was repayable within one year, HK\$2,020 million (representing approximately 25%) in the second year, HK\$2,177 million (representing approximately 27%) in the third to fifth years and HK\$1 million (representing less than 1%) over five years. The Group maintains most of its bank loans on an unsecured basis, with unsecured debt accounting for approximately 88% of total bank loans. In relation to the secured bank loans of HK\$994 million as at 31 December 2017, the securities provided include legal charges over certain non-current assets with aggregate net book value of HK\$2,591 million, assignments of insurance proceeds of certain properties, and certain balances of restricted and pledged deposits. A majority of the bank loans were borrowed at floating interest rates and were not held for hedging purposes.

As at 31 December 2017, the gearing ratio for the Group was 43.1% (31 December 2016: 41.9%). The ratio was calculated as total bank loans and overdrafts, divided by equity attributable to the Shareholders excluding put options written on noncontrolling interests.

As at 31 December 2017, the Group had total undrawn bank loan and overdraft facilities of HK\$6,284 million which may be used to fund material capital expenditure. The Group will also continue to secure financing as and when the need arises.

As at 31 December 2017, the Group had no material contingent liabilities.

# STAFF AND REMUNERATION POLICIES

As at 31 December 2017, the Group had approximately 28,400 employees. The remuneration to employees includes salaries maintained at competitive levels while bonuses are granted on a discretionary basis. The Group provides training to its staff to enhance technical and product knowledge. The Group's remuneration policies are formulated based on the performance of individual employees. Other employee benefits include provident fund, insurance, medical, sponsorship for educational or training programmes and share option schemes.

# ENVIRONMENTAL, SOCIAL AND GOVERNANCE REPORT

## **ABOUT THIS REPORT**

This ESG Report provides an annual update of the performance in sustainable development of Kerry Logistics for the year ended 31 December 2017.

The scope of this report covers major operations in the Group's integrated logistics, international freight forwarding, express delivery, supply chain solutions, industry solutions and food and beverage trading, covering more than 40 countries and spanning six continents. The report is prepared in accordance with the ESG Reporting Guide under Appendix 27 of the Main Board Listing Rules issued by the Stock Exchange.

The report has been organised into six chapters focusing on the values created for our people, our customers, our supply chain, our stance in anti-corruption, our community and our environment. Key initiatives undertaken by the respective business units are featured in their relevant chapters which we believe best demonstrates our commitments in generating sustained values for our stakeholders.

#### SUSTAINABILITY AND ESG REPORTING

We believe that sustainability is fundamental to the success of our business. Our philosophy is to create long-term value for our stakeholders that is in line with the sustainable and responsible growth of our business. We aspire to be a responsible corporate citizen and we believe that transparency and accountability are important foundations for building trust with our stakeholders.

As Asia's leading logistics service provider, we acknowledge the significance of effective sustainability practices and are actively integrating ESG systems in key business decisions. We address ESG issues both on the Group and at business levels. The Board oversees the direction of our ESG practices and our business units set up individual ESG programmes that are aligned with their operations. ESG performance is measured, reviewed and reported to management regularly for continuous improvement.

# STAKEHOLDER ENGAGEMENT AND MATERIALITY ASSESSMENT

We maintain an open and transparent dialogue with our stakeholders to gather their views on what ESG issues matter most. Given our operations span across a wide spectrum of industries, we deal with various types of stakeholders, including employees, customers, suppliers, shareholders, investors, the media and local communities. We engage our key stakeholders on a regular basis across various platforms, such as meetings, interviews, surveys and workshops to gauge their expectations and feedback on how we could address ESG issues in the best manner.

This ESG report serves as an important tool to address the key concerns and interests of our stakeholders. Based on the inputs of our key stakeholders, we have prioritised aspects relating to environmental discharges, use of resources, employment and labour standards, operating practices and community outreach. Key initiatives and activities are summarised in the rest of this report.





Our employees are our greatest asset and the key to our sustainable growth. None of our achievements would have been possible without the great people who work at Kerry Logistics. We are committed to creating value for our employees through rewarding careers, an embracing workplace and a healthy work-life balance.

#### RECRUITING AND RETAINING TALENTS

The ability to deliver sustainable growth for Kerry Logistics relies largely on a competent workforce. It is therefore of paramount importance to proactively manage our talent pipeline. In addition to taking in experienced industry experts, we recruit young talent by hosting tours for university students, advertising in the media, and participating in recruitment days and career forums. We bring in new recruits and equip them with necessary skill sets to develop a long-term rewarding career with us.

The YEA, established in 2001, has been supporting our strategic growth by grooming high-calibre talent. The YEA is comprised of four systematic programmes which are tailored for candidates at various stages of their career development. This includes student interns, fresh graduates and management associates. In particular, the 12-month GT Programme and MT Programme are both tailored to develop fresh graduates, regardless of their academic background, into business leaders of tomorrow at Kerry Logistics. The GT Programme offers intensive development in a specific business in Hong Kong whilst the MT Programme provides rotations across different business streams with overseas exposure. Candidates are prepared to take on early responsibility and obtain in-depth knowledge and hands-on experience from our business,

as well as guidance from senior management. The candidates can gain a fast pass to our MT/GT Programmes through the 6-month Internship Programme, prior to their graduation. In 2017, a total of 9 management trainees, 29 graduate trainees and 22 interns were recruited through the YEA.

Policies are in place to stipulate practices in relation to recruitment, compensation, other benefits and welfare, promotion, working hours, resting periods, equal opportunity, diversity, anti-discrimination, and dismissal.

The Group's remuneration mechanism is performance based and competitive. In addition, the Group provides other benefits to employees including insurance, medical and sponsorship for educational or training programmes.

We encourage our employees to maintain work-life balance and provide them with different kinds of support. To raise awareness of the importance of healthy living, the Group participated in the Work-Life Balance Week organised by Community Business for the ninth consecutive year. Employees are encouraged to leave on time and workout on company allowance.

Embracing diversity, Kerry Logistics is committed to building a supportive and inclusive environment through fair employment practices. Our Global Equal Opportunities Policy prohibits any form of harassment and discrimination with respect to age, gender, race, ethnic origin or religious belief.

#### PROMOTING HEALTH, SAFETY AND WELLBEING

The Group prioritises health and safety in operating our business. Our OHS Committee has been established to identify, assess and mitigate OHS-related risks across our operations. We have set up and implemented health and safety management system in line with international standards such

as the OHSAS 18001. Our Standard Operating Procedures provides employees with methodologies and tools to effectively identify OHS hazards and assess the associated risks. Our employees are trained and encouraged to report on potential hazards.

Our extensive safety training programmes equip our employees with the adequate awareness and knowledge to carry out their jobs safely. New joiners are required to attend OHS orientation and pass assessments before taking on their job duty such as forklift operation. Regular refresher training is provided to keep our employees updated with the latest OHS regulatory requirements. Safety training materials are also available on the e-learning platform to facilitate learning anywhere and anytime. Campaigns such as "safety month" and forklift operation competition are organised to strengthen safety awareness and culture.

As a leading logistics service provider in Asia, Kerry Logistics puts safety as its priority. Strict regulatory compliance on goods transport, handling and warehousing are expected, managed and monitored. For instance, only designated and trained staff are assigned to handle dangerous goods. The Group also sponsors external training programmes and encourages staff to obtain relevant safety certifications.

Regular fire drills and emergency evacuation simulations are arranged to equip employees with knowledge and skills in the event of an emergency.

To support our employees' mental health, the Employee Assistance Programme provides a 24-hour counselling hotline and professional advice on the handling of work, family and personal related stress to our employees and their direct family members.

#### **DEVELOPMENT AND TRAINING**

The Group acknowledges the importance of empowering its people through development and training. Our training programmes are designed to meet our business vision not only for developing a skilled workforce as a means to develop future leaders, but also for the benefit of society as a whole. We organise various hard and soft skill training classes to enhance our services to customers. These include, for example, the Golden Rules of Customer Service training which improves language proficiency for customer-facing staff to enable better customer communication.

#### LABOUR STANDARDS

Kerry Logistics strictly prohibits the use of child and forced labour in our operations and expects our suppliers to adhere to the same standards. Whilst no such incident has been reported, we have set up robust mechanisms for preventing, monitoring, and reporting such practices. We review supplier practices and incorporate relevant requirements in their human resources policies to assist them in implementing these into their operation.

#### REGULATORY COMPLIANCE

During the reporting period, we were not aware of any non-compliance with laws and regulations that have a significant impact on the Group relating to employment, OHS, or labour standards.



As a leading logistics service provider in Asia serving top international brands, the Group endeavours to create value for our customers and help them build their competitive edge through our trusted and innovative solutions.

#### DRIVING SERVICE EXCELLENCE

At Kerry Logistics, we regard service quality as one of the key competitive advantages of our business and integrate it in our day-to-day operations. The Group Quality Policy sets a high standard and demonstrates our commitment to service excellence. We continue to recognise and adopt advanced industry practices. Quality management systems in accordance with internationally recognised frameworks have also been established and well adopted at our major operations to uphold service quality. Our quality accreditations are listed on the Company's website.

We address the specific business needs of our customers by offering high-quality, cost-effective, supply chain solutions which leverage on our wide range of industry experience. For example, we have been successful in offering industry specific solutions to sectors including electronics and technology, food and beverage, fashion and lifestyle, fast-moving consumer goods, industrial and material sciences, automotive and pharmaceutical and healthcare industries. Our one-stop services range from vendor-managed inventory, cold chain management, nationwide warehousing and distribution to return management. Committed to high quality services, our business around the world have achieved various certifications such as ISO9001 quality management system, and Facility Security Requirements of the Transport Asset Protection Association. Our long-term relationship with customers attests to our quality and reliable services. Our dedication to service excellence is also recognised through various awards. Kerry Logistics received the "Supply Chain Asia Awards 2017: Care & Positive Work Environment of the Year" from the Supply Chain Asia Magazine for our outstanding contributions in serving the world's top brands in the field of supply chain and logistics. We are also regarded as the "Outstanding Global 3PL" at the Quamnet Outstanding Enterprise Awards 2017 for our contribution to the logistics industry. A list of awards that we have obtained

during the year has been detailed in the section headed "Awards and Citations" in this annual report.



#### IMPLEMENTING INNOVATION

With the growth of the global e-commerce, there has been an increasing demand for more reliable, accurate and transparent delivery services. KerrierVISION, a real-time internet-based solution we have developed, provides personalised support to our customers on tracking of inventory, freight, purchase order and delivery. The platform has enabled us to deliver greater cost effectiveness and shipment transparency to our customers.

As part of the KerrierVISION, the ePOD and Track & Trace system provides information for several business units about the road freight by tracking the location of the trucks, the remaining time to the destination, and the remaining distance to the destination. The ePOD and Track & Trace system allows Kerry Logistics to closely monitor the status of the delivery and provide timely notification to customers in the event of any delays.

Moreover, to encourage innovation in our services, we encourage our employees to contribute creative ideas to enhance our services by giving them cash reward.

#### **ENHANCING CUSTOMER EXPERIENCE**

Customer feedback is vital to our persistent pursuit of service excellence. We collect, assess and act on the inputs from our customers to meet or exceed our pledged service levels and their expectations. Our Group-level enquiry and complaint handling procedures, for example, stipulate that complaints should be acknowledged by written response within 24 hours upon receipt, followed up by comprehensive

follow-up procedures and remedial actions if the complaint is substantiated and valid. This forms part of our performance assessment criteria.

With the development of mobile technology and increasing integration of online and offline customer experience, our express business has designed, developed and deployed an application to extend shipment tracking to mobile devices. This allows our customers to easily track shipment progress anytime and anywhere. As of the end of 2017, Kerry Express has achieved over 4,000,000 downloads.

#### PROTECTING CUSTOMERS

The Group treats customer data with complete confidentiality and handles such data with due care. Our ISO27001-compliant information security management system guides our information management practices. An Information Security Management Policy is in place to prevent loss and leakage of confidential information, including customer data. The policy is well communicated to our employees in induction or regular refresher training. Well-established procedures are in place to guide the use of customer information for advertising of our services.

#### REGULATORY COMPLIANCE

In 2017, we were not aware of any incidents of noncompliance with laws and regulations that have a significant impact on the Group concerning product responsibility.



We work closely with a wide spectrum of suppliers such as airlines, shipping companies and landlords of leased logistics facilities to support our strong distribution network, which connects with more than 40 countries. We continue to strengthen the sustainability of our supply chain performance through building a collaborative and "win-win" relationship with our suppliers.

#### OPTIMISING COLLABORATION WITH SUPPLIERS

Kerry Logistics has a stringent supplier selection and management process in place. Prior to working with a new supplier, we conduct stringent supplier qualification assessments to ensure that they meet our standards and share our values. We remain vigilant on supply chain risks including those related to ESG through systematic performance evaluation and monitoring. This allows us to put contingency plans in place in advance to maintain high service reliability and business continuity. Performance of existing suppliers in areas such as quality, environmental management and occupational health and safety are evaluated regularly. Suppliers that fail to meet our performance are required to take timely correction and/or corrective actions; otherwise they will be suspended from doing business with us. In 2017, over 650 suppliers of our headquarters in Hong Kong have gone through our performance evaluation and over 98% of them retained acceptable or above performance.

We exert positive influence on our suppliers and work closely with them to meet our ESG standards by assisting them to understand the standards. Our suppliers are expected to adhere to our Social Responsibility Policy, which requires strong commitments to good ESG practices concerning ethical conduct, health and safety, employment and human right practices and environmental sustainability. We regularly converse with our suppliers to share knowledge and experience on good industry practices and exchange ideas to improve the overall sustainability of our supply chain performance.

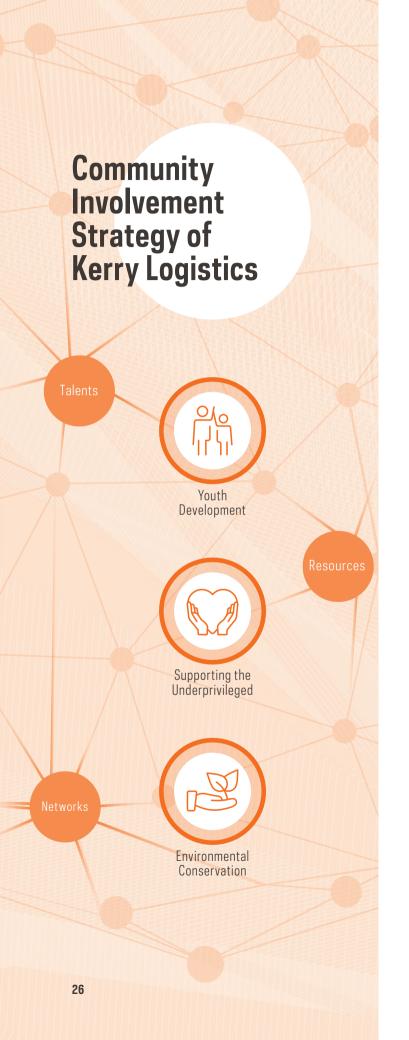


## **ANTI-CORRUPTION**

We operate our business with integrity, transparency and accountability. Our Global Anti-bribery Policy is well conveyed to employees through mandatory induction training. The Board sets a standard of zero tolerance to any form of bribery, corruption, extortion, money laundering or fraud. Malpractices are to be detected by use of effective monitoring and management controls that are in place. Meanwhile, our Whistleblowing Policy enables employees and third parties to report observed and suspected misconducts, irregularities and malpractices in a confidential manner. Reported cases will be followed up in a timely manner; confirmed cases will be reported to the Audit and Compliance Committee and management.

#### REGULATORY COMPLIANCE

During the year, the Group was not aware of any breach of laws and regulations that have a significant impact on the Group relating to anti-corruption.





Kerry Logistics has committed itself to serving the community by leveraging its talents, resources and networks. Our community involvement focus during the year demonstrates our care towards the youth, the underprivileged and the environment. In 2017, our headquarters in Hong Kong raised funds and contributed employee volunteering hours to support community initiatives run by different charitable organisations.

For the seventh consecutive year, we are proud to be named again as a "Caring Company" by the Hong Kong Council of Social Service in recognition of our continuous community involvement and contribution.

#### YOUTH DEVELOPMENT

Our future lies in the hands of the youth. We support initiatives and organisations that promote the rights and well-being of the children. During the year, we raised funds for UNICEF and engaged our employees to participate in various charitable activities organised by the organisation, including the UNICEF Charity Run, Little Artists Big Dreams Drawing Competition, and the Hong Kong Disneyland Marvel 10K Weekend running race.

#### SUPPORTING THE UNDERPRIVILEGED

We work to create a positive impact on society by helping those in need. We continue to support the development and education of children of migrant workers in major cities in Mainland China. We also provide free cold storage and distribution services to facilitate the supply of fresh and perishable food for families in need in Taiwan.

In June 2017, a rare flood struck Hunan Province, Mainland China, which devastated homes and businesses and displaced hundreds of families. We promptly responded by providing free logistics services for disaster relief goods and materials and forming a volunteer team to support the local government's relief efforts.

We are a supporter of a number of non-profit and charitable organisations, aiming to improve the wellbeing of the underprivileged. Our involvement includes monetary support, participation in community and charitable events, and in-kind support for community events.

Community Initiative	Partner	Beneficiary
Hong Kong Marathon – Corporate Challenge 2017	Hong Kong Amateur Athletic Association Limited	Hong Kong Paralympic Athletes
25th Green Power Hike	Green Power Ltd	Environmental education for next generation to learn to appreciate and cherish the nature
Race for Water 2017	A Drop of Life	Community of arid areas of Mainland China
Hong Kong Disneyland Marvel 10K Weekend 2017	Hongkong International Theme Parks Limited	The Children's Cancer Foundation
UNICEF Charity Run 2017	Hong Kong Committee for UNICEF	Children worldwide, especially in stopping mother-to-child transmission of HIV

#### **ENVIRONMENTAL CONSERVATION**

We believe that a good corporate citizen should take up the responsibility of building a greener and more sustainable community. In 2017, we launched "Bring Your Own Bowl" Campaign at KCC Staff Canteen in Hong Kong, to raise awareness about waste reduction and environmental protection. This initiative was intended to drive employees' behavioural change by encouraging them to bring their own reusable containers for lunch and refuse disposable utensils.

We also became a Corporate Partner of FOOD-CO through provision of storage and delivery supports. FOOD-CO is a food donation initiative run by St. James' Settlement to help reduce food waste and alleviate poverty by sharing surplus food.

In addition, during the year, we organised beach cleanup in Taiwan and raised funds through the "Green Power Hike" for Green Power, a Hong Kong-based NGO dedicated to supporting environmental education for the public.



Operating with an asset ownership model for greater service reliability and flexibility, we recognise that it is our responsibility to manage our environmental footprint, especially for self-owned logistics facilities. We work to make our operations greener through managing emissions, optimising the use of resources and protecting the natural environment and ecosystems that we rely on.



#### **DRIVING CONTINUOUS IMPROVEMENT**

To raise awareness and identify opportunities for improvement, we have established and implemented EMS in accordance with the recognised international standards at the business unit level. For example, our operations in Hong Kong, Mainland China and Singapore have enforced the EMS accredited with the ISO14001 standard.

At our headquarters in Hong Kong, we have set up a Green Committee comprising heads of key departments and business units to steer environmental initiatives. As part of the EMS, the Committee operates an "Annual Green Program" with an aim to monitor, improve and communicate environmental performance at our logistics operations.

#### SAVING ENERGY AND MANAGING GHG EMISSIONS

Guided by the Group's Environmental Policy, we endeavour to minimise our environmental footprint through reducing air and GHG emissions, optimising waste management and managing discharges to land and water.

In Hong Kong, we own and operate a fleet of 280 commercial vehicles and over 85% (2016: 80%) of them are Euro IV or more efficient models. Among these, 41 pre-Euro IV vehicles are scheduled to be replaced in two years. In 2017, we also deployed three hybrid trucks for logistics projects, as a participant to the Pilot Green Transport Fund supported by the Environmental Protection Department of the HKSAR Government. The Fund is established to support the testing of green and innovative technologies to the local public transport sector and goods vehicles.

To cut air and GHG emissions from our logistics business, we communicate good driving practices to our drivers of in-house delivery team. These include, for example, avoiding excessive vehicle idling and driving at consistent speed. Additionally, our logistics business is piloting delivery by electric vehicles in eastern China to drive greener road freight operation.

We also reduce GHG emissions through procuring and using energy efficient devices and installations. Our headquarters maintain a Green Specification List with options of environmentally friendly equipment to guide sustainable procurement practices. Since 2009, we have been progressively replacing T8 fluorescent light tubes with more energy efficient T5 model or LED lamps to reduce energy consumption and associated GHG emissions at our warehouses. As at 31 December 2017, over 7,400 light tubes have been replaced.

Renewable energy is introduced in our operations to lower our business carbon footprint. For example, we have installed solar panels on the rooftop of our warehouses in Beijing which saves about 40,000 kWh of purchased electricity per month and avoids the associated GHG emissions.

#### RESPONSIBLE WASTE MANAGEMENT AND MATERIAL USE

To promote responsible material use and waste management practices, we encourage our employees to reuse wooden pallets, boxes and cardboard containers as many times as possible prior to recycling. Durable logistics carts and plastic containers are preferred to avoid wasteful replacements as much as possible.

To reduce paper consumption at office, we are migrating from traditional hard copies to electronic copies for documentation.

#### **REDUCING WATER USE**

The industry that we are in is not considered highly water-intensive. In spite of this, we strive to conserve water in our daily operations. For example, we harvest rainwater for irrigating plants at our PC<sup>3</sup> warehouse.

#### INCORPORATING ECO-DESIGN IN LOGISTICS FACILITIES

We recognise that the way we operate has a direct impact on the environment and natural resources. Kerry Logistics' approach to addressing its environmental impacts is to focus on green design. Our state-of-the-art logistics facilities in Hong Kong and Singapore, namely PC³ and Kerry Tampines Logistics Centre, attained the LEED (Leadership in Energy and Environmental Design) (Gold) recognition for the eco-designs that benefit the environment. Additionally, PC³ is also the first industrial building in Hong Kong being certified with HK-BEAM (Building Environmental Assessment Method) (Gold).

#### REGULATORY COMPLIANCE

The Group was not aware of any other non-compliance of laws and regulations that have a significant impact on the Group relating to air and GHG emissions, discharges into water and land, and generation of hazardous and non-hazardous waste during 2017.

For details about our environmental performance, please refer to the data table headed "Environmental Key Performance Indicators of the Group for the Year ended 31 December 2017" on page 30 of this annual report.

#### ENVIRONMENTAL KEY PERFORMANCE INDICATORS OF THE GROUP FOR THE YEAR ENDED 31 DECEMBER 2017

The following environmental data are prepared in accordance with Appendix 27 of the Listing Rules issued by the Stock Exchange:

#### Environmental Data (Group)

Scope $1$ – Direct emissions and removalstonne $CO_2e$ Scope $2$ – Energy indirect emissionstonne $CO_2e$ Total non-hazardous waste producedtonneTotal energy consumptionkWh688,1Total direct energy consumptionkWh560,8Gasoline/PetrolkWh19,4DieselkWh533,8Liquefied Petroleum Gas (LPG)kWh7,5Total direct energy consumption intensityBy revenuekWh/Revenue (HKD'000)Total indirect energy consumptionkWh127,2	450 41 284,000 200,000 84,000 19,000 86,000 933,000
Total greenhouse gas (GHG) emissionstonne CO₂e2Scope 1 − Direct emissions and removalstonne CO₂e2Scope 2 − Energy indirect emissionstonne CO₂eTotal non-hazardous waste producedtonneTotal energy consumptionkWh688,1Total direct energy consumptionkWh560,9Gasoline/PetrolkWh19,4DieselkWh533,9Liquefied Petroleum Gas (LPG)kWh7,5Total direct energy consumption intensityBy revenuekWh/Revenue (HKD'000)Total indirect energy consumptionkWh127,2	284,000 200,000 84,000 19,000 86,000 333,000
Scope 1 - Direct emissions and removalstonne CO₂eScope 2 - Energy indirect emissionstonne CO₂eTotal non-hazardous waste producedtonneTotal energy consumptionkWh688,1Total direct energy consumptionkWh560,9Gasoline/PetrolkWh19,4DieselkWh533,9Liquefied Petroleum Gas (LPG)kWh7,5Total direct energy consumption intensityBy revenuekWh/Revenue (HKD'000)Total indirect energy consumptionkWh127,2	200,000 84,000 19,000 86,000 033,000
Scope 2 - Energy indirect emissionstonne CO₂eTotal non-hazardous waste producedtonneTotal energy consumptionkWh688,1Total direct energy consumptionkWh560,9Gasoline/PetrolkWh19,4DieselkWh533,9Liquefied Petroleum Gas (LPG)kWh7,5Total direct energy consumption intensityBy revenuekWh/Revenue (HKD'000)Total indirect energy consumptionkWh127,2	84,000 19,000 .86,000 933,000
Total non-hazardous waste produced tonne  Total energy consumption kWh 688,1  Total direct energy consumption kWh 560,9  Gasoline/Petrol kWh 19,4  Diesel kWh 533,9  Liquefied Petroleum Gas (LPG) kWh 7,5  Total direct energy consumption intensity  By revenue kWh/Revenue (HKD'000)  Total indirect energy consumption kWh 127,2	19,000 .86,000 .33,000
Total energy consumptionkWh688,1Total direct energy consumptionkWh560,9Gasoline/PetrolkWh19,4DieselkWh533,9Liquefied Petroleum Gas (LPG)kWh7,5Total direct energy consumption intensityBy revenuekWh/Revenue (HKD'000)Total indirect energy consumptionkWh127,2	.86,000 933,000
Total direct energy consumption kWh 560,9 Gasoline/Petrol kWh 19,4 Diesel kWh 533,9 Liquefied Petroleum Gas (LPG) kWh 7,5 Total direct energy consumption intensity By revenue kWh/Revenue (HKD'000) Total indirect energy consumption kWh 127,2	33,000
Gasoline/Petrol kWh 19,4  Diesel kWh 533,9  Liquefied Petroleum Gas (LPG) kWh 7,5  Total direct energy consumption intensity  By revenue kWh/Revenue (HKD'000)  Total indirect energy consumption kWh 127,2	
Diesel kWh 533,9 Liquefied Petroleum Gas (LPG) kWh 7,5 Total direct energy consumption intensity  By revenue kWh/Revenue (HKD'000)  Total indirect energy consumption kWh 127,2	58,000
Liquefied Petroleum Gas (LPG) kWh 7,5  Total direct energy consumption intensity  By revenue kWh/Revenue (HKD'000)  Total indirect energy consumption kWh 127,2	,
Total direct energy consumption intensity  By revenue	58,000
By revenue (HKD'000)  Total indirect energy consumption kWh 127,2	517,000
Total indirect energy consumption kWh 127,2	
1	18.22
Purchased electricity kWh 127.0	253,000
,	97,000
Towngas/Gas works gas consumption kWh 1	56,000
Total indirect energy consumption intensity	
By revenue (HKD'000)	4.13
Water consumption m <sup>3</sup>	507,000
Water consumption intensity	
By revenue (HKD'000)	0.02
Total packaging material tonne	
Total packaging material intensity	8,010
By revenue (HKD billion)	8,010



# **AWARDS AND CITATIONS**

## CORPORATE ACCOLADES

- LISTED COMPANIES
  (SEHK-HANG SENG
  INDEXES CONSTITUENTS)
  BOARDS
- LISTED COMPANIES
  (SEHK-HANG SENG
  INDEXES CONSTITUENTS)
  EXECUTIVE DIRECTORS

DIRECTORS OF THE YEAR AWARDS 2017



#### LISTED ENTERPRISES OF THE YEAR 2017

BLOOMBERG BUSINESSWEEK -LISTED ENTERPRISES OF THE YEAR AWARDS



#### OUTSTANDING GLOBAL 3PL

QUAMNET OUTSTANDING ENTERPRISE AWARDS 2017



#### MAIN BOARD CATEGORY

OUAM IR AWARDS 2016



#### **BESTIR COMPANY**

3RD INVESTOR RELATIONS AWARDS 2017 (MID CAP)



# BEST IN SECTOR - INDUSTRIALS

IR MAGAZINE AWARDS -GREATER CHINA 2017



## INDUSTRY RECOGNITION

# COMMENDATIONS FROM CUSTOMERS AND PARTNERS

GLOBAL FREIGHT SOLUTIONS PROVIDER OF THE YEAR

LLOYD'S LOADING LIST -GLOBAL FREIGHT AWARDS 2017



SUPPLIER OF THE YEAR 2017

SHANGHAI DISNEY RESORT



ASIA PACIFIC REGIONAL E-COMMERCE LOGISTICS SERVICE PROVIDER OF THE YEAR

2017 FROST & SULLIVAN ASIA PACIFIC BEST PRACTICES AWARDS



APPRECIATION AWARD FOR THE 10 CONSECUTIVE YEARS OF LOGISTICS SERVICE

CANON



BEST 3PL

BEST LOGISTICS
 SERVICE PROVIDER AIR FREIGHT

2017 ASIAN FREIGHT, LOGISTICS & SUPPLY CHAIN AWARDS



OUTSTANDING LOGISTICS PROVIDER 2017

**TENCENT** 



# Kerry Logistics has a total of 94 wins, from corporate accolades, industry recognition to commendations from customers and partners

LOCATION	AWARD	ORGANISER
CORPORATE ACC	DLADES	
Hong Kong	Directors of the Year Awards 2017  Listed Companies (SEHK – Hang Seng Indexes Constituents) Boards  Listed Companies (SEHK – Hang Seng Indexes Constituents) Executive Directors	The Hong Kong Institute of Directors
	Listed Enterprises of the Year 2017	Bloomberg Businessweek
	Quamnet Outstanding Enterprise Awards 2017: Outstanding Global 3PL	Quamnet
	Quam IR Awards 2016: Main Board Category	Quam IR
	Asia's Most Honored Company 2017	Institutional Investor
	2017 All-Asia Executive Team annual ranking (Transportation Sector)  • Most Honored Company  • Best CEO – William Ma  • Best CFO – Ellis Cheng  • Best IR Professional – Cheryl Yeung  • Best IR  • Best Analyst Days  • Best Website	Institutional Investor
	IR Magazine Awards – Greater China 2017  Best in Sector – Industrials Best Investor Event Most Progress in IR Certificate for Excellence in Investor Relations	IR Magazine
	3rd Investor Relations Awards 2017 (Mid Cap)  Best IR Company Best IR by CFO – Ellis Cheng Best IR in Corporate Transaction Best Investor Meeting	Hong Kong Investor Relations Association
	Hang Seng Corporate Sustainability Index Series: Member 2017-2018	Hang Seng Indexes Company Limited
	The Asset Triple A Treasury, Trade, Supply Chain and Risk Management Awards 2018: Best Asian Champion Solutions – Best Liquidity Management Solution	The Asset
	The Asset Treasury Industry Achievement Award: The Asset Triple A Treasurer of the Year - Regional	The Asset
	LeFonti Awards 2018: Excellence of the Year for Innovation & Leadership – Logistics Services – Global	LeFonti
	Hong Kong Green Organisation	Environmental Campaign Committee and Environmental Protection Department
	Caring Company 2017/2018	The Hong Kong Council of Social Service
Taiwan	IR Magazine Awards – Greater China 2017: Certificate for Excellence in Investor Relations	IR Magazine
	Al Service Application Contest 2017: Third Prize	Industrial Development Bureau, Ministry of Economic Affairs Microsoft, and IPO Forum
	Golden Pin Design Award 2017 – Visual Communication Design	Industrial Development Bureau, Ministry of Economic Affairs
	Outstanding Anti-Drugs Company 2017	Health Promotion Administration, Ministry of Health and Welfare
Italy	China Awards 2017: Capital Elite Award	The Italy-China Foundation and The Italian Chamber of Commerce in China
Singapore	Singapore SME 1000 Company – Emerging 2017	DP Information Group

	AWARD	ORGANISER
CORPORATE ACCOLAD	DES	
US	2016 Vision Awards: Annual Report Competition • Gold Award (Transportation & Logistics) • Top 40 Chinese Annual Reports of 2016 • Top 80 Annual Reports in the Asia-Pacific Region	League of American Communications Professionals
	2017 International ARC Awards Honors Winner: Interior Design – Logistics Enterprises	MerComm, Inc.
United Kingdom	The International Annual Report Design Awards 2017 Annual Report 2016 (Transportation & Logistics)  Gold Winner: Integrated Presentation Gold Winner: Design Execution – Interior Design Silver Winner: Design Execution – Photography Silver Winner: Design Concept – Interior Design Bronze Winner: Design Concept – Printing and Production	IADA International Limited
Thailand	International Standard Achievement	Quality Associates Ltd
Mainland China	Responsible Brand Award 2017	Committee of China Charity Festival
INDUSTRY RECOGNITION	ON	
United Kingdom	Global Freight Awards 2017: Global Freight Solutions Provider of the Year	Lloyd's Loading List
Singapore	2017 Frost & Sullivan Asia Pacific Best Practices Awards: Asia Pacific Regional E-Commerce Logistics Service Provider of the Year	Frost & Sullivan
	2017 Asian Freight, Logistics & Supply Chain Awards  Best 3PL  Best Logistics Service Provider – Air Freight	Asia Cargo News Magazine
	Payload Asia Awards 2017  Global Logistics Provider of the Year Regional Express Provider of the Year	Payload Asia Magazine
	Supply Chain Asia Awards 2017: Care & Positive Work Environment of the Year	Supply Chain Asia Magazine
US	Armstrong & Associates' Top Global Third-Party Logistics Providers (3PLs) Ranking  Top 50 Global 3PLs – Ranked No 28  Top 25 Global Air Freight Forwarders – Ranked No 18  Top 25 Ocean Freight Forwarders – Ranked No 7  Top 25 Global Warehousing 3PLs – Ranked No 12	Armstrong & Associates, Inc.
Mainland China	2016 Top 100 China IFF & Logistics Enterprises  Ranked No 10 Ranked No 9 in Air Freight Top 50 in Sea Freight Ranked No 5 in Warehousing	China International Freight Forwarders Association and International Business Daily
	China Logistics Industry Awards 2017: Top 10 Innovative Enterprises	China Communication and Transportation Association
	2017 Domestic Distribution Enterprise	China Association of Warehousing and Distribution
	2017 China Logistics Outstanding Enterprise	China Federation of Logistics & Purchasing
	2016 Shaanxi Province International Freight Forwarders: Ranked No 2 in Air Freight	Shaanxi International Freight Forwarders Association
	Most Influential Logistics Enterprise in Western China	Xi'an Municipal People's Government

LOCATION	AWARD	ORGANISER
INDUSTRY RECOGNIT	ION	
Thailand	Thailand e-Commerce Award: People's Choice 2017 – Excellent Delivery/Logistics Management of the Year	ETDA of the Ministry of Digital Economy and Society
India	Export Excellence Award 2015-16	MEPZ – Special Economic Zone, Ministry of Commerce & Industry, Government of India
	The 9th South East Cargo & Logistics Awards 2017  Freight Forwarder of the Year – Bengaluru Region  Customs Broker of the Year  Logistics Superbrand in South India  Newsmaker of the Year	Exim India Shipping Times
	All India Maritime and Logistics Awards 2017  Most Diversified Logistics Group of the Year  Customs Broker of the Year (Import)	Exim India Shipping Times
	Times Business Awards 2017  Best & 1st AFS Private Operator  1st Authorised Economic Operator in Logistics	Optimal Media Solutions
	Certificate of Merit	World Customs Organisation & Central Board of Excise and Customs, Government of India
Spain	The 19th Best Logistics Initiatives 2017	El Vigía
COMMENDATIONS FR	OM CUSTOMERS AND PARTNERS	
Hong Kong	Appreciation Award for the 10 Consecutive Years of Logistics Service	Canon
	Best Transportation Company 2016	Canon
	Best Distribution Partner – Runner-Up	NETGEAR
	Best Logistics Partner 2016	IDEC
Mainland China	Supplier of the Year 2017	Shanghai Disney Resort
	Outstanding Logistics Provider 2017	Tencent
	Excellent Logistics Service Provider	Lenovo
	2016 MBG Logistics Excellence	Lenovo
	Best Customer Service Award 2017	Xiaomi
	Excellent Carrier	Jingdong Mall
	Freight Safety Award 2016	XiamenAir
Taiwan	Million Dollar Sales Award 2016	China Airlines
Singapore	Top Agents Award 2016/2017	Singapore Airlines Cargo
	Top Sales Agent 2016	EVA Air
	Star Performance Award 2016 – Outstanding Sales Agent	Aerologic Airlines
Malaysia	Mega Tonners Award 2016	MASkargo
Philippines	Appreciation Award for Outstanding Cargo Support for the Year 2017	True North GSA Inc.
Mexico	Operator of the Year	Unilever

## **CORPORATE GOVERNANCE REPORT**

The Board of the Company is pleased to present this Corporate Governance Report in the Group's annual report for the year ended 31 December 2017.

#### CORPORATE GOVERNANCE PRACTICES OF THE COMPANY

The Group is committed to achieving high standards of corporate governance to safeguard the interests of Shareholders and to enhance corporate value and accountability.

The Company has applied the principles and code provisions as set out in the CG Code and its corporate governance practices are based on such principles and code provisions as set out in the CG Code. The Directors consider that for the year ended 31 December 2017, the Company has complied with the code provisions as set out in the CG Code.

The Company recognises the importance of transparency in governance and accountability to Shareholders. The Board believes that Shareholders can maximise their benefits from good corporate governance. Therefore, the Company regularly reviews its corporate governance practices to ensure alignment with generally acceptable practices and standards.

During the year, the Company received two wins at The Directors Of The Year Awards 2017 organised by The Hong Kong Institute of Directors and coorganised by the Financial Services and the Treasury Bureau of HKSAR Government, Securities and Futures Commission, and Hong Kong Exchanges and Clearing Limited. The Board and Mr MA Wing Kai William, Group Managing Director, were selected as Awardees in the Boards category and the Executive

Directors category of the Listed Companies (SEHK – Hang Seng Indexes Constituents), respectively.

The Board Award recognises the collective exemplary performance of the Board in guiding the Company to operate with integrity, transparency, and accountability whilst the Executive Director Award confers in appreciation of Mr Ma's attachment to good corporate governance in enterprise-wide perspective and adherence to transparency when communicating with the Board and management team.

#### A THE BOARD

#### 1 RESPONSIBILITIES OF THE BOARD

The Board is responsible for the leadership and control of the Company and is responsible for promoting the success of the Company by directing and supervising its affairs. The Board has established Board committees and has delegated to these Board committees various responsibilities as set out in their respective terms of reference. All relevant terms of reference (except for the Finance Committee and the Risk Management Committee) are published on the websites of the Stock Exchange and the Company.

All Directors have carried out their duties in good faith and in compliance with the standards of applicable laws and regulations, and have acted in the best interests of the Company and its Shareholders at all times. The biographical details of the Directors are set out in the section headed "Directors and Senior Management" of this annual report.

The Company has arranged appropriate directors and officers liability insurance in respect of legal action against the Directors. For more details, please refer to the section headed "Directors' Permitted Indemnity Provision" in the Report of Directors on page 86 of this annual report.

#### 2 DELEGATION OF MANAGEMENT FUNCTION

The Board is responsible for making all major decisions of the Company including: the approval and monitoring of all major policies of the Group, overall strategies and budgets, internal control and risk management systems, notifiable and connected transactions, nomination of directors, Company Secretary and other significant financial and operational matters.

All Directors have full and timely access to all relevant information as well as the advice and services of the Company Secretary, with a view to ensuring that Board procedures and all applicable rules and regulations are followed. Each Director is entitled to seek independent professional advice in appropriate circumstances at the Company's expense.

The day-to-day management, administration and operation of the Company are delegated to the senior management. The delegated functions are periodically reviewed by the Board. Approval has to be obtained from the Board prior to any significant transactions entered into by the abovementioned officers.

#### 3 BOARD COMPOSITION

The Board comprises the following Directors:

#### **Executive Directors**

Mr YEO George Yong-boon (Chairman)
Mr MA Wing Kai William (Group Managing
Director)
Mr ERNI Edwardo
Mr KUOK Khoon Hua

#### Non-executive Director

Mr CHIN Siu Wa Alfred

#### Independent Non-executive Directors

Ms KHOO Shulamite N K
(appointed on 3 July 2017)
Mr WAN Kam To
Ms WONG Yu Pok Marina
Mr YEO Philip Liat Kok
Mr ZHANG Yi Kevin (appointed on 3 July 2017)

The list of directors (by category) is also disclosed in all corporate communications issued by the Company from time to time pursuant to the Listing Rules. The Independent Non-executive Directors are expressly identified in all corporate communications pursuant to the Listing Rules.

Save as disclosed in the Prospectus and in this annual report, to the best knowledge of the Company, there are no financial, business, family, or other material relationships among members of the Board.



## 4 APPOINTMENT, RE-ELECTION AND REMOVAL OF DIRECTORS

The procedures and process of appointment, re-election and removal of directors are laid down in the Bye-laws. The Nomination Committee is responsible for reviewing the Board composition, developing and formulating the relevant procedures for nomination and appointment of directors, monitoring the appointment and succession planning of directors and assessing the independence of Independent Non-executive Directors.

Each of the Directors (including the Non-executive Director and Independent Non-executive Directors) has signed an appointment letter with the Company for an initial term commencing from his/her respective date of appointment until the next general meeting of the Company, at which he/she will be eligible for re-election. Upon being re-elected, the appointment of the director shall continue for a period of three years and until the conclusion of the third annual general meeting of the Company or such earlier date pursuant to the Bye-laws. The appointments are subject to the provisions of retirement and rotation of Directors in accordance with the Bye-laws.

In accordance with the Bye-laws, all Directors of the Company are subject to retirement by rotation no later than the third annual general meeting after he/she was last elected or re-elected.

#### 5 INDUCTION AND CONTINUING DEVELOPMENT FOR DIRECTORS

Each newly appointed director receives formal, comprehensive and tailored induction on the first occasion of his/her appointment, so as to ensure that he/she has appropriate understanding of the business and operations of the Company

and that he/she is fully aware of his/her responsibilities and obligations under the Listing Rules and relevant regulatory requirements.

The Directors are continually provided with information related to the developments in the legal and regulatory regime and the business and market environments to facilitate the execution of their responsibilities. Continuing briefing and professional development for Directors were arranged by the Company and its legal adviser.

According to records provided by the Directors, a summary of training received by the Directors for the year ended 31 December 2017 is as follows:

Name of Director	Training
Mr YEO George Yong-boon	✓*
Mr MA Wing Kai William	✓*
Mr ERNI Edwardo	✓*
Mr KUOK Khoon Hua	✓*
Mr CHIN Siu Wa Alfred	✓*
Ms KH00 Shulamite N K (appointed on 3 July 2017)	<b>√</b> #
Mr WAN Kam To	✓*
Ms WONG Yu Pok Marina	✓*
Mr YEO Philip Liat Kok	✓*
Mr ZHANG Yi Kevin (appointed on 3 July 2017)	<b>✓</b> #

- Director has attended training sessions arranged by the Company on "Regulatory Enforcement Trends for Hong Kong-listed Issuers and their Directors"; overview of business unit of food and beverage, Hong Kong & Macau vertical; overview on business model of India; and visits of various logistics centres of the Company in Chennai and Mumbai.
- # Director has attended training sessions arranged by the Company on "Regulatory Enforcement Trends for Hong Kong-listed Issuers and their Directors"; "Obligations of a Hong Kong Listed Company and its Directors"; and induction for new board members.

## 6 BOARD MEETINGS AND GENERAL MEETINGS NUMBER OF MEETINGS AND DIRECTORS' ATTENDANCE

Code Provision A.1.1 prescribes that at least four regular board meetings should be held each year at approximately quarterly intervals with active participation of majority of directors, either in person or through electronic means of communication.

The Board met four times during the year ended 31 December 2017 for discussing and approving the overall strategies and policies of the Company, reviewing and approving the audited annual results for the year ended 31 December 2016, unaudited interim results for the six months ended 30 June 2017, and discussing the reports and suggestions from all Board committees. The attendance records of each director at the Board meetings are set out below:

Name of Director	Meetings attended/ eligible to attend
Mr YEO George Yong-boon	4/4
Mr MA Wing Kai William	4/4
Mr ERNI Edwardo	4/4
Mr KUOK Khoon Hua	3/4
Mr CHIN Siu Wa Alfred	4/4
Ms KH00 Shulamite N K (appointed on 3 July 2017)	2/2
Mr WAN Kam To	4/4
Ms WONG Yu Pok Marina	4/4
Mr YEO Philip Liat Kok	4/4
Mr ZHANG Yi Kevin (appointed on 3 July 2017)	2/2

Other than the above full Board meetings, the Chairman (Mr YEO George Yong-boon) also held an annual meeting with the Directors without the presence of any of the other Executive Directors. The attendance of such Directors at the meeting is as follows:

Name of Director	Meeting attended/ eligible to attend
Mr YEO George Yong-boon	1/1
Mr CHIN Siu Wa Alfred	1/1
Ms KH00 Shulamite N K	1/1
Mr WAN Kam To	1/1
Ms WONG Yu Pok Marina	1/1
Mr YEO Philip Liat Kok	1/1
Mr ZHANG Yi Kevin	1/1

The Company held one annual general meeting on 29 May 2017 during the year ended 31 December 2017. All proposed Shareholders' resolutions put to the above general meeting were resolved by poll vote and were duly passed. The vote tally of each such resolution was set out in the Company's announcement released on the day of the general meeting.

The attendance of the members of the Board and/or each Board committee in the general meeting is as follows:

## Other capacity (during the period of membership)

	Remuneration Committee	Audit and Compliance Committee	Nomination Committee	Finance Committee	Risk Management Committee	Meeting attended/ eligible to attend
Mr YEO George Yong-boon	✓		<b>√</b>	✓		1/1
Mr MA Wing Kai William				✓	✓	1/1
Mr ERNI Edwardo				✓	✓	1/1
Mr KUOK Khoon Hua	✓		✓			0/1
Mr CHIN Siu Wa Alfred		✓				0/1
Ms KH00 Shulamite N K (appointed on 3 July 2017)	✓		✓			N/A
Mr WAN Kam To	✓	✓				1/1
Ms WONG Yu Pok Marina		✓	✓			1/1
Mr YEO Philip Liat Kok			✓			1/1
Mr ZHANG Yi Kevin (appointed on 3 July 2017)	✓	✓				N/A

#### PRACTICES AND CONDUCT OF MEETINGS

Annual meeting schedules and draft agenda of each meeting are made available to Directors in advance.

Notices of regular Board meetings are served to all Directors at least 14 days before the meetings. For other Board and committee meetings, reasonable notices are generally given.

Board papers together with all appropriate, complete and reliable information are sent to all Directors at least three days before each Board meeting or committee meeting to keep the Directors apprised of the latest developments and financial position of the Company and to enable them to make informed decisions. The Board and each Director also have separate and independent access to the senior management whenever necessary.

The senior management (including the general manager) attend all regular global executive committee meetings, chaired by the Group Managing Director and where necessary, other Board and committee meetings to advise on business developments, financial and accounting matters, statutory and regulatory compliance, corporate governance and other major aspects of the Company.

The Company Secretary is responsible for taking and keeping minutes of all Board meetings and committee meetings except for the Remuneration Committee meetings, minutes of which are taken by the secretary of the Remuneration Committee appointed by the chairman of the Remuneration Committee. Draft minutes are normally circulated to Directors for comment within a reasonable time after each meeting and the final version is open for Directors' inspection.

The Bye-laws contain provisions requiring directors to abstain from voting and not to be counted in the quorum at meetings for approving transactions in which such directors or any of their associates have a material interest.

#### 7 INDEPENDENT NON-EXECUTIVE DIRECTORS

During the year, the Board at all times met the requirements of the Listing Rules relating to the appointment of Independent Non-executive Directors representing at least one-third of the Board and at least one Independent Non-executive Director possessing appropriate professional qualifications, or accounting or related financial management expertise.

Prior to their respective appointment, each of the Independent Non-executive Directors has submitted a written statement to the Stock Exchange confirming their independence and has undertaken to inform the Stock Exchange as soon as practicable if there is any subsequent change of circumstances which may affect their independence. The Company has also received a written confirmation from each of the Independent Non-executive Directors in respect of their independence. The Company considers all Independent Non-executive Directors to be independent in accordance with the independence requirements set out in the Listing Rules.

The Independent Non-executive Directors take an active role in Board meetings, contribute to the development of strategies and policies and make sound judgment in various aspects. They will take lead when potential conflicts of interest arise. They are also members of various Board committees and devote sufficient amount of time and attention to the affairs of the Company.

#### B CHAIRMAN AND CHIEF EXECUTIVE

Code Provision A.2.1 stipulates that the roles of chairman and chief executive should be separate and should not be performed by the same individual.

The Chairman of the Board is Mr YEO George Yong-boon, who provides leadership for the Board and is responsible for chairing the meetings, managing the operations of the Board and ensuring that all major and appropriate issues are discussed by the Board in a timely and constructive manner. He is also responsible for setting the strategic vision, direction and goals of the Group and he participated in the Group's strategic and key operational decision-making processes. He is the primary responsible person for ensuring that good corporate governance practices and procedures are established, and that appropriate steps are taken to provide effective communication with Shareholders and that their views are communicated to the Board as a whole.

The Group Managing Director is Mr MA Wing Kai William, who performs the functions of the chief executive and is responsible for overseeing the operations and investment as well as exploring new business opportunities for the Group.

To facilitate discussion of all key and appropriate issues by the Board in a timely manner, the Chairman of the Board co-ordinates with the senior management to provide adequate, complete and reliable information to all Directors for consideration and review.

#### C BOARD COMMITTEES

The Board has established five committees, namely, the Remuneration Committee, Audit and Compliance Committee, Nomination Committee, Finance Committee and Risk Management Committee, for overseeing particular aspects of the Company's affairs. All of these five committees of the Company are established with defined written terms of reference.

The majority of the members of the Remuneration Committee, Audit and Compliance Committee and Nomination Committee are Independent Non-executive Directors. The members of the Finance Committee are Executive Directors, while members of the Risk Management Committee are Executive Directors and members of the senior management.

The Board committees are provided with sufficient resources to discharge their duties and, upon reasonable request, are able to seek independent professional advice in appropriate circumstances, at the Company's expense.

#### 1 REMUNERATION COMMITTEE

The Board has established a remuneration committee with written terms of reference in compliance with paragraph B.1 of the CG Code. The Remuneration Committee consists of three Independent Non-executive Directors, being Ms KHOO Shulamite N K, Mr WAN Kam To and Mr ZHANG Yi Kevin, and two Executive Directors, being Mr YEO George Yong-boon and Mr KUOK Khoon Hua. Mr MA Wing Kai William has stepped down as a member of the Remuneration Committee and Mr KUOK Khoon Hua has been appointed as a member of the Remuneration Committee on 23 March 2017. Ms WONG Yu Pok Marina and Mr YEO Philip Liat Kok have

stepped down as members of the Remuneration Committee and Ms KHOO Shulamite N K and Mr ZHANG Yi Kevin have been appointed as members of the Remuneration Committee on 3 July 2017. Mr WAN Kam To has stepped down as chairman of the Remuneration Committee and Ms KHOO Shulamite N K has been appointed as chairman of the Remuneration Committee on 1 March 2018.

The primary duties of the Remuneration Committee include, but are not limited to: (i) making recommendations to the Board on the policy and structure for all remuneration of Directors and senior management and on the establishment of a formal and transparent procedure for developing policies on such remuneration; (ii) reviewing and approving the management's remuneration proposals with reference to the Board's corporate goals and objectives and ensuring that it is consistent with contractual terms and are reasonable and appropriate; and (iii) determining the terms of the remuneration package of the Directors and senior management with reference to their time commitment and responsibilities, and employment condition in the Group, and comparable companies.

The Remuneration Committee held two meetings during the year ended 31 December 2017 to consider the reports and recommendations on the remuneration policy of the Company from external human resources consultant, to review the remuneration policy and structure of the Company, to make recommendations to the Board on determining the annual remuneration packages of the Executive Directors and the senior management and other related matters.

The attendance records of the Remuneration Committee are set out below:

Name of Director	Board Capacity (during the period of	eligible to
Name of Director	membership)	attend ———
Mr YEO George Yong-boon	Chairman	2/2
Mr MA Wing Kai William (stepped down on 23 March 2017)	Group Managing Director	1/1
Mr KUOK Khoon Hua (appointed on 23 March 2017)	ED	1/1
Ms KH00 Shulamite N K (appointed as member and chairman on 3 Jul 2017 and 1 March 2018 respectively)		1/1
Mr WAN Kam To (stepped down as chairman on 1 March 2018)	INED	2/2
Ms WONG Yu Pok Marina (stepped down on 3 July 2017)	INED	1/1
Mr YEO Philip Liat Kok (stepped down on 3 July 2017)	INED	0/1
Mr ZHANG Yi Kevin (appointed on 3 July 2017)	INED	1/1

The Remuneration Committee has the delegated responsibility to determine the remuneration packages of the individual Executive Directors and the senior management.

The remuneration for the Executive Directors and senior management comprises salary and discretionary bonus.

Salaries are reviewed annually. Salary increases of Executive Directors and senior management are made where the Remuneration Committee believes that adjustments are appropriate to reflect performance, contribution, increased responsibilities and/or by reference to market/ sector trends.

In addition to salary, Executive Directors and senior management are eligible to receive a discretionary bonus, the amount of which shall be reviewed and approved by the Remuneration Committee who shall take into consideration factors such as market conditions as well as corporate and individual performances.

In order to attract, retain and motivate executives and key employees serving any member of the Group, Directors and senior management are also eligible to participate in the Company's Post-IPO Share Option Scheme.

For the year ended 31 December 2017, the Non-executive Directors (including Independent Non-executive Directors) and the members of the Board committees (other than Executive Director(s)), were entitled to the following annual fees:

Annual fee	Amount (HK\$)	Basis of pro-rating for the year
As NED/INED	300,000	Period of directorship
As Remuneration Committee member/chairman	40,000/80,000	Period of membership
	5,000	Attendance rate at meetings
As Audit and Compliance Committee member/chairman	100,000/150,000	Period of membership
	5,000	Attendance rate at meetings
As Nomination Committee member	30,000	Period of membership
	5,000	Attendance rate at meetings
As Finance Committee member*	N/A	Period of membership
	N/A	Attendance rate at meetings
As Risk Management Committee member*	N/A	Period of membership
	N/A	Attendance rate at meetings

<sup>\*</sup> All members of the Finance Committee are Executive Directors, and all members of the Risk Management Committee are either Executive Directors or members of the senior management of the Company. Annual fee or attendance fee for being a committee member is therefore not applicable.

Details of the remuneration paid to each of the Directors for the year ended 31 December 2017 are set out in note 12 to the Financial Statements.

The remuneration paid to each of the senior management members of the Group (as named in the section of "Senior Management") by band for the year ended 31 December 2017 is set out in note 12 to the Financial Statements.

#### 2 AUDIT AND COMPLIANCE COMMITTEE

The Board has established an audit and compliance committee in compliance with Rule 3.21 of the Listing Rules and paragraph C.3 as well as paragraph D.3 of the CG Code. The written terms of reference of the Audit and Compliance Committee were revised in 2015 to reflect the amendments to the CG Code which

came into effect on 1 January 2016. The revised terms of reference were set out in the Company's announcement released on 16 November 2015 and were made available on the websites of the Stock Exchange and the Company.

The written terms of reference of the Audit and Compliance Committee were further revised on 24 November 2017 to specifically required the duty on the part of the Audit and Compliance Committee to meet at least once a year with the Company's auditors without the Company's executive Directors or management present. The revised terms of reference were set out in the Company's announcement released on 24 November 2017 and were made available on the websites of the Stock Exchange and the Company.

The Audit and Compliance Committee consists of three Independent Non-executive Directors, being Mr WAN Kam To, Ms WONG Yu Pok Marina and Mr ZHANG Yi Kevin and one Non-executive Director, being Mr CHIN Siu Wa Alfred. The chairman of the Audit and Compliance Committee is Ms WONG Yu Pok Marina, who holds the appropriate professional qualifications as required under Rules 3.10(2) and 3.21 of the Listing Rules. Mr ZHANG Yi Kevin has been appointed as a member of the Audit and Compliance Committee on 3 July 2017.

The primary duties of the Audit and Compliance Committee include, but are not limited to: (i) reviewing and monitoring the relationship of the external auditor and the Group, particularly the independence and objectivity and effectiveness of the external auditor; (ii) providing an independent view of the effectiveness of the financial reporting process, internal control, compliance and risk management systems of the Group; (iii) overseeing the audit process and performing other duties and responsibilities as assigned by the Board; (iv) developing, reviewing and monitoring the Company's policies and practices on corporate governance, compliance with legal and regulatory requirements and requirements under the Listing Rules; (v) reviewing the financial information of the Company and ensuring compliance with accounting standards and reviewing significant adjustments resulting from audit; and (vi) developing, reviewing and monitoring the code of conduct applicable to the Company's employees and Directors.

As at the date of this annual report, the Audit and Compliance Committee has considered and reviewed the accounting principles and practices adopted by the Group and has discussed matters in relation to internal control and financial reporting with the management. The Audit and Compliance Committee considers that the financial results for the year ended 31 December 2017 are in compliance with the relevant accounting standards, rules and regulations and appropriate disclosures have been duly made.

The Audit and Compliance Committee held four meetings during the year ended 31 December 2017 to review the audited annual results and financial report for the year ended 31 December 2016, the financial reporting and the compliance procedures, the corporate governance policy and practice, the internal audit plan and reports, the unaudited interim results and financial report for the six months ended 30 June 2017, the non-exempt continuing connected transaction for the year ended 31 December 2017, the training for and the continuing professional developments of the Directors and senior management, the policies and practices regarding compliance with laws and regulations, the financial, operational and compliance monitoring, the risk management control, the work of the internal and external auditor, as well as the service fees due to the external auditor.

The attendance records of the Audit and Compliance Committee are set out below:

Name of Director	Board Capacity (during the period of membership)	Meetings attended/ eligible to attend
Mr CHIN Siu Wa Alfred	NED	4/4
Mr WAN Kam To	INED	4/4
Ms WONG Yu Pok Marina (Chairman)	INED	4/4
Mr ZHANG Yi Kevin (appointed on 3 July 2017)	INED	2/2

The Company's results for the year ended 31 December 2017 have been reviewed by the Audit and Compliance Committee on 20 March 2018.

The Audit and Compliance Committee reported that it had duly performed its duties relating to the corporate governance functions and it was not aware of any terms of corporate governance being violated during the year ended 31 December 2017.

#### 3 NOMINATION COMMITTEE

The Board has established a nomination committee with written terms of reference in compliance with paragraph A.5 of the CG Code. The Nomination Committee consists of two Executive Directors, being Mr YEO George Yong-boon and Mr KUOK Khoon Hua, and three Independent Non-executive Directors, being Ms KHOO Shulamite N K, Ms WONG Yu Pok Marina and Mr YEO Philip Liat Kok. The chairman of the Nomination Committee is Mr YEO George Yong-boon. Mr KUOK Khoon Hua and Ms KHOO Shulamite N K have been appointed as members of the Nomination Committee on 3 July 2017.

The primary duties of the nomination committee include, but are not limited to (i) identifying, selecting and recommending to the Board appropriate candidates to serve as Directors and general manager of the Company, and identify candidates for succession planning; (ii) overseeing the process for evaluating the performance of the Board; (iii) developing, recommending to the Board and monitoring nomination guidelines for the Company; and (iv) assessing the independence of Independent Non-executive Directors.

The Nomination Committee held three meetings during the year ended 31 December 2017 to review the structure, size, composition and diversity (including the skills, knowledge, experience, gender, age, cultural and educational background, ethnicity, professional experience and length of service) of the Board to ensure that the Board has a balance of expertise, skills and experience appropriate for the requirements of the business of the Company, to recommend the appointment of the additional Independent Non-executive Directors and to assess the independence of the Independent Non-executive Directors.

The attendance records of the Nomination Committee are set out below:

Name of Director	Board Capacity (during the period of membership)	Meeting attended/ eligible to attend
Mr YEO George Yong- boon (Chairman)	Chairman	3/3
Mr KUOK Khoon Hua (appointed on 3 July 2017)	ED	1/1
Ms KH00 Shulamite N K (appointed on 3 July 2017)	INED	1/1
Ms WONG Yu Pok Marina	INED	3/3
Mr YEO Philip Liat Kok	INED	3/3

Prior to the listing of the Company on 19 December 2013 and up to the year ended 31 December 2017, the composition and diversity of the Board were considered by taking into account the Board Diversity Policy including the necessary balance of skills and experience appropriate for the requirements of the business development of the Company and for effective leadership. All the Executive Directors possess extensive and diversified experience in management and broad industrial experience such as the logistics industry, government authorities and other companies. The Non-executive Director and the five Independent Non-executive Directors possess professional knowledge in management, finance, accountancy, human resources and science and technology, respectively with broad and extensive experience in business advisory and management, respectively.

Where vacancies on the Board arise, the Nomination Committee will carry out the selection process in accordance with the Board Diversity Policy of the Company and by making reference to a range of diversity perspectives, including but not limited to the skills, professional experience, knowledge and length of service of the proposed candidates, cultural and educational background, the Company's needs and other relevant statutory requirements and regulations.

#### 4 FINANCE COMMITTEE

The Board has established a finance committee in compliance with paragraphs D.2 and D.3 of the CG Code with written terms of reference since March 2014. The Finance Committee consists of three Executive Directors, being Mr YEO George Yong-boon, Mr MA Wing Kai William and Mr ERNI Edwardo. The chairman of the Finance Committee is Mr YEO George Yong-boon.

The primary duties of the Finance Committee include, but are not limited to: (i) review and approve all significant acquisitions, investments, disposal of assets, contracts and variations, and new project commitments, (ii) review and approve all major treasury policies and products on financing, derivatives and financial risk management; and (iii) review and approve the banking facilities and the granting of guarantees and indemnities; whereby the financial impact of each of the incidents/activities stated above falls under certain threshold as specified in the terms of reference.

The Finance Committee passed resolutions in writing in lieu of meeting by all committee members during the year ended 31 December 2017 to review and approve deeds of gift, allotment of shares and lapse of options pursuant to the Pre-IPO Share Option Scheme and/or Post-IPO Share Option Scheme, corporate guarantees, corporate card service agreement and terms of reference annually.

#### 5 RISK MANAGEMENT COMMITTEE

The Board has established a risk management committee with written terms of reference in compliance with paragraph C.2 of the CG Code in November 2015. The Risk Management Committee consists of two Executive Directors, being Mr MA Wing Kai William and Mr ERNI Edwardo, and two members of the senior management. The chairman of the Risk Management Committee is Mr MA Wing Kai William.

The primary duties of the Risk Management Committee include, but are not limited to: (i) evaluate the Company's risk management system; (ii) review and advise the Board on the implementation and effectiveness of the Company's risk management system and policies; (iii) discuss the risk management system with the management to ensure that the management has performed its duties in establishing and maintaining an effective risk management system, including adequacy of resources, staff qualifications and experience, training programmes and budget of the Company's risk management function; (iv) consider major findings and investigation on risk management matters as delegated by the Board; and (v) conduct an annual review of the Company's risk management system.

The Risk Management Committee oversees and monitors the risk management system of the Company on an ongoing basis and reviews with our management continuously throughout the year the scope, adequacy and effectiveness of the Company's corporate accounting and financial controls, risk management systems, and any related significant findings regarding risks or exposures and considers recommendations for improvement of such controls. The review covers all material controls, including financial, operational and compliance controls. Such systems are designed to manage rather than eliminate the risk of failure to achieve business objectives, and can only provide reasonable and not absolute assurance against material misstatement or loss. For details of the review, please refer to the section headed "G. Risk Management and Internal Controls" on page 51 of this annual report.

In conducting annual review, the Risk Management Committee considers in particular factors including (a) the changes, since the last annual review, in the nature and extent of significant risks, and the Company's ability to respond to changes in its business and the external environment; (b) the scope and quality of management's ongoing monitoring of risks and of the internal control systems, and where applicable, the work of our internal audit function and other assurance providers; (c) the extent and frequency of communication of monitoring results to the Board which enables it to assess control of the Company and the effectiveness of risk management; (d) significant control failings or weaknesses that have been identified during the period; and (e) other factors which affect the effectiveness of the Company's risk management system.

The Risk Management Committee held two meetings during the year ended 31 December 2017 to review gap analysis on the Group's transfer pricing policy conducted by the external consultant, succession plan, cyber security, and risk register development.

The attendance records of the Risk Management Committee are set out below:

Name of Director	Board Capacity (during the period of membership)	Meeting attended/ eligible to attend
Mr MA Wing Kai William (Chairman)	Group Managing Director	2/2
Mr ERNI Edwardo	ED	2/2
Two members of the senior management	N/A	2/2

#### D MODEL CODE FOR SECURITIES TRANSACTIONS

The Company has adopted the Model Code. Specific enquiries have been made to all the Directors and the Directors have confirmed that they have complied with the Model Code during the year ended 31 December 2017 and up to the date of this annual report.

The Company's employees, who are likely to be in possession of inside information of the Company, are also subjected to the Model Code for securities transactions. No incident of non-compliance of the Model Code by the employees was noted by the Company.

## E DIRECTORS' RESPONSIBILITIES FOR FINANCIAL REPORTING

The Directors acknowledge their responsibility for preparing the Financial Statements and for ensuring the Financial Statements are published in a timely manner.

The Board is responsible for presenting a balanced, clear and understandable assessment of annual and interim reports, inside information announcements and other financial disclosures required by the Listing Rules and other regulatory requirements.

The senior management has provided such explanation and information to the Board as necessary to enable the Board to carry out an informed assessment of the financial information and position of the Company put to the Board for approval.

#### F EXTERNAL AUDITOR AND AUDITOR'S REMUNERATION

The statement of the external auditor of the Company about its reporting responsibilities for the Financial Statements is set out under the section headed "Independent Auditor's Report" in this annual report.

The external auditor of the Company will be invited to attend the annual general meeting to answer questions about the conduct of the audit, the preparation and content of the auditor's report and auditor's independence.

During the year ended 31 December 2017, the remuneration paid to the external auditor (including its other member firms) of the Company in respect of audit services and non-audit services (primarily, due diligence work, and taxation services) amounted to HK\$12,726,000 and HK\$9,564,000 respectively.

The Auditor, PricewaterhouseCoopers, Hong Kong, will retire and offer itself for re-appointment at the forthcoming AGM.

#### G RISK MANAGEMENT AND INTERNAL CONTROLS

The risk management and internal control systems are designed to manage rather than eliminate the risk of failure to achieve business objectives, and can only provide reasonable and not absolute assurance against material misstatement or loss. The Board considers the risk management and internal control systems of the Group are effective and adequate.

The Board is responsible for maintaining an adequate risk management and internal control system to safeguard Shareholders' investments and Company's assets, and reviewing the effectiveness of such on an annual basis through the Audit and Compliance Committee and Risk Management Committee. The risk profile of the Company is collectively discussed and defined by the senior management of the Company. The risk profile identifies major risks and defines acceptable levels for each risk type. Risks that exceed the approved risk appetite shall be adjusted by transferring, sharing or eliminating them, or by implementing other risk mitigation measures, with the aim of reducing the quantum and frequency of loss.

During the year ended 31 December 2017, the Board has conducted a review on the effectiveness of the risk management and internal control systems of the Group and is of the view that such systems are effective. The review has covered the financial, operational and compliance aspects of the Group.

The Risk Management Committee is of the view that risk management and internal control shall be in line with the Company's operation scale, business scope, competition and risk level, and shall be adjusted in a timely manner according to the changes in circumstances.

A summary of major work conducted by the Company during the reporting period in relation to risk management and internal control is as follows:

• Management is responsible for setting the appropriate tone from the top. The members of Risk Management Committee met with senior management and regional heads from time to time to identify major risks and uncertainties pertaining to the Group's business through the process of risk identification and assessment. Once major risks were identified, the Risk Management Committee endeavored to evaluate and compare the level of risks identified against predetermined acceptable levels of risk;

- The Company also adopts a bottom-up approach which involves the identification of risks in major operating activities by regional heads. For risk management and monitoring, regional heads communicated with the heads of business units, departments and divisions from time to time to monitor risks identified and come up with measures and response plans to manage and mitigate risks identified in day-to-day business operations. The Risk Management Committee also followed-up periodically the implementation of such measures and response plans;
- The management evaluated the design and operating effectiveness of the internal control regarding financial reporting for 2017 and did not discover any material weaknesses as a result of the evaluation;
- The management reviewed the systems, policies and procedures on disclosure of inside information including annual review of the policy on inside information disclosure. Further, with a view to identifying, handling and disseminating inside information in compliance with the SFO, procedures including pre-clearance on dealing in Company's securities by Directors and designated members of the management, notification of regular blackout period and securities dealing restrictions to relevant Directors and employees, identification of project by code name and dissemination of information to stated purpose and on a need-to-know basis have been implemented by the Company to guard against possible mishandling of inside information within the Group;

- A whistleblowing policy and system had been established for employees and those who deal with the Company to raise concerns, in confidence, about possible improprieties in any matter relating to the Company and the Audit and Compliance Committee has reviewed such policy and system and ensured that proper arrangement are in place for fair and independent investigation of the matters:
- The Company maintained a mechanism for rectifying internal control defects under which the relevant department heads have clear responsibilities of rectifying internal control defects in their respective departments ranging from legal, regulatory to operation;
- During the reporting period, the Company's internal audit department provided independent assurance as to the adequacy and effectiveness of the Company's risk management and internal control systems. The financial condition, operational control and compliance control of the Company were examined by the internal audit department according to the audit plan approved by the Audit and Compliance Committee and the Board. Different audit areas were assigned according to risk priority. The internal audit department assisted the Board to monitor the effectiveness of the risk management and internal control systems. After completion of an internal audit, analysis, appraisals, recommendations related to the activities inspected were formulated. The internal audit department reported to the Audit and Compliance Committee and the

Board about internal audit findings, internal audit recommendation and the management responses. In addition, the internal audit function maintained a regular dialogue with the Company's external auditors so that both are aware of the significant factors which may affect their respective scope of work.

## H COMMUNICATIONS WITH SHAREHOLDERS AND INVESTORS

The Company considers that effective communication with Shareholders is essential for enhancing investor relations and investor understanding of the Group's business performance and strategies. The Company also recognises the importance of transparency and timely disclosure of corporate information, which will enable Shareholders and investors to make the best investment decisions.

The general meetings of the Company are expected to provide a forum for communication between the Board and the Shareholders. The Chairman of the Board as well as chairmen of the Remuneration Committee, Audit and Compliance Committee, Nomination Committee and Risk Management Committee and, in their absence, other members of the respective committees are available to answer questions at Shareholders' meetings.

To promote effective communication, the Company maintains a website at www.kerrylogistics.com, where information and updates on the Company's business developments and operations, financial information, corporate governance practices and other information are available for public access.

The Company has established the Shareholders Communication Policy since the listing of the Company on 19 December 2013 and continually reviews it on a regular basis to ensure its effectiveness.

#### I SHAREHOLDERS' RIGHTS

To safeguard Shareholders' interests and rights, separate resolutions are proposed at Shareholders' meetings on each substantial issue, including the election of individual directors

Shareholders should direct their enquiries about their shareholdings to the Company's branch share registrar and transfer office in Hong Kong, namely, Tricor Investor Services Limited at Level 22, Hopewell Centre, 183 Queen's Road East, Hong Kong. Shareholders who wish to put enquiries to the Board can send their enquiries to the Company Secretary who will ensure these enquiries to be properly directed to the Board. Shareholders may at any time make a request for the Company's information to the extent such information is publicly available. Corporate communication of the Company will be provided to Shareholders in plain language and in both English and Chinese versions to facilitate Shareholders' understanding. Shareholders have the right to choose the language (either English or Chinese) or means of receipt of the corporate communications (in hard copy or through electronic means).

Shareholders holding not less than one-tenth of the paid-up capital of the Company may deposit a requisition to convene a special general meeting and state the purpose therefor at the Company's registered office in Bermuda at Canon's Court, 22 Victoria Street, Hamilton HM12, Bermuda. Shareholders who wish to put forward proposals

for the Company's consideration at the general meetings can send their proposals to the Company Secretary.

All resolutions put forward at a general meeting will be taken by poll pursuant to the Listing Rules. Shareholders who are unable to attend the general meeting can appoint proxies to attend and vote at the general meeting. The Chairman of the general meeting will provide explanation of the detailed procedures for conducting a poll and then answer questions (if any) from the Shareholders regarding voting by way of poll. In addition, the poll results will be posted on the websites of the Company and of the Stock Exchange after the Shareholders' meeting.

#### J COMPANY SECRETARY

Ms LEE Pui Nee, the Company Secretary, is a full-time employee of the Company and has day-to-day knowledge of the Company's affairs. She reports to the Chairman, Group Managing Director and Chief Financial Officer. All Directors have access to the advice and services of the Company Secretary to ensure the Board procedures, and all applicable law, rules and regulations, are followed.

During the year ended 31 December 2017, the Company Secretary has complied with Rule 3.29 of the Listing Rules by taking no less than 15 hours of relevant professional training.

#### K CONSTITUTIONAL DOCUMENTS

There are no changes in the Memorandum of Continuance and Bye-laws of the Company during the year ended 31 December 2017.

# DIRECTORS AND SENIOR MANAGEMENT

## **EXECUTIVE DIRECTORS**

#### YEO George Yong-boon

Aged 63, has been the Chairman of the Company since August 2012 and became an Executive Director of the Company in November 2013. Mr Yeo has been a director of KHL since July 2016.

From 1988 to 2011, Mr Yeo served for 23 years in the Singapore Government, as Minister of State for Finance, then as Minister for Information and the Arts, Health, Trade and Industry, and Foreign Affairs. Prior to 1988, Mr Yeo served in various capacities in the Singapore Army, Republic of Singapore Air Force and Defence Ministry, including Chief-of-Staff of the Air Staff and Director of Joint Operations and Planning in the Defence Ministry, attaining the rank of Brigadier-General.

Mr Yeo was a member of the Mentor Group and Governing Board of Nalanda University and became its Second Chancellor until November 2016. Mr Yeo is a member of the Berggruen Institute on Governance, the Harvard Business School Board of Dean's Advisors, the International Advisory Board of IESE Business School, the International Advisory Panel of Peking University, the International Advisory Council of Eco Forum Global Guiyang, the Economic Development Commission of Hong Kong, the International Advisory Committee of National Graduate Institute for Policy Studies and the International Advisory Committee of Mitsubishi

Corporation (a company listed on the Tokyo Stock Exchange with stock code 80580). Mr Yeo was a member of the Vatican Council Commission for Reference on the Organization of the Economic-Administrative Structure of the Holy See and became a member of the Vatican Council for the Economy from February 2014.

Mr Yeo has been an independent non-executive director of AIA Group Limited (a company listed on the Stock Exchange with stock code 1299) since November 2012 and an independent director of New Yangon Development Company Limited, owned by the Yangon Region Government, since December 2017. He had served as a non-independent non-executive director of Wilmar International Limited (a company listed on the Singapore Stock Exchange with stock code F34) from November 2014 to December 2017.

Mr Yeo was awarded Philippines' Order of Sikatuna, India's Padma Bhushan and Australia's Honorary Officer of the Order of Australia

Mr Yeo graduated from Cambridge University with a double first in engineering in 1976 and also obtained a master of business administration degree (Baker Scholar) from Harvard Business School in 1985. Mr Yeo is a visiting scholar at Lee Kuan Yew School of Public Policy of National University of Singapore.

#### MA Wing Kai William

Aged 56, is the Group Managing Director of the Company.

Mr Ma joined the group of KHL in September 1990 and served as an executive director of KPL from March 2004 to November 2013.

In June 1999, Mr Ma became director and general manager of Kerry Godown Holdings (BVI) Limited ("Kerry Godown"). He then transformed Kerry Godown into Kerry Warehouse Holdings Limited and successfully spearheaded the formation of the Company in 2000. During the entire restructure and transformation of the Company, he established full-fledged logistics services locally, regionally and globally. Business territories spread from Hong Kong to Mainland China, from Asia Pacific to Europe, the Americas, and Africa. He was designated as Deputy Chairman & Managing Director of the Company in April 2004 and since spinning off of the Company from KPL in December 2013, he has been Group Managing Director as of to date. Mr Ma has also been a director of Kerry TJ since November 2008.

Mr Ma had served as Director and/or an Advisory Board Member in various HKSAR government committees, quasi-government bodies, nongovernment organisations and education institutions over the years.

In November 2017, Mr Ma was selected as an awardee for Directors of Year Awards 2017 in the Executive Directors category of Listed Companies (SEHK - Hang Seng Indexes Constituents) organised by The Hong Kong Institute of Directors.

Mr Ma obtained his bachelor of science (management sciences) honours degree from the University of Lancaster, the United Kingdom in 1985, and completed an executive supply chain program at Harvard Business School in 2000.

#### **ERNI Edwardo**

Aged 56, has been the Executive Director of the Company with executive responsibility over China since November 2013. In 2015, he took on the additional duties of developing Russia, CIS countries, Japan, and South Korea, becoming Managing Director - China & North Asia. Mr Erni first became a Director of the Company in 2011. He was also a director of Kerry TJ from June 2010 to June 2016.

As part of his duties, Mr Erni manages a wide portfolio of warehousing companies and logistics platforms in China. He joined the Company in January 1994 and has accrued over 20 years of experience in China's fast growing logistics industry. To entrench his involvement in the industry, Mr Erni serves as vice-chairman of several industry associations, including: the China Federation of Logistics & Purchasing, the Integrated Transport Federation of China Communications and Transportation Association, China Association of Warehouses and Storage, and Beijing Logistics Association.

To continually advance his professional development, Mr Erni completed several advanced management and professional study programmes focusing on strategy and leadership, including: a joint Tsinghua and University of North Carolina E-commerce & Informatization on the Logistic Industry Programme in 2015; a Harvard Business School programme in association with the School of Management at Fudan University in 2013; and management courses held by Tianjin University in 2011, Peking University in 2009, and Tsinghua University in 2008. Mr Erni obtained a Master of Business degree in Logistics Management from the Royal Melbourne Institute of Technology, Australia in 2005.

### NON-EXECUTIVE DIRECTOR

#### **KUOK Khoon Hua**

Aged 39, has been an Executive Director of the Company since November 2013. Mr Kuok is the Chairman of KHL, and a director of KGL and Kuok (Singapore) Limited. Both KGL and KHL are the controlling shareholders of the Company.

Mr Kuok has been a non-executive director of KPL since June 2015, a non-independent non-executive director of Wilmar International Limited (a company listed on the Singapore Stock Exchange with stock code F34) since July 2016 and an independent director of Sea Limited (a company listed on the New York Stock Exchange with stock code SE) since October 2017.

Mr Kuok obtained a Bachelor's degree in Economics from Harvard University in 2003.

#### CHIN Siu Wa Alfred

Aged 61, has been the Non-executive Director of the Company since November 2013.

Mr Chin has served as group vice president at Shangri-La Asia Limited ("SA") (a company listed on the Stock Exchange with stock code 69) since February 2017 and had served as vice president of development at SA from February 2004 to September 2007. Mr Chin had served as a director of KPL from September 2007 to January 2017 and had been re-designated as an executive director of KPL from July 2009 to January 2017. He had also served as a co-managing director of KPL from August 2013 to September 2015. Mr Chin served as general manager of Zhongshan City Tourism Group Company, a state owned enterprise primarily engaged in the business of tourism development, from January 1996 to May 2002, where he was responsible for the day-to-day general management, asset management, and business development primarily for the China market.

Mr Chin graduated from South China Normal University in 1986 and completed an advanced management programme at Harvard Business School in 2002.

## INDEPENDENT NON-EXECUTIVE DIRECTORS

#### KH00 Shulamite N K

Aged 56, has been the Independent Non-executive Director of the Company since July 2017.

Ms Khoo was Group Chief Human Resource Officer of AIA Group Limited ("AIA Group") (a company listed on the Stock Exchange with stock code 1299) and a member of AIA Group's Executive Committee. She was responsible for spearheading AIA Group's overall human capital strategies and implementation across a diversity of markets, geographies and culture. Prior to joining AIA Group in 2011, Ms Khoo was the Group Executive Vice President and Global Head of Human Resources of AXA Group SA (a company listed on Euronext Paris with stock code CS and OTCOX International Premier with stock code AXAHY), based in Paris, with global responsibility for the group's leadership and people development strategy. She joined AXA Group in 2005 as Regional Head, Human Resources & Internal Communications for AXA Asia, based in Hong Kong. Ms Khoo spent the early part of her career with Prudential plc (a company listed on the London Stock Exchange with stock code PRU, the New York Stock Exchange with stock code PUK and the Stock Exchange with stock code 2378) and worked in different frontline businesses, client services and operational roles in Singapore and Hong Kong. Between 1984 and 2004, she has served in different roles as Regional

Head of Human Resource of Asia of Prudential Corporation Asia, as well as Head of Human Resource, Head of Insurance Operations and Head of Underwriting and Claims of Prudential Singapore.

Ms Khoo was a member of the International Advisory Panel of the Singapore Public Service Division from 2011 to 2017. She has been a Chartered Fellow of the Chartered Institute of Personnel and Development since 2013.

Ms Khoo gained her Bachelor of Science degree from University of Toronto, Canada in 1983.

#### **WAN Kam To**

Aged 65, has been the Independent Non-executive Director of the Company since November 2013.

He was a partner of PricewaterhouseCoopers Hong Kong & China, and had been a practicing accountant in Hong Kong for over 30 years with extensive experience in auditing, finance, advisory and management.

Mr Wan serves as an independent non-executive director of several companies listed on the Stock Exchange, including A-Living Services Co., Ltd. (a company listed on the Stock Exchange on 9 February 2018 with stock code 3319) since August 2017, China Resources Land Limited (stock code: 1109) since March 2009, Fairwood Holdings Limited (stock code: 52) since September 2009, Harbin Bank Co., Ltd. (stock code: 6138) since October 2013, Huaneng Renewables Corporation Limited (stock code: 958) since August 2010, KFM Kingdom Holdings Limited (stock code: 3816) since September 2012, Shanghai Pharmaceuticals Holding Co., Ltd. ("SPH") (stock code: 2607) since June 2013 and Target Insurance (Holdings) Limited (stock code: 6161) since November 2014. SPH is also listed on the Shanghai Stock Exchange with stock code 601607. He has also served as an

independent director of China World Trade Center Co., Ltd. (a company listed on the Shanghai Stock Exchange with stock code 600007) since November 2016.

Mr Wan had served as an independent non-executive director of Dalian Port (PDA) Company Limited (a company listed on the Stock Exchange with stock code 2880 and the Shanghai Stock Exchange with stock code 601880) from June 2011 to June 2017 and S. Culture International Holdings Limited (a company listed on the Stock Exchange with stock code 1255) from May 2013 to July 2017.

Mr Wan is a Fellow Member of Hong Kong Institute of Certified Public Accountants and the Association of Chartered Certified Accountants. He graduated from the accounting department of Hong Kong Polytechnic (now known as Hong Kong Polytechnic University) with a higher diploma in 1975.

#### WONG Yu Pok Marina JP

Aged 69, has been the Independent Non-executive Director of the Company since November 2013.

Ms Wong has served as an independent nonexecutive director of KPL since May 2008. She is also the chairman of the audit and corporate governance committee and the remuneration committee and a member of the nomination committee of KPL.

Ms Wong had worked with PricewaterhouseCoopers ("PwC") for over 30 years, specialising in PRC tax and business advisory services, and has extensive experience in advising both Hong Kong and foreign investors on the structuring of their businesses and investments in China. Ms Wong retired as a partner from PwC in July 2004, and joined Tricor Services Limited as a director from September 2004 to February 2006.

Ms Wong serves as an independent non-executive director of Hong Kong Ferry (Holdings) Company Limited (a company listed on the Stock Exchange with stock code 50) since May 2008 and Luk Fook Holdings (International) Limited (a company listed on the Stock Exchange with stock code 590) since

August 2013. She had served as an independent director of China World Trade Center Co., Ltd. (a company listed on the Shanghai Stock Exchange with stock code 600007) from November 2010 to November 2016.

Ms Wong is a Fellow Member of the Hong Kong Institute of Certified Public Accountants and the Association of Chartered Certified Accountants. Ms Wong obtained a higher diploma in Accountancy from Hong Kong Technical College (now known as Hong Kong Polytechnic University) in 1968 after completing a three-year full-time course in accountancy from 1965 to 1968.

#### YEO Philip Liat Kok

Aged 71, has been the Independent Non-executive Director of the Company since November 2013.

He is an independent non-executive director of City Developments Limited (a company listed on the Singapore Stock Exchange with stock code C09) since May 2009. He is also an independent director of Hitachi Ltd (a company listed on the Tokyo Stock Exchange with stock code 6501) since June 2012. Mr Yeo is the chairman of Economic Development Innovations Singapore Pte Ltd, Hexagon Development Advisors Pte Ltd and SPRING Singapore, a Singapore Government agency for enterprise development. He is currently an independent director of the supervisory board of Baiterek National Managing Holding in Kazakhstan. He was the chairman and independent director of Ascendas India Trust (a trust listed on the Singapore Stock Exchange with stock code CY6U) from June 2007 to July 2016.

From 1986 to 2013, Mr Yeo has been a member of the United Nations Committee of Experts on Public Administration and the World Health Organization Expert Working Group on Research & Development Financing, Special Adviser for

Economic Development in the Prime Minister's office of the Singapore Government, Senior Adviser for Science and Technology in the Ministry of Trade and Industry of the Singapore Government, Chairman of the Agency for Science, Technology and Research, in Singapore, Chairman and Co-Chairman for the Economic Development Board.

Mr Yeo obtained a bachelor's degree in applied science in industrial engineering in 1970 and an honorary doctorate degree in engineering from the University of Toronto, Canada in 1997. He obtained a master of science degree in systems engineering from the then University of Singapore (now known as the National University of Singapore ("NUS")) in 1974 and a master of business administration degree from Harvard University in 1976. He received a doctor of medicine degree from Karolinska Institutet, Sweden in 2006, an honorary doctor of science degree from Imperial College London, United Kingdom in 2007, an honorary doctor of letters degree from NUS in 2011, an honorary doctor of law degree from Monash University of Australia in 2011 and an honorary fellowship of King's College London, United Kingdom in 2017.

#### **ZHANG Yi Kevin**

Aged 47, has been the Independent Non-executive Director of the Company since July 2017.

Mr Zhang is the founder and Managing Director of Hereditas Capital Management (Asia) Limited. Prior to that, Mr Zhang was a co-founder and Managing Partner of Ascendent Capital Partners from 2011 to 2018, a Managing Partner of Trustbridge Partners from 2009 to 2011, and was with Goldman Sachs Asia LLC ("Goldman Sachs") from 1994 to 2009. During his time at Goldman Sachs, Mr Zhang acted in various roles as Managing Director and Head of Asian Fixed Income Sales in the Securities Division. Partner and Head of China Financing Group in the Investment Banking Division, and Partner and Co-Head of the Asian Special Situations Group in the Securities Division. Mr Zhang also served on Goldman Sachs' Asian Management Committee. Firm Business Practices Committee and China Operating Committee.

Mr Zhang currently co-chairs the Yale School of Management Greater China Board of Advisors. He is also a member of the Yale Center Beijing Advisory Committee, a governor of The Independent Schools Foundation in Hong Kong, and a board director of The Silver Lining Foundation in China.

Mr Zhang earned his Master of Business Administration from Yale School of Management in 1994.

## SENIOR MANAGEMENT

#### **ANG Keng Lam**

Aged 71, has been a Senior Advisor of the Company since he resigned as Chairman of the Company in August 2012. Mr Ang was the Chairman of the Company from July 2000 to August 2012 and a Director of the Company from December 1991 to August 2012.

He has been the chairman of China World Trade Center Co., Ltd. (a company listed on the Shanghai Stock Exchange) since December 2004. Mr Ang was a director of KHL from September 1999 to September 2016 and the chairman of KPL from August 2003 to June 2008. Mr Ang was the vice chairman of Beijing Properties (Holdings) Limited (a company listed on the Stock Exchange) ("BPHL") from March 2011 to December 2012. He is currently a consultant of BPHL. Mr Ang was a non-executive director of Allgreen Properties Limited from November 2003 to November 2014. Mr Ang was a member of the National Committee of the Chinese People's Political Consultative Conference from January 1998 to March 2013.

Mr Ang obtained a bachelor's degree in engineering from the University of Western Australia and a master's degree in business administration from the University of Toronto. He also attended and completed the International Advanced Management Programme at Harvard Business School in 1998.

#### BENJAATHONSIRIKUL Kledchai

Aged 62, joined the Group in July 2000 and is currently the Managing Director - Greater Mekong Region in charge of logistics operations of the Group in Thailand, Cambodia, Myanmar and Laos. He is also a director of Kerry Logistics (Thailand) Limited, a subsidiary of the Company, and other subsidiaries in Thailand.

Mr Benjaathonsirikul is also an independent director and an audit committee member of Shangri-La Hotel Public Company Limited in Thailand (a company listed on The Stock Exchange of Thailand). He has over 25 years of experience in port logistics and transport-related businesses. Mr Benjaathonsirikul manages a fully integrated logistics operation in Thailand ranging from freight forwarding to distribution and transport and port logistics.

He obtained a bachelor of laws degree from the University of Birmingham, United Kingdom in 1978.

#### **BLANK Thomas Alfred**

Aged 57, joined the Group in November 2015 as Managing Director – Europe. He is also a director of Kerry Logistics Holding (Europe) Limited, a whollyowned subsidiary of the Company headquartered in Europe. Mr Blank is in charge of the IFF business in Europe of the Group.

He has over 35 years of experience in the logistics and freight management industry. Prior to joining the Group, Mr Blank held key management positions in several multinational companies based in Europe and South East Asia, responsible for areas extensively from management, sales and marketing, business development and business solutions, account management and pricing.

Mr Blank has been a certified forwarding merchant awarded by Nuremberg Chamber of Commerce and Industry, Germany since 1982.

#### **CHENG Chi Wai Ellis**

Aged 53, joined the Group in August 2009 as Chief Financial Officer.

Mr Cheng is a Fellow of the Association of Chartered Certified Accountants, the Hong Kong Institute of Certified Public Accountants, as well as a chartered accountant and a chartered secretary.

Mr Cheng has approximately 30 years of experience in auditing, financial control and corporate finance and previously worked in an international accounting firm and held key finance positions in companies whose shares are listed on the Main Board of the Stock Exchange.

He is an adviser of the Advisory Board to Hong Kong Auxiliary Medical Service Officers' Club and a member of the Audit Committee of the Hong Kong Committee for UNICEF.

Mr Cheng has a bachelor of arts degree in accountancy from The Hong Kong Polytechnic University and an executive master's degree in business administration from The Chinese University of Hong Kong.

#### **HUNG Wai Shing Jeffrey**

Aged 52, joined the Group in September 1999, and is currently the Regional Financial Director of the Company. Mr Hung joined the warehouse division of the group of KHL in May 1991. He was transferred to the Hong Kong properties division of the group of KHL in August 1993 before joining the Company.

Mr Hung is a Fellow of the Hong Kong Institute of Certified Public Accountants. He obtained a bachelor of arts degree from City Polytechnic of Hong Kong (now known as City University of Hong Kong) in 1992.

#### **KO Fuk Yuen Kenneth**

Aged 46, joined the Group in April 2010 as the Executive Director - International Freight Forwarding. Mr Ko is also a director of Kerry Freight (Hong Kong) Limited, a wholly-owned subsidiary of the Company, and responsible for the development of the global freight forwarding business of the Group.

He has over 25 years of experience in the logistics industry. He was a vice-chairman of the executive committee of Hongkong Association of Freight Forwarding and Logistics Limited from 2011 to 2015.

Mr Ko obtained a bachelor of management studies degree from the University of Hong Kong in 2003.

#### LAU Kin Pui Samuel

Aged 51, joined the Group in April 2000. Mr Lau is currently the Deputy Managing Director - Integrated Logistics with the responsibility of overseeing the integrated logistics business of the Group.

He has over 20 years of experience in the logistics industry. Mr Lau is a committee member of the Hong Kong Logistics Development Council under the Transport and Housing Bureau of the Hong Kong Government and the Logistics Services Advisory Committee in the Hong Kong Trade Development Council.

Mr Lau obtained a bachelor of arts degree in business studies from City Polytechnic of Hong Kong (now known as City University of Hong Kong) in 1991.

#### LEE Wai Shun Wilson

Aged 51, joined the Group in April 2004. Mr Lee is the Director of Information Technology and is responsible for overseeing the global information technology development of the Group.

He has over 25 years of experience in information system development and technology management in a number of multinational listed companies.

Mr Lee obtained a bachelor of science degree from The Chinese University of Hong Kong in 1989 and a master of science degree in corporate governance and directorship from Hong Kong Baptist University in 2010.

#### SHEN Chung-Kui

(Also known as Richard SHEN), aged 75, has been the Chairman of Kerry TJ since November 2008.

He has over 45 years of experience in the logistics industry, ranging from trucking, container terminal, port operation, warehousing businesses and documentation. He is responsible for overseeing the Taiwan logistics operations of the Group.

Mr Shen is currently the chairman of the Hong Kong Business Association in Taiwan. He is also an executive committee member of the Federation of Hong Kong Business Associations Worldwide.

Mr Shen graduated from the Shipping and Transportation Management Faculty of the National Taiwan Ocean University in 1972. He also completed various training courses, including Dale Carnegie Course Training in San Francisco, United States in 1983, General Management Program at Ashridge College in London, United Kingdom in 1993 and Shipping Management research study at China Maritime Institute, Taiwan in 1988.

#### TAN Kai Whatt Robert

Aged 61, joined the Group in January 2004 as a director of a subsidiary of the Company. Mr Tan is the Managing Director – South & South East Asia and is responsible for the development and expansion of the Group's network in South and South East Asia, including Singapore, Malaysia, Indonesia, Thailand, Vietnam, India, Bangladesh, Pakistan, the Philippines, Sri Lanka and the Middle East. He has 23 years of experience in the logistics industry.

Mr Tan obtained his master's degree from the Asian Institute of Management in the Philippines in 2003.

#### **YIP Kam Sang Alan**

Aged 58, joined the Group in September 2012 and is currently the Executive Director - Regional Operations in charge of logistics operations, business expansion, sales and marketing, and development of the Group's network in Americas and Oceania, including Canada, United States, Mexico, Brazil, LATAM region, Australia and New Zealand. Mr Yip has developed and implemented a comprehensive management and operation analysis system, which has improved the operations efficiency, service capability, and overall business performance of the Group. He manages a fully integrated logistics operation in these regions ranging from freight forwarding, warehousing, domestic trucking, perishable and cold chain, to distribution.

Prior to joining the Group, Mr Yip worked in the United States for over 25 years in various high technology, financial and Government sectors.

Mr Yip graduated from the University of Wisconsin with a bachelor degree in mathematics and computer science and also from the University of Illinois with a master of science degree in electrical engineering and computer sciences.

## REPORT OF DIRECTORS

The Directors are pleased to present this annual report together with the Financial Statements.

#### PRINCIPAL ACTIVITIES

The Group operates as a leading logistics service provider in Asia principally engaged in IL and IFF businesses. The principal activities of the Company are as follows:

- IL services, including storage and value-added services, trucking and distribution, returns management and various ancillary services, primarily in Asia;
- (ii) leasing of warehousing space in Hong Kong; and
- (iii) IFF services intra-Asia and between Asia and Europe to transport cargo using air freight, ocean freight and cross-border road freight forwarding services.

Details of the principal activities of the principal subsidiaries are set out in note 39 to the Financial Statements. There were no significant changes in the nature of the Group's principal activities during the year ended 31 December 2017.

#### **RESULTS**

The results of the Group for the year ended 31 December 2017 are set out in the section headed "Statement of Accounts" of this annual report.

#### **BUSINESS REVIEW**

#### OVERVIEW AND PERFORMANCE OF THE YEAR

The global economic growth has been on an upswing, riding on the recovery in investment, manufacturing, and trade activities. Strengthened consumer confidence in the US and Europe led to healthy global demand and increased imports. The overall performance of Asia remained robust, driven by pronounced external demand and rising domestic consumption. Factory activity was particularly strong in Mainland China, Taiwan, and India, with a surge in new orders and output.

Buoyed by the continued strength in global e-commerce, the sound performance of APEX in the Americas, and the accelerating growth of its express business in Thailand, Kerry Logistics performed better in 2017 2H when compared to 1H. The Group continued to record a positive annual growth for the eighth consecutive year, and achieved a 28% growth in turnover and a 13% increase in core operating profit in 2017.

The Company is of the view that core net profit is a key financial indicator of our operating performance and provides useful information regarding our ability to generate profit and cash from our principal business operations and related investments. We monitor core net profit, which is not a standard measure under HKFRSs, to provide additional information about our operating performance. Core net profit represents our profit attributable to the Shareholders before the after-tax effect of change in fair value of investment properties. We have chosen to subtract the after-tax effect of change in fair value of investment properties in our calculation

of core net profit because our management does not take into account changes in fair value of investment properties when evaluating our operating performance, making planning decisions or allocating resources. The Company does not engage in selling investment properties during our normal course of business and, accordingly, management considers that changes in fair value of investment properties are unlikely to be realisable and therefore are less meaningful to our business operations.

Discussion on the Company's performance of the year is set out in the section headed "Management Discussion and Analysis - Results Overview" of this annual report.

#### **ENVIRONMENTAL POLICIES AND PERFORMANCE**

The Company strives to develop and operate an environmental management system that sets high standards on pollution prevention, preservation of natural resources and adherence to environmental laws and regulations. We require all our employees and contractors to adhere to this policy. We believe our high environmental standards can put us in better position to compete with other logistics service providers in light of the rising environmental initiatives of multinational corporations.

Our efforts in environmental protection have been well recognised. The Company has obtained the international certification of ISO14001, an internationally agreed standard that sets out the requirements for an environmental management system.

We care about our environment and work to make our operations greener through managing emissions, optimizing the use of resources and protecting the natural environment and ecosystems that we rely on.

The Board has overall responsibility for our ESG strategy and reporting. In line with the CG Code, the Board is responsible for evaluating and determining

our ESG related risks, and ensuring that appropriate and effective ESG risk management and internal control systems are in place. A confirmation regarding the effectiveness of these systems has been provided to the Board during the year ended 31 December 2017

Further details are set out in the sections headed "Environmental, Social and Governance Report - Value Created for Our Environment" and "Corporate Governance Report - Risk Management and Internal Controls" of this annual report.

Discussion on our compliance with relevant environmental laws and regulations is set out in the section headed "Compliance with relevant Laws and Regulations" in this Report of Directors.

## COMPLIANCE WITH RELEVANT LAWS AND REGULATIONS REGULATORY COMPLIANCE

The Group has complied with the requirements under the Companies Ordinance, the Listing Rules, the SFO and the CG Code for, among other things, the disclosure of information and corporate governance. The Group has adopted the Model Code.

IL and IFF businesses are not heavily regulated in any of the countries and territories in which we operate. Unlike our suppliers (such as airlines and shipping lines) or customers (such as manufacturers and retailers in various industries), we do not own or operate any aircraft or vessels, nor are we principally engaged in the manufacture or sale of any industrial or consumer products. We are therefore not subject to any material legal or regulatory requirements which apply to the air transportation or shipping industries or any of our customers' industries.

During the year, there were no findings notified to us by any regulatory authority in the jurisdictions in which we operate of any material non-compliance with any law or regulation to which the businesses are subject.

#### LICENSING REQUIREMENTS

The Group is required to comply with the regulatory requirements to obtain and maintain certain licences and permits in the jurisdictions in which we operate. Many of these licences and permits are subject to regular review, replacement or renewal.

Each of our local management teams performs its own function to ensure that we maintain the necessary licences and permits to operate our businesses in each jurisdiction. The Group has been able to renew our major licences and permits without significant difficulties during the year.

#### **ENVIRONMENTAL PROTECTION**

We have not been subject to any fines or legal action involving any material non-compliance with any relevant environmental regulations, nor are we aware of any threatened or pending action by any relevant environmental regulatory authority.

## KEY RELATIONSHIPS WITH STAKEHOLDERS FMPI OYFES

People are the backbone of our operations and the key to our success as the leader in providing exceptional services. We are committed to creating opportunities for our employees to develop their full potential by considering all aspects of their lives. We firmly believe in the power and possibility of the next generation and strives to nurture these talents through our comprehensive MT Programme.

The YEA, established in 2001, has been supporting our strategic growth by grooming high-calibre talent. The YEA is comprised of four systematic programmes which are tailored for candidates at various stages of their career development.

We are committed to creating real value for employees through rewarding careers, workplace quality and work-life balance. To echo our core values VOICE, we provide regular on-the-job trainings, reward schemes and job secondment/ relocation opportunities for all employees to propel work excellence within the global scope. We believe these measures could further enhance employee involvement and engagement as part of a team.

#### CUSTOMERS

We currently serve more than 40 of the Top 100 Brands (ranked by Interbrand, a well-recognised global brand consultancy) across a wide spectrum of industries. By leveraging our experience in serving the supply chains in various industries, we have developed significant industry expertise and applied innovative processes across industries to better serve our customers. We have been successful in offering industry-specific solutions, including the fashion and lifestyle, electronics and technology, food and beverage, fast-moving consumer goods, industrial and material sciences, automotive, and pharmaceutical and healthcare industries.

Our one-stop services range from vendor-managed inventory, cold chain management, nationwide warehousing and distribution to return management. Committed to high quality services, our business, around the world have achieved various certifications such as ISO9001 quality management system, and Facility Security Requirements of the Transport Asset Protection Association.

Within most of these industries, we manage outsourced supply chains that are sophisticated, regional in scale and critical to our customers' core business. This creates opportunities for us to become an integral part of our customers' operations. In addition, we have established long-standing relationships with many of our key customers, which are due in part to our ability to continually meet or exceed their requirements for quality and reliability of service. We believe our supply chain solutions have offered our customers compelling value propositions, making us their preferred logistics service provider.

#### **SUPPLIERS**

Our main suppliers include airlines and shipping lines from which we procure air or ocean cargo space in connection with our freight forwarding business. We do not enter into any long-term supply contracts or any firm commitment to purchase air or ocean cargo space for freight forwarding purposes.

Our suppliers also include landlords of leased logistics facilities that we manage in connection with our IL business, as well as suppliers of goods in connection with our trading business. We manage a large portfolio of leased logistics facilities located primarily in Asia.

#### INDUSTRY AWARDS AND ACCREDITATIONS

We have received a number of industry awards and accreditations in recognition of our leading position and achievements in the logistics services industry in Asia. Details are set out in the section headed "Awards and Citations" of this annual report.

#### CORPORATE SOCIAL RESPONSIBILITY

Details of corporate social responsibility are set out in the section headed "Environmental, Social and Governance Report" of this annual report.

#### KEY RISKS AND LINCERTAINTIES

The Board has continuously monitored those areas which are likely to pose more significant risks to the Company based on the results of the risk assessment interviews previously conducted by external auditor. The Company has implemented various measures to mitigate these risks or uncertainties. Further reviews are set out in the section headed "Corporate Governance Report - Risk Management and Internal Controls".

#### UNCERTAINTIES IN THE GLOBAL BUSINESS ENVIRONMENT

Uncertainties over political and economic situations worldwide expose the Group to the risk of non-sustainable growth. The bearish market view triggered downward adjustments in sales and production targets resulting in a decline in cargo volume.

The Group has been mitigating this risk by diversifying its business portfolio, markets and customer pools in order to minimize the adverse impact on its business with quick response to market changes.

#### INTEGRATION OBSTACLES

The Group expands its network and global coverage mainly through mergers and acquisitions. Differences in operation models, culture and availability of resources may hinder the integration of the new member into the Group if not properly monitored.

To mitigate this, a robust due diligence process has been in place to ensure the target companies are the right acquires. Integration checklists in all aspects including human resources, finance, information technology, legal and compliance etc. have been set up. The Company has outsourced to develop a smart integration playbook to enhance the control of the integration progress. Our Internal Audit will conduct independent check on the governance and performance of the acquired business.

#### SUCCESSION PLANNING AND POTENTIAL LOSS OF TALENTS

The Group currently places heavy reliance on certain key managerial members. There has been succession planning prepared for certain divisions of the Company.

The Group has mitigated this by using the MT Programme, which has been developed under The YEA since 2001, to nurture staff with high potential to be future management, hiring remuneration consultant to benchmark salary level of management to the Company's competitors, re-organising the management structure with more short-term incentives to management, and implementing succession plan for areas in need, particularly for key management.

## CONCERNS OVER KEY INFORMATION SYSTEMS (BOTH OPERATIONAL AND FINANCIAL)

Due to the nature of the business, the Group cannot afford any information technology disruption. Therefore, efficient maintenance and recovery of information technology systems are very important to the Group. The ability to develop systems within a reasonable timeframe to support business needs is also critical.

To mitigate this, periodic disaster recovery plan and drill tests are performed. The Group will also outsource or relocate part of the development or maintenance of the systems to third parties in a cost-effective manner. System integration and automate data flows are performed to reduce human interference in order to reduce the risks of human error and time of data processing. During the year, the Company had also engaged external consultant to carry out cyber security risk assessment to assess its cyber protection capabilities.

#### CREDIT RISK IN RELATION TO COUNTERPARTIES

Adverse performance of the Group's customers due to decline in the demand of their products will increase the Group's counterparties risk with these customers. Long credit period of top customers may lead to unsatisfactory cash flow of the Group.

The Group has mitigated this by tightening account receivables and setting up credit monitoring controls, for example, to produce a periodic credit report consisting of top 50 to 100 customers for management review. Tighten protective measures are implemented, for example, by the holding of customers' stocks stored in the Group's facilities before payments are settled, and requesting for deposit before provision of services.

#### OTHER FINANCIAL RISKS

Further discussion on financial risks are set out in the section headed "Management Discussion and Analysis - Financial Review" and note 3 to the Financial Statements of this annual report.

#### OUTLOOK

Discussion on outlook is set out in the section headed "Management Discussion and Analysis - Business Review" of this annual report.

#### **EVENTS AFTER THE YEAR ENDED 31 DECEMBER 2017**

There were no significant events affecting the Company nor any of its subsidiaries after the year ended 31 December 2017 requiring disclosure in this annual report.

#### **FINAL DIVIDEND**

The Board resolved to propose to the Shareholders in the forthcoming AGM for the distribution of a final dividend of 14 HK cents per share for the year ended 31 December 2017 payable to the Shareholders whose names are listed in the Registers of Members on Monday, 4 June 2018. The proposal for the distribution of the final dividend above is subject to the consideration and approval of the Shareholders at the forthcoming AGM.

#### **SHARE CAPITAL**

Details of the share capital of the Company during the year ended 31 December 2017 are set out in note 26 to the Financial Statements.

#### **RESERVES**

Details of the movements in reserves of the Group during the year ended 31 December 2017 are set out in note 27 to the Financial Statements.

#### **DISTRIBUTABLE RESERVES**

As at 31 December 2017, the Company has distributable reserves of HK\$1,308 million in total available for distribution, of which HK\$237 million has been proposed as final dividend for the year.

#### **FINANCIAL SUMMARY**

A summary of the results and of the assets, liabilities and non-controlling interests of the Group for the last five financial years is set out in the section headed "2013-2017 Financial Summary" of this annual report.

#### **DONATIONS**

The Group made a donation of HK\$3.5 million to charity projects or organisations for the year.

#### **RETIREMENT BENEFITS**

Please refer to note 31 to the Financial Statements for details of the retirement benefits of the Group for the year ended 31 December 2017.

#### PROPERTY, PLANT AND EQUIPMENT

Details of movements in the property, plant and equipment of the Group during the year ended 31 December 2017 are set out in note 16 to the Financial Statements.

#### BANK LOANS AND OTHER BORROWINGS

Details of bank loans and other borrowings of the Group during the year ended 31 December 2017 are set out in notes 28 and 29 to the Financial Statements.

#### **CONTINGENT LIABILITIES**

As at 31 December 2017, the Group has no material contingent liabilities.

#### SUFFICIENCY OF PUBLIC FLOAT

Based on information that is publicly available to the Company and within the knowledge of the Directors, the Company has maintained the amount of public float as required under the Listing Rules as at the date of this annual report.

#### **PRE-EMPTIVE RIGHTS**

There is no provision for pre-emptive rights under the Bye-laws or the laws of Bermuda.

#### **DIRECTORS**

The Directors during the year and up to the date of this annual report are:

#### **Executive Directors**

Mr YEO George Yong-boon (Chairman)
Mr MA Wing Kai William (Group Managing Director)
Mr ERNI Edwardo
Mr KUOK Khoon Hua

#### Non-executive Director

Mr CHIN Siu Wa Alfred

#### Independent Non-executive Directors

Ms KHOO Shulamite N K (appointed on 3 July 2017)
Mr WAN Kam To
Ms WONG Yu Pok Marina
Mr YEO Philip Liat Kok
Mr ZHANG Yi Kevin (appointed on 3 July 2017)

#### DIRECTORS' AND SENIOR MANAGEMENT'S BIOGRAPHIES

Biographical details of the Directors and the senior management of the Group are set out in the section headed "Directors and Senior Management" of this annual report.

#### DIRECTORS' LETTER OF APPOINTMENT

Each of the Directors has signed an appointment letter with the Company for an initial term commencing from his/her respective date of appointment until the next general meeting of the Company, at which he/she will be eligible for reelection. Upon being re-elected, the appointment of the Director shall continue for a period of three years and until the conclusion of the third annual general meeting of the Company or such earlier date pursuant to the Bye-laws. The appointments of the

Directors are subject to the provisions of retirement and rotation of Directors in accordance to the Byelaws.

According to Article 99 of the Bye-laws, the number of Directors retiring at each annual general meeting shall not be less than one-third of the Directors for the time being, and any retiring Director shall be eligible for re-election at the same annual general meeting. Mr MA Wing Kai William, Mr ERNI Edwardo and Mr KUOK Khoon Hua will be retiring and be subject to re-election in the forthcoming AGM.

According to Article 102 of the Bye-laws, any Director appointed by the Board as an addition to the existing Board shall hold office until the next following annual general meeting of the Company and shall then be eligible for re-election. Accordingly, Ms KHOO Shulamite N K and Mr ZHANG Yi Kevin, who were appointed by the Board on 3 July 2017, will be retiring and be subject to re-election in the forthcoming AGM.

None of the Directors proposed for re-election at the forthcoming AGM has an unexpired service contract which is not determinable by the Company or any of its subsidiaries within one year without payment of compensation, other than statutory compensation.

## CONFIRMATION OF INDEPENDENCE FROM THE INDEPENDENT NON-EXECUTIVE DIRECTORS

The Company has received from each of the Independent Non-executive Directors, namely Ms KHOO Shulamite N K, Mr WAN Kam To, Ms WONG Yu Pok Marina, Mr YEO Philip Liat Kok and Mr ZHANG Yi Kevin, the confirmation of their respective independence pursuant to Rule 3.13 of the Listing Rules. The Company has duly reviewed the confirmation of independence of each of these Directors. The Company considers that the Independent Non-executive Directors have been independent from the date of their appointment to 31 December 2017 and remain so as at the date of this annual report.

## DIRECTORS' AND CHIEF EXECUTIVE'S INTERESTS AND SHORT POSITIONS IN SHARES, UNDERLYING SHARES AND DEBENTURES

As at 31 December 2017, the interests and short positions of the Directors and the chief executive of the Company in the Shares, underlying Shares or debentures of the Company or any of the associated corporations of the Company (within the meaning of Part XV of the SFO), which were required (a) to be notified to the Company and the Stock Exchange pursuant to Divisions 7 and 8 of Part XV of the SFO (including interests and short positions which they were taken or deemed to have under such provisions of the SFO); or (b) pursuant to section 352 of the SFO, to be entered in the register referred to therein; or (c) to be notified to the Company and the Stock Exchange pursuant to the Model Code, were as follows:

## SHARES AND UNDERLYING SHARES OF THE COMPANY AND ASSOCIATED CORPORATIONS (I) THE COMPANY(I)

#### Ordinary Shares in the Company

		, ,	, , , , , , , , , , , , , , , , , , , ,			
Directors	Personal interests (held as beneficial owner)	Family interests (interests of spouse and child under 18)	Corporate interests (interests of controlled corporations)	Other interests	Total interests	Approximate percentage of issued share capital
YEO George Yong-boon <sup>(2)</sup>	3,000,000	5,000	-	2,000,000	5,005,000	0.30%
MA Wing Kai William <sup>(3)</sup>	4,291,510	-	-	1,300,000	5,591,510	0.33%
ERNI Edwardo <sup>(4)</sup>	2,500,500	8,000	-	-	2,508,500	0.15%
KUOK Khoon Hua <sup>(5)</sup>	1,101,000	-	_	5,110,155	6,211,155	0.37%
CHIN Siu Wa Alfred <sup>(6)</sup>	200,000	-	_	1,300,000	1,500,000	0.09%
WAN Kam To <sup>(7)</sup>	200,000	-	_	-	200,000	0.01%
WONG Yu Pok Marina <sup>(8)</sup>	200,000	-	-	-	200,000	0.01%
YEO Philip Liat Kok <sup>(9)</sup>	200,000	-	-	-	200,000	0.01%

- (1) All interests in Ordinary Shares in the Company were as at 31 December 2017.
- (2) Mr Yeo is interested in (i) options granted under the Pre-IPO Share Option Scheme to subscribe for 2,000,000 Ordinary Shares; (ii) options granted under the Post-IPO Share Option Scheme to subscribe for 1,000,000 Ordinary Shares; (iii) 5,000 Ordinary Shares held by his spouse; and (iv) 2,000,000 Ordinary Shares held jointly with his spouse.
- (3) Mr Ma is interested in (i) 291,510 Ordinary Shares as beneficial owner; (ii) options granted under the Pre-IPO Share Option Scheme to subscribe for 3,000,000 Ordinary Shares; (iii) options granted under the Post-IPO Share Option Scheme to subscribe for 1,000,000 Ordinary Shares; and (iv) 1,300,000 Ordinary Shares held through a discretionary trust of which Mr Ma is a discretionary beneficiary.
- (4) Mr Erni is interested in (i) 500 Ordinary Shares as beneficial owner; (ii) options granted under the Pre-IPO Share Option Scheme to subscribe for 2,000,000 Ordinary Shares; (iii) options granted under the Post-IPO Share Option Scheme to subscribe for 500,000 Ordinary Shares; and (iv) 8,000 Ordinary Shares held by his spouse.
- (5) Mr Kuok is interested in (i) 101,000 Ordinary Shares as beneficial owner; (ii) options granted under the Pre-IPO Share Option Scheme to subscribe for 800,000 Ordinary Shares; (iii) options granted under the Post-IPO Share Option Scheme to subscribe for 200,000 Ordinary Shares; and (iv) 5,110,155 Ordinary Shares held through discretionary trusts of which Mr Kuok is a discretionary beneficiary.
- (6) Mr Chin is interested in (i) options granted under the Pre-IPO Share Option Scheme to subscribe for 200,000 Ordinary Shares; and (ii) 1,300,000 Ordinary Shares held through a discretionary trust of which Mr Chin is a discretionary beneficiary.
- (7) Mr Wan is interested in the options granted under the Pre-IPO Share Option Scheme to subscribe for 200,000 Ordinary Shares.
- (8) Ms Wong is interested in the options granted under the Pre-IPO Share Option Scheme to subscribe for 200,000 Ordinary Shares.
- (9) Mr Philip Yeo is interested in the options granted under the Pre-IPO Share Option Scheme to subscribe for 200,000 Ordinary Shares.

#### (II) ASSOCIATED CORPORATIONS

#### Kerry Group Limited<sup>(1)</sup>

#### Ordinary shares in KGL

		,				
Directors	Personal interests (held as beneficial owner)	Family interests (interests of spouse and child under 18)	Corporate interests (interests of controlled corporations)	Other interests	Total interests	Approximate percentage of issued share capital
MA Wing Kai William <sup>(2)</sup>	1,810,620	-	-	-	1,810,620	0.12%
ERNI Edwardo <sup>(3)</sup>	650,000	-	-	-	650,000	0.04%
KUOK Khoon Hua <sup>(4)</sup>	2,000,000	-	-	205,019,694	207,019,694	13.60%
CHIN Siu Wa Alfred <sup>(5)</sup>	1,500,000	-	500,000	-	2,000,000	0.13%

<sup>(1)</sup> All interests in ordinary shares in KGL were as at 31 December 2017.

<sup>(2)</sup> Mr Ma is interested in (i) 1,310,620 ordinary shares in KGL as beneficial owner; and (ii) options granted under the share option scheme of KGL to subscribe for 500,000 ordinary shares in KGL.

<sup>(3)</sup> Mr Erni is interested in (i) 350,000 ordinary shares in KGL as beneficial owner; and (ii) options granted under the share option scheme of KGL to subscribe for 300,000 ordinary shares in KGL.

<sup>(4)</sup> Mr Kuok is interested in (i) 5,000 ordinary shares in KGL as beneficial owner; (ii) options granted under the share option scheme of KGL to subscribe for 1,995,000 ordinary shares in KGL; and (iii) 205,019,694 ordinary shares in KGL held through discretionary trusts of which Mr Kuok is a discretionary beneficiary.

<sup>(5)</sup> Mr Chin is interested in (i) 500,000 ordinary shares in KGL as beneficial owner; (ii) options granted under the share option scheme of KGL to subscribe for 1,000,000 ordinary shares in KGL; and (iii) 500,000 ordinary shares in KGL held through his controlled corporation.

#### Kerry Properties Limited(1)

#### Ordinary shares in KPL

		•				
Directors	Personal interests (held as beneficial owner)	Family interests (interests of spouse and child under 18)	Corporate interests (interests of controlled corporations)	Other interests	Total interests	Approximate percentage of issued share capital
YEO George Yong-boon <sup>(2)</sup>	-	10,000	-	-	10,000	0.00%
MA Wing Kai William <sup>(3)</sup>	1,661,020	-	-	50,000	1,711,020	0.12%
ERNI Edwardo <sup>(4)</sup>	630,000	16,000	-	-	646,000	0.04%
KUOK Khoon Hua <sup>(5)</sup>	359,000	-	-	7,670,310	8,029,310	0.56%
CHIN Siu Wa Alfred <sup>(6)</sup>	1,800,000	-	-	50,000	1,850,000	0.13%

#### Notes:

- (1) All interests in ordinary shares in KPL were as at 31 December 2017.
- (2) Mr Yeo is interested in 10,000 ordinary shares in KPL held by his spouse.
- (3) Mr Ma is interested in (i) 361,020 ordinary shares in KPL as beneficial owner; (ii) options granted under the share option scheme of KPL to subscribe for 1,300,000 ordinary shares in KPL; and (iii) 50,000 ordinary shares in KPL held through a discretionary trust of which Mr Ma is a discretionary beneficiary.
- (4) Mr Erni is interested in (i) options granted under the share option scheme of KPL to subscribe for 630,000 ordinary shares in KPL; and (ii) 16,000 ordinary shares in KPL held by his spouse.
- (5) Mr Kuok is interested in (i) 59,000 ordinary shares in KPL as beneficial owner; (ii) options granted under the share option scheme of KPL to subscribe for 300,000 ordinary shares in KPL; and (iii) 7,670,310 ordinary shares in KPL held through discretionary trusts of which Mr Kuok is a discretionary beneficiary.
- (6) Mr Chin is interested in (i) options granted under the share option scheme of KPL to subscribe for 1,800,000 ordinary shares in KPL; and (ii) 50,000 ordinary shares in KPL held through a discretionary trust of which Mr Chin is a discretionary beneficiary.

#### Hopemore Ventures Limited(1)

#### Ordinary shares in Hopemore

Director	Personal interests (held as beneficial owner)	Family interests (interests of spouse and child		Other interests	Total interests	Approximate percentage of issued share capital
KUOK Khoon Hua	20(2)	-	-	-	20	2.86%

- (1) All interests in ordinary shares in Hopemore were as at 31 December 2017.
- (2) Mr Kuok is interested in 20 ordinary shares in Hopemore as beneficial owner.

#### **ANNUAL REPORT 2017**

#### Medallion Corporate Limited(1)

#### Ordinary shares in Medallion

Director	Personal interests (held as beneficial owner)	Family interests (interests of spouse and child under 18)		Other interests	Total interests	Approximate percentage of issued share capital
KUOK Khoon Hua	48(2)	-	-	-	48	4.80%

#### Notes:

#### Rubyhill Global Limited(1)

#### Ordinary shares in Rubyhill

		0.44				
Director	Personal interests (held as beneficial owner)	Family interests (interests of spouse and child under 18)		Other interests	Total interests	Approximate percentage of issued share capital
KUOK Khoon Hua	1(2)	-	-	-	1	10.00%

#### Notes:

#### Vencedor Investments Limited(1)

#### Ordinary shares in Vencedor

Director	Personal interests (held as beneficial owner)	Family interests (interests of spouse and child	Corporate interests (interests of controlled corporations)	Other interests	Total interests	Approximate percentage of issued share capital
KUOK Khoon Hua	5(2)	-	-	-	5	5.00%

 <sup>(1)</sup> All interests in ordinary shares in Medallion were as at 31 December 2017.
 (2) Mr Kuok is interested in 48 ordinary shares in Medallion as beneficial owner.

 <sup>(1)</sup> All interests in ordinary shares in Rubyhill were as at 31 December 2017.
 (2) Mr Kuok is interested in 1 ordinary share in Rubyhill as beneficial owner.

<sup>(1)</sup> All interests in ordinary shares in Vencedor were as at 31 December 2017.

<sup>(2)</sup> Mr Kuok is interested in 5 ordinary shares in Vencedor as beneficial owner.

Save as disclosed above, none of the Directors or the chief executive of the Company has or is deemed to have any interests or short positions in the Shares, underlying Shares or debentures of the Company or any of its associated corporations as at 31 December 2017.

#### SUBSTANTIAL SHAREHOLDERS' INTERESTS AND SHORT POSITIONS IN SHARES AND UNDERLYING SHARES

As at 31 December 2017, the following are the persons, other than the Directors or the chief executive of the Company, who had interests or short positions in the Shares and underlying Shares as recorded in the register of interests required to be kept by the Company pursuant to Section 336 of Part XV of the SFO:

Name	Capacity/nature of interest	Number of Ordinary Shares	Approximate percentage of shareholding in the total issued share capital
Kerry Group Limited	Interest of controlled corporations	1,121,178,932(1)	66.10%
Kerry Holdings Limited	Interest of controlled corporations	1,090,758,684(1)	64.31%
Kerry Properties Limited	Beneficial owner	718,340,998(1)	42.35%
Caninco Investments Limited	Beneficial owner	156,124,097(1)	9.20%
Darmex Holdings Limited	Beneficial owner	128,449,630(1)	7.57%
Citigroup Inc.	Interest of controlled corporations and approved lending agents	105,881,373(2)	6.24%
GIC Private Limited	Investment manager	102,189,240	6.02%

#### Notes:

Save as disclosed above, as at 31 December 2017, the Company is not aware of any other person (other than the Directors or the chief executive of the Company) who had an interest or short position in the Shares or underlying Shares as recorded in the register required to be kept by the Company pursuant to Section 336 of the SFO.

<sup>(1)</sup> KPL is a subsidiary of KHL. Caninco and Darmex are wholly-owned subsidiaries of KHL. KHL is a wholly-owned subsidiary of KGL. Accordingly, KHL is deemed to be interested in the shareholding interest of each of KPL, Caninco and Darmex in the Company and KGL is deemed to be interested in the shareholding interest of each of KHL, KPL, Caninco and Darmex in the Company pursuant to the disclosure requirements under the SFO.

<sup>(2)</sup> Citigroup Inc. holds a long position of 105,871,373 shares and a short position of 10,000 shares as at 31 December 2017.

## DIRECTORS' RIGHTS TO ACQUIRE SHARES OR DEBENTURES

Save as disclosed in the section headed "Directors' and Chief Executive's Interests and Short Positions in Shares, Underlying Shares and Debentures" above, at no time during the year ended 31 December 2017 was the Company or any of its subsidiaries or holding company or any subsidiary of the Company's holding company, a party to any arrangement that would enable the Directors to acquire benefits by means of acquisition of shares in, or debentures of, the Company or any other body corporate, and none of the Directors or any of their spouses or children under the age of 18 were granted any right to subscribe for the equity or debt securities of the Company or any other body corporate or had exercised any such right.

## DIRECTORS' AND CONTROLLING SHAREHOLDERS' INTERESTS IN COMPETING BUSINESS

Save for their respective interests in the Group, none of the Directors and controlling shareholders of the Company was interested in any business which competes or is likely to compete with the businesses of the Group for the year ended 31 December 2017 and up to the date of this annual report.

#### **CONNECTED TRANSACTION**

The Company did not enter into any connected transactions required to be disclosed in this annual report in accordance with Chapter 14A of the Listing Rules.

#### CONTINUING CONNECTED TRANSACTIONS

Among the related party transactions disclosed in note 37 to the Financial Statements, the following transactions constitute continuing connected transactions for the Company and is required to be disclosed in this annual report in accordance with Chapter 14A of the Listing Rules.

#### 1 FRAMEWORK AGREEMENT WITH KPL

On 28 July 2014, the Company entered into a framework agreement with KPL (the "Framework Agreement") pursuant to which (i) the Group agreed to provide services including delivery, local courier, freight, freight agency, insurance brokerage and related services, and services relating to management and operation of warehouse facilities to KPL and its subsidiaries; and (ii) KPL and its subsidiaries agreed to lease certain properties to the Group (the "KPL Transactions"). KPL is a substantial shareholder and a controlling shareholder of the Company and is therefore a connected person of the Company under the Listing Rules. As such, the transactions contemplated under the KPL Transactions constitute continuing connected transactions of the Company under Chapter 14A of the Listing Rules. The Framework Agreement commenced on 1 August 2014 and expired on 31 December 2016. The Framework Agreement can be extended for a further term of three years with the mutual written agreement of the Company and KPL.

The annual caps payable by the Group under the KPL Transactions for the three years ended 31 December 2014, 2015 and 2016 are HK\$17.7 million, HK\$19.7 million and HK\$21.7 million, respectively. During the three years ended 31 December 2014, 2015 and 2016, the KPL Transactions payable amounted to HK\$12.5 million, HK\$10.6 million and HK\$9.1 million respectively.

The annual caps receivable by the Group under the KPL Transactions for the three years ended 31 December 2014, 2015 and 2016 are HK\$9.3 million, HK\$12.0 million and HK\$15.3 million, respectively. During the three years ended 31 December 2014, 2015 and 2016, the KPL Transactions receivable amounted to HK\$6.1 million, HK\$6.8 million and HK\$6.8 million respectively.

The Company renewed the Framework Agreement by entering into a new framework agreement with KPL on 9 December 2016 (the "New Framework Agreement") for a fixed term of three years, and to set new annual caps for the KPL Transactions for the year ended 31 December 2017 and the two years ending 31 December 2018 and 2019. The proposed new annual caps payable by the Group under the KPL Transactions for the year ended 31 December 2017 and the two years ending 31 December 2018 and 2019 are HK\$11.6 million, HK\$12.0 million and HK\$12.4 million, respectively. The proposed new annual caps receivable by the Group under the KPL Transactions for the year ended 31 December 2017 and the two years ending 31 December 2018 and 2019 are HK\$9.9 million, HK\$10.5 million and HK\$11.5 million, respectively. Please also refer to the announcement of the Company dated 9 December 2016 for details.

During the year ended 31 December 2017, the KPL Transactions payable amounted to HK\$8.7 million and the KPL Transactions receivable amounted to HK\$7.7 million.

#### 2 TRANSACTIONS WITH KHK

KHK is an associate of KPL and is therefore a connected person of the Company under the Listing Rules. In the ordinary and usual course of business, the Group has entered into and continued to enter into transactions with KHK on normal commercial terms for KHK to provide leased premises to the Group (the "KHK Transactions") for use as warehouses and car parking spaces and to provide related building management services. The amounts paid by the Group to KHK were determined after arm's length negotiations between the parties with reference to prevailing market rates for similar types of premises and services. Please refer to the section headed "Connected Transactions" in the Prospectus for details.

The Group has entered into rental agreements and car parking spaces rental letters (the "KHK Agreements") with KHK in respect of the KHK Transactions, pursuant to the requirements under Rules 14A.34 and 14A.52 of the Listing Rules. Such KHK Agreements are for a fixed term of not more than three years and are on normal commercial terms. The annual caps on the rental payable under the KHK Transactions for the three years ended 31 December 2013, 2014 and 2015 are HK\$39.0 million, HK\$42.0 million and HK\$46.0 million, respectively. During the years ended 31 December 2013, 2014 and 2015, the rental paid by the Group under the KHK Transactions amounted to HK\$37.1 million, HK\$36.0 million and HK\$38.5 million respectively.

Upon the expiration of the annual caps for the KHK Transactions on 31 December 2015, the Group entered into new agreements with KHK for a fixed term of not more than three years from 1 January 2016 to 31 December 2018, and to set new annual caps for the KHK Transactions for the two years ended 31 December 2016 and 2017 and the year ending 31 December 2018. Please refer to the announcement of the Company dated 11 December 2015 for details.

The new annual caps payable by the Group under the KHK Transactions for the two years ended 31 December 2016 and 2017 and the year ending 31 December 2018 are HK\$44.5 million, HK\$48.5 million and HK\$50.0 million, respectively. During the two years ended 31 December 2016 and 2017, the KHK Transactions payable amounted to HK\$39.5 million and HK\$33.7 million respectively.

The Independent Non-executive Directors, having considered the summary of continuing connected transactions of the Group as recorded during the year, have confirmed that the above continuing connected transactions for the year ended 31 December 2017 were entered into by the Group: (i) in the ordinary and usual course of its business; (ii) on normal commercial terms; and (iii) in accordance with the relevant agreements governing them and on terms that were fair and reasonable and in the interests of the Company and the Shareholders as a whole.

Our management has assigned the finance team of the Company to monitor the continuing connected transactions. They regularly communicate with the heads of all stations of the Group regarding the terms and pricing policies of the continuing connected transactions and collect monthly financial data together with underlying agreements for analysis. The finance team of the Company is also responsible for preparing monthly financial reports in order to monitor the annual caps of the continuing connected transactions. Policies and procedures have also been set up to ensure that the internal controls in relation to the above continuing connected transactions for the year ended 31 December 2017 were adequate.

The auditor of the Company has issued its unqualified letter containing its findings and conclusions in respect of the abovementioned continuing connected transactions in accordance with Rule 14A.56 of the Listing Rules, confirming that (i) nothing has come to their attention that causes the auditor to believe that the abovementioned continuing connected transactions have not been approved by the Company's board of directors, (ii) for transactions involving the provision of goods or services by the Group, nothing has come to their attention that causes the auditor to believe that the transactions were not, in all material respects, in accordance with the pricing policies of the Group, (iii) nothing has come to their attention that causes the auditor to believe that the transactions were not entered into, in all material respects, in accordance with the terms of the relevant agreements governing such transactions; and (iv) with respect to the aggregate amount of each of the KPL Transactions and the KHK Transactions, nothing has come to their attention that causes the auditor to believe that the amounts have exceeded the maximum aggregate annual value disclosed in the announcements dated 9 December 2016 and 11 December 2015 respectively. A copy of the auditor's letter has been provided by auditor to the Stock Exchange.

In addition, certain transactions disclosed in note 37 to the Financial Statements also constitute continuing connected transactions under the Listing Rules. The applicable percentage ratios (except profits ratio) for the transactions are under 0.1% and therefore the transaction is exempt from the reporting, annual review, announcement and independent shareholders' approval requirements under Rule 14A.76(1) of the Listing Rules. Save for the above, during the year ended 31 December 2017, the Company has not entered into any connected transaction or continuing connected transaction which should be disclosed pursuant to the Rules 14A.49 and 14A.71 of the Listing Rules. The Company confirmed that it has complied with the disclosure requirements in relation to each of the KPL Transactions and the KHK Transactions in accordance with Chapter 14A of the Listing Rules.

## DIRECTORS' INTERESTS IN TRANSACTIONS, ARRANGEMENTS OR CONTRACTS OF SIGNIFICANCE

None of the Directors or entities connected with the Directors is or was materially interested, either directly or indirectly, in any transaction, arrangement or contract which is significant in relation to the business of the Group to which the Company, its holding company, or any of its subsidiaries or fellow subsidiaries was a party during the year ended 31 December 2017 and up to the date of this annual report.

## CONTRACT OF SIGNIFICANCE WITH CONTROLLING SHAREHOLDERS

Save as disclosed in this report, during the year ended 31 December 2017, there is no other contract of significance entered into between the Group and our controlling shareholders.

#### MANAGEMENT CONTRACTS

No contracts other than the service contracts concerning the management and administration of the whole or any substantial part of the business of the Company were entered into or existed during the year ended 31 December 2017 and up to the date of this annual report.

#### **DIRECTORS' REMUNERATION**

The Group offers competitive remuneration packages to the Directors, and the Directors' fees are subject to the Shareholders' approval at general meeting. Other emoluments are determined by the Board with reference to Directors' duties, responsibilities and performance and the results of the Group.

Details of the Directors' remuneration during the year ended 31 December 2017 are set out in note 12 to the Financial Statements.

#### DIRECTORS' PERMITTED INDEMNITY PROVISION

Pursuant to the Bye-laws, every Director or other officer of the Company shall be indemnified and secured harmless out of the assets of the Company from and against all actions, costs, charges, liabilities, losses, damages and expenses which they or any of them may sustain or incur in connection with their duties or the exercise of their powers. The Company has arranged appropriate directors' and officers' liability insurance coverage for the Directors and officers of the Group during the year ended 31 December 2017.

#### PRE-IPO SHARE OPTION SCHEME

The Company has adopted the Pre-IPO Share Option Scheme by a resolution of its Shareholder on 25 November 2013 and an ordinary resolution of the shareholders of KPL on 1 November 2013. No further options will be granted under the Pre-IPO Share Option Scheme.

On 2 December 2013, pursuant to the Pre-IPO Share Option Scheme, the Company had granted options to subscribe for 42,770,000 Shares to directors, executives and employees of the Group, representing 2.58% of the issued share capital as at 19 December 2013.

As at 31 December 2017, a total of 35,004,500 options granted under the Pre-IPO Share Option Scheme were outstanding.

Movement of the options, which were granted under the Pre-IPO Share Option Scheme, during the year ended 31 December 2017 are listed below in accordance with Rule 17.07 of the Listing Rules:

				Number of options							
Cate	gory	Date of grant (Note c)	Tranche	Outstanding as at 01/01/2017	Transfer from other category during the year	Transfer to other category during the year	Exercised (Notes a and b)	Lapsed	Outstanding as at 31/12/2017	Exercise price HK\$	Exercise period
1.	Directors										
	YEO George Yong-boon	02/12/2013	1	1,000,000	-	-	-	-	1,000,000	10.20	19/12/2013 - 01/12/2023
		02/12/2013		1,000,000	-	-	-	-	1,000,000	10.20	02/12/2014 - 01/12/2023
	MA Wing Kai William	02/12/2013	I	1,500,000	-	-	-	-	1,500,000	10.20	19/12/2013 - 01/12/2023
		02/12/2013		1,500,000	-	-	-	-	1,500,000	10.20	02/12/2014 - 01/12/2023
	ERNI Edwardo	02/12/2013	1	1,000,000	-	-	-	-	1,000,000	10.20	19/12/2013 - 01/12/2023
		02/12/2013		1,000,000	-	-	-	-	1,000,000	10.20	02/12/2014 - 01/12/2023
	KUOK Khoon Hua	02/12/2013	1	400,000	-	-	-	-	400,000	10.20	19/12/2013 - 01/12/2023
		02/12/2013		400,000	-	-	-	-	400,000	10.20	02/12/2014 - 01/12/2023
	CHIN Siu Wa Alfred	02/12/2013		100,000	-	-	-	-	100,000	10.20	19/12/2013 - 01/12/2023
		02/12/2013		100,000	-	-	-	-	100,000	10.20	02/12/2014 - 01/12/2023
	WAN Kam To	02/12/2013		100,000	-	-	-	-	100,000	10.20	19/12/2013 - 01/12/2023
		02/12/2013		100,000	-	-	-	-	100,000	10.20	02/12/2014 - 01/12/2023
	WONG Yu Pok Marina	02/12/2013		100,000	-	-	-	-	100,000	10.20	19/12/2013 - 01/12/2023
		02/12/2013		100,000	-	-	-	-	100,000	10.20	02/12/2014 - 01/12/2023
	YEO Philip Liat Kok	02/12/2013		100,000	-	-	-	-	100,000	10.20	19/12/2013 - 01/12/2023
		02/12/2013		100,000	-	-	-	-	100,000	10.20	02/12/2014 - 01/12/2023
2.	Continuous Contract	02/12/2013		13,086,000	75,000	-	(391,000)	(80,000)	12,690,000	10.20	19/12/2013 - 01/12/2023
	Employees	02/12/2013		13,994,500	75,000	-	(275,000)	(80,000)	13,714,500	10.20	02/12/2014 - 01/12/2023
3.	Others	02/12/2013		75,000	-	(75,000)	-	-	-	10.20	19/12/2013 - 01/12/2023
		02/12/2013		75,000	-	(75,000)	-	-	-	10.20	02/12/2014 - 01/12/2023
	Total:			35,830,500	150,000	(150,000)	(666,000)	(160,000)	35,004,500		

#### Notes:

For further details of the Pre-IPO Share Option Scheme, please refer to note 36 to the Financial Statements.

The weighted average closing price of the Ordinary Shares of the Company immediately before the dates on which the options were exercised was HK\$11.30.

During the year, no option was granted/granted for adjustment or cancelled under the Pre-IPO Share Option Scheme.

The vesting period of the options is from the date of grant until the commencement of the exercise period.

There are no participants with options granted in excess of the individual limit and no grants to suppliers of goods and services.

#### POST-IPO SHARE OPTION SCHEME

The Company has approved and adopted the Post-IPO Share Option Scheme by a resolution of its Shareholder on 25 November 2013 and an ordinary resolution of the shareholders of KPL on 1 November 2013. The Post-IPO Share Option Scheme is subject to the requirements under Chapter 17 of the Listing Rules.

On 9 January 2015, a total of 4,350,000 options were granted under the Post-IPO Share Option Scheme. As at 31 December 2017, a total of 4,150,000 options granted under the Post-IPO Share Option Scheme were outstanding.

Movement of the options, which were granted under the Post-IPO Share Option Scheme, during the year ended 31 December 2017 are listed below in accordance with Rule 17.07 of the Listing Rules:

			Number of options					
Category	Date of grant (Note b)	Tranche	Outstanding as at 01/01/2017	Exercised (Notes a)	Lapsed	Outstanding as at 31/12/2017	Exercise price HK\$	Exercise period
1. Directors								
YEO George Yong-boon	09/01/2015	1	500,000	-	-	500,000	12.26	09/01/2015 - 08/01/2020
	09/01/2015		500,000	-	-	500,000	12.26	09/01/2016 - 08/01/2020
MA Wing Kai William	09/01/2015	1	500,000	-	-	500,000	12.26	09/01/2015 - 08/01/2020
	09/01/2015		500,000	-	-	500,000	12.26	09/01/2016 - 08/01/2020
ERNI Edwardo	09/01/2015	1	250,000	-	-	250,000	12.26	09/01/2015 - 08/01/2020
	09/01/2015		250,000	-	-	250,000	12.26	09/01/2016 - 08/01/2020
KUOK Khoon Hua	09/01/2015	1	100,000	-	-	100,000	12.26	09/01/2015 - 08/01/2020
	09/01/2015		100,000	-	-	100,000	12.26	09/01/2016 - 08/01/2020
2. Continuous Contract	09/01/2015	1	725,000	-	-	725,000	12.26	09/01/2015 - 08/01/2020
Employees	09/01/2015		725,000	-	-	725,000	12.26	09/01/2016 - 08/01/2020
Total:			4,150,000	-	-	4,150,000		

#### Notes:

For further details of the Post-IPO Share Option Scheme and the value of options granted during the year ended 31 December 2017, please refer to note 36 to the Financial Statements.

a. During the year, no option was granted/granted for adjustment, transferred from/to other category, exercised, lapsed or cancelled under the Post-IPO Share Option Scheme.

b. The vesting period of the options is from the date of grant until the commencement of the exercise period.

c. There are no participants with options granted in excess of the individual limit and no grants to suppliers of goods and services.

#### SUMMARY OF THE SHARE OPTION SCHEMES

#### Details

#### Pre-IPO Share Option Scheme

#### Post-IPO Share Option Scheme

1. Purpose

To motivate eligible persons to optimise their future contributions to the Group and/ or to reward them for their past contributions, to attract and retain or otherwise maintain on-going relationships with participants who are significant to and/or whose contributions are or will be beneficial to the performance, growth or success of the Group

2. Participants

Eligible persons include (i) any executive director of, manager of, or other employee holding an executive, managerial, supervisory or similar position in, any member of the Group (an "Employee"), any proposed Employee, any full-time or part-time Employee, or a person for the time being seconded to work full-time or part-time for any member of the Group; (ii) a director or proposed director (including an independent non-executive director) of any member of the Group; (iii) a consultant, business or joint venture partner, franchisee, contractor, agent or representative of any member of the Group; (iv) a person or entity that provides research, development or other technological support or any advisory, consultancy, professional or other services to any member of the Group; (v) an associate (as defined under the Listing Rules) of any of the foregoing persons

3. Maximum number of Shares

As at 31 December 2017, a total of 35,004,500 options granted under the Pre-IPO Share Option Scheme were outstanding, representing approximately 2.06% and 2.06% of the issued share capital of the Company as at 31 December 2017 and the date of this annual report, respectively. No further option could be granted under the Pre-IPO Share Option Scheme

As at 31 December 2017, a total of 4,150,000 options granted under the Post-IPO Share Option Scheme were outstanding

As at 31 December 2017, the maximum number of Shares in respect of which options may be granted under the Post-IPO Share Option Scheme is 122,966,411 Shares, representing approximately 7.25% and 7.25% of the issued share capital of the Company as at 31 December 2017 and the date of this annual report, respectively

The maximum number of the Shares which may be issued upon exercise of all outstanding options granted and yet to be exercised under the Post-IPO Share Option Scheme and any other scheme of the Company must not in aggregate exceed 30% of the total number of Shares in issue from time to time

Details	Pre-IPO Share Option Scheme	Post-IPO Share Option Scheme					
4. Maximum entitlement of each participant	1% of the issued share capital of the Company from time to time within any 12-month period up to the date of the latest grant						
5. Option period		oard provided that it is not longer than 10 There is no minimum period for which an cised					
	The Board may in its absolute discretion specify any conditions, restrictions or limitations, including continuing eligibility criteria, conditions, restrictions or limitations relating to the achievement of performance, operating or financial targets by the Company and/or the grantee, the satisfactory performance or maintenance by the grantee of certain conditions or obligations or the time or period when the right to exercise the option in respect of all or some of the Shares to which the option relates						
6. Acceptance of offer	Options granted must be accepted within the period as stated in the offer of the grant, upon payment of HK\$1.0 per grant						
7. Exercise price	Exercise price is HK\$10.2, the offer price of the Shares for the Global Offering	The exercise price of the 4,350,000 options granted on 9 January 2015 is HK\$12.26					
		Exercise price shall be at least the highest of (i) the nominal value of Share; (ii) the closing price of the Shares as stated in the daily quotations sheet of the Stock Exchange on the date of the grant; and (iii) the average closing price of the Shares as stated in the daily quotations sheet of the Stock Exchange for the five trading days immediately preceding the date of the grant					
8. Remaining life of the scheme	It expired on 19 December 2013	It shall be valid and effective for a period of ten years commencing on 19 December 2013					

#### MAJOR CUSTOMERS AND SUPPLIERS

During the year ended 31 December 2017, the aggregate sales attributable to the Group's five largest customers accounted for less than 30% of the Group's total sales, and the aggregate purchases attributable to the Group's five largest suppliers accounted for less than 30% of the Group's total purchases.

None of the Directors or any of their associates or any Shareholders (which to the best knowledge of the Directors owned more than 5% of the Company's issued share capital) had a material interest in the Group's five largest customers and suppliers.

#### PROPERTY INTERESTS

Details of the revaluation and movements of the investment properties of the Group during the year are set out in note 14 to the Financial Statements. As at 31 December 2017, the Group have three properties (namely Kerry Cargo Centre, Kerry Warehouse (Tsuen Wan) and Kerry TC Warehouse 2) held for investments where one or more of the percentage ratios (as defined under Rule 14.04(9) of the Listing Rules) exceed 5%. Such three properties are held on medium term leases, and the details of which are set out in the section headed "Logistics Facilities".

#### **EQUITY-LINKED AGREEMENT**

Save as disclosed in this annual report, there was no equity-linked agreement entered into by the Company during the year ended 31 December 2017.

## PURCHASE, SALE OR REDEMPTION OF THE COMPANY'S LISTED SECURITIES

Neither the Company nor any of its subsidiaries purchased, sold or redeemed any of the Company's listed securities during the year ended 31 December 2017.

#### COMPLIANCE WITH THE CG CODE

The Company has applied the principles and code provisions as set out in the CG Code. During the year ended 31 December 2017, the Company has complied with the code provisions as set out in the CG Code.

#### **AUDITOR**

The Financial Statements of the Group for the year ended 31 December 2017 have been audited by PricewaterhouseCoopers, certified public accountants.

PricewaterhouseCoopers shall retire and being eligible, offer itself for re-appointment, and a resolution to this effect shall be proposed at the forthcoming AGM.

#### **CLOSURE OF REGISTERS OF MEMBERS**

The Registers of Members will be closed from Thursday, 24 May 2018 to Tuesday, 29 May 2018, and on Monday, 4 June 2018, during which periods no transfer of shares will be registered. In order to qualify for attending and voting at the forthcoming AGM, unregistered Shareholders shall lodge share transfer documents with the Company's branch share registrar and transfer office in Hong Kong, Tricor Investor Services Limited at Level 22, Hopewell Centre, 183 Queen's Road East, Hong Kong for registration before 4:30 p.m. on Wednesday, 23 May 2018. In order to qualify for the proposed final dividend (subject to the approval by the Shareholders at the forthcoming AGM), unregistered holders of shares of the Company shall lodge share transfer documents with Tricor Investor Services Limited at the above mentioned address for registration before 4:30 p.m. on Friday, 1 June 2018.

By Order of the Board YEO George Yong-boon Chairman

# INDEPENDENT AUDITOR'S REPORT



#### 羅兵咸永道

## TO THE SHAREHOLDERS OF KERRY LOGISTICS NETWORK LIMITED

(incorporated in British Virgin Islands and continued into Bermuda as an exempted company with limited liability)

#### **OPINION**

#### WHAT WE HAVE AUDITED

The consolidated financial statements of Kerry Logistics Network Limited (the "Company") and its subsidiaries (the "Group") set out on pages 101 to 185, which comprise:

- the consolidated statement of financial position as at 31 December 2017;
- the consolidated income statement for the year then ended:
- the consolidated statement of comprehensive income for the year then ended;
- the consolidated statement of cash flows for the year then ended;
- the consolidated statement of changes in equity for the year then ended; and
- the notes to the consolidated financial statements, which include a summary of significant accounting policies.

#### **OUR OPINION**

In our opinion, the consolidated financial statements give a true and fair view of the consolidated financial position of the Group as at 31 December 2017, and of its consolidated financial performance and its consolidated cash flows for the year then ended in accordance with Hong Kong Financial Reporting Standards ("HKFRS") issued by the Hong Kong Institute of Certified Public Accountants ("HKICPA") and have been properly prepared in compliance with the disclosure requirements of the Hong Kong Companies Ordinance.

#### **BASIS FOR OPINION**

We conducted our audit in accordance with Hong Kong Standards on Auditing ("HKSAs") issued by the HKICPA. Our responsibilities under those standards are further described in the Auditor's Responsibilities for the Audit of the Consolidated Financial Statements section of our report.

We believe that the audit evidence we have obtained is sufficient and appropriate to provide a basis for our opinion.

#### **INDEPENDENCE**

We are independent of the Group in accordance with the HKICPA's Code of Ethics for Professional Accountants ("the Code"), and we have fulfilled our other ethical responsibilities in accordance with the Code

#### **KEY AUDIT MATTERS**

Key audit matters are those matters that, in our professional judgement, were of most significance in our audit of the consolidated financial statements of the current period. These matters were addressed in the context of our audit of the consolidated financial statements as a whole, and in forming our opinion thereon, and we do not provide a separate opinion on these matters.

Key audit matters identified in our audit are summarised as follows:

- Business combinations
- Assessment of carrying value of goodwill
- Valuation of investment properties
- Recoverability of accounts receivable

#### **BUSINESS COMBINATIONS**

#### Refer to notes 2(b) and 33 to the consolidated financial statements

During the year ended 31 December 2017, the We performed the following procedures to assess the Group acquired a number of subsidiaries for a total consideration of HK\$655 million. The total identified net assets acquired amounted to HK\$449 the identification and valuation of intangible assets): million (including the intangible assets of customer relationships, non-compete agreements and • trademarks of HK\$213 million) and the goodwill arising from the acquisition amounted to HK\$408 million.

Accounting for the business combinations is an area of focus because of the significance of the acquisition and the critical accounting estimates and judgements • involved in the identification and valuation of intangible assets acquired and valuation of the assets and liabilities that are recognised. When determining the fair value of assets and liabilities recognised • in the business combinations, different valuation methodologies including the discounted cash flow model and multi-period excess earnings model were used. Key assumptions used include discount rates, revenue growth rates and gross margins. Any significant changes in these key assumptions may give rise to material changes in the valuation of the acquired assets and liabilities including intangible assets, which directly impacts the valuation of the goodwill recognised.

Management engaged an external valuer to value the assets and liabilities of the acquired business, including the identification and valuation of intangible assets.

#### HOW OUR AUDIT ADDRESSED THE KEY AUDIT MATTER

key assumptions used in assessing the fair value of the assets and liabilities of the acquired business (including

- inspected relevant contracts related to the business combinations and evaluated management's process to identify intangible assets;
- assessed the competence, capabilities and objectivity of management's external valuer;
- obtained the valuation reports and discussed with the external valuer the methodologies and key assumptions used;
- involved our internal valuation experts to evaluate the methodologies used to determine the fair values of assets and liabilities recognised (including the valuation of intangible assets acquired), and benchmarked the discount rates applied to other comparable companies in the same industry; and
- assessed the reasonableness of key assumptions such as revenue growth rates and gross margins applied by management by comparing them with economic and industry forecasts, as well as comparing the current year actual results with the prior year forecast to assess the reasonableness of management forecasts.

Based on the procedures performed above, we considered that the key assumptions used in assessing the fair value of the assets and liabilities of the acquired business (including the identification and valuation of intangible assets) are supported by the evidence obtained.

#### HOW OUR AUDIT ADDRESSED THE KEY AUDIT MATTER

#### ASSESSMENT OF CARRYING VALUE OF GOODWILL

Refer to notes 2(g), 4(a)(III) and 13 to the consolidated financial statements

As at 31 December 2017, the Group has a balance of goodwill of HK\$3,251 million. We performed the following procedures to assess the reasonableness of the key assumptions including

Management tests whether goodwill has suffered any impairment in accordance with the accounting policy stated in note 2(g). The recoverable amounts of cash generating units ("CGUs") have been determined based on value-in- use calculations or fair value less costs of disposal. The value-in-use calculations use cash flow projections based on financial budgets approved by management which involve judgement by management such as determining the discount rates, revenue growth rates and gross margins. Changes in these assumptions may impact the recoverable amount of goodwill. The fair value less costs of disposal requires the selection of appropriate available market information by management.

This is our area of focus as the valuation is sensitive to the assumptions and judgements made by management. Adverse changes in the assumptions may lead to an impairment of goodwill.

We performed the following procedures to assess the reasonableness of the key assumptions including discount rates, revenue growth rates and gross margins applied by management in the impairment assessment of goodwill based on value-in-use calculations and fair value less costs of disposal:

- involved our internal valuation experts to evaluate the valuation methodologies and assess the reasonableness of the discount rates in the impairment assessment applied by management and benchmarked the discount rates applied to other comparable companies in the same industry;
- agreed the input data used by management to supporting evidence such as actual results and financial budgets approved by management;
- assessed the reasonableness of key assumptions applied in the financial budgets such as revenue growth rates and gross margins applied by management by comparing them with economic and industry forecasts, as well as comparing the current year actual results with the prior year forecast to assess the reasonableness of management forecasts; and
- compared the fair value adopted by management in the fair value less costs of disposal calculations of Kerry TJ Logistics Company Limited ("Kerry TJ"), a subsidiary publicly listed in Taiwan to available market information, including the quoted share prices in active market.

Based on the procedures performed above, we considered that the key assumptions used in the impairment assessment by management are supported by the evidence obtained.

#### HOW OUR AUDIT ADDRESSED THE KEY AUDIT MATTER

#### **VALUATION OF INVESTMENT PROPERTIES**

Refer to notes 2(f), 4(a)(l) and 14 to the consolidated financial statements

As at 31 December 2017, investment properties We performed the following procedures to assess the gain of HK\$902 million recognised in the consolidated valuation of investment properties: income statement for the year ended 31 December 2017

Management engaged an independent external valuer who adopted the investment approach and • depreciated replacement cost approach to estimate the fair value of the Group's investment properties.

The valuation of investment properties is an area of • our audit focus as the valuation involves significant assumptions including capitalisation rates and reversionary income used by the external valuer and management.

were valued at HK\$9.892 million with a revaluation reasonableness of the key assumptions adopted in the

- assessed the competence, capabilities and objectivity of management's external valuer;
- obtained the valuation reports and discussed with the external valuer the methodologies and key assumptions used;
- involved our internal valuation experts to evaluate the methodologies used and assess reasonableness of the key assumptions used by the external valuer and management, particularly the capitalisation rates and reversionary income by comparing prevailing market rents adopted by the valuer to recent lettings of the underlying investment properties or other comparable properties; and
- tested on a sample basis the accuracy of the input data used by the external valuer by agreeing the input data such as rental income and lease terms to the relevant contracts and correspondence held by the Group.

Based on the procedures performed above, we considered that the key assumptions used by management in the valuation of investment properties are supported by the evidence obtained.

#### HOW OUR AUDIT ADDRESSED THE KEY AUDIT MATTER

#### RECOVERABILITY OF ACCOUNTS RECEIVABLE

#### Refer to notes 2(k) and 22 to the consolidated financial statements

As at 31 December 2017, the Group had accounts We performed the following procedures in relation to HK\$2.160 million were overdue. A provision of HK\$105 million has been made as at the year end. We focus on this area as the Group is exposed to the risk • of recoverability of these overdue accounts receivable and a change in the provision for accounts receivable, which is subject to the management judgement, could have a significant impact on the financial result of the Group.

Significant judgement is exercised by management in assessing the recoverability of the accounts • receivable from individual customers by reviewing the creditworthiness, historical repayment records, ageing analysis and subsequent settlement of the individual • customers.

receivable balances of HK\$5,907 million of which the management assessment of the recoverability of accounts receivable:

- tested on a sample basis the key controls over the customer's credit policies and the control over the collection of receivables:
- tested on a sample basis the outstanding balances by agreeing the balances to underlying correspondence;
- tested the ageing of accounts receivable at year end on a sample basis;
- identified the accounts receivable balances which are overdue from the debtor ageing analysis and evaluated their historical progress payment records, inspected relevant contracts and correspondence, and assessed their creditworthiness, including if the debtors are experiencing financial difficulties, default or delinquency in interest or principal payments to support the recoverability of material overdue balances:
- tested the subsequent settlements of the accounts receivable balance to cash/bank receipts on a sample basis;
- discussed with management on their assessment of the recoverability of accounts receivable in particular on the basis of recoverability assessment for accounts receivable that are overdue but not provided for; and
- evaluated the accuracy of management's estimates on the provision for accounts receivable by comparing the current year actual results with the prior year provision.

Based on the procedures above, we considered that management's assessment of the recoverability of accounts receivable is supported by the evidence obtained.

#### OTHER INFORMATION

The directors of the Company are responsible for the other information. The other information comprises all of the information included in the annual report other than the consolidated financial statements and our auditor's report thereon.

Our opinion on the consolidated financial statements does not cover the other information and we do not express any form of assurance conclusion thereon.

In connection with our audit of the consolidated financial statements, our responsibility is to read the other information and, in doing so, consider whether the other information is materially inconsistent with the consolidated financial statements or our knowledge obtained in the audit or otherwise appears to be materially misstated.

If, based on the work we have performed, we conclude that there is a material misstatement of this other information, we are required to report that fact. We have nothing to report in this regard.

## RESPONSIBILITIES OF DIRECTORS AND THE AUDIT AND COMPLIANCE COMMITTEE FOR THE CONSOLIDATED FINANCIAL STATEMENTS

The directors of the Company are responsible for the preparation of the consolidated financial statements that give a true and fair view in accordance with HKFRS issued by the HKICPA and the disclosure requirements of the Hong Kong Companies Ordinance, and for such internal control as the directors determine is necessary to enable the preparation of consolidated financial statements that are free from material misstatement, whether due to fraud or error.

In preparing the consolidated financial statements, the directors are responsible for assessing the Group's ability to continue as a going concern, disclosing, as applicable, matters related to going concern and using the going concern basis of accounting unless the directors either intend to liquidate the Group or to cease operations, or have no realistic alternative but to do so.

The Audit and Compliance Committee is responsible for overseeing the Group's financial reporting process.

## AUDITOR'S RESPONSIBILITIES FOR THE AUDIT OF THE CONSOLIDATED FINANCIAL STATEMENTS

Our objectives are to obtain reasonable assurance about whether the consolidated financial statements as a whole are free from material misstatement. whether due to fraud or error, and to issue an auditor's report that includes our opinion. We report our opinion solely to you, as a body, in accordance with Section 90 of the Companies Act 1981 of Bermuda and for no other purpose. We do not assume responsibility towards or accept liability to any other person for the contents of this report. Reasonable assurance is a high level of assurance, but is not a guarantee that an audit conducted in accordance with HKSAs will always detect a material misstatement when it exists. Misstatements can arise from fraud or error and are considered material if, individually or in the aggregate, they could reasonably be expected to influence the economic decisions of users taken on the basis of these consolidated financial statements.

## AUDITOR'S RESPONSIBILITIES FOR THE AUDIT OF THE CONSOLIDATED FINANCIAL STATEMENTS (CONTINUED)

As part of an audit in accordance with HKSAs, we exercise professional judgement and maintain professional scepticism throughout the audit. We also:

- Identify and assess the risks of material misstatement of the consolidated financial statements, whether due to fraud or error, design and perform audit procedures responsive to those risks, and obtain audit evidence that is sufficient and appropriate to provide a basis for our opinion. The risk of not detecting a material misstatement resulting from fraud is higher than for one resulting from error, as fraud may involve collusion, forgery, intentional omissions, misrepresentations, or the override of internal control.
- Obtain an understanding of internal control relevant to the audit in order to design audit procedures that are appropriate in the circumstances, but not for the purpose of expressing an opinion on the effectiveness of the Group's internal control.
- Evaluate the appropriateness of accounting policies used and the reasonableness of accounting estimates and related disclosures made by the directors.

- Conclude on the appropriateness of the directors' use of the going concern basis of accounting and, based on the audit evidence obtained, whether a material uncertainty exists related to events or conditions that may cast significant doubt on the Group's ability to continue as a going concern. If we conclude that a material uncertainty exists, we are required to draw attention in our auditor's report to the related disclosures in the consolidated financial statements or, if such disclosures are inadequate, to modify our opinion. Our conclusions are based on the audit evidence obtained up to the date of our auditor's report. However, future events or conditions may cause the Group to cease to continue as a going concern.
- Evaluate the overall presentation, structure and content of the consolidated financial statements, including the disclosures, and whether the consolidated financial statements represent the underlying transactions and events in a manner that achieves fair presentation.
- Obtain sufficient appropriate audit evidence regarding the financial information of the entities or business activities within the Group to express an opinion on the consolidated financial statements. We are responsible for the direction, supervision and performance of the group audit. We remain solely responsible for our audit opinion.

## AUDITOR'S RESPONSIBILITIES FOR THE AUDIT OF THE CONSOLIDATED FINANCIAL STATEMENTS (CONTINUED)

We communicate with the Audit and Compliance Committee regarding, among other matters, the planned scope and timing of the audit and significant audit findings, including any significant deficiencies in internal control that we identify during our audit.

We also provide the Audit and Compliance Committee with a statement that we have complied with relevant ethical requirements regarding independence, and to communicate with them all relationships and other matters that may reasonably be thought to bear on our independence, and where applicable, related safeguards.

From the matters communicated with the Audit and Compliance Committee, we determine those matters that were of most significance in the audit of the consolidated financial statements of the current period and are therefore the key audit matters. We describe these matters in our auditor's report unless law or regulation precludes public disclosure about the matter or when, in extremely rare circumstances, we determine that a matter should not be communicated in our report because the adverse consequences of doing so would reasonably be expected to outweigh the public interest benefits of such communication.

The engagement partner on the audit resulting in this independent auditor's report is Ip Koon Wing, Ernest.

PricewaterhouseCoopers
Certified Public Accountants

Hong Kong, 27 March 2018

## **STATEMENT OF ACCOUNTS**

### **CONSOLIDATED INCOME STATEMENT**

For the year ended 31 December 2017

	Note	2017	2016
		HK\$'000	HK\$'000
Turnover	5	30,787,654	24,035,567
Direct operating expenses	7	(26,606,662)	(20,423,980)
Gross profit		4,180,992	3,611,587
Other income and net gains	6	160,011	166,907
Administrative expenses	7	(2,178,782)	(1,871,749)
Operating profit before fair value change of investment properties		2,162,221	1,906,745
Change in fair value of investment properties	14	901,632	770,615
Operating profit		3,063,853	2,677,360
Finance costs	8	(159,825)	(145,209)
Share of results of associates and joint ventures	17(b)	64,784	101,003
Profit before taxation		2,968,812	2,633,154
Taxation	9	(469,350)	(397,596)
Profit for the year		2,499,462	2,235,558
Profit attributable to:			
Company's shareholders		2,115,897	1,877,202
Non-controlling interests		383,565	358,356
		2,499,462	2,235,558
Earnings per share	11		
- Basic		HK\$1.25	HK\$1.11
– Diluted		HK\$1.25	HK\$1.11

# CONSOLIDATED STATEMENT OF COMPREHENSIVE INCOME

For the year ended 31 December 2017

	2017	2016
	HK\$'000	HK\$'000
Profit for the year	2,499,462	2,235,558
Other comprehensive income/(loss)		
Items that will not be reclassified subsequently to consolidated income statement		
Defined benefit pension plans		
- Actuarial losses	(9,892)	(15,114)
- Deferred income tax	1,682	2,569
Itama that may be undessified to some lideted in some statement		
Items that may be reclassified to consolidated income statement	070.007	(450400)
Net translation differences on foreign operations	973,697	(458,108)
Fair value change on available-for-sale investments	(2,000)	(8,101)
Other comprehensive income/(loss) for the year (net of tax)	963,487	(478,754)
Total comprehensive income for the year	3,462,949	1,756,804
Total comprehensive income attributable to:		
Company's shareholders	2,857,346	1,457,161
Non-controlling interests	605,603	299,643
	3,462,949	1,756,804

# CONSOLIDATED STATEMENT OF FINANCIAL POSITION

As at 31 December 2017

	Note	<b>2017</b> HK\$'000	<b>2016</b> HK\$'000
ASSETS AND LIABILITIES			
Non-current assets			
Intangible assets	13	3,884,482	3,224,599
Investment properties	14	9,892,482	8,836,851
Leasehold land and land use rights	15	625,550	560,983
Property, plant and equipment	16	9,423,181	7,868,952
Associates and joint ventures	17	1,409,486	1,185,520
Available-for-sale investments	18	100,811	97,988
Investment in convertible bonds	19	564,397	474,306
Deferred taxation	30	98,432	118,527
		25,998,821	22,367,726
Current assets			
Financial assets at fair value through profit or loss	21	109,841	112,708
Inventories	20	333,758	282,694
Accounts receivable, prepayments and deposits	22	7,568,472	5,802,531
Tax recoverable		41,236	43,079
Amounts due from fellow subsidiaries	23	5,641	2,886
Restricted and pledged bank deposits	24(a)	22,926	18,929
Cash and bank balances	24(b)	3,569,626	3,334,729
		11,651,500	9,597,556
Current liabilities			
Accounts payable, deposits received and accrued charges	25	5,565,831	4,366,493
Amounts due to fellow subsidiaries	23	451	641
Amounts due to related companies	23	34,375	34,768
Taxation		246,348	164,564
Short-term bank loans and current portion of long-term bank loans	29	3,955,722	1,427,399
Bank overdrafts	24(b)	51,006	21,595
		9,853,733	6,015,460

#### **ANNUAL REPORT 2017**

	Note	2017	2016
		HK\$'000	HK\$'000
Non-current liabilities			
Loans from non-controlling interests	28	166,826	194,715
Long-term bank loans	29	4,198,758	5,483,632
Deferred taxation	30	662,629	635,192
Retirement benefit obligations	31	137,054	142,853
Other non-current liabilities	25	1,364,443	1,403,253
		6,529,710	7,859,645
ASSETS LESS LIABILITIES		21,266,878	18,090,177
EQUITY			
Capital and reserves attributable to the Company's shareholders			
Share capital	26	848,044	847,711
Share premium and other reserves	27	2,793,363	2,012,832
Retained profits		15,400,585	13,680,087
		19,041,992	16,540,630
Put options written on non-controlling interests		(1,218,331)	(1,240,727)
		17,823,661	15,299,903
Non-controlling interests		3,443,217	2,790,274
TOTAL EQUITY		21,266,878	18,090,177

On behalf of the Board

YEO George Yong-boon

MA Wing Kai William

Director

Director

# CONSOLIDATED STATEMENT OF CASH FLOWS

For the year ended 31 December 2017

	Note	2017	2016
		HK\$'000	HK\$'000
Operating activities			
Net cash generated from operations	32(a)	2,231,913	1,820,806
Interest paid	8	(159,825)	(145,209)
Income tax paid		(407,142)	(366,822
Net cash generated from operating activities		1,664,946	1,308,775
nvesting activities			
Additions of property, plant and equipment	16	(1,535,233)	(1,497,998
Purchase of convertible bonds	19	(5,873)	(126,720
Purchase of financial assets at fair value through profit or loss		-	(104,544
Purchase of leasehold land and land use rights	15	(54,535)	(42,687
Proceeds from sale of property, plant and equipment		143,839	112,322
Proceeds from sale of an investment property		78,497	-
Reduction of capital in investment in an associate		21,311	-
Proceeds from sale of subsidiaries, net of cash and cash equivalents disposed of		-	98,857
Proceeds from sale of available-for-sale investments		5,017	-
Dividend income from available-for-sale investments		6,860	8,626
Dividends received from associates and joint ventures		-	74,194
Net increase in balances with associates and joint ventures		(57,502)	(3,206
Interest received		46,462	49,707
Acquisition of subsidiaries	32(b)	(484,830)	(880,768
Acquisition of associates and joint ventures		(96,797)	(32,540
Increase in investments in an associate		-	(56,055
(Increase)/decrease in restricted and pledged bank deposits		(3,997)	14,709
let cash used in investing activities		(1,936,781)	(2,386,103

	Note	2017	2016
		HK\$'000	HK\$'000
Financing activities			
Repayment of bank loans		(2,201,851)	(3,203,350)
Drawdown of bank loans		3,049,540	4,931,481
Dividends of subsidiaries paid to non-controlling interests		(189,025)	(350,798)
Capital injection from non-controlling interests		17,281	20,529
Reduction of capital to non-controlling interests		(6,854)	(125,855)
Drawdown of loans from non-controlling interests		3,652	17,961
Repayments of loans from non-controlling interests		(35,796)	(68,107)
Changes in ownership of interests in subsidiaries without change of control	32(c)	(40,401)	(115,153)
Dividends paid		(339,165)	(288,144)
Proceeds from exercise of pre-IPO share option scheme allotments		6,792	10,268
Net cash from financing activities		264,173	828,832
Decrease in cash and cash equivalents		(7,662)	(248,496)
Effect of exchange rate changes		213,148	(125,114)
Cash and cash equivalents at beginning of the year		3,313,134	3,686,744
Cash and cash equivalents at end of the year	24(b)	3,518,620	3,313,134

# **CONSOLIDATED STATEMENT OF CHANGES IN EQUITY**For the year ended 31 December 2017

### Attributable to shareholders of the Company

	Note	Share capital	Share premium	Other reserves HK\$'000	Retained profits HK\$'000	Proposed final dividend HK\$'000	Put options written on non- controlling interests HK\$'000	Total HK\$'000	Non- controlling interests HK\$'000	Total equity HK\$'000
Balance at 1 January 2017		847,711	3,001,372	(988,540)	13,476,636	203,451	(1,240,727)	15,299,903	2,790,274	18,090,177
Profit for the year Defined benefit pension plans		-	-	-	2,115,897	-	-	2,115,897	383,565	2,499,462
– Actuarial losses		-	-	-	(4,921)	-	-	(4,921)	(4,971)	(9,892)
– Deferred taxation		-	-	-	837	-	-	837	845	1,682
Net translation differences on foreign operations	27	-	-	746,987	-	-	-	746,987	226,710	973,697
Fair value change on available-for-sale investments	27	-	-	(1,454)	-	-	-	(1,454)	(546)	(2,000)
Total comprehensive income for the year		-	-	745,533	2,111,813	-	-	2,857,346	605,603	3,462,949
Dividends paid		-	-	-	-	-	-	-	(189,025)	(189,025)
2016 final dividend paid		-	-	-	(26)	(203,451)	-	(203,477)	-	(203,477)
2017 interim dividend paid		-	-	-	(135,688)	-	-	(135,688)	-	(135,688)
2017 proposed final dividend		-	-	-	(237,452)	237,452	-	-	-	-
Transfers	27	-	-	52,733	(52,733)	-	-	-	-	-
Acquisition of subsidiaries	33	-	-	-	-	-	-	-	201,361	201,361
Capital injection from non-controlling interests		-	-	-	-	-	-	-	58,256	58,256
Reduction of capital to non-controlling interest		-	-	-	-	-	-	-	(6,854)	(6,854)
Changes in ownership of interests in subsidiaries without change of control	32(c)	-	-	(24,003)	-	-	22,396	(1,607)	(16,398)	(18,005)
Exercise of pre-IPO share option scheme allotment	27	333	7,254	(795)	-	-	-	6,792	-	6,792
Share option lapsed	27	-	-	(191)	583	-	-	392	-	392
Total transactions with owners		333	7,254	27,744	(425,316)	34,001	22,396	(333,588)	47,340	(286,248)
Balance at 31 December 2017		848,044	3,008,626	(215,263)	15,163,133	237,452	(1,218,331)	17,823,661	3,443,217	21,266,878

### Attributable to shareholders of the Company

	Note	Share capital	Share premium	Other reserves HK\$'000	Retained profits	Proposed final dividend HK\$'000	Put options written on non- controlling interests HK\$'000	Total HK\$'000	Non- controlling interests HK\$'000	Total equity HK\$'000
Balance at 1 January 2016		847,207	2,990,408	(423,563)	11,949,228	169,441	(103,501)	15,429,220	2,551,292	17,980,512
Profit for the year Defined benefit pension plans		-	-	-	1,877,202	-	-	1,877,202	358,356	2,235,558
- Actuarial losses		-	-	-	(7,511)	-	-	(7,511)	(7,603)	(15,114)
– Deferred taxation		-	-	-	1,277	-	-	1,277	1,292	2,569
Net translation differences on foreign operations	27	-	-	(407,834)	-	-	-	(407,834)	(50,274)	(458,108)
Fair value change on available-for-sale investments	27	-	_	(5,973)	_	-	-	(5,973)	(2,128)	(8,101)
Total comprehensive (loss)/income for the year		-	-	(413,807)	1,870,968	-	-	1,457,161	299,643	1,756,804
Dividends paid		-	-	-	-	-	-	-	(350,798)	(350,798)
2015 final dividend paid		-	-	-	(31)	(169,441)	-	(169,472)	-	(169,472)
2016 interim dividend paid		-	-	-	(118,672)	-	-	(118,672)	-	(118,672)
2016 proposed final dividend		-	-	-	(203,451)	203,451	-	-	-	-
Transfers	27	-	-	21,799	(21,799)	-	-	-	-	-
Acquisition of subsidiaries		-	-	-	-	-	-	-	380,215	380,215
Capital injection from non-controlling interests		-	-	-	-	-	-	-	20,529	20,529
Reduction of capital to non-controlling interest		-	-	-	-	-	-	-	(125,855)	(125,855)
Changes in ownership of interests in subsidiaries without change of control		-	-	(171,376)	-	-	20,812	(150,564)	15,248	(135,316)
Put options written on non-controlling interests related to acquisition of subsidiaries		-	_	-	-	-	(1,158,038)	(1,158,038)	-	(1,158,038)
Exercise of pre-IPO share										
option scheme allotment	27	504	10,964	(1,200)	-	-	-	10,268	-	10,268
Share option lapsed	27	-	_	(393)	393	-	-	_	_	-
Total transactions with owners		504	10,964	(151,170)	(343,560)	34,010	(1,137,226)	(1,586,478)	(60,661)	(1,647,139)
Balance at 31 December 2016		847,711	3,001,372	(988,540)	13,476,636	203,451	(1,240,727)	15,299,903	2,790,274	18,090,177

# NOTES TO THE FINANCIAL STATEMENTS

#### 1 GENERAL INFORMATION

Kerry Logistics Network Limited was incorporated in the British Virgin Islands in 1991 and migrated to Bermuda to become an exempted company with limited liability in 2000. The address of its registered office is Canon's Court, 22 Victoria Street, Hamilton HM12, Bermuda.

The Company is an investment holding company and its subsidiaries are principally engaged in the provision of logistics, freight and warehouse leasing and operations services. The Company's shares are listed on The Stock Exchange of Hong Kong Limited.

Kerry Group Limited, a private company incorporated in the Cook Islands, is the ultimate holding company.

The consolidated financial statements are presented in thousands of Hong Kong dollars (HK\$'000), unless otherwise stated. These financial statements have been approved for issue by the Board of Directors on 27 March 2018.

#### 2 SUMMARY OF SIGNIFICANT ACCOUNTING POLICIES

The significant accounting policies applied in the preparation of the consolidated financial statements are set out below. Except as described below, these policies have been consistently applied to all the years presented, unless otherwise stated

#### (a) BASIS OF PREPARATION

The significant accounting policies applied in the preparation of the consolidated financial statements which are in accordance with HKFRS issued by HKICPA are set out below. The financial statements have been prepared under the historical cost convention, as modified by the revaluation of available-for-sale investments, financial assets at fair value through profit or loss, investment properties and put options written on non-controlling interests, which are carried at fair value.

The preparation of financial statements in conformity with HKFRS requires the use of certain critical accounting estimates. It also requires management to exercise its judgement in the process of applying the accounting policies of the Group. The areas involving a higher degree of judgement or complexity, or areas where assumptions and estimates are significant to the consolidated financial statements, are disclosed in note 4.

### (a) BASIS OF PREPARATION (CONTINUED)

#### (I) ADOPTION OF AMENDMENTS TO EXISTING STANDARDS

The following amendments to existing standards have been published that are effective for the Group's accounting period beginning on 1 January 2017:

- Amendments to HKAS 7, 'Disclosure initiative'
- Amendments to HKAS 12, 'Recognition of deferred tax assets for unrealised losses'
- Amendments to HKFRS 12, 'Disclosure of interest in others entities'

The adoption of the above amendments to existing standards had no material impact on the Group's results and financial position.

### (II) NEW STANDARDS, AMENDMENTS AND IMPROVEMENTS TO EXISTING STANDARDS AND INTERPRETATION WHICH ARE NOT YET FEFECTIVE

The following new standards, amendments and improvements to existing standards and interpretation have been published and are mandatory for the Group's accounting periods beginning on or after 1 January 2018, but the Group has not early adopted them:

# Applicable for accounting periods beginning on/after

	 <u> </u>
Amendments to HKAS 40, 'Transfer of investment property'	1 January 2018
Amendments to HKFRS 2, 'Classification and measurement of share-based payment transactions'	1 January 2018
Amendments to HKFRS 4, 'Applying HKFRS 9 financial instruments with HKFRS 4 insurance contracts'	1 January 2018
Amendments to HKFRS 15, 'Clarifications to HKFRS 15'	1 January 2018
Annual improvements project, 'Annual improvements 2014-2016 cycle'	1 January 2018
HKFRS 9, 'Financial instruments'	1 January 2018
HKFRS 15, 'Revenue from contracts with customers'	1 January 2018
HK(IFRIC)-Int 22, 'Foreign Currency transactions and advance consideration'	1 January 2018
Annual improvements project, 'Annual improvements 2015-2017 cycle'	1 January 2019
HKFRS 16, 'Leases'	1 January 2019
HK (IFRIC) – Int 23, 'Uncertainty over income tax treatments'	1 January 2019
Amendments to HKAS 28 (2011) and HKFRS 10, 'Sales or contribution of assets between an investor and its associate or joint venture'	To be determined

The Group will adopt the above new standards, amendments and improvements to existing standards and interpretation as and when they become effective. None of the above is expected to have a significant effect on the consolidated financial statements of the Group, except the following set out below:

- (a) BASIS OF PREPARATION (CONTINUED)
- (II) NEW STANDARDS, AMENDMENTS AND IMPROVEMENTS TO EXISTING STANDARDS AND INTERPRETATION WHICH ARE NOT YET EFFECTIVE (CONTINUED)

#### HKFRS 9, "FINANCIAL INSTRUMENTS"

HKFRS 9, "Financial instruments" replaces the whole of HKAS 39 "Financial Instruments: Recognition and Measurement". It addresses the classification, measurement and derecognition of financial assets and financial liabilities, introduces new rules for hedge accounting and provides a new impairment model for financial assets.

HKFRS 9 has three financial asset classification categories for investments in debt instruments: amortised cost, fair value through other comprehensive income ("OCI") and fair value through profit or loss. Classification is driven by the entity's business model for managing the debt instruments and their contractual cash flow characteristics. Investments in equity instruments are always measured at fair value. However, management can make an irrevocable election to present changes in fair value in OCI, provided the instrument is not held for trading.

The Group does not expect the new guidance to have a significant impact on the classification and measurement of these financial assets. However, gains or losses realised on the sale of financial assets at fair value through OCI will no longer be transferred to profit or loss on sale, but instead reclassified below the line from the fair value through OCI reserve to retained earnings.

The new impairment model requires the recognition of impairment provisions based on expected credit losses model rather than only incurred credit losses as is the case under HKAS 39. It applies to financial assets classified at amortised cost and contract assets under HKFRS 15 "Revenue from Contracts with Customers". Based on the assessments

undertaken to date, the Group does not expect significant increase or decrease in the loss allowance for accounts receivable.

The new standard also introduces expanded disclosure requirements and changes in presentation. These are expected to change the nature and extent of the Group's disclosures about its financial instruments particularly in the year of the adoption of the new standard.

The Group will apply the new rules from 1 January 2018, with the practical expedients permitted under the standard. Comparatives for 2017 will not be restated.

# HKFRS 15, "REVENUE FROM CONTRACTS WITH CUSTOMERS"

HKFRS 15 "Revenue from contracts with customers" replaces the previous revenue standards, including HKAS 18 "Revenue" and HKAS 11 "Construction Contracts" and the related interpretations on revenue recognition, and is effective for periods beginning on or after 1 January 2018. The new standard is based on the principle that revenue is recognised when control of a good or service transfers to a customer. The standard permits either a full retrospective or a modified retrospective approach for the adoption.

HKFRS 15 establishes a comprehensive framework for determining when to recognise revenue and how much revenue is to be recognised. It consists of a 5-step approach: (i) identify the contract(s) with the customer; (ii) identify separate performance obligations in the contract; (iii) determine the transaction price; (iv) allocate the transaction price to the performance obligations; and (v) recognise revenue when a performance obligation is satisfied. The core principle is that a company should recognise revenue when control of a good or service transfers to a customer. Depending on the terms of the contract and the laws that apply to the contract, control of the good or service may be transferred over time or at a point in time.

- (a) BASIS OF PREPARATION (CONTINUED)
- (II) NEW STANDARDS, AMENDMENTS AND IMPROVEMENTS TO EXISTING STANDARDS AND INTERPRETATION WHICH ARE NOT YET EFFECTIVE (CONTINUED)

  HKFRS 15, "REVENUE FROM CONTRACTS WITH CUSTOMERS" (CONTINUED)

Control of the good or service is transferred over time if the Group's performance:

- provides all of the benefits received and consumed simultaneously by the customer;
- creates or enhances an asset that the customer controls as the Group performs; or
- does not create an asset with an alternative use to the Group and the Group has an enforceable right to payment for performance completed to date.

Incremental costs incurred to obtain a contract, if recoverable, are capitalised as contract assets and subsequently amortised when the related revenue is recognised.

Management has carried out a preliminary assessment on the effects of applying the new standard on the Group's consolidated financial statements and have concluded that no significant impact is to be expected, and have adopted the standard for the period beginning on 1 January 2018 using the modified retrospective approach, which means that the cumulative impact of the adoption will be recognised in retained earnings as of 1 January 2018 and that comparatives will not be restated.

#### HKFRS 16, "LEASES"

HKFRS 16 addresses the definition of a lease. recognition and measurement of leases and establishes principles for reporting useful information to users of financial statements about the leasing activities of both lessees and lessors. A key change arising from HKFRS 16 is that most operating leases will be accounted for in the statements of financial position for lessees. The Group is a lessee of certain premises and properties which are currently classified as operating leases. HKFRS 16 provides a new provision for the accounting treatment of leases when the Group is the lessee, and provides that almost all leases should be recognised in the form of an asset (for the right of use) and a financial liability (for the payment obligation). Short-term leases of less than twelve months and leases of low-value assets are exempted from the reporting obligation. The new standard will therefore result in an increase in assets and financial liabilities in the consolidated statements of financial position. As for the financial performance impact in the consolidated statements of comprehensive income, straightline depreciation expense on the right-of-use asset and the interest expenses on the lease liability are recognised and no rental expenses will be recognised. The combination of a straightline depreciation of the right-of-use asset and the effective interest rate method applied to the lease liability will result in a higher total charge to consolidated income statements in the initial years of the lease, and decreasing expenses during the latter part of the lease term.

The Group conducted a preliminary assessment and estimated that the adoption of HKFRS 16 would result in recognition of lease assets and lease liabilities primarily arising from leases of premises and properties in relation to the Group's various businesses. The Group will continue to assess the impact in more detail.

### (b) CONSOLIDATION

#### (I) SUBSIDIARIES

A subsidiary is an entity (including a structured entity) over which the Group has control. The Group controls an entity when the Group is exposed to, or has rights to, variable returns from its involvement with the entity and has the ability to affect those returns through its power over the entity. Subsidiaries are consolidated from the date on which control is transferred to the Group. They are deconsolidated from the date that control ceases.

The Group uses the acquisition method of accounting to account for business combinations. The consideration transferred for the acquisition of a subsidiary is the fair values of the assets transferred, the liabilities incurred and the equity interests issued by the Group. The consideration transferred includes the fair value of any asset or liability resulting from a contingent consideration arrangement. Acquisition related costs are expensed as incurred. Identifiable assets acquired and liabilities and contingent liabilities assumed in a business combination are measured initially at their fair values at the acquisition date. The Group recognises any non-controlling interest in the acquiree on an acquisition-by-acquisition basis. Non-controlling interests in the acquiree that are present ownership interests and entitle their holders to a proportionate share of the entity's net assets in the event of liquidation are measured at either fair value or the present ownership interests' proportionate share in the acquiree's identifiable net assets. All other components of non-controlling interests are measured at their acquisition date fair value, unless another measurement basis is required by HKFRS.

Investments in subsidiaries are accounted for at cost less impairment. Cost is adjusted to reflect changes in consideration arising from contingent consideration amendments. Cost also includes direct attributable costs of investment.

The excess of the consideration transferred, the amount of any non-controlling interest in the acquiree and the acquisition-date fair value of any previous equity interest in the acquiree over the fair value of the identifiable net assets acquired is recorded as goodwill. If this is less than the fair value of the net assets of the subsidiary acquired in the case of a bargain purchase, the difference is recognised directly in the consolidated income statement

Intercompany transactions, balances and unrealised gains on transactions between Group companies are eliminated. Unrealised losses are also eliminated unless the transaction provides evidence of an impairment of the asset transferred. Accounting policies of subsidiaries have been changed where necessary to ensure consistency with the policies adopted by the Group.

In the Company's statement of financial position, the investments in subsidiaries are stated at cost less provision for impairment losses. The results of subsidiaries are accounted for by the Company on the basis of dividends received and receivable.

#### (b) CONSOLIDATION (CONTINUED)

#### (II) TRANSACTIONS WITH NON-CONTROLLING INTERESTS

Transactions with non-controlling interests that do not result in a loss of control are accounted for as equity transactions – that is, as transactions with the owners of the subsidiary in their capacity as owners. The difference between fair value of any consideration paid and the relevant share acquired of the carrying amount of net assets of the subsidiary is recorded in equity. Gains or losses on disposals to non-controlling interests are also recorded in equity.

The potential cash payments related to put options issued by the Group over the equity of a subsidiary are accounted for as financial liabilities when such options may only be settled other than by exchange of a fixed amount of cash or another financial asset for a fixed number of shares in the subsidiary. The amount that may become payable under the option on exercise is initially recognised at fair value as a written put option liability with a corresponding charge directly to equity. A written put option liability is subsequently remeasured at fair value as a result of the change in the expected performance at each balance sheet date, with any resulting gain or loss recognised in the consolidated income statement. In the event that the option is expired or unexercised, the written put option liability is derecognised with a corresponding adjustment to equity.

#### (III) PARTIAL DISPOSAL

When the Group ceases to have control or significant influence, any retained interest in the entity is re-measured to its fair value, with the change in carrying amount recognised in profit or loss. The fair value is the initial carrying amount for the purposes of subsequently accounting for the retained interest as an associate, joint

venture or financial asset. In addition, any amounts previously recognised in other comprehensive income in respect of that entity are accounted for as if the Group had directly disposed of the related assets or liabilities. This may mean that amounts previously recognised in other comprehensive income are reclassified to profit or loss.

#### (c) ASSOCIATES

Associates are all entities over which the Group has significant influence but not control, generally accompanying a shareholding of between 20% and 50% of the voting rights or when significant influence is obtained by the Group through participation in the board of directors of the entity. Investments in associates are accounted for using the equity method of accounting and are initially recognised at cost. The Group's investments in associates include goodwill identified on acquisition, net of any accumulated impairment loss.

If the ownership interest in an associate is reduced but significant influence is retained, only a proportionate share of the amounts previously recognised in other comprehensive income are reclassified to profit or loss where appropriate.

The Group's share of its associates post-acquisition profits or losses is recognised in the consolidated income statement, and its share of post-acquisition movements in other comprehensive income is recognised in other comprehensive income. The cumulative post-acquisition movements are adjusted against the carrying amount of the investment. When the Group's share of losses in an associate equals or exceeds its interest in the associate, including any other unsecured receivables, the Group does not recognise further losses, unless it has incurred obligations or made payments on behalf of the associate.

#### (c) ASSOCIATES (CONTINUED)

The Group determines at each reporting date whether there is any objective evidence that the investment in the associate is impaired. If this is the case, the Group calculates the amount of impairment as the difference between the recoverable amount of the associate and its carrying value and recognises the impairment loss in the income statement.

Unrealised gains on transactions between the Group and its associates are eliminated to the extent of the Group's interest in the associates. Unrealised losses are also eliminated unless the transaction provides evidence of an impairment of the asset transferred. Accounting policies of associates have been changed where necessary to ensure consistency with the policies adopted by the Group.

Dilution gains and losses arising in investments in associates are recognised in the consolidated income statement.

#### (d) FOREIGN CURRENCY TRANSLATION

#### (I) FUNCTIONAL AND PRESENTATION CURRENCY

Items included in the financial statements of each of the Group's entities are measured using the currency of the primary economic environment in which the entity operates (the "functional currency"). The financial statements are presented in Hong Kong dollars (HK\$), which are the Company's functional and the Group's presentation currency.

#### (II) TRANSACTIONS AND BALANCES

Foreign currency transactions are translated into the functional currency using the exchange rates prevailing at the dates of the transactions or valuation where items are re-measured. Foreign exchange gains and losses resulting from the settlement of such transactions and from the translation at year-end exchange rates of monetary assets and liabilities denominated in foreign currencies are recognised in the consolidated income statement.

Changes in the fair value of monetary securities denominated in foreign currency classified as available-for-sale are analysed between translation differences resulting from changes in the amortised cost of the security, and other changes in the carrying amount of the security. Translation differences related to changes in amortised cost are recognised in profit or loss and other changes in carrying amount are recognised in other comprehensive income.

Translation differences on non-monetary financial assets such as equities classified as available-for-sale are included in the other comprehensive income

#### (III) GROUP COMPANIES

The results and financial position of all the Group entities (none of which has the currency of a hyperinflationary economy) that have a functional currency different from the presentation currency are translated into the presentation currency as follows:

- assets and liabilities for each statement of financial position of the Group's entities are translated at the closing rate at the end of the reporting period;
- income and expenses for each income statement of the Group's entities are translated at average exchange rates (unless this average is not a reasonable approximation of the cumulative effect of the rates prevailing on the transaction dates, in which case income and expenses are translated at the dates of the transactions); and
- all resulting exchange differences are recognised in other comprehensive income.

On consolidation, exchange differences arising from the translation of the net investment in foreign operations are taken to other comprehensive income. When a foreign operation is partially disposed of or sold, exchange differences that were recorded in equity are recognised in the consolidated income statement as part of the gain or loss on sale.

Goodwill and fair value adjustments arising on the acquisition of a foreign entity are treated as assets and liabilities of the foreign entity and translated at the closing rate.

### (e) PROPERTY, PLANT AND EQUIPMENT

Construction in progress represents logistics centres and warehouses under construction and is stated at cost less impairment losses. It will be reclassified to the relevant property, plant and equipment category upon completion and depreciation begins when the relevant assets are available for use.

Properties comprise mainly warehouses and logistics centres (including leasehold land classified as finance lease), staff quarters, freehold land and buildings and port facilities. All property, plant and equipment are stated at historical cost less aggregate depreciation and accumulated impairment losses. Historical cost includes expenditure that is directly attributable to the acquisition of the items.

Subsequent costs are included in the asset's carrying amount or recognised as a separate asset, as appropriate, only when it is probable that future economic benefits associated with the item will flow to the Group and the cost of the item can be measured reliably. The carrying amount of the replaced part is derecognised. All other repairs and maintenance costs are expensed in the consolidated income statement during the financial period in which they are incurred.

Depreciation of property, plant and equipment is calculated using the straight-line method to allocate their cost less their residual values over their estimated useful lives as follows:

Leasehold land Over their remaining lease term

ranging from 20 to 50 years

Port facilities 2.5% to 3.6%

Properties Shorter of remaining lease term

of 20 to 50 years or useful lives

Leasehold 5% to 33.33%

improvements

Warehouse 5% to 25%

operating equipment

Motor vehicles,

uipilielit

furniture, fixtures and office equipment

No amortisation is provided for freehold land.

5% to 50%

The assets' residual values and useful lives are reviewed, and adjusted if appropriate, at the end of each reporting period.

An asset's carrying amount is written down immediately to its recoverable amount if the asset's carrying amount is greater than its estimated recoverable amount.

The gain or loss on disposal of all property, plant and equipment is the difference between the net sales proceeds and the carrying amount of the relevant assets and is recognised in the consolidated income statement.

#### (f) INVESTMENT PROPERTIES

Property that is held for long-term rental yields or for capital appreciation or both, and that is not occupied by the companies in the Group, is classified as investment property.

Investment property comprises land held under operating leases, warehouse and office held for long-term rental yields.

Land held under operating leases are classified and accounted for as investment property when the rest of the definition of investment property is met. The operating lease is accounted for as if it was a finance lease.

Investment property is measured initially at cost, including related transaction costs and borrowing costs.

After initial recognition, investment property is carried at fair value. Fair value is based on valuations carried out by professional valuer. Investment property that is being redeveloped for continuing use as investment property, or for which the market has become less active, continues to be measured at fair value.

The fair value of investment property reflects, among other things, rental income from current leases and assumptions about rental income from future leases in the light of current market conditions.

Subsequent expenditure is capitalised to the asset's carrying amount only when it is probable that future economic benefits associated with the item will flow to the Group and the cost of the item can be measured reliably. All other repairs and maintenance costs are expensed in the consolidated income statement during the financial period in which they are incurred.

Changes in fair values of investment property are recognised in the consolidated income statement. Investment properties are derecognised either when they have been disposed of or when the investment property is permanently withdrawn from use and no future economic benefit is expected from its disposal.

If an investment property becomes owneroccupied, it is reclassified as property, plant and equipment, except that the land portion is reclassified as leasehold land and land use right if it is operating lease in nature, and its fair value at the date of reclassification becomes its cost for accounting purposes. If an item of owner-occupied property becomes an investment property because its use has changed, any increase from the carrying amount to the fair value of this item at the date of transfer is recognised in equity as a revaluation reserve of property, plant and equipment under HKAS 16, except any increase which reverses a previous impairment loss is recognised in the income statement. Any decrease in the carrying amount of the property is charged to the consolidated income statement. Upon the subsequent disposal of the investment property, any revaluation reserve balance of the property is transferred to retained profits and is shown as a movement in equity.

### (g) INTANGIBLE ASSETS

### (I) GOODWILL

Goodwill represents the excess of the cost of an acquisition over the fair value of the Group's share of the net identifiable assets of the acquired subsidiary or associate at the date of acquisition. Goodwill on acquisitions of subsidiaries is recognised separately as a non-current asset. Goodwill on acquisitions of associates is included in investments in associates and is tested for impairment as part of the overall balance. Separately recognised goodwill on acquisitions of subsidiaries is tested for impairment annually or more frequently if events or changes in circumstances indicate a potential impairment, and carried at cost less accumulated impairment losses. The carrying value of the CGU containing the goodwill is compared to the recoverable amount, which is the higher of value in use and the fair value less costs of disposal. Any impairment is recognised immediately and as expense and is not subsequently reversed. Gains and losses on the disposal of an entity include the carrying amount of goodwill relating to the entity sold.

Goodwill is allocated to cash-generating units for the purpose of impairment testing. The allocation is made to those cash-generating units or groups of cash-generating units that are expected to benefit from the business combination in which the goodwill arose.

### (g) INTANGIBLE ASSETS (CONTINUED)

#### (II) CUSTOMER RELATIONSHIPS

Customer relationships acquired in a business combination are recognised at fair value at the acquisition date. The customer relationships have a finite useful life and are carried at cost less accumulated amortisation. Amortisation is calculated using the straight-line method to allocate its cost over the expected life of the customer relationships, which range from five to ten years.

#### (III) NON-COMPETE AGREEMENTS

Non-compete agreements acquired in a business combination are recognised at fair value at the acquisition date. The non-compete agreements have a finite useful life and are carried at cost less accumulated amortisation. Amortisation is calculated using the straight-line method to allocate its cost over the term of the agreements, which range from three to ten years.

#### (IV) TRADEMARKS

Separately acquired trademarks are shown at historical cost. Trademarks acquired in a business combination are recognised at fair value at the acquisition date. Trademarks have a finite useful life and are carried at cost less accumulated amortisation. Amortisation is calculated using the straight-line method to allocate the cost of trademarks over their estimated useful lives of five to eight years.

### (h) IMPAIRMENT OF INVESTMENTS IN SUBSIDIARIES AND NON-FINANCIAL ASSETS

Assets that have an indefinite useful life - for example, goodwill or intangible assets not ready to use - are not subject to amortisation and are tested annually for impairment. Assets are reviewed for impairment whenever events or changes in circumstances indicate that the carrying amount may not be recoverable. An impairment loss is recognised for the amount by which the asset's carrying amount exceeds its recoverable amount. The recoverable amount is the higher of an asset's fair value less costs of disposal and value in use. For the purposes of assessing impairment, assets are grouped at the lowest levels for which there are separately identifiable cash flows (cash-generating unit). Non-financial assets other than goodwill that suffered an impairment are reviewed for possible reversal of the impairment at each reporting date.

Impairment testing of the investments in subsidiaries is required upon receiving dividends from these investments if the dividend exceeds the total comprehensive income of the subsidiary in the year the dividend is declared or if the carrying amount of the investment in the separate financial statements exceeds the carrying amount in the consolidated financial statements of the investee's net assets including goodwill.

#### (i) FINANCIAL ASSETS

The Group classifies its financial assets in the following categories: loans and receivables, available-for-sale investments and financial assets at fair value through profit or loss. The classification depends on the purpose for which the financial assets were acquired. Management determines the classification of its financial assets at initial recognition.

#### (I) LOANS AND RECEIVABLES

Loans and receivables are non-derivative financial assets with fixed or determinable payments that are not quoted in an active market. They are included in current assets, except for those with maturities greater than 12 months after the end of the reporting period, which are classified as non-current assets. Loans and receivables included accounts receivable, deposits, restricted and pledged bank deposits, cash and bank balances and amounts due from associates, fellow subsidiaries and subsidiaries.

#### (II) AVAILABLE-FOR-SALE INVESTMENTS

Available-for-sale investments are non-derivatives that are either designated in this category or not classified in any of the other categories. They are included in non-current assets unless management intends to dispose of the investment within 12 months of the end of the reporting period.

#### (III) FINANCIAL ASSETS AT FAIR VALUE THROUGH PROFIT OR LOSS

Financial assets at fair value through profit or loss are financial assets held for trading. A financial asset is classified in this category if acquired principally for the purpose of selling in the short term. Derivatives are also categorised as held for trading unless they are designated as hedges. Assets in this category are classified as current assets if expected to be settled within 12 months; otherwise, they are classified as non-current.

#### (i) FINANCIAL ASSETS (CONTINUED)

#### (IV) RECOGNITION AND MEASUREMENT

Regular way purchases and sales of financial assets are recognised on the trade-date - the date on which the Group commits to purchase or sell the asset. Investments are initially recognised at fair value plus transaction costs for all financial assets not carried at fair value through profit or loss. Financial assets carried at fair value through profit or loss are initially recognised at fair value, and translation costs are expensed in the consolidated income statement. Financial assets are derecognised when the rights to receive cash flows from the investments have expired or have been transferred and the Group has transferred substantially all risks and rewards of ownership. Available-for-sale investments and financial assets at fair value through profit or loss are subsequently carried at fair value. Loans and receivables are carried at amortised cost using the effective interest method.

Gains or losses arising from changes in the fair value of the 'financial assets at fair value through profit or loss' category are presented in the income statement within 'Other income and net gains' in the period in which they arise. Dividend income from financial assets at fair value through profit or loss is recognised in the income statement as part of other income and net gains when the Group's right to receive payments is established

Changes in the fair value of monetary securities denominated in a foreign currency and classified as available-for-sale are analysed between translation differences resulting from changes in amortised cost of the security and other changes in the carrying amount of the security. The translation differences on monetary securities related to changes in amortised cost are recognised in the consolidated income statement and the other changes in fair value are recognised in other comprehensive income. Translation differences and other changes in fair value on non-monetary securities classified as available-for-sale are recognised in other comprehensive income.

When securities classified as available-for-sale are sold or impaired, the accumulated fair value adjustments recognised in equity are included in the consolidated income statement as gains and losses from investment securities.

Interest on available-for-sale securities calculated using the effective interest method is recognised in the consolidated income statement as part of other income and net gains. Dividends on available-for-sale equity instruments are recognised in the consolidated income statement as part of other income and net gains when the Group's right to receive payments is established.

The fair values of quoted investments are based on current bid prices. If the market for a financial asset is not active (and for unlisted securities), the Group establishes fair value by using valuation techniques. These include the use of recent arm's length transactions, reference to other instruments that are substantially the same, discounted cash flow analysis and option pricing models, making maximum use of market inputs and relying as little as possible on entity-specific inputs.

#### (V) IMPAIRMENT OF FINANCIAL ASSETS

The Group assesses at the end of each reporting period whether there is objective evidence that a financial asset or a group of financial assets is impaired. In the case of equity securities classified as available-for-sale, a significant or prolonged decline in the fair value of the security below its costs is considered as an indicator that the securities are impaired. If any such evidence exists for available-for-sale financial assets, the cumulative loss - measured as the difference between the acquisition cost and the current fair value, less any impairment loss on that financial asset previously recognised in the consolidated income statement - is removed from equity and recognised in the consolidated income statement. Impairment losses recognised in the consolidated income statement on equity instruments are not reversed through the consolidated income statement. Impairment testing of receivables is described in note 2(k).

### (j) INVENTORIES

Inventories of finished goods are stated at the lower of cost and net realisable value. Cost is determined using the first-in, first-out (FIFO) method. Net realisable value is the estimated selling price in the ordinary course of business, less applicable variable selling expenses.

# (k) ACCOUNTS RECEIVABLE AND AMOUNTS DUE FROM FELLOW SUBSIDIARIES AND ASSOCIATES

The receivables are recognised initially at fair value and subsequently measured at amortised cost using the effective interest method, less provision for impairment. A provision for impairment of receivables is established when there is objective evidence that the Group will not be able to collect all amounts due according to the original terms of receivables. Significant financial difficulties of the debtor, probability that the debtor will enter bankruptcy or financial reorganisation, and default or delinquency in payments are considered indicators that the receivable is impaired. The amount of the provision is the difference between the asset's carrying amount and the present value of estimated future cash flows, discounted at the effective interest rate. The carrying amount of the assets is reduced through the use of an allowance account, and the amount of the loss is recognised in the consolidated income statement within direct operating expenses. When a receivable is uncollectible, it is written off against the allowance account for accounts receivable. Subsequent recoveries of amounts previously written off are credited against direct operating expenses in the consolidated income statement.

#### (I) CASH AND CASH EQUIVALENTS

Cash and cash equivalents includes cash in hand, deposits held at call with banks, other short-term highly liquid investments with original maturities of three months or less, and bank overdrafts. Bank overdrafts are shown as a separate current liability in the consolidated statement of financial position.

Restricted and pledged bank deposits are not included in cash and cash equivalents.

#### (m) ACCOUNTS PAYABLE

Accounts payable are obligations to pay for goods or services that have been acquired in the ordinary course of business from suppliers. Accounts payable are classified as current liabilities if payment is due within one year or less (or in the normal operating cycle of the business if longer). If not, they are presented as non-current liabilities.

Accounts payable are recognised initially at fair value and subsequently measured at amortised cost using the effective interest method.

#### (n) BORROWINGS

Borrowings are recognised initially at fair value, net of transaction costs incurred. Borrowings are subsequently stated at amortised cost; any difference between the proceeds (net of transaction costs) and the redemption value is recognised in the consolidated income statement over the period of the borrowings using the effective interest method.

Borrowings are classified as current liabilities unless the Group has an unconditional right to defer settlement of the liability for at least 12 months after the end of the reporting period.

#### (o) CURRENT AND DEFERRED INCOME TAX

The current income tax charge is calculated on the basis of the tax laws enacted or substantively enacted at the end of the reporting period in the countries where the Company and its subsidiaries and associates operate and generate taxable income. Management periodically evaluates positions taken in tax returns with respect to situations in which applicable tax regulation is subject to interpretation and establishes provisions where appropriate on the basis of amounts expected to be paid to the tax authorities.

Deferred income tax is recognised, using the liability method, on temporary differences arising between the tax bases of assets and liabilities and their carrying amounts. However, deferred income tax is not accounted for if it arises from initial recognition of an asset or liability in a transaction other than a business combination that at the time of the transaction affects neither accounting nor taxable profit or loss. Deferred income tax is determined using tax rates (and laws) that have been enacted or substantively enacted by the end of the reporting period and are expected to apply when the related deferred income tax asset is realised or the deferred income tax liability is settled.

Deferred income tax assets are recognised to the extent that it is probable that future taxable profit will be available against which the temporary differences can be utilised.

Deferred income tax is provided on temporary difference arising on investments in subsidiaries and associates, except for deferred income tax liability where the timing of the reversal of the temporary difference is controlled by the Group and it is probable that the temporary difference will not reverse in the foreseeable future.

Deferred income tax assets and liabilities are offset when there is a legally enforceable right to offset current tax assets against current tax liabilities and when the deferred income taxes assets and liabilities relate to income taxes levied by the same taxation authority.

#### (p) PROVISIONS

Provisions are recognised when the Group has a present legal or constructive obligation as a result of past events; it is probable that an outflow of resources will be required to settle the obligation; and the amount has been reliably estimated. Provisions are not recognised for future operating losses.

Where there are a number of similar obligations, the likelihood that an outflow will be required in settlement is determined by considering the class of obligations as a whole. A provision is recognised even if the likelihood of an outflow with respect to any one item included in the same class of obligations may be small.

Provisions are measured at the present value of the expenditures expected to be required to settle the obligation using a pre-tax rate that reflects current market assessments of the time value of money and the risks specific to the obligation. The increase in the provision due to passage of time is recognised as interest expense.

#### (q) FINANCIAL GUARANTEES

A financial guarantee contract is a contract that requires the issuer to make specified payments to reimburse the holder for a loss it incurs because a specified debtor fails to make payments when due, in accordance with the original or modified terms of a debt instrument. The Group does not recognise liabilities for financial guarantees at inception, but perform a liability adequacy test at each reporting date by comparing its carrying amount of the net liability regarding the financial guarantee with its present legal or constructive obligation amount. If the carrying amount of the net liability is less than its present legal or constructive obligation amount, the entire difference is recognised in the consolidated income statement immediately.

### (r) LEASES

#### (I) THE GROUP IS THE LESSEE

Leases in which a significant portion of the risks and rewards of ownership are retained by the lessor are classified as operating leases.

Payments made under operating leases (net of any incentives received from the lessor), including upfront prepayment made for leasehold land and land use rights are charged to the consolidated income statement in accordance with the pattern of benefit provided or on a straight-line basis over the period of the lease term.

#### (II) THE GROUP IS THE LESSOR

When assets are leased out under an operating lease, the assets are included in the consolidated statement of financial position based on the nature of the assets. Lease income from operating lease is recognised over the term of the lease on a straight-line basis.

#### (s) LEASEHOLD LAND AND LAND USE RIGHTS

The Group made upfront payments to obtain operating leases of leasehold land and land use rights on which properties will be developed. Other than those classified as finance lease, the upfront payments of the leasehold land and land use rights are recorded as separate assets and amortised over the lease term in accordance with the pattern of benefit provided or on a straight-line basis over the lease term. The amortisation during the period of construction of the properties is capitalised as the cost of construction in progress. The amortisation during the period before the commencement and after the completion of the construction of the properties is expensed in the consolidated income statement.

#### (t) EMPLOYEE BENEFITS

#### (I) EMPLOYEE LEAVE ENTITLEMENTS

Employee entitlements to annual leave are recognised when they accrue to employees. A provision is made for the estimated liability for annual leave as a result of services rendered by employees up to the end of the reporting period.

Employee entitlements to sick leave and maternity leave are not recognised until the time of leave.

#### (II) DEFINED CONTRIBUTION PLAN

A defined contribution plan is a pension plan which the Group pays contributions to publicly or privately administered pension insurance plans on a mandatory, contractual or voluntary basis. The Group has no further payment obligations once the contributions have been paid. The contributions are recognised as employee benefit expenses when they are due. Prepaid contributions are recognised as an asset to the extent that a cash refund or a reduction in the future payments is available.

#### (t) EMPLOYEE BENEFITS (CONTINUED)

#### (III) DEFINED BENEFIT PLAN

A defined benefit plan is a pension plan that is not a defined contribution plan. Typically defined benefit plans define an amount of pension benefit that an employee will receive on retirement, usually dependent on one or more factors such as age, years of service and compensation.

The liability recognised in the consolidated statement of financial position in respect of defined benefit pension plans is the present value of the defined benefit obligation at the end of the reporting period less the fair value of plan assets. The defined benefit obligation is calculated annually by independent actuaries using the projected unit credit method. When there is significant change to the plan and key assumptions, the defined benefit obligation will be recalculated by independent actuaries. The present value of the defined benefit obligation is determined by discounting the estimated future cash outflows using government bonds yield that are denominated in the currency in which the benefits will be paid, and that have terms to maturity approximating to the terms of the related pension obligation.

Remeasurements arising from experience adjustments and changes in actuarial assumptions are charged or credited to other comprehensive income and immediately recognised in retained profits in the year in which they arise.

The current service cost of the defined benefit plan, recognised in the income statement in employee benefit expense, except where included in the cost of an asset, reflects the increase in the defined benefit obligation results from employee service in the current year, benefit changes, curtailments and settlements.

Past-service costs are recognised immediately in income statements

The net interest cost is calculated by applying the discount rate to the net balance of the defined benefit obligation and the fair value of plan assets. This cost is included in employee benefit expense in the income statement.

#### (IV) SHARE-BASED COMPENSATION

KPL operates an equity-settled, share-based compensation plan. Prior to the Global Offering, the fair value of the employee services received by the Group in exchange for the grant of the options is recharged by KPL and is recognised as an expense in the consolidated income statement of the Group.

Pursuant to the Global Offering, the Group has outstanding options granted under its pre-IPO share option schemes. The fair value of the employee services received in exchange for the grant of the options is recognised as an expense. The total amount to be expensed over the vesting period is determined by reference to the fair value of the options granted, excluding the impact of any service and non-market performance vesting conditions (for example, profitability and sales growth targets). Non-market vesting conditions are included in assumptions about the number of options that are expected to vest. At the end of each reporting period, the Group revises its estimates of the number of options that are expected to vest. It recognises the impact of the revision of original estimates, if any, in the consolidated income statement with a corresponding adjustment to equity.

When the options are exercised, the Company issues new shares, the proceeds received net of any directly attributable transaction costs are credited to share capital (nominal value) and share premium.

#### (t) EMPLOYEE BENEFITS (CONTINUED)

#### (V) TERMINATION BENEFITS

Termination benefits are payable when employment is terminated by the Group before the normal retirement date, or whenever an employee accepts voluntary redundancy in exchange for these benefits. The Group recognises termination benefits at the earlier of the following dates: (a) when the Group can no longer withdraw the offer of those benefits; and (b) when the entity recognises costs for a restructuring that is within the scope of HKAS 37 and involves the payment of termination benefits. In the case of an offer made to encourage voluntary redundancy, the termination benefits are measured based on the number of employees expected to accept the offer. Benefits falling due more than 12 months after the end of the reporting period are discounted to present value.

#### (VI) BONUS PLANS

The Group recognises a liability and an expense for bonuses when the Group has a present legal or constructive obligation as a result of services rendered by employees and a reliable estimate of such obligation can be made.

#### (u) TURNOVER RECOGNITION

Turnover comprises the fair value of the consideration received or receivable for the sale of goods and services in the ordinary course of the Group's activities. Turnover is shown net of value-added tax, returns and discounts and after eliminating sales within the Group.

The Group recognises turnover when the amount of turnover, cost incurred or to be incurred in respect of a transaction can be reliably measured, neither continuing managerial involvement to the degree usually associated with ownership nor effective control over the goods sold are retained, it is probable that future economic benefits will flow to the Group and specific criteria have been met for each of the Group's activities as described below. The Group bases its estimates on historical results, taking into consideration the type of customer, the type of transaction and the specifics of each arrangement.

- (i) Turnover from the provision of logistics services, including freight forwarding services, is recognised in the accounting period in which the services rendered, by reference to stage of completion of specific transaction and assessed on the basis of actual services provided as a proportion of the total service to be provided.
- (ii) Turnover from general storage and other ancillary services is recognised when the services are rendered. Turnover from leased storage is recognised on a straight-line basis over the periods of the respective leases.
- (iii) Turnover from sale of goods is recognised on the transfer of risks and rewards of ownership, which generally coincides with the time when the goods are delivered to customers and the passing of title.
- (iv) Dividend income is recognised when the right to receive payment is established.
- (v) Interest income is recognised on a time proportion basis, using the effective interest method.

#### (v) DIRECT OPERATING EXPENSES

Direct operating expenses mainly represent the freight and transportation costs and direct labour costs directly attributable to the business operations of the Group, and are charged to the income statement in the year in which they are incurred.

#### (w) BORROWING COSTS

Borrowing costs are accounted for on the accrual basis and charged to the consolidated income statement in the year in which they are incurred, except for costs related to funding of construction or acquisition of qualifying assets which are capitalised as part of the cost of that asset during the construction period and up to the date of completion of construction. Qualifying assets are assets that necessarily take a substantial period of time to get ready for their intended use or sale.

#### (x) CONTINGENT LIABILITIES AND CONTINGENT ASSETS

A contingent liability is a possible obligation that arises from past events and whose existence will only be confirmed by the occurrence or non-occurrence of one or more uncertain future events not wholly within the control of the Group. It can also be a present obligation arising from past events that is not recognised because it is not probable that outflow of economic resource will be required or the amount of obligation cannot be measured reliably.

A contingent liability is not recognised but is disclosed in the notes to the financial statements. When a change in the probability of an outflow occurs so that outflow is probable and the amount can be reliably estimated, it will then be recognised as a provision.

A contingent asset is a possible asset that arises from past events and whose existence will be confirmed only by the occurrence or non-occurrence of one or more uncertain events not wholly within the control of the Group.

Contingent assets are not recognised but are disclosed in the notes to the consolidated financial statements when an inflow of economic benefits is probable. When inflow is virtually certain, an asset is recognised.

#### (v) SEGMENT REPORTING

Operating segments are reported in a manner consistent with the internal reporting provided to the chief operating decision-maker. The chief operating decision-maker, who is responsible for allocating resources and assessing performance of the operating segments, has been identified as the executive directors that makes strategic decisions.

#### (z) DIVIDEND DISTRIBUTION

Dividend distribution to the Company's shareholders is recognised as a liability in the Group's consolidated financial statements in the year in which the dividends are declared by the Directors in the case of interim dividends or approved by the Company's shareholders in the case of final dividends.

#### 3 FINANCIAL RISK MANAGEMENT

#### (a) FINANCIAL RISK FACTORS

The Group's major financial instruments include available-for-sale investments, investment in convertible bonds, financial assets at fair value through profit or loss, accounts and other receivables, cash and bank balances, restricted and pledged bank deposits, accounts payable, put options written on non-controlling interests, bank overdrafts, bank loans, balances with group companies and related companies, balances with associates and loans from non-controlling interests. Details of these financial instruments are disclosed in respective notes.

The Group's activities expose it to a variety of financial risks: market risk (including foreign exchange risk and interest rate risk), credit risk and liquidity risk. The Group's overall risk management programme focuses on the unpredictability of financial markets and seeks to minimise potential adverse effects on the Group's financial performance.

#### (a) FINANCIAL RISK FACTORS (CONTINUED)

Risk management is carried out by the Group's management under the supervision of the Board of Directors. The Group's management identifies, evaluates and manages significant financial risks in the Group's individual operating units. The Board of Directors provides guidance for overall risk management.

#### (I) MARKET RISK

#### (I) FOREIGN EXCHANGE RISK

Foreign exchange risk arises when future commercial transactions or recognised assets or liabilities are denominated in a currency that is not the Group entities' functional currency.

The Group has certain investments in foreign operations, whose net assets are exposed to foreign exchange risk. At 31 December 2017, if major currencies such as Renminbi, Taiwan dollar and Euro, to which the Group had exposure had strengthened/weakened by 5% (2016: 5%) against HK dollar with all variables held constant, equity would have been approximately 2% (2016: 2%) higher/lower. Income in foreign currencies are generated from the Group's investments outside Hong Kong and cash in these foreign currencies are maintained in the relevant foreign currencies for operational needs. The Group ensures that its exposure to fluctuations in foreign exchange rates is minimised. Accordingly, no sensitivity analysis is performed as the impact would not be significant to the profit for the year. Management monitors foreign exchange exposure and will consider hedging significant foreign currency exposure by using appropriate financial instruments when the need arises

#### (II) INTERESTRATE RISK

The Group is primarily exposed to cash flow interest rate risk due to the fluctuation of the prevailing market interest rate on bank deposits and bank borrowings which carry prevailing market interest rates. The Group has not entered into any interest rate swap contracts to hedge the exposure as the Board of Directors consider the risk is not significant.

#### Interest rate sensitivity

For the year ended 31 December 2017, if interest rates had increased/decreased by 25 basis points and all other variables were held constant, the profit of the Group would have decreased/increased by approximately HK\$18,078,000 (2016: HK\$14,430,000) resulting from the change in interest income on bank deposits and borrowing costs of bank borrowings.

#### (II) CREDIT RISK

The carrying amounts of cash and bank balances, restricted and pledged bank deposits, accounts receivable, amounts due from associates and fellow subsidiaries, investment in convertible bonds and financial assets at fair value through profit or loss represent the Group's maximum exposure to credit risk in relation to financial assets. The Group reviews the recoverable amount of accounts receivable and amounts due from associates and fellow subsidiaries on a regular basis and an allowance for doubtful debts is made when there is objective evidence that the Group will not be able to collect all amounts due according to the original terms of receivables.

#### (a) FINANCIAL RISK FACTORS (CONTINUED)

#### (II) CREDIT RISK (CONTINUED)

In order to minimise the credit risk, management of the Company has delegated a team in each business unit responsible for determination of credit limits, credit approvals and other monitoring procedures to ensure that follow-up action is taken to recover overdue debts. In addition, the Group reviews the recoverable amount of each debtor at the end of each reporting period to ensure that adequate impairment losses are made for irrecoverable amounts. In this regard, the Directors of the Company consider that the Group's credit risk is adequately covered.

There is no concentration of credit risk with respect to accounts receivable from third party customers as the Group has a large number of customers which are internationally dispersed.

The Group monitors the exposure to credit risk in respect of the financial assistance provided to associates through exercising influence over their financial and operating policy decisions and reviewing their financial positions on a regular basis.

The credit risk on bank balances and restricted and pledged bank deposits is limited because the counterparties are banks with high credit rankings.

#### (III) LIOUIDITY RISK

Liquidity risk is the risk that the Group is unable to meet its current obligations when they fall due.

The Group measures and monitors its liquidity through the maintenance of prudent ratio regarding to the liquidity structure of the overall assets, liabilities, loans and commitments of the Group.

Prudent liquidity risk management implies maintaining sufficient cash, the availability of funding through an adequate amount of committed credit facilities and the ability to close out market positions. The Group aims to maintain flexibility in funding by keeping committed credit lines available.

The following tables detail the contractual maturity of the Group for financial liabilities. The tables have been drawn up based on the undiscounted cash flows of financial liabilities based on the earliest date on which the Group can be required to pay.

	Less than 1 year HK\$'000	Between 1 and 2 years HK\$'000	Between 2 and 5 years HK\$'000	<b>Over 5 years</b> HK\$'000	<b>Total</b> HK\$'000
At 31 December 2017					
Bank loans	4,129,805	2,109,278	2,246,316	1,349	8,486,748
Accounts payable, deposits received and accrued charges	5,565,831	-	-	-	5,565,831
Bank overdrafts	51,006	-	-	-	51,006
Loans from non-controlling interests	-	166,826	-	-	166,826
Amounts due to fellow subsidiaries	451	-	-	-	451
Amounts due to related companies	34,375	-	-	-	34,375
Other non-current liabilities	-	448,436	890,553	25,454	1,364,443
At 31 December 2016					
Bank loans	1,556,413	2,072,635	3,522,366	104,652	7,256,066
Accounts payable, deposits received and accrued charges	4,366,493	-	-	-	4,366,493
Bank overdrafts	21,595	-	-	-	21,595
Loans from non-controlling interests	-	194,715	-	-	194,715
Amounts due to fellow subsidiaries	641	-	-	-	641
Amounts due to related companies	34,768	-	-	-	34,768
Other non-current liabilities	-	9,074	1,322,627	71,552	1,403,253

#### (b) CAPITAL RISK MANAGEMENT

The Group manages its capital to ensure that entities in the Group will be able to continue as a going concern while maximising the return to shareholders through the optimisation of the loan and equity balance.

The Directors of the Company regularly monitor the capital structure, which consists of the equity attributable to the Company's shareholders as disclosed in the statement of financial position. The Directors of the Company could balance its overall capital structure through the payment of dividends, new share issues as well as the issue of new debt or the redemption of existing debt.

The Group monitors capital by maintaining prudent gearing ratio based on prevailing market environment and economic condition. This ratio is calculated as total bank loans and overdrafts, divided by equity attributable to the Company's shareholders excluding put option written on noncontrolling interests.

The gearing ratios at 31 December 2017 and 2016 were as follows:

	<b>2017</b> HK\$ million	<b>2016</b> HK\$ million
Bank loans and overdrafts	8,205	6,933
Equity attributable to the Company's shareholders excluding put option written on non-controlling interests	19,042	16,541
Gearing ratio	43.1%	41.9%

The Group's overall strategy remains unchanged throughout the year. The increase was mainly attributable to the increase in new bank loans raised for settlement of consideration in respect of the acquisition of subsidiaries.

#### (c) FAIR VALUE ESTIMATION

The table below analyses financial instruments carried at fair value by valuation method. The different levels have been defined as follows:

- Quoted prices (unadjusted) in active markets for identical assets or liabilities (level 1).
- Inputs other than quoted prices included within level 1 that are observable for the asset or liability, either directly (that is, as prices) or indirectly (that is, derived from prices) (level 2).
- Inputs for the asset or liability that are not based on observable market data (that is, unobservable inputs) (level 3).

### (c) FAIR VALUE ESTIMATION (CONTINUED)

The following table presents the Group's financial investments that are measured at fair value as at 31 December 2017 and 2016:

At 31 December 2017	<b>Level 1</b> HK\$'000	Level 2 HK\$'000	Level 3 HK\$'000	Total HK\$'000
Assets				
Investment in convertible bonds	-	-	564,397	564,397
Available-for-sale investments	53,638	-	47,173	100,811
Financial assets at fair value through profit or loss	-	109,841	-	109,841
Total assets	53,638	109,841	611,570	775,049
Liability				
Put options written on non-controlling interests	-	-	1,218,242	1,218,242
	Level 1	Level 2	Level 3	Total
At 31 December 2016	HK\$'000	HK\$'000	HK\$'000	HK\$'000
Assets				
Investment in convertible bonds	-	-	474,306	474,306
Available-for-sale investments	50,485	-	47,503	97,988
Financial assets at fair value through profit or loss	-	112,708	-	112,708
Total assets	50,485	112,708	521,809	685,002
Liability				
Put options written on non-controlling interests	-	-	1,236,262	1,236,262

There were no transfers between levels during the year (2016: nil).

# (c) FAIR VALUE ESTIMATION (CONTINUED) LEVEL 3 FINANCIAL INSTRUMENTS

The following table presents the changes in level 3 instruments.

As at 31 December 2017	Available- for-sale investments HK\$'000	Investment in convertible bonds HK\$'000	Put options written on non- controlling interests HK\$'000
At beginning of year	47,503	474,306	1,236,262
Fair value adjustment	-	65,000	-
Additions	-	5,873	-
Disposals	(5,017)	-	-
Exchange adjustment	4,687	19,218	4,376
Settlement	-	-	(22,396)
At end of year	47,173	564,397	1,218,242

As at 31 December 2016	Available- for-sale investments HK\$'000	Investment in convertible bonds HK\$'000	Put options written on non- controlling interests HK\$'000
At beginning of year	48,150	351,689	98,882
Additions	-	126,720	1,158,038
Exchange adjustment	(647)	(4,103)	154
Settlement	-	-	(20,812)
At end of year	47,503	474,306	1,236,262

The Group's policy is to recognise transfers into and transfers out of fair value hierarchy levels as of the date of the event or change in circumstances that caused the transfer.

There were no changes in valuation techniques during the year (2016: nil).

#### **VALUATION PROCESSES OF THE GROUP**

The Group's finance department includes a team that performs the valuation of financial assets required for financial reporting purposes, including level 2 and level 3 fair values. Discussions of valuation processes and results are held between the management and the valuation team at each reporting date. Reasons for the fair value movements are explained during the discussions.

The following summarise the major methods and assumptions used in estimating the fair values of the significant assets and liabilities classified as level 2 and 3 and the valuation process for assets and liabilities classified as level 2 and 3.

#### INVESTMENT IN CONVERTIBLE BONDS

The Group established fair value of investment in convertible bonds by using binomial method. The unobservable inputs of the valuation include fair value of the equity interest, historical volatility and effective discount rate by reference to other investments that are substantially the same.

#### **AVAILABLE-FOR-SALE INVESTMENTS**

The Group established fair value of unlisted available-for-sale investments by using valuation techniques. These include the use of recent arm's length transactions, reference to other instruments that are substantially the same, discounted cash flow analysis and option pricing models, making maximum use of market inputs and relying as little as possible on entity-specific inputs.

#### (c) FAIR VALUE ESTIMATION (CONTINUED)

#### PUT OPTIONS WRITTEN ON NON-CONTROLLING INTERESTS

The Group established fair value of written put option liabilities by using valuation techniques. These include the use of assumptions of estimated exercise price determined by the estimated performance of the newly acquired subsidiaries, estimated time to exercise, discount rate and volatility.

# FINANCIAL ASSETS AT FAIR VALUE THROUGH PROFIT OR LOSS

The Group established fair value of "financial assets at fair value through profit or loss" by using valuation techniques. These valuation techniques maximise the use of observable market data including quoted prices where available, and rely as little as possible on entity-specific estimates.

# FAIR VALUE OF FINANCIAL ASSETS AND LIABILITIES MEASURED AT AMORTISED COST

The fair value of the following financial assets and liabilities approximate their carrying amount as at 31 December 2017 and 2016:

- Accounts receivable, deposits, other receivables and amounts due from fellow subsidiaries
- Cash and bank balances
- Accounts payable, accrued charges and amounts due to fellow subsidiaries and related companies
- Bank loans and overdrafts

#### 4 CRITICAL ACCOUNTING ESTIMATES AND JUDGEMENTS

Estimates and judgements are continually evaluated and are based on historical experience and other factors, including expectations of future events that are believed to be reasonable under the circumstances.

#### (a) CRITICAL ACCOUNTING ESTIMATES AND ASSUMPTIONS

The Group makes estimates and assumptions concerning the future. The resulting accounting estimates will, by definition, seldom equal the related actual results. The estimates and assumptions that have a significant risk of causing a material adjustment to the carrying amounts of assets and liabilities within the next financial period are discussed below.

#### (I) ESTIMATE OF FAIR VALUE OF INVESTMENT PROPERTIES

The valuation of investment properties is performed in accordance with "The HKIS Valuation Standards on Properties (2012 Edition)" published by the Hong Kong Institute of Surveyors and the "International Valuation Standards" published by the International Valuation Standards Committee. The valuation is performed by qualified valuer by adopting the investment approach of valuation by considering the capitalised rental income derived from the existing tenancies with due provision for any reversionary income potential of the property interests at appropriate capitalisation rates or wherever appropriate the direct comparison approach by making reference to comparable sales evidence as available in the relevant market subject to suitable adjustments between the subject properties and the comparable properties including but not limited to location, time, size, age and maintenance standard etc.

# 4 CRITICAL ACCOUNTING ESTIMATES AND JUDGEMENTS (CONTINUED)

# (a) CRITICAL ACCOUNTING ESTIMATES AND ASSUMPTIONS (CONTINUED)

# (I) ESTIMATE OF FAIR VALUE OF INVESTMENT PROPERTIES (CONTINUED)

For certain investment properties in Vietnam, due to the specific nature and restricted use of the buildings and structures, and absence of relevant market evidence, the qualified valuer has valued the property interests by reference to the Depreciated Replacement Cost ("DRC"). DRC is based on an estimate of the market value for the existing use of the land (which is by reference to relevant land sales comparables subject to appropriate adjustments including but not limited to location, time, size etc.), plus the current gross replacement (reproduction) costs of the improvements, less allowances for physical deterioration and all relevant forms of obsolescence and optimisation. The values are subject to service potential of the entity from the use of assets as a whole.

#### (II) INCOME TAXES

The Group is subject to income taxes in numerous jurisdictions. Significant judgement is required in determining the worldwide provision for income taxes. There are many transactions and calculations for which the ultimate tax determination is uncertain. The Group recognises liabilities for anticipated tax issues based on estimates of whether additional taxes will be due. Where the final tax outcome of these matters is different from the amounts that were initially recorded, such differences will impact the current and deferred income tax assets and liabilities in the year in which such determination is made.

Deferred tax assets relating to certain temporary differences and tax losses are recognised when management considers it probable that future taxable profit will be available against which the temporary differences or tax losses can be utilised. The outcome of their actual utilisation may be different.

#### (III) ESTIMATED IMPAIRMENT OF GOODWILL

The Group tests whether goodwill (note 13) has suffered any impairment, in accordance with the accounting policy stated in note 2(g)(I). The recoverable amounts of cash-generating units have been determined based on value-in-use calculations or fair value less costs of disposal. These calculations require the use of estimates. The key assumptions and sensitivity test was disclosed in note 13.

#### (IV) USEFUL LIVES OF PROPERTY, PLANT AND EQUIPMENT

The Group's management determines the estimated useful lives and related depreciation charges for its property, plant and equipment. This estimate is based on the historical experience of the actual useful lives of the property, plant and equipment of similar nature and functions. Management will change the depreciation charge where useful lives are different from the previously estimated lives. It will also write-off or write down technically obsolete or non-strategic assets that have been abandoned or sold.

# 4 CRITICAL ACCOUNTING ESTIMATES AND JUDGEMENTS (CONTINUED)

# (a) CRITICAL ACCOUNTING ESTIMATES AND ASSUMPTIONS (CONTINUED)

#### (V) IMPAIRMENT OF NON-FINANCIAL ASSETS

Management regularly reviews whether there are any indications of impairment and will recognise an impairment loss if the carrying amount of an asset, including property, plant and equipment, leasehold land and land use rights, is lower than its recoverable amount which is the greater of its fair value less costs of disposal or its value in use. In determining the value in use, management assesses the present value of the estimated future cash flows expected to arise from the continuing use of the asset and from its disposal at the end of its useful life. Estimates and judgements are applied in determining these future cash flows and the discount rate. Management estimates the future cash flows based on certain assumptions, such as market competition and development and the expected growth in business.

# (VI) IMPAIRMENT OF INTANGIBLE ASSETS WITH A DEFINITE USEFUL LIFE

Intangible assets that are subject to amortisation are reviewed for impairment whenever events or changes in circumstances indicate that the carrying amount may not be recoverable. An impairment loss is recognised for the amount by which the asset's carrying amount exceeds its recoverable amount. The recoverable amount is the higher of an asset's fair value less costs of disposal and value in use. Intangible assets other than goodwill that suffered an impairment are reviewed for possible reversal of the impairment at each reporting date.

#### (VII) IMPAIRMENT OF ASSOCIATES AND JOINT VENTURES

The Group determines whether an investment in associates and joint ventures is impaired by evaluating the duration and extent to which the recoverable amount of the investment is less than its carrying amount. This evaluation is subject to changes in factors, such as industry and sector performance and operational cash flows.

#### (VIII) RETIREMENT BENEFIT OBLIGATIONS

The present value of the retirement benefit obligations depends on a number of factors that are determined on an actuarial basis using a number of assumptions. The assumptions used in determining the net cost or income for pensions include the discount rate and future salary. Any changes in these assumptions will impact the carrying amount of retirement benefit obligations.

The Group determines the appropriate discount rate at the end of each reporting period. This is the interest rate that should be used to determine the present value of estimated future cash outflows expected to be required to settle the defined benefit obligations. In determining the appropriate discount rate, the Group considers the interest rates of government bonds that are denominated in the currency in which the benefits will be paid, and that have terms to maturity approximating the terms of the related retirement benefit liability.

### 4 CRITICAL ACCOUNTING ESTIMATES AND JUDGEMENTS (CONTINUED)

### (b) CRITICAL JUDGEMENTS IN APPLYING THE GROUP'S ACCOUNTING POLICIES

# (I) DISTINCTION BETWEEN INVESTMENT PROPERTIES AND OWNER-OCCUPIED PROPERTIES

The Group determines whether a property qualifies as investment property. In making its judgement, the Group considers whether the property generates cash flows largely independently of the other assets. Owner-occupied properties generate cash flows that are attributable to the property and other assets used in the production or supply process.

Some properties comprise a portion that is held to earn rentals or for capital appreciation and another portion that is held for use in the supply of goods or services or for administrative purposes. If these portions can be sold separately (or leased out separately under a finance lease), the Group accounts for the portions separately. If the portions cannot be sold separately, the property is accounted for as investment property only if an insignificant portion is held for use in the supply of goods or services or for administrative purposes. Judgement is applied in determining whether ancillary services are so significant that a property does not qualify as investment property. The Group considers each property separately in making its judgement at the end of each reporting period.

# (II) CONTROL OF KERRY TJ LOGISTICS COMPANY LIMITED ("KERRY TJ")

The Group has obtained de facto control over Kerry TJ since mid 2010 and the Group's effective interest in Kerry TJ as at 31 December 2017 (49.67%) is accounted for and consolidated into the consolidated financial statements of the Group as a subsidiary. Key judgements adopted in concluding the Group has obtained de facto control in Kerry TJ are as follows:

- The Group has consistently and regularly held a majority of the voting rights exercised at Kerry TJ's board of directors meetings by appointed four out of seven board seats since mid 2010.
- The shareholding of other non-controlling interests is dispersed, no other single shareholder directly or indirectly controls more than the Group and the chance of all other shareholders getting together to vote against the Group is remote.

# 5 PRINCIPAL ACTIVITIES AND SEGMENTAL ANALYSIS OF OPERATIONS

(a) Turnover recognised during the year is as follows:

	<b>2017</b> HK\$'000	<b>2016</b> HK\$'000
Integrated Logistics		
Logistics Operations	13,124,054	10,819,433
Hong Kong Warehouse	488,159	538,167
International Freight Forwarding	17,175,441	12,677,967
	30,787,654	24,035,567

### 5 PRINCIPAL ACTIVITIES AND SEGMENTAL ANALYSIS OF OPERATIONS (CONTINUED)

(b) An analysis of the Group's financial results by operating segment and geographical area for the year ended 31 December 2017, together with comparative figures for the year ended 31 December 2016, is as follows:

H9000		For the year ended 31 December									
Part		1. 1.0				International					to to or
Name			<u> </u>								
			HK\$'000				HK\$'000		HK\$'000		2016 HK\$'000 (reclassified)
Turnover   1,124,094   1,021,918   913,029   900,127   19,381,561   1,311,464   1,267,967   1,673,383   0,787,684   24,035,586   1,021,918   913,029   900,127   19,381,561   1,331,460   2,962,728   (1,617,938)   30,787,684   24,035,586   1,021,918   913,029   900,127   94,844   75,1552   (916,031)   (14,849)   4,080,809   3678,684   36,036	Turnover										
Inter-segment turnover   294,888   202,485   425,170   361,960   2.06,120   1,033,493   (2,926,278   (1,617,938   0.77   1,000   1,0		13,124,054	10,819,433	488,159	538,167	17,175,441	12,677,967	_	_	30,787,654	24,035,567
	Inter-segment turnover	294,988	202,485	425,170	361,960	2,206,120	1,053,493	(2,926,278)	(1,617,938)	-	-
Hong Kong		13,419,042	11,021,918	913,329	900,127	19,381,561	13,731,460	(2,926,278)	(1,617,938)	30,787,654	24,035,567
Mainland Dinina	Turnover by geographical area:										
Taiwan 2,483,885 2,265,812 - 221,871 156,876 (21,070) (11,103) 2,683,602 2,411,6 Asia 3,470,621 2,254,307 - 3,553,369 2,433,379 (551,597) (268,183) 6,472,393 4,425,4 Americas 5,547,7865 3,088,861 (24,9122) (12,1820) 5,226,5265 2,393,0 1	Hong Kong	3,136,667	2,446,009	913,329	900,127	946,844	751,252	(916,031)	(418,849)	4,080,809	3,678,539
Asia 3,470,621 2,254,307 3,553,369 2,439,379 (551,597) (268,183) 6,472,832 4,25,4 Americas 5,477,685 3,058,861 (249,122) (121,870) 5,228,663 (293,10) Europe 2,865,795 (207,707) [116,748] (71,015) 5,228,663 (293,10) Europe 349,227 291,143 (22,803) (26,709) 480,744 400,9	Mainland China	4,164,049	3,919,314	-	-	5,967,354	4,826,242	(1,048,907)	(700,313)	9,082,496	8,045,243
Americas	Taiwan	2,493,385	2,265,812	-	-	221,287	156,876	(21,070)	(11,039)	2,693,602	2,411,649
Americas   -   -   -   -   5,477,865   3,058,861   (249,122)   (121,820)   5,228,563   2,937,0   Europe	Asia	3,470,621	2,254,307	_	-	3,553,369	2,439,379	(551,597)	(268,193)	6,472,393	4,425,493
Europe 0thers 154,220 136,476 2,865,795 2,207,707 (116,748) (71,015) 2,749,047 2,136,60	Americas			_	_						2,937,041
Others		_	_	_	_						2,136,692
Segment profit by geographical area:   13,419,042   11,021,918   913,329   900,127   19,381,561   13,731,460   (2,926,278)   (1,617,938)   30,787,654   24,035,555   24,035,555   23,744		15// 320	136 //76	_	_						
Segment profit by geographical area:	Others										
Hong Kong 23,152 195,381 545,420 521,784 26,762 23,704 - 802,334 740,8	Sagment profit by geographical area	10,110,012	11,021,010	010,020	000,127	10,001,001	10,701,100	(2,020,270)	(1,017,000)	00,707,001	21,000,007
Mainland China		220.152	105 201	E4E 420	E21 701	26.762	22 704			000 001	740.060
Taiwam											
Asia				-				-			
Americas				-				-			
Europe 11,806 11,637 19,454 13,161 23,540 23,576		425,352	2/2,584	-	-			-	-		341,185
Others   11,806   11,637   -   -   19,454   13,161   -   -   31,260   24,7		-	-	-	-			-	-		109,497
Less: Unallocated administrative expenses  Less: Unallocated administrative expenses  Less: Unallocated administrative expenses  Lore operating profit  Finance income Finance costs  Share of results of associates and joint ventures  Share of results of associates and joint ventures  Profit before taxation*  Lore net profit  Core net profit  Core net profit  Change in fair value of investment properties  Deferred tax on change in fair value of investment properties  Less: Non-controlling interests' share of after-lax change in fair value of investment properties  Less: Non-controlling interests' share of after-lax change in fair value of investment properties  Less: Non-controlling interests' share of offinancial instruments  Coodwill impairment  Profit attributable to the Company's	Europe	-	-	-	-	23,540	23,576	-	-	23,540	23,576
Less: Unallocated administrative expenses         (229,216)         (223,4           Core operating profit         2,127,978         1,877,9           Finance income         19,243         28,8           Finance costs         (159,825)         (145,2           Share of results of associates and joint ventures         64,784         101,0           Profit before taxation*         2,052,180         1,862,5           Taxation*         (485,017)         (400,9           Profit for the year*         1,567,163         1,461,5           Non-controlling interests*         (384,100)         (357,5           Core net profit         1,183,063         1,104,0           Change in fair value of investment properties         901,632         770,6           Deferred tax on change in fair value of investment properties         15,667         3,3           Less. Non-controlling interests' share of after-tax change in fair value of investment properties         535         (8           Less. Non-controlling interests' share of after-tax change in fair value of investment properties         535         (8           Fair value change of financial instruments         65,000         65,000           Frofit attributable to the Company's         500,000         500,000	Others	11,806	11,637	-	-	19,454	13,161	-	-	31,260	24,798
Expenses   (229,216)   (223,4	Less: Unallocated administrative	1,300,535	1,131,343	545,420	521,784	511,239	448,178	-	-	2,357,194	2,101,305
Finance income   19,243   28,8										(229,216)	(223,401)
Finance costs   (159,825)   (145,225)	Core operating profit									2,127,978	1,877,904
Share of results of associates and joint ventures  Profit before taxation*  2,052,180 1,862,5 Taxation* (485,017) (400,9 Profit for the year* Non-controlling interests* (384,100) (357,5 Core net profit Change in fair value of investment properties Deferred tax on change in fair value of investment properties Deferred tax on change in fair value of investment properties  Less: Non-controlling interests' share of after-tax change in fair value of investment properties Fair value change of financial instruments Goodwill impairment  Profit attributable to the Company's	Finance income									19,243	28,841
joint ventures  Profit before taxation*  2,052,180 1,862,5  Taxation*  Ron-controlling interests*  Core net profit Change in fair value of investment properties Perfered tax on change in fair value of investment properties Deferred tax on change in fair value of investment properties Deferred tax on change in fair value of investment properties Deferred tax on change in fair value of investment properties Deferred tax on change in fair value of investment properties Tair value change of financial instruments Goodwill impairment  Profit attributable to the Company's	Finance costs									(159,825)	(145,209)
Profit before taxation*  Taxation*  Profit for the year*  Non-controlling interests*  Core net profit  Change in fair value of investment properties  Deferred tax on change in fair value of investment properties  Deferr											101,003
Taxation*       (485,017)       (400,9         Profit for the year*       1,567,163       1,461,5         Non-controlling interests*       (384,100)       (357,5         Core net profit       1,183,063       1,104,0         Change in fair value of investment properties       901,632       770,6         Deferred tax on change in fair value of investment properties       15,667       3,3         Less: Non-controlling interests' share of after-tax change in fair value of investment properties       535       (8         Fair value change of financial instruments       65,000       65,000         Goodwill impairment       (50,000)       Profit attributable to the Company's	•										
Non-controlling interests*  Core net profit Change in fair value of investment properties  Deferred tax on change in fair value of investment properties  Deferred tax on change in fair value of investment properties  Deferred tax on change in fair value of investment properties  Less: Non-controlling interests' share of after-tax change in fair value of investment properties  Sassing the properties of the company's of the company's  (88,000 Goodwill impairment of the company's											(400,982)
Non-controlling interests*  Core net profit  Change in fair value of investment properties  Deferred tax on change in fair value of investment properties  Deferred tax on change in fair value of investment properties  Deferred tax on change in fair value of investment properties  Less: Non-controlling interests' share of after-tax change in fair value of investment properties  Sassing tax of the controlling interests of the controlling interests of the controlling interests of after-tax change in fair value of investment properties  Sassing tax of the controlling interests of the controlli	Profit for the year*									1 567 163	1 461 557
Change in fair value of investment properties 901,632 770,6  Deferred tax on change in fair value of investment properties 15,667 3,3  Less: Non-controlling interests' share of after-tax change in fair value of investment properties 535 (8  Fair value change of financial instruments 65,000  Goodwill impairment (50,000)  Profit attributable to the Company's	,										(357,533)
properties 901,632 770,6 Deferred tax on change in fair value of investment properties 15,667 3,3 Less: Non-controlling interests' share of after-tax change in fair value of investment properties 535 (8 Fair value change of financial instruments 65,000 Goodwill impairment (50,000)	Core net profit									1,183,063	1,104,024
of investment properties 15,667 3,3 Less: Non-controlling interests' share of after-tax change in fair value of investment properties 535 (8 Fair value change of financial instruments 65,000 Goodwill impairment (50,000)										901,632	770,615
of investment properties 535 (8 Fair value change of financial instruments 65,000 Goodwill impairment (50,000)  Profit attributable to the Company's										15,667	3,386
Fair value change of financial instruments 65,000 Goodwill impairment (50,000)  Profit attributable to the Company's	Less: Non-controlling interests' share of after-tax change in fair value of investment properties									535	(823)
Goodwill impairment (50,000)  Profit attributable to the Company's	Fair value change of financial										(020)
											-
										2,115,897	1,877,202
Depreciation and amortisation 425,252 388,594 53,365 47,312 161,272 119,978 639,889 555,8	Depreciation and amortisation	425,252	388,594	53,365	47,312	161,272	119,978			639,889	555,884

Excluding the change in fair value of investment properties and its related deferred tax, fair value change of financial instruments and goodwill impairment

### 5 PRINCIPAL ACTIVITIES AND SEGMENTAL ANALYSIS OF OPERATIONS (CONTINUED)

(c) Management has determined the operating segments based on the reports reviewed by the executive directors. The executive directors assess the performance of the three principal activities of the Group, namely logistics operations, Hong Kong warehouse and international freight forwarding, in each geographical area.

Logistics operations segment derives turnover from provision of logistics services and sales of goods.

Hong Kong warehouse segment derives turnover from provision of warehouse leasing, general storage and other ancillary services.

International freight forwarding segment derives turnover primarily from provision of freight forwarding services.

Segment turnover and profit derived from geographical areas are based on the geographical location of the operation.

The executive directors assess the performance of the operating segments by geographical area based on segment profit.

Prior year corresponding segment information that is presented for comparative purposes has been reclassified to conform to the reclassification of operations in Asia and Americas adopted in the current year.

The executive directors also assess the performance of the Group based on core operating profit, which is the profit before taxation excluding interest income, finance costs, share of results of associates and joint ventures, and also core net profit, which is the profit attributable to the Company's shareholders before the after-tax effect of change in fair value of investment properties, fair value change of financial instruments and goodwill impairment.

(d) An analysis of the Group's non-current assets by geographical area is as follows:

	Segment non-current assets#			
	2017	2016		
	HK\$'000	HK\$'000		
		(reclassified)		
Hong Kong	9,883,612	8,729,968		
Mainland China	4,730,844	4,201,069		
Taiwan	3,286,008	2,786,552		
Asia	5,610,408	4,383,301		
Americas	986,335	1,001,581		
Europe	609,388	464,393		
Others	128,586	110,041		
	25,235,181	21,676,905		

<sup>#</sup> Other than available-for-sale investments, investment in convertible bonds and deferred taxation.

#### 6 OTHER INCOME AND NET GAINS

Interest income from banks  Interest income from associates  Interest income from associates  Interest income from convertible bonds  Interest income from convertible bonds  Interest income from available-for-sale investments  Interest income from convertible bonds  Interest income from 20,866  Interest i		<b>2017</b> HK\$'000	<b>2016</b> HK\$'000
associates 1,789 1,474  Interest income from convertible bonds 27,219 20,866  Dividend income from available-for-sale investments 6,860 8,626  Gain on disposal of property, plant and equipment 60,015 37,729  Gain on disposal of an investment property 35,304 -  Loss on disposal of an associate - (11,608)  Gain on disposal of subsidiaries - 75,487  Fair value change of financial assets at fair value through profit or loss 61,370 6,966  Goodwill impairment (50,000) -	Interest income from banks	17,454	27,367
convertible bonds 27,219 20,866  Dividend income from available-for-sale investments 6,860 8,626  Gain on disposal of property, plant and equipment 60,015 37,729  Gain on disposal of an investment property 35,304 -  Loss on disposal of an associate - (11,608)  Gain on disposal of subsidiaries - 75,487  Fair value change of financial assets at fair value through profit or loss 61,370 6,966  Goodwill impairment (50,000) -		1,789	1,474
available-for-sale investments 6,860 8,626  Gain on disposal of property, plant and equipment 60,015 37,729  Gain on disposal of an investment property 35,304 -  Loss on disposal of an associate - (11,608)  Gain on disposal of subsidiaries - 75,487  Fair value change of financial assets at fair value through profit or loss 61,370 6,966  Goodwill impairment (50,000) -		27,219	20,866
property, plant and equipment 60,015 37,729  Gain on disposal of an investment property 35,304 -  Loss on disposal of an associate - (11,608)  Gain on disposal of subsidiaries - 75,487  Fair value change of financial assets at fair value through profit or loss 61,370 6,966  Goodwill impairment (50,000) -	available-for-sale	6,860	8,626
an investment property  35,304  Loss on disposal of an associate  Gain on disposal of subsidiaries  Fair value change of financial assets at fair value through profit or loss  Goodwill impairment  35,304  - (11,608)  61,370  6,966	property, plant	60,015	37,729
an associate - (11,608)  Gain on disposal of subsidiaries - 75,487  Fair value change of financial assets at fair value through profit or loss 61,370 6,966  Goodwill impairment (50,000) -		35,304	-
subsidiaries - 75,487  Fair value change of financial assets at fair value through profit or loss 61,370 6,966  Goodwill impairment (50,000) -		-	(11,608)
financial assets at fair value through profit or loss 61,370 6,966  Goodwill impairment (50,000) -		-	75,487
profit or loss 61,370 6,966 Goodwill impairment (50,000) -	financial assets at		
		61,370	6,966
160,011 166,907	Goodwill impairment	(50,000)	-
		160,011	166,907

#### 7 EXPENSES BY NATURE

Expenses included in direct operating expenses and administrative expenses are analysed as follows:

	<b>2017</b> HK\$'000	<b>2016</b> HK\$'000
Auditors' remuneration	21,887	21,669
Business tax and other taxes	15,265	8,725
Cost of goods sold	1,398,657	1,446,515
Freight and transportation costs	21,088,950	15,440,645
Depreciation of property, plant and equipment (note 16)	541,294	490,276
Amortisation of leasehold land and land use rights (note 15)	8,722	8,188
Amortisation of intangible assets (note 13)	89,873	57,420
Provision for impairment of receivables	25,275	31,957
Reversal of provision for impairment of receivables	(4,040)	(23,259)
Operating leases charges on land and buildings	659,589	558,608
Employee benefit expenses (note 12)	4,274,793	3,640,782

#### 8 FINANCE COSTS

	<b>2017</b> HK\$'000	<b>2016</b> HK\$'000
Interest expenses on bank loans and overdrafts	159,825	145,209

#### 9 TAXATION

#### HONG KONG AND OVERSEAS PROFITS TAX

Hong Kong profits tax has been provided at the rate of 16.5% (2016:16.5%) for the year ended 31 December 2017 on the estimated assessable profit for the year. Income tax on the overseas profits has been calculated on the estimated assessable profit for the year at the rates of taxation prevailing in the overseas countries in which the Group operates.

#### PRC ENTERPRISE INCOME TAX

PRC enterprise income tax has been provided at the rate of 25% (2016: 25%) on the estimated assessable profit for the year.

### WITHHOLDING TAX ON DISTRIBUTED/UNDISTRIBUTED PROFITS

Withholding tax in the Group's subsidiaries and associates is levied on profit distribution upon declaration/remittance and in respect of the undistributed earnings for the year at the rates of taxation prevailing in the PRC and overseas countries.

	2017	2016
	HK\$'000	HK\$'000
Hong Kong profits tax		
– Current	96,328	91,449
<ul> <li>Overprovision in prior years</li> </ul>	(4,356)	(947)
– Deferred	14,844	11,171
	106,816	101,673
PRC taxation		
- Current	114,462	92,946
<ul> <li>Overprovision in prior years</li> </ul>	(211)	(2,910)
– Deferred	(3,560)	22,475
	110,691	112,511
Overseas taxation		
- Current	258,719	175,920
– Underprovision in prior years	6,479	5,102
– Deferred	(13,355)	2,390
	251,843	183,412
	469,350	397,596

The Group's share of associates' and joint ventures' taxation for the year ended 31 December 2017 are HK\$15,149,000 (2016: HK\$19,050,000) and included in the share of results of associates and joint ventures in the consolidated income statement.

#### 9 TAXATION (CONTINUED)

The taxation on the Group's profit before taxation differs from the theoretical amount that would arise using the taxation rate of Hong Kong as follows:

	<b>2017</b> HK\$'000	<b>2016</b> HK\$'000
Profit before taxation	2,968,812	2,633,154
Less: Share of results of associates and joint ventures	(64,784)	(101,003)
	2,904,028	2,532,151
Calculated at Hong Kong profits tax rate of 16.5% (2015: 16.5%)	479,165	417,805
Tax effect of different taxation rates in other countries	76,077	69,597
Income not subject to taxation	(162,981)	(131,380)
Expenses not deductible in determining taxable profit	56,069	21,302
Tax losses not recognised	17,183	25,474
Utilisation of previously unrecognised tax losses	(2,418)	(1,210)
Underprovision in prior years	1,912	1,245
Withholding tax on undistributed profits	4,343	(5,237)
Taxation charge	469,350	397,596

#### 10 DIVIDENDS

A final dividend in respect of the year ended 31 December 2017 of 14 HK cents per share, amounting to a total dividend of HK\$237,452,000 is to be proposed at the annual general meeting on 29 May 2018. These financial statements do not reflect this dividend payable.

	2017	2016
	HK\$'000	HK\$'000
Interim dividend paid of 8 HK cents (2016: 7 HK cents) per ordinary share	135,688	118,672
Proposed final dividend of 14 HK cents (2016: 12 HK cents) per ordinary share	237,452	203,451
	373,140	322,123

The proposed final dividend for the year ended 31 December 2017, as referred to above, is calculated on the basis of 1,696,087,112 ordinary shares in issue as at 31 December 2017, and at a final dividend of 14 HK cents per ordinary share. The actual amount of final dividend payable in respect of the year ended 31 December 2017 will be subject to the actual number of ordinary shares in issue on the record date, which is expected to be on or about 4 June 2018.

#### 11 EARNINGS PER SHARE

#### BASIC

Basic earnings per share is calculated by dividing the profit attributable to the Company's shareholders by the adjusted weighted average number of ordinary shares in issue during the year.

	2017	2016
Adjusted weighted average number of ordinary shares in issue	1,695,782,834	1,694,966,122
Profit attributable to the Company's shareholders (HK\$'000)	2,115,897	1,877,202
Basic earnings per share (HK\$)	1.25	1.11

#### **DILUTED**

Diluted earnings per share is calculated by adjusting the profit attributable to the Company's shareholders and the weighted average number of shares outstanding for the effects of all dilutive potential shares.

	2017	2016
Adjusted weighted average number of ordinary shares in issue	1,695,782,834	1,694,966,122
share options	1,970,800	1,664,895
Weighted average number of shares for the purpose of calculating diluted earnings per share	1,697,753,634	1,696,631,017
Profit attributable to the Company's shareholders (HK\$'000)	2,115,897	1,877,202
Diluted earnings per share (HK\$)	1.25	1.11

#### 12 EMPLOYEE BENEFIT EXPENSES

	<b>2017</b> HK\$'000	<b>2016</b> HK\$'000
Staff costs, including directors' emoluments	4,009,059	3,387,049
Pension costs		
- defined contribution plans	259,222	245,290
- defined benefit plans (note 31(b))	6,512	8,443
	4,274,793	3,640,782

Out of the total employee benefit expenses for the year ended 31 December 2017 of HK\$4,274,793,000 (2016: HK\$3,640,782,000), HK\$2,821,729,000 (2016: HK\$2,380,562,000) was included in direct operating expenses.

### 12 EMPLOYEE BENEFIT EXPENSES (CONTINUED)

### (a) DIRECTORS' EMOLUMENTS

The remuneration of the Directors for the year ended 31 December 2017, excluding share option benefits, is set out below:

Name of Director	Fees HK\$'000	<b>Salary</b> HK\$'000	Discretionary bonuses (i) HK\$'000	Housing allowance HK\$'000	Estimating money value of other benefits HK\$'000	Employer's contribution to a retirement benefit scheme HK\$'000	<b>Total</b> HK\$'000
YEO George Yong-boon	-	4,200	5,000	3,000	-	18	12,218
MA Wing Kai William	-	5,460	17,262	-	-	120	22,842
ERNI Edwardo	-	3,805	4,728	680	-	120	9,333
KUOK Khoon Hua	1,200	-	-	-	-	-	1,200
CHIN Siu Wa Alfred	440	-	-	-	-	-	440
WONG Yu Pok Marina	560	-	-	-	-	-	560
WAN Kam To	530	-	-	-	-	-	530
YEO Philip Liat Kok	390	-	-	-	-	-	390
KH00 Shulamite N K	199	-	-	-	-	-	199
ZHANG Yi Kevin	244	-	-	-	-	-	244

The remuneration of the Directors for the year ended 31 December 2016, excluding share option benefits, is set out below:

Name of Director	Fees HK\$'000	<b>Salary</b> HK\$'000	Discretionary bonuses (i) HK\$'000	Housing allowance HK\$'000	Estimating money value of other benefits HK\$'000	Employer's contribution to a retirement benefit scheme HK\$'000	<b>Total</b> HK\$'000
YEO George Yong-boon	-	4,200	8,000	3,010	-	18	15,228
MA Wing Kai William	-	5,280	16,510	-	-	120	21,910
ERNI Edwardo	-	3,624	5,220	645	-	120	9,609
KUOK Khoon Hua	1,200	-	-	-	-	-	1,200
CHIN Siu Wa Alfred	445	-	-	-	-	-	445
WONG Yu Pok Marina	590	-	-	-	-	-	590
WAN Kam To	545	-	-	-	-	-	545
YEO Philip Liat Kok	415	-	_	_	-		415

#### Note:

<sup>(</sup>i) Discretionary bonuses are determined based on the overall performance of the individual and the Group.

#### 12 EMPLOYEE BENEFIT EXPENSES (CONTINUED)

#### (b) SENIOR MANAGEMENT'S EMOLUMENTS

The Group considers a team of eleven (2016: ten) senior executives who report to the Board of Directors as senior management. No emolument was paid to one (2016: one) of the senior management during the year. The emoluments of the remaining ten (2016: nine) individuals, excluding share option benefits, are as follows:

	<b>2017</b> HK\$'000	<b>2016</b> HK\$'000
Salaries and other short-term benefits	43,684	39,493

# (c) SHARE OPTIONS GRANTED BY KPL TO THE DIRECTORS OF THE COMPANY

Certain directors of the Company held share options of KPL during the year presented as follows:

During the year ended 31 December 2017, 1,500,000 KPL shares were issued to a director of the Company pursuant to an exercise of the share options (2016: nil).

As at 31 December 2017, certain directors held the following share options to acquire shares of KPL:

No. of share options held	Exercise price	Exercise period
525,000	HK\$47.70	02/04/2009 - 01/04/2018
525,000	HK\$47.70	02/04/2010 - 01/04/2018
1,050,000	HK\$47.70	02/04/2011 - 01/04/2018
965,000	HK\$35.45	31/10/2012 - 29/04/2022
965,000	HK\$35.45	31/10/2013 - 29/04/2022

As at 31 December 2016, certain directors held the following share options to acquire shares of KPL:

No. of share options held	Exercise price	Exercise period
525,000	HK\$47.70	02/04/2009 - 01/04/2018
525,000	HK\$47.70	02/04/2010 - 01/04/2018
1,050,000	HK\$47.70	02/04/2011 - 01/04/2018
965,000	HK\$35.45	31/10/2012 - 29/04/2022
965,000	HK\$35.45	31/10/2013 - 29/04/2022
750,000	HK\$26.88	08/07/2014 - 07/01/2024
750,000	HK\$26.88	08/01/2015 - 07/01/2024

The closing market price of the KPL shares as at 31 December 2017 was HK\$35.15 (2016: HK\$21.05).

### (d) SHARE OPTIONS GRANTED BY THE COMPANY TO THE DIRECTORS OF THE COMPANY

Certain directors of the Company held pre-IPO share options of the Company and post-IPO share options of the Company during the year presented as follows:

During the year ended 31 December 2017, no shares were issued to a director of the Company pursuant to an exercise of the share options (2016: nil).

As at 31 December 2017, certain directors held the following share options to acquire shares of the Company:

No. of share options held	Exercise price	Exercise period
Pre-IPO share options		
4,300,000	HK\$10.20	19/12/2013 - 01/12/2023
4,300,000	HK\$10.20	02/12/2014 - 01/12/2023
Post-IPO share options		
1,350,000	HK\$12.26	09/01/2015 - 08/01/2020
1,350,000	HK\$12.26	09/01/2016 - 08/01/2020

## 12 EMPLOYEE BENEFIT EXPENSES (CONTINUED)

# (d) SHARE OPTIONS GRANTED BY THE COMPANY TO THE DIRECTORS OF THE COMPANY (CONTINUED)

As at 31 December 2016, certain directors held the following share options to acquire shares of the Company:

No. of share options held	Exercise price	Exercise period
Pre-IPO share options		
4,300,000	HK\$10.20	19/12/2013 - 01/12/2023
4,300,000	HK\$10.20	02/12/2014 - 01/12/2023
Post-IPO share options		
1,350,000	HK\$12.26	09/01/2015 - 08/01/2020
1,350,000	HK\$12.26	09/01/2016 - 08/01/2020

The closing market price of the Company's shares as at 31 December 2017 was HK\$11.08 (2016: HK\$9.78).

## (e) FIVE HIGHEST PAID INDIVIDUALS

The five individuals whose emoluments were the highest in the Group for the year ended 31 December 2017 included three Directors (2016: three). The emoluments payable to the remaining two highest paid individuals during the years are as follows:

	<b>2017</b> HK\$'000	<b>2016</b> HK\$'000
Basic salaries, housing allowances, share options, other allowances and benefits in kind	7,812	7,440
Discretionary bonuses	7,857	7,780
Pension contributions	120	120
	15,789	15,340

The emoluments fell within the following bands:

	Number of individuals		
	2017	2016	
HK\$7,000,001 - HK\$7,500,000	1	1	
HK\$7,500,001 - HK\$8,000,000	-	-	
HK\$8,000,001 - HK\$8,500,000	1	1	
	2	2	

## (f) REMUNERATION PAYABLE TO SENIOR MANAGEMENT

The remuneration payable to the senior management during the year fell within the following bands:

	Number of	individuals
	2017	2016
HK\$1,000,001 - HK\$1,500,000	-	-
HK\$1,500,001 - HK\$2,000,000	-	-
HK\$2,000,001 - HK\$2,500,000	-	1
HK\$2,500,001 - HK\$3,000,000	3	1
HK\$3,000,001 - HK\$3,500,000	1	1
HK\$3,500,001 - HK\$4,000,000	2	2
HK\$4,000,001 - HK\$4,500,000	1	2
HK\$4,500,001 - HK\$5,000,000	1	-
HK\$5,000,001 - HK\$5,500,000	-	-
HK\$5,500,001 - HK\$6,000,000	-	-
HK\$6,000,001 - HK\$6,500,000	-	-
HK\$6,500,001 - HK\$7,000,000	-	-
HK\$7,000,001 - HK\$7,500,000	1	1
HK\$7,500,001 - HK\$8,000,000	-	_
HK\$8,000,001 - HK\$8,500,000	1	1
	10	9

## 13 INTANGIBLE ASSETS

	Group				
	<b>Goodwill</b> HK\$'000	Customer relationships HK\$'000	Non-compete agreements HK\$'000	Trademarks HK\$'000	<b>Total</b> HK\$'000
At 1 January 2016	1,956,902	149,549	24,569	13,044	2,144,064
Acquisition of subsidiaries	836,333	297,987	27,629	31,521	1,193,470
Amortisation (note 7)	-	(40,173)	(10,044)	(7,203)	(57,420)
Exchange adjustment	(52,475)	(1,512)	(711)	(817)	(55,515)
At 31 December 2016	2,740,760	405,851	41,443	36,545	3,224,599
At 31 December 2016					
Cost	2,831,873	539,043	74,073	55,240	3,500,229
Accumulated amortisation and impairment	(91,113)	(133,192)	(32,630)	(18,695)	(275,630)
	2,740,760	405,851	41,443	36,545	3,224,599
At 1 January 2017	2,740,760	405,851	41,443	36,545	3,224,599
Acquisition of subsidiaries (note 33)	407,896	163,243	17,417	32,273	620,829
Amortisation and impairment (note 6 and 7)	(50,000)	(66,628)	(9,996)	(13,249)	(139,873)
Exchange adjustment	152,128	22,133	1,805	2,861	178,927
At 31 December 2017	3,250,784	524,599	50,669	58,430	3,884,482
At 31 December 2017					
Cost	3,397,393	734,479	96,279	91,359	4,319,510
Accumulated amortisation and impairment	(146,609)	(209,880)	(45,610)	(32,929)	(435,028)
	3,250,784	524,599	50,669	58,430	3,884,482

The amortisation of intangible assets was charged to direct operating expenses.

## 13 INTANGIBLE ASSETS (CONTINUED)

## IMPAIRMENT TESTS FOR GOODWILL

Goodwill is allocated to the Group's cashgenerating units (CGUs) that are expected to benefit from business combination and impairment testing is performed annually on goodwill allocated to their operating segments and CGUs.

A segment-level summary of the goodwill allocation based on geographical regions is presented below:

	2017	2010
	HK\$'000	HK\$'000
		(reclassified)
Logistics operations		
Hong Kong	61,583	61,583
PRC	200,372	195,609
Taiwan	355,039	322,150
Asia	144,662	166,503
Others	10,817	9,930
	772,473	755,775
International freight forwarding		
Hong Kong	84,533	16,894
PRC	410,100	371,230
Taiwan	52,770	47,924
Asia	753,920	486,229
Europe	400,569	294,713
Americas	757,498	749,601
Others	18,921	18,394
	2,478,311	1,984,985
	3,250,784	2,740,760

2017 2016

The recoverable amount of a CGU is determined based on higher of its fair value less costs of disposal and value-in-use calculations. The recoverable amounts of all CGUs were determined based on value-in-use calculation except for Taiwan which was determined based on fair value less costs of disposal with reference to the market share price of the subsidiary which is listed in Taiwan. The value-in-use calculations use cash flow projections based on financial budgets approved by management covering a five-to-ten-year period. The financial budgets of five-to-ten-year period reflect the medium term plan of management in expanding the customer base and market share. Cash flows beyond the five-to-ten-year period are extrapolated using the estimated growth rates stated below:

### KEY ASSUMPTIONS USED FOR VALUE-IN-USE CALCULATIONS

For the year ended 31 December 2017

## **LOGISTICS OPERATIONS**

	Hong Kong	PRC	Asia
Gross margin	5% - 12%	3% - 4%	1% - 31%
Growth rate	3%	3%	2% - 5%
Discount rate	12%	12%	11% - 18%

## 13 INTANGIBLE ASSETS (CONTINUED)

## KEY ASSUMPTIONS USED FOR VALUE-IN-USE CALCULATIONS (CONTINUED)

For the year ended 31 December 2017

## INTERNATIONAL FREIGHT FORWARDING

	Hong Kong	PRC	Asia	Europe	Americas
Gross margin	5%	1%-5%	2% - 8%	3% - 5%	1% - 4%
Growth rate	2%	3%	2% - 3%	2%	2% - 5%
Discount rate	12%	12%	11% - 13%	10%	10% - 13%

For the year ended 31 December 2016

## **LOGISTICS OPERATIONS**

(reclassified)

	Hong Kong	PRC	Asia
Gross margin	7% - 13%	5% - 6%	5% - 36%
Growth rate	2% - 3%	3%	2% - 5%
Discount rate	12%	12%	11% - 18%

## INTERNATIONAL FREIGHT FORWARDING

(reclassified)

	Hong Kong	PRC	Asia	Europe	Americas
Gross margin	8%	2%	4% - 14%	4% - 5%	4% - 7%
Growth rate	2%	3%	3% - 5%	2% - 5%	2% - 5%
Discount rate	12%	12%	13% - 18%	9% - 10%	12% - 13%

Management determined budgeted gross margin and growth rates based on past performance and its expectations of the market development. The discount rates used are pre-tax and reflect specific risks relating to the relevant segments. Assuming growth rate decreased by 50 basis points and discount rate increased by 50 basis points, impairment charge of HK\$21,370,000 (2016: HK\$27,168,000) would be required for the goodwill in Asia at 31 December 2017.

## 14 INVESTMENT PROPERTIES

	<b>2017</b> HK\$'000	<b>2016</b> HK\$'000
At beginning of year	8,836,851	8,118,602
Change in fair value	901,632	770,615
Disposals	(43,193)	-
Transfer from leasehold land and land use rights and property, plant and equipment	109,449	
Exchange adjustment	87,743	(52,366)
At end of year	9,892,482	8,836,851

(a) Investment properties were valued by independent professional valuer, namely Cushman & Wakefield Limited (formerly known as DTZ Debenham Tie Leung Limited) as at 31 December 2017 and 31 December 2016, by mainly adopting the investment approach of valuation. (b) The Group's investment properties at their net book values are analysed as follows:

	<b>2017</b> HK\$'000	<b>2016</b> HK\$'000
In Hong Kong, held on:		
Leases of between 10 to 50 years	8,510,920	7,538,700
Outside Hong Kong, held on:		
Leases of between 10 to 50 years	1,381,562	1,298,151
	9,892,482	8,836,851

As at 31 December 2017, investment properties amounting to HK\$560,312,000 (2016: HK\$523,985,000) were pledged as securities for bank loan facilities and bank overdrafts granted to the Group (note 35).

(c) Amounts recognised in profit and loss for investment properties:

	<b>2017</b> HK\$'000	<b>2016</b> HK\$'000
Rental income  Direct operating expenses from property that generated	597,265	541,166
rental income	(150,580)	(144,758)
	446,685	396,408

## **14 INVESTMENT PROPERTIES (CONTINUED)**

# (d) Valuation of investment properties FAIR VALUE MEASUREMENT USING SIGNIFICANT INPUTS

	Hong Kong HK\$'000	PRC HK\$'000	Overseas HK\$'000	<b>Total</b> HK\$'000
At 1 January 2017	7,538,700	776,939	521,212	8,836,851
Change in fair value	972,220	(20,915)	(49,673)	901,632
Disposals	-	(43,193)	-	(43,193)
Transfer	-	109,449	-	109,449
Exchange adjustment	-	60,893	26,850	87,743
At 31 December 2017	8,510,920	883,173	498,389	9,892,482

The Group measures its investment properties at fair value. The investment properties were revalued by Cushman & Wakefield Limited, an independent qualified valuer not connected with the Group, who holds a recognised relevant professional qualification and has recent experience in the locations and segments of the investment properties valued at 31 December 2017. For all investment properties, their current use equates to the highest and best use.

The Group's finance department includes a team that review the valuations performed by the independent valuer for financial reporting purposes. This team reports directly to the senior management and the Audit and Compliance Committee. Discussions of valuation processes and results are held between the management and valuer at least once every six months, in line with the Group's interim and annual reporting dates.

At each financial year end, the finance department:

- verifies all major inputs to the independent valuation report;
- assesses property valuations movements when compared to the prior year valuation report; and
- holds discussions with the independent valuer.

## **14 INVESTMENT PROPERTIES (CONTINUED)**

# (d) Valuation of investment properties (CONTINUED) *VALUATION TECHNIQUES*

Fair value of investment properties in Hong Kong, PRC and overseas are generally derived using the investment approach and wherever appropriate, by direct comparison approach. Investment approach is based on the capitalisation of the net income and reversionary income potential by adopting appropriate capitalisation rates, which are derived from analysis of sale transactions and valuer's interpretation of prevailing investor requirements or expectations. The prevailing market rents adopted in the valuation have reference to recent lettings, within the subject properties and other comparable properties. Direct comparison approach is based on comparing the property to be valued directly with other comparable properties, which have recently transacted. Fair value of certain investment properties in Vietnam are generally derived using the DRC approach.

# SIGNIFICANT UNOBSERVABLE INPUTS USED TO DETERMINE FAIR VALUE

Capitalisation rates are estimated by valuer based on the risk profile of the investment properties being valued. The higher the rates, the lower the fair value.

Prevailing market rents are estimated based on recent lettings for Hong Kong, PRC and overseas investment properties, within the subject properties and other comparable properties. The lower the rents, the lower the fair value.

The capitalisation rates used are as follows:

	<b>2017</b> HK\$'000	<b>2016</b> HK\$'000
Capitalisation rate	6.1% - 9.1%	6% - 9.5%

The following tables show the (decrease)/increase of the fair value of the investment properties if the capitalisation rate was to increase or decrease by 10%.

	<b>2017</b> HK\$'000	<b>2016</b> HK\$'000
Decrease of capitalisation rate by 10%	929,200	837,700
Increase of capitalisation rate by 10%	(751,200)	(684,700)

The following tables show the increase/(decrease) of the fair value of the investment properties if the reversionary income was to increase or decrease by 10%.

	<b>2017</b> HK\$'000	<b>2016</b> HK\$'000
Decrease of reversionary income by 10%	(756,800)	(695,800)
Increase of reversionary income by 10%	841,900	690,300

## **14 INVESTMENT PROPERTIES (CONTINUED)**

## (e) Leasing arrangements:

The Group leases various offices and warehouses to tenants under non-cancellable operating lease agreements with rentals receivable monthly. The lease terms are mainly between 1 year and 5 years, and the majority of lease agreements are renewable at the end of the lease period at market rates. No contingent rents were recognised during the year (2016: nil).

Minimum lease payments receivable on leases of investment properties are as follows:

	<b>2017</b> HK\$'000	<b>2016</b> HK\$'000
Land and buildings:		
Within one year	411,504	471,432
In the second to fifth year, inclusive	243,633	229,959
Over five years	148,984	149,604
	804,121	850,995

## 15 LEASEHOLD LAND AND LAND USE RIGHTS

	<b>2017</b> HK\$'000	<b>2016</b> HK\$'000
At beginning of year	560,983	538,443
Additions	54,535	42,687
Amortisation	(8,722)	(8,188)
Transfer	(24,660)	15,906
Disposal of subsidiaries	-	(292)
Exchange adjustment	43,414	(27,573)
At end of year	625,550	560,983

As at 31 December 2017, leasehold land and land use rights amounting to HK\$98,614,000 (2016: HK\$155,662,000) were pledged as securities for bank loan facilities and bank overdrafts granted to the Group (note 35).

# 16 PROPERTY, PLANT AND EQUIPMENT

	Warehouse and logistics centres HK\$'000	Staff quarters HK\$'000	Freehold land and buildings HK\$'000	Port facilities HK\$'000	Leasehold improvements HK\$'000	Warehouse operating equipment HK\$'000	Motor vehicles, furniture, fixtures and office equipment HK\$'000	Construction in progress HK\$'000	<b>Total</b> HK\$'000
Cost									
At 1 January 2017	2,024,229	4,437	3,391,053	359,144	660,119	1,990,749	824,791	797,247	10,051,769
Additions, at cost	47,645	-	204,194	-	129,259	425,399	231,855	496,881	1,535,233
Acquisition of subsidiaries (note 33)	143	-	8,149	-	2,587	87,582	8,780	-	107,241
Disposals	(28,453)	(385)	(57,429)	-	(5,596)	(95,840)	(68,244)	-	(255,947)
Transfer/ reclassification	261,621	-	153,276	126,440	(2,146)	309,964	792	(934,891)	(84,944)
Exchange adjustment	113,960	521	326,269	39,167	59,231	219,155	74,420	67,723	900,446
At 31 December 2017	2,419,145	4,573	4,025,512	524,751	843,454	2,937,009	1,072,394	426,960	12,253,798
Accumulated depreciation									
At 1 January 2017	335,727	1,972	301,141	121,829	327,675	642,634	451,839	-	2,182,817
Charge for the year	56,394	134	52,472	7,041	73,674	217,979	133,600	-	541,294
Disposals	(15,754)	(289)	(10,625)	-	(3,799)	(81,375)	(60,281)	-	(172,123)
Transfer/ reclassification	(934)	-	(29)	-	(833)	3,819	(2,178)	-	(155)
Exchange adjustment	17,536	292	33,225	13,552	40,948	124,078	49,153	-	278,784
At 31 December 2017	392,969	2,109	376,184	142,422	437,665	907,135	572,133	-	2,830,617
Net book value									
As at 31 December 2017	2,026,176	2,464	3,649,328	382,329	405,789	2,029,874	500,261	426,960	9,423,181

# 16 PROPERTY, PLANT AND EQUIPMENT (CONTINUED)

	Warehouse and logistics centres HK5'000	Staff quarters HK\$'000	Freehold land and buildings HK\$'000	Port facilities HK\$'000	Leasehold improvements HK\$'000	Warehouse operating equipment HK\$'000	Motor vehicles, furniture, fixtures and office equipment HK\$'000	Construction in progress HK\$'000	<b>Total</b> HK\$'000
Cost									
At 1 January 2016	2,068,091	8,471	3,144,337	344,540	614,872	1,784,447	748,552	174,943	8,888,253
Additions, at cost	24,139	44	159,653	-	76,607	304,414	148,640	784,501	1,497,998
Acquisition of subsidiaries	-	-	-	-	5,306	8,412	3,362	-	17,080
Disposals	(614)	(3,777)	(21,780)	-	(7,294)	(112,542)	(42,475)	-	(188,482)
Disposal of subsidiaries	(42,609)	-	-	-	(1,662)	(921)	(472)	-	(45,664)
Transfer/ reclassification	58,401	-	88,630	-	(23,203)	16,301	2,984	(159,019)	(15,906)
Exchange adjustment	(83,179)	(301)	20,213	14,604	(4,507)	(9,362)	(35,800)	(3,178)	(101,510)
At 31 December 2016	2,024,229	4,437	3,391,053	359,144	660,119	1,990,749	824,791	797,247	10,051,769
Accumulated depreciation									
At 1 January 2016	300,572	5,191	252,962	102,095	255,846	546,616	396,748	-	1,860,030
Charge for the year	55,995	409	48,147	6,602	84,614	176,325	118,184	-	490,276
Disposals	(345)	(3,374)	(649)	-	(3,216)	(70,494)	(35,811)	-	(113,889)
Disposal of subsidiaries	(9,528)	-	-	-	(1,662)	(921)	(472)	-	(12,583)
Transfer/ reclassification	-	-	1,171	-	(4,182)	1,465	1,546	-	-
Exchange adjustment	(10,967)	(254)	(490)	13,132	(3,725)	(10,357)	(28,356)	-	(41,017)
At 31 December 2016	335,727	1,972	301,141	121,829	327,675	642,634	451,839	-	2,182,817
Net book value									
As at 31 December 2016	1,688,502	2,465	3,089,912	237,315	332,444	1,348,115	372,952	797,247	7,868,952

## 16 PROPERTY, PLANT AND EQUIPMENT (CONTINUED)

(a) As at 31 December 2017 and 2016, certain freehold land and buildings, warehouse and logistics centres and port facilities were pledged as securities for bank loan facilities and bank overdrafts granted to the Group (note 35) with aggregate net book values as follows:

	<b>2017</b> HK\$'000	<b>2016</b> HK\$'000
Freehold land and buildings	1,464,246	1,396,865
Warehouse and logistics centres	85,523	288,527
Port facilities	382,329	237,315
	1,932,098	1,922,707

(b) The Group's freehold land and buildings and port facilities are located outside Hong Kong.

## 17 ASSOCIATES AND JOINT VENTURES

	<b>2017</b> HK\$'000	<b>2016</b> HK\$'000
Share of net assets (note (b))  Amounts due from associates	1,140,426	1,136,318
and joint ventures (note (c), (d))	269,060	49,202
	1,409,486	1,185,520
and joint ventures (note (c), (d))	·	,

(a) The Group held interests in the following principal associates and joint ventures:

	Name	Place of incorporation/ establishment	Principal activities	Class of shares/ registered capital	Interest hel	d indirectly
					2017	2016
(3)(4)	Asia Airfreight Terminal Company Limited	Hong Kong	Air cargo terminal	Ordinary	15%	15%
(1)(2)	Beijing Bei Jian Tong Cheng International Logistics Co., Ltd	PRC	Logistics business	RMB810,000,000	24%	24%
(2)	Chiwan Container Terminal Co., Ltd.	PRC	Port operation	US\$95,300,000	25%	25%
(4)	PT. Puninar Saranaraya	Indonesia	Logistics business	Ordinary	15%	15%

## Notes:

<sup>(1)</sup> English translation of name only

<sup>(2)</sup> Sino-foreign equity joint venture enterprise

Companies having a financial accounting period which is not conterminous with the Group

Significant influence is obtained by the Group through participation in the board of directors of the associate

## 17 ASSOCIATES AND JOINT VENTURES (CONTINUED)

(b) The Group's share of results of its associates and joint ventures and its aggregate assets and liabilities are as follows:

	<b>2017</b> HK\$'000	<b>2016</b> HK\$'000
Aggregate attributable amounts of total assets	2,015,635	1,380,413
Aggregate attributable amounts of total liabilities	875,209	244,095
Aggregate attributable amounts of total turnover	588,681	466,006
Aggregate attributable amounts of net profit after tax	64,784	101,003

- (c) The amounts due from associates and joint ventures are unsecured, and not expected to be received within twelve months for the respective end of the reporting periods. Except for the amounts of HK\$101,360,000 (2016: HK\$38,563,000) which bear interests at 4% 4.35% per annum (2016: 4% 4.6% per annum), all the other amounts due from associates and joint ventures are interest-free.
- (d) The carrying amounts of the amounts due from associates and joint ventures are denominated in the following currencies:

	<b>2017</b> HK\$'000	<b>2016</b> HK\$'000
United States dollar	768	1,148
Renminbi	262,947	37,415
Hong Kong dollar	4,776	10,201
Other currencies	569	438
	269,060	49,202

(e) There is no associate and joint venture that is individually significant to the Group.

## 18 AVAILABLE-FOR-SALE INVESTMENTS

	<b>2017</b> HK\$'000	<b>2016</b> HK\$'000
Listed equity securities, at fair value	53,638	50,485
Unlisted equity securities, at fair value	47,173	47,503
	100,811	97,988

### 19 INVESTMENT IN CONVERTIBLE BONDS

On 16 January 2015, KLN (Singapore) Pte. Ltd. ("KLN Singapore"), a wholly owned subsidiary of the Company, entered into a convertible bond subscription deed with PT Puninar Saranaraya ("PT Puninar"), currently an associate to the Group and the ultimate beneficial owner of one of the shareholders of PT Puninar, whereby KLN Singapore would subscribe for the convertible bond with 6% coupon rate per annum due on 30 April 2017 ("Maturity Date") issued by the ultimate beneficial owner of one of the shareholders of PT Puninar in the amount of US\$45,000,000 (approximately HK\$349,021,000) ("Principal Amount"). The maturity date has been extended to 30 April 2019. KLN Singapore may at any time up to the date which is one month prior to 30 April 2019, convert all of the Principal Amount of the convertible bond it holds into issued shares in the ultimate beneficial owner of one of the shareholders of PT Puninar. Upon completion of the conversion of the convertible bond, KLN Singapore will own an aggregate of 40% indirect interest in the total issued share capital of PT Puninar, including the 15% indirect interest acquired in 2015 for a consideration of US\$16,000,000.

## 19 INVESTMENT IN CONVERTIBLE BONDS (CONTINUED)

On 12 August 2016, Kerry Logistics (China) Investment Limited ("KL China"), a wholly owned subsidiary of the Company, entered into a convertible bond subscription deed with UC Logistics Company Limited ("UC Express"), whereby KL China would subscribe for the convertible bond with 4.9% coupon rate per annum due on 11 August 2026 ("Maturity Date") issued by UC Express in the amount of RMB112,500,000 (approximately HK\$126,720,000) ("Principal Amount"). KL China may at any time up to the date which is one month prior to the Maturity Date, convert all of the Principal Amount of the convertible bond it holds into newly issued shares of UC Express in the form of capital injection. Upon completion of the conversion of the convertible bond, KL China will own 9.0% in the total issued share capital of UC Express.

The convertible bonds contain embedded derivatives which are not closely related to the host contract. The entire combined contract has been designated as financial assets at fair value through profit or loss on initial recognition which were determined in accordance with the binomial model. The fair value of the convertible bonds are determined by reference to the valuation carried out on 31 December 2017 by independent qualified professional valuers not connected with the Group and has appropriate qualifications and recent experience in the valuation of similar convertible bonds.

## **20 INVENTORIES**

	<b>2017</b> HK\$'000	<b>2016</b> HK\$'000
Finished goods	333,758	282,694

The cost of inventories recognised as expenses and included in direct operating expenses for the year ended 31 December 2017 amounted to HK\$1,398,657,000 (2016: HK\$1,446,515,000).

# 21 FINANCIAL ASSETS AT FAIR VALUE THROUGH PROFIT OR LOSS

	2017	2016
	HK\$'000	HK\$'000
Unlisted equity securities, at fair value designated as financial assets at fair value through		
profit or loss	109,841	112,708

Financial assets at fair value through profit or loss are presented within "investing activities" in the statement of cash flows.

Changes in fair value of financial assets at fair value through profit or loss are recorded in 'other income and net gains' in the consolidated income statement (note 6).

# 22 ACCOUNTS RECEIVABLE, PREPAYMENTS AND DEPOSITS

	<b>2017</b> HK\$'000	<b>2016</b> HK\$'000
Trade receivables	6,011,527	4,622,383
Less: Provision for impairment of receivables (note (b))	(104,872)	(80,284)
Trade receivables – net	5,906,655	4,542,099
Prepayments (note (c))	306,845	396,079
Deposits (note (d))	218,407	141,389
Others (note (e))	1,136,565	722,964
	7,568,472	5,802,531

#### Notes:

(a) The ageing analysis of the trade receivables based on date of the invoice and net of provision for impairment is as follows:

	<b>2017</b> HK\$'000	<b>2016</b> HK\$'000
Below 1 month Between 1 month and 3 months Over 3 months	3,454,716 2,041,199 410,740	2,516,351 1,598,844 426,904
	5,906,655	4,542,099

There is no concentration of credit risk with respect to trade receivables, as the Group has a large number of customers. Trade receivables that were neither past due nor impaired represents those due from counterparties with good credit history and low default rate.

Trade receivables that are less than three months past due are not considered impaired. As of 31 December 2017, trade receivables of HK\$2,160,411,000 (2016: HK\$1,828,193,000) were past due but not impaired. These relate to a number of independent customers of whom there is no recent history of default. The ageing analysis of these trade receivables based on due date is as follows:

	<b>2017</b> HK\$'000	<b>2016</b> HK\$'000
Up to 3 months Over 3 months	1,961,367 199,044	1,627,002 201,191
	2,160,411	1,828,193

(b) As of 31 December 2017, trade receivables of HK\$104,872,000 (2016: HK\$80,284,000) were impaired and fully provided. The individually impaired receivables mainly relate to those customers which are in unexpected difficult financial situations.

Movements on the provision for impairment of receivables are as follows:

	<b>2017</b> HK\$'000	<b>2016</b> HK\$'000
At beginning of year	80,284	76,066
Provision for impairment of receivables	25,275	31,957
Reversal of provision	(4,040)	(23,259)
Receivables written off during the year as uncollectible	(1,953)	(8,704)
Acquisition of subsidiaries	-	7,618
Exchange adjustment	5,306	(3,394)
At end of year	104,872	80,284

- (c) The balances of the Group mainly comprise prepaid rent and freight and transportation costs.
- (d) The balances of the Group mainly comprise rental deposits and deposits to suppliers.
- (e) The balances of the Group mainly comprise temporary payment made on behalf of the customers.
- (f) The carrying amounts of the accounts receivable, prepayments and deposits are denominated in the following currencies:

	<b>2017</b> HK\$'000	<b>2016</b> HK\$'000
Renminbi	2,653,167	1,856,882
Hong Kong dollar	1,199,639	984,089
Taiwan dollar	619,573	541,122
Thai Raht	460.883	189.460
United States dollar Euro Pound sterling	890,394 358,886 123.760	1,000,576 176,513 106,250
Indian Rupee	371,988	249,823
Malaysian Ringgit	150,387	107,144
United Arab Emirates Dirham	175,876	136,313
Australian dollar	86,028	54,326
Vietnamese Dong	76,061	97,962
Other currencies	401,830	302,071
	7,568,472	5,802,531

(g) The carrying amount of accounts receivable approximates the fair value of these balances. The provision and reversal of provision for impairment of receivables have been included in direct operating expenses in the consolidated income statement. Amounts charged to the allowance account are written off when there is no expectation of recovery.

The maximum exposure to credit risk at the reporting date is the fair value of each class of receivables mentioned above.

## 23 BALANCES WITH GROUP COMPANIES

The balances with group companies are unsecured, interest-free and have no fixed terms of repayment. They are denominated mainly in Hong Kong dollars.

#### Note:

Amounts due to non-controlling interests of HK\$27,518,000 (2016: HK\$29,376,000) was included in the amounts due to related companies. The balance are denominated in United States dollar.

# 24 RESTRICTED AND PLEDGED BANK DEPOSITS AND CASH AND CASH EQUIVALENTS

## (a) RESTRICTED AND PLEDGED BANK DEPOSITS

As at 31 December 2017, the Group's bank balances amounting to approximately HK\$22,926,000 (2016: HK\$18,929,000) represented deposits pledged to secure general banking facilities granted to the Group.

## (b) CASH AND CASH EQUIVALENTS

	<b>2017</b> HK\$'000	<b>2016</b> HK\$'000
Cash at bank and in hand	3,442,933	3,269,143
Short-term bank deposits	126,693	65,586
Cash and bank balances	3,569,626	3,334,729

Cash and cash equivalents include the following for the purposes of the consolidated statement of cash flows:

	<b>2017</b> HK\$'000	<b>2016</b> HK\$'000
Cash and bank balances	3,569,626	3,334,729
Secured bank overdrafts	(48,395)	(14,024)
Unsecured bank overdrafts	(2,611)	(7,571)
	3,518,620	3,313,134

Cash and cash equivalents are denominated in the following currencies:

	<b>2017</b> HK\$'000	<b>2016</b> HK\$'000
	4.400.405	4 070 004
Renminbi	1,139,405	1,073,694
Hong Kong dollar	348,368	537,011
United States dollar	673,726	706,786
Taiwan dollar	425,349	221,370
Pound sterling	59,443	57,176
Euro	73,233	100,901
Vietnamese Dong	105,276	97,001
Singapore dollar	140,147	93,745
Other currencies	553,673	425,450
	3,518,620	3,313,134

For the Group's subsidiaries incorporated in the PRC, conversion of RMB into foreign currencies is subject to the PRC's Foreign Exchange Control Regulations.

# 25 ACCOUNTS PAYABLE, DEPOSITS RECEIVED AND ACCRUED CHARGES

	<b>2017</b> HK\$'000	<b>2016</b> HK\$'000
<b>.</b>	0.057.040	0.000.000
Trade payables	2,857,942	2,239,028
Accrued charges (note (c))	1,006,821	871,584
Customer deposits	129,259	121,187
Consideration payable for business combinations	213,122	219,670
Others (note (d))	2,723,130	2,318,277
	6,930,274	5,769,746
Less: Non-current consideration payable for business combinations	(188,033)	(166,991)
Non-current written put option liabilities (note (e))	(1,176,410)	(1,236,262)
	5,565,831	4,366,493

# 25 ACCOUNTS PAYABLE, DEPOSITS RECEIVED AND ACCRUED CHARGES (CONTINUED)

(a) The ageing analysis of trade payables based on the date of the invoice of the Group is as follows:

	<b>2017</b> HK\$'000	<b>2016</b> HK\$'000
Below 1 month	1,560,679	1,034,815
Between 1 month and 3 months	701,091	653,173
Over 3 months	596,172	551,040
	2,857,942	2,239,028

(b) The carrying amounts of the Group's trade payable, deposits received and accrued charges are denominated in the following currencies:

	<b>2017</b> HK\$'000	<b>2016</b> HK\$'000
Renminbi	2,017,393	1,476,475
Hong Kong dollar	718,026	643,492
Taiwan dollar	456,974	418,364
United States dollar	1,818,905	1,897,704
Euro	400,602	264,413
Pound sterling	125,240	100,837
Thai baht	736,712	359,229
Indian Rupee	111,309	114,967
Malaysian Ringgit	95,090	137,397
Other currencies	450,023	356,868
	6,930,274	5,769,746

- (c) The balances of the Group mainly comprise accrued employee benefit expenses and freight and transportation costs.
- (d) The balances of the Group mainly comprise written put option liabilities, freight charges received in advance and value added tax payables.
- (e) Pursuant to agreements entered into between the Group with Transpeed and APEX respectively in 2016, the Group has granted put options which entitle the non-controlling interests of Transpeed and APEX to sell the remaining interests to the Group. And the Group has been granted call options to acquire the remaining interests in the acquired entities at the same exercise prices, (the "Transpeed options" and "Apex options" respectively). The exercise prices are determined by the estimated post-acquisition financial performance of the acquired entities. The Transpeed options will be exercisable between 2018 and 2020 and the Apex options will be exercisable between 2019 and 2021. The options are initially recognised at fair value within other non-current liabilities with a corresponding charge directly to equity, as a put option written on non-controlling interest. The options liability shall be re-measured at its fair value resulting from the change in the expected performance of Transpeed and APEX at the end of each reporting date, with any resulting gain or loss recognised in the consolidated income statement. In the event that the options lapse unexercised, the liability will be derecognised with a corresponding adjustment to equity.

## 26 SHARE CAPITAL

	<b>2017</b> HK\$'000	<b>2016</b> HK\$'000
Authorised, issued and fully paid:		
1,696,087,112 ordinary shares of HK\$0.5 each (2016: 1,695,421,112 ordinary shares of HK\$0.5 each)	848,044	847,711

	2017		2016	
	No. of shares HK\$'000		No. of shares	HK\$'000
At 1 January	1,695,421,112	847,711	1,694,414,612	847,207
Exercise of pre-IPO share option scheme allotment	666,000	333	1,006,500	504
At 31 December	1,696,087,112	848,044	1,695,421,112	847,711

# 27 SHARE PREMIUM AND OTHER RESERVES

	Share premium HK\$'000	Other properties revaluation reserve HK\$'000	Share options reserve	Capital reserve (note (a)) HK\$'000	Enterprise expansion and general reserve funds (note (b)) HK\$'000	Exchange fluctuation reserve HK\$'000	Acquisition reserve (note (c)) HK\$'000	Available- for-sale investments reserve HK\$'000	<b>Total</b> HK\$'000
At 1 January 2017	3,001,372	142,934	50,792	577,746	72,930	(679,231)	(1,143,592)	(10,119)	2,012,832
Net translation differences on foreign operations	-	-	-	-	-	746,987	-	-	746,987
Exercise of pre-IPO share option scheme allotment	7,254	-	(795)	-	-	-	-	-	6,459
Acquisition of additional interests in subsidiaries	-	-	-	-	-	-	(24,003)	-	(24,003)
Transfers from retained profits	-	-	-	-	52,733	-	-	-	52,733
Fair value change on available-for-sale investments	-	-	-	-	-	-	-	(1,454)	(1,454)
Share option lapsed	-	-	(191)	-	-	-	-	-	(191)
At 31 December 2017	3,008,626	142,934	49,806	577,746	125,663	67,756	(1,167,595)	(11,573)	2,793,363

## 27 SHARE PREMIUM AND OTHER RESERVES (CONTINUED)

	Share premium HK\$'000	Other properties revaluation reserve HK\$'000	Share options reserve	Capital reserve (note (a)) HK\$'000	Enterprise expansion and general reserve funds (note (b)) HK\$'000	Exchange fluctuation reserve HK\$'000	Acquisition reserve (note (c)) HK\$'000	Available- for-sale investments reserve HK\$'000	<b>Total</b> HK\$'000
At 1 January 2016	2,990,408	142,934	52,385	577,746	51,131	(271,397)	(972,216)	(4,146)	2,566,845
Net translation differences on foreign operations	-	-	-	-	-	(407,834)	-	-	(407,834)
Exercise of pre-IPO share option scheme allotment	10,964	-	(1,200)	-	-	-	-	-	9,764
Acquisition of additional interest in subsidiaries	-	-	-	-	-	-	(171,376)	-	(171,376)
Transfers from retained profits	-	-	-	-	21,799	-	-	-	21,799
Fair value change on available-for-sale investments	-	-	-	-	-	-	-	(5,973)	(5,973)
Share option lapsed	-	-	(393)	-	-	-	-	-	(393)
At 31 December 2016	3,001,372	142,934	50,792	577,746	72,930	(679,231)	(1,143,592)	(10,119)	2,012,832

#### Notes

- (a) Capital reserve of the Group arose from the Group's reorganisation in preparation for the listing of Kerry Properties Limited, its fellow subsidiary, on the Stock Exchange of Hong Kong Limited in August 1996, adjusted by the excess or deficit of the fair values of the net assets of subsidiaries and associates subsequently acquired over the cost of investment at the date of acquisition before 1 January 2001.
- (b) Enterprise expansion and general reserve funds are set up by a subsidiary established and operating in the PRC and Taiwan. According to the PRC Foreign Enterprise Accounting Standards, upon approval, the enterprise expansion reserve fund may be used for increasing capital while the general reserve fund may be used for making up losses and increasing capital.
- (c) The acquisition reserve arose from the acquisition of additional interest or disposal of interest in subsidiaries that do not result in a change of control by the Group, and represents any differences between the amount by which the non-controlling interests are adjusted (to reflect the changes in the interests in the subsidiaries) and the fair value of the consideration paid or received.

## 28 LOANS FROM NON-CONTROLLING INTERESTS

Loans from non-controlling interests of certain subsidiaries are unsecured, interest-free and not repayable within twelve months from the end of each reporting period.

The carrying amounts of the loans from noncontrolling interests are denominated in the following currencies:

	<b>2017</b> HK\$'000	<b>2016</b> HK\$'000
Renminbi	17,397	46,657
Hong Kong dollar	1,200	3,211
Other currencies	148,229	144,847
	166,826	194,715

## 29 BANK LOANS

	<b>2017</b> HK\$'000	<b>2016</b> HK\$'000
Non-current	2 200 400	4 74 7 700
- unsecured - secured (note 35)	3,280,408 918,350	4,717,700 765,932
Current	4,198,758	5,483,632
<ul><li>unsecured</li><li>secured (note 35)</li></ul>	3,880,199 75,523	1,263,411 163,988
	3,955,722	1,427,399
Total bank loans	8,154,480	6,911,031

## (a) The maturity of bank loans is as follows:

	<b>2017</b> HK\$'000	<b>2016</b> HK\$'000
Within 1 year	3,955,722	1,427,399
Between 1 and 2 years	2,020,074	1,975,307
Between 2 and 5 years	2,177,418	3,406,604
Repayable within 5 years	8,153,214	6,809,310
Over 5 years	1,266	101,721
	8,154,480	6,911,031

## 29 BANK LOANS (CONTINUED)

(b) The effective annual interest rates of the major bank borrowings at the end of the reporting period were as follows:

			2017		
	HK\$	Singapore dollar	Renminbi	Thai baht	Taiwan dollar
Bank loans	2.10%	3.16%	5.03%	2.90%	1.27%
			2016		
			2010		
	HK\$	Singapore dollar	Renminbi	Thai baht	Taiwan dollar
Bank loans	1.49%	2.99%	5.41%	3.19%	1.41%

- (c) The carrying amounts of the bank loans approximate their fair values.
- (d) The carrying amounts of the bank loans are denominated in the following currencies:

	<b>2017</b> HK\$'000	<b>2016</b> HK\$'000
Hong Kong dollar	4,123,000	3,563,000
Taiwan dollar	2,552,535	2,137,486
Thai baht	653,856	473,591
Singapore dollar	111,188	132,664
Renminbi	252,338	175,690
Other currencies	461,563	428,600
	8,154,480	6,911,031

## **30 DEFERRED TAXATION**

The analysis of deferred tax assets and deferred tax liabilities is as follows:

	<b>2017</b> HK\$'000	<b>2016</b> HK\$'000
Deferred tax assets		
- Deferred tax asset to be recovered after more than 12 months	(98,432)	(118,527)
Deferred tax liabilities		
- Deferred tax liability to be settled after more than 12 months	662,629	635,192
Deferred tax liabilities (net)	564,197	516,665

## **30 DEFERRED TAXATION (CONTINUED)**

The movement on the deferred income tax account is as follows:

	<b>2017</b> HK\$'000	<b>2016</b> HK\$'000
At beginning of year	516,665	560,369
Acquisition of subsidiaries (note 33)	27,227	(63,275)
Disposal of subsidiaries	-	(547)
Deferred taxation (credited)/ charged to income statement (note 9)	(2,071)	36,036
Deferred taxation charged to other comprehensive income	(1,682)	(2,569)
Transfer to current tax liabilities upon the distribution of dividends	(1,303)	(11,583)
Exchange adjustment	25,361	(1,766)
At end of year	564,197	516,665

Deferred income tax assets are recognised for tax losses carried forward to the extent that the realisation of the related tax benefit through future taxable profits is probable. As at 31 December 2017, the Group has unrecognised tax losses of HK\$329,756,000 (2016: HK\$356,226,000). These tax losses have no expiry dates except for the tax losses of HK\$265,940,000 (2016: HK\$208,109,000) which can be carried forward up to a maximum period of 9 years.

As at 31 December 2017, the aggregate amount of unrecognised deferred tax liabilities associated with undistributed earnings in subsidiaries totalled approximately HK\$81,584,000 (2016: HK\$70,738,000), as the Directors consider that the timing of reversal of the related temporary differences can be controlled and the temporary differences will not reverse in the foreseeable future.

## **30 DEFERRED TAXATION (CONTINUED)**

The movements in deferred tax (assets) and liabilities during the year were as follows:

			Group			
	Pension obligations HK\$'000	Accelerated depreciation allowances and intangible assets from business combination  HK\$'000	Revaluation HK\$'000	Tax losses HK\$'000	Withholding tax on distributed profits of subsidiaries and associates HK\$'000	<b>Total</b> HK\$'000
At 1 January 2016	(45,096)	247,272	332,335	(18,335)	44,193	560,369
Deferred taxation charged/(credited) to income statement	24,246	8,051	(3,386)	12,362	(5,237)	36,036
Deferred taxation credited to other comprehensive income	(2,569)	-	-	-	-	(2,569)
Transfer to current tax liabilities upon the distribution of dividends	-	-	-	-	(11,583)	(11,583)
Acquisition of subsidiaries	-	124,655	-	(187,930)	-	(63,275)
Disposal of subsidiaries	-	(547)	-	-	-	(547)
Exchange adjustment	(863)	(903)	-	-	-	(1,766)
At 31 December 2016	(24,282)	378,528	328,949	(193,903)	27,373	516,665
At 1 January 2017	(24,282)	378,528	328,949	(193,903)	27,373	516,665
Deferred taxation charged/(credited) to income statement	5,009	(16,025)	(13,613)	18,215	4,343	(2,071)
Deferred taxation credited to other comprehensive income	(1,682)	-	-	-	-	(1,682)
Transfer to current tax liabilities upon the distribution of dividends	-	-	-	-	(1,303)	(1,303)
Acquisition of subsidiaries (note 33)	-	27,225	-	2	-	27,227
Effect of change in tax rate	-	(53,519)	-	53,519	-	-
Exchange adjustment	(2,348)	27,709	-	-	-	25,361
At 31 December 2017	(23,303)	363,918	315,336	(122,167)	30,413	564,197

## 31 RETIREMENT BENEFITS

The Group operates various pension schemes. The schemes are funded through payments to independent trustee-administered funds. The Group has both defined contribution and defined benefit plans during the year.

#### (a) DEFINED CONTRIBUTION PLANS

Pursuant to the Mandatory Provident Fund Schemes Ordinance (Chapter 485 of the Laws of Hong Kong) (the "MPF Ordinance"), companies within the Group in Hong Kong have enrolled all employees in Hong Kong aged between 18 and 65 into a mandatory provident fund scheme (the "MPF Scheme") from 1 December 2000.

The MPF Scheme is a master trust scheme established under a trust arrangement and is governed by Hong Kong law. The assets of the MPF Scheme are held separately from the assets of the employer, the trustees and other service providers. Contributions are made to the MPF Scheme by the employers at 5% of the employees' relevant income as defined in the MPF Ordinance up to a maximum of HK\$1,500 (prior to 1 June 2014: HK\$1,250) per employee per month (the "MPF Contribution"). The employees also contribute a corresponding amount to the MPF Scheme if their relevant income is HK\$7,100 (prior to 1 June 2014: HK\$6,500) per month or more. The MPF Contributions are fully and immediately vested in the employees as accrued benefits once they are paid to the approved trustees of the MPF Scheme. Investment income or profit derived from the investment of accrued benefits (after taking into account any loss arising from such investment) is also immediately vested in the employees.

Certain companies within the Group are also participants of the Kerry Trading Co. Limited - Provident Fund Scheme (the "Fund") which

is a defined contribution scheme as defined in the Occupational Retirement Schemes Ordinance (Chapter 426 of the Laws of Hong Kong). The Fund is for certain salaried persons (the "Fund Members") under the employment of the companies participating in the Fund. The assets of the Fund are managed by the trustees of the Fund. Contributions are made to the Fund by companies participating in the Fund at 10% of the Fund Members' monthly basic salaries up to a maximum of HK\$10,000 (2016: HK\$10,000) per Fund Member per month (the "Basic Contribution") less the MPF Contribution if the Basic Contribution is higher than the MPF Contribution. Fund Members are entitled to 100% of the employers' contributions to the Fund plus investment earnings upon leaving employment after completing ten years of service or more, or upon retirement after attaining the retirement age after any number of years of service, or upon retirement due to ill health. Fund Members are also entitled to the employers' contributions to the Fund plus investment earnings calculated at a reduced scale of between 20% and 90% after completing a period of service of at least two but less than ten years. The unvested benefits of employees terminating employment forfeited in accordance with the terms of the Fund can be utilised by the companies participating in the Fund to reduce future contributions. Such forfeited contributions utilised during the year as well as the unutilised forfeited contributions available at the year end to reduce future contributions are minimal.

The subsidiaries operating in the PRC and overseas participate in the defined contribution retirement schemes as required by the relevant local government authorities. The Group is required to make contributions at a certain percentage of employees' salary in accordance with the schemes set up by the PRC and overseas subsidiaries and/or under statutory requirements.

## **31 RETIREMENT BENEFITS (CONTINUED)**

## (b) DEFINED BENEFIT PLANS

The Group operates defined benefit pension plans in Taiwan which are final salary defined benefit plans. The assets of the funded plans are held independently of the Group's assets. The contributions are placed with a government institution. The plans are valued by an independent qualified actuary, Hsu Mao-Chin Actuary, annually using the projected unit credit method.

The amounts recognised in the consolidated income statement were as follows:

	<b>2017</b> HK\$'000	<b>2016</b> HK\$'000
Current service cost	3,679	3,732
Interest cost, net	2,833	4,711
Total, included in staff costs (note 12)	6,512	8,443

Out of the total charge, for the year ended 31 December 2017, HK\$6,345,000 (2016: HK\$8,203,000) were included in direct operating expenses, and HK\$167,000 (2016: HK\$240,000) were included in administrative expenses, respectively.

The amounts recognised in the consolidated statement of financial position are as follows:

	<b>2017</b> HK\$'000	<b>2016</b> HK\$'000
Fair value of plan assets	125,922	117,823
Present value of funded obligations	(262,976)	(260,676)
Total pension liabilities	(137,054)	(142,853)

The movements in the fair value of plan assets for the year are as follows:

	<b>2017</b> HK\$'000	<b>2016</b> HK\$'000
At beginning of year	117,823	4,877
Remeasurements	2,338	87
Employer contributions	36,741	149,953
Benefits paid	(41,793)	(37,075)
Exchange adjustment	10,813	(19)
At end of year	125,922	117,823

The movements in the present value of defined benefit obligations recognised in the consolidated statement of financial position are as follows:

	<b>2017</b> HK\$'000	<b>2016</b> HK\$'000
At beginning of year	260,676	270,142
Current service cost	3,679	3,732
Interest cost	5,171	4,798
Remeasurements	8,630	15,065
Benefits paid	(41,793)	(37,075)
Exchange adjustment	26,613	4,014
At end of year	262,976	260,676
	<b>2017</b> HK\$'000	<b>2016</b> HK\$'000
Actual return on plan assets in the year	(1,262)	(48)

## **31 RETIREMENT BENEFITS** (CONTINUED)

## (b) **DEFINED BENEFIT PLANS** (CONTINUED)

The principal actuarial assumptions used are as follows:

	2017 HK\$'000	2016 HK\$'000
Discount rate applied to pension obligations	1.60%	1.80%
Future salary increases	1.00%	1.00%

The sensitivity of the defined benefit obligation to changes in the weighted principal assumptions is:

	Unfavourable change		
	<b>2017</b> HK\$'000	<b>2016</b> HK\$'000	
Discount rate applied to pension obligations decreases by 0.5%	13,085	14,174	
Future salary increases by 0.5%	13,096	14,215	

	Favourable change		
	<b>2017</b> HK\$'000	<b>2016</b> HK\$'000	
	11119 000	1110 000	
Discount rate applied to pension obligations			
increases by 0.5%	(11,907)	(12,884)	
Future salary decreases by 0.5%	(12,029)	(13,040)	

The fair value of plan assets comprised as follows.

	<b>2017</b> HK\$'000	<b>2016</b> HK\$'000
Cash and cash equivalents	29,377	26,932
Debt instruments	14,771	14,615
Equity instruments	81,774	76,276
	125,922	117,823

The history of defined benefit plans as at 31 December 2017 and 2016 are as follows:

	2017	2016
	HK\$'000	HK\$'000
Fair value of plan assets	125,922	117,823
Present value of pension obligations	(262,976)	(260,676)
Deficit	(137,054)	(142,853)

The Group will make additional cash contributions towards the deficit when needed.

Expected employer contribution to the plans of the Group for the year ending 31 December 2018 is HK\$36,741,000.

# 32 NOTES TO THE CONSOLIDATED STATEMENT OF CASH FLOWS

(a) Reconciliation of profit before taxation to net cash generated from operations:

Profit before taxation  Share of results of associates and joint ventures  Interest income  Interest income (19,243) (28,841)  Interest income from convertible bonds  Dividend income from available-for-sale investments  Finance costs  Fiair value change of financial assets at fair value through profit or loss  Change in fair value of investment properties  Loss on disposal of an associate  Gain on disposal of subsidiaries  Gain on disposal of property, plant and equipment  of receivables  Amortisation of intangible assets  Boyard  Depreciation of property, plant and equipment and amortisation of leasehold land and land use rights  Goodwill impairment  Operating cash flow before working capital changes  Increase in inventories, accounts receivable, prepayments and deposits and amounts due from fellow subsidiaries  Change in net pension liabilities  Change in net pension liabilities  2,231,913  1,820,806		<b>2017</b> HK\$'000	<b>2016</b> HK\$'000
Joint ventures   (64,784) (101,003)     Interest income   (19,243) (28,841)     Interest income from convertible bonds   (27,219) (20,866)     Dividend income from available-for-sale investments   (6,860) (8,626)     Finance costs   159,825   145,209     Fair value change of financial assets at fair value through profit or loss (61,370) (6,966)     Change in fair value of investment properties   (901,632) (770,615)     Loss on disposal of an associate   - 11,608     Gain on disposal of subsidiaries   - (75,487)     Gain on disposal of property, plant and equipment   (60,015) (37,729)     Gain on disposal of an investment property   (35,304)   -     Provision for impairment of receivables   25,275   31,957     Reversal of provision for impairment of receivables   4,040 (23,259)     Amortisation of intangible assets   89,873   57,420     Depreciation of property, plant and equipment and amortisation of leasehold land and land use rights   550,016   498,464     Goodwill impairment   50,000   -     Operating cash flow before working capital changes   2,663,334   2,304,420     Increase in inventories, accounts receivable, prepayments and deposits and amounts due from fellow subsidiaries   (1,396,331) (543,984)     Increase in current liabilities, excluding taxation, bank loans and bank overdrafts   995,093   201,880     Change in net pension liabilities   (30,183) (141,510)	Profit before taxation	2,968,812	2,633,154
Interest income from convertible bonds  Dividend income from available-for-sale investments  Finance costs  Fair value change of financial assets at fair value through profit or loss  Change in fair value of investment properties  Loss on disposal of an associate  Gain on disposal of subsidiaries  Gain on disposal of property, plant and equipment of receivables  Reversal of provision for impairment of receivables  Amortisation of intangible assets  Depreciation of property, plant and equipment and amortisation of leasehold land and land use rights  Goodwill impairment  Operating cash flow before working capital changes  Increase in inventories, accounts receivable, prepayments and deposits and amounts due from fellow subsidiaries  (27,219)  (6,860)  (8,626)  Fair value change in devestments (61,370)  (6,966)  (770,615)  (770,615)  (770,615)  (770,615)  (770,615)  (770,615)  (37,729)  (60,015)  (37,729)  (35,304)  -  (40,015)  (37,729)  Gain on disposal of an investment property (35,304)  -  Provision for impairment of receivables  25,275  31,957  Reversal of provision for impairment of receivables  (4,040)  (23,259)  Amortisation of intangible assets  89,873  57,420  Depreciation of property, plant and equipment and amortisation of leasehold land and land use rights  550,016  498,464  Goodwill impairment  (1,396,331)  (543,984)  Increase in inventories, accounts receivable, prepayments and deposits and amounts due from fellow subsidiaries  (1,396,331)  (543,984)  Increase in current liabilities, excluding taxation, bank loans and bank overdrafts  995,093  201,880  Change in net pension liabilities  (30,183)  (141,510)		(64,784)	(101,003)
Dividend income from available-for-sale investments (6,860) (8,626) Finance costs 159,825 145,209 Fair value change of financial assets at fair value through profit or loss (61,370) (6,966) Change in fair value of investment properties (901,632) (770,615) Loss on disposal of an associate - 11,608 Gain on disposal of subsidiaries - (75,487) Gain on disposal of property, plant and equipment (35,304) - Provision for impairment of receivables 25,275 31,957 Reversal of provision for impairment of receivables 89,873 57,420 Depreciation of intangible assets 89,873 57,420 Depreciation of property, plant and equipment and amortisation of leasehold land and land use rights 550,016 498,464 Goodwill impairment 50,000 - Operating cash flow before working capital changes 2,663,334 2,304,420 Increase in inventories, accounts receivable, prepayments and deposits and amounts due from fellow subsidiaries (1,396,331) (543,984) Increase in current liabilities, excluding taxation, bank loans and bank overdrafts 995,093 201,880 Change in net pension liabilities (30,183) (141,510)	Interest income	(19,243)	(28,841)
available-for-sale investments Finance costs Finance costs Finance costs Finance costs Finance costs Fair value change of financial assets at fair value through profit or loss Change in fair value of investment properties Fair value of investment properties  Change in fair value of investment properties Fair value of investment properties  Change in fair value of investment properties Fair value of investment (901,632) Fair value of investment (901,632) Fair value of investment (75,487) Fair value of groperty, plant and equipment Froperty Forvision of inspairment of receivables Fair value of groperty, plant and equipment and amortisation of leasehold land and land use rights Fair value of groperty, plant and equipment and amortisation of leasehold land and land use rights Fair value of groperty, plant and equipment and amortisation of leasehold land and land use rights Fair value of groperty, plant and equipment and amortisation of leasehold land and land use rights Fair value of groperty, plant and equipment and amortisation of leasehold land and land use rights Fair value through property (50,000 or constitution) Fair value change of (6,966) Finance (60,015) Fair value through property	Interest income from convertible bonds	(27,219)	(20,866)
Fair value change of financial assets at fair value through profit or loss  Change in fair value of investment properties  Loss on disposal of an associate  Gain on disposal of subsidiaries  Gain on disposal of property, plant and equipment of receivables  Reversal of provision for impairment of		(6,860)	(8,626)
at fair value through profit or loss Change in fair value of investment properties  Change in fair value of investment properties  Loss on disposal of an associate  Gain on disposal of subsidiaries  Gain on disposal of property, plant and equipment  Gain on disposal of an investment property  Provision for impairment of receivables  Reversal of provision for impairment of receivables  Amortisation of intangible assets  Depreciation of property, plant and equipment and amortisation of leasehold land and land use rights  Goodwill impairment  Operating cash flow before working capital changes  Increase in inventories, accounts receivable, prepayments and deposits and amounts due from fellow subsidiaries  Change in net pension liabilities  excluding taxation, bank loans and bank overdrafts  Change in net pension liabilities  (30,183)  (141,510)	Finance costs	159,825	145,209
properties (901,632) (770,615)  Loss on disposal of an associate - 11,608  Gain on disposal of subsidiaries - (75,487)  Gain on disposal of property, plant and equipment (60,015) (37,729)  Gain on disposal of an investment property (35,304) - Provision for impairment of receivables 25,275 31,957  Reversal of provision for impairment of receivables (4,040) (23,259)  Amortisation of intangible assets 89,873 57,420  Depreciation of property, plant and equipment and amortisation of leasehold land and land use rights 550,016 498,464  Goodwill impairment 50,000 Operating cash flow before working capital changes 2,663,334 2,304,420  Increase in inventories, accounts receivable, prepayments and deposits and amounts due from fellow subsidiaries (1,396,331) (543,984)  Increase in current liabilities, excluding taxation, bank loans and bank overdrafts 995,093 201,880  Change in net pension liabilities (30,183) (141,510)		(61,370)	(6,966)
Gain on disposal of subsidiaries  Gain on disposal of property, plant and equipment  Gain on disposal of an investment property  Provision for impairment of receivables  Reversal of provision for impairment of receivables  Reversal of provision for impairment of receivables  Amortisation of intangible assets  Depreciation of property, plant and equipment and amortisation of leasehold land and land use rights  Goodwill impairment  Operating cash flow before working capital changes  Increase in inventories, accounts receivable, prepayments and deposits and amounts due from fellow subsidiaries  Increase in current liabilities, excluding taxation, bank loans and bank overdrafts  Change in net pension liabilities  (30,183)  (141,510)		(901,632)	(770,615)
Gain on disposal of property, plant and equipment  Gain on disposal of an investment property  Provision for impairment of receivables  Reversal of provision for impairment of receivables  Reversal of provision for impairment of receivables  Amortisation of intangible assets  Depreciation of property, plant and equipment and amortisation of leasehold land and land use rights  Goodwill impairment  Operating cash flow before working capital changes  Increase in inventories, accounts receivable, prepayments and deposits and amounts due from fellow subsidiaries  Increase in current liabilities, excluding taxation, bank loans and bank overdrafts  Change in net pension liabilities  (30,183)  (37,729)  (37,729)  (37,729)  (35,304)  -  (4,040)  (23,259)  498,464  550,016  498,464  50,000  -  (1,396,331)  (543,984)	Loss on disposal of an associate	-	11,608
plant and equipment  Gain on disposal of an investment property  Provision for impairment of receivables  Reversal of provision for impairment (4,040)  Reversal of provisi	Gain on disposal of subsidiaries	-	(75,487)
property (35,304) — Provision for impairment of receivables 25,275 31,957  Reversal of provision for impairment of receivables (4,040) (23,259)  Amortisation of intangible assets 89,873 57,420  Depreciation of property, plant and equipment and amortisation of leasehold land and land use rights 550,016 498,464  Goodwill impairment 50,000 —  Operating cash flow before working capital changes 2,663,334 2,304,420  Increase in inventories, accounts receivable, prepayments and deposits and amounts due from fellow subsidiaries (1,396,331) (543,984)  Increase in current liabilities, excluding taxation, bank loans and bank overdrafts 995,093 201,880  Change in net pension liabilities (30,183) (141,510)		(60,015)	(37,729)
Reversal of provision for impairment of receivables (4,040) (23,259)  Amortisation of intangible assets 89,873 57,420  Depreciation of property, plant and equipment and amortisation of leasehold land and land use rights 550,016 498,464  Goodwill impairment 50,000 -  Operating cash flow before working capital changes 2,663,334 2,304,420  Increase in inventories, accounts receivable, prepayments and deposits and amounts due from fellow subsidiaries (1,396,331) (543,984)  Increase in current liabilities, excluding taxation, bank loans and bank overdrafts 995,093 201,880  Change in net pension liabilities (30,183) (141,510)	•	(35,304)	-
of receivables (4,040) (23,259)  Amortisation of intangible assets 89,873 57,420  Depreciation of property, plant and equipment and amortisation of leasehold land and land use rights 550,016 498,464  Goodwill impairment 50,000 -  Operating cash flow before working capital changes 2,663,334 2,304,420  Increase in inventories, accounts receivable, prepayments and deposits and amounts due from fellow subsidiaries (1,396,331) (543,984)  Increase in current liabilities, excluding taxation, bank loans and bank overdrafts 995,093 201,880  Change in net pension liabilities (30,183) (141,510)	Provision for impairment of receivables	25,275	31,957
Depreciation of property, plant and equipment and amortisation of leasehold land and land use rights  Goodwill impairment  50,000  -  Operating cash flow before working capital changes  Increase in inventories, accounts receivable, prepayments and deposits and amounts due from fellow subsidiaries  Increase in current liabilities, excluding taxation, bank loans and bank overdrafts  Change in net pension liabilities  (30,183)  498,464  550,016  498,464  2,304,420  (1,396,331)  (543,984)		(4,040)	(23,259)
equipment and amortisation of leasehold land and land use rights  Goodwill impairment  50,000  -  Operating cash flow before working capital changes  Increase in inventories, accounts receivable, prepayments and deposits and amounts due from fellow subsidiaries  Increase in current liabilities, excluding taxation, bank loans and bank overdrafts  Change in net pension liabilities  (30,183)  498,464  550,016  498,464  2,304,420  (1,396,331)  (543,984)	Amortisation of intangible assets	89,873	57,420
Operating cash flow before working capital changes 2,663,334 2,304,420  Increase in inventories, accounts receivable, prepayments and deposits and amounts due from fellow subsidiaries (1,396,331) (543,984)  Increase in current liabilities, excluding taxation, bank loans and bank overdrafts 995,093 201,880  Change in net pension liabilities (30,183) (141,510)	equipment and amortisation of	550,016	498,464
capital changes 2,663,334 2,304,420  Increase in inventories, accounts receivable, prepayments and deposits and amounts due from fellow subsidiaries (1,396,331) (543,984)  Increase in current liabilities, excluding taxation, bank loans and bank overdrafts 995,093 201,880  Change in net pension liabilities (30,183) (141,510)	Goodwill impairment	50,000	-
accounts receivable, prepayments and deposits and amounts due from fellow subsidiaries (1,396,331) (543,984)  Increase in current liabilities, excluding taxation, bank loans and bank overdrafts 995,093 201,880  Change in net pension liabilities (30,183) (141,510)		2,663,334	2,304,420
excluding taxation, bank loans and bank overdrafts  Change in net pension liabilities  995,093 201,880 (30,183) (141,510)	accounts receivable, prepayments and deposits and amounts due from fellow subsidiaries	(1,396,331)	(543,984)
	excluding taxation, bank loans	995,093	201,880
Net cash generated from operations 2,231,913 1,820,806	Change in net pension liabilities	(30,183)	(141,510)
	Net cash generated from operations	2,231,913	1,820,806

(b) Analysis of the net cash outflow in respect of the acquisition of subsidiaries treated as business combinations:

	<b>2017</b> HK\$'000	<b>2016</b> HK\$'000
Cash consideration paid	(580,809)	(924,361)
Cash consideration paid for prior year's acquisitions	(41,133)	(94,462)
Cash and bank/(overdrafts) balances acquired	137,112	138,055
Net cash outflow in respect of the acquisition of subsidiaries	(484,830)	(880,768)

(c) Transactions with non-controlling interests

During the year ended 31 December 2017, the Group completed the following transactions with non-controlling interests:

During the year, the Group acquired additional effective interests of 14.7% in Saison Food Service Limited and 25% in Kerry Freight (Korea) Inc.

	HK\$'000
Net consideration paid to non-controlling interests	(40,401)
Decrease in non-controlling interests	16,398
Changes in equity attributable to the Company's shareholders arising from changes in ownership of interests in subsidiaries without change of control	(24,003)

## 32 NOTES TO THE CONSOLIDATED STATEMENT OF CASH FLOWS (CONTINUED)

## (d) Reconciliation of liabilities arising from financing activities

	Loans from non-		
	Bank Ioans HK\$'000	controlling interest HK\$'000	<b>Total</b> HK\$'000
Balance as at 1 January 2017	(6,911,031)	(194,715)	(7,105,746)
Cash flows	(847,689)	32,141	(815,548)
Foreign exchange adjustments	(306,892)	(4,252)	(311,144)
Acquisition of subsidiaries (note 33)	(88,868)	-	(88,868)
Balance as at 31 December 2017	(8,154,480)	(166,826)	(8,321,306)

## 33 BUSINESS COMBINATIONS

In June 2017, the Group acquired 50% interest in a logistics operation company, which is engaged in the PRC, as a joint venture. In July 2017, it has been accounted for as a subsidiary of the Group as the Group obtained power to govern its financial and operating policies. Fair value of equity interests held in the joint venture as at the date of change in control amounted to HK\$50,642,000 and no consideration was transferred for the change.

In February 2017, the Group acquired 51% interest in a Thailand based international freight forwarding company.

In May 2017, the Group acquired 100% interest in Tuvia Italia S.p.A., which is engaged in international freight forwarding in Italy.

In June 2017, the Group acquired 51% interest in Globalink Logistics, which is engaged in international freight forwarding in Kazakhstan. Also, the Group acquired 51% interest in SSK Logistics, which is engaged in land transportation services in Thailand.

In December 2017, the Group acquired 51% interest in a Hong Kong and Shenzhen based international freight forwarding company.

Aggregate consideration of the above transaction is as follows:

	HK\$'000
Cash consideration paid	580,809
Consideration to be paid	23,744
Fair value of equity interests held in the joint venture before the business combination	50,642
	655,195

## 33 BUSINESS COMBINATIONS (CONTINUED)

The recognised amounts of identifiable assets acquired and liabilities assumed as at the respective dates of such acquisitions are as follow:

	HK\$'000
Property, plant and equipment (note 16)	107,241
Intangible assets	
- Customer relationships (note 13)	163,243
- Non-compete agreements (note 13)	17,417
- Trademark (note 13)	32,273
Accounts receivable, prepayments and deposits	448,606
Cash and bank balances	137,112
Inventories	2,142
Tax recoverable	3,051
Accounts payable, deposits received and accrued charges	(345,939)
Bank loans	(88,868)
Taxation	(391)
Deferred taxation (note 30)	(27,227)
Total identifiable net assets	448,660
Goodwill (note 13)	407,896
Non-controlling interests	(201,361)
Total	655,195

The goodwill of HK\$407,896,000 arising from these acquisitions is attributable to the future profitability of the acquired businesses.

The acquired businesses contributed turnover of HK\$1,309,785,000 and net profit of HK\$32,658,000 to the Company's shareholders for the period from their respective acquisition dates up to 31 December 2017. If the acquisitions had occurred on 1 January 2017, the contributed turnover and profit attributable to Company's shareholders for the year ended 31 December 2017 would have been HK\$1,955,278,000 and HK\$40,978,000 respectively.

### 34 COMMITMENTS

(a) At 31 December 2017, the Group had capital commitments in respect of property, plant and equipment and acquisition of subsidiaries not provided for in these financial statements as follows:

	<b>2017</b> HK\$'000	<b>2016</b> HK\$'000
Contracted but not provided for	1,527,636	833,527

(b) At 31 December 2017, the Group had future aggregate minimum lease payments under non-cancellable operating leases as follows:

	<b>2017</b> HK\$'000	<b>2016</b> HK\$'000
Land and buildings:		
Within one year	391,181	329,464
In the second to fifth year, inclusive	744,884	607,537
Over five years	385,476	291,872
	1,521,541	1,228,873

The Group leases various offices and warehouses under non-cancellable operating lease agreements. The lease terms are mainly between 1 year and 10 years, and the majority of lease agreements are renewable at the end of the lease period at market rate.

(c) The Group's future aggregate minimum lease payments receivable on leases of investment properties are disclosed in note 14(e).

## 35 PLEDGE OF ASSETS

At 31 December 2017, the Group's total bank loans of HK\$8,154,480,000 (2016: HK\$6,911,031,000) included an aggregate amount of HK\$993,873,000 (2016: HK\$929,920,000) which is secured. The Group's total bank overdrafts of HK\$51,006,000 (2016: HK\$21,595,000) included an aggregate amount of HK\$48,395,000 (2016: HK\$14,024,000) which is secured. The securities provided for the secured banking facilities available to the Group are as follows:

(i) legal charges over certain investment properties, leasehold land and land use rights, freehold land and buildings, warehouse and logistics centres and port facilities with an aggregate net book value of HK\$2,591,024,000 (2016: HK\$2,602,354,000) (notes 14, 15 and 16);

- (ii) assignments of insurance proceeds of certain properties; and
- (iii) certain balances of restricted and pledged deposits.

### **36 SHARE OPTIONS**

#### **KPL SHARE OPTIONS SCHEMES**

The fair value of share options granted to the Directors and employees of the Group were recharged to the Group by KPL. There are 2 share option schemes of KPL as follows:

## (a) 2002 SHARE OPTION SCHEME

The 2002 Share Option Scheme was terminated on 5 May 2011 such that no further share options shall be offered but the share options which had been granted during its life shall continue to be valid and exercisable in accordance with their terms of issue and in all other respects its provisions shall remain in full force and effect.

Details of the movement of the share options granted to the Directors and employees of the Group under the 2002 Share Option Scheme are as follows:

	201	7	201	6
	Weighted average exercise price in HK\$ per share	Number of share options	Weighted average exercise price in HK\$ per share	Number of share options
At 1 January	46.83	2,420,000	46.88	2,570,000
Exercised during the year (note (i))	17.58	(40,000)	-	-
Lapsed during the year	-	-	47.70	(150,000)
At 31 December (note (ii))	47.32	2,380,000	46.83	2,420,000

## **KPL SHARE OPTIONS SCHEMES (CONTINUED)**

## (a) 2002 SHARE OPTION SCHEME (CONTINUED)

For the share options exercised during the year ended 31 December 2017, the related weighted average share price at the time of exercise was HK\$34.78 (2016: nil), and the total amount of proceeds received was HK\$703,200 (2016: nil). No share option was granted, granted for adjustment, lapsed or cancelled during the year (2016: 150,000 share options lapsed).

#### Notes:

(i) Details of share options exercised:

Exercise price per share	Number of sh	are options	
(HK\$)	2017	2016	
18.74	-	_	
17.58	40,000	_	
	40,000	-	

(ii) Terms of share options at the end of the reporting period were as follows:

	Exercise price per share	Number of s	chare options
Exercise period	(HK\$)	2017	2016
02/04/2009-			
01/04/2018	47.70	587,500	587,500
02/04/2010-			
01/04/2018	47.70	587,500	587,500
02/04/2011-			
01/04/2018	47.70	1,175,000	1,175,000
06/02/2010-	17.50		00.000
05/02/2019	17.58	_	20,000
06/02/2011-	17.50	00.000	50.000
05/02/2019	17.58	30,000	50,000
		2,380,000	2,420,000

## (b) 2011 SHARE OPTION SCHEME

The 2011 Share Option Scheme was adopted by KPL on 5 May 2011. Under the 2011 Share Option Scheme, the directors of KPL may, at their discretion, grant share options to executives and key employees and other persons who may make a contribution to KPL and its subsidiaries. The exercise price for any particular share options shall be such price as the board of directors of KPL may in its absolute discretion determine at the time of grant of the relevant share option subject to the compliance with the Listing Rules.

Details of the movement of the share options granted to the Directors and employees of the Group under the 2011 Share Option Scheme are as follows:

## **KPL SHARE OPTIONS SCHEMES** (CONTINUED)

**(b) 2011 SHARE OPTION SCHEME (CONTINUED)** 

	2017		2016	
	Weighted average exercise price in HK\$ per share	Number of share options	Weighted average exercise price in HK\$ per share	Number of share options
At 1 January	33.91	8,370,000	33.91	8,370,000
Exercised during the year (note (i))	26.88	(1,500,000)	_	-
At 31 December (note (ii))	35.45	6,870,000	33.91	8,370,000

For the share options exercised during the year ended 31 December 2017, the related weighted average share price at the time of exercise was HK\$32.82 (2016: nil), and the total amount of proceeds received was HK\$40,320,000 (2016: nil). No share option was granted, granted for adjustment, lapsed or cancelled during the year (2016: nil).

#### Note:

(i) Details of share options exercised:

of share options	Numbe	Exercise price per share
2016	2017	(HK\$)
-	- 1,500,000	35.45 26.88
_	1,500,000	

(ii) Terms of share options at the end of the reporting period were as follows:

Exercis pe		Number of share options		
Exercise period	(HK\$)	2017	2016	
31/10/2012-29/04/2022 31/10/2013-29/04/2022	35.45 35.45	3,435,000 3,435,000	3,435,000 3,435,000	
08/07/2014-07/01/2024 08/01/2015-07/01/2024	26.88 26.88	-	750,000 750,000	
		6,870,000	8,370,000	

## KLN SHARE OPTIONS SCHEMES

## (a) 2013 PRE-IPO SHARE OPTION SCHEME

The 2013 Pre-IPO Share Option Scheme was adopted by KLN on 25 November 2013. Under the 2013 Pre-IPO Share Option Scheme, the Directors of KLN may, at their absolute discretion, grant share options to motivate executives and key employees and other persons who may make a contribution to the Group, and enables KLN to attract and retain individuals with experience and ability and to reward them for their contributions. The exercise price of the options granted under the Pre-IPO Share Option Scheme is the offer price pursuant to the Global Offering of the shares of KLN.

Details of the movement of the share options granted to the Directors and employees of the Group under the 2013 Pre-IPO Share Option Scheme are as follows:

	2017		2016	
	Weighted average exercise price in HK\$ per share	Number	Weighted average exercise price in HK\$ per share	Number
At 1 January	HK\$10.2	35,830,500	HK\$10.2	37,170,000
Exercised during the year (note (i))	HK\$10.2	(666,000)	HK\$10.2	(1,006,500)
Lapsed during the year (note (ii))	HK\$10.2	(160,000)	-	(333,000)
At 31 December (note (iii))	HK\$10.2	35,004,500	HK\$10.2	35,830,500

For the share options exercised during the year ended 31 December 2017, the related weighted average share price at the time of exercise was HK\$11.35 (2016: HK\$11.05), and the total amount of proceeds received was approximately HK\$6,793,000 (2016: HK\$10,266,000). No share option was granted, granted for adjustment or cancelled during the year (2016: nil).

## KLN SHARE OPTIONS SCHEMES (CONTINUED)

## (a) 2013 PRE-IPO SHARE OPTION SCHEME (CONTINUED)

#### Notes:

(i) Details of share options exercised:

	Number of share options		
Exercise price per share (HK\$)	2017	2016	
10.2	666,000	1,006,500	
	666,000	1,006,500	

(ii) Details of share options lapsed:

	Number of share options		
Exercise price per share (HK\$)	2017	2016	
10.2	160,000	333,000	
	160,000	333,000	

(iii) Terms of share options at the end of the reporting period were as follows:

	Exercise price per share	Number of	share options
Exercise period	(HK\$)	2017	2016
19/12/2013 - 01/12/2023 02/12/2014 -	10.2	16,990,000	17,461,000
01/12/2023	10.2	18,014,500	18,369,500
		35,004,500	35,830,500

(iv) The weighted average fair value of the share options granted on 2 December 2013 to the directors and employees of the Group was HK\$1.19 per share. The valuation was based on a Binomial Model with the following data and assumptions:

Share price at grant date: HK\$8.16
Exercise price: HK\$10.2
Expected volatility!: 30% per annum
Share options life: 10 years
Average risk-free interests rate": 2.11% per annum
Expected dividend yield: 3.35% per annum

### Notes:

- I It was determined based on historical share price movement.
- Il It is taken to be equal to the yield of Hong Kong government bonds over the exercise period.

The valuation has also taken into account the assumed rate of leaving service of 10% per annum and the assumption of early exercise of the share options by the optionholders when the share price is at least 180% of the exercise price.

The value of the share options varies with different values of certain subjective assumptions. Any change in the variables so adopted may materially affect the estimation of the fair value of the share options.

## (b) 2013 POST-IPO SHARE OPTION SCHEME

The 2013 Post-IPO Share Option Scheme was adopted by the Company on 25 November 2013 and became effective on 19 December 2013 and, unless otherwise cancelled or amended will remain in force for 10 years from that date.

Under the 2013 Post-IPO Share Option Scheme, the Directors of the Company may, at their absolute discretion, grant share options to motivate executives and key employees and other persons who may make a contribution to the Group, and enables the Company to attract and retain individuals with experience and ability and to reward them for their contributions.

The maximum number of the Company's shares which may be issued upon exercise of all options to be granted under the Post-IPO Share Option Scheme and any other scheme of the Company shall not in aggregate exceed 30% of the total number of shares in issue.

The exercise period of the share options granted is determinable and notified by the directors, and may commerce after the date of grant but shall not be later than 10 years from the date of grant.

The exercise price of the share options must be at least the highest of (i) the nominal value of an ordinary share on the date of grant; (ii) the closing price of the Company's shares on the date of the offer of the share options; and (iii) the average closing price of the Company's shares for the five trading days immediately preceding the date of the offer.

Share options do not confer rights on the holders to dividends or to vote at shareholders' meetings.

## KLN SHARE OPTIONS SCHEMES (CONTINUED)

## (b) 2013 POST-IPO SHARE OPTION SCHEME (CONTINUED)

On 9 January 2015, a total of 4,350,000 share options were granted under the Post-IPO Share Option Scheme. Out of which, 2,175,000 share options are exercisable during the period from 9 January 2015 to 8 January 2020 and 2,175,000 share options are exercisable during the period from 9 January 2016 to 8 January 2020.

As at 31 December 2017, a total of 4,150,000 share options were outstanding.

The weighted average fair value of share options granted on 9 January 2015 to the directors and employees of the Group was HK\$1.95 per share. The valuation was based on a Binomial Model with the following data and assumptions:

Share price at grant date: HK\$12.18

Exercise price: HK\$12.26

Expected volatility: 20% per annum

Share options life: 5 years

Average risk free interests rate: 1.24% per annum

Expected dividend yield: 1.40% per annum

## 37 RELATED PARTY TRANSACTIONS

Except for the related party transactions disclosed in notes 17, 23 and 28 in the consolidated financial statements, the Group had the following material related party transactions carried out in the normal course of business during the year:

## (a) SALES/(PURCHASES) OF SERVICES

	<b>2017</b> HK\$'000	<b>2016</b> HK\$'000
Fellow subsidiaries		
Logistics services income	17,295	14,827
Rental expense	(8,722)	(9,050)
Associates of the Group/ Kerry Properties Limited/ Kerry Group Limited		
Rental expense	(37,993)	(42,293)
Interest income	1,789	1,474

These transactions were conducted at terms in accordance with the terms as agreed between the Group and the respective related parties.

## **37 RELATED PARTY TRANSACTIONS (CONTINUED)**

## (b) KEY MANAGEMENT COMPENSATION

The key management compensation includes the salaries and other short-term benefits, excluding share option benefits, of the Board of Directors and eleven (2016: ten) senior executives who report to the Board of Directors.

	<b>2017</b> HK\$'000	<b>2016</b> HK\$'000
Salaries and other short-term benefits	91,641	89,435

# 38 STATEMENT OF FINANCIAL POSITION AND RESERVE MOVEMENT OF THE COMPANY

## STATEMENT OF FINANCIAL POSITION OF THE COMPANY

	2017	2016
	HK\$'000	HK\$'000
ASSETS AND LIABILITIES		
Non-current asset		
Subsidiaries	3,163,678	3,169,519
Current assets		
Financial assets at fair value through profit or loss	109,841	112,708
Prepayments	5,043	5,777
Amounts due from subsidiaries	5,526,057	4,888,295
Cash and bank balances	56,419	197,917
	5,697,360	5,204,697
Current liabilities		
Accrued charges	31,242	27,251
Amounts due to subsidiaries	2,265,170	2,437,203
Current portion of long-term bank loans	1,350,000	_
	3,646,412	2,464,454
Non-current liability		
Long-term bank loans	-	1,000,000
ASSETS LESS LIABILITIES	5,214,626	4,909,762
EQUITY		
Share capital	848,044	847,711
Share premium	3,008,626	3,001,372
Retained profits	1,308,150	1,009,887
Share options reserve	49,806	50,792
TOTAL EQUITY	5,214,626	4,909,762

The statement of financial position of the Company was approved by the Board of Directors on 27 March 2018 and was signed on its behalf.

YEO George Yong-boon

MA Wing Kai William

Director

Director

## 38 STATEMENT OF FINANCIAL POSITION AND RESERVE MOVEMENT OF THE COMPANY (CONTINUED)

## STATEMENT OF FINANCIAL POSITION OF THE COMPANY (CONTINUED)

	Share capital	Share premium	Retained profits	Share option reserve	Total
	HK\$'000	HK\$'000	HK\$'000	HK\$'000	HK\$'000
A+1 January 2016	847,207	2,990,408	920,419	52,385	4,810,419
At 1 January 2016	,		•	,	
Profit for the year	-	-	377,219	-	377,219
2015 final dividend paid	-	-	(169,472)	-	(169,472)
2016 interim dividend paid	-	-	(118,672)	-	(118,672)
Exercise of pre-IPO share option scheme allotment	504	10,964	-	(1,200)	10,268
Share option lapsed	-	-	393	(393)	-
At 31 December 2016	847,711	3,001,372	1,009,887	50,792	4,909,762
At 1 January 2017	847,711	3,001,372	1,009,887	50,792	4,909,762
Profit for the year	-	-	636,845	-	636,845
2016 final dividend paid	-	-	(203,477)	-	(203,477)
2017 interim dividend paid	-	-	(135,688)	-	(135,688)
Exercise of pre-IPO share option scheme allotment	333	7,254	-	(795)	6,792
Share option lapsed	-	-	583	(191)	392
At 31 December 2017	848,044	3,008,626	1,308,150	49,806	5,214,626

### 39 GROUP STRUCTURE - PRINCIPAL SUBSIDIARIES

At 31 December 2017, the Company held interests in the following principal subsidiaries:

	Name	Place of incorporation and principal place of operation	Principal activities	Issued share capital <sup>(8)</sup> / registered capital	Interest held indirectly	
					2017	2016
(13)	Able Logistics Group FZCO	UAE	Freight forwarding	AED10,000,000	70%	70%
(13)	ABX Express (M) Sdn. Bhd.	Malaysia	Express business	MYR2,500,000	51%	51%
(13)	APEX Maritime Co., Inc.	US	Freight forwarding	US\$238,203	51%	51%
(13)	APEX Maritime Co. (LAX), Inc.	US	Freight forwarding	US\$100,000	51%	51%
(1)(3)(13)	Beijing Kerry Logistics Ltd.	PRC	Logistics business	US\$12,000,000	100%	100%
(1)(4)	Beijing Tengchang International Transportation Service Co., Ltd.	PRC	Freight forwarding	RMB30,000,000	51%	51%
(1)(3)(13)	Chengdu Kerry Shudu Logistics Co., Ltd.	PRC	Logistics business	RMB50,000,000	100%	100%
(1)(3)(13)	CV Global Logistics (Beijing) Limited	PRC	Logistics business	RMB50,000,000	100%	100%
(13)	E.A.E. Freight & Forwarding Sdn. Bhd.	Malaysia	Road freight	MYR500,000	100%	100%
(13)	F.D.I CO.,LTD	Vietnam	Freight forwarding	VND20,000,000,000	70%	70%
(13)	Globalink Transportation and Logistics Worldwide LLP	Kazakhstan	Freight forwarding	KZT391,027,000	51%	-
	International Enterprise Co. Limited	HK	Investment holding	HK\$10	100%	100%
				HK\$10,000 <sup>(10)</sup>		
(1)(2)(13)	KART (China) Co., Ltd	PRC	Road freight	RMB20,000,000	100%	100%
(1)(13)	KART (Thailand) Limited	Thailand	Road freight	THB40,000,000	100%	100%
(13)	KART (Viet Nam) Company Limited	Vietnam	Road freight	VND4,173,000,000	100%	100%
(13)	Kerry Adco Logistics B.V.	Netherlands	Freight forwarding	EUR227,000	100%	89.55%
	Kerry Business Outsourcing Solutions Limited	HK	Documents storage	HK\$2	100%	100%
	Kerry Cargo Centre Limited	HK	Warehouse ownership	HK\$2	100%	100%

	Name	Place of incorporation and principal place of operation	Principal activities	Issued share capital <sup>(8)</sup> / registered capital	Interest held	indirectly
					2017	2016
	Kerry Cold Store (Hong Kong) Limited	HK	Warehouse operator	HK\$20	100%	100%
	Kerry Distribution (Hong Kong) Limited	НК	Transportation and distribution services	HK\$500,000	100%	100%
(1)(13)	Kerry Distribution (Thailand) Limited	Thailand	Transportation and distribution services	THB25,000,000 <sup>(8)</sup>	80%	80%
	Kerry Distribution Services (Hong Kong) Limited	НК	Transportation and distribution services	HK\$10,000	100%	100%
(4)(13)	Kerry EAS Logistics Limited	PRC	Logistics business	RMB270,000,000	70%	70%
	Kerry Express (Hong Kong) Limited	НК	Courier services and logistics	HK\$5,000,000	80%	80%
(1)(13)	Kerry Express (Thailand) Limited	Thailand	Express business	THB120,000,000	80%	80%
(13)	Kerry Express (Viet Nam) Company Limited	Vietnam	Express services	VND206,000,000,000	100%	100%
(13)	Kerry Far East Logistics (Bangladesh) Limited	Bangladesh	Freight forwarding	BDT10,000,000	70%	70%
	Kerry Far East Logistics (Hong Kong) Limited	HK	Freight forwarding	HK\$100	100%	100%
(1)(3)(13)	Kerry FFTZ Warehouse (Shenzhen) Ltd.	PRC	Logistics business	HK\$70,000,000	100%	100%
	Kerry Freight (Australia) Pty Ltd	Australia	Freight forwarding	AUD500,000	100%	100%
	Kerry Freight (Hong Kong) Limited	НК	Freight forwarding	HK\$10,000	100%	100%
				HK\$2,750,000 <sup>(10)</sup>		
(1)	Kerry Freight (Korea) Inc.	South Korea	Freight forwarding	KRW500,000,000 <sup>(9)</sup>	75.99%	50.99%
(7)	Kerry Freight (Lao) Co.,Ltd	Lao Peoples' Democratic Republic	Freight forwarding	LAK6,000,000,000	49%	49%
(13)	Kerry Freight (Senegal) Sarl	Senegal	Freight forwarding	X0F1,000,000	100%	100%
(13)	Kerry Freight (Singapore) Pte. Ltd.	Singapore	Freight forwarding	SGD500,000	75%	75%
(1)(13)	Kerry Freight (Thailand) Limited	Thailand	Freight forwarding	THB11,500,000 <sup>(9)</sup>	100%	100%

	Name	incorporation and principal place of operation	Principal activities	Issued share capital <sup>(8)</sup> / registered capital	Interest held indirectly	
					2017	2016
(13)	Kerry Freight (USA) Incorporated	US	Freight forwarding	US\$1,000,000	51%	51%
(13)	Kerry Freight Myanmar Limited	Myanmar	Freight forwarding	US\$100,000	60%	60%
(6)(7)(13)	Kerry Indev Logistics Private Limited	India	Freight forwarding	INR15,357,400	50%	50%
(13)	Kerry Integrated Logistics (Viet Nam) Co., Ltd	Vietnam	Logistics business	US\$7,900,000	100%	100%
	Kerry Logistics (Australia) Pty Ltd	Australia	Logistics business	AUD2,000,000	100%	100%
(1)(13)	Kerry Logistics (Bangna) Limited	Thailand	Logistics business	THB500,000,000	100%	100%
	Kerry Logistics (Belgium) BVBA	Belgium	Freight forwarding	EUR36,751,798.81	100%	100%
(13)	Kerry Logistics (Cambodia) Pte. Ltd.	Cambodia	Freight forwarding	KHR96,960,000	100%	100%
	Kerry Logistics (Canada) Inc.	Canada	Freight forwarding	CAD301	75%	75%
(1)(3)(13)	Kerry Logistics (Chengdu) Ltd	PRC	Logistics business	RMB27,000,000	100%	100%
(1)(3)(13)	Kerry Logistics (China) Investment Limited	PRC	Investment holding	USD183,200,000	100%	100%
	Kerry Logistics (Germany) GmbH	Germany	Freight forwarding	EUR50,000	100%	100%
	Kerry Logistics (Hong Kong) Limited	НК	Logistics business	HK\$10,000,000	100%	100%
(1)(13)	Kerry Logistics (Japan) Limited	Japan	Freight forwarding	JPY100,000,000	100%	100%
(1)(3)(13)	Kerry Logistics (Kunshan) Ltd.	PRC	Logistics business	HK\$128,000,000	100%	100%
(13)	Kerry Logistics (Macau) Limited	Macau	Logistics business	M0P100,000	51%	51%
	Kerry Logistics (Oceania) Limited	New Zealand	Freight forwarding	NZD250,000	57.15%	51%
	Kerry Logistics (Oceania) Pty. Ltd.	Australia	Freight forwarding	AUD1,000,000	57.15%	51%

	Name	Place of incorporation and principal place of operation	Principal activities	Issued share capital <sup>(8)</sup> / registered capital	Interest held indirectly	
					2017	2016
(13)	Kerry Logistics (Phils.), Inc.	Philippines	Freight forwarding	PHP16,000,000	51%	51%
(1)(3)(13)	Kerry Logistics (Shanghai Waigaoqiao) Co., Ltd.	PRC	Logistics business	HK\$44,000,000	100%	100%
(13)	Kerry Logistics (Spain), S.A.U.	Spain	Freight forwarding	EUR120,202	100%	100%
(13)	Kerry Logistics (Sweden) AB	Sweden	Freight forwarding	SEK500,000	100%	87.52%
(1)(13)	Kerry Logistics (Thailand) Limited	Thailand	Logistics business	THB160,000,000	100%	100%
	Kerry Logistics (UK) Limited	United Kingdom	Freight forwarding	GBP20,000	100%	100%
(3)(13)	Kerry Logistics (Wuxi) Co., Ltd	PRC	Logistics business	HK\$125,000,000	100%	100%
(3)(13)	Kerry Logistics (Xiamen) Co., Ltd.	PRC	Logistics business	RMB78,000,000	100%	100%
(3)(13)	Kerry Logistics (Zhengzhou) Limited	PRC	Logistics business	RMB50,000,000	100%	100%
(1)(3)(13)	Kerry Logistics Anhui Co., Ltd.	PRC	Logistics business	RMB36,000,000	100%	100%
(13)	Kerry Logistics Centre (Tampines) Pte. Ltd.	Singapore	Logistics business	SGD400,000	100%	100%
	Kerry Logistics Do Brasil - Transportes Internacionais Ltda	Brazil	Freight forwarding	BRL288,487	51%	51%
	Kerry Logistics Engineering Limited	НК	Logistics solution engineering and consultancy services	HK\$5,000,000	51%	-
(13)	Kerry Logistics Management (Asia) Pte. Ltd.	Singapore	Management services	SGD1,000,000	100%	100%
(1)(3)(13)	Kerry Logistics Management (Shanghai) Company Limited	PRC	Supply chain solutions	US\$2,000,000	100%	100%
	Kerry Logistics Mexico S.A. de C.V.	Mexico	Freight forwarding	$\begin{array}{c} \text{MXN150,000}^{(11)} \\ \text{MXN100,000}^{(12)} \end{array}$	70%	70%
(13)	Kerry Malship Logistics Lanka (Private) Limited	Sri Lanka	Freight forwarding	LKR32,775,000	51%	51%
	Kerry Medical Limited	HK	Pharmaceutical logistics business	HK\$10,000	100%	-

	Name	incorporation and principal place of operation	Principal activities	Issued share capital <sup>(8)</sup> / registered capital	Interest held indirectly	
					2017	2016
	Kerry PC3 Limited	НК	Logistics business	HK\$1	100%	100%
	Kerry Pharma (Hong Kong) Limited	НК	Pharmaceutical logistics business	HK\$500,000	100%	100%
(1)	Kerry Siam Seaport Limited	Thailand	Seaport operation	THB650,000,000	79.92%	79.92%
	Kerry Speedy Logistics Co., Ltd.	Taiwan	Freight forwarding	NTD100,000,000	55.47%	55.47%
(14)	Kerry TC Warehouse 1 (Block A) Limited	BVI, HK	Warehouse ownership	US\$1	100%	100%
(14)	Kerry TC Warehouse 1 (Block B) Limited	BVI, HK	Warehouse ownership	US\$1	100%	100%
	Kerry TC Warehouse 2 Limited	HK	Warehouse ownership	HK\$10,000	100%	100%
(1)(5)(7)(13)	Kerry TJ Logistics Company Limited	Taiwan	Logistics business	NTD4,670,004,980	49.67%	49.67%
	Kerry Warehouse (Chai Wan) Limited	HK	Warehouse ownership	HK\$10,000,000	100%	100%
	Kerry Warehouse (Fanling 1) Limited	HK	Warehouse ownership	HK\$2	100%	100%
	Kerry Warehouse (Hong Kong) Limited	HK	Warehouse operator	HK\$25,000,000	100%	100%
	Kerry Warehouse (Kwai Chung) Limited	HK	Warehouse ownership	HK\$30,000	100%	100%
	Kerry Warehouse (Shatin) Limited	HK	Warehouse ownership	HK\$10,000,000	100%	100%
	Kerry Warehouse (Sheung Shui) Limited	HK	Warehouse ownership	HK\$5,000,000	100%	100%
	Kerry Warehouse (Tsuen Wan) Limited	HK	Warehouse ownership	HK\$2	100%	100%
	KerryFlex Supply Chain Solutions Limited	HK	Supply chain solutions	HK\$5,000,000	100%	100%
(13)	Kerry-ITS Terminal Pte. Ltd.	Singapore	ISO tank cleaning and repairing	SGD1,800,000	60%	60%
(1)(4)(13)	Lanzhou Pacific Logistics Corporation Limited	PRC	Rail logistics	US\$7,500,000	50%	-

	Name	Place of incorporation and principal place of operation	Principal activities	Issued share capital <sup>(8)</sup> / registered capital	Interest held indirectly	
					2017	2016
(13)	PT. Kerry Logistics Indonesia	Indonesia	Freight forwarding	US\$50,000	90%	90%
	Saison Food Service Limited	НК	Trading business	HK\$300,000	80.34%	65.64%
(1)(3)(13)	Shanghai Fengjia Warehouse Services Co., Ltd.	PRC	Logistics business	US\$40,000,000	100%	100%
(1)(2)(13)	Shanghai Hui Cheng Logistics Co., Ltd.	PRC	Logistics business	RMB10,500,000	100%	100%
(1)(4)	Shanghai TCI Freight Forwarding Co., Ltd.	PRC	Freight forwarding	RMB70,000,000	51%	51%
(1)(2)	Shanghai Wisdom Global Logistics Co., Ltd.	PRC	Freight forwarding	RMB23,000,000	70%	70%
(1)(4)(13)	Shenzhen Kerry Yantian Port Logistics Company Limited	PRC	Logistics business	RMB88,000,000	55%	55%
	Taishan Insurance Brokers Limited	HK	Insurance brokers	HK\$1,000,000	100%	100%
(13)	Taiwan Kerry Investment Company Limited	Taiwan	Investment holding	TWD200,000,000	100%	100%
	Transpeed Cargo (S) Pte. Ltd.	Singapore	Freight forwarding	SGD100,000	75%	75%
	Tuvia Italia S.p.A.	Italy	Freight forwarding	EUR113,005,000	70%	-
(13)	UTS Logistics Sdn. Bhd.	Malaysia	Express business	MYR500,000	51%	51%
	Wah Cheong Company, Limited	HK	General merchants	HK\$15,000,000	100%	100%

There is no non-controlling interest that is individually significant to the Group.

None of the subsidiaries had issued any debt securities outstanding at the end of the year or at any time during the year.

#### Notes:

- (1) English translation of name only
- (2) Domestic corporation
- (3) Wholly foreign-owned enterprise
- (4) Sino-foreign equity joint venture enterprise
- (5) Listed company in Taiwan Stock Exchange Corporation. The market value of the Group's investment in Kerry TJ amounted to HK\$2,337,000,000 as at 31 December 2017.
- (6) Companies having a financial accounting period which is not coterminous with the Group
- (7) Control is obtained by the Group through obtaining power over the investee, exposure or rights, to variable returns from its involvement with the investee, and the ability to use its power over the investee to affect the amount of the investor's returns.
- (8) All being ordinary shares and fully paid up except otherwise stated
- (9) Common shares
- (10) Non-voting deferred shares
- (11) Fixed capital shares
- (12) Variable capital shares
- (13) Companies not audited by PricewaterhouseCoopers
- (14) Companies incorporated in BVI and operating in HK
- HK Hong Kong Special Administrative Region
- BVI British Virgin Islands
- UAE United Arab Emirates

# **DEFINITIONS**

"3PL" third party logistics

"1H" or "2H" first half or second half

"AGM" annual general meeting of the Company on Tuesday, 29 May 2018

"APEX" a group of 51%-owned US subsidiaries of KLN Investment (US) LLC, an indirect

wholly-owned subsidiary of the Company

"ASEAN" the Association of Southeast Asian Nations

"Asia" Asia continent, for the purpose of this annual report only, excludes Greater China

"Belt and Road" a development strategy and framework primarily between Mainland China and

the rest of Eurasia

"Board" the board of Directors

"Bye-laws" the bye-laws of the Company, as amended from time to time

"Caninco" Caninco Investments Limited, a wholly-owned subsidiary of KHL

"CAPEX" capital expenditure

"CG Code" the Corporate Governance Code contained in Appendix 14 to the Listing Rules

"CIS" the Commonwealth of Independent States "Companies Ordinance" the Companies Ordinance of Hong Kong (Chapter 622 of the Laws of Hong Kong), as amended, supplemented or otherwise modified from time to time Kerry Logistics Network Limited, incorporated in the British Virgin Islands and "Company" continued into Bermuda to become an exempted company with limited liability, the Shares of which are listed on the Main Board of the Stock Exchange "Controlling Shareholder(s)" shall have the meaning ascribed to it under the Listing Rules "Darmex" Darmex Holdings Limited, a wholly-owned subsidiary of KHL "Directors" directors of the Company "Dividend Payout Ratio" the percentage of the Group's core net profit paid to Shareholders as dividends **Executive Director** "FD" "EMS" environmental management systems "ESG" environmental, social and governance "Financial Statements" the audited consolidated financial statements of the Group for the year ended 31 December 2017 "GFA" gross floor area "GHG" greenhouse gas "Global Offering" the initial public offering of the Shares whereby the Shares were listed on the

Main Board of the Stock Exchange on 19 December 2013

"Globalink Logistics" Globalink Logistics DWC-LLC, a limited liability company incorporated in Dubai

World Central, United Arab Emirates, an indirect 51%-owned subsidiary of the

Company

"Greater China" Mainland China, Hong Kong, Macau and Taiwan

"Group" or "Kerry Logistics" the Company and its subsidiaries

"GT Programme" Graduate Trainee Programme

"HK\$" or "HKD"

Hong Kong dollars, the lawful currency of Hong Kong

"HKAS" Hong Kong Accounting Standards

"HKFRS" Hong Kong Financial Reporting Standards

"HKICPA" Hong Kong Institute of Certified Public Accountants

"HK (IFRIC) – Int" Hong Kong (International Financial Reporting Interpretations Committee) –

Interpretation

"Hong Kong" or "HKSAR" Hong Kong Special Administrative Region of Mainland China

"Hong Kong Warehouse" Hong Kong warehousing business

"Hopemore" Hopemore Ventures Limited, a subsidiary of KHL

"IFF" international freight forwarding

"IL" integrated logistics

"INED" Independent Non-executive Director

"KCC" Kerry Cargo Centre

"Kerry TJ" Kerry TJ Logistics Company Limited, incorporated under the laws of Taiwan and

listed on Taiwan Stock Exchange (stock code: 2608), is a deemed subsidiary of

the Company

"KGL" Kerry Group Limited, one of the Controlling Shareholders

"KHK" Kerry Hung Kai Warehouse (Cheung Sha Wan) Limited

"KHL" Kerry Holdings Limited, a wholly-owned subsidiary of KGL

"KPIs" key performance indicators

"KPL" Kerry Properties Limited, incorporated under the laws of Bermuda as an

exempted company with limited liability, the shares of which are listed on the Main Board of the Stock Exchange (stock code: 683), and is one of the

Controlling Shareholders

"LED" light-emitting diode

"Listing Rules" the Rules Governing the Listing of Securities on the Stock Exchange, as

amended from time to time

"Macao Special Administrative Region of Mainland China

"Mainland China" or "PRC" the People's Republic of China and, for the purpose of this annual report only,

excludes Hong Kong, Macau and Taiwan

"Medallion" Medallion Corporate Limited, a subsidiary of KHL

"Model Code" the Model Code for Securities Transactions by Directors of Listed Issuers as set

out in Appendix 10 to the Listing Rules

"MT Programme" Management Trainee Programme

"NED" Non-executive Director

"NGO" non-governmental organisation "OHS" Occupational Health and Safety "Ordinary Share(s)" or share(s) of nominal value of HK\$0.50 each of the Company, or, if there has been a "Share(s)" subdivision, consolidation, reclassification or reconstruction of the share capital of the Company, shares forming part of the ordinary share capital of the Company "PC3" Tai Po Product Customisation and Consolidation Centre "Post-IPO Share Option post-IPO share option scheme of the Company Scheme" "PP&E" property, plant and equipment "Pre-IPO Share Option pre-IPO share option scheme of the Company Scheme" "Prospectus" prospectus of the Company dated 6 December 2013 "Q2", "Q3" or "Q4" second quarter, third quarter or fourth quarter "Registers of Members" registers of members of the Company "Renminbi" or "RMB" Renminbi, the lawful currency of Mainland China "Rubyhill" Rubyhill Global Limited, a subsidiary of KHL "SFO" Securities and Futures Ordinance (Chapter 571 of the Laws of Hong Kong)

the holders of the Shares

"Shareholders"

"Stock Exchange" The Stock Exchange of Hong Kong Limited

"Transpeed" Transpeed Cargo (S) Pte. Ltd., a private company limited by shares incorporated

in Singapore, an indirect 75%-owned subsidiary of the Company

"UNICEF" The United Nations Children's Fund

"United States" or "US" the United States of America, its territories and possessions, any State of the

United States, and the District of Columbia

"Vencedor" Vencedor Investments Limited, a subsidiary of KHL

"YEA" The Kerry Logistics Young Executives Academy



VOICE

VALUE CREATION WE CREATE REAL VALUE FOR OUR CLIENTS, EMPLOYEES AND SHAREHOLDERS THROUGH INNOVATIVE SOLUTIONS, REWARDING CAREERS AND FINANCIAL GROWTH. OPENNESS WE BELIEVE IN TRUE OPENNESS AND TRANSPARENCY THROUGHOUT OUR COMPANY. OUR MANAGEMENT ACTIVELY ENCOURAGES OPEN COMMUNICATION AND DIALOGUE AT EVERY LEVEL OF THE ORGANISATION. INTEGRITY OUR BUSINESS IS BUILT ON INTEGRITY. WE FOLLOW CLEAR ETHICAL GUIDELINES AND STRICTLY ENFORCE THEM THROUGHOUT THE COMPANY. COMMITMENT AS A SERVICE PROVIDER WE ARE COMMITTED TO THE SUCCESS OF OUR CLIENTS. WE ARE FULLY DEDICATED TO ALL PROJECTS AND ASSIGNMENTS WE TAKE ON. WE ARE ALSO COMMITTED TO OUR EMPLOYEES' CAREER DEVELOPMENT AND TO MEETING SHAREHOLDERS' EXPECTATIONS. EXCELLENCE WE BELIEVE IN EXCELLENCE AND PRACTISE A CONTINUOUS PROCESS OF IMPROVEMENT AND INNOVATION.

#### **ANNUAL REPORT 2017**

www.kerrylogistics.com



(Incorporated in the British Virgin Islands and continued into Bermuda as an exempted company with limited liability)

